

# **LIFE INSURANCE**





PROTECTING INVESTING FINANCING ADVISING

Index	Page No.
Market Outlook	1
Fund Management Details	3
Investment Performance	4
Liquid Plus	6
Assure Fund	7
Income Advantage Fund	8
Income Advantage Guaranteed Fund	9
Protector Fund	10
Builder Fund	11
Balancer Fund	12
Enhancer Fund	13
Creator Fund	14
Magnifier Fund	15
Maximiser Fund	16
Maximiser Guaranteed Fund	17
Super 20 Fund	18
Multiplier Fund	19
Pure Equity Fund	20
Value & Momentum Fund	21
Capped Nifty Index Fund	22
Asset Allocation Fund	23
MNC Fund	24
Small Cap Fund	25
ESG Fund	26
Platinum Premier Fund	27
Platinum Advantage Fund	28
Titanium I Fund	29
Pension Nourish Fund	30
Pension Growth Fund	31
Pension Enrich Fund	32
Linked Discontinued Policy Fund	33
Pension Discountinued Fund	34
Annexure	35

# **Market Update**

### **Economy Review**

The key events in the month were -

#### **Domestic Factors**

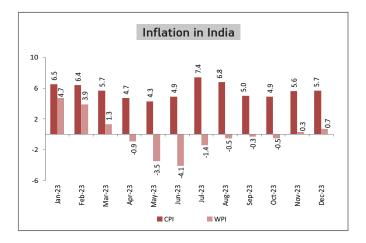
- a) **Union Budget-** The government in its interim budget for FY25 prioritized fiscal consolidation and rationalized expenditure to improve the quality of the fiscal. Strong focus on consolidation was visible in 8% yoy decline in subsidies, modest 6% yoy increase in the rural social sector's schemes and muted 5% yoy increase in capex in defense, railways and roads. FY25 fiscal deficit target is set at 5.1%.
- b) GST Collection- January'24 GST collection was the second highest monthly collection at Rs 1.72 tn, up 10% yoy.
- c) Manufacturing PMI India's January'24 Manufacturing PMI climbed to 56.5 vs 54.9 last month indicating a pick-up in growth momentum.
- d) **Trade Deficit-** Goods trade deficit in December'23 narrowed to \$19.8 bn imports declined 4.9% yoy to \$58.3 bn and exports grew 1% yoy to \$35.5bn.

### **Global Factors**

- a) FED- US Fed in its February'24 meet maintained its status quo on rates and did not hint at an early rate cut.
- b) **Eurozone PMI-** Eurozone Manufacturing and Services PMI remain below the 50 mark in January'24, indicating contraction as growth remains weak.
- c) IMF- The IMF has revised India's real GDP growth rate upward by 20bps for FY2025 to 6.5%.
- d) **Crude Oil-** Crude oil prices remained firm around \$83/bbl on the back of production cut announced by OPEC+ members and positive US macros.

### **Domestic Macro Economic Data**

**Inflation-** - India's CPI Inflation rose to 5.7% in December'23, largely due to an unfavorable base effect, even as core inflation saw further decline. India's WPI inflation rises to a 9 month high of 0.7% in December'23.



Source: Tradingeconomics.com

# Market Update

#### **Outlook for Equities**

After two consecutive months of gains, the Nifty closed almost flat in January'24. The mid-cap and small-cap indices continued to outperform and were up 5% and 7% respectively. US Fed in its February'24 meet maintained its status quo on rates and did not hint at an early rate cut. Crude oil prices remained firm around \$83/bbl on the back of production cut announced by OPEC+ members and positive US macros.

On the domestic front, the government in its interim budget for FY25 prioritized fiscal consolidation and rationalized expenditure to improve the quality of the fiscal. Strong focus on consolidation was visible in 8% yoy decline in subsidies, modest 6% yoy increase in the rural social sector's schemes and muted 5% yoy increase in capex in defense, railways and roads. FY25 fiscal deficit target is set at 5.1%. FIIs sold equities worth \$3.1bn in the month of January'24 while DIIs remained net buyers to the tune of \$3.2bn.

Indian Equity Market is currently in euphoric mode with strong momentum trading at all time high with midcap and small cap indices outperforming Nifty. Post the recent rally, Nifty is trading at ~21x FY25 P/E, +1SD above the long term average. We expect Nifty earnings to grow at ~14% CAGR over FY23-25. Investors can continue to invest in equities from a long-term perspective.



INDEX	31-Jan-24	29-Dec-23	% Change
Nifty	21725.70	21731.40	-0.03%
Sensex	71752.11	72240.26	-0.68%
BSE 100	22509.19	22384.89	0.56%
Dow Jones	Dow Jones 38467.31		2.06%
Nikkei	kkei 36286.71		8.43%
Hang Seng	15485.07	17047.39	-9.16%
Nasdaq	15509.90	15011.35	3.32%

### **Outlook for Debt**

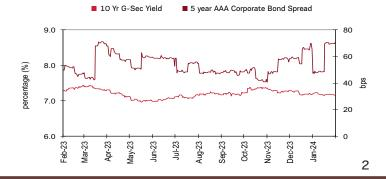
Interim budget presented in the parliament gave market reason to cheer as gross borrowing through dated government securities came sharply lower than market expectations amounting to Rs 14.13tn. Government's commitment to fiscal consolidation was visible as gross fiscal deficit to GDP target was set at 5.1%, setting a clear path towards 4.5% of fiscal deficit to GDP target by FY2026. Assumptions on nominal growth at 10.5% and tax collections seem reasonable. A prudent budget devoid of any populist measures set an optimistic tone for bond markets.

Domestically currency in circulation has started picking up after remaining subdued for most part of current fiscal year. Liquidity tightness persists as liquidity remains in deficit mode in the banking system. Central Government however is running a high cash balance which might be spend in the next two months of the current fiscal year but if carried forward to coming year could reduce market borrowing further. FPI's in past 4 months have pumped in over \$6 bn in India bond market and trend remains strong on these flows.

Macro indicators remain stable with a positive bias as CPI inflation printed at 5.7% in December'23, with core CPI moderating to 3.8%. Prices of vegetables, fruits, meat, fish and spices declined, there was contraction in house rent, tuition fees, bus fares and few other core items. WPI inflation in December'23 increased to 0.7%. Industrial production in November'23 moderated sharply to 2.4% due to an adverse base effect and a holiday impacted month. Contraction was seen in capital goods production, consumer non-durables production and consumer durables production. Goods trade deficit in December'23 narrowed to \$19.8 bn while services surplus at \$14.6 bn remained steady and elevated. Non-oil exports increased led by engineering goods, gems & jewellery, and electronic goods, among others.

Global environment also has turned favourable as FOMC in January'24 discourse indicated interest rates seemed to have peaked and likely to move downward. Powell ruled out against March'24 rate cuts. Softening is visible from labour market data and inflation. As also reduced issuance of treasuries in current quarter pushed 10-year US treasury yield lower to 3.84%. While Bank of Japan is discussing exit from ultra-loose monetary policy, Bank of England dropped "tightening" bias in favour of "neutral" bias. Brent prices however moved upward to \$83/bbl as geopolitical tensions persisted in middle east, Saudi Arabia showed restraint on higher oil output and lower oil inventories were seen in US.

In the near term key factors market would watch are RBI MPC, demand supply in last few weeks of current fiscal, movement of crude oil prices, US labour data, RBI's stance on liquidity, FPI demand and inflation numbers. 10 year Gsec closed at 7.14% on 31st January'23, lower by 4 bps during the month. Post interim budget 10 year yield softened to 7.02%. In the near term 10 year Gsec is likely to be in a range of 6.90%-7.20%. Spread of Gsec with corporate bonds is near 43 bps and likely to be in a range of 45-55 bps.



Key Indices	31-Jan-24	29-Dec-23	% Change		
10 Year G-Sec	7.14	7.17	-0.42%		
5 Year G-Sec	7.08	7.13 -0.74			
91 Day T Bill	<b>91 Day T Bill</b> 7.02		0.29%		
364 Day T-Bill	7.15	7.09	0.85%		
Call Rates	6.75	6.43	4.98%		

# Fund Management Details

Debt Funds	SFIN No	Fund Manager
Liquid Plus	ULIF02807/10/11BSLLIQPLUS109	Ms. Richa Sharma
Assure Fund	ULIF01008/07/05BSLIASSURE109	Ms. Richa Sharma
Income Advantage Fund	ULIF01507/08/08BSLIINCADV109	Ms. Richa Sharma
Income Advantage Guaranteed Fund	ULIF03127/08/13BSLIINADGT109	Ms. Richa Sharma

Balanced Funds	SFIN No	Fund Manager				
	SI IIV NO	Equity	Debt			
Protector Fund	ULIF00313/03/01BSLPROTECT109	Mr. Shivraj Gupta	Ms. Richa Sharma			
Builder Fund	ULIF00113/03/01BSLBUILDER109	Mr. Sujit Lodha	Ms. Richa Sharma			
Balancer Fund	ULIF00931/05/05BSLBALANCE109	Mr. Sujit Lodha	Ms. Richa Sharma			
Enhancer Fund	ULIF00213/03/01BSLENHANCE109	Mr. Sameer Mistry	Ms. Richa Sharma			
Creator Fund	ULIF00704/02/04BSLCREATOR109	Mr. Sujit Lodha	Ms. Richa Sharma			

Equity Funds	SFIN No	Fund M	Fund Manager			
Equity Failed	C	Equity	Debt			
Magnifier Fund	ULIF00826/06/04BSLIIMAGNI109	Mr. Bhaumik Bhatia	Ms. Richa Sharma			
Maximiser Fund	ULIF01101/06/07BSLIINMAXI109	Mr. Sameer Mistry	-			
Maximiser Guaranteed Fund	ULIF03027/08/13BSLIMAXGT109	Mr. Sameer Mistry	-			
Super 20 Fund	ULIF01723/06/09BSLSUPER20109	Mr. Sameer Mistry	-			
Multiplier Fund	ULIF01217/10/07BSLINMULTI109	Mr. Bhaumik Bhatia	-			
Pure Equity Fund	ULIF02707/10/11BSLIPUREEQ109	Mr. Sameer Mistry	-			
		Mr. Shivraj Gupta (Co-Fund Manager)	- -			
Value & Momentum Fund	ULIF02907/10/11BSLIVALUEM109	Mr. Bhaumik Bhatia	-			
Capped Nifty Index Fund	ULIF03530/10/14BSLICNFIDX109	Mr. Bhaumik Bhatia	-			
MNC Fund	ULIF03722/06/18ABSLIMUMNC109	Mr. Sujit Lodha	Ms. Richa Sharma			
Small Cap Fund	ULIF03910/11/23ABSLSMALCP109	Mr. Sameer Mistry				
ESG Fund	ULIF03810/11/23ABSLESGFND109	Mr. Bhaumik Bhatia				

Asset allocation Fund SFIN No	SFIN No	Fund Manager					
	5	Equity	Debt				
Asset Allocation Fund	ULIF03430/10/14BSLIASTALC109	Mr. Sameer Mistry	Ms. Richa Sharma				

Pension Funds	SFIN No	Fund Manager				
	21.11.112	Equity	Debt			
Pension Nourish Fund	ULIF00604/03/03BSLNOURISH109	Mr. Bhaumik Bhatia	Ms. Richa Sharma			
Pension Growth Fund	ULIF00504/03/03BSLIGROWTH109	Mr. Bhaumik Bhatia	Ms. Richa Sharma			
Pension Enrich Fund	ULIF00404/03/03BSLIENRICH109	Mr. Bhaumik Bhatia	Ms. Richa Sharma			

Guaranteed NAV Funds	SFIN No	Fund Manager				
	5	Equity	Debt			
Platinum Premier Fund	ULIF02203/02/10BSLPLATPR1109	Mr. Sameer Mistry	Ms. Richa Sharma			
Platinum Advantage Fund	ULIF02408/09/10BSLPLATADV109	Mr. Sameer Mistry	Ms. Richa Sharma			
Foresight 5 Pay Fund	ULIF02510/02/11BSLFSIT5P1109	Mr. Sameer Mistry	Ms. Richa Sharma			
Titanium I Fund	ULIF01911/12/09BSLITITAN1109	Mr. Sameer Mistry	Ms. Richa Sharma			

Discontinued Policy Funds	SFIN No	Fund Manager
Linked Discontinued Policy Fund	ULIF03205/07/13BSLILDIS109	Ms. Richa Sharma
Pension Discontinued Policy Fund	ULIF03305/07/13BSLIPNDIS109	Ms. Richa Sharma

Fund Manager	No. of Funds Managed										
i uilu Mallagei	Debt Balanced Fund Fund		Equity Asset allocation Fund Fund		Guaranteed NAV Fund	Pension Fund	Discontinued Policy Fund				
Mr. Sameer Mistry	-	1	5	1	5	-	-				
Mr. Sujit Lodha	-	3	1	-	-	-	-				
Mr. Bhaumik Bhatia	-	-	5	-	-	3	-				
Ms. Richa Sharma	4	5	2	1	5	3	2				
Mr. Shivraj Gupta	-	1	-	-	-	-	-				

# Performance at a glance as on 31st January 2024

#### **Individual Funds** Figures in percentage (%)

Returns	Period	Liquid Plus	вм	Assure	вм	Income Advantage	вм	Income Advantage Guarantee	вм	Protector	вм	Builder	вм	Balancer	вм
	1 month	0.53	0.51	0.62	0.52	1.35	0.72	1.29	0.69	0.84	0.71	0.77	0.68	0.66	0.64
Absolute	6 months	3.12	2.98	3.25	2.83	3.69	2.88	3.51	2.73	4.03	3.70	4.71	4.53	5.17	4.79
	1 Year	6.35	5.94	6.92	6.13	7.46	6.38	7.15	6.07	8.89	8.13	10.54	9.84	11.30	10.38
	2 Years	5.35	5.05	5.11	4.42	5.17	4.51	5.01	4.17	5.61	5.24	6.58	6.02	6.87	6.10
	3 Years	4.57	4.18	4.61	4.13	4.47	3.68	4.13	3.33	5.41	4.91	6.85	6.20	7.62	6.55
04.00	4 Years	4.61	3.95	5.56	5.08	6.05	4.91	5.55	4.55	6.37	6.26	7.68	7.45	8.77	7.73
CAGR	5 Years	5.02	4.26	6.28	5.79	7.13	5.74	6.60	5.38	7.19	6.89	8.34	7.82	9.13	7.97
	Since Inception	6.45	5.83	8.08	6.59	8.84	6.77	7.46	6.33	8.13	7.24	9.68	8.10	9.63	7.84

Returns	Period	Enhancer	вм	Creator	вм	Magnifier	ВМ	Maximiser	ВМ	Maximiser Guarantee	Super 20	ВМ
	1 month	0.59	0.62	0.47	0.56	0.86	0.43	0.44	0.43	0.32	-0.30	-0.68
Absolute	6 months	5.40	5.21	6.69	6.85	9.64	9.63	10.41	10.03	10.27	8.15	6.61
	1 Year	12.29	11.24	15.65	14.72	23.10	20.74	25.94	21.68	25.76	20.24	17.30
	2 Years	7.19	6.49	8.78	7.99	12.18	10.40	13.43	10.71	13.60	12.53	9.10
	3 Years	8.08	7.19	10.76	9.76	17.03	14.11	18.59	14.71	17.94	16.19	12.97
04.00	4 Years	8.71	8.30	11.04	10.47	15.61	13.62	17.31	14.11	16.92	16.23	12.70
CAGR	5 Years	8.88	8.41	11.08	10.07	14.41	12.34	15.83	12.75	15.37	15.50	12.18
	Since Inception	10.38	8.88	11.62	9.35	13.03	11.94	11.23	8.84	13.29	12.73	9.83

Returns	Period	Multiplier	вм	Pure Equity	Value Momentum	ВМ	Capped Nifty Index	Asset Allocation	MNC	Small Cap	ВМ	ESG	вм
	1 month	3.91	4.57	4.63	2.64	0.43	0.67	0.61	3.17	2.27	5.16	1.92	0.58
Absolute	6 months	23.17	25.09	17.71	19.08	10.03	11.68	7.70	11.36	-	-	-	-
	1 Year	46.08	50.10	38.89	34.88	21.67	25.39	18.80	29.86	-	-	-	-
	2 Years	22.43	22.73	18.01	19.71	10.70	14.14	12.85	11.24	-	-	-	-
	3 Years	27.36	27.58	23.46	22.93	14.70	18.40	10.52	13.58	-	-	-	-
0400	4 Years	24.17	24.15	22.09	20.39	14.10	17.69	11.71	11.75	-	-	-	-
CAGR	5 Years	20.65	20.08	19.41	15.94	12.74	15.61	11.49	-	-	-	-	-
	Since Inception	13.98	10.31	17.18	12.96	10.68	13.04	11.32	11.00	9.12	13.64	5.40	10.27
	1				1								

Fund Name			OFIN				
Fund Name	Weightage	Index	Weightage	Index	Weightage	Index	SFIN
Liquid Plus	-	-	-	-	100%	Crisil Liquid Fund Index	ULIF02807/10/11BSLLIQPLUS109
Assure	-	-	100%	Crisil Short Term Bond Fund Index	-	-	ULIF01008/07/05BSLIASSURE109
Income Advantage	-	-	80%	Crisil Composite Bond Fund Index	20%	Crisil Liquid Fund Index	ULIF01507/08/08BSLIINCADV109
Income Advantage Guaranteed	-	-	80%	Crisil Composite Bond Fund Index	20%	Crisil Liquid	ULIF03127/08/13BSLIINADGT109
Protector	10%	BSE 100	80%	Crisil Composite Bond Fund Index	10%	Fund Index	ULIF00313/03/01BSLPROTECT109
Builder	20%	BSE 100	70%	Crisil Composite Bond Fund Index	10%	Crisil Liquid Fund Index	ULIF00113/03/01BSLBUILDER109
Balancer	25%	BSE 100	65%	Crisil Composite Bond Fund Index	10%	Crisil Liquid Fund Index	ULIF00931/05/05BSLBALANCE109
Enhancer	30%	BSE 100	60%	Crisil Composite Bond Fund Index	10%	Crisil Liquid Fund Index	ULIF00213/03/01BSLENHANCE109
Creator	50%	BSE 100	40%	Crisil Composite Bond Fund Index	10%	Crisil Liquid Fund Index	ULIF00704/02/04BSLCREATOR109
Magnifier	85%	BSE 100	-	-	15%	Crisil Liquid Fund Index	ULIF00826/06/04BSLIIMAGNI109
Maximiser	90%	BSE 100	-	-	10%	Crisil Liquid Fund Index	ULIF01101/06/07BSLIINMAXI109
Maximiser Guaranteed	-	-	-	-	-	Crisil Liquid Fund Index	ULIF03027/08/13BSLIMAXGT109
Super 20	90%	BSE Sensex	-	-	10%	-	ULIF01723/06/09BSLSUPER20109
Multiplier	90%	Nifty Midcap 100	-	-	10%	Crisil Liquid Fund Index	ULIF01217/10/07BSLINMULTI109
Pure Equity	-	-	-	-	-	Crisil Liquid Fund Index	ULIF02707/10/11BSLIPUREEQ109
Value & Momentum	90%	BSE 100	-	-	10%	-	ULIF02907/10/11BSLIVALUEM109
Asset Allocation	-	-	-	-	-	Crisil Liquid Fund Index	ULIF03430/10/14BSLIASTALC109
MNC	-	-	-	-	-	-	ULIF03722/06/18ABSLIMUMNC109
Capped Nifty Index	-	-	-	-	-	-	ULIF03530/10/14BSLICNFIDX109
Small Cap	90%	Nifty Smallcap 100	10%	CRISIL Liquid Fund Index	-	-	ULIF03910/11/23ABSLSMALCP109
ESG	90%	Nifty 100 ESG Index	10%	CRISIL Liquid Fund Index	_		ULIF03810/11/23ABSLESGFND109

Disclaimer: This document is issued by ABSLI. While all reasonable care has been taken in preparing this document, no responsibility or liability is accepted for errors of fact or for any opinion expressed herein. This document is for information purposes only, It does not constitute any offer, recommendation or solicitation to any person to enter into any transaction or adopt any investment strategy, nor does it constitute any prediction of likely future movements in NAVs. Past performance is not necessarily indicative of future performance. We have reviewed the report, and in so far as it includes current or historical information, it is believed to be reliable though its accuracy or completeness cannot be guaranteed. Neither Aditya Birla Sun Life Insurance Company Limited, nor any person connected with it, accepts any liability arising from the use of this document. You are advised to make your own independent judgment with respect to any matter contained herein. The investment risk in investment portfolio is borne by the policyholder. The name of the funds do not in any way indicate their quality, future prospects or returns. The premium paid in unit linked life insurance policies are subject to investment risk associated with capital markets and the unit price of the units may go up or down based on the performance of investment fund and factors influencing the capital market and the policyholder is responsible for his-five decisions insurance is the subject matter of solicitation.

BEWARE OF SPURIOUS PHONE CALLS AND FIGTITIOUS/FRAUDULENT OFFERS: IRDA clarifies to public that IRDA or its officials do not involve inactivities like sale of any kind of insurance or financial products nor invest premiums. IRDA does not announce any bonus. Public receiving such phone calls are requested to lodge a police complaint along with details of phone call, number.

# Performance at a glance as on 31st January 2024

# **Guaranteed NAV Funds**

# Figures in percentage (%)

Returns	Period	Platinum Premier	Platinum Advantage	Titanium I
	1 month	0.40	0.13	-0.15
Absolute	6 months	2.06	2.06	-0.89
	1 Year	3.85	4.20	-1.75
	2 Years	3.09	3.55	-1.75
	3 Years	2.38	2.92	-1.75
0400	4 Years	2.25	2.37	-1.58
CAGR	5 Years	2.80	3.21	-0.12
	Since Inception	6.15	5.67	5.24

# **Pension Funds**

# Figures in percentage (%)

Returns	Period	Pension - Nourish	вм	Pension - Growth	вм	Pension - Enrich	вм
	1 month	0.83	0.71	0.72	0.68	0.57	0.61
Absolute	6 months	4.07	3.70	4.64	4.53	5.51	5.33
	1 Year	8.73	8.13	10.45	9.84	12.60	11.48
	2 Years	5.82	5.24	6.75	6.02	7.41	6.63
	3 Years	5.66	4.91	7.29	6.20	8.63	7.41
	4 Years	7.20	6.26	8.68	7.45	9.73	8.49
CAGR	5 Years	7.92	6.89	9.06	7.82	9.92	8.55
	Since Inception	8.17	7.20	9.81	8.20	10.93	9.34

Returns	Period	Linked Discontinued Policy Fund	Pension Discontinued Policy Fund
	1 month	0.53	0.53
Absolute	6 months	3.16	3.14
	1 Year	6.22	6.24
	2 Years	5.19	5.27
	3 Years	4.50	4.59
0400	4 Years	4.34	4.41
CAGR	5 Years	4.63	4.65
	Since Inception	5.44	5.43

Fund Name			CEIN				
rund Name	Weightage	Index	Weightage	Index	Weightage	Index	SFIN
Platinum Premier	-	-	-	-	-	-	ULIF02203/02/10BSLPLATPR1109
Platinum Advantage	-	-	-	-	-	-	ULIF02408/09/10BSLPLATADV109
Foresight - 5 Pay	-	-	-	-	-	-	ULIF02510/02/11BSLFSIT5P1109
Titanium I	-	-	-	-	-	-	ULIF01911/12/09BSLITITAN1109
Pension Nourish	10%	BSE 100	80%	Crisil Composite Bond Fund Index	10%	Crisil Liquid Fund Index	ULIF00604/03/03BSLNOURISH109
Pension Growth	20%	BSE 100	70%	Crisil Composite Bond Fund Index	10%	Crisil Liquid Fund Index	ULIF00504/03/03BSLIGROWTH109
Pension Enrich	35%	BSE 100	55%	Crisil Composite Bond Fund Index	10%	Crisil Liquid Fund Index	ULIF00404/03/03BSLIENRICH109
Linked Discontinued Policy Fund	-	-	-	-	-	-	ULIF03205/07/13BSLILDIS109
Pension Discontinued Policy Fund	-	-	-	-	-	-	ULIF03305/07/13BSLIPNDIS109

#### Disclaimer:

This document is issued by ABSLI. While all reasonable care has been taken in preparing this document, no responsibility or liability is accepted for errors of fact or for any opinion expressed herein. This document is for information purposes only. It does not constitute any prefix recommendation or solicitation to any person to enter into any transaction or adopt any investment strategy, nor does it constitute any prediction of likely future movements in NAVs. Past performance is not necessarily indicative of future performance. We have reviewed the report, and in so far as it includes current or historical information, it is believed to be reliable though its accuracy or completeness cannot be guaranteed. Neither Aditya Birla Sun Life Insurance Company Limited, nor any person connected with it, accepts any liability arising from the use of this document. You are advised to make your own independent judgment with respect to any matter contained herein. The investment risk in investment portfolio is borne by the policyholder. The name of the funds do not in any way indicate their quality, future prospects or returns. The premium paid in until linked life insurance policies are subject to investment risk associated with capital markets and the unit price of the units may go up or down based on the performance of investment fund and factors influencing the capital market and the policyholder is responsible for his/her decisions Insurance is the subject matter of solicitation.

BEWARE OF SPURIOUS PHONE CALLS AND FICTITIOUS/FRAUDULENT OFFERS: IRDA clarifies to public that IRDA or its officials do not involve inactivities like sale of any kind of insurance or financial products nor invest premiums. IRDA does not announce any bonus. Public receiving such phone calls are requested to lodge a police complaint along with details of phone call, number.

### **About The Fund**

# Date of Inception: 09-Mar-12

**OBJECTIVE:** To provide superior risk-adjusted returns with low volatility at a high level of safety and liquidity through investments in high quality short term fixed income instruments – upto one year maturity.

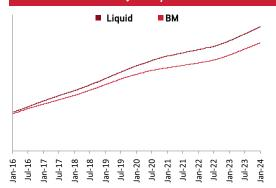
**STRATEGY:** Fund will invest in high quality short-term fixed income instruments – upto one year maturity. The endeavour will be to optimize returns while providing liquidity and safety with very low risk profile.

# NAV as on 31st January 2024: ₹ 21.0456

# **BENCHMARK:** Crisil Liquid Fund Index

# Asset held as on 31st January 2024: ₹ 251.82 Cr

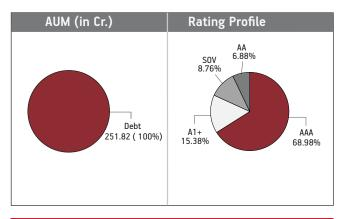




Asset Allocation								
Asset Type	Actual (%)	Define Asset Range						
DEBT INSTRUMENTS	75.94%	20%-100%						
GOVERNMENT SECURITIES	2.19%							
CORPORATE DEBT	73.75%							
ммі	24.06%	0%-80%						
TOTAL	100.00%							

MMI - ₹60.58 in Crores

SECURITIES	Holding
GOVERNMENT SECURITIES	2.19%
7.70% Tamil Nadu SDL Uday 2024 (MD 22/02/2024) 9.11% Madhya Pradesh SDL 2024 (MD 28/05/2024)	1.19% 1.00%
CORPORATE DEBT	73.75%
5.84% Indian Oil Corpn. Ltd. NCD (MD 19/04/2024)	8.70%
5.27% Nabard NCD (MD 29/04/2024)	7.90%
7.25% Larsen & Toubro Ltd NCD (MD 06/05/2024)	6.74%
6.43% Godrej Industries Ltd. NCD MD (26/04/24) (Step Up	6.69%
5.78% NTPC Ltd NCD (MD 29/04/2024)	5.93%
6.19% LIC Housing Finance Ltd NCD (MD 25/11/2024)	5.87%
6.00% Bajaj Finance Limited NCD (MD 10/09/2024)	4.24%
9.34% Rural Electrification Corpn. Ltd. NCD (MD 25/08/2024)	3.99%
7.28% HDFC Bank. NCD Aa-007 MD (01/03/2024)(HDFC)	3.97%
5.70% HDB Financial Services Ltd NCD (MD 25/10/2024)	3.91%
Other Corporate Debt	15.81%
MMI, Deposits, CBLO & Others	24.06%



Sectoral Allocation	
Financial service activities, except insurance and pension funding	47.65%
Housing Industry	9.04%
Civil engineering	8.72%
Manufacture of coke and refined petroleum products	8.70%
Electricity, gas, steam and air conditioning supply	7.91%
Manufacture of chemicals and chemical products	6.69%
CBLO & Other Money Market Securities	6.33%
State Government Securities	2.19%
Others	2.77%

Maturity (in years)	0.40
Yield to Maturity	7.55%
Modified Duration	0.17

# About The Fund Date of Inception: 12-Sep-05

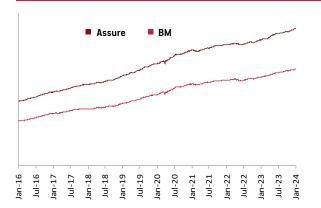
OBJECTIVE: To provide capital conservation at a high level of safety and liquidity through judicious investments in high quality short-term debt.

STRATEGY: To generate better return with low level of risk through investment into fixed interest securities having short-term maturity profile.

# NAV as on 31st January 2024: ₹41.7409

# **BENCHMARK:** Crisil Short Term Bond Fund Index

# Asset held as on 31st January 2024: ₹ 282.16 Cr



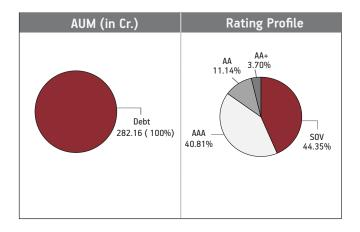
SECURITIES	Holding
GOVERNMENT SECURITIES	41.80%
7.38% GOI 2027 (MD 20/06/2027)	19.69%
5.63% GOI 2026 (MD 12/04/2026)	10.34%
7.37% GOI 2028 (MD 23/10/2028)	5.39%
7.06% GOI 2028 (MD 10/04/2028)	5.32%
8.20% Oil Mkt Co GOI Bond 2024 (MD 15/09/2024)	1.07%
CORPORATE DEBT	54.41%
= === (	0.0101

MMI, Deposits, CBLO & Others	3.78%
Other Corporate Debt	11.53%
8.85% Axis Bank NCD (MD 05/12/2024)	1.78%
7.95% LIC Housing Finance LtdNCD(MD 29/01/2028) Put(27/01/21)	1.79%
7.86 % Nexus Select Trust (MD 16.06.2026)	2.75%
7.92% ABFL NCD (MD 27/12/2027)	3.39%
7.90% Mahindra And Mahindra Fin Serv Ltd NCD (MD 30/08/2027)	3.56%
8.95% Bharti Telecom Limited NCD (MD 04/12/2026)	3.62%
7.77% HDFC Bank. NCD Aa-008 MD (28/06/2027)(HDFC)	3.90%
6.59% Rashtriya Chem. & Fertilizers Ltd. NCD (MD 31/01/2025)	5.57%
8.30% Kotak Infrastructure Debt Fund Ltd NCD (MD 19.05.28)	7.68%
7.70% Axis Finance Limited (MD 08/09/27)	8.84%
CORPORATE DEBT	54.41%
8.20% Oil Mkt Co GOI Bond 2024 (MD 15/09/2024)	1.07%

### FUND MANAGER: Ms. Richa Sharma

Asset Allocation						
Asset Type	Actual (%)	Define Asset Range				
DEBT INSTRUMENTS	96.22%	20%-100%				
GOVERNMENT SECURITIES	41.80%					
CORPORATE DEBT	54.41%					
ммі	3.78%	0%-80%				
TOTAL	100.00					

MMI - ₹10.67 in Crores



Sectoral Allocation	
Central Government Securities	41.80%
Financial service activities, except insurance and pension funding	30.56%
Housing Industry	6.60%
Manufacture of chemicals and chemical products	5.57%
Manufacture of furniture	5.32%
Telecommunications	3.62%
Real estate activities	2.75%
Others	2.22%
CBLO & Other Money Market Securities	1.56%

Maturity (in years)	3.08
Yield to Maturity	7.56%
Modified Duration	2.58

About The Fund Date of Inception: 22-Aug-08

**OBJECTIVE:** To provide capital preservation and regular income, at a high level of safety over a medium term horizon by investing in high quality debt instruments

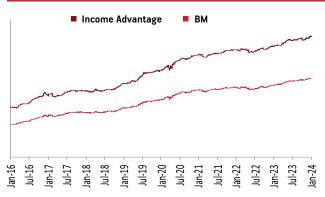
**STRATEGY:** To actively manage the fund by building a portfolio of fixed income instruments with medium term duration. The fund will invest in government securities, high rated corporate bonds, high quality money market instruments and other fixed income securities. The quality of the assets purchased would aim to minimize the credit risk and liquidity risk of the portfolio. The fund will maintain reasonable level of liquidity.

# NAV as on 31st January 2024: ₹ 37.0154

### **BENCHMARK:** Crisil Composite Bond Fund Index & Crisil Liquid Fund Index

### Asset held as on 31st January 2024: ₹ 823.04 Cr

### FUND MANAGER: Ms. Richa Sharma

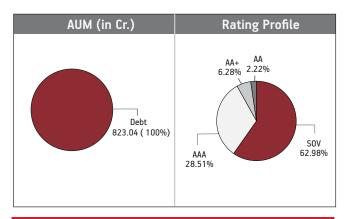


SECURITIES	Holding
GOVERNMENT SECURITIES	60.15%
7.25% GOI 2063 (MD 12/06/2063)	15.74%
7.36% GOI 2052 (MD 12/09/2052)	10.43%
7.30% GOI 2053 (MD 19/06/2053)	9.15%
6.99% GOI 2051 (MD 15/12/2051)	7.83%
7.18% GOI 2037 (MD 24/07/2037)	7.26%
7.54% GOI 2036 (MD 23/05/2036)	4.67%
7.46% GOI 2073 (MD 06/11/2073)	2.80%
7.40% GOI 2062 (MD 19/09/2062)	1.85%
8.19% Karnataka SDL (23/01/2029)	0.17%
8.18% State Developement Loan-Tamilnadu 2028	
(MD 19/12/2028)	0.13%
Other Government Securities	0.12%

Other Government Securities	0.12%
CORPORATE DEBT	36.38%
7.39% SBI Cards & Payment Ltd NCD (MD 15/09/2025)	4.34%
8.95% Bharti Telecom Limited NCD (MD 04/12/2026)	3.72%
7.80% HDFC Bank NCD Aa-010 MD (06/09/2032)(HDFC)	3.06%
5.40% Kotak Mahindra Prime Ltd NCD (MD 20/09/2024)	2.99%
6.35% HDB Financial Services Ltd NCD (MD 11/09/2026)	2.94%
7.95% Mindspace-Reit NCD MD (27/07/2027)	2.03%
8.13 %Aditya Birla Housing Finance Ltd NCD (MD 01/11/2028) 8.83% ONGC Petro Additions Limited	1.98%
NCD (MD 10/03/2025)	1.84%
7.60% Grasim Industries Ltd. NCD (MD 04/06/2024)	1.82%
9.05% Reliance Industries Ltd NCD (MD 17/10/2028)	1.33%
Other Corporate Debt	10.34%
MMI, Deposits, CBLO & Others	3.46%

Asset Allocation						
Asset Type	Actual (%)	Define Asset Range				
DEBT INSTRUMENTS & MMI	100.00%	0%-100%				
GOVERNMENT SECURITIES	60.15%					
CORPORATE DEBT	36.38%					
ММІ	3.46%					
TOTAL	100.00					

MMI - ₹28.49 in Crores



Sectoral Allocation	
Central Government Securities	59.85%
Financial service activities, except insurance and pension funding	20.31%
Telecommunications	3.72%
Housing Industry	3.57%
Real estate activities	2.03%
Office administrative, office support and other business	
support activities	1.84%
Manufacture of textiles	1.82%
CBLO & Other Money Market Securities	1.75%
Manufacture of coke and refined petroleum products	1.33%
Others	3.78%

Maturity (in years)	19.31
Yield to Maturity	7.55%
Modified Duration	7.85

#### **About The Fund** Date of Inception: 01-Jan-14

**OBJECTIVE:** To provide capital preservation and regular income, at a high level of safety over a medium term horizon by investing in high quality debt

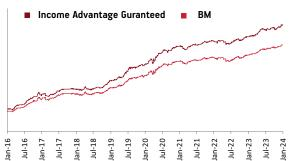
STRATEGY: To actively manage the fund by building a portfolio of fixed income instruments with medium term duration. The fund will invest in government securities, high rated corporate bonds, high quality money market instruments and other fixed income securities. The quality of the assets purchased would aim to minimize the credit risk and liquidity risk of the portfolio. The fund will maintain reasonable level of liquidity.

# NAV as on 31st January 2024: ₹ 20.6677

### BENCHMARK: Crisil Composite Bond Fund Index & Crisil Liquid Fund Index

# Asset held as on 31st January 2024: ₹ 72.52 Cr





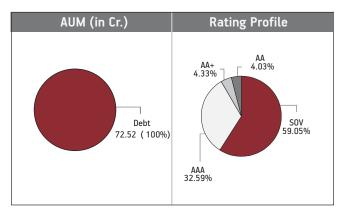
		Inc	ome	: Ad	vant	age	Gur	ante	ed		В	М				,
											بمسيد		بسميها	-	سمد	_
								المر	1	ريسم			بسميها	مسسم	مستر	
						فمهير	سركر	الممهد	Mary Control	_						
	ممد	<u> </u>			<u></u>	مسركم										
≈\$	-															
	_	-	_	-	-	-	_		-	-	-	-	-	-	-	_
Jan-16	Jul-16	ın-17	Jul-17	ın-18	ul-18	ın-19	ul-19	ın-20	ul-20	ın-21	Jul-21	ın-22	ul-22	Jan-23	Jul-23	Jan-24
Р	_	Jā	ā	Р	_	Г	_	- P	_	-0	_	Г	_	- P	_	٦

SECURITIES	Holding
GOVERNMENT SECURITIES	55.86%
7.36% GOI 2052 (MD 12/09/2052)	27.85%
7.30% GOI 2053 (MD 19/06/2053)	8.30%
7.25% GOI 2063 (MD 12/06/2063)	6.87%
7.54% GOI 2036 (MD 23/05/2036)	4.24%
7.46% GOI 2073 (MD 06/11/2073)	3.54%
7.57% GOI (MD 17/06/2033)	3.53%
8.30% GOI 2040 (MD 02/07/2040)	1.52%

8.30% GOI 2040 (MD 02/07/2040)	1.52%
CORPORATE DEBT	39.90%
8.51% Nabard NCD (MD 19/12/2033) Series Ltif 3C	7.28%
7.97% HDFC Bank. NCD Ab-002 MD (17/02/2033)(HDFC)	7.02%
8.14% Nuclear Power Corpn Of India Ltd	
(MD 25/03/2026) Sr-X	5.57%
8.95% Bharti Telecom Limited NCD (MD 04/12/2026)	4.22%
6.59% Rashtriya Chem. & Fertilizers Ltd.	
NCD (MD 31/01/2025)	3.93%
9.25% Power Grid Corporation Ltd NCD (MD 09/03/2027)	2.87%
7.80% HDFC Bank NCD Us-002 MD (03/05/2033)(HDFC)	2.78%
8.70% Power Finance Corporation Ltd.	
NCD (MD 14/05/2025)	2.09%
7.34% Power Finance Corpn. Ltd. NCD (MD 29/09/2035)	1.34%
8.30% Rural Electrification Crp Ltd	
NCD GOI S-VIII MD 25/03/202	0.71%
Other Corporate Debt	2.10%
MMI, Deposits, CBLO & Others	4.24%

Asset Allocation							
Asset Type	Actual (%)	Define Asset Range					
DEBT INSTRUMENTS	95.76%	60%-100%					
GOVERNMENT SECURITIES	55.86%						
CORPORATE DEBT	39.90%						
ММІ	4.24%	0%-40%					
TOTAL	100.00						

MMI - ₹3.08 in Crores



Sectoral Allocation			
Central Government Securities	55.86%		
Financial service activities, except insurance and pension funding	21.92%		
Electricity, gas, steam and air conditioning supply			
Telecommunications	4.22%		
Manufacture of chemicals and chemical products	3.93%		
CBLO & Other Money Market Securities	1.68%		
Housing Industry	0.70%		
Others	2.56%		

Maturity (in years)	18.80
Yield to Maturity	7.56%
Modified Duration	8.04

**About The Fund** Date of Inception: 22-Mar-01

OBJECTIVE: To generate consistent returns through active management of a fixed income portfolio and focus on creating a long-term equity portfolio, which will enhance the yield of the composite portfolio with minimum risk appetite.

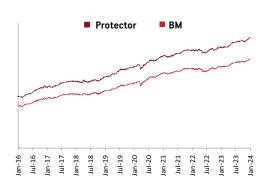
STRATEGY: To invest in fixed income securities with marginal exposure to equity up to 10% at low level of risk. This investment fund is suitable for those who want to preserve their capital and earn steady return on investment through higher exposure to debt securities.

NAV as on 31st January 2024: ₹ 59.8000

BENCHMARK: BSE 100, Crisil Composite Bond Fund Index & Crisil Liquid Fund Index

Asset held as on 31st January 2024: ₹ 293.99 Cr

FUND MANAGER: Mr. Shivraj Gupta (Equity), Ms. Richa Sharma (Debt)



Asset Allocation							
Asset Type	Actual (%)	Define Asset Range					
EQUITY	9.95%	0%-10%					
DEBT INSTRUMENTS & MMI	90.05%	90%-100%					
GOVERNMENT SECURITIES	51.65%						
CORPORATE DEBT	35.33%						
ММІ	3.07%						
TOTAL	100.00%						
MMI = ₹0.02 in Crorec							

SECURITIES	Holding
GOVERNMENT SECURITIES	51.65%
7.26% GOI 2032 (MD 22/08/2032)	13.68%
7.36% GOI 2052 (MD 12/09/2052)	10.99%
7.54% GOI 2036 (MD 23/05/2036)	6.97%
7.88% GOI 2030 (MD 19/03/2030)	5.29%
7.18% GOI 2033 (MD 14/08/2033)	3.31%
6.99% GOI 2051 (MD 15/12/2051)	3.29%
6.54% GOI 2032 (MD 17/01/2032)	3.17%
7.38% GOI 2027 (MD 20/06/2027)	2.06%
7.63% GOI 2059 (MD 17/06/2059)	1.42%
7.30% GOI 2053 (MD 19/06/2053)	0.85%
Other Government Securities	0.62%

7.63% GOI 2059 (MD 17/06/2059)	1.42%
7.30% GOI 2053 (MD 19/06/2053)	0.85%
Other Government Securities	0.62%
CORPORATE DEBT	35.33%
7.49% NHAI NCD MD (01/08/2029)	8.43%
6.48% Sundaram Finance Ltd. NCD (MD 15/05/2026)	5.16%
8.05% HDFC Bank NCD (MD 22/10/2029)-W003 Sr(HDFC)	3.46%
5.65% Bajaj Finance Limited NCD (MD 10/05/2024)	3.38%
5.70% Kotak Mahindra Prime Ltd NCD (MD 19/07/2024)	3.20%
8.00% HDFC Bank. NCD Aa-009 MD (27/07/2032)(HDFC)	2.43%
9.25% Power Grid Corporation Ltd NCD (MD 09/03/2027)	1.77%
8.03% Aditya Birla Finance Ltd Subdebt	
NCD (MD 24/06/2033)	1.43%
7.58% Godrej Industries Ltd. NCD MD (28/09/28) (Step Up	0.99%
8.45 % Sheela Form NCD (MD 06/10/2026) S4	0.85%
Other Corporate Debt	4 2 4 0 /

Equity 29.25 ( 10% ) 5.03% AAA 35.36% Sov 59.61%

Other Corporate Debt	4.24%
EQUITY	9.95%
HDFC Bank Limited	1.05%
Reliance Industries Limited	0.86%
ICICI Bank Limited	0.74%
Infosys Limited	0.49%
ITC Limited	0.35%
Larsen And Toubro Limited	0.33%
Kotak Mahindra Bank Limited	0.26%
Tata Consultancy Services Limited	0.25%
Bharti Airtel Limited	0.24%
Axis Bank Limited	0.23%
Other Equity	5.15%
MMI, Deposits, CBLO & Others	3.07%

Sectoral Allocation	
Central Government Securities	51.65%
Financial service activities, except insurance and pension funding	23.68%
Civil engineering	8.76%
Manufacture of furniture	3.40%
Electricity, gas, steam and air conditioning supply	2.37%
Manufacture of chemicals and chemical products	1.51%
Computer programming, consultancy and related activities	1.11%
Manufacture of coke and refined petroleum products	0.93%
Manufacture of motor vehicles, trailers and semi-trailers	0.55%
Others	6.04%

Maturity (in years)	10.63
Yield to Maturity	7.51%
<b>Modified Duration</b>	5.85

Refer annexure for complete portfolio details.

#### Date of Inception: 22-Mar-01 **About The Fund**

OBJECTIVE: To build your capital and generate better returns at moderate level of risk, over a medium or long-term period through a balance of investment in equity and debt.

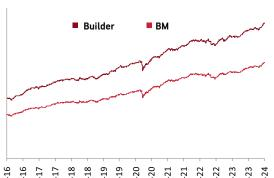
STRATEGY: To generate better return with moderate level of risk through active management of fixed income portfolio and focus on creating long term equity portfolio, which will enhance yield of composite portfolio with low level of risk appetite.

NAV as on 31st January 2024: ₹ 82.7100

BENCHMARK: BSE 100, Crisil Composite Bond Fund Index & Crisil Liquid Fund Index

# Asset held as on 31st January 2024: ₹ 245.91 Cr

FUND MANAGER: Mr. Sujit Lodha (Equity), Ms. Richa Sharma (Debt)



	_	_		_	_		_	_	_		_	_	_		_	_
Jan-16	Jul-16	Jan-17	Jul-17		Jul-18	1	Jul-19	Jan-20	-2	-2	1,1	Jan-22	Jul-22	Jan-23	Jul-23	Jan-24

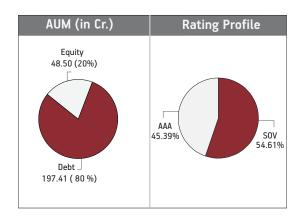
SECURITIES	Holaing
GOVERNMENT SECURITIES	42.21%
7.36% GOI 2052 (MD 12/09/2052)	13.55%
7.54% GOI 2036 (MD 23/05/2036)	9.17%
7.26% GOI 2032 (MD 22/08/2032)	8.18%
6.54% GOI 2032 (MD 17/01/2032)	4.30%
7.88% GOI 2030 (MD 19/03/2030)	4.21%
8.30% GOI 2040 (MD 02/07/2040)	1.57%
7.38% GOI 2027 (MD 20/06/2027)	0.62%
7.30% GOI 2053 (MD 19/06/2053)	0.61%
CORPORATE DEBT	35.37%

CORPORATE DEBT	35.37%
5.70% Kotak Mahindra Prime Ltd NCD (MD 19/07/2024)	8.05%
7.10% Nabard GOI Fully Serviced NCD (MD 08/02/2030)	5.97%
6.00% HDFC Bank. NCD Z-001 MD (29/05/2026)(HDFC)	5.87%
9.25% Power Grid Corporation Ltd NCD (MD 09/03/2027)	3.38%
8.12% Export Import Bank Of India NCD	
(MD 25/04/2031) Sr-T02	2.08%
8.85% Axis Bank NCD (MD 05/12/2024)	2.05%
8.29% MTNL NCD (MD 28/11/2024) Series IV-D 2014	2.04%
8.45% HDFC Bank. NCD MD (18/05/2026)	
(Series P - 012)(HDFC)	1.65%
9.39% Power Finance Corporation Ltd	
NCD (MD 27/08/2029)	1.09%
7.79% Rec Limited NCD 2030 (MD 21/05/2030)	0.98%
Other Corporate Debt	2.21%
FOULTY	10 730/

EQUITY	19.72%
HDFC Bank Limited	1.97%
Reliance Industries Limited	1.70%
ICICI Bank Limited	1.37%
Infosys Limited	1.08%
Larsen And Toubro Limited	0.78%
Tata Consultancy Services Limited	0.71%
ITC Limited	0.69%
Axis Bank Limited	0.56%
Hindustan Unilever Limited	0.56%
Bharti Airtel Limited	0.54%
Other Equity	9.75%
MMI, Deposits, CBLO & Others	2.70%

Asset Allocation		
Asset Type	Actual (%)	Define Asset Range
EQUITY	19.72%	10%-20%
DEBT INSTRUMENTS & MMI	80.28%	80%-90%
GOVERNMENT SECURITIES	42.21%	
CORPORATE DEBT	35.37%	
MMI	2.70%	
TOTAL	100.00%	

MMI - ₹6.63 in Crores



Sectoral Allocation	
Central Government Securities	42.21%
Financial service activities, except insurance and pension funding	35.50%
Electricity, gas, steam and air conditioning supply	4.15%
Telecommunications	2.58%
Computer programming, consultancy and related activities	2.49%
Manufacture of coke and refined petroleum products	2.35%
Manufacture of chemicals and chemical products	1.14%
Manufacture of motor vehicles, trailers and semi-trailers	1.02%
Manufacture of pharmaceuticals, medicinal chemical	
and botanical products	0.89%
Others	7.66%

Maturity (in years)	10.01
Yield to Maturity	7.54%
<b>Modified Duration</b>	5.45

# About The Fund Date of Inception: 18-Jul-05

**OBJECTIVE:** The objective of this investment fund is to achieve value creation of the policyholder at an average risk level over medium to long-term period.

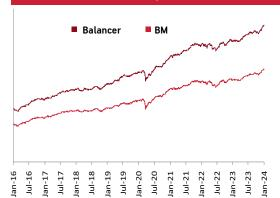
**STRATEGY:** The strategy is to invest predominantly in debt securities with an additional exposure to equity, maintaining medium term duration profile of the portfolio.

NAV as on 31st January 2024: ₹ 55.0241

BENCHMARK: BSE 100, Crisil Composite Bond Fund Index & Crisil Liquid Fund Index

Asset held as on 31st January 2024: ₹ 21.48 Cr

FUND MANAGER: Mr. Sujit Lodha (Equity), Ms. Richa Sharma (Debt)



Asset Allocation		
Asset Type	Actual (%)	Define Asset Range
EQUITY	24.29%	10%-25%
DEBT INSTRUMENTS & MMI	75.71%	75%-90%
GOVERNMENT SECURITIES	61.39%	
CORPORATE DEBT	8.47%	
ММІ	5.86%	
TOTAL	100.00%	

Rating Profile

AAA 11.40%

> SOV 88.60%

61.39%

15.94% 4.42% 3.16% 2.46% 1.36% 1.25% 0.99% 0.90%

8.13%

MMI - ₹1.26 in Crores

SECURITIES	Holding
GOVERNMENT SECURITIES	61.39%
7.38% GOI 2027 (MD 20/06/2027) 7.54% GOI 2036 (MD 23/05/2036) 7.26% GOI 2032 (MD 22/08/2032) 7.36% GOI 2052 (MD 12/09/2052) 7.30% GOI 2053 (MD 19/06/2053) 7.18% GOI 2037 (MD 24/07/2037) 6.54% GOI 2032 (MD 17/01/2032) 7.18% GOI 2033 (MD 14/08/2033) 8.28% GOI (MD 15/02/2032)	23.51% 11.93% 9.36% 7.05% 2.34% 2.32% 2.24% 1.40%
CORPORATE DEBT	8.47%
7.80% HDFC Bank NCD Us-002 MD (03/05/2033)(HDFC) 8.03% Aditya Birla Finance Ltd Subdebt NCD (MD 24/06/2033)	6.56% 1.90%
EOUITY	24.29%

Debt 16.26 ( 76 %)			
Sectoral Allocation			
Central Government Securities			
Financial service activities, except insurance and pension funding			
CBLO & Other Money Market Securities			
Computer programming, consultancy and related activities			
Manufacture of coke and refined petroleum products			
Manufacture of chemicals and chemical products			
Manufacture of motor vehicles, trailers and semi-trailers			
Electricity, gas, steam and air conditioning supply			
Civil engineering			
Others			

AUM (in Cr.)

Equity

5.22 (24%)

7.80% HDFC Bank NCD Us-002 MD (03/05/2033)(HDFC) 8.03% Aditya Birla Finance Ltd Subdebt	6.56%
NCD (MD 24/06/2033)	1.90%
EQUITY	24.29%
HDFC Bank Limited	2.44%
Reliance Industries Limited	2.12%
ICICI Bank Limited	1.75%
Infosys Limited	1.40%
Larsen And Toubro Limited	0.90%
Tata Consultancy Services Limited	0.83%
ITC Limited	0.80%
Axis Bank Limited	0.69%
Kotak Mahindra Bank Limited	0.65%
Hindustan Unilever Limited	0.65%
Other Equity	12.07%
MMI, Deposits, CBLO & Others	5.86%

Maturity (in years)	9.81
Yield to Maturity	7.29%
Modified Duration	5.79

# About The Fund Date of Inception: 22-Mar-01

**OBJECTIVE:** To grow capital through enhanced returns over a medium to long-term period through investments in equity and debt instruments, thereby providing a good balance between risk and return. This investment fund is suitable for those who want to earn higher return on investment through balanced exposure to equity and debt securities.

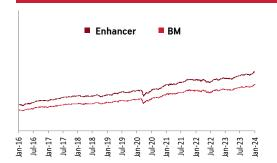
**STRATEGY:** To earn capital appreciation by maintaining a diversified equity portfolio and seek to earn regular returns on the fixed income portfolio by active management resulting in wealth creation for policy owners.

NAV as on 31st January 2024: ₹ 95.7361

BENCHMARK: BSE 100, Crisil Composite Bond Fund Index & Crisil Liquid Fund Index

# Asset held as on 31st January 2024: ₹ 6053.44 Cr

FUND MANAGER: Sameer Mistry (Equity), Ms. Richa Sharma (Debt)



Asset Allocation		
Asset Type	Actual (%)	Define Asset Range
EQUITY	30.36%	20%-35%
DEBT INSTRUMENTS & MMI	69.64%	65%-80%
GOVERNMENT SECURITIES	36.04%	
CORPORATE DEBT	29.39%	
ММІ	4.21%	
TOTAL	100.00%	

MMI - ₹255.02 in Crores

SECURITIES	Holding
GOVERNMENT SECURITIES	36.04%
7.26% GOI 2032 (MD 22/08/2032)	5.64%
7.36% GOI 2052 (MD 12/09/2052)	3.76%
7.54% GOI 2036 (MD 23/05/2036)	3.02%
8.60% GOI 2028 (MD 02/06/2028)	2.44%
7.25% GOI 2063 (MD 12/06/2063)	1.89%
7.30% GOI 2053 (MD 19/06/2053)	1.79%
7.88% GOI 2030 (MD 19/03/2030)	1.45%
8.33% GOI 2036 (07/06/2036)	1.28%
6.99% GOI 2051 (MD 15/12/2051)	1.27%
7.17% GOI 2028 (MD 08/01/2028)	1.16%
Other Government Securities	12.32%

CORPORATE DEBT	29.39%
7.44% NTPC Ltd NCD (MD 25/08/2032) 6.69% NTPC Ltd NCD (MD 13/09/2031) 7.30% Power Grid Corporation NCD (MD 19/06/2027) 7.80% Can Fin Homes Ltd. NCD MD (24/11/2025) 5.23% Nabard NCD S 22C (MD 31/01/2025) 8.30% Rec Limited NCD 2029 (MD 25/06/2029) 8.30% Rural Electrification Crp Ltd NCD GOI S-VIII	1.63% 1.56% 1.22% 0.82% 0.81% 0.68%
MD 25/03/202 7.00% India Infradebt Ltd NCD (MD 12/11/2025) 9.05% Reliance Industries Ltd NCD (MD 17/10/2028) 9.39% Power Finance Corporation Ltd NCD (MD 27/08/2029)	0.64% 0.60% 0.58% 0.45%
Other Corporate Debt	20.40%

EQUITY	30.36%
HDFC Bank Limited	3.14%
Reliance Industries Limited	2.66%
ICICI Bank Limited	2.05%
Infosys Limited	1.63%
Larsen And Toubro Limited	1.13%
ITC Limited	1.05%
Tata Consultancy Services Limited	1.03%
Axis Bank Limited	0.82%
Bharti Airtel Limited	0.77%
Kotak Mahindra Bank Limited	0.72%
Other Equity	15.37%
MMI, Deposits, CBLO & Others	4.21%

AUM (in Cr.)	Rating Profile
Equity 1838.01 (30%) Debt 4215.43 (70%)	AA 2.04% AA- 4.34% O.13% AAA 37.25% SOV 56.25%

Sectoral Allocation	
Central Government Securities	35.12%
Financial service activities, except insurance and pension funding	24.37%
Electricity, gas, steam and air conditioning supply	9.78%
Manufacture of coke and refined petroleum products	3.90%
Computer programming, consultancy and related activities	3.88%
Housing Industry	3.43%
Manufacture of chemicals and chemical products	2.05%
CBLO & Other Money Market Securities	1.75%
Manufacture of motor vehicles, trailers and semi-trailers	1.52%
Others	14.21%

Maturity (in years)	8.89
Yield to Maturity	7.51%
Modified Duration	5.01

# About The Fund Date of Inception: 23-Feb-04

**OBJECTIVE:** To achieve optimum balance between growth and stability to provide long-term capital appreciation with balanced level of risk by investing in fixed income securities and high quality security. This fund option is for those who are willing to take average to high level of risk to earn attractive returns over a long period of time.

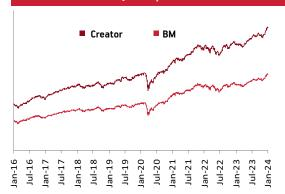
**STRATEGY:** To invest into fixed income securities & maintaining diversified equity portfolio along with active fund management of the policyholder's wealth in long run.

NAV as on 31st January 2024: ₹ 89.5837

BENCHMARK: BSE 100, Crisil Composite Bond Fund Index & Crisil Liquid Fund Index

# Asset held as on 31st January 2024: ₹ 524.26 Cr





Asset Allocation		
Asset Type	Actual (%)	Define Asset Range
EQUITY	50.12%	30%-50%
DEBT INSTRUMENTS & MMI	49.88%	50%-70%
GOVERNMENT SECURITIES	25.39%	
CORPORATE DEBT	21.99%	
MMI	2.51%	
TOTAL	100.00%	

MMI - ₹13.15 in Crores

SECURITIES	Holding
GOVERNMENT SECURITIES	25.39%
6.99% GOI 2051 (MD 15/12/2051) 7.26% GOI 2032 (MD 22/08/2032) 7.54% GOI 2036 (MD 23/05/2036) 7.30% GOI 2053 (MD 19/06/2053) 7.38% GOI 2027 (MD 20/06/2027) 7.69% GOI 2043 (MD 17/06/2043) 0% Strips GOI 2051 (MD 15/06/2029) 7.36% GOI 2052 (MD 12/09/2052) 7.88% GOI 2030 (MD 19/03/2030) 0% Strips GOI 2040 (MD 02/07/2029) Other Government Securities	5.17% 3.84% 2.93% 2.85% 2.60% 2.09% 1.38% 0.99% 0.71% 1.49%
CORPORATE DEBT	21.99%

CORPORATE DEBT	21.99%
8.05% NTPC Ltd NCD (MD 05/05/2026)-Series 60	4.02%
8.00% HDFC Bank. NCD Aa-009 MD (27/07/2032)(HDFC)	1.94%
7.85% LIC Housing Finance Ltd NCD (MD 18/08/2032)	1.93%
8.51% Nabard NCD (MD 19/12/2033) Series Ltif 3C	1.61%
5.75% Sundaram Finance Ltd. NCD (MD 07/05/2024)	1.54%
6.90% Rural Electrification Corpn.Ltd.	
NCD(MD 31/01/2031)204A	1.46%
7.34% Power Finance Corpn. Ltd. NCD (MD 29/09/2035)	1.30%
7.79% Power Finance Corpn. Ltd. NCD (MD 22/07/2030)	1.15%
5.70% Kotak Mahindra Prime Ltd NCD (MD 19/07/2024)	1.04%
8.29% MTNL NCD (MD 28/11/2024) Series IV-D 2014	0.96%
Other Corporate Debt	5.04%
FOILITY	50 12%

0 400/
50.12%
4.87%
4.26%
3.40%
2.87%
1.81%
1.77%
1.67%
1.41%
1.37%
1.32%
25.35%
2.51%

AUM (in Cr.)	Rating Profile
Equity 262.74 ( 50 %)  Debt 261.53 (50 %)	AAA 2.36% SOV 54.95%

Sectoral Allocation	
Financial service activities, except insurance and pension funding	27.16%
Central Government Securities	25.39%
Computer programming, consultancy and related activities	6.26%
Electricity, gas, steam and air conditioning supply	5.95%
Manufacture of coke and refined petroleum products	5.58%
Manufacture of chemicals and chemical products	4.18%
Housing Industry	2.58%
Manufacture of motor vehicles, trailers and semi-trailers	2.41%
Telecommunications	2.28%
Manufacture of pharmaceuticals, medicinal chemical	
and botanical products	2.15%
Others	16.05%

Maturity (in years)	10.65
Yield to Maturity	7.47%
Modified Duration	5.78

Refer annexure for complete portfolio details.

About The Fund Date of Inception: 12-Aug-04

**OBJECTIVE:** To maximize wealth by actively managing a diversified equity portfolio.

**STRATEGY:** To invest in high quality equity security to provide long-term capital appreciation with high level of risk. This fund is suitable for those who want to have wealth maximization over long-term period with equity market dynamics.

# NAV as on 31st January 2024: ₹ 108.7569

# BENCHMARK: BSE 100 & Crisil Liquid Fund Index

# Asset held as on 31st January 2024: ₹ 1250.76 Cr

FUND MANAGER: Mr. Bhaumik Bhatia (Equity), Ms. Richa Sharma (Debt)

		•	Ma	gnif	ier		• [	вм	مرم	May (4)	\/^ \/^	/~. /~.	م مىر	1	
Jan-16 Jul-16	Jan-17 -	Jan-18 -	- Pil-18	Jan-19 -	Jul-19 -	Jan-20 -	Jul-20 -	Jan-21 -	Jul-21 -	Jan-22 -	Jul-22 -	Jan-23	Jul-23	Jan-24 J	

Asset Allocation					
Asset Type	Actual (%)	Define Asset Range			
EQUITY	86.19%	50%-90%			
DEBT INSTRUMENTS & MMI	13.81%	10%-50%			
GOVERNMENT SECURITIES	1.43%				
CORPORATE DEBT	7.74%				
MMI	4.64%				
TOTAL	100.00%				

MMI - ₹58.06 in Crores

SECURITIES	Holding
GOVERNMENT SECURITIES	1.43%
0% Strips GOI 2061(MD 22/02/2030) 0% Strips GOI 2041 (MD 12/12/2030) 0% Strips GOI 2061(MD 22/08/2024) 0% Strips GOI 2061(MD 22/02/2025)	0.53% 0.50% 0.39% 0.01%
CORPORATE DEBT	7.74%
7 00% India Infradeht Ltd NCD (MD 12/11/2025)	2 12%

CORPORATE DEBT         7.74%           7.00% India Infradebt Ltd NCD (MD 12/11/2025)         2.12%           4.50% ONGC NCD (MD 09/02/2024)         2.00%           5.27% Nabard NCD Sr 22B (MD 23/07/2024)         0.95%           7.79% LIC Housing Finance Ltd NCD (MD 18/10/2024)         0.80%           5.78% NTPC Ltd NCD (MD 29/04/2024)         0.40%           6.75% India Infradebt Ltd NCD (MD 14/06/2027)         0.39%           9.30% L And T Infra Debt Fund NCD         00pt:2 (MD 26/06/2024)           9.24% LIC Housing Finance Ltd NCD (MD 30/09/2024)         0.24%           5.74% Rural Electrification Corpn. Ltd.         NCD (MD 20/06/2024)           7.25% Larsen & Toubro Ltd NCD (MD 06/05/2024)         0.16%           0ther Corporate Debt         0.25%	0% Strips GOI 2061(MD 22/08/2024) 0% Strips GOI 2061(MD 22/02/2025)	0.39%
4.50% ONGC NCD (MD 09/02/2024) 2.00% 5.27% Nabard NCD Sr 22B (MD 23/07/2024) 0.95% 7.79% LIC Housing Finance Ltd NCD (MD 18/10/2024) 0.80% 5.78% NTPC Ltd NCD (MD 29/04/2024) 0.40% 6.75% India Infradebt Ltd NCD (MD 14/06/2027) 0.39% 9.30% L And T Infra Debt Fund NCD Opt:2 (MD 26/06/2024) 0.32% 9.24% LIC Housing Finance Ltd NCD (MD 30/09/2024) 0.24% 5.74% Rural Electrification Corpn. Ltd. NCD (MD 20/06/2024) 0.16% 7.25% Larsen & Toubro Ltd NCD (MD 06/05/2024) 0.12%	CORPORATE DEBT	7.74%
Opt:2 (MD 26/06/2024)       0.32%         9.24% LIC Housing Finance Ltd NCD (MD 30/09/2024)       0.24%         5.74% Rural Electrification Corpn. Ltd.       0.16%         NCD (MD 20/06/2024)       0.16%         7.25% Larsen & Toubro Ltd NCD (MD 06/05/2024)       0.12%	4.50% ONGC NCD (MD 09/02/2024) 5.27% Nabard NCD Sr 22B (MD 23/07/2024) 7.79% LIC Housing Finance Ltd NCD (MD 18/10/2024) 5.78% NTPC Ltd NCD (MD 29/04/2024)	2.00% 0.95% 0.80% 0.40%
	Opt:2 (MD 26/06/2024) 9.24% LIC Housing Finance Ltd NCD (MD 30/09/2024) 5.74% Rural Electrification Corpn. Ltd. NCD (MD 20/06/2024)	0.24% 0.16%

Other Corporate Debt	0.25%
EQUITY	86.19%
Reliance Industries Limited	8.37%
HDFC Bank Limited	7.88%
ICICI Bank Limited	6.37%
Infosys Limited	5.04%
Tata Consultancy Services Limited	3.30%
ITC Limited	3.27%
Larsen And Toubro Limited	2.87%
Axis Bank Limited	2.48%
State Bank Of India	2.05%
Kotak Mahindra Bank Limited	1.99%
Other Equity	42.55%
MMI, Deposits, CBLO & Others	4.64%

AUM (in Cr.)	Rating Profile
Equity 1078.01 (86 %) Debt 172.76 (14 %)	A1+ 3.63% S0V 25.37% AAA 71.01%

Sectoral Allocation	
Financial service activities, except insurance and pension funding	29.43%
Computer programming, consultancy and related activities	11.21%
Manufacture of coke and refined petroleum products	8.82%
Electricity, gas, steam and air conditioning supply	4.51%
Manufacture of motor vehicles, trailers and semi-trailers	4.02%
Civil engineering	3.95%
Manufacture of chemicals and chemical products	3.32%
Manufacture of tobacco products	3.27%
Mutual Fund - Liquid	2.73%
Manufacture of pharmaceuticals,medicinal chemical	
and botanical products	2.66%
Others	26.08%

Maturity (in years)	1.27
Yield to Maturity	7.34%
<b>Modified Duration</b>	1.08

### About The Fund Date of Inception: 12-Jun-07

**OBJECTIVE:** To provide long term capital appreciation by actively managing a well-diversified equity portfolio of fundamentally strong blue chip companies. Further, the fund seeks to provide a cushion against the sudden volatility in the equities through some investments in short term money market instruments.

**STRATEGY:** To build and actively manage a well-diversified equity portfolio of value and growth driven stocks by following a research focused investment approach. While appreciating the high risk associated with equities, the fund would attempt to maximize the risk-return pay off for the long-term advantage of the policyholders. The fund will also explore the option of having exposure to quality mid cap stocks. The non-equity portion of the fund will be invested in good rated (P1/A1 & above) money market instruments and fixed deposits. The fund will also maintain a reasonable level of liquidity.

NAV as on 31st January 2024: ₹ 58.8044

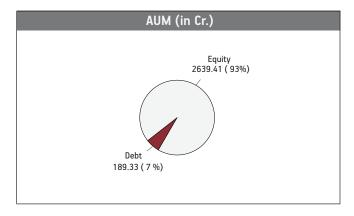
### BENCHMARK: BSE 100 & Crisil Liquid Fund Index

### Asset held as on 31st January 2024: ₹ 2828.74 Cr



Asset Allocation				
Asset Type	Actual (%)	Define Asset Range		
EQUITY	93.31%	80%-100%		
DEBT INSTRUMENTS & MMI	6.69%	0%-20%		
GOVERNMENT SECURITIES	0.00%			
CORPORATE DEBT	0.00%			
ММІ	6.69%			
TOTAL	100.00%			

SECURITIES	Holding
EQUITY	93.31%
Reliance Industries Limited	8.49%
HDFC Bank Limited	7.89%
ICICI Bank Limited	6.26%
Infosys Limited	5.47%
Larsen And Toubro Limited	3.53%
ITC Limited	3.38%
Tata Consultancy Services Limited	3.32%
Hindustan Unilever Limited	2.29%
Ultratech Cement Limited	2.29%
Bharti Airtel Limited	2.28%
Other Equity	48.11%
MMI, Deposits, CBLO & Others	6.69%



Sectoral Allocation	
Financial service activities, except insurance and pension funding	26.12%
Computer programming, consultancy and related activities	12.40%
Manufacture of coke and refined petroleum products	9.48%
Mutual Fund - Liquid	6.15%
Manufacture of chemicals and chemical products	4.94%
Civil engineering	4.77%
Electricity, gas, steam and air conditioning supply	4.49%
Manufacture of motor vehicles, trailers and semi-trailers	4.21%
Manufacture of tobacco products	3.38%
Manufacture of pharmaceuticals,medicinal chemical	
and botanical products	3.35%
Others	20.71%

### About The Fund Date of Inception: 01-Jan-14

**OBJECTIVE:** To provide long term capital appreciation by actively managing a well-diversified equity portfolio of fundamentally strong bluechip companies. Further, the fund seeks to provide a cushion against the sudden volatility in the equities through some investments in short-term money market instruments.

**STRATEGY:** To build and actively manage a well-diversified equity portfolio of value and growth driven stocks by following a research focused investment approach. While appreciating the high risk associated with equities, the fund would attempt to maximise the risk-return pay off for the long-term advantage of the policyholders. The fund will also explore the option of having exposure to quality mid-cap stocks. The non-equity portion of the fund will be invested in good rated (P1/A1 & above) money market instruments and fixed deposits. The fund will also maintain a reasonable level of liquidity.

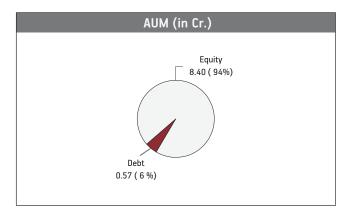
### NAV as on 31st January 2024: ₹ 35.1953

### Asset held as on 31st January 2024: ₹ 8.97 Cr

SECURITIES	Holding
EQUITY	93.69%
Reliance Industries Limited	8.62%
HDFC Bank Limited	8.17%
ICICI Bank Limited	6.36%
Infosys Limited	5.68%
Tata Consultancy Services Limited	3.60%
Larsen And Toubro Limited	3.56%
ITC Limited	3.35%
Bharti Airtel Limited	2.84%
Hindustan Unilever Limited	2.48%
Ultratech Cement Limited	2.38%
Other Equity	46.63%
MMI, Deposits, CBLO & Others	6.31%

Asset Allocation		
Asset Type	Actual (%)	Define Asset Range
EQUITY	93.69%	80%-100%
DEBT INSTRUMENTS	0.00%	0%-20%
GOVERNMENT SECURITIES	0.00%	
CORPORATE DEBT	0.00%	
ММІ	6.31%	0%-20%
TOTAL	100.00%	

MMI - ₹0.57 in Crores



Sectoral Allocation			
Financial service activities, except insurance and pension funding	24.99%		
Computer programming, consultancy and related activities	12.91%		
Manufacture of coke and refined petroleum products	9.37%		
Mutual Fund - Liquid	6.16%		
Electricity, gas, steam and air conditioning supply	5.19%		
Manufacture of chemicals and chemical products			
Manufacture of motor vehicles, trailers and semi-trailers			
Manufacture of pharmaceuticals,medicinal chemical			
and botanical products	3.90%		
Civil engineering	3.76%		
Telecommunications	3.42%		
Others	20.95%		

# About The Fund Date of Inception: 06-Jul-09

**OBJECTIVE:** To generate long-term capital appreciation for policy holders by making investments in fundamentally strong and liquid large cap companies.

STRATEGY: To build and actively manage an equity portfolio of 20 fundamentally strong large cap stocks in terms of market capitalization by following an in-depth research-focused investment approach. The fund will attempt to adequately diversify across sectors. The fund will invest in companies having financial strength, robust, efficient & visionary management, enjoying competitive advantage along with good growth prospects & adequate market liquidity. The fund will adopt a disciplined yet flexible long-term approach towards investing with a focus on generating long-term capital appreciation. The non-equity portion of the fund will be invested in high rated money market instruments and fixed deposits. The fund will also maintain reasonable level of liquidity.

NAV as on 31st January 2024: ₹ 57.4093

BENCHMARK: BSE Sensex & Crisil Liquid Fund Index


# Asset held as on 31st January 2024: ₹ 1909.59 Cr



Asset Allocation		
Asset Type	Actual (%)	Define Asset Range
EQUITY	86.78%	80%-100%
DEBT INSTRUMENTS & MMI	13.22%	0%-20%
GOVERNMENT SECURITIES	0.00%	
CORPORATE DEBT	0.00%	
MMI	13.22%	
TOTAL	100.00%	

MMI - ₹252.50 in Crores

SECURITIES	Holding
EQUITY	86.78%
Reliance Industries Limited	10.01%
Infosys Limited	9.49%
HDFC Bank Limited	8.55%
ICICI Bank Limited	7.66%
Tata Consultancy Services Limited	5.28%
ITC Limited	4.93%
Larsen And Toubro Limited	4.93%
Hindustan Unilever Limited	4.69%
Bharti Airtel Limited	3.47%
State Bank Of India	3.08%
Other Equity	24.69%
MMI, Deposits, CBLO & Others	13.22%



Sectoral Allocation			
Financial service activities, except insurance and pension funding	27.57%		
Computer programming, consultancy and related activities	14.77%		
Mutual Fund - Liquid	12.51%		
Manufacture of coke and refined petroleum products	10.01%		
Manufacture of tobacco products			
Civil engineering	4.93%		
Manufacture of chemicals and chemical products	4.69%		
Manufacture of motor vehicles, trailers and semi-trailers	4.58%		
Telecommunications	3.47%		
Electricity, gas, steam and air conditioning supply	3.00%		
Others	9.55%		

# About The Fund Date of Inception: 30-0ct-07

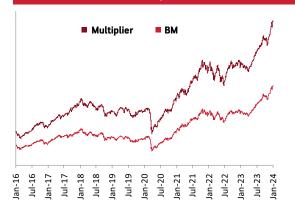
**OBJECTIVE:** To provide long-term wealth maximization by actively managing a well-diversified equity portfolio, predominantly comprising of companies whose market capitalisation is close to Rs. 1000 crores and above.

**STRATEGY:** To build and actively manage a well-diversified equity portfolio of value and growth driven stocks by following a research driven investment approach. The investments would be predominantly made in mid-cap stocks, with an option to invest 30% in large-cap stocks as well. While appreciating the high risk associated with equities, the fund would attempt to maximize the risk-return pay-off for the long-term advantage of the policyholders. The fund will also maintain reasonable level of liquidity.

# NAV as on 31st January 2024: ₹ 83.9631

# **BENCHMARK:** Nifty Midcap 100 & Crisil Liquid Fund Index

# Asset held as on 31st January 2024: ₹ 4124.14 Cr



# **FUND MANAGER:** Mr. Bhaumik Bhatia (Equity)

Asset Allocation		
Asset Type	Actual (%)	Define Asset Range
EQUITY	95.10%	80%-100%
DEBT INSTRUMENTS & MMI	4.90%	0%-20%
GOVERNMENT SECURITIES	0.28%	
CORPORATE DEBT	0.40%	
MMI	4.21%	
TOTAL	100.00%	

MMI - ₹173.78 in Crores

SECURITIES	Holding
GOVERNMENT SECURITIES	0.28%
7.70% Tamil Nadu SDL Uday 2024 (MD 22/02/2024) 9.48% Andhra Pradesh SDL 2024 (MD 26/03/2024) 8.20% GOI Oil (MD 12/02/2024)	0.15% 0.08% 0.06%
Corporate Debt	0.40%
8.02% BPCL Ltd NCD (MD 11/03/2024) 7.42% Power Finance Corpn. Ltd. NCD (19/11/2024) 7.25% Larsen & Toubro Ltd NCD (MD 06/05/2024) 5.84% Indian Oil Corpn. Ltd. NCD (MD 19/04/2024)	0.12% 0.12% 0.11% 0.05%
EQUITY	95.10%
Rural Electrification Corporation Limited	4.04%

5.84% Indian Uil Lorpn. Ltd. NLD (MD 19/04/2024)	0.05%
EQUITY	95.10%
Rural Electrification Corporation Limited	4.04%
NHPC Limited	2.41%
Updater Services Ltd	2.00%
Max Healthcare Institute Limited	1.87%
Can Fin Homes Ltd	1.69%
Sterling And Wilson Solar Limited.	1.64%
Coforge Limited	1.61%
Fedral Bank Limited	1.59%
Sula Vineyards Limited	1.52%
Jk Tyre & Industries Limited	1.52%
Other Equity	75.22%
MMI, Deposits, CBLO & Others	4.21%

AUM (in Cr.)
Equity 3922.20 ( 95%) Debt 201.93 (5% )

Sectoral Allocation			
Financial service activities, except insurance and pension funding			
Computer programming, consultancy and related activities	7.45%		
Manufacture of chemicals and chemical products	7.17%		
Electricity, gas, steam and air conditioning supply	6.08%		
Manufacture of pharmaceuticals, medicinal chemical			
and botanical products			
Manufacture of machinery and equipment n.e.c.			
Manufacture of electrical equipment	4.25%		
Human health activities	3.71%		
Manufacture of rubber and plastics products			
Manufacture of motor vehicles, trailers and semi-trailers			
Others	40.56%		

# About The Fund Date of Inception: 09-Mar-12

**OBJECTIVE:** To provide long-term wealth creation by actively managing portfolio through investment in selective businesses. Fund will not invest in businesses that provide goods or services in gambling, lottery /contests, animal produce, liquor, tobacco, entertainment like films or hotels, banks and financial institutions.

**STRATEGY:** To build and actively manage a well-diversified equity portfolio of value and growth driven fundamentally strong companies by following a research-focused investment approach. Equity investments in companies will be made in strict compliance with the objective of the fund. The fund will not invest in banks and financial institutions and companies whose interest income exceeds 3% of total revenues. Investment in leveraged-firms is restrained on the provision that heavily indebted companies ought to serve a considerable amount of their revenue in interest payments.

### NAV as on 31st January 2024: ₹ 66.0050

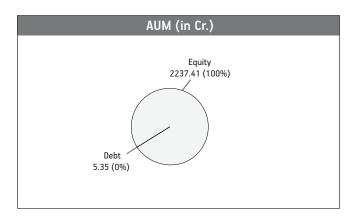
Asset held as on 31st January 2024: ₹ 2242.76 Cr

FUND MANAGER: Mr. Sameer Mistry (Equity), Mr. Shivraj Gupta (Co-Fund Manager)

SECURITIES	Holding
Corporate Debt	0.00%
5.50% Britannia Bonus NCD (MD 03/06/2024)	0.00%
EQUITY	99.76%
Reliance Industries Limited Infosys Limited Tata Consultancy Services Limited Sterling And Wilson Solar Limited. Hindustan Unilever Limited Larsen And Toubro Limited NHPC Limited Sun Pharmaceuticals Industries Limited Ultratech Cement Limited Tata Motors Limited	8.19% 6.63% 3.45% 3.41% 3.39% 3.35% 3.17% 3.14% 3.08% 3.03%
Other Equity  MMI, Deposits, CBLO & Others	58.92% <b>0.23%</b>

Asset Allocation		
Asset Type	Actual (%)	Define Asset Range
EQUITY	99.76%	80%-100%
DEBT INSTRUMENTS & MMI	0.24%	0%-20%
GOVERNMENT SECURITIES	0.00%	
CORPORATE DEBT	0.00%	
ММІ	0.23%	
TOTAL	100.00%	

MMI - ₹5.25 in Crores



Sectoral Allocation	
Computer programming, consultancy and related activities	13.00%
Manufacture of chemicals and chemical products	8.86%
Civil engineering	8.78%
Manufacture of coke and refined petroleum products	8.19%
Manufacture of pharmaceuticals,medicinal chemical	
and botanical products	7.75%
Manufacture of motor vehicles, trailers and semi-trailers	7.64%
Electricity, gas, steam and air conditioning supply	5.97%
Manufacture of computer, electronic and optical products	5.34%
Manufacture of food products	4.45%
Manufacture of machinery and equipment n.e.c.	4.11%
Others	25.91%

### About The Fund Date of Inception: 09-Mar-12

**OBJECTIVE:** To provide long-term wealth maximization by managing a well-diversified equity portfolio predominantly comprising of deep value stocks with strong price and earnings momentum.

**STRATEGY:** To build and manage a well-diversified equity portfolio of value and momentum driven stocks by following a prudent mix of qualitative and quantitative investment factors. This strategy has outperformed the broader market indices over long-term. The fund would seek to identify companies, which have attractive business fundamentals, competent management and prospects of robust future growth and are yet available at a discount to their intrinsic value and display good momentum. The fund will also maintain reasonable levels of liquidity.

### NAV as on 31st January 2024: ₹ 42.6636

### BENCHMARK: BSE 100 & Crisil Liquid Fund Index

### Asset held as on 31st January 2024: ₹ 681.61 Cr






Asset Allocation		
Asset Type	Actual (%)	Define Asset Range
EQUITY	96.27%	80%-100%
DEBT INSTRUMENTS & MMI	3.73%	0%-20%
GOVERNMENT SECURITIES	0.00%	
CORPORATE DEBT	0.01%	
ММІ	3.72%	
TOTAL	100.00%	
	·	

MMI - ₹25.36 in Crores

SECURITIES	Holding
Corporate Debt	0.01%
5.50% Britannia Bonus NCD (MD 03/06/2024)	0.01%
EQUITY	96.27%
HDFC Bank Limited	7.76%
ICICI Bank Limited	7.75%
Infosys Limited	5.60%
ITC Limited	4.72%
Pricol Limited	4.33%
State Bank Of India	3.77%
Tata Consultancy Services Limited	3.48%
NHPC Limited	2.89%
SJS Enterprises	2.83%
Updater Services Ltd	2.57%
Other Equity	50.58%
MMI, Deposits, CBLO & Others	3.72%



Sectoral Allocation	
Financial service activities, except insurance and pension funding	24.39%
Computer programming, consultancy and related activities	13.81%
Electricity, gas, steam and air conditioning supply	9.16%
Manufacture of motor vehicles, trailers and semi-trailers	7.27%
Manufacture of tobacco products	4.72%
Manufacture of machinery and equipment n.e.c.	4.55%
Manufacture of pharmaceuticals,medicinal chemical	
and botanical products	4.36%
Manufacture of chemicals and chemical products	4.13%
CBLO & Other Money Market Securities	3.70%
Office administrative, office support and other business	
support activities	2.57%
Others	21.34%

About The Fund Date of Inception: 24-Sep-15

**OBJECTIVE:** To provide capital appreciation by investing in a portfolio of equity shares that form part of a capped nifty Index.

**STRATEGY:** To invest in all the equity shares that form part of the Capped Nifty in the same proportion as the Capped Nifty. The Capped Nifty Index will have all 50 companies that form part of Nifty index and will be rebalanced on a quarterly basis. The index composition will change with every change in the price of Nifty constituents. Rebalancing to meet the capping requirements will be done on a quarterly basis.

# NAV as on 31st January 2024: ₹ 27.8489


### Asset held as on 31st January 2024: ₹ 182.29 Cr

SECURITIES	Holding
EQUITY	99.43%
Reliance Industries Limited	9.69%
HDFC Bank Limited	7.61%
ICICI Bank Limited	6.88%
Infosys Limited	6.24%
Larsen And Toubro Limited	5.03%
ITC Limited	4.79%
Tata Consultancy Services Limited	4.05%
Bharti Airtel Limited	3.62%
Axis Bank Limited	2.82%
Hindustan Unilever Limited	2.71%
Other Equity	45.98%
MMI. Deposits. CBLO & Others	0.57%

# FUND MANAGER: Mr. Bhaumik Bhatia (Equity)

Asset Allocation		
Asset Type	Actual (%)	Define Asset Range
EQUITY	99.43%	90%-100%
DEBT INSTRUMENTS	0.00%	0%-10%
GOVERNMENT SECURITIES	0.00%	
CORPORATE DEBT	0.00%	
ммі	0.57%	0%-10%
TOTAL	100.00%	

MMI - ₹1.05 in Crores



Sectoral Allocation	
Financial service activities, except insurance and pension funding	26.36%
Computer programming, consultancy and related activities	14.15%
Manufacture of coke and refined petroleum products	10.28%
Manufacture of motor vehicles, trailers and semi-trailers	6.01%
Civil engineering	5.03%
Manufacture of tobacco products	4.79%
Manufacture of chemicals and chemical products	4.67%
Manufacture of pharmaceuticals,medicinal chemical	
and botanical products	4.24%
Telecommunications	3.62%
Manufacture of Basic Metals	3.35%
Others	17.49%

**About The Fund** Date of Inception: 24-Sep-15

OBJECTIVE: To provide capital appreciation by investing in a suitable mix of cash, debt and equities. The investment strategy will involve a flexible policy for allocating assets among equities, bonds and cash.

STRATEGY: To appropriately allocate money between equity, debt and money market instruments, to take advantage of the movement of asset prices resulting from changing financial and economic conditions.

### NAV as on 31st January 2024: ₹ 24.5074

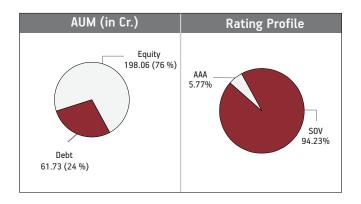
### Asset held as on 31st January 2024: ₹ 259.80 Cr

# FUND MANAGER: Mr. Sameer Mistry (Equity), Ms. Richa Sharma (Debt)

Asset field as off 31st january 2024. ( 233.00 ci	
SECURITIES	Holding
GOVERNMENT SECURITIES	21.49%
7.18% GOI 2037 (MD 24/07/2037)	5.75%
7.30% GOI 2053 (MD 19/06/2053)	3.09%
6.99% GOI 2051 (MD 15/12/2051)	2.98%
0% Strips GOI 2061(MD 22/08/2029)	1.59%
0% Strips GOI 2040(MD 02/07/2028)	1.53%
0% Strips GOI 2040(MD 02/01/2029)	1.48%
0% Strips GOI 2061(MD 22/02/2030)	1.28%
0% Strips GOI 2033(MD 10/05/2029)	1.10%
7.54% GOI 2036 (MD 23/05/2036)	1.06%
0% Strips GOI 2033(MD 10/11/2029)	1.06%
Other Government Securities	0.58%
CORPORATE DEBT	1.36%
Tata Ind Ltd. Zero Coupon (6.69% Xirr) NCD (MD 16/01/2026) 8.40% Power Grid Corporation NCD (MD 27/05/2030) [L] 8.49% NTPC Ltd Bonus NCD Part Redemption MD (25/03/2025) (Fv	0.69% 0.48% 0.20%
EQUITY	76.24%
HDFC Bank Limited	7.73%
Reliance Industries Limited	7.69%
ICICI Bank Limited	6.88%
Infosys Limited	4.98%
Larsen And Toubro Limited ITC Limited	3.24% 2.97%
Tata Consultancy Services Limited	2.97%
Kotak Mahindra Bank Limited	2.73%
Bharti Airtel Limited	2.31%
Hindustan Unilever Limited	2.28%
Other Equity	33.11%
MMI, Deposits, CBLO & Others	0.91%

Asset Allocation		
Asset Type	Actual (%)	Define Asset Range
EQUITY	76.24%	10%-80%
DEBT INSTRUMENTS	22.85%	10%-80%
GOVERNMENT SECURITIES	21.49%	
CORPORATE DEBT	1.36%	
MMI	0.91%	0%-40%
TOTAL	100.00%	

MMI - ₹2.36 in Crores



Sectoral Allocation	
Financial service activities, except insurance and pension funding	25.01%
Central Government Securities	21.49%
Computer programming, consultancy and related activities	10.57%
Manufacture of coke and refined petroleum products	8.49%
Electricity, gas, steam and air conditioning supply	4.58%
Manufacture of chemicals and chemical products	4.32%
Manufacture of motor vehicles, trailers and semi-trailers	3.64%
Civil engineering	3.24%
Manufacture of pharmaceuticals,medicinal chemical	
and botanical products	3.07%
Manufacture of tobacco products	2.97%
Others	12.62%

Maturity (in years)	13.30
Yield to Maturity	7.31%
Modified Duration	7.38

About The Fund Date of Inception: 15-Feb-19

OBJECTIVE: To provide capital appreciation by investing in equity and equity related instruments of multi-national companies.

**STRATEGY:** The fund will predominantly invest in companies where FII / FDI and MNC parent combined holding is more than 50%. This theme has outperformed the broader market indices over long-term. The companies chosen are likely to have above average growth, enjoy distinct competitive advantages, and have superior financial strengths. The fund will also invest in high quality money market instruments and maintain adequate liquidity.

# NAV as on 31st January 2024: ₹ 16.7819

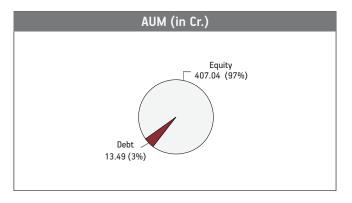
### Asset held as on 31st January 2024: ₹ 420.53 Cr

FUND MANAGER: Mr. Sujit Lodha (Equity), Ms. Richa Sharma (Debt)

SECURITIES	Holding
GOVERNMENT SECURITIES	1.55%
0% Strips GOI 2041 (MD 12/06/2030)	1.55%
EQUITY	96.79%
Nestle India Limited	8.50%
Oracle Financial Services Software Limited	8.03%
Maruti Suzuki India Limited	6.59%
Glaxosmithkline Pharmaceuticals Limited	6.36%
Hindustan Unilever Limited	5.68%
Abbott India Ltd	4.48%
Honeywell Automation India Ltd	3.89%
Gmm Pfaudler Limited	3.73%
Siemens Limited	3.07%
Bayer Cropscience Limited	3.05%
Other Equity	43.40%
MMI, Deposits, CBLO & Others	1.66%

Asset Allocation		
Asset Type	Actual (%)	Define Asset Range
EQUITY	96.79%	80%-100%
DEBT INSTRUMENTS & MMI	3.21%	0%-20%
GOVERNMENT SECURITIES	1.55%	
CORPORATE DEBT	0.00%	
ММІ	1.66%	
TOTAL	100.00%	

MMI - ₹6.99 in Crores



Sectoral Allocation	
Manufacture of chemicals and chemical products	14.18%
Manufacture of pharmaceuticals,medicinal chemical	
and botanical products	11.36%
Computer programming, consultancy and related activities	10.95%
Manufacture of motor vehicles, trailers and semi-trailers	10.85%
Manufacture of food products	8.50%
Manufacture of machinery and equipment n.e.c.	8.03%
Manufacture of electrical equipment	7.23%
Manufacture of other non-metallic mineral products	5.39%
Manufacture of computer, electronic and optical products	3.89%
Manufacture of rubber and plastics products	3.23%
Others	16.38%

About The Fund Date of Inception: 20-Nov-23

**OBJECTIVE:** To provide long-term wealth maximization by actively managing a well-diversified equity portfolio, predominantly comprising of small cap companies (as per SEBI classification). Further, the fund would also seek to provide a cushion against the sudden volatility in the equities through some investments in debt and money market instruments.

**STRATEGY:** Active Fund Management with potentially 100% equity exposure. Research based investment approach with a dedicated & experienced inhouse research team. Identify undervalued stocks in the growth phase. Focus on niche players with competitive advantage, in the sunrise industry & potential of being tomorrow's mid cap. Emphasize on early identification of stocks. 50-100% will be invested in small cap companies and 0-50% in mid cap companies.

NAV as on 31st January 2024: ₹ 10.9116


BENCHMARK: 90%- Nifty Smallcap 100 and 10% CRISIL Liquid Fund Index

Asset held as on 31st January 2024: ₹ 8.04 Cr

SECURITIES	Holding
EQUITY	89.15%
Medi Assist Healthcare Services Ltd	6.14%
Epack Durable Ltd	3.14%
Sterling And Wilson Solar Limited.	2.87%
Cyient Limited	2.65%
Karur Vysya Bank Limited	2.25%
National Aluminium Company Limited	2.00%
Exide Industries Limited	1.98%
IDFC Limited	1.93%
Fedral Bank Limited	1.81%
RBL Bank Limited	1.80%
Other Equity	62.58%
MMI, Deposits, CBLO & Others	10.85%

Asset Allocation		
Asset Type	Actual (%)	Define Asset Range
EQUITY	89.15%	80%-100%
DEBT INSTRUMENTS & MMI	10.85%	0%-20%
GOVERNMENT SECURITIES	0.00%	
CORPORATE DEBT	0.00%	
MMI	10.85%	
TOTAL	100.00%	

MMI - ₹0.87 in Crores



Sectoral Allocation	
Financial service activities, except insurance and pension funding	18.64%
Mutual Fund - Liquid	9.06%
Other financial activities	7.37%
Computer programming, consultancy and related activities	7.18%
Manufacture of machinery and equipment n.e.c.	5.54%
CBLO & Other Money Market Securities	5.35%
Manufacture of pharmaceuticals,medicinal chemical	
and botanical products	4.95%
Manufacture of electrical equipment	4.40%
Civil engineering	4.27%
Electricity, gas, steam and air conditioning supply	3.94%
Others	29.30%

About The Fund Date of Inception: 21-Nov-23

**OBJECTIVE:** To focus on investing in select companies from the Investment universe, which conduct business in socially and environmentally responsible manner while maintaining governance standards.

STRATEGY: To invest in companies demonstrating sustainable practices across Environment, Social and Governance theme. The ESG theme has outperformed the broader market indices over long-term. The companies chosen are likely to have strong growth, enjoy distinct competitive advantages, and have sustainable business models and financial strength. The fund will also invest in high quality money market instruments and maintain adequate liquidity.

### NAV as on 31st January 2024: ₹ 10.5400

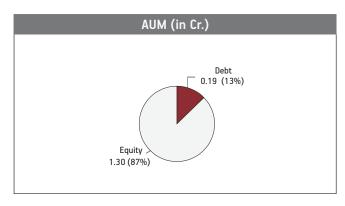
# Asset held as on 31st January 2024: ₹ 1.49 Cr

### FUND MANAGER: Mr. Bhaumik Bhatia (Equity)

SECURITIES	Holding
EQUITY	87.33%
Epack Durable Ltd	5.67%
Medi Assist Healthcare Services Ltd	5.41%
Reliance Industries Limited	5.38%
Infosys Limited	5.20%
Pricol Limited	5.16%
HDFC Bank Limited	4.63%
ICICI Bank Limited	4.43%
Axis Bank Limited	3.45%
Kotak Mahindra Bank Limited	3.32%
HCL Technologies Limited	2.65%
Other Equity	42.04%
MMI, Deposits, CBLO & Others	12.67%

Asset Allocation		
Asset Type	Actual (%)	Define Asset Range
EQUITY	87.33%	80%-100%
DEBT INSTRUMENTS & MMI	12.67%	0%-20%
GOVERNMENT SECURITIES	0.00%	
CORPORATE DEBT	0.00%	
MMI	12.67%	
TOTAL	100.00%	

MMI - ₹0.19 in Crores



Sectoral Allocation	
Financial service activities, except insurance and pension funding	20.95%
Computer programming, consultancy and related activities	12.11%
CBLO & Other Money Market Securities	10.10%
Manufacture of motor vehicles, trailers and semi-trailers	8.78%
Manufacture of chemicals and chemical products	5.92%
Electricity, gas, steam and air conditioning supply	5.83%
Manufacture of machinery and equipment n.e.c.	5.67%
Other financial activities	5.41%
Manufacture of coke and refined petroleum products	5.38%
Manufacture of pharmaceuticals, medicinal chemical	
and botanical products	3.04%
Others	16.81%

About The Fund Date of Inception: 15-Feb-10

**OBJECTIVE:** To optimise the participation in an actively managed well-diversified equity portfolio of fundamentally strong blue chip companies while using debt instruments and derivatives to lock-in capital appreciations. The use of derivatives will be for hedging purposes only and as approved by the IRDA.

**STRATEGY:** To dynamically manage the allocation between equities and fixed income instruments, while using derivatives when necessary and for hedging purposes only. The equity investment strategy will revolve around building and actively managing a well-diversified equity portfolio of value & growth driven fundamentally strong blue chip companies by following a research-focused investment approach. On the fixed income side, investments will be made in government securities, high rated corporate bonds and money market instruments.

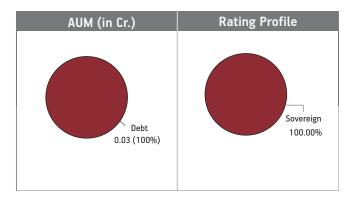
# NAV as on 31st January 2024: ₹ 23.0178

Asset held as on 31st January 2024: ₹ 0.03 Cr	FUND MANAGER: Mr. Sameer Mistry (Equity), Ms. Richa Sharma (Debt)
---	---

SECURITIES	Holding
MMI, Deposits, CBLO & Others	100.00%

Asset Allocation		
Asset Type	Actual (%)	Define Asset Range
DEBT INSTRUMENTS & MMI	100.00%	0%-100%
GOVERNMENT SECURITIES	0.00%	
CORPORATE DEBT	0.00%	
MMI	100.00%	
TOTAL	100.00%	

MMI - ₹0.03 in Crores



Sectoral Allocation	
CBLO & Other Money Market Securities	95.45%
Others	4.55%

# About The Fund Date of Inception: 20-Sep-10

**OBJECTIVE:** To optimize the participation in an actively managed well-diversified equity portfolio of fundamentally strong blue chip companies while using debt instruments and derivatives to lock-in capital appreciations. The use of derivatives will be for hedgingpurposes only and as approved by the IRDA.

**STRATEGY:** To dynamically manage the allocation between equities and fixed income instruments, while using derivatives when necessary and for hedging purposes only. The equity investment strategy will revolve around building and actively managing awell-diversified equity portfolio of value & growth driven fundamentally strong blue-chipcompanies by following a research-focused investment approach. On the fixed income side, investments will be made in government securities, high rated corporate bonds and money market instruments.

# NAV as on 31st January 2024: ₹ 20.9202

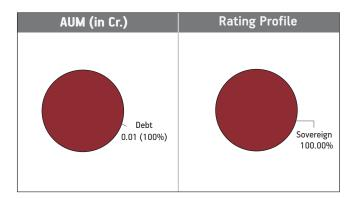
Asset held as on 31st January 2024: ₹ 0.01 Cr

FUND MANAGER: Mr. Sameer Mistry (Equity), Ms. Richa Sharma (Debt)

SECURITIES	Holding
MMI, Deposits, CBLO & Others	100.00%

Asset Allocation		
Asset Type	Actual (%)	Define Asset Range
DEBT INSTRUMENTS & MMI	100.00%	0%-100%
GOVERNMENT SECURITIES	0.00%	
CORPORATE DEBT	0.00%	
ММІ	100.00%	
TOTAL	100.00%	

MMI - ₹0.01 in Crores



Sectoral Allocation	
Others	51.06%
CBLO & Other Money Market Securities	48.94%

Yield to Maturity	6.67%

# About The Fund Date of Inception: 16-Dec-09

**OBJECTIVE:** To optimize the participation in an actively managed well-diversified equity portfolio of fundamentally strong blue chip companies which using debt instruments and derivatives to ensure capital protection after five years. The use of derivatives will be for hedging purposes only and as approved by the IRDA.

**STRATEGY:** To dynamically manage the allocation between equities and fixed income instruments, while using derivatives when necessary and for hedging purposes only. The equity investment strategy will revolve around building and actively managing a well-diversified equity portfolio of value & growth driven fundamentally strong blue-chip companies by following a research-focused investment approach. On the fixed income side, investments will be made in government securities, high rated corporate bonds and money market instruments.

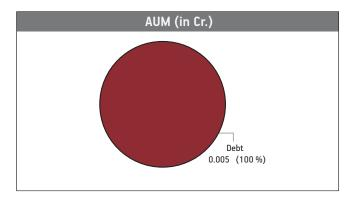
# NAV as on 31st January 2024: ₹ 20.5816

Asset held as on 31st January 2024: ₹ 0.00 Cr	FUND MANAGER: Mr. Sameer Mistry (Equity), Ms. Richa Sharma (Debt)
---	---

SECURITIES	Holding
MMI, Deposits, CBLO & Others	100.00%

Asset Allocation		
Asset Type	Actual (%)	Define Asset Range
DEBT INSTRUMENTS & MMI	100.00%	0%-100%
GOVERNMENT SECURITIES	0.00%	
CORPORATE DEBT	0.00%	
MMI	100.00%	
TOTAL	100.00%	

MMI - ₹0.00 in Crores



Sectoral Allocation		
Others	100.00%	

# About The Fund Date of Inception: 12-Mar-03

**OBJECTIVE:** The objective of this Investment Fund Option is to generate consistent returns through active management of fixed income portfolio and focus on creating long-term equity portfolio, which will enhance yield of composite portfolio with minimum risk.

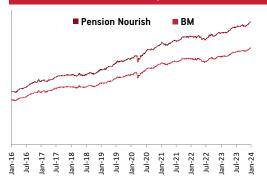
**STRATEGY:** To invest in fixed income securities with marginal exposure to equity up to 10% at low level of risk. This product is suitable for those who want to preserve their capital and earn steady return on investment through higher exposure to debt securities.

# NAV as on 31st January 2024: ₹ 51.6128

# BENCHMARK: BSE 100, Crisil Composite Bond Fund Index & Crisil Liquid Fund Index

### Asset held as on 31st January 2024: ₹ 7.03 Cr

FUND MANAGER: Mr. Bhaumik Bhatia (Equity), Ms. Richa Sharma (Debt)



Asset Allocation		
Asset Type	Actual (%)	Define Asset Range
EQUITY	9.73%	0%-10%
DEBT INSTRUMENTS & MMI	90.27%	90%-100%
GOVERNMENT SECURITIES	43.90%	
CORPORATE DEBT	34.38%	
ММІ	12.00%	
TOTAL	100.00%	
	•	•

MMI - ₹0.84 in Crores

SECURITIES	Holding
GOVERNMENT SECURITIES	43.90%
7.26% GOI 2032 (MD 22/08/2032) 6.99% GOI 2051 (MD 15/12/2051) 6.54% GOI 2032 (MD 17/01/2032) 7.54% GOI 2036 (MD 23/05/2036) 8.30% GOI 2040 (MD 02/07/2040) 7.40% GOI 2062 (MD 19/09/2062) 7.30% GOI 2053 (MD 19/06/2053) 7.18% GOI 2037 (MD 24/07/2037)	12.87% 11.01% 8.21% 4.37% 3.14% 1.45% 1.43% 1.42%

CORPORATE DEBT	34.38%
5.75% Sundaram Finance Ltd. NCD (MD 07/05/2024)	9.91%
7.80% HDFC Bank NCD Us-002 MD (03/05/2033)(HDFC)	8.60%
8.22% Nabard GOI NCD Pmayg-Pb-2 (MD 13/12/2028)	4.38%
8.30% IRFC NCD (MD 25/03/2029)	4.38%
7.68% Power Finance Corporation Ltd	
(MD 15/07/2030) Sr 201	2.84%
7.44% Power Finance Corpn. Ltd. NCD (MD 11/06/2027)	2.82%
8.40% Cholamandalam Invt And Fin Co Ltd	
NCD (MD 09/08/2028)	1.44%
8.49% NTPC Ltd Bonus NCD Part Redemption	
MD (25/03/2025) (FV)	0.01%
FALLEY	

1.44%
0.01%
9.73%
1.08%
1.03%
0.75%
0.64%
0.39%
0.38%
0.31%
0.27%
0.26%
0.26%
4.36%
12.00%

AUM (in Cr.)	Rating Profile
Equity 0.68 (10 %)  Debt 6.35 (90%)	AAA 37.38% SOV 60.98%

Sectoral Allocation			
Central Government Securities	43.90%		
Financial service activities, except insurance and pension funding	37.48%		
CBLO & Other Money Market Securities	9.82%		
Computer programming, consultancy and related activities			
Manufacture of coke and refined petroleum products			
Manufacture of chemicals and chemical products			
Manufacture of pharmaceuticals,medicinal chemical			
and botanical products	0.46%		
Manufacture of motor vehicles, trailers and semi-trailers	0.39%		
Manufacture of tobacco products			
Others	4.64%		

Maturity (in years)	9.83
Yield to Maturity	7.38%
Modified Duration	5.45

#### **About The Fund** Date of Inception: 18-Mar-03

OBJECTIVE: This Investment Fund Option helps you grow your capital through enhanced returns over a medium to long term period through investments in equity and debt instruments, thereby providing a good balance between risk and return. This Investment Fund Option is suitable for those who want to earn a higher return on investment through balanced exposure to equity and debt securities.

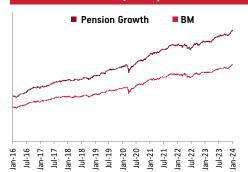
STRATEGY: To earn capital appreciation by maintaining diversified equity portfolio and seek to earn regular return on the fixed income portfolio by active management resulting in wealth creation for policyholders.

NAV as on 31st January 2024: ₹ 70.6049

BENCHMARK: BSE 100, Crisil Composite Bond Fund Index & Crisil Liquid Fund Index

### Asset held as on 31st January 2024: ₹ 20.35 Cr

FUND MANAGER: Mr. Bhaumik Bhatia (Equity), Ms. Richa Sharma (Debt)



Asset Type	Actual (%)	Define Asset Range
EQUITY	19.62%	10%-20%
DEBT INSTRUMENTS & MMI	80.38%	80%-90%
GOVERNMENT SECURITIES	49.30%	
CORPORATE DEBT	25.18%	
ММІ	5.90%	
TOTAL	100.00%	

SECURITIES	Holding
GOVERNMENT SECURITIES	49.30%
7.18% State Developement Loan-Maharashtra2022 (MD 28/06/2029) 7.59% GOI 2029 (MD 20/03/2029) 7.59% GOI 2036 (MD 23/05/2036) 6.99% GOI 2051 (MD 15/12/2051) 7.26% GOI 2032 (MD 22/08/2032) 7.40% GOI 2062 (MD 19/09/2062) 7.30% GOI 2053 (MD 19/09/2063) 7.18% GOI 2053 (MD 24/07/2037) 8.17% GOI 2044 (MD 01/12/2044) 6.01% GOI 2028 (MD 25/03/2028)	12.15% 8.77% 7.05% 6.66% 4.94% 2.50% 2.47% 2.45% 1.35% 0.97%

CORPORATE DEBT	25.18%
8.375% Exim Bank MD 24/07/2025 (Sr. S 02-2025) 8.025% LIC Housing Finance Ltd NCD (MD 23/03/2033)	8.41% 6.03%
7.80% HDFC Bank NCD Us-002 MD (03/05/2033)(HDFĆ) 8.70% Power Finance Corporation Ltd.	4.95%
NCD (MD 14/05/2025)	1.98%
8.51% Nabard NCD (MD 19/12/2033) Series Ltif 3C 9.70% L And T Infra Debt Fund Ltd	1.56%
NCD (MD 10/06/2024) Option 8.40% Cholamandalam Invt And Fin Co Ltd	1.25%
NCD (MD 09/08/2028)	1.00%

NCD (MD 10/06/2024) Option 8.40% Cholamandalam Invt And Fin Co Ltd	1.25%
NCD (MD 09/08/2028)	1.00%
EQUITY	19.62%
HDFC Bank Limited	2.29%
Reliance Industries Limited	1.98%
ICICI Bank Limited	1.51%
Infosys Limited	1.13%
ITC Limited	0.84%
Tata Consultancy Services Limited	0.74%
Larsen And Toubro Limited	0.65%
Hindustan Unilever Limited	0.60%
Bharti Airtel Limited	0.56%
Axis Bank Limited	0.56%
Other Equity	8.77%
MMI. Deposits. CBLO & Others	5 90%

other Equity	8.77%
MMI, Deposits, CBLO & Others	5.90%
AUM (in Cr.)	
Equity 3.70 (18%) Debt 16.55 (82%)	

AUM (in Cr.)	Rating Profile
Equity	AAA
3.99 (20%)	30.90%
Debt	Sov
16.35 (80%)	67.83%

Sectoral Allocation		
Central Government Securities	37.15%	
Financial service activities, except insurance and pension funding	25.45%	
State Government Securities	12.15%	
Housing Industry	6.03%	
CBLO & Other Money Market Securities	3.78%	
Computer programming, consultancy and related activities	2.47%	
Manufacture of coke and refined petroleum products	2.18%	
Manufacture of chemicals and chemical products	1.11%	
Manufacture of pharmaceuticals,medicinal chemical		
and botanical products	0.87%	
Others	8.81%	

Maturity (in years)	10.17
Yield to Maturity	7.41%
Modified Duration	5.67

# About The Fund Date of Inception: 12-Mar-03

**OBJECTIVE:** This Investment Fund Option helps build your capital and generate better returns at moderate level of risk, over a medium or long-term period through a proper balance of investment in equity and debt.

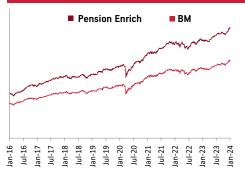
**STRATEGY:** To generate better return with moderate level of risk through active management of fixed income portfolio and focus on creating a long-term equity portfolio, which will enhance yield of the composite portfolio with low level of risk.

NAV as on 31st January 2024: ₹ 87.4778

BENCHMARK: BSE 100, Crisil Composite Bond Fund Index & Crisil Liquid Fund Index

# Asset held as on 31st January 2024: ₹ 113.98 Cr

FUND MANAGER: Mr. Bhaumik Bhatia (Equity), Ms. Richa Sharma (Debt)



Asset Allocation		
Asset Type	Actual (%)	Define Asset Range
EQUITY	34.44%	20%-35%
DEBT INSTRUMENTS & MMI	65.56%	65%-80%
GOVERNMENT SECURITIES	40.13%	
CORPORATE DEBT	20.38%	
ММІ	5.05%	
TOTAL	100.00%	

MMI - ₹5.76 in Crores

SECURITIES	Holding
GOVERNMENT SECURITIES	40.13%
7.26% GOI 2032 (MD 22/08/2032)	9.97%
7.54% GOI 2036 (MD 23/05/2036)	6.29%
6.54% GOI 2032 (MD 17/01/2032)	5.91%
7.40% GOI 2062 (MD 19/09/2062)	4.46%
8.28% GOI 2027 (MD 21/09/2027)	3.65%
6.99% GOI 2051 (MD 15/12/2051)	2.72%
8.60% GOI 2028 (MD 02/06/2028)	1.85%
9.15% GOI 2024 (MD 14/11/2024)	1.78%
7.30% GOI 2053 (MD 19/06/2053)	1.76%
7.18% GOI 2037 (MD 24/07/2037)	1.75%
CODDODATE DEDT	20.200/

CORPORATE DEBT	20.38%
9.25% Power Grid Corporation Ltd NCD (MD 09/03/2027) 8.12% Export Import Bank Of India	9.12%
NCD (MD 25/04/2031) Sr-T02	4.31%
8.51% Nabard NCD (MD 19/12/2033) Series Ltif 3C	1.85%
8.05% NTPC Ltd NCD (MD 05/05/2026)-Series 60	1.76%
8.55% HDFC Bank NCD (MD 27/03/2029)(HDFC)	0.91%
8.49% L And T Infra Debt Fund Ltd NCD (MD 28/01/2025)	0.88%
8.02% BPCL Ltd NCD (MD 11/03/2024)	0.88%
9.70% L And T Infra Debt Fund Ltd	
NCD (MD 10/06/2024) Option	0.67%

···- (··- · · · , · · · , · · · · · · · · · ·	
EQUITY	34.44%
HDFC Bank Limited	3.91%
Reliance Industries Limited	3.59%
ICICI Bank Limited	2.76%
Infosys Limited	2.12%
ITC Limited	1.47%
Tata Consultancy Services Limited	1.37%
Larsen And Toubro Limited	1.16%
Axis Bank Limited	1.02%
Hindustan Unilever Limited	1.02%
Bharti Airtel Limited	0.93%
Other Equity	15.09%
MMI, Deposits, CBLO & Others	5.05%

AUM (in Cr.)	Rating Profile
Equity	AAA
39.25 (34%)	32.10%
Debt	SOV
74.73 (66%)	67.90%

Sectoral Allocation	
Central Government Securities	40.13%
Financial service activities, except insurance and pension funding	19.68%
Electricity, gas, steam and air conditioning supply	12.25%
Manufacture of coke and refined petroleum products	4.80%
Computer programming, consultancy and related activities	4.52%
CBLO & Other Money Market Securities	2.98%
Manufacture of chemicals and chemical products	1.89%
Manufacture of tobacco products	1.47%
Manufacture of pharmaceuticals,medicinal chemical	
and botanical products	1.47%
Others	10.81%

Maturity (in years)	10.14
Yield to Maturity	7.38%
<b>Modified Duration</b>	5.54

AUM (in Cr.)	
	Debt 5 (68%)

Refer annexure for complete portfolio details.

# Linked Discontinued Policy Fund SFIN No.ULIF03205/07/13BSLILDIS109

# About The Fund Date of Inception: 01-Jan-14

**OBJECTIVE:** The objective of the fund is to invest in a portfolio of money market instruments and Government Securities in order to generate superior returns within the prudent guidelines prescribed by IRDA from time to time.

**STRATEGY:** To keep the returns less volatile, the fund will invest in shorter tenor instruments with minimal credit and interest rate risk. The fund will invest in high quality money market instruments and Government securities.

# NAV as on 31st January 2024: ₹ 17.0593

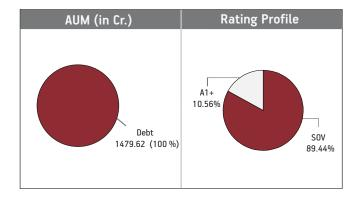
# Asset held as on 31st January 2024: ₹1479.62 Cr

SECURITIES	Holding
GOVERNMENT SECURITIES	82.68%
364 Days TBill (MD 16/01/2025)	6.33%
364 Days TBill (MD 02/05/2024)	5.65%
364 Days TBill (MD 13/06/2024)	5.61%
364 Days TBill (MD 12/09/2024)	4.54%
8.40% GOI 2024 (MD 28/07/2024)	3.74%
364 Days TBill (MD 20/06/2024)	3.62%
364 Days TBill (MD 25/04/2024)	3.33%
364 Days TBill (MD 25/07/2024)	3.27%
364 Days TBill (MD 03/10/2024)	3.23%
364 Days TBill (MD 23/01/2025)	3.16%
Other Government Securities	40.20%
MMI Denosits CRI 0 & Others	17 320%

### FUND MANAGER: Ms. Richa Sharma

Asset Allocation		
Asset Type	Actual (%)	Define Asset Range
DEBT INSTRUMENTS	82.68%	60%-100%
GOVERNMENT SECURITIES	82.68%	
CORPORATE DEBT	0.00%	
ММІ	17.32%	0%-40%
TOTAL	100.00%	

MMI - ₹256.32 in Crores



Sectoral Allocation	
Central Government Securities	81.72%
Financial service activities, except insurance and pension funding	10.56%
CBLO & Other Money Market Securities	6.75%
State Government Securities	0.95%
Others	0.01%

Maturity (in years)	0.42
Yield to Maturity	6.84%
Modified Duration	0.00

# Pension Discontinued Policy Fund SFIN No.ULIF03305/07/13BSLIPNDIS109

# About The Fund Date of Inception: 01-Jan-14

**OBJECTIVE:** The objective of the fund is to invest in a portfolio of money market instruments and Government Securities in order to generate superior returns within the prudent guidelines prescribed by IRDA from time to time.

**STRATEGY:** To keep the returns less volatile, the fund will invest in shorter tenor instruments with minimal credit and interest rate risk. The fund will invest in high quality money market instruments and Government securities.

# NAV as on 31st January 2024: ₹ 17.0409

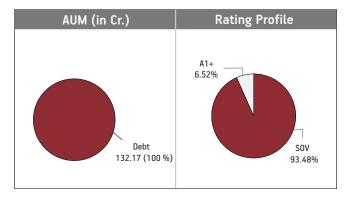
### Asset held as on 31st January 2024: ₹ 132.17 Cr

SECURITIES	Holding
GOVERNMENT SECURITIES	81.69%
364 Days TBill (MD 05/12/2024)	21.42%
364 Days TBill (MD 09/01/2025)	8.87%
364 Days TBill (MD 23/01/2025)	8.84%
364 Days TBill (MD 20/06/2024)	7.38%
364 Days TBill (MD 26/12/2024)	7.11%
364 Days TBill (MD 08/02/2024)	3.78%
364 Days TBill (MD 04/04/2024)	3.74%
364 Days TBill (MD 02/05/2024)	3.72%
364 Days TBill (MD 30/05/2024)	3.70%
364 Days TBill (MD 13/06/2024)	3.69%
Other Government Securities	9.45%
MML Deposits, CBL 0 & Others	18 31%

### FUND MANAGER: Ms. Richa Sharma

Asset Allocation			
Asset Type	Actual (%)	Define Asset Range	
DEBT INSTRUMENTS	81.69%	60%-100%	
GOVERNMENT SECURITIES	81.69%		
CORPORATE DEBT	0.00%		
ммі	18.31%	0%-40%	
TOTAL	100.00%		

MMI - ₹24.20 in Crores



Sectoral Allocation			
Central Government Securities			
CBLO & Other Money Market Securities			
Financial service activities, except insurance and pension funding			
Others			

Maturity (in years)	0.58
Yield to Maturity	6.90%
Modified Duration	0.00

Annexure as on 31st January 20	24
Liquid Plus Fund	
Government Securities	2.19
7.70% Tamil Nadu SDL Uday 2024 (MD 22/02/2024)	1.19
9.11% Madhya Pradesh SDL 2024 (MD 28/05/2024)	1.00
Corporate Debt	73.75
5.84% Indian Oil Corpn. Ltd. NCD (MD 19/04/2024)	8.70
5.27% NABARD NCD (MD 29/04/2024)	7.90
7.25% Larsen & Toubro Ltd NCD (MD 06/05/2024)	6.74
6.43% Godrej Industries Ltd. NCD MD (26/04/24) (Step Up	6.69
5.78% NTPC Ltd NCD (MD 29/04/2024)	5.93
6.19% LIC Housing Finance Ltd NCD (MD 25/11/2024)	5.87
6.00% Bajaj Finance Limited NCD (MD 10/09/2024)	4.24
9.34% Rural Electrification Corpn. Ltd. NCD (MD 25/08/2024)	3.99
7.28% HDFC Bank. NCD Aa-007 MD (01/03/2024)(HDFC)	3.97
5.70% HDB Financial Services Ltd NCD (MD 25/10/2024)	3.91
9.39% Power Finance Corporation Ltd NCD (MD 27/08/2024)	3.80
5.74% Rural Electrification Corpn. Ltd. NCD (MD 20/06/2024)	3.15
7.40% LIC Housing Finance Ltd NCD (MD 06/09/2024)	2.77
7.52% NHPC Ltd NCD Sr-V2 Strrp B (MD 06/06/2024)	1.98
7.335% Larsen & Toubro Ltd NCD (MD 09/09/2024)	1.98
9.37% Power Finance Corporation Ltd NCD (MD	0.96
19/08/2024)	0.90
5.27% NABARD NCD Sr 22B (MD 23/07/2024)	0.78
5.72% LIC Housing Finance Ltd NCD (MD 22/02/2024)	0.40
MMI, Deposits, CBLO & Others	24.06
Bandhan Bank Ltd Cd (MD 09/09/2024)	6.82
TREP-01 Feb 2024	6.33
Kotak Mahindra Prime Ltd Cp (MD 05/11/2024)	4.68
Axis Bank Ltd Cd (MD 20/06/2024)	1.93
ICICI Bank Cd (MD 18/09/24)	1.52
Cash & Cash Equivalent	2.77
Assure Fund	
Government Securities	41.80
7.38% GOI 2027 (MD 20/06/2027)	19.69
5.63% GOI 2026 (MD 12/04/2026)	10.34
7.37% GOI 2028 (MD 23/10/2028)	5.39
7.06% GOI 2028 (MD 10/04/2028)	5.32
8.20% Oil Mkt Co GOI Bond 2024 (MD 15/09/2024)	1.07

7.37% GOI 2028 (MD 23/10/2028)	5.39
7.06% GOI 2028 (MD 10/04/2028)	5.32
8.20% Oil Mkt Co GOI Bond 2024 (MD 15/09/2024)	1.07
Corporate Debt	54.41
7.70% Axis Finance Limited (MD 08/09/27)	8.84
8.30% Kotak Infrastructure Debt Fund Ltd NCD (MD 19.05.28)	7.68
6.59% Rashtriya Chem. & Fertilizers Ltd. NCD (MD 31/01/2025)	5.57
7.77% HDFC Bank. NCD Aa-008 MD (28/06/2027)(HDFC)	3.90
8.95% Bharti Telecom Limited NCD (MD 04/12/2026)	3.62
7.90% Mahindra And Mahindra Fin Serv Ltd NCD (MD 30/08/2027)	3.56
7.92% ABFL NCD (MD 27/12/2027)	3.39
7.86 % Nexus Select Trust (MD 16.06.2026)	2.75
7.95% LIC Housing Finance LtdNCD(MD 29/01/2028) Put(27/01/21)	1.79
8.85% Axis Bank NCD (MD 05/12/2024)	1.78
7.85% Bajaj Housing Finance Ltd NCD (MD 01/09/2028)	1.78
7.7201% LIC Housing Finance Ltd NCD (MD 12/02/2026)	1.41
5.70% Kotak Mahindra Prime Ltd NCD (MD 19/07/2024)	1.40
8.45 % Sheela Form NCD (MD 06/10/2026) S4	1.33
8.45 % Sheela Form NCD (MD 06/04/2026) S3	1.33
8.45 % Sheela Form NCD (MD 04/04/2025) S1	1.33
8.45 % Sheela Form NCD (MD 06/10/2025) S2	1.33
8.13 %Aditya Birla Housing Finance Ltd NCD (MD 01/11/2028)	1.26
5.70% Bajaj Housing Finance Ltd NCD (MD 10/06/2024)	0.35
MMI, Deposits, CBLO & Others	3.78
TREP-01 Feb 2024	1.56
Cash & Cash Equivalent	2.22

Income Advantage Fund

60.15

15.74

10.43

TREP-01 Feb 2024

**Government Securities** 

7.25% GOI 2063 (MD 12/06/2063)

7.36% GOI 2052 (MD 12/09/2052)

7.30% GOI 2053 (MD 19/06/2053)	9.15
6.99% GOI 2051 (MD 15/12/2051)	7.83
7.18% GOI 2037 (MD 24/07/2037)	7.26
7.54% GOI 2036 (MD 23/05/2036)	4.67
7.46% GOI 2073 (MD 06/11/2073)	2.80
7.40% GOI 2062 (MD 19/09/2062)	1.85
8.19% Karnataka SDL (23/01/2029)	0.17
8.18% State Developement Loan-Tamilnadu 2028 (MD	0.40
19/12/2028)	0.13
7.63% GOI 2059 (MD 17/06/2059)	0.12
Corporate Debt	36.38
7.39% SBI Cards & Payment Ltd NCD (MD 15/09/2025)	4.34
8.95% Bharti Telecom Limited NCD (MD 04/12/2026)	3.72
7.80% HDFC Bank NCD Aa-010 MD (06/09/2032)(HDFC)	3.06
5.40% Kotak Mahindra Prime Ltd NCD (MD 20/09/2024)	2.99
6.35% HDB Financial Services Ltd NCD (MD 11/09/2026)	2.94
7.95% Mindspace-Reit NCD MD (27/07/2027)	2.03
8.13 %Aditya Birla Housing Finance Ltd NCD (MD	
01/11/2028)	1.98
8.83% ONGC Petro Additions Limited NCD (MD	1.84
10/03/2025)	1.04
7.60% Grasim Industries Ltd. NCD (MD 04/06/2024)	1.82
9.05% Reliance Industries Ltd NCD (MD 17/10/2028)	1.33
8.60% Cholamandalam Invt And Fin Co Ltd NCD (MD	1.24
07/12/2028) 7.38% Cholamandalam Invt And Fin Co Ltd NCD (MD	
· ·	1.21
31/07/2024) 7.58% Godrej Industries Ltd. NCD MD (28/09/28) (Step Up	1.18
10.90% AU Small Finance Bank Limited NCD (MD	
30/05/2025)	1.00
8.00% HDFC Bank. NCD Aa-009 MD (27/07/2032)(HDFC)	0.99
7.85% LIC Housing Finance Ltd NCD (MD 18/08/2032)	0.98
8.44% HDFC Bank. NCD MD (01/06/2026)(HDFC)	0.62
8.55% LIC Housing Finance Ltd. NCD (MD 14/08/2025)	0.61
6.48% Sundaram Finance Ltd. NCD (MD 15/05/2026)	0.59
7.05% Power Finance Corpn. Ltd. NCD (MD 09/08/2030)	0.50
Sr-205 A	0.59
6.52% India Grid Trust NCD (MD 07/04/2025)	0.34
8.85% Axis Bank NCD (MD 05/12/2024)	0.24
9.37% Power Finance Corporation Ltd NCD (MD	0.24
19/08/2024)	
8.05% NTPC Ltd NCD (MD 05/05/2026)-Series 60	0.24
8.55% HDFC Bank NCD (MD 27/03/2029)(HDFC)	0.13
8.25%Rural Electrification Co.Ltd GOI Serviced(MD	0.13
26/03/2030	
MMI, Deposits, CBLO & Others	3.46
TREP-01 Feb 2024	1.75
Cash & Cash Equivalent	1.71

## 7.36% GOI 2052 (MD 12/09/2052) 27.85 7.30% GOI 2053 (MD 19/06/2053) 8.30 7.25% GOI 2063 (MD 12/06/2063) 6.87 7.54% GOI 2036 (MD 23/05/2036) 4.24 7.46% GOI 2073 (MD 06/11/2073) 3.54 7.57% GOI (MD 17/06/2033) 3.53 8.30% GOI 2040 (MD 02/07/2040) 1.52 39.90 Corporate Debt 8.51% NABARD NCD (MD 19/12/2033) Series LTIF 3C 7.28 7.97% HDFC Bank. NCD Ab-002 MD (17/02/2033)(HDFC) 7.02 8.14% Nuclear Power Corpn Of India Ltd (MD 5.57 25/03/2026) Sr-X 8.95% Bharti Telecom Limited NCD (MD 04/12/2026) 4.22 6.59% Rashtriya Chem. & Fertilizers Ltd. NCD (MD 3.93 31/01/2025) 9.25% Power Grid Corporation Ltd NCD (MD 09/03/2027) 2.87 7.80% HDFC Bank NCD Us-002 MD (03/05/2033)(HDFC) 2.78 8.70% Power Finance Corporation Ltd. NCD (MD 2.09 14/05/2025) 7.34% Power Finance Corpn. Ltd. NCD (MD 29/09/2035) 1.34 8.30% Rural Electrification CrpltdNCD GOI S-VIIImd 0.71 8.03% Aditya Birla Finance Ltd Subdebt NCD (MD 0.70 24/06/2033) 8.13 %Aditya Birla Housing Finance Ltd NCD (MD 0.70 01/11/2028) 7.93% Power Grid Corporation NCD (MD 20/05/2028) [L] 0.70 MMI, Deposits, CBLO & Others

Income Advantage Guaranteed

**Government Securities** 

55.86

1.68

Cash & Cash Equivalent	2.56
Protector Fund	
Government Securities	51.65
7.26% GOI 2032 (MD 22/08/2032)	13.68
7.36% GOI 2052 (MD 12/09/2052)	10.99
7.54% GOI 2036 (MD 23/05/2036)	6.97
7.88% GOI 2030 (MD 19/03/2030)	5.29
7.18% GOI 2033 (MD 14/08/2033)	3.31
6.99% GOI 2051 (MD 15/12/2051)	3.29
6.54% GOI 2032 (MD 17/01/2032)	3.17
7.38% GOI 2027 (MD 20/06/2027)	2.06
7.63% GOI 2059 (MD 17/06/2059)	1.42
7.30% GOI 2053 (MD 19/06/2053)	0.85
8.32% GOI (MD 02/08/2032)	0.62
Corporate Debt	35.33
7.49% NHAI NCD MD (01/08/2029)	8.43
6.48% Sundaram Finance Ltd. NCD (MD 15/05/2026)	5.16
8.05% HDFC Bank NCD (MD 22/10/2029)-W003 Sr(HDFC)	3.46
5.65% Bajaj Finance Limited NCD (MD 10/05/2024)	3.38
5.70% Kotak Mahindra Prime Ltd NCD (MD 19/07/2024)	3.20
8.00% HDFC Bank. NCD Aa-009 MD (27/07/2032)(HDFC)	2.43
9.25% Power Grid Corporation Ltd NCD (MD 09/03/2027)	1.77
8.03% Aditya Birla Finance Ltd Subdebt NCD (MD 24/06/2033)	1.43
7.58% Godrej Industries Ltd. NCD MD (28/09/28) (Step Up	0.99
8.45 % Sheela Form NCD (MD 06/10/2026) S4	0.85
8.45 % Sheela Form NCD (MD 06/04/2026) S3	0.85
8.45 % Sheela Form NCD (MD 04/04/2025) S1	0.85
8.45 % Sheela Form NCD (MD 06/10/2025) S2	0.85
7.20% Power Finance Corpn. Ltd. NCD (MD 10/08/2035)	0.82
8.70% Power Finance Corporation Ltd. NCD (MD 14/05/2025)	0.34
8.40% Power Grid Corporation NCD (MD 27/05/2030) [L]	0.28
8.95% Power Finance Corpn.Ltd.NCD 64.III(A&B)(MD 30/03/2025)	0.24
5.50% Britannia Bonus NCD (MD 03/06/2024)	0.00
Equity	9.95
HDFC Bank Limited	1.05
Reliance Industries Limited	0.86
ICICI Bank Limited	0.74

Equity	9.95
HDFC Bank Limited	1.05
Reliance Industries Limited	0.86
ICICI Bank Limited	0.74
Infosys Limited	0.49
ITC Limited	0.35
Larsen And Toubro Limited	0.33
Kotak Mahindra Bank Limited	0.26
Tata Consultancy Services Limited	0.25
Bharti Airtel Limited	0.24
Axis Bank Limited	0.23
Bajaj Finance Limited	0.21
Hindustan Unilever Limited	0.19
State Bank Of India	0.18
Sun Pharmaceuticals Industries Limited	0.14
Tata Motors Limited	0.13
NTPC Limited	0.13
Maruti Suzuki India Limited	0.13
Mahindra And Mahindra Limited	0.13
Medi Assist Healthcare Services Ltd	0.11
Titan Company Limited	0.11
Tata Technologies Limited	0.11
Power Grid Corporation Of India Limited	0.11
HCL Technologies Limited	0.11
SBI Life Insurance Company Limited	0.10
Ultratech Cement Limited	0.10
Tata Steel Limited	0.10
Bajaj Finserv Limited	0.10
Asian Paints Limited	0.09
Cipla Limited Fv 2	0.09
Oil And Natural Gas Corporation Limited	0.08
Hindalco Industries Limited	0.08
Bajaj Auto Limited	0.07
HDFC Standard Life Insurance Company Limited	0.07
Indusind Bank Limited	0.07
Apollo Hospitals Enterprise Limited	0.06
Dr Reddy Laboratories	0.06
Trent Ltd	0.06
SJS Enterprises	0.06
Protean Egov Technologies Limited	0.06
Nestle India Limited	0.06
PI Industries Limited	0.06

Schneider Electric Infrastructure Ltd.	0.05
Can Fin Homes Ltd	0.05
Mahindra N Mahindra Financial Services Limited	0.05
Bectors Foods Specialities Limited	0.05
Adani Ports And Special Economic Zone Limited	0.05
Indian Bank	0.05
Cera Sanitaryware Limited	0.05
Cyient Limited	0.05
Info Edge (India) Ltd	0.05
Prince Pipes	0.05
Steel STRIPS Wheels Limited	0.05
UTI Asset Management Company Limited	0.05
UPL Limited	0.05
Redington Limited	0.05
Aavas Financiers Limited	0.05
Interglobe Aviation Limited	0.04
PVR Limited	0.04
Godrej Consumer Products Limited	0.04
Hero Motocorp Limited	0.04
GAIL (India) Limited	0.04
Tech Mahindra Limited	0.04
DLF Limited	0.04
Piramal Enterprises Limited	0.04
Eicher Motors Limited	0.04
Navin Fluorine International Limited	0.04
Indian Oil Corporation Limited	0.04
Finolex Cables Limited	0.04
Cholamandalam Investment And Finance Company	0.04
Limited	0.04
Uniparts India Limited Tata Consumer Products Ltd	0.04
Britannia Industries Limited	
	0.04
Bharat Petroleum Corporation Limited  Azad Engineering Limited	0.03
Bharat Electronics Limited	0.03
Tata Power Company Limited	0.03
Ltimindtree Limited	0.03
Muthoot Finance Limited	0.03
VA Tech Wabag Ltd	0.03
Havells India Limited	0.03
Wipro Limited	0.03
Crompton Greaves Consumer Electricals Limited	0.03
Divis Laboratories Limited	0.02
Happy Forgings Limited	0.02
SRF Limited	0.02
SBI Cards And Payments Services Limited	0.02
Bharat Forge Limited Fv 2	0.02
Dabur India Limited	0.02
Bank Of Baroda	0.02
Siemens Limited	0.02
Marico Limited	0.02
Ambuja Cements Limited	0.02
Ashok Leyland Limited Fv 1	0.02
Zee Entertainment Enterprises Limited	0.01
Voltas Limited	0.01
Nippon Life India Assets Management Ltd	0.01
Titagarh Wagons Limited	0.01
Equitas Small Finance Bank Ltd	0.01
ICICI Lombard General Insurance Company Limited	0.00
ICICI Prudential Life Insurance Company Limited	0.00
MMI, Deposits, CBLO & Others	3.07
TREP-01 Feb 2024	0.47
Cash & Cash Equivalent	2.59
cash a cash Equivatent	2.33

Builder Fund	
Government Securities	42.21
7.36% GOI 2052 (MD 12/09/2052)	13.55
7.54% GOI 2036 (MD 23/05/2036)	9.17
7.26% GOI 2032 (MD 22/08/2032)	8.18
6.54% GOI 2032 (MD 17/01/2032)	4.30
7.88% GOI 2030 (MD 19/03/2030)	4.21
8.30% GOI 2040 (MD 02/07/2040)	1.57
7.38% GOI 2027 (MD 20/06/2027)	0.62
7.30% GOI 2053 (MD 19/06/2053)	0.61
Corporate Debt	35.37
5.70% Kotak Mahindra Prime Ltd NCD (MD 19/07/2024)	8.05
7.10% NABARD GOI Fully Serviced NCD (MD 08/02/2030)	5.97
6.00% HDFC Bank. NCD Z-001 MD (29/05/2026)(HDFC)	5.87
9.25% Power Grid Corporation Ltd NCD (MD 09/03/2027)	3.38

8.12% Export Import Bank Of India NCD (MD 25/04/2031) Sr-T02	2.08
8.85% Axis Bank NCD (MD 05/12/2024)	2.05
8.29% Mtnl NCD (MD 28/11/2024) Series Iv-D 2014	2.04
8.45% HDFC Bank. NCD MD (18/05/2026) (Series P - 012) (HDFC)	1.65
9.39% Power Finance Corporation Ltd NCD (MD 27/08/2029)	1.09
7.79% Rec Limited NCD 2030 (MD 21/05/2030)	0.98
9.45% Power Finance Corpn NCD (01/09/2026) Series 77 B	0.76
9.39% Power Finance Corporation Ltd NCD (MD 27/08/2024)	0.61
9.05% Reliance Industries Ltd NCD (MD 17/10/2028)	0.43
8.49% L And T Infra Debt Fund Ltd NCD (MD 28/01/2025) 5.50% Britannia Bonus NCD (MD 03/06/2024)	0.41
Equity	19.7
HDFC Bank Limited	1.97
Reliance Industries Limited	1.70
ICICI Bank Limited	1.37
Infosys Limited Larsen And Toubro Limited	1.08 0.78
Tata Consultancy Services Limited	0.71
ITC Limited	0.69
Axis Bank Limited	0.56
Hindustan Unilever Limited  Bharti Airtel Limited	0.56
Kotak Mahindra Bank Limited	0.54
State Bank Of India	0.51
Sun Pharmaceuticals Industries Limited	0.39
Tata Motors Limited	0.38
Titan Company Limited HCL Technologies Limited	0.35 0.31
HCL Technologies Limited NTPC Limited	0.31
Ultratech Cement Limited	0.30
Bajaj Finance Limited	0.30
Mahindra And Mahindra Limited	0.26
Asian Paints Limited Tata Steel Limited	0.25
Maruti Suzuki India Limited	0.23
Hindalco Industries Limited	0.21
Power Grid Corporation Of India Limited	0.21
Bajaj Finserv Limited	0.20
SBI Life Insurance Company Limited Tech Mahindra Limited	0.19
Oil And Natural Gas Corporation Limited	0.19
Indusind Bank Limited	0.17
Adani Ports And Special Economic Zone Limited	0.16
Bajaj Auto Limited	0.16
Tata Power Company Limited Glaxosmithkline Pharmaceuticals Limited	0.15
Nestle India Limited	0.13
Britannia Industries Limited	0.14
Ambuja Cements Limited	0.13
Bharat Electronics Limited	0.13
Dr Reddy Laboratories Cholamandalam Investment And Finance Company Ltd	0.13
Cipla Limited Fv 2	0.12
Wipro Limited	0.12
Bharat Petroleum Corporation Limited	0.12
Godrej Consumer Products Limited	0.12
Divis Laboratories Limited  GAIL (India) Limited	0.11
Eicher Motors Limited	0.10
Dalmia Bharat Limited	0.10
Hindustan Aeronautics Ltd	0.10
Indian Oil Corporation Limited	0.10
Hero Motocorp Limited Tata Consumer Products Ltd	0.10
Trent Ltd	0.10
Archean Chemicals Limited	0.10
Bharat Forge Limited Fv 2	0.09
Info Edge (India) Ltd	0.09
Uniparts India Limited	0.09
	0.08
Marico Limited  I timindtree I imited	U UN
Ltimindtree Limited Siemens Limited	
Ltimindtree Limited	0.08
Ltimindtree Limited Siemens Limited	0.08 0.08 0.07 0.07 0.07

HDFC Standard Life Insurance Company Limited	0.06
Ashok Leyland Limited Fv 1	0.06
UPL Limited	0.06
ICICI Lombard General Insurance Company Limited	0.06
SBI Cards And Payments Services Limited	0.05
Crompton Greaves Consumer Electricals Limited	0.04
Interglobe Aviation Limited	0.03
Zee Entertainment Enterprises Limited	0.03
MMI, Deposits, CBLO & Others	2.70
TREP-01 Feb 2024	0.35
Cash & Cash Equivalent	2.35
Balancer Fund	

Government Securities	61.39
7.38% GOI 2027 (MD 20/06/2027)	23.51
7.54% GOI 2036 (MD 23/05/2036)	11.93
7.26% GOI 2032 (MD 22/08/2032)	9.36
7.36% GOI 2052 (MD 12/09/2052)	7.05
7.30% GOI 2053 (MD 19/06/2053)	2.34
7.18% GOI 2037 (MD 24/07/2037)	2.32
6.54% GOI 2032 (MD 17/01/2032)	2.24
7.18% GOI 2033 (MD 14/08/2033)	1.40
8.28% GOI (MD 15/02/2032)	1.24
Corporate Debt	8.47

corporate pent	0.47
7.80% HDFC Bank NCD Us-002 MD (03/05/2033)(HDFC)	6.56
8.03% Aditya Birla Finance Ltd Subdebt NCD (MD 24/06/2033)	1.90
Equity	24.29

24/06/2033)	
Equity	24.29
HDFC Bank Limited	2.44
Reliance Industries Limited	2.12
ICICI Bank Limited	1.75
Infosys Limited	1.40
Larsen And Toubro Limited	0.90
Tata Consultancy Services Limited	0.83
ITC Limited	0.80
Axis Bank Limited	0.69
Kotak Mahindra Bank Limited	0.65
Hindustan Unilever Limited	0.65
State Bank Of India	0.64
Bharti Airtel Limited	0.63
Tata Motors Limited	0.46
NTPC Limited	0.46
HCL Technologies Limited	0.44
Sun Pharmaceuticals Industries Limited	0.44
Titan Company Limited	0.43
Ultratech Cement Limited	0.43
Bajaj Finance Limited	0.35
Mahindra And Mahindra Limited	0.35
Asian Paints Limited	0.28
Hindalco Industries Limited	0.26
Tata Steel Limited	0.25
Oil And Natural Gas Corporation Limited	0.24
Maruti Suzuki India Limited	0.24
Adani Ports And Special Economic Zone Limited	0.24
Indusind Bank Limited	0.24
Tech Mahindra Limited	0.23
Power Grid Corporation Of India Limited	0.22
Bajaj Finserv Limited	0.20
SBI Life Insurance Company Limited	0.20
Tata Power Company Limited	0.19
HDFC Standard Life Insurance Company Limited	0.18
Bajaj Auto Limited	0.18
Dr Reddy Laboratories	0.17
Indian Oil Corporation Limited	0.17
Bharat Petroleum Corporation Limited	0.17
Wipro Limited	0.16
Nestle India Limited	0.15
DLF Limited	0.15
Bharat Electronics Limited	0.15
Apollo Hospitals Enterprise Limited	0.15
Archean Chemicals Limited	0.15
Britannia Industries Limited	0.15
Godrej Consumer Products Limited	0.14
Cipla Limited Fv 2	0.13
Hero Motocorp Limited	0.13
Dalmia Bharat Limited	0.13

0.07 0.06

Cholamandalam Investment And Finance Company	0.13
Limited	
Hindustan Aeronautics Ltd	0.13
Eicher Motors Limited	0.13
Can Fin Homes Ltd	0.12
Divis Laboratories Limited	0.12
Ambuja Cements Limited	0.12
GAIL (India) Limited	0.12
Tata Consumer Products Ltd	0.11
Ltimindtree Limited	0.10
Trent Ltd	0.10
Uniparts India Limited	0.10
Siemens Limited	0.10
Info Edge (India) Ltd	0.09
Bharat Forge Limited Fv 2	0.09
Bank Of Baroda	0.09
Jio Financial Services Ltd	0.08
Dabur India Limited	0.08
Ashok Leyland Limited Fv 1	0.08
UPL Limited	0.08
ICICI Lombard General Insurance Company Limited	0.07
Page Industries Limited	0.05
SBI Cards And Payments Services Limited	0.04
Marico Limited	0.04
Zee Entertainment Enterprises Limited	0.04
Interglobe Aviation Limited	0.03
Havells India Limited	0.01
MMI, Deposits, CBLO & Others	5.86
TREP-01 Feb 2024	4.42
Cash & Cash Equivalent	1.44

## Enhancer Fund

Government Securities	36.04
7.26% GOI 2032 (MD 22/08/2032)	5.64
7.36% GOI 2052 (MD 12/09/2052)	3.76
7.54% GOI 2036 (MD 23/05/2036)	3.02
8.60% GOI 2028 (MD 02/06/2028)	2.44
7.25% GOI 2063 (MD 12/06/2063)	1.89
7.30% GOI 2053 (MD 19/06/2053)	1.79
7.88% GOI 2030 (MD 19/03/2030)	1.45
8.33% GOI 2036 (07/06/2036)	1.28
6.99% GOI 2051 (MD 15/12/2051)	1.27
7.17% GOI 2028 (MD 08/01/2028)	1.16
7.59% GOI 2026 (MD 11/01/2026)	0.69
6.79% GOI 2029 (MD 26/12/2029)	0.65
6.22% GOI 2035 (MD 16/03/2035)	0.63
7.50% GOI 2034 (10.08.2034)	0.62
7.57% GOI (MD 17/06/2033)	0.59
7.38% GOI 2027 (MD 20/06/2027)	0.55
7.73% GOI 2034 (MD 19/12/2034)	0.48
7.18% GOI 2037 (MD 24/07/2037)	0.44
8.22% State Developement -Punjab Spl 2026 (MD 30/03/2026)	0.42
7.27% GOI (MD 08/04/2026)	0.42
7.10% GOI Sgrb 2028 ( MD27/01/2028)	0.34
7.69% GOI 2043 (MD 17/06/2043)	0.34
6.54% GOI 2032 (MD 17/01/2032)	0.32
8.28% GOI 2027 (MD 21/09/2027)	0.32
8.32% GOI (MD 02/08/2032)	0.32
0% STRIPS GOI 2051(MD 15/06/2025)	0.24
0% STRIPS GOI 2051(MD 15/12/2025)	0.23
6.19% GOI 2034 (MD 16/09/2034)	0.23
8.30% GOI 2042 (MD 31/12/2042)	0.22
0% STRIPS GOI 2041(MD 12/06/2031)	0.20
0% STRIPS GOI 2041(MD 12/12/2031)	0.19
8.97% GOI 2030 (MD 05/12/2030)	0.18
8.35% State Developement -Gujrat 2029 (MD 06/03/2029)	0.17

8.43% State Developement Loan-Tn2028(MD 07/03/2028)	0.17
6.18% GOI (MD 04/11/2024)	0.16
7.40% GOI 2062 (MD 19/09/2062)	0.16
0% STRIPS GOI 2051(MD 15/06/2026)	0.15
0% STRIPS GOI 2051(MD 15/12/2026)	0.14
8.24% GOI 2033 (MD 10/11/2033)	0.12
0% STRIPS GOI 2033(MD 10/11/2025)	0.12
8.17% GOI 2044 (MD 01/12/2044)	0.12
0% STRIPS GOI 2041 (MD 12/06/2029)	0.12
6.95% GOI 2061 (MD 16/12/2061)	0.11
0% STRIPS GOI 2033(MD 10/11/2026)	0.11
0% STRIPS GOI 2041 (MD 12/12/2029)	0.11
7.32% Telangana SGS 2048 (MD 17/05/2048)	0.11
0% STRIPS GOI 2041 (MD 12/06/2030)	0.11
0% STRIPS GOI 2041 (MD 12/12/2030)	0.10
0% STRIPS GOI 2036(MD 07/06/2027)	0.10
0% STRIPS GOI 2041(MD 12/06/2032)	0.09
0% STRIPS GOI 2036(MD 07/06/2028)	0.09
0% STRIPS GOI 2041(MD 12/12/2032)	0.09
0% STRIPS GOI 2040(MD 02/07/2025)	0.08
0% STRIPS GOI 2061(MD 22/08/2025)	0.08
0% STRIPS GOI 2040(MD 02/07/2027)	0.07
0% STRIPS GOI 2061 (MD 22/08/2027)	0.07
8.24% GOI (MD 15/02/2027)	0.07
10.18% GOI 2026 (M/D. 11.09.2026)	0.06
0% STRIPS GOI 2061 (MD 22/02/2030)	0.05
0% STRIPS GOI 2033(MD 10/05/2027)	0.05
0% STRIPS GOI 2033(MD 10/13/2027)	0.05
0% STRIPS GOI 2033(MD 10/11/2027)	0.05
0% STRIPS GOI 2033(MD 10/05/2025)	
0% STRIPS GOI 2040(MD 02/01/2028)	0.05
· · · · · · · · · · · · · · · · · · ·	0.03
6.97% GOI 2026 (MD 06/09/2026)	
0% STRIPS GOI 2036(MD 07/06/2025) 6.13% GOI 2028 (MD 04.06.2028)	0.04
8.33% GOI 2026 (MD 09/07/2026)	0.04
	0.03
8.20% GOI 2025 (MD 24/09/2025)	0.03
7.41% GOI 2036 (MD 19/12/2036)	
8.03% FCI Spl Bonds (MD 15/12/2024)	0.03
9.47% Tamil Nadu SDL 2024 (MD 26/03/2024)	0.03
8.83% GOI 2041 (MD 12/12/2041)	0.03
0% STRIPS GOI 2040(MD 02/01/2027)	0.03
7.06% GOI 2028 (MD 10/04/2028)	0.02
7.06% GOI 2046 (MD 10/10/2046)	0.02
7.40% GOI 2035 (MD 09/09/2035)  7.18% State Developement Loan-Maharashtra2022(MD	0.02
28/06/2029)	
8.26% GOI 2027 (MD - 02/08/2027)	0.02
7.62% GOI 2039 (MD 15/09/2039)	0.01
8.20% GOI Oil (MD 12/02/2024)	0.01
8.40% Oil Mkt Co GOI Bond 2026 (MD 29/03/2026)	0.01
7.63% GOI 2059 (MD 17/06/2059)	0.01
7.59% GOI 2029 (MD 20/03/2029)	0.01
0% STRIPS GOI 2061(MD 22/02/2027)	0.004
0% STRIPS GOI 2061(MD 22/02/2028)	0.003
7.95% GOI Fertilizers Co Spl Bonds (MD 18/02/2026)	0.003
8.23% FCI GOI Bond 2027 (MD 12/02/2027)	0.002
9.23% GOI 2043 (MD 23/12/2043)	0.001
8.00% Oil Mkt Co GOI Bond 2026	0.001
6.90% Oil Mkt Co GOI Bond 2026 (MD 04/02/2026)	0.001
8.28% GOI (MD 15/02/2032)	0.001

6.01% GOI 2028 (MD 25/03/2028)	0.000
Corporate Debt	29.39
7.44% NTPC Ltd NCD (MD 25/08/2032)	1.63
6.69% NTPC Ltd NCD (MD 13/09/2031)	1.56
7.30% Power Grid Corporation NCD (MD 19/06/2027)	1.22
7.80% Can Fin Homes Ltd. NCD MD (24/11/2025)	0.82
5.23% NABARD NCD Sr 22C (MD 31/01/2025)	0.81
8.30% Rec Limited NCD 2029 (MD 25/06/2029) 8.30% Rural Electrification CrpltdNCD GOI S-VIIImd	0.68
25/03/202	0.64
7.00% India Infradebt Ltd NCD (MD 12/11/2025)	0.60
9.05% Reliance Industries Ltd NCD (MD 17/10/2028)	0.58
9.39% Power Finance Corporation Ltd NCD (MD	0.45
27/08/2029) 9.05 HDFC Bank. NCD Series U-001 (MD 16/10/2028)	
(HDFC)	0.43
8.45% IRFC NCD (MD 04/12/2028)	0.43
7.93% Power Finance Corpn. Ltd. NCD (MD 31/12/2029)	0.42
8.03% Power Finance Corporation Ltd NCD (MD 02/05/2026) (Put	0.41
8.27% Rural Electrification Corpn. Ltd. NCD (MD	0.44
06/02/2025)	0.41
8.15% Tata Steel Ltd NCD (MD 01/10/2026)	0.41
6.45% Cholamandalam Invt And Fin Co Ltd NCD (MD	0.41
23/02/2024) 8.08% Can Fin Homes Ltd. NCD MD (23/03/2026)	0.41
5.67% Balkrishna Industries Limited (MD 27/04/2025)	0.41
6.92% IRFC NCD (MD 31/08/2031)	0.40
6.44% HDFC Bank Ltd. Infra Bond NCD (MD 27/09/2028)	0.39
6.80% SBI 15 Year Basel 3 Tier 2 [Call 21/8/30]	0.39
(21/08/2035) 8.30% Cholamandalam Invt And Fin Co Ltd NCD (MD	
12/12/2025)	0.36
8.63% L And T Infra Debt Fund Ltd NCD (MD 07/01/2026)	0.33
Series	0.55
8.57% Rural Electrification Corpn. Ltd. NCD (MD 21/12/2024)	0.33
7.75% LIC Housing Finance Ltd NCD (MD 23/11/2027)	0.22
Tr 353	0.33
7.38% Cholamandalam Invt And Fin Co Ltd NCD (MD	0.30
31/07/2024) 7.7201% LIC Housing Finance Ltd NCD (MD 12/02/2026)	0.26
7.33% LIC Housing Finance Ltd NCD (MD 12/02/2025)	0.26
10.90% AU Small Finance Bank Limited NCD (MD	0.26
30/05/2025)	0.20
8.50% Cholamandalam Invt And Fin Co Ltd NCD (MD 27/03/2026)	0.25
8.00% Hindustan Petroleum Corp Ltd NCD (MD	0.25
25/04/2024)	0.25
7.75 % Titan Company Limited NCD (MD 03/11/2025)	0.25
7.05% Embassy-Reit NCD MD (18/10/2026) [Call- 18/04/26]	0.24
6.70% Can Fin Homes Ltd. NCD MD (25/02/2025)	0.24
7.15% Bajaj Finance Limited NCD (MD 02/12/2031)	0.24
6.90% The Ramco Cements Ltd NCD Series H (MD	0.24
24/03/2027)	0.24
8.25%Rural Electrification Co.Ltd GOI Serviced(MD	0.24
26/03/2030 8.85% Axis Bank NCD (MD 05/12/2024)	0.22
7.78% (Step Up) HDFC Bank NCD (MD 27/03/2027)	
(HDFC)	0.21
7.58% Godrej Industries Ltd. NCD MD (28/09/28) (Step	0.19
Up 8.93% Power Grid Corporation Of India Ltd NCD (MD	
20/10/2025	0.19
5.70% Kotak Mahindra Prime Ltd NCD (MD 19/07/2024)	0.18
HDB Financial Services Ltd. Zcb(5.85%Xirr)NCD(MD	0.18
26/04/2024) 8.23% Rural Electrification Corpn. Ltd. NCD (MD	
23/01/2025)	0.18
8.80% LIC Housing Finance Ltd NCD (MD 25/01/2029)	0.17
8.12% Export Import Bank Of India NCD (MD 25/04/2031)	0.17
Sr-T02 8.70% Power Grid Corporation NCD (MD 15/07/2028) [C]	0.17
8.50% NHPC Ltd NCD Sr-T Strrp K (MD 14/07/2029)	0.17
8.50% NHPC Ltd NCD Sr-T Strrp J (MD 14/07/2028)	0.17
8.51% NABARD NCD (MD 19/12/2033) Series LTIF 3C	0.17
8.1293% HDB Financial Services Ltd NCD (MD	0.17
16/11/2028) 8 1/4/6 Nuclear Power Corpo Of India Ltd. (MD	0.17
8.14% Nuclear Power Corpn Of India Ltd (MD 25/03/2026) Sr-X	0.17
8.32% Power Grid Corporation Of India Ltd NCD (MD	0.17
23/12/2025	0.17
7.86% LIC Housing Finance Ltd. NCD (MD 17/05/2027)	0.17

6.80% Embassy-Reit NCD MD (07/09/2026) [Call-	0.16
07/03/26] 7.20% Power Grid Corporation NCD (MD 09/08/2027)	0.16
7.44% Power Finance Corpn. Ltd. NCD (MD 11/06/2027)	0.16
7.79% Power Finance Corpn. Ltd. NCD (MD 22/07/2030)	0.15
5.70% Bajaj Housing Finance Ltd NCD (MD 10/06/2024)	0.15
8.30% Rural Electrification Corpn. Ltd. NCD (MD	0.14
10/04/2025)	
7.95% Mindspace-Reit NCD MD (27/07/2027) 7.42% Power Finance Corpn. Ltd. NCD (19/11/2024)	0.14
8.55% HDFC Bank NCD (MD 27/03/2029)(HDFC)	0.13
5.45% NTPC Ltd NCD (MD 15/10/2025)	0.13
8.13% Power Grid Corporation NCD (MD 25/04/2026) [G]	0.13
8.13% Power Grid Corporation NCD (MD 25/04/2025) [F]	0.12
8.13% Power Grid Corporation NCD (MD 25/04/2024) [E]	0.12
8.49% L And T Infra Debt Fund Ltd NCD (MD 28/01/2025)	0.12
7.85% LIC Housing Finance Ltd NCD (MD 18/08/2032)	0.12
6.90% Rural Electrification Corpn.Ltd.NCD(MD	
31/01/2031)204A	0.11
8.70% LIC Housing Finance NCD (MD 23/03/2029)	0.11
8.40% Nuclear Power Corp Of India Ltd (B) (MD 28/11/2026) Se	0.10
8.46% HDFC Bank NCD MD(15/06/2026)Put15/07/2017Sr	0.10
P-16(HDFC) 8.45% HDFC Bank. NCD MD (18/05/2026) (Series P - 012)	0.10
(HDFC)	0.10
6.59% Rashtriya Chem. & Fertilizers Ltd. NCD (MD 31/01/2025)	0.10
7.92% ABFL NCD (MD 27/12/2027)	0.09
8.02% Bpcl Ltd NCD (MD 11/03/2024)	0.09
9.75% Cholamandalam Invt And Fin Co Ltd NCD (MD 23/08/2028)	0.09
8.85% Power Finance Corpn. Ltd. NCD (MD 25/05/2029)	0.09
8.67% Power Finance Corporation Ltd NCD Bs-	0.09
179(MD18/11/2028) 9.25% Power Grid Corporation Ltd NCD (MD 09/03/2027)	0.09
8.54% NHPC Ltd NCD (MD 26/11/2029) (Sr S2)	0.09
9.50% GRUH Finance Ltd NCD (MD 30/10/28) F 016	0.09
8.37% Rural Electrification Corpn. Ltd. NCD(MD	0.09
07/12/2028)	
8.54% NHPC Ltd NCD (MD 26/11/2028) (Sr S2) 8.32% Power Grid Corporation Of India Ltd NCD (MD	0.09
23/12/2030	0.09
8.55% Rural Electrification Corpn.Ltd.NCD (MD	0.09
09/08/2028) 8.40% IRFC NCD (MD 08/01/2029)	0.08
8.35% IRFC NCD (MD 13/03/2029)	0.08
8.54% NHPC Ltd NCD (MD 26/11/2027) (Sr S2)	0.08
8.15% Power Grid Corporation NCD (MD 09/03/2030).	0.08
8.65% India Infradebt Ltd NCD (MD 21/03/2026) Series II	0.08
8.54% NHPC Ltd NCD (MD 26/11/2026) (Sr S2)	0.08
8.50% NHPC Ltd NCD Sr-T Strrp H (MD 14/07/2026) 8.54% NHPC Ltd NCD (MD 26/11/2025) (Sr S2)	0.08
9.39% Power Finance Corporation Ltd NCD (MD	0.08
27/08/2024)	0.08
9.34% HDFC Bank. NCD MD (28/08/2024)(HDFC)	0.08
9.70% HDB Fin.Ser.Ltd NCD T-II S-2014I/1/7Sub(MD	
20/06/2024)	0.08
7.93% Power Grid Corporation NCD (MD 20/05/2027) [K]	0.08
9.30% India Infradebt Ltd NCD (MD 19/06/2024) Series I	0.08
8.54% NHPC Ltd NCD (MD 26/11/2024) (Sr S2) 8.49% NHPC Ltd NCD (MD 26/11/2024) (Sr S1)	0.08
8.15% Power Grid Corporation NCD (MD 09/03/2025)	0.08
7.93% Power Grid Corporation NCD (MD 20/05/2026) [J]	0.08
8.60% Power Finance Corporation Ltd NCD (MD	0.08
07/08/2024)	
7 93% Power Grid Corporation NCD (MD 20/05/2025) [1]	N N8
7.93% Power Grid Corporation NCD (MD 20/05/2025) [I] 7.93% Power Grid Corporation NCD (MD 20/05/2024) [H]	0.08
7.93% Power Grid Corporation NCD (MD 20/05/2025) [I] 7.93% Power Grid Corporation NCD (MD 20/05/2024) [H] 7.25% Nuclear Power Corpn Of India Ltd (MD	0.08
7.93% Power Grid Corporation NCD (MD 20/05/2024) [H] 7.25% Nuclear Power Corpn Of India Ltd (MD 15/12/2027) Sr-X	
7.93% Power Grid Corporation NCD (MD 20/05/2024) [H] 7.25% Nuclear Power Corpn Of India Ltd (MD	0.08
7.93% Power Grid Corporation NCD (MD 20/05/2024) [H] 7.25% Nuclear Power Corpn Of India Ltd (MD 15/12/2027) Sr-X 7.25% Nuclear Power Corpn Of India Ltd (MD 15/12/2028) Sr-X 7.41% Power Finance Corpn. Ltd. NCD (MD 25/02/2030)	0.08
7.93% Power Grid Corporation NCD (MD 20/05/2024) [H] 7.25% Nuclear Power Corpn Of India Ltd (MD 15/12/2027) Sr-X 7.25% Nuclear Power Corpn Of India Ltd (MD 15/12/2028) Sr-X	0.08
7.93% Power Grid Corporation NCD (MD 20/05/2024) [H] 7.25% Nuclear Power Corpn Of India Ltd (MD 15/12/2027) Sr-X 7.25% Nuclear Power Corpn Of India Ltd (MD 15/12/2028) Sr-X 7.41% Power Finance Corpn. Ltd. NCD (MD 25/02/2030) 7.25% Nuclear Power Corpn Of India Ltd (MD 15/12/2029) Sr-X 7.25% Nuclear Power Corpn Of India Ltd (MD	0.08 0.08 0.08 0.08
7.93% Power Grid Corporation NCD (MD 20/05/2024) [H] 7.25% Nuclear Power Corpn Of India Ltd (MD 15/12/2027) Sr-X 7.25% Nuclear Power Corpn Of India Ltd (MD 15/12/2028) Sr-X 7.41% Power Finance Corpn. Ltd. NCD (MD 25/02/2030) 7.25% Nuclear Power Corpn Of India Ltd (MD 15/12/2029) Sr-X 7.25% Nuclear Power Corpn Of India Ltd (MD 15/12/2030) Sr-X	0.08 0.08 0.08 0.08 0.08 0.08
7.93% Power Grid Corporation NCD (MD 20/05/2024) [H] 7.25% Nuclear Power Corpn Of India Ltd (MD 15/12/2027) Sr-X 7.25% Nuclear Power Corpn Of India Ltd (MD 15/12/2028) Sr-X 7.41% Power Finance Corpn. Ltd. NCD (MD 25/02/2030) 7.25% Nuclear Power Corpn Of India Ltd (MD 15/12/2029) Sr-X 7.25% Nuclear Power Corpn Of India Ltd (MD	0.08 0.08 0.08 0.08 0.08 0.08
7.93% Power Grid Corporation NCD (MD 20/05/2024) [H] 7.25% Nuclear Power Corpn Of India Ltd (MD 15/12/2027) Sr-X 7.25% Nuclear Power Corpn Of India Ltd (MD 15/12/2028) Sr-X 7.41% Power Finance Corpn. Ltd. NCD (MD 25/02/2030) 7.25% Nuclear Power Corpn Of India Ltd (MD 15/12/2029) Sr-X 7.25% Nuclear Power Corpn Of India Ltd (MD 15/12/2030) Sr-X 7.25% Nuclear Power Corpn Of India Ltd (MD 15/12/2030) Sr-X 5.70% HDB Financial Services Ltd NCD (MD 25/10/2024)	0.08 0.08 0.08 0.08 0.08 0.08

7.40% HDFC Bank NCD (MD 28/02/2030)(HDFC) 0.07 8.50% LIC Housing Finance Ltd. NCD (MD 24/02/2025) 0.07 8.50% LIC Housing Finance Ltd. NCD (MD 15/05/2026) 0.07 6.48% Sundaram Finance Ltd. NCD (MD 15/05/2026) 0.07 Tata Ind Ltd. Zero Coupon (6.69% Xirr) NCD (MD 15/05/2026) 0.07 Tata Ind Ltd. Zero Coupon (6.69% Xirr) NCD (MD 15/05/2026) 0.07 138% Nuclear Power Corpn of India Ltd (MD 25/03/2027) Sr-Xx 9.18% Nuclear Power Corpnor of India Limited (A) (MD 23/ 9.24% LIC Housing Finance Ltd NCD (MD 30/09/2024) 0.07 7.79% HDFC Bank. NCD Aa-008 MD (28/06/2027)(HDFC) 0.07 7.50% Grasim Industries Ltd. NCD (MD 04/06/2024) 0.07 7.53% Ultratech Cerment Ltd NCD (MD 21/08/2026) 0.07 6.67% HDFC Life Insurance Co Ltd Call(25/07/25) MD(29/07/30) 0.06 8.45% Bajaj Finance Limited Sub Tier II NCD (MD 29/03/2028) 0.06 8.45% Bajaj Finance Limited Sub Tier II NCD (MD 19/08/2024) 0.05 7.37% Power Finance Corporation Ltd (ND 06/09/2024) 0.05 7.40% LIC Housing Finance Ltd NCD (MD 11/06/2030) 0.05 7.40% LIC Housing Finance Ltd NCD (MD 11/06/2030) 0.05 7.40% LIC Housing Finance Ltd NCD (MD 11/07/2029) Put 120721] 0.05 8.13% Power Finance Corporation Ltd (E) (MD 12/07/2029) Se 7.68% Power Finance Corporation Ltd (MD 15/07/2030) 0.05 7.28/11/2029) Se 7.68% Power Finance Corporation NCD (MD 25/04/2031) [L] 0.04 8.13% Power Grid Corporation NCD (MD 25/04/2031) [L] 0.04 8.13% Power Grid Corporation NCD (MD 25/04/2029) [J] 0.05 8.13% Power Grid Corporation NCD (MD 25/04/2029) [J] 0.04 8.13% Power Grid Corporation NCD (MD 25/04/2029) [J] 0.04 8.13% Power Grid Corporation NCD (MD 25/04/2029) [J] 0.04 8.13% Power Grid Corporation NCD (MD 25/04/2029) [J] 0.04 8.13% Power Grid Corporation NCD (MD 25/04/2029) [J] 0.04 8.13% Power Grid Corporation NCD (MD 25/04/2029) [J] 0.04 8.13% Power Grid Corporation NCD (MD 25/04/2029) [J] 0.04 8.13% Power Grid Corporation Of India Ltd NCD (MD 20/02/2029) 0.03 8.98% Power Finance Corpn. Ltd. NCD (MD 29/09/2035) 0.03 8.00% HDFC Bank NCD Ab 000 MD 21/05/2030) 0.02 7.79% HDFC Bank NCD Ab 000 MD 21/05/2030) 0.02 7.79% HD		
8.50% LIC Housing Finance Ltd. NCD (MD 14/02/2025) Put Optio 6.48% Sundaram Finance Ltd. NCD (MD 15/05/2026) 0.07 Tata Ind Ltd. Zero Coupon (6.69% Xirr) NCD (MD 16/01/2026) 8.14% Nuclear Power Corpn Of India Ltd (MD 25/03/2027) Sr-Xx 9.18% Nuclear Power Corpn of India Ltd (MD 25/03/2027) Sr-Xx 9.18% Nuclear Power Corpneation Of India Limited (A) (MD 23/ 9.24% LLC Housing Finance Ltd NCD (MD 30/09/2024) 0.07 7.77% HDFC Bank. NCD Aa-008 MD (28/06/2027)(HDFC) 0.07 7.50% Grasim Industries Ltd. NCD (MD 04/06/2024) 0.07 7.53% Ultratech Cement Ltd NCD (MD 21/08/2026) 0.07 6.67% HDFC Life Insurance Co Ltd Call(23/07/25) 0.06 8.45% Bajaj Finance Limited Sub Tier II NCD (MD 29/03/2028) 0.06 8.45% Bajaj Finance Limited Sub Tier II NCD (MD 29/03/2026) 0.05 9.37% Power Finance Corpn-Ltd. NCD (MD 11/06/2030) 0.05 9.37% Power Finance Corpn-Ltd. NCD (MD 11/06/2030) 0.05 7.40% LLC Housing Finance Ltd.NCD (MD 11/06/2030) 0.05 7.40% LLC Housing Finance Ltd.NCD (MD 11/07/2029) [Put1120721] 0.05 1.68% Power Finance Corpn-Ltd. NCD (MD 11/07/2029) [Put1120721] 0.05 1.68% Power Finance Corporation Ltd (MD 15/07/2030) 0.05 1.68% Power Finance Corporation NCD (MD 25/04/2031) [L] 0.04 8.13% Power Grid Corporation NCD (MD 25/04/2030) [K] 0.05 1.38% Power Grid Corporation NCD (MD 25/04/2031) [L] 0.04 8.13% Power Grid Corporation NCD (MD 25/04/2029) [J] 0.04 8.13% Power Grid Corporation NCD (MD 25/04/2029) [J] 0.04 8.13% Power Grid Corporation NCD (MD 25/04/2029) [J] 0.04 8.13% Power Grid Corporation NCD (MD 25/04/2029) [J] 0.04 8.13% Power Finance Corpn Ltd. NCD (MD 08/02/2) 0.05 9.04 HDFC Bank NCD (AD 29/11/2028) Series U-005(HDFC) 9.05 HDFC Bank NCD (AD 29/11/2028) Series U-005(HDFC) 9.07 HDFC Bank NCD (AD 29/11/2028) Series U-005(HDFC) 9.08 HDFC Bank NCD (AD 29/11/2028) Series U-005(HDFC) 9.08 HDFC Bank NCD (AD 29/11/2028) Series U-005(HDFC) 9.09 HDFC Bank NCD AB 000 HDFC HDFC		
Put Optio		0.07
6.48% Sundaram Finance Ltd. NCD (MD 15/05/2026) 0.07 Tata Ind Ltd. Zero Coupon (6.69% Xirr) NCD (MD 16/01/2026) 0.07 18.14% Nuclear Power Corpn Of India Ltd (MD 25/03/2027) Sr-Xx 9.18% Nuclear Power Corpnoration Of India Limited (A) 0.07 9.24% LLC Housing Finance Ltd NCD (MD 30/09/2024) 0.07 7.75% HDFC Bank. NCD Aa-D08 MD (28/06/2027) (HDFC) 0.07 7.60% Grasim Industries Ltd. NCD (MD 04/06/2024) 0.07 7.53% Ultratech Cement Ltd NCD (MD 12/08/2026) 0.07 6.67% HDFC Life Insurance Co Ltd Call(29/07/25) 0.06 6.67% HDFC Life Insurance Co Ltd Call(29/07/25) 0.06 8.94% Power Finance Corporation Ltd (MD 25/03/2028) 0.09 9.37% Power Finance Corporation Ltd NCD (MD 25/03/2028) 0.05 9.37% Power Finance Corporation Ltd NCD (MD 11/06/2030) 0.05 9.37% Power Finance Ltd NCD (MD 06/09/2024) 0.05 7.99% LLC Housing Finance Ltd NCD (MD 11/06/2030) 0.05 7.40% LLC Housing Finance Ltd. NCD (MD 11/06/2030) 0.05 7.40% LLC Housing Finance Ltd. NCD (MD 11/06/2030) 0.05 9.37% Power Finance Corporation Ltd (E) (MD 08/09/2024) 0.05 7.99% LLC Housing Finance Ltd. NCD (MD 11/06/2030) 0.05 9.31% Power Grid Corporation NCD (MD 25/04/2031) [L] 0.04 8.13% Power Grid Corporation NCD (MD 25/04/2031) [L] 0.04 8.13% Power Grid Corporation NCD (MD 25/04/2031) [L] 0.04 8.13% Power Grid Corporation NCD (MD 25/04/2029) [J] 0.04 8.13% Power Grid Corporation NCD (MD 25/04/2029) [J] 0.04 8.13% Power Grid Corporation NCD (MD 25/04/2029) [J] 0.04 8.13% Power Grid Corporation NCD (MD 25/04/2029) [J] 0.04 9.00 HDFC Bank NCD (MD 29/11/2028) Series U-005(HDFC) 0.05 9.88% Power Finance Corpn. Ltd. NCD (Fe-Bs-177 (MD 03/04/2028) [D] 0.04 9.00 HDFC Bank NCD (MD 29/11/2028) Series U-005(HDFC) 0.03 9.89% Power Grid Corporation NCD (MD 25/04/2027) [D] 0.04 9.09 HDFC Bank NCD (MD 29/11/2028) Series U-005(HDFC) 0.03 9.89% Power Grid Corporation Of India Ltd NCD (MD 09/08/2028) 0.03 9.89% Power Grid Corporation Of India Ltd NCD (MD 09/08/2028) 0.03 9.39% Power Grid Corporation Of India Ltd NCD (MD 09/08/2028) 0.03 9.39% Power Grid Corporation Of India Ltd NCD (MD 09/08/202		0.07
Tata Ind Ltd. Zero Coupon (6.69% Xirr) NCD (MD 16/01/2026)		0.07
16/01/2025  St-2xx		0.07
25/03/2027) Sr-Xx		0.07
9.18% Nuclear Power Corporation Of India Limited (A) (MD 23/ 9.24% LIC Housing Finance Ltd NCD (MD 30/09/2024) 0.07 7.79% HDFC Bank. NCD Aa-008 MD (28/06/2027)(HDFC) 0.07 7.60% Grasim Industries Ltd. NCD (MD 04/06/2024) 0.07 7.53% Ultratech Cement Ltd NCD (MD 12/08/2026) 0.07 6.67% HDFC Life Insurance Co Ltd Call(29/07/25) MD(29/07/30) 0.06 8.45% Bajaj Finance Limited Sub Tier II NCD (MD 25/03/2028) 0.05 8.45% Bajaj Finance Limited Sub Tier II NCD (MD 29/09/2026) 9.37% Power Finance Corporation Ltd NCD (MD 19/08/2024) 0.05 7.40% LIC Housing Finance Ltd NCD (MD 11/06/2030) 0.7.75% Power Finance Corporation Ltd NCD (MD 19/08/2024) 0.05 7.40% LIC Housing Finance Ltd NCD (MD 11/06/2030) 0.05 7.40% LIC Housing Finance Ltd NCD (MD 11/07/2029) [Put1120721] 8.40% Nuclear Power Corp Of India Ltd (E) (MD 28/11/2029) Septiment Corporation NCD (MD 25/04/2031) [L] 0.05 8.13% Power Grid Corporation NCD (MD 25/04/2031) [L] 0.04 8.13% Power Grid Corporation NCD (MD 25/04/2031) [L] 0.04 8.13% Power Grid Corporation NCD (MD 25/04/2029) [J] 0.04 8.13% Power Grid Corporation NCD (MD 25/04/2029) [J] 0.04 8.13% Power Grid Corporation NCD (MD 25/04/2029) [J] 0.04 8.13% Power Grid Corporation NCD (MD 25/04/2029) [J] 0.04 8.13% Power Finance Corpor Ltd NCD (MD 25/04/2027) [H] 0.04 0.05 (HDFC) 0.08% Power Finance Corpor Ltd NCD (MD 25/04/2027) [H] 0.04 0.05 (HDFC) 0.08% Power Finance Corpor Ltd NCD (MD 25/04/2027) [H] 0.04 0.05 (HDFC) 0.08% Power Finance Corpor Ltd NCD (MD 29/09/2035) 0.03 0.03 0.03/04/2028) 0.05 0.05 0.05 0.05 0.05 0.05 0.05 0.0	,	0.07
MUL25    0.07   7.77% HDFC Bank. NCD Aa-008 MD (28/06/2027)(HDFC)   0.07   7.50% Grasim Industries Ltd. NCD (MD 04/06/2024)   0.07   7.53% Ultratech Cement Ltd. NCD (MD 17/08/2026)   0.07   0.06   0.07   0.06   0.07   0.06   0.07   0.06   0.07   0.06   0.07   0.06   0.07   0.06   0.07   0.06   0.07   0.06   0.07   0.06   0.07   0.06   0.07   0.06   0.07   0.06   0.08   0.06   0.08   0.06   0.08   0.06   0.08   0.06   0.08   0.06   0.08   0.06   0.08   0.06   0.08   0.06   0.05   0.06   0.05   0.06   0.05   0.06   0.05   0.06   0.05   0.06   0.05   0.06   0.05   0.05   0.06   0.05   0.06   0.05   0.06   0.05   0.06   0.05   0.06   0.05   0.06   0.05   0.05   0.06   0.05		0.07
7.77% HDFC Bank. NCD Aa-008 MD (28/06/2027) (HDFC) 7.60% Grasim Industries Ltd. NCD (MD 17/08/2026) 0.07 7.53% Ultratech Cement Ltd NDC (MD 17/08/2026) 0.06 6.67% HDFC Life Insurance Co Ltd Call(29/07/25) MD(29/07/30) 0.06 8.45% Bajaj Finance Corporation Ltd (MD 25/03/2028) 0.06 8.45% Bajaj Finance Limited Sub Tier II NCD (MD 29/09/2026) 0.05 9.37% Power Finance Corporation Ltd NCD (MD 19/08/2024) 7.75% Power Finance Corporation Ltd NCD (MD 19/08/2024) 7.75% Power Finance Corporation Ltd NCD (MD 11/06/2030) 7.40% LtC Housing Finance Ltd NCD (MD 11/06/2030) 7.40% LtC Housing Finance Ltd NCD (MD 12/07/2029) PLV120721] 8.40% Nuclear Power Corp Of India Ltd (E) (MD 28/11/2029) Se 7.68% Power Finance Corporation Ltd (MD 15/07/2030) Sr 201 8.13% Power Grid Corporation NCD (MD 25/04/2031) [L] 0.04 8.13% Power Grid Corporation NCD (MD 25/04/2030) [K] 0.04 8.13% Power Grid Corporation NCD (MD 25/04/2030) [K] 0.04 8.13% Power Grid Corporation NCD (MD 25/04/2029) [J] 0.04 8.13% Power Grid Corporation NCD (MD 25/04/2029) [J] 0.04 8.13% Power Grid Corporation NCD (MD 25/04/2029) [J] 0.04 8.13% Power Grid Corporation NCD (MD 25/04/2029) [J] 0.04 8.13% Power Grid Corporation NCD (MD 25/04/2028) [I] 0.04 8.13% Power Finance Corpn Ltd NCD (MD 08/10/24) Put (08/10/1 7.52% NHPC Ltd NCD Sr-V2 Strp E (MD 06/06/2027) 0.04 0.9.8% Power Finance Corpn Ltd NCD (MD 08/10/24) Put (08/10/1 7.85% Power Finance Corpn Ltd. NCD (MD 14/08/2025) 0.03 7.34% Power Grid Corporation Of India Ltd NCD (MD 20/10/2028 8.93% Power Grid Corporation Of India Ltd NCD (MD 20/10/2028 8.93% Power Grid Corporation Of India Ltd NCD (MD 20/10/2028 8.93% Power Grid Corporation Of India Ltd NCD (MD 20/10/2028 8.93% Power Finance Corpn NCD (01/09/2026) Series 7.78 8.03% Power Grid Corporation Of India Ltd NCD (MD 20/10/2028 8.93% Power Grid Corporation Of India Ltd NCD (MD 20/10/2028 8.93% Power Grid Corporation Of India Ltd NCD (MD 20/10/2028 8.93% Power Grid Corporation Of India Ltd NCD (MD 20/10/2028 8.93% Power Grid Corporation Of India Ltd NCD (MD 20/10/2026 8.		
7.60% Grasim Industries Ltd. NCD (MD 04/06/2024) 0.07 7.53% Ultratech Cement Ltd NCD (MD 21/08/2026) 0.07 6.67% HDFC Life Insurance Cot Ltd Call(29/07/25) 0.06 8.94% Power Finance Corporation Ltd (MD 25/03/2028) 0.06 8.45% Bajaj Finance Limited Sub Tier II NCD (MD 29/09/2026) 0.05 9.37% Power Finance Corporation Ltd NCD (MD 19/08/2024) 0.05 19.78% Power Finance Corporation Ltd NCD (MD 19/08/2024) 0.05 7.40% LIC Housing Finance Ltd. NCD (MD 11/06/2030) 0.05 7.40% LIC Housing Finance Ltd. NCD (MD 12/07/2029) [Put120721] 0.05 19.81/11/2029) Se 0.05 7.86% Power Finance Corporation Ltd (E) (MD 28/11/2029) Se 0.05 8.13% Power Grid Corporation NCD (MD 25/04/2031) [L] 0.04 8.13% Power Grid Corporation NCD (MD 25/04/2031) [L] 0.04 8.13% Power Grid Corporation NCD (MD 25/04/2030) [K] 0.04 8.13% Power Grid Corporation NCD (MD 25/04/2029) [J] 0.04 8.13% Power Grid Corporation NCD (MD 25/04/2029) [J] 0.04 8.13% Power Grid Corporation NCD (MD 25/04/2029) [J] 0.04 8.13% Power Grid Corporation NCD (MD 25/04/2029) [J] 0.04 8.13% Power Grid Corporation NCD (MD 25/04/2029) [J] 0.04 8.13% Power Grid Corporation NCD (MD 25/04/2029) [J] 0.04 8.13% Power Grid Corporation NCD (MD 25/04/2029) [J] 0.04 8.13% Power Grid Corporation NCD (MD 25/04/2029) [J] 0.04 8.13% Power Grid Corporation NCD (MD 25/04/2029) [J] 0.04 8.13% Power Grid Corporation NCD (MD 25/04/2029) [J] 0.04 8.13% Power Grid Corporation NCD (MD 25/04/2029) [J] 0.04 8.13% Power Grid Corporation NCD (MD 25/04/2029) [J] 0.04 8.13% Power Grid Corporation NCD (MD 29/09/2035) 0.03 8.09% HDFC Bank NCD (MD 29/11/2028) Series U-005(HDFC) 8.89% Power Finance Corpn. Ltd. NCD (MD 29/09/2035) 0.03 8.55% LIC Housing Finance Ltd. NCD (MD 29/09/2035) 0.03 8.09% HDFC Bank NCD A0-009 MD (27/07/2032)(HDFC) 0.03 8.09% HDFC Bank NCD MD (27/07/2032)(HDFC) 0.03 8.09% Power Finance Corpn Ltd. NCD (MD 29/08/2025) 0.03 8.09% Power Grid Corporation Of India Lt	-	
7.53% Ultratech Cement Ltd NCD (MD 21/08/2026) 6.67% HDFC Life Insurance Co Ltd Call(29/07/25) 6.67% HDFC Life Insurance Co Ltd Call(29/07/25) 8.94% Power Finance Corporation Ltd (MD 25/03/2028) 8.45% Bajaj Finance Limited Sub Tier II NCD (MD 29/09/2026) 9.37% Power Finance Corporation Ltd NCD (MD 19/08/2024) 7.75% Power Finance Corporation Ltd NCD (MD 11/06/2030) 7.40% LIC Housing Finance Ltd NCD (MD 11/06/2030) 7.40% LIC Housing Finance Ltd NCD (MD 12/07/2029) P(Put120/21) 8.40% Nuclear Power Corp Of India Ltd (E) (MD 28/11/2029) Se 7.68% Power Finance Corporation NCD (MD 25/04/2031) [L] 8.13% Power Grid Corporation NCD (MD 25/04/2030) [K] 8.13% Power Grid Corporation NCD (MD 25/04/2030) [K] 8.13% Power Grid Corporation NCD (MD 25/04/2029) [J] 9.00 HDFC Bank NCD (MD 29/11/2028) Series U-004 9.13% Power Grid Corporation NCD (MD 25/04/2029) [J] 9.00 HDFC Bank NCD (MD 29/11/2028) Series U-004 0.813% Power Finance Corpn Ltd NCD (MD 08/10/24) Put (08/10/1 7.52% NHPC Ltd NCD Sr-V2 Strrp E (MD 06/06/2027) 7.35% Power Finance Corpn Ltd. NCD (MD 29/09/2035) 0.03 8.55% LIC Housing Finance Ltd. NCD (MD 14/08/2025) 0.03 8.55% LIC Housing Finance Ltd. NCD (MD 29/09/2035) 0.03 8.00% HDFC Bank. NCD Aa-009 MD (27/07/2032)(HDFC) 0.03 8.93% Power Grid Corporation Of India Ltd NCD (MD 20/10/2029 0.03 8.93% Power Grid Corporation Of India Ltd NCD (MD 20/10/2029 0.03 8.93% Power Grid Corporation Of India Ltd NCD (MD 20/10/2029 0.03 8.93% Power Grid Corporation Of India Ltd NCD (MD 20/10/2026) 0.03 8.93% Power Grid Corporation Of India Ltd NCD (MD 20/10/2026) 0.03 8.93% Power Grid Corporation Of India Ltd NCD (MD 20/10/2026) 0.03 8.93% Power Grid Corporation Of India Ltd NCD (MD 20/10/2026) 0.03 8.93% Power Grid Corporation Of India Ltd NCD (MD 20/10/2026) 0.03 8.93% Power Grid Corporation Of India Ltd NCD (MD 20/10/2026) 0.03 8.93% Power Grid Corporation Of India Ltd NCD (MD 20/10/2026) 0.03 8.93% Power Finance Corpo. Ltd. NCD (MD 20/10/2024) 0.04 0.05 0.05 0.05 0.05 0.05 0.05 0.00 0.00 0.00 0.00 0.00 0.00 0.00 0.00 0.00 0.00 0.0		
6.67% HDFC Life Insurance Co Ltd Call(29/07/25)   MD(29/07/30)   0.06		
M0(29/07/30)   0.06	, , , ,	
8.45% Bajaj Finance Limited Sub Tier II NCD (MD 29/02/026) 0.05 9.37% Power Finance Corporation Ltd NCD (MD 19/08/2024) 0.05 7.75% Power Finance Corporation Ltd NCD (MD 11/06/2030) 0.05 7.40% LIC Housing Finance Ltd NCD (MD 06/09/2024) 0.05 7.40% LIC Housing Finance Ltd NCD (MD 12/07/2029) 1.005 8.40% Nuclear Power Corp 0f India Ltd (E) (MD 28/11/2029) Se 7.68% Power Finance Corporation Ltd (MD 15/07/2030) 1.005 8.40% Nuclear Power Corp 0f India Ltd (E) (MD 28/11/2029) Se 7.68% Power Finance Corporation NCD (MD 25/04/2031) [L] 0.04 8.13% Power Grid Corporation NCD (MD 25/04/2031) [L] 0.04 8.13% Power Grid Corporation NCD (MD 25/04/2029) [J] 0.04 8.13% Power Grid Corporation NCD (MD 25/04/2029) [J] 0.04 8.13% Power Grid Corporation NCD (MD 25/04/2029) [J] 0.04 8.13% Power Grid Corporation NCD (MD 25/04/2029) [J] 0.04 8.13% Power Grid Corporation NCD (MD 25/04/2029) [J] 0.04 8.13% Power Grid Corporation NCD (MD 25/04/2029) [J] 0.04 8.13% Power Grid Corporation NCD (MD 25/04/2029) [J] 0.04 8.13% Power Grid Corporation NCD (MD 25/04/2029) [J] 0.04 8.13% Power Grid Corporation NCD (MD 25/04/2029) [J] 0.04 8.13% Power Grid Corporation NCD (MD 25/04/2027) [H] 0.04 9.00 HDFC Bank NCD (MD 29/11/2028) Series U-005(HDFC) 8.98% Power Finance Corpn. Ltd. NCD (MD 08/10/24) Put (08/10/1 7.52% NHPC Ltd NCD Sr-V2 Strrp E (MD 06/06/2027) 0.04 7.85% Power Finance Corpn. Ltd. NCD (MD 29/09/2035) 0.03 3/04/2028) 0.03 3/04/2028) 0.03 8.93% Power Grid Corporation Of India Ltd NCD (MD 20/10/2028) 0.03 8.93% Power Grid Corporation Of India Ltd NCD (MD 20/10/2028 8.93% Power Grid Corporation Of India Ltd NCD (MD 20/10/2028 8.93% Power Grid Corporation Of India Ltd NCD (MD 20/10/2028 8.93% Power Grid Corporation Of India Ltd NCD (MD 20/10/2026 8.93% Power Grid Corporation Of India Ltd NCD (MD 20/10/2026 8.93% Power Grid Corporation Of India Ltd NCD (MD 20/10/2026 8.93% Power Grid Corporation Of India Ltd NCD (MD 20/10/2026 8.93% Power Grid Corporation Of India Ltd NCD (MD 20/10/2026 8.93% Power Grid Corporation Of India Ltd NCD (MD 20/10		0.06
29/09/2026   0.05   9.37% Power Finance Corporation Ltd NCD (MD   19/08/2024)   0.05   7.40% LIC Housing Finance Ltd NCD (MD 06/09/2024)   0.05   7.40% LIC Housing Finance Ltd NCD (MD 11/06/2030)   0.05   7.40% LIC Housing Finance Ltd NCD (MD 12/07/2029)   Put120721]   8.40% Nuclear Power Corp of India Ltd (E) (MD   28/11/2029)   Se		0.06
9.37% Power Finance Corpor Ltd. NCD (MD 11/06/2030) 0.05 19/08/2024) 0.05 7.40% LIC Housing Finance Ltd NCD (MD 11/06/2030) 0.05 7.49% LIC Housing Finance Ltd.NCD (MD 12/07/2029) 0.05 17.99% LIC Housing Finance Ltd.NCD (MD 12/07/2029) 0.05 18.40% Nuclear Power Corp Of India Ltd (E) (MD 28/11/2029) Se 7.68% Power Finance Corporation Ltd (MD 15/07/2030) 57:201 18.13% Power Grid Corporation NCD (MD 25/04/2031) [L] 0.04 18.13% Power Grid Corporation NCD (MD 25/04/2030) [K] 0.04 18.13% Power Grid Corporation NCD (MD 25/04/2030) [M] 0.04 18.13% Power Grid Corporation NCD (MD 25/04/2029) [J] 0.04 18.13% Power Grid Corporation NCD (MD 25/04/2029) [J] 0.04 18.13% Power Grid Corporation NCD (MD 25/04/2029) [J] 0.04 18.13% Power Grid Corporation NCD (MD 25/04/2029) [J] 0.04 18.13% Power Grid Corporation NCD (MD 25/04/2029) [J] 0.04 18.13% Power Grid Corporation NCD (MD 25/04/2029) [J] 0.04 18.13% Power Grid Corporation NCD (MD 25/04/2027) [H] 0.04 18.13% Power Finance Corpn Ltd NCD (MD 08/10/24) Put (08/10/1) 19.05(HDFC) 0.04 18.39% Power Finance Corpn Ltd. NCD (MD 08/10/24) Put (08/10/1) 19.05(HDFC) 0.04 18.39% Power Finance Corpn Ltd. NCD (MD 08/10/24) Put (08/10/1) 19.05(HDFC) 0.03 19.05(HDFC Bank. NCD Aa-009 MD (27/07/2032)(HDFC) 0.03 19.05(HDFC Bank. NCD Aa-009 MD (27/07/2032)(HDFC) 0.03 19.05(HDFC Bank. NCD Aa-009 MD (27/07/2032)(HDFC) 0.03 19.39% Power Grid Corporation Of India Ltd NCD (MD 20/10/2029 0.03 19.39% Power Grid Corporation Of India Ltd NCD (MD 20/10/2029 0.03 19.39% Power Grid Corporation Of India Ltd NCD (MD 20/10/2029 0.03 19.39% Power Grid Corporation Of India Ltd NCD (MD 20/10/2027 0.03 19.39% Power Grid Corporation Of India Ltd NCD (MD 20/10/2027 0.03 19.39% Power Finance Corpn NCD (01/09/2026) Series 77 B 0.03 19.39% Power Grid Corporation Of India Ltd NCD (MD 20/10/2024 0.02 19.45% Power Finance Corpn Ltd. NCD (MD 20/10/2024 0.02 19.45% Power Finance Corpn Ltd. NCD (MD 20/10/2024 0.02 19.59% Britannia Bonus NCD (MD 20/10/2023)(HDFC) 0.02 19.59% Britannia Bonus NCD (MD 20/10/2023)(HDFC) 0.02 19.59		0.05
19/08/2024) 7.75% Power Finance Corpn. Ltd. NCD (MD 11/06/2030) 7.75% Power Finance Corpn. Ltd. NCD (MD 06/09/2024) 0.05 7.99% LIC Housing Finance Ltd.NCD (MD 12/07/2029) [Put120721] 8.40% Nuclear Power Corp Of India Ltd (E) (MD 28/11/2029) Se 7.68% Power Finance Corporation Ltd (MD 15/07/2030) Sr. 201 8.13% Power Grid Corporation NCD (MD 25/04/2031) [L] 0.04 8.13% Power Grid Corporation NCD (MD 25/04/2030) [K] 0.05 8.13% Power Grid Corporation NCD (MD 25/04/2030) [K] 0.04 8.13% Power Grid Corporation NCD (MD 25/04/2029) [J] 0.04 8.13% Power Grid Corporation NCD (MD 25/04/2029) [J] 0.04 8.13% Power Grid Corporation NCD (MD 25/04/2029) [J] 0.04 8.13% Power Grid Corporation NCD (MD 25/04/2029) [J] 0.04 8.13% Power Grid Corporation NCD (MD 25/04/2029) [J] 0.04 0.05(HDFC) 0.04 0.05(HDFC) 0.04 0.05(HDFC) 0.04 0.05(HDFC) 0.04 0.05(HDFC) 0.05(HDFC) 0.06(HDFC) 0.07 0.08 0.09 0.09 0.09 0.09 0.09 0.09 0.09		
7.40% LIC Housing Finance Ltd NCD (MD 12/07/2029) [Put120721] 8.40% Nuclear Power Corp Of India Ltd (E) (MD 28/11/2029) Se 7.68% Power Finance Corporation Ltd (MD 15/07/2030) 57.201 8.13% Power Grid Corporation NCD (MD 25/04/2031) [L] 8.13% Power Grid Corporation NCD (MD 25/04/2031) [L] 8.13% Power Grid Corporation NCD (MD 25/04/2030) [K] 8.13% Power Grid Corporation NCD (MD 25/04/2030) [K] 8.13% Power Grid Corporation NCD (MD 25/04/2029) [J] 9.00 HDFC Bank NCD (MD 29/11/2028) Series U- 005(HDFC) 8.93% Power Finance Corpn Ltd NCD (MD 08/10/24) Put (08/10/1) 7.52% NHPC Ltd NCD Sr-V2 Strrp E (MD 06/06/2027) 7.85% Power Finance Corpn. Ltd. NCD (MD 29/09/2035) 8.05% LIC Housing Finance Ltd. NCD (MD 14/08/2025) 7.34% Power Finance Corpn. Ltd. NCD (MD 29/09/2035) 8.00% HDFC Bank. NCD Aa-009 MD (27/07/2032)(HDFC) 0.03 8.93% Power Grid Corporation Of India Ltd NCD (MD 20/10/2028 8.93% Power Grid Corporation Of India Ltd NCD (MD 20/10/2027 9.45% Power Grid Corporation Of India Ltd NCD (MD 20/10/2027 9.45% Power Finance Corpn NCD (01/09/2026) Series 77.8 8.93% Power Grid Corporation Of India Ltd NCD (MD 20/10/2027 9.45% Power Grid Corporation Of India Ltd NCD (MD 20/10/2027 9.45% Power Grid Corporation Of India Ltd NCD (MD 20/10/2024 7.13% LIC Housing Finance Ltd. NCD (MD 28/11/2031) 8.93% Power Grid Corporation Of India Ltd NCD (MD 20/10/2024 7.13% LIC Housing Finance Ltd. NCD (MD 28/11/2031) 8.93% Power Finance Corpn. Ltd. NCD (MD 28/11/2031) 8.93% Power Finance Corpn. Ltd. NCD (MD 28/11/2031) 8.93% Power Finance Corpn. Ltd. NCD (MD 10/08/2035) 7.20% Power Finance Corpn. Ltd. NCD (MD 10/08/2035) 0.02 7.20%	The state of the s	0.05
7.99% LIC Housing Finance Ltd.NCD (MD 12/07/2029) [Put12/0721] 8.40% Nuclear Power Corp Of India Ltd (E) (MD 28/11/2029) Se 7.68% Power Finance Corporation Ltd (MD 15/07/2030) Sr 201 8.13% Power Grid Corporation NCD (MD 25/04/2031) [L] 0.04 8.13% Power Grid Corporation NCD (MD 25/04/2030) [K] 0.04 8.13% Power Grid Corporation NCD (MD 25/04/2030) [K] 0.04 8.13% Power Grid Corporation NCD (MD 25/04/2029) [J] 0.04 8.13% Power Grid Corporation NCD (MD 25/04/2029) [J] 0.04 8.13% Power Grid Corporation NCD (MD 25/04/2029) [J] 0.04 8.13% Power Grid Corporation NCD (MD 25/04/2029) [J] 0.04 8.13% Power Grid Corporation NCD (MD 25/04/2027) [H] 0.04 9.00 HDFC Bank NCD (MD 29/11/2028) Series U- 0.05(HDFC) 0.98% Power Finance Corpn Ltd NCD (MD 08/10/24) Put (08/10/1 7.52% NHPC Ltd NCD Sr-V2 Strrp E (MD 06/06/2027) 0.04 7.85% Power Finance Corpn. Ltd. NCD (MD 08/10/24) Put (08/10/1 7.34% Power Finance Corpn. Ltd. NCD (MD 14/08/2025) 0.03 8.05% HDFC Bank. NCD A-009 MD (27/07/2032)(HDFC) 0.03 8.93% Power Grid Corporation Of India Ltd NCD (MD 20/10/2028 8.93% Power Grid Corporation Of India Ltd NCD (MD 20/10/2028 8.93% Power Grid Corporation Of India Ltd NCD (MD 20/10/2027 9.45% Power Finance Corpn NCD (01/09/2026) Series 77 B 8.93% Power Grid Corporation Of India Ltd NCD (MD 20/10/2027 9.45% Power Finance Corpn NCD (01/09/2026) Series 77 B 8.93% Power Grid Corporation Of India Ltd NCD (MD 20/10/2026 8.93% Power Grid Corporation Of India Ltd NCD (MD 20/10/2026 8.93% Power Grid Corporation Of India Ltd NCD (MD 20/10/2026 8.93% Power Grid Corporation Of India Ltd NCD (MD 20/10/2026 8.93% Power Finance Corpn NCD (01/09/2026) Series 77 B 8.93% Power Grid Corporation Of India Ltd NCD (MD 20/10/2026 8.93% Power Grid Corporation Of India Ltd NCD (MD 20/10/2026 8.93% Power Grid Corporation Of India Ltd NCD (MD 20/10/2026 8.93% Power Grid Corporation Of India Ltd NCD (MD 20/10/2026 8.93% Power Grid Corporation Of India Ltd NCD (MD 20/10/2026 8.93% Power Grid Corporation Of India Ltd NCD (MD 20/10/2026 8.93% Power Grid Corporation Of Ind		0.05
Put120721   8.40% Nuclear Power Corp Of India Ltd (E) (MD 28/11/2029) Se		0.05
8.40% Nuclear Power Corp Of India Ltd (E) (MD 28/11/2029) Se		0.05
7.68% Power Finance Corporation Ltd (MD 15/07/2030) Sr 201 8.13% Power Grid Corporation NCD (MD 25/04/2031) [L] 0.04 8.13% Power Grid Corporation NCD (MD 25/04/2039) [K] 0.04 8.13% Power Grid Corporation NCD (MD 25/04/2029) [J] 0.04 8.13% Power Grid Corporation NCD (MD 25/04/2029) [J] 0.04 8.13% Power Grid Corporation NCD (MD 25/04/2028) [I] 0.04 8.13% Power Grid Corporation NCD (MD 25/04/2028) [I] 0.04 9.00 HDFC Bank NCD (MD 29/11/2028) Series U- 0.04 005(HDFC) 8.98% Power Finance Corpn Ltd NCD (MD 08/10/24) Put (08/10/1 7.52% NHPC Ltd NCD Sr-V2 Strrp E (MD 06/06/2027) 0.04 7.85% Power Finance Corpn. Ltd. NCD (MD 14/08/2025) 0.03 8.55% LIC Housing Finance Ltd. NCD (MD 14/08/2025) 0.03 8.00% HDFC Bank. NCD Aa-009 MD (27/07/2032)(HDFC) 0.03 8.93% Power Grid Corporation Of India Ltd NCD (MD 20/10/2028 0.03 8.93% Power Grid Corporation Of India Ltd NCD (MD 20/10/2028 0.03 8.93% Power Grid Corporation Of India Ltd NCD (MD 20/10/2028 0.03 8.93% Power Grid Corporation Of India Ltd NCD (MD 20/10/2028 0.03 8.93% Power Grid Corporation Of India Ltd NCD (MD 20/10/2026 0.03 8.93% Power Grid Corporation Of India Ltd NCD (MD 20/10/2026 0.03 8.93% Power Grid Corporation Of India Ltd NCD (MD 20/10/2026 0.03 8.93% Power Grid Corporation Of India Ltd NCD (MD 20/10/2026 0.03 8.93% Power Grid Corporation Of India Ltd NCD (MD 20/10/2026 0.03 8.93% Power Grid Corporation Of India Ltd NCD (MD 20/10/2026 0.03 8.93% Power Grid Corporation Of India Ltd NCD (MD 20/10/2026 0.03 8.93% Power Grid Corporation Of India Ltd NCD (MD 20/10/2026 0.03 8.93% Power Grid Corporation Of India Ltd NCD (MD 20/10/2026 0.03 8.93% Power Grid Corporation Of India Ltd NCD (MD 20/10/2026 0.03 8.93% Power Grid Corporation Of India Ltd NCD (MD 20/10/2026 0.03 8.93% Power Grid Corporation Of India Ltd NCD (MD 20/10/2026 0.03 8.93% Power Grid Corporation Of India Ltd NCD (MD 20/10/2026 0.03 8.93% Power Grid Corporation Of India Ltd NCD (MD 20/10/2026 0.03 8.93% Power Grid Corporation Of India Ltd NCD (MD 20/10/2026 0.03 8.93% Power Grid Corporation Of India Ltd		0.05
Sr 201	28/11/2029) Se	U.U5
8.13% Power Grid Corporation NCD (MD 25/04/2031) [L] 0.04 8.13% Power Grid Corporation NCD (MD 25/04/2039) [K] 0.04 8.13% Power Grid Corporation NCD (MD 25/04/2029) [J] 0.04 8.13% Power Grid Corporation NCD (MD 25/04/2028) [I] 0.04 8.13% Power Grid Corporation NCD (MD 25/04/2027) [H] 0.04 9.00 HDFC Bank NCD (MD 29/11/2028) Series U-005(HDFC) 0.05 (MD 29/11/2028) Series U-005(HDFC) 0.04 9.00 HDFC Bank NCD (MD 29/11/2028) Series U-005(HDFC) 0.04 7.85% Power Finance Corpn Ltd NCD (MD 08/10/24) Put (08/10/1 0.04 7.85% Power Finance Corpn Ltd. NCD(MD 08/10/24) Put (08/10/1 0.04 7.85% Power Finance Corpn. Ltd. NCD (MD 14/08/2025) 0.03 8.05% LIC Housing Finance Ltd. NCD (MD 14/08/2025) 0.03 8.05% LIC Housing Finance Ltd. NCD (MD 29/09/2035) 0.03 8.00% HDFC Bank. NCD Aa-009 MD (27/07/2032)(HDFC) 0.03 8.93% Power Grid Corporation Of India Ltd NCD (MD 20/10/2029 0.03 8.93% Power Grid Corporation Of India Ltd NCD (MD 20/10/2029 0.03 8.93% Power Grid Corporation Of India Ltd NCD (MD 20/10/2027 0.03 8.93% Power Grid Corporation Of India Ltd NCD (MD 20/10/2027 0.03 8.93% Power Grid Corporation Of India Ltd NCD (MD 20/10/2027 0.03 8.93% Power Grid Corporation Of India Ltd NCD (MD 20/10/2026 0.03 8.93% Power Grid Corporation Of India Ltd NCD (MD 20/10/2026 0.03 8.93% Power Grid Corporation Of India Ltd NCD (MD 20/10/2026 0.03 8.93% Power Grid Corporation Of India Ltd NCD (MD 20/10/2026 0.03 8.93% Power Grid Corporation Of India Ltd NCD (MD 20/10/2026 0.03 8.93% Power Grid Corporation Of India Ltd NCD (MD 20/10/2026 0.03 8.93% Power Grid Corporation Of India Ltd NCD (MD 20/10/2026 0.03 8.93% Power Grid Corporation Of India Ltd NCD (MD 20/10/2026 0.03 8.93% Power Grid Corporation Of India Ltd NCD (MD 20/10/2026 0.03 8.93% Power Grid Corporation Of India Ltd NCD (MD 20/10/2026 0.03 8.93% Power Grid Corporation Of India Ltd NCD (MD 20/10/2026 0.03 8.93% Power Grid Corporation Of India Ltd NCD (MD 20/10/2026 0.03 8.93% Power Grid Corporation Of India Ltd NCD (MD 20/10/2026 0.03 8.93% Power Grid Corporation Of India Ltd NCD (MD 20/1		0.05
8.13% Power Grid Corporation NCD (MD 25/04/2030) [K] 0.04 8.13% Power Grid Corporation NCD (MD 25/04/2029) [J] 0.04 8.13% Power Grid Corporation NCD (MD 25/04/2029) [J] 0.04 8.13% Power Grid Corporation NCD (MD 25/04/2027) [H] 0.04 9.00 HDFC Bank NCD (MD 29/11/2028) Series U-005(HDFC) 0.04 8.98% Power Finance Corpn Ltd NCD (MD 08/10/24) Put (08/10/1 7.52% NHPC Ltd NCD Sr-V2 Strrp E (MD 06/06/2027) 0.04 7.85% Power Finance Corpn. Ltd. NCDpfc-Bs-177(MD 03/04/2028) 0.03 8.55% LIC Housing Finance Ltd. NCD (MD 14/08/2025) 0.03 7.34% Power Finance Corpn. Ltd. NCD (MD 29/09/2035) 0.03 8.00% HDFC Bank. NCD Aa-009 MD (27/07/2032)(HDFC) 0.03 8.93% Power Grid Corporation Of India Ltd NCD (MD 20/10/2028 0.03 8.33% Power Grid Corporation Of India Ltd NCD (MD 20/10/2028 0.03 8.33% Power Grid Corporation Of India Ltd NCD (MD 20/10/2028 0.03 8.33% Power Grid Corporation Of India Ltd NCD (MD 20/10/2028 0.03 8.33% Power Grid Corporation Of India Ltd NCD (MD 20/10/2028 0.03 8.33% Power Grid Corporation Of India Ltd NCD (MD 20/10/2024 0.03 8.33% Power Grid Corporation Of India Ltd NCD (MD 20/10/2024 0.03 8.33% Power Grid Corporation Of India Ltd NCD (MD 20/10/2024 0.02 7.13% LIC Housing Finance Ltd. NCD (MD 28/11/2031) 0.02 8.40% Cholamandalam Invt And Fin Co Ltd NCD (MD 20/10/2024 0.02 7.86 % Nexus Select Trust (MD 16.06.2026) 0.02 7.79% Rec Limited NCD 2030 (MD 21/05/2030) 0.02 7.20% Power Finance Corpn. Ltd. NCD (MD 07/05/2024) 0.02 7.86 % Nexus Select Trust (MD 16.06.2026) 0.02 7.79% HDFC Bank. NCD Ab-002 MD (17/02/2033)(HDFC) 0.01 8.70% Power Finance Corporation Ltd. NCD (MD 07/05/2024) 0.002 7.86 % Nexus Select Trust (MD 16.06.2026) 0.02 7.97% HDFC Bank NCD Ab-002 MD (17/02/2033)(HDFC) 0.01 8.70% Power Finance Corporation Ltd. NCD (MD 07/05/2024) 0.002 7.86 % Nexus Select Trust (MD 03/06/2024) 0.002 7.97% HDFC Bank Limited 0.002 1.4/05/2025) 0.002 7.20% Power Finance Corporation Ltd. NCD (MD 07/05/2035) 0.002 7.20% Power Finance Corporation Ltd. NCD (MD 07/05/2035) 0.002 7.20% Power Finance Corporation Ltd. NCD (MD 07/05/203		U U/
8.13% Power Grid Corporation NCD (MD 25/04/2029) [J]         0.04           8.13% Power Grid Corporation NCD (MD 25/04/2028) [I]         0.04           8.13% Power Grid Corporation NCD (MD 25/04/2027) [H]         0.04           8.13% Power Grid Corporation NCD (MD 25/04/2027) [H]         0.04           9.00 HDFC Bank NCD (MD 29/11/2028) Series U-005(HDFC)         0.04           8.95% Power Finance Corpn Ltd NCD (MD 08/10/24) Put (08/10/1         0.04           7.52% NHPC Ltd NCD Sr-V2 Strrp E (MD 06/06/2027)         0.04           7.85% Power Finance Corpn. Ltd. NCD (MD 14/08/2025)         0.03           8.55% LIC Housing Finance Ltd. NCD (MD 14/08/2025)         0.03           8.55% LIC Housing Finance Corpn. Ltd. NCD (MD 29/09/2035)         0.03           8.00% HDFC Bank. NCD Aa-009 MD (27/07/2032)(HDFC)         0.03           8.93% Power Grid Corporation Of India Ltd NCD (MD 20/10/2029         0.03           8.93% Power Grid Corporation Of India Ltd NCD (MD 20/10/2028         0.03           8.93% Power Grid Corporation Of India Ltd NCD (MD 20/10/2027         0.03           8.93% Power Grid Corporation Of India Ltd NCD (MD 20/10/2026)         0.03           8.93% Power Grid Corporation Of India Ltd NCD (MD 20/10/2026)         0.02           7.13% LIC Housing Finance Ltd NCD (MD 28/11/2031)         0.02           8.40% Cholamandalam Invt And Fin Co Ltd NCD (MD 20/10/2024)         0.02 </td <td>·</td> <td></td>	·	
8.13% Power Grid Corporation NCD (MD 25/04/2028) [I] 0.04 8.13% Power Grid Corporation NCD (MD 25/04/2027) [H] 0.04 9.00 HDFC Bank NCD (MD 29/11/2028) Series U- 005(HDFC) 8.98% Power Finance Corpn Ltd NCD (MD 08/10/24) Put (08/10/1 7.52% NHPC Ltd NCD Sr-V2 Strrp E (MD 06/06/2027) 0.04 7.85% Power Finance Corpn. Ltd. NCDpfc-Bs-177(MD 03/04/2028) 0.03 8.55% LIC Housing Finance Ltd. NCD (MD 14/08/2025) 0.03 8.00% HDFC Bank. NCD Aa-009 MD (27/07/2032)(HDFC) 0.03 8.93% Power Grid Corporation Of India Ltd NCD (MD 20/10/2029 0.03 8.93% Power Grid Corporation Of India Ltd NCD (MD 20/10/2028 0.03 8.93% Power Grid Corporation Of India Ltd NCD (MD 20/10/2028 0.03 8.93% Power Grid Corporation Of India Ltd NCD (MD 20/10/2028 0.03 8.93% Power Grid Corporation Of India Ltd NCD (MD 20/10/2028 0.03 8.93% Power Grid Corporation Of India Ltd NCD (MD 20/10/2028 0.03 8.93% Power Grid Corporation Of India Ltd NCD (MD 20/10/2026 0.03 8.93% Power Grid Corporation Of India Ltd NCD (MD 20/10/2026 0.03 8.93% Power Grid Corporation Of India Ltd NCD (MD 20/10/2026 0.03 8.93% Power Grid Corporation Of India Ltd NCD (MD 20/10/2026 0.03 8.93% Power Grid Corporation Of India Ltd NCD (MD 20/10/2026 0.03 8.93% Power Grid Corporation Of India Ltd NCD (MD 20/10/2026 0.02 7.13% LIC Housing Finance Ltd. NCD (MD 28/11/2031) 0.02 8.40% Cholamandalam Invt And Fin Co Ltd NCD (MD 09/08/2028) 0.02 7.79% Rec Limited NCD 2030 (MD 21/05/2030) 0.02 7.20% Power Finance Corpn. Ltd. NCD (MD 07/05/2024) 0.02 7.86 % Nexus Select Trust (MD 16.06.2026) 0.02 7.79% Rec Limited NCD 2030 (MD 21/05/2033)(HDFC) 0.01 8.70% Power Finance Corpn. Ltd. NCD (MD 10/08/2035) 0.02 7.20% Power Finance Corpn. Ltd. NCD (MD 07/05/2024) 0.002 7.86 % Nexus Select Trust (MD 16.06.2026) 0.02 7.97% HDFC Bank. NCD Ab-002 MD (17/02/2033)(HDFC) 0.01 8.70% Power Finance Corpn. Ltd. NCD (MD 07/05/2024) 0.002 7.86 % Nexus Select Trust (MD 16.06.2026) 0.02 7.97% HDFC Bank Limited 0.002 MD (17/02/2033)(HDFC) 0.01 8.70% Power Finance Corpn. Ltd. NCD (MD 07/05/2024) 0.002 8.43% Godrej Industries Ltd		
8.13% Power Grid Corporation NCD (MD 25/04/2027) [H] 0.04 9.00 HDFC Bank NCD (MD 29/11/2028) Series U- 005(HDFC) 8.98% Power Finance Corpn Ltd NCD (MD 08/10/24) Put (08/10/1 7.52% NHPC Ltd NCD Sr-V2 Strrp E (MD 06/06/2027) 0.04 7.85% Power Finance Corpn. Ltd. NCDpfc-Bs-177(MD 03/04/2028) 8.55% LIC Housing Finance Ltd. NCD (MD 14/08/2025) 0.03 8.05% LIC Housing Finance Corpn. Ltd. NCD (MD 29/09/2035) 0.03 8.00% HDFC Bank. NCD Aa-009 MD (27/07/2032)(HDFC) 0.03 8.93% Power Grid Corporation Of India Ltd NCD (MD 20/10/2028) 8.93% Power Grid Corporation Of India Ltd NCD (MD 20/10/2028) 8.93% Power Grid Corporation Of India Ltd NCD (MD 20/10/2028) 8.93% Power Grid Corporation Of India Ltd NCD (MD 20/10/2028 8.93% Power Grid Corporation Of India Ltd NCD (MD 20/10/2027 9.45% Power Finance Corpn NCD (01/09/2026) Series 77 B 8.93% Power Grid Corporation Of India Ltd NCD (MD 20/10/2026 8.93% Power Grid Corporation Of India Ltd NCD (MD 20/10/2026 8.93% Power Grid Corporation Of India Ltd NCD (MD 20/10/2026 8.93% Power Grid Corporation Of India Ltd NCD (MD 20/10/2026 8.93% Power Grid Corporation Of India Ltd NCD (MD 20/10/2026 8.93% Power Grid Corporation Of India Ltd NCD (MD 20/10/2026 9.03 8.93% Power Grid Corporation Of India Ltd NCD (MD 20/10/2026 9.03 8.93% Power Grid Corporation Of India Ltd NCD (MD 20/10/2026 9.03 8.93% Power Grid Corporation Of India Ltd NCD (MD 20/10/2026 9.03 8.93% Power Grid Corporation Of India Ltd NCD (MD 20/10/2026) 9.03 9.03% Power Grid Corporation Of India Ltd NCD (MD 20/10/2026) 9.03 9.03% Power Grid Corporation Of India Ltd NCD (MD 20/10/2026) 9.03 9.03% Power Grid Corporation Of India Ltd NCD (MD 20/10/2026) 9.03 9.03% Power Grid Corporation Of India Ltd NCD (MD 20/10/2026) 9.03 9.03% Power Grid Corporation Of India Ltd NCD (MD 20/10/2026) 9.03 9.03% Power Grid Corporation Of India Ltd NCD (MD 20/10/2026) 9.03 9.03% Power Grid Corporation Of India Ltd NCD (MD 20/10/2026) 9.03 9.03% Power Grid Corporation Of India Ltd NCD (MD 20/10/2026) 9.03 9.03% Power Grid Corporation Of India Ltd NCD (M		
9.00 HDFC Bank NCD (MD 29/11/2028) Series U-   005(HDFC)     8.98% Power Finance Corpn Ltd NCD (MD 08/10/24) Put (08/10/1)     7.52% NHPC Ltd NCD Sr-V2 Strrp E (MD 06/06/2027)     7.85% Power Finance Corpn. Ltd. NCDpfc-Bs-177(MD 03/04/2028)     8.35% LIC Housing Finance Ltd. NCD (MD 14/08/2025)     7.34% Power Finance Corpn. Ltd. NCD (MD 19/09/2035)     8.00% HDFC Bank. NCD Aa-009 MD (27/07/2032)(HDFC)     8.33% Power Grid Corporation Of India Ltd NCD (MD 20/10/2028     8.33% Power Grid Corporation Of India Ltd NCD (MD 20/10/2028     8.33% Power Grid Corporation Of India Ltd NCD (MD 20/10/2028     8.33% Power Grid Corporation Of India Ltd NCD (MD 20/10/2028     8.33% Power Grid Corporation Of India Ltd NCD (MD 20/10/2028     8.33% Power Grid Corporation Of India Ltd NCD (MD 20/10/2026     8.33% Power Grid Corporation Of India Ltd NCD (MD 20/10/2026     8.33% Power Grid Corporation Of India Ltd NCD (MD 20/10/2026     8.33% Power Grid Corporation Of India Ltd NCD (MD 20/10/2024     7.13% LIC Housing Finance Ltd NCD (MD 28/11/2031)     8.49% Cholamandalam Invt And Fin Co Ltd NCD (MD 20/10/2024     7.13% LIC Housing Finance Ltd. NCD (MD 28/11/2031)     8.40% Cholamandalam Invt And Fin Co Ltd NCD (MD 20/908/2028)     5.75% Sundaram Finance Ltd. NCD (MD 07/05/2024)     0.02	, , , , , , , , , , , , , , , , , , , ,	
0.05(HDFC)         0.04           8.99% Power Finance Corpn Ltd NCD (MD 08/10/24) Put (08/10/1         0.04           7.52% NHPC Ltd NCD Sr-V2 Strrp E (MD 06/06/2027)         0.04           7.55% Power Finance Corpn. Ltd. NCDpfc-Bs-177(MD 03/04/2028)         0.03           8.55% LIC Housing Finance Ltd. NCD (MD 14/08/2025)         0.03           8.00% HDFC Bank. NCD Aa-009 MD (27/07/2032)(HDFC)         0.03           8.93% Power Grid Corporation Of India Ltd NCD (MD 20/10/2029)         0.03           8.93% Power Grid Corporation Of India Ltd NCD (MD 20/10/2028)         0.03           8.93% Power Grid Corporation Of India Ltd NCD (MD 20/10/2028)         0.03           8.93% Power Grid Corporation Of India Ltd NCD (MD 20/10/2027)         0.03           8.93% Power Grid Corporation Of India Ltd NCD (MD 20/10/2026)         0.03           8.93% Power Grid Corporation Of India Ltd NCD (MD 20/10/2026)         0.03           8.93% Power Grid Corporation Of India Ltd NCD (MD 20/10/2026)         0.02           7.13% LIC Housing Finance Ltd NCD (MD 28/11/2031)         0.02           8.40% Cholamandalam Invt And Fin Co Ltd NCD (MD 09/08/2024)         0.02           7.79% Rec Limited NCD 2030 (MD 21/05/2030)         0.02           7.20% Power Finance Corpn. Ltd. NCD (MD 07/05/2024)         0.02           7.50% Britannia Bonus NCD MD (26/04/24) (Step Up         0.002           8.49% N		0.04
8.98% Power Finance Corpn Ltd NCD (MD 08/10/24) Put (08/10/1         0.04 (08/10/1         0.04 (08/10/1         0.04 (08/10/1         0.04 (08/10/1         0.04 (08/10/1         0.04 (08/10/1         0.04 (08/10/1         0.04 (08/10/1         0.04 (08/10/1         0.04 (08/10/1         0.04 (08/10/1         0.04 (08/10/1         0.04 (08/10/1         0.04 (08/10/1         0.04 (08/10/1         0.04 (08/10/1         0.04 (08/10/1         0.04 (08/10/1         0.03 (08/10/1		0.04
(08/10/11         0.04           7.52% NHPC Ltd NCD Sr-V2 Strrp E (MD 06/06/2027)         0.04           7.58% Power Finance Corpn. Ltd. NCDpfc-Bs-177(MD 03/04/2028)         0.03           8.5% LIC Housing Finance Ltd. NCD (MD 14/08/2025)         0.03           7.34% Power Finance Corpn. Ltd. NCD (MD 29/09/2035)         0.03           8.00% HDFC Bank. NCD Aa-009 MD (27/07/2032)(HDFC)         0.03           8.93% Power Grid Corporation Of India Ltd NCD (MD 20/10/2029)         0.03           8.93% Power Grid Corporation Of India Ltd NCD (MD 20/10/2028)         0.03           8.93% Power Grid Corporation Of India Ltd NCD (MD 20/10/2027)         0.03           9.45% Power Finance Corpn NCD (01/09/2026) Series 77 B         0.03           8.93% Power Grid Corporation Of India Ltd NCD (MD 20/10/2026)         0.03           8.93% Power Grid Corporation Of India Ltd NCD (MD 20/10/2026)         0.03           8.93% Power Grid Corporation Of India Ltd NCD (MD 20/10/2026)         0.02           8.93% Power Grid Corporation Of India Ltd NCD (MD 20/10/2026)         0.02           8.93% Power Grid Corporation Of India Ltd NCD (MD 20/10/2026)         0.02           8.93% Power Grid Corporation Of India Ltd NCD (MD 20/10/2026)         0.02           8.93% Power Grid Corporation Of India Ltd NCD (MD 20/10/2024)         0.02           8.73% Event Grid Corporation Of India Ltd NCD (MD 20/10/20/20)         0.02		0.04
7.85% Power Finance Corpn. Ltd. NCDpfc-Bs-177(MD         0.03           03/04/2028)         0.03           8.55% LIC Housing Finance Ltd. NCD (MD 14/08/2025)         0.03           8.55% LIC Housing Finance Corpn. Ltd. NCD (MD 29/09/2035)         0.03           8.00% HDFC Bank. NCD Aa-009 MD (27/07/2032)(HDFC)         0.03           8.93% Power Grid Corporation Of India Ltd NCD (MD 20/10/2028)         0.03           8.93% Power Grid Corporation Of India Ltd NCD (MD 20/10/2028)         0.03           8.93% Power Grid Corporation Of India Ltd NCD (MD 20/10/2027)         0.03           9.45% Power Finance Corpn NCD (01/09/2026) Series 77 B         0.03           8.93% Power Grid Corporation Of India Ltd NCD (MD 20/10/2026)         0.03           8.93% Power Grid Corporation Of India Ltd NCD (MD 20/10/2026)         0.02           7.13% LIC Housing Finance Ltd NCD (MD 28/11/2031)         0.02           8.40% Cholamandalam Invt And Fin Co Ltd NCD (MD 09/08/2024)         0.02           7.79% Rec Limited NCD 2030 (MD 21/05/2030)         0.02           7.20% Power Finance Corpn. Ltd. NCD (MD 10/08/2035)         0.02           7.97% HDFC Bank. NCD Ab-002 MD (17/02/2033)(HDFC)         0.01           8.70% Power Finance Corporation Ltd. NCD (MD 10/08/2035)         0.02           7.97% HDFC Bank. NCD Ab-002 MD (17/02/2033)(HDFC)         0.01           8.70% Power Finance Corporation	•	
03/04/2028)         0.03           8.55% LIC Housing Finance Ltd. NCD (MD 14/08/2025)         0.03           7.34% Power Finance Corpn. Ltd. NCD (MD 29/09/2035)         0.03           8.00% HDFC Bank. NCD Aa-009 MD (27/07/2032)(HDFC)         0.03           8.93% Power Grid Corporation Of India Ltd NCD (MD 20/10/2029)         0.03           8.93% Power Grid Corporation Of India Ltd NCD (MD 20/10/2028)         0.03           8.93% Power Grid Corporation Of India Ltd NCD (MD 20/10/2027)         0.03           9.45% Power Finance Corpn NCD (01/09/2026) Series 77 B 8.93% Power Grid Corporation Of India Ltd NCD (MD 20/10/2026)         0.03           8.93% Power Grid Corporation Of India Ltd NCD (MD 20/10/2024)         0.03           8.93% Power Grid Corporation Of India Ltd NCD (MD 20/10/2024)         0.02           7.13% LIC Housing Finance Ltd NCD (MD 28/11/2031)         0.02           8.40% Cholamandalam Invt And Fin Co Ltd NCD (MD 09/05/2024)         0.02           7.86 % Nexus Select Trust (MD 16.06.2026)         0.02           7.79% Rec Limited NCD 2030 (MD 21/05/2030)         0.02           7.97% HDFC Bank. NCD Ab-002 MD (17/02/2033)(HDFC)         0.01           8.70% Power Finance Corporation Ltd. NCD (MD 03/06/2024)         0.002           8.93% NTPC Ltd Bonus NCD Part Redemption MD (25/03/2025) (Fv 0.002         0.002           8.93% Godrej Industries Ltd. NCD MD (26/04/24) (Step 0.002 <t< td=""><td></td><td>0.04</td></t<>		0.04
8.55% LIC Housing Finance Ltd. NCD (MD 14/08/2025)         0.03           7.34% Power Finance Corpn. Ltd. NCD (MD 29/09/2035)         0.03           8.00% HDFC Bank. NCD Aa-009 MD (27/07/2032)(HDFC)         0.03           8.93% Power Grid Corporation Of India Ltd NCD (MD 20/10/2029)         0.03           8.93% Power Grid Corporation Of India Ltd NCD (MD 20/10/2028)         0.03           8.93% Power Grid Corporation Of India Ltd NCD (MD 20/10/2027)         0.03           9.45% Power Finance Corpn NCD (01/09/2026) Series 77 B         0.03           8.93% Power Grid Corporation Of India Ltd NCD (MD 20/10/2026)         0.03           8.93% Power Grid Corporation Of India Ltd NCD (MD 20/10/2026)         0.03           8.93% Power Grid Corporation Of India Ltd NCD (MD 20/10/2026)         0.02           8.93% Power Grid Corporation Of India Ltd NCD (MD 20/10/2024)         0.02           20/10/2026         0.03           8.93% Power Grid Corporation Of India Ltd NCD (MD 28/11/2031)         0.02           8.75% LIC Housing Finance Ltd NCD (MD 28/11/2031)         0.02           8.75% Sundaram Finance Ltd. NCD (MD 07/05/2024)         0.02           7.75% Sundaram Finance Ltd. NCD (MD 07/05/2024)         0.02           7.86 % Nexus Select Trust (MD 16.06.2026)         0.02           7.97% Rec Limited NCD 2030 (MD 21/05/2030)         0.02           7.97% HDFC Bank. NCD Ab-002 MD (1		0.03
8.00% HDFC Bank. NCD Aa-009 MD (27/07/2032)(HDFC)         0.03           8.33% Power Grid Corporation Of India Ltd NCD (MD         0.03           20/10/2029         0.03           8.33% Power Grid Corporation Of India Ltd NCD (MD         0.03           20/10/2028         0.03           8.33% Power Grid Corporation Of India Ltd NCD (MD         0.03           20/10/2027         0.03           9.45% Power Finance Corpn NCD (01/09/2026) Series         0.03           77 B         0.03           8.93% Power Grid Corporation Of India Ltd NCD (MD         0.03           20/10/2024         0.02           7.13% LIC Housing Finance Ltd NCD (MD 28/11/2031)         0.02           8.40% Cholamandalam Invt And Fin Co Ltd NCD (MD         0.02           99/08/2028)         5.75% Sundaram Finance Ltd. NCD (MD 07/05/2024)         0.02           7.86 % Nexus Select Trust (MD 16.06.2026)         0.02           7.79% Rec Limited NCD 2030 (MD 21/05/2030)         0.02           7.97% HDFC Bank. NCD Ab-002 MD (17/02/2033)(HDFC)         0.01           8.49% NTPC Ltd Bonus NCD MD 03/06/2024)         0.002           8.49% MTPC Ltd Bonus NCD Part Redemption MD (25/03/2025) (Fv 6.43% Godrej Industries Ltd. NCD MD (26/04/24) (Step Up         0.002           Equity         30.36           HDFC Bank Limited         2.	•	0.03
8.93% Power Grid Corporation Of India Ltd NCD (MD 20/10/2029)         0.03           8.93% Power Grid Corporation Of India Ltd NCD (MD 20/10/2028)         0.03           8.93% Power Grid Corporation Of India Ltd NCD (MD 20/10/2027)         0.03           9.45% Power Finance Corpn NCD (01/09/2026) Series 77 B         0.03           8.93% Power Grid Corporation Of India Ltd NCD (MD 20/10/2026)         0.03           8.93% Power Grid Corporation Of India Ltd NCD (MD 20/10/2024)         0.02           7.13% LIC Housing Finance Ltd NCD (MD 28/11/2031)         0.02           8.40% Cholamandalam Invt And Fin Co Ltd NCD (MD 09/08/2028)         0.02           5.75% Sundaram Finance Ltd. NCD (MD 07/05/2024)         0.02           7.86 % Nexus Select Trust (MD 16.06.2026)         0.02           7.20% Power Finance Corpn. Ltd. NCD (MD 10/08/2035)         0.02           7.97% HDFC Bank. NCD Ab-002 MD (17/02/2033)(HDFC)         0.01           8.70% Power Finance Corporation Ltd. NCD (MD 10/08/2035)         0.02           7.97% HDFC Bank. NCD Ab-002 MD (17/02/2033)(HDFC)         0.01           8.70% Power Finance Corporation Ltd. NCD (MD 03/06/2024)         0.002           8.49% NTPC Ltd Bonus NCD Part Redemption MD (25/03/2025) (Fv 6.43% Godrej Industries Ltd. NCD MD (26/04/24) (Step Up         0.002           Equity         30.36           HDFC Bank Limited         3.14	7.34% Power Finance Corpn. Ltd. NCD (MD 29/09/2035)	0.03
20/10/2029   0.03		0.03
8.93% Power Grid Corporation Of India Ltd NCD (MD 20/10/2028         0.03           8.93% Power Grid Corporation Of India Ltd NCD (MD 20/10/2027         0.03           9.45% Power Finance Corpn NCD (01/09/2026) Series 77 B         0.03           8.93% Power Grid Corporation Of India Ltd NCD (MD 20/10/2026         0.03           8.93% Power Grid Corporation Of India Ltd NCD (MD 20/10/2026         0.02           8.93% Power Grid Corporation Of India Ltd NCD (MD 20/10/2024         0.02           7.13% LIC Housing Finance Ltd NCD (MD 28/11/2031)         0.02           8.40% Cholamandalam Invt And Fin Co Ltd NCD (MD 09/08/2024)         0.02           9.75% Sundaram Finance Ltd. NCD (MD 07/05/2024)         0.02           7.79% Rec Limited NCD 2030 (MD 21/05/2030)         0.02           7.20% Power Finance Corpn. Ltd. NCD (MD 10/08/2035)         0.02           7.97% HDFC Bank. NCD Ab-002 MD (17/02/2033)(HDFC)         0.01           8.70% Britannia Bonus NCD MD 03/06/2024)         0.002           8.49% Britannia Bonus NCD Part Redemption MD (25/03/2025) (Fv 6.43% Godrej Industries Ltd. NCD MD (26/04/24) (Step Up         0.002           Equity         30.36           HDFC Bank Limited         3.14           Reliance Industries Limited         2.66           Infosys Limited         1.63           Larsen And Toubro Limited         1.63		0.03
20/10/2028   8.33% Power Grid Corporation Of India Ltd NCD (MD   20/10/2027   9.45% Power Finance Corpn NCD (01/09/2026) Series   77 B   8.33% Power Grid Corporation Of India Ltd NCD (MD   20/10/2026   0.03   20/10/2026   0.03   20/10/2026   0.02   20/10/2026   0.02   20/10/2026   0.02   20/10/2024   0.02   20/10/2024   0.02   20/10/2024   0.02   20/10/2024   0.02   20/10/2024   0.02   20/10/2024   0.02   20/10/2028   0.02		
20/10/2027         0.03           9.45% Power Finance Corpn NCD (01/09/2026) Series         0.03           77 B         8.93% Power Grid Corporation Of India Ltd NCD (MD           20/10/2026         0.03           8.93% Power Grid Corporation Of India Ltd NCD (MD         0.02           20/10/2024         0.02           7.13% LIC Housing Finance Ltd NCD (MD 28/11/2031)         0.02           8.40% Cholamandalam Invt And Fin Co Ltd NCD (MD         0.02           9.786 Sundaram Finance Ltd. NCD (MD 07/05/2024)         0.02           7.86 % Nexus Select Trust (MD 16.06.2026)         0.02           7.79% Rec Limited NCD 2030 (MD 21/05/2030)         0.02           7.20% Power Finance Corpn. Ltd. NCD (MD 10/08/2035)         0.02           7.97% HDFC Bank. NCD Ab-002 MD (17/02/2033)(HDFC)         0.01           8.70% Power Finance Corporation Ltd. NCD (MD         0.01           14/05/2025)         0.01           8.50% Britannia Bonus NCD (MD 03/06/2024)         0.002           8.49% NTPC Ltd Bonus NCD Part Redemption MD         0.002           16.43% Godrej Industries Ltd. NCD MD (26/04/24) (Step Up         0.002           Equity         30.36           HDFC Bank Limited         3.14           Reliance Industries Limited         2.66           Infosys Limited	20/10/2028	0.03
9.45% Power Finance Corpn NCD (01/09/2026) Series         0.03           77 B         8.93% Power Grid Corporation Of India Ltd NCD (MD           20/10/2026         0.03           8.93% Power Grid Corporation Of India Ltd NCD (MD         0.02           20/10/2024         0.02           7.13% LIC Housing Finance Ltd NCD (MD 28/11/2031)         0.02           8.40% Cholamandalam Invt And Fin Co Ltd NCD (MD         0.02           99/08/2028)         0.02           5.75% Sundaram Finance Ltd. NCD (MD 07/05/2024)         0.02           7.86 % Nexus Select Trust (MD 16.06.2026)         0.02           7.79% Rec Limited NCD 2030 (MD 21/05/2030)         0.02           7.20% Power Finance Corpn. Ltd. NCD (MD 10/08/2035)         0.02           7.97% HDFC Bank. NCD Ab-002 MD (17/02/2033)(HDFC)         0.01           8.70% Power Finance Corporation Ltd. NCD (MD 14/05/2025)         0.01           8.70% Britannia Bonus NCD (MD 03/06/2024)         0.002           8.49% NTPC Ltd Bonus NCD Part Redemption MD (25/03/2025) (Fv 6.43% Godrej Industries Ltd. NCD MD (26/04/24) (Step Up         0.002           Equity         30.36           HDFC Bank Limited         3.14           Reliance Industries Limited         2.66           Infosys Limited         1.63           Larsen And Toubro Limited         1.6		
77 B         0.03           8.93% Power Grid Corporation Of India Ltd NCD (MD         0.03           20/10/2026         0.02           8.93% Power Grid Corporation Of India Ltd NCD (MD         0.02           20/10/2024         0.02           7.13% LIC Housing Finance Ltd NCD (MD 28/11/2031)         0.02           8.40% Cholamandalam Invt And Fin Co Ltd NCD (MD         0.02           9/08/2028)         0.02           5.75% Sundaram Finance Ltd. NCD (MD 07/05/2024)         0.02           7.86 % Nexus Select Trust (MD 16.06.2026)         0.02           7.79% Rec Limited NCD 2030 (MD 21/05/2030)         0.02           7.97% HDFC Bank. NCD Ab-002 MD (17/02/2033)(HDFC)         0.01           8.70% Power Finance Corporation Ltd. NCD (MD         0.01           14/05/2025)         0.01           5.50% Britannia Bonus NCD (MD 03/06/2024)         0.002           8.49% NTPC Ltd Bonus NCD Part Redemption MD (25/03/2025) (Fv         0.002           6.43% Godrej Industries Ltd. NCD MD (26/04/24) (Step Up         0.002           Equity         30.36           HDFC Bank Limited         3.14           Reliance Industries Limited         2.05           Infosys Limited         1.63           Larsen And Toubro Limited         1.63           L		0.03
20/10/2026		
20/10/2024   0.02	9.45% Power Finance Corpn NCD (01/09/2026) Series	
20/10/2024   0.02	9.45% Power Finance Corpn NCD (01/09/2026) Series 77 B 8.93% Power Grid Corporation Of India Ltd NCD (MD	0.03
7.13% LIC Housing Finance Ltd NCD (MD 28/11/2031)         0.02           8.40% Cholamandalam Invt And Fin Co Ltd NCD (MD 09/08/2028)         0.02           5.75% Sundaram Finance Ltd. NCD (MD 07/05/2024)         0.02           7.86 % Nexus Select Trust (MD 16.06.2026)         0.02           7.79% Rec Limited NCD 2030 (MD 21/05/2030)         0.02           7.20% Power Finance Corpn. Ltd. NCD (MD 10/08/2035)         0.02           7.97% HDFC Bank. NCD Ab-002 MD (17/02/2033)(HDFC)         0.01           8.70% Power Finance Corporation Ltd. NCD (MD 11/05/2025)         0.01           5.50% Britannia Bonus NCD (MD 03/06/2024)         0.002           8.49% NTPC Ltd Bonus NCD Part Redemption MD (25/03/2025) (Fv 6.43% Godrej Industries Ltd. NCD MD (26/04/24) (Step Up         0.002           Equity         30.36           HDFC Bank Limited         3.14           Reliance Industries Limited         2.05           Infosys Limited         1.63           Larsen And Toubro Limited         1.63           Larsen And Toubro Limited         1.05           Tata Consultancy Services Limited         1.03	9.45% Power Finance Corpn NCD (01/09/2026) Series 77 B 8.93% Power Grid Corporation Of India Ltd NCD (MD 20/10/2026	0.03
09/08/2028)         0.02           5.75% Sundaram Finance Ltd. NCD (MD 07/05/2024)         0.02           7.86 % Nexus Select Trust (MD 16.06.2026)         0.02           7.79% Rec Limited NCD 2030 (MD 21/05/2030)         0.02           7.20% Power Finance Corpn. Ltd. NCD (MD 10/08/2035)         0.02           7.97% HDFC Bank. NCD Ab-002 MD (17/02/2033)(HDFC)         0.01           8.70% Power Finance Corporation Ltd. NCD (MD 14/05/2025)         0.01           5.50% Britannia Bonus NCD (MD 03/06/2024)         0.002           8.49% NTPC Ltd Bonus NCD Part Redemption MD (25/03/2025) (Fv         0.002           6.43% Godrej Industries Ltd. NCD MD (26/04/24) (Step Up         0.002           Equity         30.36           HDFC Bank Limited         3.14           Reliance Industries Limited         2.65           Infosys Limited         1.63           Larsen And Toubro Limited         1.13           ITC Limited         1.05           Tata Consultancy Services Limited         1.03	9.45% Power Finance Corpn NCD (01/09/2026) Series 77 B 8.93% Power Grid Corporation Of India Ltd NCD (MD 20/10/2026 8.93% Power Grid Corporation Of India Ltd NCD (MD	0.03
09/08/2028)         0.02           5.75% Sundaram Finance Ltd. NCD (MD 07/05/2024)         0.02           7.86 % Nexus Select Trust (MD 16.06.2026)         0.02           7.79% Rec Limited NCD 2030 (MD 21/05/2030)         0.02           7.20% Power Finance Corpn. Ltd. NCD (MD 10/08/2035)         0.02           7.97% HDFC Bank. NCD Ab-002 MD (17/02/2033)(HDFC)         0.01           8.70% Power Finance Corporation Ltd. NCD (MD 14/05/2025)         0.01           5.50% Britannia Bonus NCD (MD 03/06/2024)         0.002           8.49% NTPC Ltd Bonus NCD Part Redemption MD (25/03/2025) (Fv         0.002           6.43% Godrej Industries Ltd. NCD MD (26/04/24) (Step Up         0.002           Equity         30.36           HDFC Bank Limited         3.14           Reliance Industries Limited         2.05           ICICI Bank Limited         2.05           Infosys Limited         1.63           Larsen And Toubro Limited         1.13           ITC Limited         1.05           Tata Consultancy Services Limited         1.03	9.45% Power Finance Corpn NCD (01/09/2026) Series 77 B 8.93% Power Grid Corporation Of India Ltd NCD (MD 20/10/2026 8.93% Power Grid Corporation Of India Ltd NCD (MD 20/10/2024 7.13% LIC Housing Finance Ltd NCD (MD 28/11/2031)	0.03 0.03 0.02
7.86 % Nexus Select Trust (MD 16.06.2026)         0.02           7.79% Rec Limited NCD 2030 (MD 21/05/2030)         0.02           7.20% Power Finance Corpn. Ltd. NCD (MD 10/08/2035)         0.02           7.97% HDFC Bank. NCD Ab-002 MD (17/02/2033)(HDFC)         0.01           8.70% Power Finance Corporation Ltd. NCD (MD 14/05/2025)         0.01           5.50% Britannia Bonus NCD (MD 03/06/2024)         0.002           8.49% NTPC Ltd Bonus NCD Part Redemption MD (25/03/2025) (Fv 6.43% Godrej Industries Ltd. NCD MD (26/04/24) (Step Up         0.002           Equity         30.36           HDFC Bank Limited         3.14           Reliance Industries Limited         2.05           IcICI Bank Limited         2.05           Infosys Limited         1.63           Larsen And Toubro Limited         1.13           ITC Limited         1.05           Tata Consultancy Services Limited         1.03	9.45% Power Finance Corpn NCD (01/09/2026) Series 77 B 8.93% Power Grid Corporation Of India Ltd NCD (MD 20/10/2026 8.93% Power Grid Corporation Of India Ltd NCD (MD 20/10/2024 7.13% LIC Housing Finance Ltd NCD (MD 28/11/2031) 8.40% Cholamandalam Invt And Fin Co Ltd NCD (MD	0.03 0.03 0.02 0.02
7.79% Rec Limited NCD 2030 (MD 21/05/2030)         0.02           7.20% Power Finance Corpn. Ltd. NCD (MD 10/08/2035)         0.02           7.97% HDFC Bank. NCD Ab-002 MD (17/02/2033)(HDFC)         0.01           8.70% Power Finance Corporation Ltd. NCD (MD 14/05/2025)         0.01           5.50% Britannia Bonus NCD (MD 03/06/2024)         0.002           8.49% NTPC Ltd Bonus NCD Part Redemption MD (25/03/2025) (Fv 6.43% Godrej Industries Ltd. NCD MD (26/04/24) (Step Up         0.002           Equity 30.36           HDFC Bank Limited 3.14         3.14           Reliance Industries Limited 2.05         2.05           Infosys Limited 1.63         1.63           Larsen And Toubro Limited 1.05         1.05           Tata Consultancy Services Limited 1.03         1.03	9.45% Power Finance Corpn NCD (01/09/2026) Series 77 B 8.93% Power Grid Corporation Of India Ltd NCD (MD 20/10/2026 8.93% Power Grid Corporation Of India Ltd NCD (MD 20/10/2024 7.13% LIC Housing Finance Ltd NCD (MD 28/11/2031) 8.40% Cholamandalam Invt And Fin Co Ltd NCD (MD 09/08/2028)	0.03 0.03 0.02 0.02 0.02
7.20% Power Finance Corpn. Ltd. NCD (MD 10/08/2035)         0.02           7.97% HDFC Bank. NCD Ab-002 MD (17/02/2033)(HDFC)         0.01           8.70% Power Finance Corporation Ltd. NCD (MD 14/05/2025)         0.01           5.50% Britannia Bonus NCD (MD 03/06/2024)         0.002           8.49% NTPC Ltd Bonus NCD Part Redemption MD (25/03/2025) (Fv 6.43% Godrej Industries Ltd. NCD MD (26/04/24) (Step Up         0.002           Equity 30.36           HDFC Bank Limited 3.14         3.14           Reliance Industries Limited 2.05         2.05           Infosys Limited 3.63         1.63           Larsen And Toubro Limited 3.11         1.13           ITC Limited 3.03         1.05           Tata Consultancy Services Limited 3.03         1.03	9.45% Power Finance Corpn NCD (01/09/2026) Series 77 B 8.93% Power Grid Corporation Of India Ltd NCD (MD 20/10/2026 8.93% Power Grid Corporation Of India Ltd NCD (MD 20/10/2024 7.13% LIC Housing Finance Ltd NCD (MD 28/11/2031) 8.40% Cholamandalam Invt And Fin Co Ltd NCD (MD 09/08/2028) 5.75% Sundaram Finance Ltd. NCD (MD 07/05/2024)	0.03 0.03 0.02 0.02 0.02 0.02
7.97% HDFC Bank, NCD Ab-002 MD (17/02/2033)(HDFC)         0.01           8.70% Power Finance Corporation Ltd. NCD (MD         0.01           14/05/2025)         0.001           5.50% Britannia Bonus NCD (MD 03/06/2024)         0.002           8.49% NTPC Ltd Bonus NCD Part Redemption MD         0.002           (25/03/2025) (Fv         0.002           6.43% Godrej Industries Ltd. NCD MD (26/04/24) (Step Up         0.002           Equity         30.36           HDFC Bank Limited         3.14           Reliance Industries Limited         2.05           IcICI Bank Limited         2.05           Infosys Limited         1.63           Larsen And Toubro Limited         1.13           ITC Limited         1.05           Tata Consultancy Services Limited         1.03	9.45% Power Finance Corpn NCD (01/09/2026) Series 77 B 8.93% Power Grid Corporation Of India Ltd NCD (MD 20/10/2026 8.93% Power Grid Corporation Of India Ltd NCD (MD 20/10/2024 7.13% LIC Housing Finance Ltd NCD (MD 28/11/2031) 8.40% Cholamandalam Invt And Fin Co Ltd NCD (MD 09/08/2028) 5.75% Sundaram Finance Ltd. NCD (MD 07/05/2024) 7.86 % Nexus Select Trust (MD 16.06.2026)	0.03 0.03 0.02 0.02 0.02 0.02 0.02 0.02
8.70% Power Finance Corporation Ltd. NCD (MD         14/05/2025)       0.01         5.50% Britannia Bonus NCD (MD 03/06/2024)       0.002         8.49% NTPC Ltd Bonus NCD Part Redemption MD       0.002         (25/03/2025) (Fv       0.002         6.43% Godrej Industries Ltd. NCD MD (26/04/24) (Step Up       0.002         Equity       30.36         HDFC Bank Limited       3.14         Reliance Industries Limited       2.05         ICICI Bank Limited       2.05         Infosys Limited       1.63         Larsen And Toubro Limited       1.13         ITC Limited       1.05         Tata Consultancy Services Limited       1.03	9.45% Power Finance Corpn NCD (01/09/2026) Series 77 B 8.93% Power Grid Corporation Of India Ltd NCD (MD 20/10/2026 8.93% Power Grid Corporation Of India Ltd NCD (MD 20/10/2024 7.13% LIC Housing Finance Ltd NCD (MD 28/11/2031) 8.40% Cholamandalam Invt And Fin Co Ltd NCD (MD 09/08/2028) 5.75% Sundaram Finance Ltd. NCD (MD 07/05/2024) 7.86 % Nexus Select Trust (MD 16.06.2026) 7.79% Rec Limited NCD 2030 (MD 21/05/2030)	0.03 0.03 0.02 0.02 0.02 0.02 0.02 0.02
14/05/2025)         0.01           5.50% Britannia Bonus NCD (MD 03/06/2024)         0.002           8.49% NTPC Ltd Bonus NCD Part Redemption MD (25/03/2025) (Fv 6.43% Godrej Industries Ltd. NCD MD (26/04/24) (Step Up         0.002           Equity         30.36           HDFC Bank Limited         3.14           Reliance Industries Limited         2.66           ICICI Bank Limited         2.05           Infosys Limited         1.63           Larsen And Toubro Limited         1.13           ITC Limited         1.05           Tata Consultancy Services Limited         1.03	9.45% Power Finance Corpn NCD (01/09/2026) Series 77 B 8.93% Power Grid Corporation Of India Ltd NCD (MD 20/10/2026 8.93% Power Grid Corporation Of India Ltd NCD (MD 20/10/2024 7.13% LIC Housing Finance Ltd NCD (MD 28/11/2031) 8.40% Cholamandalam Invt And Fin Co Ltd NCD (MD 09/08/2028) 5.75% Sundaram Finance Ltd. NCD (MD 07/05/2024) 7.86 % Nexus Select Trust (MD 16.06.2026) 7.79% Rec Limited NCD 2030 (MD 21/05/2030) 7.20% Power Finance Corpn. Ltd. NCD (MD 10/08/2035)	0.03 0.02 0.02 0.02 0.02 0.02 0.02 0.02 0.02
5.50% Britannia Bonus NCD (MD 03/06/2024)         0.002           8.49% NTPC Ltd Bonus NCD Part Redemption MD (25/03/2025) (Fv         0.002           6.43% Godrej Industries Ltd. NCD MD (26/04/24) (Step Up         0.002           Equity         30.36           HDFC Bank Limited         2.66           ICICI Bank Limited         2.05           Infosys Limited         1.63           Larsen And Toubro Limited         1.13           ITC Limited         1.05           Tata Consultancy Services Limited         1.03	9.45% Power Finance Corpn NCD (01/09/2026) Series 77 B 8.93% Power Grid Corporation Of India Ltd NCD (MD 20/10/2026 8.93% Power Grid Corporation Of India Ltd NCD (MD 20/10/2024 7.13% LIC Housing Finance Ltd NCD (MD 28/11/2031) 8.40% Cholamandalam Invt And Fin Co Ltd NCD (MD 09/08/2028) 5.75% Sundaram Finance Ltd. NCD (MD 07/05/2024) 7.86 % Nexus Select Trust (MD 16.06.2026) 7.79% Rec Limited NCD 2030 (MD 21/05/2030) 7.20% Power Finance Corpn. Ltd. NCD (MD 10/08/2035) 7.97% HDFC Bank. NCD Ab-002 MD (17/02/2033)(HDFC)	0.03 0.02 0.02 0.02 0.02 0.02 0.02 0.02 0.02
8.49% NTPC Ltd Bonus NCD Part Redemption MD (25/03/2025) (Fv         0.002           6.43% Godrej Industries Ltd. NCD MD (26/04/24) (Step Up         0.002           Equity         30.36           HDFC Bank Limited         3.14           Reliance Industries Limited         2.66           ICICI Bank Limited         2.05           Infosys Limited         1.63           Larsen And Toubro Limited         1.13           ITC Limited         1.05           Tata Consultancy Services Limited         1.03	9.45% Power Finance Corpn NCD (01/09/2026) Series 77 B 8.93% Power Grid Corporation Of India Ltd NCD (MD 20/10/2026 8.93% Power Grid Corporation Of India Ltd NCD (MD 20/10/2024 7.13% LIC Housing Finance Ltd NCD (MD 28/11/2031) 8.40% Cholamandalam Invt And Fin Co Ltd NCD (MD 09/08/2028) 5.75% Sundaram Finance Ltd. NCD (MD 07/05/2024) 7.86 % Nexus Select Trust (MD 16.06.2026) 7.79% Rec Limited NCD 2030 (MD 21/05/2030) 7.20% Power Finance Corpn. Ltd. NCD (MD 10/08/2035) 7.97% HDFC Bank. NCD Ab-002 MD (17/02/2033)(HDFC) 8.70% Power Finance Corporation Ltd. NCD (MD	0.03 0.02 0.02 0.02 0.02 0.02 0.02 0.02 0.02 0.02
C5/03/2025) (FV   6.43% Godrej Industries Ltd. NCD MD (26/04/24) (Step Up   0.002	9.45% Power Finance Corpn NCD (01/09/2026) Series 77 B 8.93% Power Grid Corporation Of India Ltd NCD (MD 20/10/2026 8.93% Power Grid Corporation Of India Ltd NCD (MD 20/10/2026 8.93% Power Grid Corporation Of India Ltd NCD (MD 20/10/2024 7.13% LIC Housing Finance Ltd NCD (MD 28/11/2031) 8.40% Cholamandalam Invt And Fin Co Ltd NCD (MD 09/08/2028) 5.75% Sundaram Finance Ltd. NCD (MD 07/05/2024) 7.86 % Nexus Select Trust (MD 16.06.2026) 7.79% Rec Limited NCD 2030 (MD 21/05/2030) 7.20% Power Finance Corpn. Ltd. NCD (MD 10/08/2035) 7.97% HDFC Bank. NCD Ab-002 MD (17/02/2033)(HDFC) 8.70% Power Finance Corporation Ltd. NCD (MD 14/05/2025)	0.03 0.02 0.02 0.02 0.02 0.02 0.02 0.02 0.02 0.02 0.01
Equity         30.36           HDFC Bank Limited         3.14           Reliance Industries Limited         2.66           ICICI Bank Limited         2.05           Infosys Limited         1.63           Larsen And Toubro Limited         1.13           ITC Limited         1.05           Tata Consultancy Services Limited         1.03	9.45% Power Finance Corpn NCD (01/09/2026) Series 77 B 8.93% Power Grid Corporation Of India Ltd NCD (MD 20/10/2026 8.93% Power Grid Corporation Of India Ltd NCD (MD 20/10/2024 7.13% LIC Housing Finance Ltd NCD (MD 28/11/2031) 8.40% Cholamandalam Invt And Fin Co Ltd NCD (MD 09/08/2028) 5.75% Sundaram Finance Ltd. NCD (MD 07/05/2024) 7.86 % Nexus Select Trust (MD 16.06.2026) 7.79% Rec Limited NCD 2030 (MD 21/05/2030) 7.20% Power Finance Corpn. Ltd. NCD (MD 10/08/2035) 7.97% HDFC Bank. NCD Ab-002 MD (17/02/2033)(HDFC) 8.70% Power Finance Corporation Ltd. NCD (MD 14/05/2025) 5.50% Britannia Bonus NCD (MD 03/06/2024)	0.03 0.02 0.02 0.02 0.02 0.02 0.02 0.02 0.02 0.01 0.01
Equity         30.36           HDFC Bank Limited         3.14           Reliance Industries Limited         2.66           ICICI Bank Limited         2.05           Infosys Limited         1.63           Larsen And Toubro Limited         1.13           ITC Limited         1.05           Tata Consultancy Services Limited         1.03	9.45% Power Finance Corpn NCD (01/09/2026) Series 77 B 8.93% Power Grid Corporation Of India Ltd NCD (MD 20/10/2026 8.93% Power Grid Corporation Of India Ltd NCD (MD 20/10/2026 8.93% Power Grid Corporation Of India Ltd NCD (MD 20/10/2024) 7.13% LIC Housing Finance Ltd NCD (MD 28/11/2031) 8.40% Cholamandalam Invt And Fin Co Ltd NCD (MD 09/08/2028) 5.75% Sundaram Finance Ltd. NCD (MD 07/05/2024) 7.86 % Nexus Select Trust (MD 16.06.2026) 7.79% Rec Limited NCD 2030 (MD 21/05/2030) 7.20% Power Finance Corpn. Ltd. NCD (MD 10/08/2035) 7.97% HDFC Bank. NCD Ab-002 MD (17/02/2033)(HDFC) 8.70% Power Finance Corporation Ltd. NCD (MD 14/05/2025) 5.50% Britannia Bonus NCD (MD 03/06/2024) 8.49% NTPC Ltd Bonus NCD Part Redemption MD (25/03/2025) (Fv	0.03 0.02 0.02 0.02 0.02 0.02 0.02 0.02 0.02 0.01 0.01
HDFC Bank Limited         3.14           Reliance Industries Limited         2.66           ICICI Bank Limited         2.05           Infosys Limited         1.63           Larsen And Toubro Limited         1.13           ITC Limited         1.05           Tata Consultancy Services Limited         1.03	9.45% Power Finance Corpn NCD (01/09/2026) Series 77 B 8.93% Power Grid Corporation Of India Ltd NCD (MD 20/10/2026 8.93% Power Grid Corporation Of India Ltd NCD (MD 20/10/2026 8.93% Power Grid Corporation Of India Ltd NCD (MD 20/10/2024 7.13% LIC Housing Finance Ltd NCD (MD 28/11/2031) 8.40% Cholamandalam Invt And Fin Co Ltd NCD (MD 09/08/2028) 5.75% Sundaram Finance Ltd. NCD (MD 07/05/2024) 7.86 % Nexus Select Trust (MD 16.06.2026) 7.79% Rec Limited NCD 2030 (MD 21/05/2030) 7.20% Power Finance Corpn. Ltd. NCD (MD 10/08/2035) 7.97% HDFC Bank. NCD Ab-002 MD (17/02/2033)(HDFC) 8.70% Power Finance Corporation Ltd. NCD (MD 14/05/2025) 5.50% Britannia Bonus NCD (MD 03/06/2024) 8.49% NTPC Ltd Bonus NCD Part Redemption MD (25/03/2025) (Fv 6.43% Godrej Industries Ltd. NCD MD (26/04/24) (Step	0.03 0.02 0.02 0.02 0.02 0.02 0.02 0.02 0.01 0.01 0.002 0.002
Reliance Industries Limited         2.66           ICICI Bank Limited         2.05           Infosys Limited         1.63           Larsen And Toubro Limited         1.13           ITC Limited         1.05           Tata Consultancy Services Limited         1.03	9.45% Power Finance Corpn NCD (01/09/2026) Series 77 B 8.93% Power Grid Corporation Of India Ltd NCD (MD 20/10/2026 8.93% Power Grid Corporation Of India Ltd NCD (MD 20/10/2024 7.13% LIC Housing Finance Ltd NCD (MD 28/11/2031) 8.40% Cholamandalam Invt And Fin Co Ltd NCD (MD 09/08/2028) 5.75% Sundaram Finance Ltd. NCD (MD 07/05/2024) 7.86 % Nexus Select Trust (MD 16.06.2026) 7.79% Rec Limited NCD 2030 (MD 21/05/2030) 7.20% Power Finance Corpn. Ltd. NCD (MD 10/08/2035) 7.97% HDFC Bank. NCD Ab-002 MD (17/02/2033)(HDFC) 8.70% Power Finance Corporation Ltd. NCD (MD 14/05/2025) 5.50% Britannia Bonus NCD (MD 03/06/2024) 8.49% NTPC Ltd Bonus NCD Part Redemption MD (25/03/2025) (Fv 6.43% Godrej Industries Ltd. NCD MD (26/04/24) (Step Up	0.03 0.02 0.02 0.02 0.02 0.02 0.02 0.02 0.01 0.01 0.002 0.002
ICICI Bank Limited         2.05           Infosys Limited         1.63           Larsen And Toubro Limited         1.13           ITC Limited         1.05           Tata Consultancy Services Limited         1.03	9.45% Power Finance Corpn NCD (01/09/2026) Series 77 B 8.93% Power Grid Corporation Of India Ltd NCD (MD 20/10/2026 8.93% Power Grid Corporation Of India Ltd NCD (MD 20/10/2026 8.93% Power Grid Corporation Of India Ltd NCD (MD 20/10/2024) 7.13% LIC Housing Finance Ltd NCD (MD 28/11/2031) 8.40% Cholamandalam Invt And Fin Co Ltd NCD (MD 09/08/2028) 5.75% Sundaram Finance Ltd. NCD (MD 07/05/2024) 7.86 % Nexus Select Trust (MD 16.06.2026) 7.79% Rec Limited NCD 2030 (MD 21/05/2030) 7.20% Power Finance Corpn. Ltd. NCD (MD 10/08/2035) 7.97% HDFC Bank. NCD Ab-002 MD (17/02/2033)(HDFC) 8.70% Power Finance Corporation Ltd. NCD (MD 14/05/2025) 5.50% Britannia Bonus NCD (MD 03/06/2024) 8.49% NTPC Ltd Bonus NCD Part Redemption MD (25/03/2025) (Fv 6.43% Godrej Industries Ltd. NCD MD (26/04/24) (Step Up	0.03 0.02 0.02 0.02 0.02 0.02 0.02 0.02
Infosys Limited         1.63           Larsen And Toubro Limited         1.13           ITC Limited         1.05           Tata Consultancy Services Limited         1.03	9.45% Power Finance Corpn NCD (01/09/2026) Series 77 B 8.93% Power Grid Corporation Of India Ltd NCD (MD 20/10/2026 8.93% Power Grid Corporation Of India Ltd NCD (MD 20/10/2026 8.93% Power Grid Corporation Of India Ltd NCD (MD 20/10/2024 7.13% LIC Housing Finance Ltd NCD (MD 28/11/2031) 8.40% Cholamandalam Invt And Fin Co Ltd NCD (MD 09/08/2028) 5.75% Sundaram Finance Ltd. NCD (MD 07/05/2024) 7.86 % Nexus Select Trust (MD 16.06.2026) 7.79% Rec Limited NCD 2030 (MD 21/05/2030) 7.20% Power Finance Corpn. Ltd. NCD (MD 10/08/2035) 7.97% HDFC Bank. NCD Ab-002 MD (17/02/2033)(HDFC) 8.70% Power Finance Corporation Ltd. NCD (MD 14/05/2025) 5.50% Britannia Bonus NCD (MD 03/06/2024) 8.49% NTPC Ltd Bonus NCD Part Redemption MD (25/03/2025) (Fv 6.43% Godrej Industries Ltd. NCD MD (26/04/24) (Step Up	0.03 0.02 0.02 0.02 0.02 0.02 0.02 0.02
Larsen And Toubro Limited         1.13           ITC Limited         1.05           Tata Consultancy Services Limited         1.03	9.45% Power Finance Corpn NCD (01/09/2026) Series 77 B 8.93% Power Grid Corporation Of India Ltd NCD (MD 20/10/2026 8.93% Power Grid Corporation Of India Ltd NCD (MD 20/10/2026 8.93% Power Grid Corporation Of India Ltd NCD (MD 20/10/2024 7.13% LIC Housing Finance Ltd NCD (MD 28/11/2031) 8.40% Cholamandalam Invt And Fin Co Ltd NCD (MD 09/08/2028) 5.75% Sundaram Finance Ltd. NCD (MD 07/05/2024) 7.86 % Nexus Select Trust (MD 16.06.2026) 7.79% Rec Limited NCD 2030 (MD 21/05/2030) 7.20% Power Finance Corpn. Ltd. NCD (MD 10/08/2035) 7.97% HDFC Bank. NCD Ab-002 MD (17/02/2033)(HDFC) 8.70% Power Finance Corporation Ltd. NCD (MD 14/05/2025) 5.50% Britannia Bonus NCD (MD 03/06/2024) 8.49% NTPC Ltd Bonus NCD Part Redemption MD (25/03/2025) (Fv 6.43% Godrej Industries Ltd. NCD MD (26/04/24) (Step Up	0.03 0.02 0.02 0.02 0.02 0.02 0.02 0.01 0.01
ITC Limited 1.05 Tata Consultancy Services Limited 1.03	9.45% Power Finance Corpn NCD (01/09/2026) Series 77 B 8.93% Power Grid Corporation Of India Ltd NCD (MD 20/10/2026 8.93% Power Grid Corporation Of India Ltd NCD (MD 20/10/2026 8.93% Power Grid Corporation Of India Ltd NCD (MD 20/10/2024 7.13% LIC Housing Finance Ltd NCD (MD 28/11/2031) 8.40% Cholamandalam Invt And Fin Co Ltd NCD (MD 09/08/2028) 5.75% Sundaram Finance Ltd. NCD (MD 07/05/2024) 7.86 % Nexus Select Trust (MD 16.06.2026) 7.79% Rec Limited NCD 2030 (MD 21/05/2030) 7.20% Power Finance Corpn. Ltd. NCD (MD 10/08/2035) 7.97% HDFC Bank. NCD Ab-002 MD (17/02/2033)(HDFC) 8.70% Power Finance Corporation Ltd. NCD (MD 14/05/2025) 5.50% Britannia Bonus NCD (MD 03/06/2024) 8.49% NTPC Ltd Bonus NCD Part Redemption MD (25/03/2025) (Fv 6.43% Godrej Industries Ltd. NCD MD (26/04/24) (Step Up  Equity  HDFC Bank Limited Reliance Industries Limited ICICI Bank Limited	0.03 0.02 0.02 0.02 0.02 0.02 0.02 0.01 0.01
·	9.45% Power Finance Corpn NCD (01/09/2026) Series 77 B 8.93% Power Grid Corporation Of India Ltd NCD (MD 20/10/2026 8.93% Power Grid Corporation Of India Ltd NCD (MD 20/10/2026 8.93% Power Grid Corporation Of India Ltd NCD (MD 20/10/2024 7.13% LIC Housing Finance Ltd NCD (MD 28/11/2031) 8.40% Cholamandalam Invt And Fin Co Ltd NCD (MD 09/08/2028) 5.75% Sundaram Finance Ltd. NCD (MD 07/05/2024) 7.86 % Nexus Select Trust (MD 16.06.2026) 7.79% Rec Limited NCD 2030 (MD 21/05/2030) 7.20% Power Finance Corpn. Ltd. NCD (MD 10/08/2035) 7.97% HDFC Bank. NCD Ab-002 MD (17/02/2033)(HDFC) 8.70% Power Finance Corporation Ltd. NCD (MD 14/05/2025) 5.50% Britannia Bonus NCD (MD 03/06/2024) 8.49% NTPC Ltd Bonus NCD Part Redemption MD (25/03/2025) (Fv 6.43% Godrej Industries Ltd. NCD MD (26/04/24) (Step Up  Equity  HDFC Bank Limited Reliance Industries Limited ICICI Bank Limited	0.03 0.02 0.02 0.02 0.02 0.02 0.02 0.01 0.01
Axis Bank Limited 0.82	9.45% Power Finance Corpn NCD (01/09/2026) Series 77 B 8.93% Power Grid Corporation Of India Ltd NCD (MD 20/10/2026 8.93% Power Grid Corporation Of India Ltd NCD (MD 20/10/2026 8.93% Power Grid Corporation Of India Ltd NCD (MD 20/10/2024 7.13% LIC Housing Finance Ltd NCD (MD 28/11/2031) 8.40% Cholamandalam Invt And Fin Co Ltd NCD (MD 09/08/2028) 5.75% Sundaram Finance Ltd. NCD (MD 07/05/2024) 7.86 % Nexus Select Trust (MD 16.06.2026) 7.79% Rec Limited NCD 2030 (MD 21/05/2030) 7.20% Power Finance Corpn. Ltd. NCD (MD 10/08/2035) 7.97% HDFC Bank. NCD Ab-002 MD (17/02/2033)(HDFC) 8.70% Power Finance Corporation Ltd. NCD (MD 14/05/2025) 5.50% Britannia Bonus NCD (MD 03/06/2024) 8.49% NTPC Ltd Bonus NCD Part Redemption MD (25/03/2025) (FV 6.43% Godrej Industries Ltd. NCD MD (26/04/24) (Step Up  Equity HDFC Bank Limited Reliance Industries Limited Infosys Limited Larsen And Toubro Limited	0.03 0.03 0.02 0.02 0.02 0.02 0.02 0.02
	9.45% Power Finance Corpn NCD (01/09/2026) Series 77 B 8.93% Power Grid Corporation Of India Ltd NCD (MD 20/10/2026 8.93% Power Grid Corporation Of India Ltd NCD (MD 20/10/2026 8.93% Power Grid Corporation Of India Ltd NCD (MD 20/10/2024 7.13% LIC Housing Finance Ltd NCD (MD 28/11/2031) 8.40% Cholamandalam Invt And Fin Co Ltd NCD (MD 09/08/2028) 5.75% Sundaram Finance Ltd. NCD (MD 07/05/2024) 7.86 % Nexus Select Trust (MD 16.06.2026) 7.79% Rec Limited NCD 2030 (MD 21/05/2030) 7.20% Power Finance Corpn. Ltd. NCD (MD 10/08/2035) 7.97% HDFC Bank. NCD Ab-002 MD (17/02/2033)(HDFC) 8.70% Power Finance Corporation Ltd. NCD (MD 14/05/2025) 5.50% Britannia Bonus NCD (MD 03/06/2024) 8.49% NTPC Ltd Bonus NCD Part Redemption MD (25/03/2025) (Fv 6.43% Godrej Industries Ltd. NCD MD (26/04/24) (Step Up  Equity HDFC Bank Limited Reliance Industries Limited ICICI Bank Limited Infosys Limited Larsen And Toubro Limited ITC Limited Tata Consultancy Services Limited	0.03 0.02 0.02 0.02 0.02 0.02 0.02 0.02

Bharti Airtel Limited	0.77
Kotak Mahindra Bank Limited	0.72
State Bank Of India	0.71
Hindustan Unilever Limited	0.71
HCL Technologies Limited	0.53
Bajaj Finance Limited	0.50
Sun Pharmaceuticals Industries Limited	0.45
Titan Company Limited	0.44
NTPC Limited	0.44
Tata Motors Limited	0.44
Mahindra And Mahindra Limited	0.43
Ultratech Cement Limited	0.43
Maruti Suzuki India Limited	0.39
Nestle India Limited	0.37
Asian Paints Limited	0.35
Power Grid Corporation Of India Limited	0.33
Tata Steel Limited	0.32
Bajaj Auto Limited	0.30
Oil And Natural Gas Corporation Limited	0.28
Indusind Bank Limited	0.27
Hindalco Industries Limited	0.26
Tech Mahindra Limited	0.24
Bajaj Finserv Limited	0.23
SBI Life Insurance Company Limited	0.23
Tata Power Company Limited	0.23
Adani Ports And Special Economic Zone Limited	0.22
Wipro Limited	0.22
Coal India Limited	0.21
Dr Reddy Laboratories	0.21
Cipla Limited Fv 2	0.21
Trent Ltd	0.20
Bharat Electronics Limited	0.19
Apollo Hospitals Enterprise Limited	0.19
GAIL (India) Limited	0.18
Indian Oil Corporation Limited	0.18
Eicher Motors Limited	0.18
Tata Consumer Products Ltd	0.18
	0.18
Aditya Birla Capital Limited	
HDFC Standard Life Insurance Company Limited	0.18
Britannia Industries Limited	0.16
Shriram Transport Finance Company Limited	0.16
Ltimindtree Limited	0.15
Cholamandalam Investment And Finance Company	0.15
Limited Biocon Limited	0.15
Godrej Consumer Products Limited	0.15
Info Edge (India) Ltd	0.14
Dabur India Limited	0.14
DLF Limited	0.14
Bharat Petroleum Corporation Limited	0.14
ICICI Lombard General Insurance Company Limited	0.13
Colgate Palmolive India Limited	0.13
Avenue Supermarts Limited	0.12
Ambuja Cements Limited	0.12
Siemens Limited	0.12
Bharat Forge Limited Fv 2	0.12
Karur Vysya Bank Limited	0.11
Pidilite Industries Limited	0.11
Fedral Bank Limited	0.11
Acc Limited	0.11
Lupin Limited	0.10
Marico Limited	0.10
Shree Cement Limited	0.10
Voltas Limited	0.10
Ashok Leyland Limited Fv 1	0.09
Mphasis Limited	0.09
Page Industries Limited	0.09
PI Industries Limited PI Industries Limited	
	0.09
UPL Limited	0.08
ICICI Prudential Life Insurance Company Limited	0.08
SBI Cards And Payments Services Limited	0.07
Jubilant Foodworks Limited	0.07
Zee Entertainment Enterprises Limited	0.06
Crompton Greaves Consumer Electricals Limited	0.06

8.25% Karur Vysya Bank Fd Qtr Comp (MD 24/04/2024)	0.41
8.20% Ujjivan Small Finance Bank Fd Qtr Comp (MD 30/10/2024)	0.41
Cash & Cash Equivalent	1.64

Creator Fund	
Government Securities	25.39
6.99% GOI 2051 (MD 15/12/2051)	5.17
7.26% GOI 2032 (MD 22/08/2032)	3.84
7.54% GOI 2036 (MD 23/05/2036)	2.93
7.30% GOI 2053 (MD 19/06/2053)	2.85
7.38% GOI 2027 (MD 20/06/2027)	2.60
7.69% GOI 2043 (MD 17/06/2043)	2.09
0% STRIPS GOI 2051(MD 15/06/2029)	1.38
7.36% GOI 2052 (MD 12/09/2052)	1.35
7.88% GOI 2030 (MD 19/03/2030)	0.99
0% STRIPS GOI 2040(MD 02/07/2029)	0.71
0% STRIPS GOI 2040(MD 02/01/2027)	0.53
7.57% GOI (MD 17/06/2033)	0.49
8.30% GOI 2040 (MD 02/07/2040)	0.29
6.54% GOI 2032 (MD 17/01/2032)	0.18

6.54% GUI 2032 (MD 17/01/2032)	0.18
Corporate Debt	21.99
8.05% NTPC Ltd NCD (MD 05/05/2026)-Series 60	4.02
8.00% HDFC Bank. NCD Aa-009 MD (27/07/2032)(HDFC)	1.94
7.85% LIC Housing Finance Ltd NCD (MD 18/08/2032)	1.93
8.51% NABARD NCD (MD 19/12/2033) Series LTIF 3C	1.61
5.75% Sundaram Finance Ltd. NCD (MD 07/05/2024)	1.54
6.90% Rural Electrification Corpn.Ltd.NCD(MD 31/01/2031)204A	1.46
7.34% Power Finance Corpn. Ltd. NCD (MD 29/09/2035)	1.30
7.79% Power Finance Corpn. Ltd. NCD (MD 22/07/2030)	1.15
5.70% Kotak Mahindra Prime Ltd NCD (MD 19/07/2024)	1.04
8.29% Mtnl NCD (MD 28/11/2024) Series Iv-D 2014	0.96
7.85% Grasim Industries Ltd. NCD (MD 15/04/2024)	0.95
6.67% HDFC Life Insurance Co Ltd Call(29/07/25) MD(29/07/30)	0.81
6.43% Godrej Industries Ltd. NCD MD (26/04/24) (Step Up	0.76
8.02% Bpcl Ltd NCD (MD 11/03/2024)	0.67
9.39% Power Finance Corporation Ltd NCD (MD 27/08/2029)	0.51
7.99% LIC Housing Finance Ltd.NCD (MD 12/07/2029) [Put120721]	0.41
10.90% AU Small Finance Bank Limited NCD (MD 30/05/2025)	0.39
7.60% Grasim Industries Ltd. NCD (MD 04/06/2024)	0.19
5.65% Bajaj Finance Limited NCD (MD 10/05/2024)	0.19
7.15% Bajaj Finance Limited NCD (MD 02/12/2031)	0.13
7.40% HDFC Bank NCD (MD 28/02/2030)(HDFC)	0.02
5.50% Britannia Bonus NCD (MD 03/06/2024)	0.001
Equity	50 12

5.50% Britannia Bonus NCD (MD 03/06/2024)	0.001
Equity	50.12
HDFC Bank Limited	4.87
Reliance Industries Limited	4.26
ICICI Bank Limited	3.40
Infosys Limited	2.87
Larsen And Toubro Limited	1.81
Tata Consultancy Services Limited	1.77
ITC Limited	1.67
State Bank Of India	1.41
Axis Bank Limited	1.37
Bharti Airtel Limited	1.32
Hindustan Unilever Limited	1.32
Kotak Mahindra Bank Limited	1.25
Tata Motors Limited	0.89
Sun Pharmaceuticals Industries Limited	0.89
HCL Technologies Limited	0.80
Bajaj Finance Limited	0.79
Ultratech Cement Limited	0.73
Titan Company Limited	0.71
Tech Mahindra Limited	0.70
NTPC Limited	0.66
Tata Steel Limited	0.59
Mahindra And Mahindra Limited	0.58
Nestle India Limited	0.57
Asian Paints Limited	0.55
Power Grid Corporation Of India Limited	0.50
Indusind Bank Limited	0.49
SBI Life Insurance Company Limited	0.46
Maruti Suzuki India Limited	0.46
Adani Ports And Special Economic Zone Limited	0.46

Hindalco Industries Limited	0.46
Bajaj Auto Limited	0.43
Bharat Petroleum Corporation Limited	0.43
Godrej Consumer Products Limited	0.43
Dr Reddy Laboratories	0.38
Bajaj Finserv Limited	0.37
Trent Ltd	0.35
Jio Financial Services Ltd	0.33
Bharat Electronics Limited	0.32
Cipla Limited Fv 2	0.32
Oil And Natural Gas Corporation Limited	0.30
Gujarat Gas Company Limited	0.30
Eicher Motors Limited	0.30
Rhi Magnesita India Ltd	0.29
Archean Chemicals Limited	0.29
Dabur India Limited	0.29
HDFC Standard Life Insurance Company Limited	0.28
Innova Captab	0.26
Westlife Foodworld Limited	0.26
Cholamandalam Investment And Finance Company	0.20
Limited	0.25
Kewal Kiran Clothing Limited	0.25
Indian Bank	0.25
Dalmia Bharat Limited	0.25
Tata Consumer Products Ltd	0.25
Hindustan Aeronautics Ltd	0.25
Divis Laboratories Limited	0.25
Can Fin Homes Ltd	0.25
GAIL (India) Limited	0.24
Hero Motocorp Limited	0.24
PVR Limited	0.24
Tata Power Company Limited	0.23
Indian Oil Corporation Limited	0.22
Clean Science Technologies Limited	0.21
Ambuja Cements Limited	0.21
Vishnu Chemicals Limited	0.21
Apollo Hospitals Enterprise Limited	0.20
Siemens Limited	0.20
Uniparts India Limited	0.19
Info Edge (India) Ltd	0.19
Ashok Levland Limited Fv 1	0.17
Bharat Forge Limited Fv 2	0.17
UPL Limited	0.14
ICICI Lombard General Insurance Company Limited	0.13
Ltimindtree Limited	0.12
DLF Limited	0.11
Zee Entertainment Enterprises Limited	0.09
Bluejet Healthcare Ltd	0.07
MMI, Deposits, CBLO & Others	2.51
TREP-01 Feb 2024	1.42
Cash & Cash Equivalent	1.42
cush a cush Equivalent	1.00

## 0% STRIPS GOI 2061 (MD 22/02/2030) 0.53 0% STRIPS GOI 2041 (MD 12/12/2030) 0.50 0% STRIPS GOI 2061(MD 22/08/2024) 0.39 0% STRIPS GOI 2061 (MD 22/02/2025) 0.01 Corporate Debt 7.00% India Infradebt Ltd NCD (MD 12/11/2025) 2.12 4.50% ONGC NCD (MD 09/02/2024) 2.00 5.27% NABARD NCD Sr 22B (MD 23/07/2024) 0.95 7.79% LIC Housing Finance Ltd NCD (MD 18/10/2024) 0.80 5.78% NTPC Ltd NCD (MD 29/04/2024) 0.40 6.75% India Infradebt Ltd NCD (MD 14/06/2027) 0.39 9.30% L And T Infra Debt Fund NCD Opt:2 (MD 0.32 26/06/2024) 9.24% LIC Housing Finance Ltd NCD (MD 30/09/2024) 0.24 5.74% Rural Electrification Corpn. Ltd. NCD (MD 0.16 20/06/2024) 7.25% Larsen & Toubro Ltd NCD (MD 06/05/2024) 0.12 8.49% NTPC Ltd Bonus NCD Part Redemption MD 0.11 (25/03/2025) (Fv 7.33% LIC Housing Finance Ltd NCD (MD 12/02/2025) 0.08

Magnifier Fund
Government Securities

Equity	86.19
Reliance Industries Limited  HDFC Bank Limited	8.37 7.88
ICICI Bank Limited	6.37
Infosys Limited	5.04
Tata Consultancy Services Limited	3.30
ITC Limited	3.27
Larsen And Toubro Limited	2.87
Axis Bank Limited State Bank Of India	2.48
Kotak Mahindra Bank Limited	1.99
Hindustan Unilever Limited	1.93
Bharti Airtel Limited	1.83
NTPC Limited	1.38
HCL Technologies Limited	1.32
Sun Pharmaceuticals Industries Limited Tata Motors Limited	1.31
Bajaj Finance Limited	1.17
Tata Steel Limited	1.17
Power Grid Corporation Of India Limited	1.11
Titan Company Limited	1.09
Ultratech Cement Limited	1.04
Jk Tyre & Industries Limited	1.01
Maruti Suzuki India Limited  Mahindra And Mahindra Limited	0.98
SBI Life Insurance Company Limited	0.90
Hindalco Industries Limited	0.89
Asian Paints Limited	0.86
NHPC Limited	0.75
Happy Forgings Limited	0.71
Piramal Enterprises Limited Sula Vineyards Limited	0.67
Bajaj Auto Limited	0.63
Wipro Limited	0.63
Sterling And Wilson Solar Limited.	0.62
Indusind Bank Limited	0.61
Sheela Foam Limited	0.61
Uniparts India Limited  Nestle India Limited	0.60
Bharat Electronics Limited	0.59
Shriram Transport Finance Company Limited	0.58
Updater Services Ltd	0.52
Can Fin Homes Ltd	0.52
Tech Mahindra Limited	0.50
Apollo Hospitals Enterprise Limited  Dr Reddy Laboratories	0.50
Oil And Natural Gas Corporation Limited	0.30
Zomato Limited	0.49
JSW Energy Limited	0.48
Biocon Limited	0.47
Kirloskar Oil Engines Limited	0.47
Bajaj Finserv Limited	0.47
Shoppers Stop Limited Trent Ltd	0.46
Indian Oil Corporation Limited	0.45
HDFC Standard Life Insurance Company Limited	0.45
Eicher Motors Limited	0.45
Cipla Limited Fv 2	0.43
Divis Laboratories Limited	0.42
Adani Ports And Special Economic Zone Limited  Ltimindtree Limited	0.42
SJS Enterprises	0.40
DLF Limited	0.38
Blue Dart Express Ltd	0.36
Gujarat State Petronet Limited	0.35
Honeywell Automation India Ltd	0.34
Kalpataru Power Transmission Limited	0.33
Epack Durable Ltd Cholamandalam Investment And Finance Company limited	0.31
Siemens Limited	0.30
Interglobe Aviation Limited	0.29
Sona Blw Precision Forgings Limited	0.29
Indian Hotels Co. Limited	0.28
GAIL (India) Limited	0.28
Dabur India Limited  Archean Chemicals Limited	0.27

Archean Chemicals Limited

0.06

0.26

8.49% L And T Infra Debt Fund Ltd NCD (MD 28/01/2025)

MMI, Deposits, CBLO & Others	4.64
Aditya Birla Sun Life Banking ETF	2.73
TREP-01 Feb 2024	1.34
NABARD Cd (MD 28/03/2024)	0.40
Cash & Cash Equivalent	0.18

Maximiser Fund	
Maximiser Fulla	
Equity	93
Reliance Industries Limited	8.
HDFC Bank Limited	7.
ICICI Bank Limited	6. 5.
Infosys Limited Larsen And Toubro Limited	3.
ITC Limited	3.
Tata Consultancy Services Limited	3.
Hindustan Unilever Limited	2.
Ultratech Cement Limited	2.
Bharti Airtel Limited	2.
State Bank Of India	2.
Kotak Mahindra Bank Limited	2.
Axis Bank Limited	1.
Bajaj Finance Limited	1.
HCL Technologies Limited	1.
Tata Motors Limited	1.
Mahindra And Mahindra Limited	1.
Sun Pharmaceuticals Industries Limited	1.
NTPC Limited	1.
Tata Steel Limited	1.
Titan Company Limited	1.
Maruti Suzuki India Limited Power Grid Corporation Of India Limited	1.
Asian Paints Limited	0.
Sterling And Wilson Solar Limited.	0.
Bharat Electronics Limited	0.
Nestle India Limited	0.
Hindalco Industries Limited	0.
Bajaj Auto Limited	0.
Tech Mahindra Limited	0.
Adani Ports And Special Economic Zone Limited	0.
NHPC Limited	0.
SBI Life Insurance Company Limited	0.
Cipla Limited Fv 2	0.
Tata Power Company Limited	0.
Dr Reddy Laboratories	0.
Mahindra N Mahindra Financial Services Limited	0.
Mahindra Logistics Limited Trent Ltd	0.
Bharat Petroleum Corporation Limited	0. 0.
HDFC Standard Life Insurance Company Limited	0.
Indusind Bank Limited	0.
Wipro Limited	0.
Mphasis Limited	0.
Shriram Transport Finance Company Limited	0.
Indian Oil Corporation Limited	0.
Thermax Limited	0.
Bajaj Finserv Limited	0.
Sula Vineyards Limited	0.
Can Fin Homes Ltd	0
Piramal Enterprises Limited	0
GAIL (India) Limited	0.
Biocon Limited	0
Tata Communications Limited	0
Ltimindtree Limited	0
Restaurant Brands Asia Limited	0
Indian Bank	0
Mahanagar Gas Limited	0
Kalpataru Power Transmission Limited EPL Limited	0
Mtar Technologies	0
Honeywell Automation India Ltd	0
Glaxosmithkline Pharmaceuticals Limited	0
Glenmark Pharmaceuticals Limited	0
Jio Financial Services Ltd	0
Cholamandalam Investment And Finance Company	
Limited	0.
Aarti Industries Limited.	0.
Westlife Foodworld Limited	0.
Indian Hotels Co. Limited	0.
Shoppers Stop Limited	0.
Dabur India Limited	0.

Siemens Limited	0.37
Avalon Technologies Limited	0.36
Bharat Forge Limited Fv 2	0.34
Epack Durable Ltd	0.34
Sona Blw Precision Forgings Limited	0.34
Redington Limited	0.31
Uniparts India Limited	0.31
Archean Chemicals Limited	Q`1
Jubilant Ingrevia Ltd	0.31
Clean Science Technologies Limited	0.29
Ashok Leyland Limited Fv 1	0.25
Nonon Loytana Emmeda 1 7 1	0.20
Medi Assist Healthcare Services Ltd	0.09
Medi Assist Healthcare Services Ltd	0.09
Medi Assist Healthcare Services Ltd  MMI, Deposits, CBLO & Others	0.09
Medi Assist Healthcare Services Ltd  MMI, Deposits, CBLO & Others  Kotak Nifty Bank ETF	0.09 6.69 1.34
Medi Assist Healthcare Services Ltd  MMI, Deposits, CBLO & Others  Kotak Nifty Bank ETF  SBI-ETF Nifty Bank	0.09 6.69 1.34 1.29
Medi Assist Healthcare Services Ltd  MMI, Deposits, CBLO & Others  Kotak Nifty Bank ETF  SBI-ETF Nifty Bank  UTI Nifty Bank ETF	0.09 6.69 1.34 1.29 1.25
Medi Assist Healthcare Services Ltd  MMI, Deposits, CBLO & Others  Kotak Nifty Bank ETF  SBI-ETF Nifty Bank UTI Nifty Bank ETF  ICICI Prudential Bank ETF	0.09 6.69 1.34 1.29 1.25 0.92
Medi Assist Healthcare Services Ltd  MMI, Deposits, CBLO & Others  Kotak Nifty Bank ETF  SBI-ETF Nifty Bank UTI Nifty Bank ETF  ICICI Prudential Bank ETF  Nippon India ETF Bank BEES	0.09 6.69 1.34 1.29 1.25 0.92 0.70
Medi Assist Healthcare Services Ltd  MMI, Deposits, CBLO & Others  Kotak Nifty Bank ETF  SBI-ETF Nifty Bank UTI Nifty Bank ETF  ICICI Prudential Bank ETF  Nippon India ETF Bank BEES  Aditya Birla Sun Life Banking ETF	0.09 6.69 1.34 1.29 1.25 0.92 0.70 0.65

Cash & Cash Equivalent	0.2 1
Maximiser Guaranteed Fund	
Equity	93.69
Reliance Industries Limited	8.62
HDFC Bank Limited	8.17
ICICI Bank Limited	6.36
Infosys Limited	5.68
Tata Consultancy Services Limited	3.60
Larsen And Toubro Limited	3.56
ITC Limited	3.35
Bharti Airtel Limited	2.84
Hindustan Unilever Limited	2.48
Ultratech Cement Limited	2.38
Axis Bank Limited	2.17
State Bank Of India	1.96
Kotak Mahindra Bank Limited	1.93
Bajaj Finance Limited	1.68
HCL Technologies Limited	1.64
Tata Steel Limited	1.49
Tata Motors Limited	1.47
NTPC Limited	1.44
Mahindra And Mahindra Limited	1.43
Sun Pharmaceuticals Industries Limited	1.43
Titan Company Limited	1.36
Maruti Suzuki India Limited	1.27
Power Grid Corporation Of India Limited	1.13
Asian Paints Limited	1.12
Bharat Electronics Limited	1.02
Hindalco Industries Limited	1.02
Tech Mahindra Limited	0.91
Dr Reddy Laboratories	0.86
SBI Life Insurance Company Limited	0.81
Nestle India Limited	0.81
Bajaj Auto Limited	0.77
Adani Ports And Special Economic Zone Limited	0.77
Sula Vineyards Limited	0.76
Indian Oil Corporation Limited	0.75
Tata Power Company Limited	0.75
NHPC Limited	0.70
GAIL (India) Limited	0.66
Wipro Limited	0.65
HDFC Standard Life Insurance Company Limited	0.65
Indusind Bank Limited	0.64
Thermax Limited	0.64
Cipla Limited Fv 2	0.63
Tata Communications Limited	0.58
Trent Ltd	0.55
Glaxosmithkline Pharmaceuticals Limited	0.55
Mahanagar Gas Limited	0.51
Bajaj Finserv Limited	0.51
Can Fin Homes Ltd	0.50
Biocon Limited	0.50
Indian Hotels Co. Limited	0.49
EPL Limited	0.47
ICICI Lombard General Insurance Company Limited	0.47
Muthoot Finance Limited	0.47
Dabur India Limited	0.46
Cholamandalam Investment And Finance Company	0.45
Limited 40	

Honeywell Automation India Ltd	0.43
Glenmark Pharmaceuticals Limited	0.43
Ltimindtree Limited	0.43
Mahindra Logistics Limited	0.42
Aarti Industries Limited.	0.42
Westlife Foodworld Limited	0.40
Sona Blw Precision Forgings Limited	0.37
Bharat Forge Limited Fv 2	0.37
Shoppers Stop Limited	0.35
Ashok Leyland Limited Fv 1	0.33
PVR Limited	0.29
Clean Science Technologies Limited	0.22
Kalpataru Power Transmission Limited	0.20
Jubilant Ingrevia Ltd	0.14

MMI, Deposits, CBLO & Others	6.31
Nippon India ETF Bank BEES	5.64
Aditya Birla Sun Life Banking ETF	0.52
TREP-01 Feb 2024	0.11
Cash & Cash Equivalent	0.04

Super 20 Fund	
Equity	86.78
Reliance Industries Limited	10.01
Infosys Limited	9.49
HDFC Bank Limited	8.55
ICICI Bank Limited	7.66
Tata Consultancy Services Limited	5.28
ITC Limited	4.93
Larsen And Toubro Limited	4.93
Hindustan Unilever Limited	4.69
Bharti Airtel Limited	3.47
State Bank Of India	3.08
NTPC Limited	3.00
Kotak Mahindra Bank Limited	2.85
Bajaj Finance Limited	2.76
Axis Bank Limited	2.66
Tata Motors Limited	2.61
Ultratech Cement Limited	2.53
Sun Pharmaceuticals Industries Limited	2.49
Nestle India Limited	2.19
Maruti Suzuki India Limited	1.97
SBI Life Insurance Company Limited	1.63
MMI, Deposits, CBLO & Others	13.22
ICICI Prudential Bank ETF	3.139
Kotak Nifty Bank ETF	2.71
UTI Nifty Bank ETF	2.42
SBI-ETF Nifty Bank	2.30
Nippon India ETF Bank BEES	1.04
Aditya Birla Sun Life Banking ETF	0.91
TREP-01 Feb 2024	0.88

Multiplier Fund	
Government Securities	0.28
7.70% Tamil Nadu SDL Uday 2024 (MD 22/02/2024)	0.15
9.48% Andhra Pradesh SDL 2024 (MD 26/03/2024)	0.08
8.20% GOI Oil (MD 12/02/2024)	0.06
Fauity	95 10

Cash & Cash Equivalent

0.88 -0.17

Equity	95.10
Rural Electrification Corporation Limited	4.04
NHPC Limited	2.41
Updater Services Ltd	2.00
Max Healthcare Institute Limited	1.87
Can Fin Homes Ltd	1.69
Sterling And Wilson Solar Limited.	1.64
Coforge Limited	1.61
Fedral Bank Limited	1.59
Sula Vineyards Limited	1.52
Jk Tyre & Industries Limited	1.52
Nazara Technologies Ltd	1.50
Finolex Cables Limited	1.42
Indian Hotels Co. Limited	1.40
State Bank Of India	1.34
JSW Energy Limited	1.31

V-Mart Retail Limited	1.28
Honasa Consumer Limited	1.28
Piramal Enterprises Limited	1.27
Tube Investments Of India Ltd	1.25
Apollo Hospitals Enterprise Limited	1.24
Tata Chemicals Limited Pricol Limited	1.23
Infosys Limited	1.14
Tata Steel Limited	1.14
Sona Blw Precision Forgings Limited	1.13
ICICI Bank Limited	1.12
J.K. Lakshmi Cement Limited	1.12
Sun Pharmaceuticals Industries Limited	1.11
Yes Bank Limited Voltas Limited	1.08
Biocon Limited	1.05
Anant Raj Ltd	1.04
Jubilant Ingrevia Ltd	1.04
Blue Dart Express Ltd	1.03
NTPC Limited	1.02
Gujarat State Petronet Limited	0.98
DLF Limited  Dalmia Bharat Limited	0.97
Persistent Systems Limited	0.95
SBI Life Insurance Company Limited	0.94
Cummins India Limited Fv 2	0.94
Laurus Labs Limited	0.93
Petronet LNG Limited	0.93
Uniparts India Limited	0.91
Godrej Properties Limited Sheela Foam Limited	0.90
Indian Bank	0.89
Vishnu Chemicals Limited	0.86
Apollo Tyres Limited	0.85
Bluejet Healthcare Ltd	0.84
Max Financial Services Limited	0.84
Tata Communications Limited	0.83
Bharat Forge Limited Fv 2	0.82
Crompton Greaves Consumer Electricals Limited  NMDC Limited	0.82
Bharat Heavy Electricals Limited	0.81
AU Small Finance Bank Limited	0.80
Tata Elxsi Ltd	0.80
Protean Egov Technologies Limited	0.80
Honeywell Automation India Ltd	0.79
Mahindra N Mahindra Financial Services Limited	0.77
Redington Limited  VIP Industries Limited	0.77
LIC Housing Finance Limited	0.76
Jio Financial Services Ltd	0.74
Abbott India Ltd	0.73
Mphasis Limited	0.72
SJS Enterprises	0.71
Astral Ltd Bharat Electronics Limited	0.70
Alkem Laboratories Ltd	0.68
United Breweries Limited	0.65
Kaynes Technology Limited	0.65
Sun Tv Network Limited	0.65
Navin Fluorine International Limited	0.64
Coromandel International Limited	0.61
Container Corporation Of India Limited	0.60
Ashok Leyland Limited Fv 1  Krsnaa Diagnostics	0.59
Dixon Technologies (India) Ltd	0.57
Zee Entertainment Enterprises Limited	0.56
Gujarat Fluorochemicals.	0.56
Rishabh Instruments Limited	0.55
Kalpataru Power Transmission Limited	0.52
Steel STRIPS Wheels Limited	0.51
Supriya Lifescience Limited Graphite India Limited	0.51
Jubilant Foodworks Limited	0.51
Deepak Nitrite Limited	0.48
Archean Chemicals Limited	0.47
	0.47
L&T Technology Services Limited	
L&T Technology Services Limited Credo Brands Marketing Ltd Glaxosmithkline Pharmaceuticals Limited	0.46

Kirloskar Oil Engines Limited	0.44
Bajaj Electricals Limited	0.44
Gujarat Gas Company Limited	0.42
Shoppers Stop Limited	0.40
Glenmark Pharmaceuticals Limited	0.31
Innova Captab	0.28
Tata Technologies Limited	0.26
Happy Forgings Limited	0.25
Westlife Foodworld Limited	0.23
PG Electroplast Limited	0.21
	0.18
Gandhar Oil Refinery (India) Limited	
Epack Durable Ltd	0.02
Corporate Debt	0.40
·	
8.02% Bpcl Ltd NCD (MD 11/03/2024)	0.12
7.42% Power Finance Corpn. Ltd. NCD (19/11/2024)	0.12
7.25% Larsen & Toubro Ltd NCD (MD 06/05/2024)	0.11
5.84% Indian Oil Corpn. Ltd. NCD (MD 19/04/2024)	0.05
MMI, Deposits, CBLO & Others	4.21
TREP-01 Feb 2024	1.66
Nippon India ETF PSU Bank Bee	1.63
Axis Mutual Fund - Axis Nifty Bank ETF	0.87
Cash & Cash Equivalent	0.05
Substitution of the substi	0.03
Pure Equity Fund	
Corporate Debt	0.00
·	
5.50% Britannia Bonus NCD (MD 03/06/2024)	0.00
Equity	99.76
• •	
Reliance Industries Limited	8.19
Infosys Limited	6.63
Tata Consultancy Services Limited	3.45
Sterling And Wilson Solar Limited.	3.41
Hindustan Unilever Limited	3.39
Larsen And Toubro Limited	3.35
NHPC Limited	3.17
Sun Pharmaceuticals Industries Limited	3.14
Ultratech Cement Limited	3.08
Tata Motors Limited	3.03
Maruti Suzuki India Limited	2.97
GAIL (India) Limited	2.80
Mahindra Logistics Limited	2.73
Thermax Limited	2.46
EPL Limited	2.46
Honeywell Automation India Ltd	2.46
Glaxosmithkline Pharmaceuticals Limited	2.37
Supriya Lifescience Limited	2.24
Restaurant Brands Asia Limited	2.24
Nestle India Limited	2.236
Balrampur Chini Mills Limited	2.21
Biocon Limited	2.14
Bharat Electronics Limited	2.09
Mtar Technologies	2.04
Kalpataru Power Transmission Limited	2.02
Mphasis Limited	1.78
Pricol Limited	1.64
Sheela Foam Limited	1.63
Aarti Industries Limited.	1.54
Trent Ltd	1.54
Archean Chemicals Limited	1.53
Westlife Foodworld Limited	1.41
Tata Communications Limited	1.29
Shoppers Stop Limited	1.25
Sona Blw Precision Forgings Limited	1.23
Cyient Limited	1.14
Gmm Pfaudler Limited	1.08
Clean Science Technologies Limited	1.08
Uniparts India Limited	0.99
•	
Finolex Cables Limited	0.86
1.14 .1	0.85
Jubilant Ingrevia Ltd	
Jubilant Ingrevia Ltd  Avalon Technologies Limited	0.79
	0.79 0.48
Avalon Technologies Limited	
Avalon Technologies Limited Anant Raj Ltd Vishnu Chemicals Limited	0.48 0.47
Avalon Technologies Limited Anant Raj Ltd Vishnu Chemicals Limited Updater Services Ltd	0.48 0.47 0.27
Avalon Technologies Limited Anant Raj Ltd Vishnu Chemicals Limited Updater Services Ltd Prince Pipes	0.48 0.47 0.27 0.25
Avalon Technologies Limited Anant Raj Ltd Vishnu Chemicals Limited Updater Services Ltd	0.48 0.47 0.27

MMI, Deposits, CBLO & Others	0.23
TREP-01 Feb 2024	0.94
Cash & Cash Equivalent	-0.70
Value & Momentum Fund	
Corporate Debt	0.01
5.50% Britannia Bonus NCD (MD 03/06/2024)	0.01
Equity	96.27
HDFC Bank Limited ICICI Bank Limited	7.76 7.75
Infosys Limited	5.60
ITC Limited	4.72
Pricol Limited  State Bank Of India	4.33
Tata Consultancy Services Limited	3.48
NHPC Limited	2.89
SJS Enterprises Updater Services Ltd	2.83 2.57
Hindustan Unilever Limited	2.40
Gujarat State Petronet Limited	2.38
Uniparts India Limited	2.31
Rural Electrification Corporation Limited Kirloskar Oil Engines Limited	2.23
Nazara Technologies Ltd	2.23
Supriya Lifescience Limited	1.99
NTPC Limited Bajaj Electricals Limited	1.89
Blue Dart Express Ltd	1.83
SJVN Limited	1.73
Glaxosmithkline Pharmaceuticals Limited	1.61
J.K. Lakshmi Cement Limited HCL Technologies Limited	1.59 1.57
Larsen And Toubro Limited	1.46
Bajaj Auto Limited	1.34
Tata Steel Limited  Coal India Limited	1.32
Kotak Mahindra Bank Limited	1.20
Bharat Electronics Limited	1.17
LIC Housing Finance Limited	1.15
Sheela Foam Limited Shoppers Stop Limited	1.12
Power Grid Corporation Of India Limited	1.04
Piramal Enterprises Limited	1.03
Sun Tv Network Limited Krsnaa Diagnostics	0.93
Archean Chemicals Limited	0.88
Vishnu Chemicals Limited	0.84
Bluejet Healthcare Ltd	0.76
Interglobe Aviation Limited Petronet LNG Limited	0.68
Indusind Bank Limited	0.63
Indian Oil Corporation Limited	0.62
Gujarat Gas Company Limited	0.56
V-Mart Retail Limited Ltimindtree Limited	0.53
Tech Mahindra Limited	0.46
GAIL (India) Limited	0.43
Divgi Torqtransfer Systems Limited	0.11
MMI, Deposits, CBLO & Others	3.72
TREP-01 Feb 2024 Cash & Cash Equivalent	3.70 0.02
Capped Nifty Index Fund	0.02
	99.43
Equity Reliance Industries Limited	99.43
HDFC Bank Limited	7.61
ICICI Bank Limited	6.88
Infosys Limited	6.24
Larsen And Toubro Limited ITC Limited	5.03 4.79
Tata Consultancy Services Limited	4.75
Bharti Airtel Limited	3.62
Axis Bank Limited	2.82
Hindustan Unilever Limited  Kotak Mahindra Bank Limited	2.71
State Bank Of India	2.57

State Bank Of India

2.31

Tata Motors Limited	1.91
Titan Company Limited	1.89
Sun Pharmaceuticals Industries Limited	1.87
NTPC Limited	1.85
Bajaj Finance Limited	1.81
Mahindra And Mahindra Limited	1.81
HCL Technologies Limited	1.78
Maruti Suzuki India Limited	1.65
Asian Paints Limited	1.63
Power Grid Corporation Of India Limited	1.45
Ultratech Cement Limited	1.44
Tata Steel Limited	1.35
Oil And Natural Gas Corporation Limited	1.20
Coal India Limited	1.14
Nestle India Limited	1.09
Adani Ports And Special Economic Zone Limited	1.09
Bajaj Auto Limited	1.07
Hindalco Industries Limited	1.04
Adani Enterprises Limited	1.02
Indusind Bank Limited	0.96
JSW Steels Limited	0.96
Dr Reddy Laboratories	0.92
Cipla Limited Fv 2	0.87
Tech Mahindra Limited	0.87
Tata Consumer Products Ltd	0.83
Bajaj Finserv Limited	0.82
Apollo Hospitals Enterprise Limited	0.79
Britannia Industries Limited	0.76
Hero Motocorp Limited	0.73
Wipro Limited	0.68
Eicher Motors Limited	0.65
Bharat Petroleum Corporation Limited	0.59
SBI Life Insurance Company Limited	0.58
HDFC Standard Life Insurance Company Limited	0.58
Divis Laboratories Limited	0.58
Ltimindtree Limited	0.51
UPL Limited	0.33
MMI, Deposits, CBLO & Others	0.57
TREP-01 Feb 2024	0.54
Cash & Cash Equivalent	0.03
Asset Allocation Fund	

Asset Allocation Fund	
Government Securities	21.49
7.18% GOI 2037 (MD 24/07/2037)	5.75
7.30% GOI 2053 (MD 19/06/2053)	3.09
6.99% GOI 2051 (MD 15/12/2051)	2.98
0% STRIPS GOI 2061(MD 22/08/2029)	1.59
0% STRIPS GOI 2040(MD 02/07/2028)	1.53
0% STRIPS GOI 2040(MD 02/01/2029)	1.48
0% STRIPS GOI 2061(MD 22/02/2030)	1.28
0% STRIPS GOI 2033(MD 10/05/2029)	1.10
7.54% GOI 2036 (MD 23/05/2036)	1.06
0% STRIPS GOI 2033(MD 10/11/2029)	1.06
0% STRIPS GOI 2040(MD 02/01/2028)	0.50
7.88% GOI 2030 (MD 19/03/2030)	0.08
Corporate Debt	1.36
Tata Ind Ltd. Zero Coupon (6.69% Xirr) NCD (MD	0.69
16/01/2026)	0.09
8.40% Power Grid Corporation NCD (MD 27/05/2030) [L]	0.48
8.49% NTPC Ltd Bonus NCD Part Redemption MD	0.20
(25/03/2025) (Fv	
Equity	76.24
HDFC Bank Limited	7.73
Reliance Industries Limited	7.69
ICICI Bank Limited	6.88
Infosys Limited	4.98
Larsen And Toubro Limited	3.24
ITC Limited	2.97
Tata Consultancy Services Limited	2.73
Kotak Mahindra Bank Limited	2.32
Bharti Airtel Limited	2.31
Hindustan Unilever Limited	2.28
Axis Bank Limited	2.17
State Bank Of India	1.98
NTPC Limited	1.62
HCL Technologies Limited	1.52

Sun Pharmaceuticals Industries Limited	1.40
Bajaj Finance Limited	1.38
Mahindra And Mahindra Limited	1.23
Ultratech Cement Limited	1.20
Tata Power Company Limited	1.15
Power Grid Corporation Of India Limited	1.14
Tata Motors Limited	1.13
Maruti Suzuki India Limited	1.01
Bharat Electronics Limited	0.90
Asian Paints Limited	0.89
Indian Oil Corporation Limited	0.80
Tata Steel Limited	0.79
Tech Mahindra Limited	0.73
Oil And Natural Gas Corporation Limited	0.72
SBI Life Insurance Company Limited	0.70
Cipla Limited Fv 2	0.70
Jio Financial Services Ltd	0.67
Bajaj Auto Limited	0.65
Dabur India Limited	0.64
Wipro Limited	0.61
Mahindra Logistics Limited	0.61
Honeywell Automation India Ltd	0.60
Dr Reddy Laboratories	0.59
Tata Consumer Products Ltd	0.52
Cholamandalam Investment And Finance Company	0.47
Limited	
ICICI Lombard General Insurance Company Limited	0.47
Britannia Industries Limited	0.43
Westlife Foodworld Limited	0.42
HDFC Standard Life Insurance Company Limited	0.42
Divis Laboratories Limited	0.38
Bharat Forge Limited Fv 2	0.36
Acc Limited	0.33
SBI Cards And Payments Services Limited	0.30
Ashok Leyland Limited Fv 1	0.28
UPL Limited	0.26
PI Industries Limited	0.24
Shree Cement Limited	0.23
Crompton Greaves Consumer Electricals Limited	0.19
Page Industries Limited	0.16
Zee Entertainment Enterprises Limited	0.12
MMI, Deposits, CBLO & Others	0.91
TREP-01 Feb 2024	0.77
Cook 9 Cook Facilitate	0.17

MNC Fund	
Government Securities	1.55
0% STRIPS GOI 2041 (MD 12/06/2030)	1.55
Equity	96.7
Nestle India Limited	8.50
Oracle Financial Services Software Limited	8.03
Maruti Suzuki India Limited	6.59
Glaxosmithkline Pharmaceuticals Limited	6.36
Hindustan Unilever Limited	5.68
Abbott India Ltd	4.48
Honeywell Automation India Ltd	3.89
Gmm Pfaudler Limited	3.73
Siemens Limited	3.07
Bayer Cropscience Limited	3.05
Mphasis Limited	2.92
3M India Ltd	2.68
EPL Limited	2.63
Rhi Magnesita India Ltd	2.45
Blue Dart Express Ltd	2.40
CRISIL Limited	2.24
United Spirits Limited	2.23
Bosch Limited	2.17
Vedanta Limited	2.15
Wabco India Limited	2.08
Procter And Gamble Hygiene And Health Care Limited	1.97
ABB India Limited	1.88
Whirlpool Of India Limited	1.77
Heidelbergcement India Limited	1.55
Cummins India Limited Fv 2	1.53
Grindwell Norton Limited	1.39
Timken India Limited	1.30
BASF India Limited	1.17
SKF India Limited	1.06
Bata India Limited	0.95

0.14

Cash & Cash Equivalent

0.27
0.42
0.49
0.50
0.52
0.52
0.60
0.64
0.93

MMI, Deposits, CBLU & Others	1.00
TREP-01 Feb 2024	1.66
Cash & Cash Equivalent	0.005

Small Cap FundEquity89.15Medi Assist Healthcare Services Ltd6.14Epack Durable Ltd3.14Sterling And Wilson Solar Limited2.87Cyient Limited2.65Karur Vysya Bank Limited2.25National Aluminium Company Limited2.00Exide Industries Limited1.98IDFC Limited1.93Fedral Bank Limited1.80RBL Bank Limited1.80Restaurant Brands Asia Limited1.77Glenmark Pharmaceuticals Limited1.74Mahindra N Mahindra Financial Services Limited1.69Computer Age Management Services Ltd1.66IIFL Finance Ltd1.64Redington Limited1.58Thermax Limited1.57Aarti Industries Limited1.57Finolex Cables Limited1.50Tata Communications Limited1.49Mahindra Logistics Limited1.49Mahindra Logistics Limited1.49Kalpataru Power Transmission Limited1.40NHPC Limited1.36Sula Vineyards Limited1.36Sula Vineyards Limited1.25Gmm Pfaudler Limited1.27Gmm Pfaudler Limited1.22Mphasis Limited1.23UTI Asset Management Company Limited1.23Nazara Technologies Ltd1.17Laurus Labs Limited1.16Manappuram Finance Ltd1.16Manappuram Finance Bank Ltd1.17Laurus Labs Limited1.16Mara Technologies <td< th=""><th>Cash &amp; Cash Equivalent</th><th>0.005</th></td<>	Cash & Cash Equivalent	0.005
Equity         89.15           Medi Assist Healthcare Services Ltd         6.14           Epack Durable Ltd         3.14           Sterling And Wilson Solar Limited         2.87           Cyient Limited         2.65           Karur Vysya Bank Limited         2.25           National Aluminium Company Limited         1.98           IDFC Limited         1.93           Fedral Bank Limited         1.81           RBL Bank Limited         1.80           Restaurant Brands Asia Limited         1.77           Glenmark Pharmaceuticals Limited         1.74           Mahindra N Mahindra Financial Services Limited         1.69           Computer Age Management Services Ltd         1.66           IIFL Finance Ltd         1.64           Redington Limited         1.59           Thermax Limited         1.59           Aart Industries Limited         1.59           Tata Communications Limited         1.49           Mahindra Logistics Limited         1.49           Kalpataru Power Transmission Limited         1.49           Kalpataru Power Transmission Limited         1.36           Sula Vineyards Limited         1.25           Mahanagar Gas Limited         1.27           Grmm Pfaudler	Small Cap Fund	
Epack Durable Ltd         3.14           Sterling And Wilson Solar Limited.         2.87           Cyient Limited         2.65           Karur Vysya Bank Limited         2.25           National Aluminium Company Limited         1.98           IDFC Limited         1.93           Fedral Bank Limited         1.81           RBL Bank Limited         1.80           Restaurant Brands Asia Limited         1.77           Glenmark Pharmaceuticals Limited         1.74           Mahindra N Mahindra Financial Services Limited         1.69           Computer Age Management Services Ltd         1.66           IIFL Finance Ltd         1.64           Redington Limited         1.59           Thermax Limited         1.57           Arati Industries Limited         1.51           Finolex Cables Limited         1.50           Tata Communications Limited         1.49           Mahindra Logistics Limited         1.49           Kalpataru Power Transmission Limited         1.49           Kalpataru Power Transmission Limited         1.36           Sula Vineyards Limited         1.35           Archean Chemicals Limited         1.35           Can Fin Homes Ltd         1.27           Gmm Pfaudl		89.15
Sterling And Wilson Solar Limited.         2.87           Cyient Limited         2.65           Karur Vysya Bank Limited         2.25           National Aluminium Company Limited         2.00           Exide Industries Limited         1.98           IDFC Limited         1.93           Fedral Bank Limited         1.81           RBL Bank Limited         1.77           Glenmark Pharmaceuticals Limited         1.77           Glenmark Pharmaceuticals Limited         1.69           Computer Age Management Services Limited         1.69           Computer Age Management Services Ltd         1.66           IIFL Finance Ltd         1.64           Redington Limited         1.59           Thermax Limited         1.57           Arati Industries Limited         1.57           Arati Industries Limited         1.51           Finolex Cables Limited         1.50           Tata Communications Limited         1.49           Mahindra Logistics Limited         1.49           Kalpataru Power Transmission Limited         1.49           Kalpataru Power Transmission Limited         1.36           Sula Vineyards Limited         1.35           Archean Chemicals Limited         1.35	Medi Assist Healthcare Services Ltd	6.14
Cyient Limited         2.25           Karur Vysya Bank Limited         2.25           National Aluminium Company Limited         2.00           Exide Industries Limited         1.98           IDFC Limited         1.93           Fedral Bank Limited         1.81           RBL Bank Limited         1.80           Restaurant Brands Asia Limited         1.77           Glenmark Pharmaceuticals Limited         1.74           Mahindra N Mahindra Financial Services Limited         1.69           Computer Age Management Services Ltd         1.66           IIFL Finance Ltd         1.64           Redington Limited         1.58           Thermax Limited         1.57           Aart Industries Limited         1.57           Arat Industries Limited         1.57           Tata Communications Limited         1.49           Mahindra Logistics Limited         1.49           Kalpataru Power Transmission Limited         1.49           Kalpataru Power Transmission Limited         1.36           Sula Vineyards Limited         1.35           Archean Chemicals Limited         1.35           Archean Chemicals Limited         1.27           Gmm Pfaudler Limited         1.23           UTI Asset	Epack Durable Ltd	3.14
Karur Vysya Bank Limited         2.25           National Aluminium Company Limited         2.00           Exide Industries Limited         1.98           IDFC Limited         1.93           Fedral Bank Limited         1.81           RBL Bank Limited         1.80           Restaurant Brands Asia Limited         1.77           Glenmark Pharmaceuticals Limited         1.74           Mahindra N Mahindra Financial Services Limited         1.69           Computer Age Management Services Ltd         1.66           IIFL Finance Ltd         1.64           Redington Limited         1.57           Aart Industries Limited         1.57           Arat Industries Limited         1.57           Arat Industries Limited         1.49           Mahindra Logistics Limited         1.49           Kalpataru Power Transmission Limited         1.49           Kalpataru Power Transmission Limited         1.36           Sula Vineyards Limited         1.36           Sula Vineyards Limited         1.35           Archean Chemicals Limited         1.27           Gmm Pfaudler Limited         1.25           Mahanagar Gas Limited         1.23           UTI Asset Management Company Limited         1.23	Sterling And Wilson Solar Limited.	2.87
National Aluminium Company Limited 1.98  IDFC Limited 1.93  Fedral Bank Limited 1.81  RBL Bank Limited 1.80  Restaurant Brands Asia Limited 1.77  Glenmark Pharmaceuticals Limited 1.69  Computer Age Management Services Limited 1.66  IIFL Finance Ltd 1.64  Redington Limited 1.57  Aarti Industries Limited 1.59  Tata Communications Limited 1.50  Tata Communications Limited 1.49  Mahindra Logistics Limited 1.49  Kalpataru Power Transmission Limited 1.36  Sula Vineyards Limited 1.35  Archean Chemicals Limited 1.35  Can Fin Homes Ltd 1.27  Gmm Pfaudler Limited 1.25  Mphasis Limited 1.27  Gmm Pfaudler Limited 1.23  UTI Asset Management Company Limited 1.23  Nazara Technologies Ltd 1.21  CESC Limited 1.16  Mtar Technologies Ltd 1.17  Laurus Labs Limited 1.16  Mtar Technologies Limited 1.16  Mtar Technologies Limited 1.09  CEAT Limited 1.09  CEAT Limited 1.09  CEAT Limited 1.09  CEAT Limited 1.00  Jupiter Hospitals Limited 1.00	Cyient Limited	2.65
Exide Industries Limited 1.93 IDFC Limited 1.93 Fedral Bank Limited 1.81 RBL Bank Limited 1.80 Restaurant Brands Asia Limited 1.77 Glenmark Pharmaceuticals Limited 1.74 Mahindra N Mahindra Financial Services Limited 1.69 Computer Age Management Services Ltd 1.66 IIFL Finance Ltd 1.64 Redington Limited 1.58 Thermax Limited 1.57 Aarti Industries Limited 1.59 Tata Communications Limited 1.49 Mahindra Logistics Limited 1.49 Mahindra Logistics Limited 1.49 Kalpataru Power Transmission Limited 1.36 Sula Vineyards Limited 1.35 Archean Chemicals Limited 1.35 Can Fin Homes Ltd 1.27 Gmm Pfaudler Limited 1.25 Mphasis Limited 1.23 UTI Asset Management Company Limited 1.23 Nazara Technologies Ltd 1.21 CESC Limited 1.16 Mtar Technologies Ltd 1.17 Laurus Labs Limited 1.16 Supriya Lifescience Limited 1.16 Mtar Technologies Limited 1.17 Laurus Labs Limited 1.09 CEAT Limited 1.09 CEAT Limited 1.09 CEAT Limited 1.09 Gity Union Bank 1.06 Balrampur Chini Mills Limited 1.00 Indiamart Intermesh Ltd 1.00 Indiamart Intermesh Ltd 1.00 Indiamart Intermesh Ltd 1.00 Jupiter Hospitals Limited 1.00	Karur Vysya Bank Limited	2.25
IDFC Limited 1.81  RBL Bank Limited 1.80  Restaurant Brands Asia Limited 1.77  Glenmark Pharmaceuticals Limited 1.74  Mahindra N Mahindra Financial Services Limited 1.69  Computer Age Management Services Ltd 1.66  IIFL Finance Ltd 1.64  Redington Limited 1.57  Aarti Industries Limited 1.57  Aarti Industries Limited 1.55  Thermax Limited 1.55  Thata Communications Limited 1.49  Mahindra Logistics Limited 1.49  Mahindra Logistics Limited 1.49  Kalpataru Power Transmission Limited 1.38  Mahanagar Gas Limited 1.35  Sula Vineyards Limited 1.35  Can Fin Homes Ltd 1.27  Gmm Pfaudler Limited 1.25  Mphasis Limited 1.25  Mphasis Limited 1.23  UTI Asset Management Company Limited 1.23  Nazara Technologies Ltd 1.21  CESC Limited 1.20  Manappuram Finance Ltd 1.19  Equitas Small Finance Bank Ltd 1.17  Laurus Labs Limited 1.16  Supriya Lifescience Limited 1.16  Mara Technologies 1.11  Happiest Minds Technologies Limited 1.09  CEAT Limited 1.09  CEAT Limited 1.00  Balrampur Chini Mills Limited 1.00  Indiamart Intermesh Ltd 1.00  Indiamart Intermesh Ltd 1.00  Jupiter Hospitals Limited 0.98  Zensar Technologies Limited 1.00  Jupiter Hospitals Limited 0.98  Zensar Technologies Limited 0.98	National Aluminium Company Limited	2.00
Redar Bank Limited 1.80 Restaurant Brands Asia Limited 1.77 Glenmark Pharmaceuticals Limited 1.74 Mahindra N Mahindra Financial Services Limited 1.69 Computer Age Management Services Ltd 1.66 IIFL Finance Ltd 1.64 Redington Limited 1.57 Aarti Industries Limited 1.57 Aarti Industries Limited 1.55 Finolex Cables Limited 1.50 Tata Communications Limited 1.49 Mahindra Logistics Limited 1.49 Mahanagar Gas Limited 1.36 Sula Vineyards Limited 1.35 Archean Chemicals Limited 1.35 Can Fin Homes Ltd 1.27 Gmm Pfaudler Limited 1.25 Mphasis Limited 1.23 UTI Asset Management Company Limited 1.23 Nazara Technologies Ltd 1.21 CESC Limited 1.19 Equitas Small Finance Bank Ltd 1.17 Laurus Labs Limited 1.16 Supriya Lifescience Limited 1.16 Mtar Technologies 1.15 VA Tech Wabag Ltd 1.11 Happiest Minds Technologies Limited 1.09 CEAT Limited 1.09 CEAT Limited 1.00 Indiamart Intermesh Ltd 1.00 Indiamart Intermesh Ltd 1.00 Jupiter Hospitals Limited 0.98 Zensar Technologies Limited 1.00 Jupiter Hospitals Limited 0.98 Zensar Technologies Limited 1.00 Jupiter Hospitals Limited 0.98 Zensar Technologies Limited 0.98	Exide Industries Limited	1.98
RBL Bank Limited 1.77 Glenmark Pharmaceuticals Limited 1.74 Mahindra N Mahindra Financial Services Limited 1.69 Computer Age Management Services Ltd 1.66 IIFL Finance Ltd 1.58 Thermax Limited 1.57 Aarti Industries Limited 1.59 Tata Communications Limited 1.49 Mahindra Logistics Limited 1.49 Mahindra Logistics Limited 1.49 Kalpataru Power Transmission Limited 1.38 Mahanagar Gas Limited 1.38 Mahanagar Gas Limited 1.35 Can Fin Homes Ltd 1.27 Gmm Pfaudler Limited 1.25 Mphasis Limited 1.25 Mphasis Limited 1.25 Mphasis Limited 1.25 Mphasis Limited 1.27 Gmm Pfaudler Limited 1.23 UTI Asset Management Company Limited 1.23 Nazara Technologies Ltd 1.21 CESC Limited 1.19 Equitas Small Finance Bank Ltd 1.17 Laurus Labs Limited 1.16 Supriya Lifescience Limited 1.16 Mtar Technologies 1.15 VA Tech Wabag Ltd 1.11 Happiest Minds Technologies Limited 1.09 CEAT Limited 1.09 CIty Union Bank 1.06 Balrampur Chini Mills Limited 1.00 Indiamart Intermesh Ltd 1.00 Jupiter Hospitals Limited 0.98 Zensar Technologies Limited 1.00 Jupiter Hospitals Limited 0.98 Zensar Technologies Limited 0.98	IDFC Limited	1.93
Restaurant Brands Asia Limited 1.77 Glenmark Pharmaceuticals Limited 1.74 Mahindra N Mahindra Financial Services Limited 1.69 Computer Age Management Services Ltd 1.66 IIFL Finance Ltd 1.64 Redington Limited 1.58 Thermax Limited 1.57 Aarti Industries Limited 1.51 Finolex Cables Limited 1.50 Tata Communications Limited 1.49 Mahindra Logistics Limited 1.49 Kalpataru Power Transmission Limited 1.405 NHPC Limited 1.38 Mahanagar Gas Limited 1.36 Sula Vineyards Limited 1.35 Can Fin Homes Ltd 1.27 Gmm Pfaudler Limited 1.25 Mphasis Limited 1.25 Mphasis Limited 1.23 UTI Asset Management Company Limited 1.23 Nazara Technologies Ltd 1.21 CESC Limited 1.19 Equitas Small Finance Bank Ltd 1.17 Laurus Labs Limited 1.16 Supriya Lifescience Limited 1.16 Supriya Lifescience Limited 1.109 CEAT Limited 1.09 CEAT Limited 1.09 CIty Union Bank 1.06 Balrampur Chini Mills Limited 1.003 Iristsource Solutions Limited 1.003 Firstsource Solutions Limited 1.003 Firstsource Solutions Limited 1.003 Firstsource Solutions Limited 0.98 Zensar Technologies Limited 0.98	Fedral Bank Limited	1.81
Glenmark Pharmaceuticals Limited 1.74 Mahindra N Mahindra Financial Services Limited 1.69 Computer Age Management Services Ltd 1.66 IIFL Finance Ltd 1.64 Redington Limited 1.58 Thermax Limited 1.57 Aarti Industries Limited 1.51 Finolex Cables Limited 1.50 Tata Communications Limited 1.49 Mahindra Logistics Limited 1.49 Kalpataru Power Transmission Limited 1.38 Mahanagar Gas Limited 1.35 Sula Vineyards Limited 1.35 Archean Chemicals Limited 1.35 Can Fin Homes Ltd 1.27 Gmm Pfaudler Limited 1.25 Mphasis Limited 1.23 UTI Asset Management Company Limited 1.23 Nazara Technologies Ltd 1.21 CESC Limited 1.20 Manappuram Finance Bank Ltd 1.17 Laurus Labs Limited 1.16 Supriya Lifescience Limited 1.16 Mtar Technologies 1.15 VA Tech Wabag Ltd 1.11 Happiest Minds Technologies Limited 1.09 CEAT Limited 1.09 CEAT Limited 1.00 Indiamart Intermesh Ltd 1.00 Indiamart Intermesh Ltd 1.00 Jupiter Hospitals Limited 1.003 Firstsource Solutions Limited 1.003 Firstsource Solutions Limited 0.98 Zensar Technologies Limited 0.98	RBL Bank Limited	1.80
Mahindra N Mahindra Financial Services Limited1.69Computer Age Management Services Ltd1.66IIFL Finance Ltd1.64Redington Limited1.58Thermax Limited1.57Aarti Industries Limited1.51Finolex Cables Limited1.50Tata Communications Limited1.49Mahindra Logistics Limited1.49Kalpataru Power Transmission Limited1.36NHPC Limited1.38Mahanagar Gas Limited1.35Sula Vineyards Limited1.35Archean Chemicals Limited1.27Gmm Pfaudler Limited1.25Mphasis Limited1.23UTI Asset Management Company Limited1.23Nazara Technologies Ltd1.21CESC Limited1.20Manappuram Finance Ltd1.19Equitas Small Finance Bank Ltd1.17Laurus Labs Limited1.16Mtar Technologies1.15VA Tech Wabag Ltd1.13Happiest Minds Technologies Limited1.09CEAT Limited1.09CEAT Limited1.06Balrampur Chini Mills Limited1.06Updater Services Ltd1.00Indiamart Intermesh Ltd1.00Jupiter Hospitals Limited0.98Zensar Technologies Limited0.98Zensar Technologies Limited0.98	Restaurant Brands Asia Limited	1.77
Computer Age Management Services Ltd  IIFL Finance Ltd  Redington Limited  1.58  Thermax Limited  1.57  Aarti Industries Limited.  1.50  Tata Communications Limited  Mahindra Logistics Limited  1.49  Mahindra Logistics Limited  1.49  Kalpataru Power Transmission Limited  Mahanagar Gas Limited  1.36  Sula Vineyards Limited  1.35  Can Fin Homes Ltd  1.27  Grmm Pfaudler Limited  1.23  UTI Asset Management Company Limited  Manappuram Finance Ltd  1.21  CESC Limited  1.22  Manappuram Finance Bank Ltd  1.17  Laurus Labs Limited  1.16  Mutar Technologies  VA Tech Wabag Ltd  1.17  Laurus Labs Limited  1.09  CEAT Limited  1.00  Indiamart Intermesh Ltd  1.00  Jupiter Hospitals Limited  1.00  Jupiter Hospitals Limited  1.00  Jessar Technologies Limited  1.00  Jessar Technologies Limited  1.00  Jupiter Hospitals Limited  0.98  Zensar Technologies Limited  0.98	Glenmark Pharmaceuticals Limited	1.74
IIFL Finance Ltd         1.64           Redington Limited         1.58           Thermax Limited         1.57           Aarti Industries Limited         1.51           Finolex Cables Limited         1.59           Tata Communications Limited         1.49           Mahindra Logistics Limited         1.49           Kalpataru Power Transmission Limited         1.405           NHPC Limited         1.38           Mahanagar Gas Limited         1.36           Sula Vineyards Limited         1.35           Archean Chemicals Limited         1.27           Grmr Pfaudler Limited         1.27           Grmr Pfaudler Limited         1.23           UTI Asset Management Company Limited         1.23           UTI Asset Management Company Limited         1.23           Nazara Technologies Ltd         1.21           CESC Limited         1.20           Manappuram Finance Ltd         1.19           Equitas Small Finance Bank Ltd         1.17           Laurus Labs Limited         1.16           Supriya Lifescience Limited         1.16           Mtar Technologies         1.15           VA Tech Wabag Ltd         1.13           Happiest Minds Technologies Limited         1.06	Mahindra N Mahindra Financial Services Limited	1.69
Redington Limited 1.57  Thermax Limited 1.57  Aarti Industries Limited. 1.51  Finolex Cables Limited 1.50  Tata Communications Limited 1.49  Mahindra Logistics Limited 1.49  Kalpataru Power Transmission Limited 1.405  NHPC Limited 1.38  Mahanagar Gas Limited 1.36  Sula Vineyards Limited 1.35  Archean Chemicals Limited 1.35  Can Fin Homes Ltd 1.27  Gmm Pfaudler Limited 1.25  Mphasis Limited 1.23  UTI Asset Management Company Limited 1.23  Nazara Technologies Ltd 1.21  CESC Limited 1.20  Manappuram Finance Ltd 1.19  Equitas Small Finance Bank Ltd 1.17  Laurus Labs Limited 1.16  Supriya Lifescience Limited 1.16  Mtar Technologies 1.115  VA Tech Wabag Ltd 1.13  Happiest Minds Technologies Limited 1.09  CEAT Limited 1.09  CIty Union Bank 1.06  Balrampur Chini Mills Limited 1.06  Updater Services Ltd 1.00  Indiamart Intermesh Ltd 1.00  Jupiter Hospitals Limited 0.98  Zensar Technologies Limited 0.98	Computer Age Management Services Ltd	1.66
Thermax Limited 1.57 Aarti Industries Limited. 1.51 Finolex Cables Limited 1.50 Tata Communications Limited 1.49 Mahindra Logistics Limited 1.49 Kalpataru Power Transmission Limited 1.405 NHPC Limited 1.38 Mahanagar Gas Limited 1.36 Sula Vineyards Limited 1.35 Archean Chemicals Limited 1.27 Gmm Pfaudler Limited 1.25 Mphasis Limited 1.25 Mphasis Limited 1.23 UTI Asset Management Company Limited 1.23 Nazara Technologies Ltd 1.21 CESC Limited 1.20 Manappuram Finance Ltd 1.19 Equitas Small Finance Bank Ltd 1.17 Laurus Labs Limited 1.16 Supriya Lifescience Limited 1.16 Supriya Lifescience Limited 1.09 CEAT Limited 1.09 CEAT Limited 1.00 Indiamart Intermesh Ltd 1.00 Indiamart Intermesh Ltd 1.00 Jupiter Hospitals Limited 0.98 Zensar Technologies Limited 1.009	IIFL Finance Ltd	1.64
Aarti Industries Limited 1.50 Finolex Cables Limited 1.50 Tata Communications Limited 1.49 Mahindra Logistics Limited 1.49 Kalpataru Power Transmission Limited 1.405 NHPC Limited 1.38 Mahanagar Gas Limited 1.36 Sula Vineyards Limited 1.35 Archean Chemicals Limited 1.35 Can Fin Homes Ltd 1.27 Gmm Pfaudler Limited 1.25 Mphasis Limited 1.23 UTI Asset Management Company Limited 1.23 Nazara Technologies Ltd 1.21 CESC Limited 1.20 Manappuram Finance Ltd 1.19 Equitas Small Finance Bank Ltd 1.17 Laurus Labs Limited 1.16 Supriya Lifescience Limited 1.16 Mtar Technologies 1.15 VA Tech Wabag Ltd 1.11 Happiest Minds Technologies Limited 1.09 CEAT Limited 1.09 CIty Union Bank 1.06 Balrampur Chini Mills Limited 1.00 Indiamart Intermesh Ltd 1.00 Jupiter Hospitals Limited 0.98 Zensar Technologies Limited 0.98	Redington Limited	1.58
Finolex Cables Limited  Tata Communications Limited  Mahindra Logistics Limited  1.49  Kalpataru Power Transmission Limited  NHPC Limited  Mahanagar Gas Limited  1.36  Sula Vineyards Limited  1.35  Archean Chemicals Limited  1.27  Gmm Pfaudler Limited  1.23  UTI Asset Management Company Limited  1.23  Nazara Technologies Ltd  1.21  CESC Limited  1.20  Manappuram Finance Ltd  1.19  Equitas Small Finance Bank Ltd  1.17  Laurus Labs Limited  1.16  Supriya Lifescience Limited  1.16  Mar Technologies  1.15  VA Tech Wabag Ltd  1.19  CEAT Limited  1.09  CEAT Limited  1.00  Indiamart Intermesh Ltd  1.003  Firstsource Solutions Limited  1.003  Firstsource Solutions Limited  0.98  Zensar Technologies Limited  0.98  Zensar Technologies Limited  0.98	Thermax Limited	1.57
Tata Communications Limited  Mahindra Logistics Limited  1.49  Kalpataru Power Transmission Limited  NHPC Limited  1.38  Mahanagar Gas Limited  1.36  Sula Vineyards Limited  1.35  Archean Chemicals Limited  1.27  Gmm Pfaudler Limited  1.23  UTI Asset Management Company Limited  1.23  Nazara Technologies Ltd  1.21  CESC Limited  1.20  Manappuram Finance Ltd  1.19  Equitas Small Finance Bank Ltd  1.17  Laurus Labs Limited  1.16  Supriya Lifescience Limited  1.16  Mtar Technologies  1.15  VA Tech Wabag Ltd  1.10  CEAT Limited  1.00  GEAT Limited  1.00  Indiamart Intermesh Ltd  1.00  Jupiter Hospitals Limited  0.98  Zensar Technologies Limited  0.98  Zensar Technologies Limited  0.98	Aarti Industries Limited.	1.51
Mahindra Logistics Limited         1.49           Kalpataru Power Transmission Limited         1.405           NHPC Limited         1.38           Mahanagar Gas Limited         1.36           Sula Vineyards Limited         1.35           Archean Chemicals Limited         1.27           Gmm Pfaudler Limited         1.25           Mphasis Limited         1.23           UTI Asset Management Company Limited         1.23           Nazara Technologies Ltd         1.21           CESC Limited         1.20           Manappuram Finance Ltd         1.19           Equitas Small Finance Bank Ltd         1.17           Laurus Labs Limited         1.16           Supriya Lifescience Limited         1.16           Mtar Technologies         1.15           VA Tech Wabag Ltd         1.13           Happiest Minds Technologies Limited         1.09           CEAT Limited         1.09           CIty Union Bank         1.06           Balrampur Chini Mills Limited         1.06           Updater Services Ltd         1.00           Indiamart Intermesh Ltd         1.00           Jupiter Hospitals Limited         0.98           Zensar Technologies Limited         0.98 </td <td>Finolex Cables Limited</td> <td>1.50</td>	Finolex Cables Limited	1.50
NHPC Limited 1.38  Mahanagar Gas Limited 1.36  Sula Vineyards Limited 1.35  Archean Chemicals Limited 1.35  Can Fin Homes Ltd 1.27  Gmm Pfaudler Limited 1.23  Myhasis Limited 1.23  UTI Asset Management Company Limited 1.23  Nazara Technologies Ltd 1.21  CESC Limited 1.20  Manappuram Finance Ltd 1.19  Equitas Small Finance Bank Ltd 1.17  Laurus Labs Limited 1.16  Supriya Lifescience Limited 1.16  Mtar Technologies 1.15  VA Tech Wabag Ltd 1.13  Happiest Minds Technologies Limited 1.09  CEAT Limited 1.09  CEAT Limited 1.06  Balrampur Chini Mills Limited 1.06  Updater Services Ltd 1.00  Indiamart Intermesh Ltd 1.003  Firstsource Solutions Limited 0.98  Zensar Technologies Limited 0.98  Zensar Technologies Limited 0.98	Tata Communications Limited	1.49
NHPC Limited         1.38           Mahanagar Gas Limited         1.35           Sula Vineyards Limited         1.35           Archean Chemicals Limited         1.27           Gmm Pfaudler Limited         1.25           Mphasis Limited         1.23           UTI Asset Management Company Limited         1.23           Nazara Technologies Ltd         1.21           CESC Limited         1.20           Manappuram Finance Ltd         1.19           Equitas Small Finance Bank Ltd         1.17           Laurus Labs Limited         1.16           Supriya Lifescience Limited         1.16           Mtar Technologies         1.15           VA Tech Wabag Ltd         1.13           Happiest Minds Technologies Limited         1.09           CEAT Limited         1.09           City Union Bank         1.06           Balrampur Chini Mills Limited         1.06           Updater Services Ltd         1.00           Indiamart Intermesh Ltd         1.003           Firstsource Solutions Limited         0.98           Zensar Technologies Limited         0.98	Mahindra Logistics Limited	1.49
Mahanagar Gas Limited         1.36           Sula Vineyards Limited         1.35           Archean Chemicals Limited         1.27           Can Fin Homes Ltd         1.27           Grmm Pfaudler Limited         1.25           Mphasis Limited         1.23           UTI Asset Management Company Limited         1.23           Nazara Technologies Ltd         1.21           CESC Limited         1.20           Manappuram Finance Ltd         1.19           Equitas Small Finance Bank Ltd         1.17           Laurus Labs Limited         1.16           Supriya Lifescience Limited         1.16           Mtar Technologies         1.15           VA Tech Wabag Ltd         1.13           Happiest Minds Technologies Limited         1.09           CEAT Limited         1.09           City Union Bank         1.06           Balrampur Chini Mills Limited         1.06           Updater Services Ltd         1.00           Indiamart Intermesh Ltd         1.003           Firstsource Solutions Limited         0.98           Zensar Technologies Limited         0.98		1.405
Sula Vineyards Limited         1.35           Archean Chemicals Limited         1.35           Can Fin Homes Ltd         1.27           Gmm Pfaudler Limited         1.25           Mphasis Limited         1.23           UTI Asset Management Company Limited         1.23           Nazara Technologies Ltd         1.21           CESC Limited         1.20           Manappuram Finance Ltd         1.19           Equitas Small Finance Bank Ltd         1.17           Laurus Labs Limited         1.16           Supriya Lifescience Limited         1.16           Mtar Technologies         1.15           VA Tech Wabag Ltd         1.13           Happiest Minds Technologies Limited         1.09           CEAT Limited         1.09           City Union Bank         1.06           Balrampur Chini Mills Limited         1.06           Updater Services Ltd         1.00           Indiamart Intermesh Ltd         1.003           Firstsource Solutions Limited         0.98           Zensar Technologies Limited         0.98	NHPC Limited	1.38
Sula Vineyards Limited         1.35           Archean Chemicals Limited         1.35           Can Fin Homes Ltd         1.27           Gmm Pfaudler Limited         1.25           Mphasis Limited         1.23           UTI Asset Management Company Limited         1.23           Nazara Technologies Ltd         1.21           CESC Limited         1.20           Manappuram Finance Ltd         1.19           Equitas Small Finance Bank Ltd         1.17           Laurus Labs Limited         1.16           Supriya Lifescience Limited         1.16           Mtar Technologies         1.15           VA Tech Wabag Ltd         1.13           Happiest Minds Technologies Limited         1.09           CEAT Limited         1.09           City Union Bank         1.06           Balrampur Chini Mills Limited         1.06           Updater Services Ltd         1.00           Indiamart Intermesh Ltd         1.003           Firstsource Solutions Limited         0.98           Zensar Technologies Limited         0.98	Mahanagar Gas Limited	1.36
Can Fin Homes Ltd         1.27           Gmm Pfaudler Limited         1.25           Mphasis Limited         1.23           UTI Asset Management Company Limited         1.23           Nazara Technologies Ltd         1.21           CESC Limited         1.20           Manappuram Finance Ltd         1.19           Equitas Small Finance Bank Ltd         1.17           Laurus Labs Limited         1.16           Supriya Lifescience Limited         1.16           Mtar Technologies         1.15           VA Tech Wabag Ltd         1.13           Happiest Minds Technologies Limited         1.09           CEAT Limited         1.09           City Union Bank         1.06           Balrampur Chini Mills Limited         1.06           Updater Services Ltd         1.00           Indiamart Intermesh Ltd         1.003           Firstsource Solutions Limited         0.98           Zensar Technologies Limited         0.98	Sula Vineyards Limited	1.35
Gmm Pfaudler Limited         1.25           Mphasis Limited         1.23           UTI Asset Management Company Limited         1.23           Nazara Technologies Ltd         1.21           CESC Limited         1.20           Manappuram Finance Ltd         1.19           Equitas Small Finance Bank Ltd         1.17           Laurus Labs Limited         1.16           Supriya Lifescience Limited         1.16           Mtar Technologies         1.15           VA Tech Wabag Ltd         1.13           Happiest Minds Technologies Limited         1.09           CEAT Limited         1.09           City Union Bank         1.06           Balrampur Chini Mills Limited         1.06           Updater Services Ltd         1.00           Indiamart Intermesh Ltd         1.003           Firstsource Solutions Limited         0.98           Zensar Technologies Limited         0.98	Archean Chemicals Limited	1.35
Mphasis Limited         1.23           UTI Asset Management Company Limited         1.23           Nazara Technologies Ltd         1.20           ESC Limited         1.20           Manappuram Finance Ltd         1.19           Equitas Small Finance Bank Ltd         1.17           Laurus Labs Limited         1.16           Supriya Lifescience Limited         1.15           Mtar Technologies         1.15           VA Tech Wabag Ltd         1.13           Happiest Minds Technologies Limited         1.09           CEAT Limited         1.09           City Union Bank         1.06           Balrampur Chini Mills Limited         1.06           Updater Services Ltd         1.00           Indiamart Intermesh Ltd         1.003           Firstsource Solutions Limited         0.98           Zensar Technologies Limited         0.98	Can Fin Homes Ltd	1.27
UTI Asset Management Company Limited         1.23           Nazara Technologies Ltd         1.21           CESC Limited         1.20           Manappuram Finance Ltd         1.19           Equitas Small Finance Bank Ltd         1.17           Laurus Labs Limited         1.16           Supriya Lifescience Limited         1.15           Mtar Technologies         1.15           VA Tech Wabag Ltd         1.13           Happiest Minds Technologies Limited         1.09           CEAT Limited         1.09           City Union Bank         1.06           Balrampur Chini Mills Limited         1.06           Updater Services Ltd         1.00           Indiamart Intermesh Ltd         1.003           Firstsource Solutions Limited         1.00           Jupiter Hospitals Limited         0.98           Zensar Technologies Limited         0.98	Gmm Pfaudler Limited	1.25
UTI Asset Management Company Limited         1.23           Nazara Technologies Ltd         1.21           CESC Limited         1.20           Manappuram Finance Ltd         1.19           Equitas Small Finance Bank Ltd         1.17           Laurus Labs Limited         1.16           Supriya Lifescience Limited         1.15           Mtar Technologies         1.15           VA Tech Wabag Ltd         1.13           Happiest Minds Technologies Limited         1.09           CEAT Limited         1.09           City Union Bank         1.06           Balrampur Chini Mills Limited         1.06           Updater Services Ltd         1.00           Indiamart Intermesh Ltd         1.003           Firstsource Solutions Limited         1.00           Jupiter Hospitals Limited         0.98           Zensar Technologies Limited         0.98	Mphasis Limited	1.23
CESC Limited         1.20           Manappuram Finance Ltd         1.19           Equitas Small Finance Bank Ltd         1.17           Laurus Labs Limited         1.16           Supriya Lifescience Limited         1.15           Mtar Technologies         1.15           VA Tech Wabag Ltd         1.13           Happiest Minds Technologies Limited         1.09           CEAT Limited         1.09           City Union Bank         1.06           Balrampur Chini Mills Limited         1.06           Updater Services Ltd         1.00           Indiamart Intermesh Ltd         1.00           Firstsource Solutions Limited         1.00           Jupiter Hospitals Limited         0.98           Zensar Technologies Limited         0.98	·	1.23
CESC Limited         1.20           Manappuram Finance Ltd         1.19           Equitas Small Finance Bank Ltd         1.17           Laurus Labs Limited         1.16           Supriya Lifescience Limited         1.15           Mtar Technologies         1.15           VA Tech Wabag Ltd         1.13           Happiest Minds Technologies Limited         1.09           CEAT Limited         1.09           City Union Bank         1.06           Balrampur Chini Mills Limited         1.06           Updater Services Ltd         1.00           Indiamart Intermesh Ltd         1.003           Firstsource Solutions Limited         1.00           Jupiter Hospitals Limited         0.98           Zensar Technologies Limited         0.98	Nazara Technologies Ltd	1.21
Equitas Small Finance Bank Ltd         1.17           Laurus Labs Limited         1.16           Supriya Lifescience Limited         1.15           Mtar Technologies         1.15           VA Tech Wabag Ltd         1.13           Happiest Minds Technologies Limited         1.09           CEAT Limited         1.09           City Union Bank         1.06           Balrampur Chini Mills Limited         1.06           Updater Services Ltd         1.00           Indiamart Intermesh Ltd         1.003           Firstsource Solutions Limited         1.00           Jupiter Hospitals Limited         0.98           Zensar Technologies Limited         0.98	-	1.20
Equitas Small Finance Bank Ltd         1.17           Laurus Labs Limited         1.16           Supriya Lifescience Limited         1.15           Mtar Technologies         1.15           VA Tech Wabag Ltd         1.13           Happiest Minds Technologies Limited         1.09           CEAT Limited         1.09           City Union Bank         1.06           Balrampur Chini Mills Limited         1.06           Updater Services Ltd         1.00           Indiamart Intermesh Ltd         1.003           Firstsource Solutions Limited         1.00           Jupiter Hospitals Limited         0.98           Zensar Technologies Limited         0.98	Manappuram Finance Ltd	1.19
Supriya Lifescience Limited         1.16           Mtar Technologies         1.15           VA Tech Wabag Ltd         1.13           Happiest Minds Technologies Limited         1.09           CEAT Limited         1.09           City Union Bank         1.06           Balrampur Chini Mills Limited         1.06           Updater Services Ltd         1.00           Indiamart Intermesh Ltd         1.003           Firstsource Solutions Limited         1.00           Jupiter Hospitals Limited         0.98           Zensar Technologies Limited         0.98		1.17
Mtar Technologies         1.15           VA Tech Wabag Ltd         1.13           Happiest Minds Technologies Limited         1.09           CEAT Limited         1.06           Gity Union Bank         1.06           Balrampur Chini Mills Limited         1.06           Updater Services Ltd         1.00           Indiamart Intermesh Ltd         1.003           Firstsource Solutions Limited         1.00           Jupiter Hospitals Limited         0.98           Zensar Technologies Limited         0.98	Laurus Labs Limited	1.16
VA Tech Wabag Ltd         1.13           Happiest Minds Technologies Limited         1.09           CEAT Limited         1.06           City Union Bank         1.06           Balrampur Chini Mills Limited         1.06           Updater Services Ltd         1.00           Indiamart Intermesh Ltd         1.003           Firstsource Solutions Limited         1.00           Jupiter Hospitals Limited         0.98           Zensar Technologies Limited         0.98	Supriya Lifescience Limited	1.16
VA Tech Wabag Ltd         1.13           Happiest Minds Technologies Limited         1.09           CEAT Limited         1.06           City Union Bank         1.06           Balrampur Chini Mills Limited         1.06           Updater Services Ltd         1.00           Indiamart Intermesh Ltd         1.003           Firstsource Solutions Limited         1.00           Jupiter Hospitals Limited         0.98           Zensar Technologies Limited         0.98		1.15
Happiest Minds Technologies Limited         1.09           CEAT Limited         1.09           City Union Bank         1.06           Balrampur Chini Mills Limited         1.06           Updater Services Ltd         1.00           Indiamart Intermesh Ltd         1.003           Firstsource Solutions Limited         1.00           Jupiter Hospitals Limited         0.98           Zensar Technologies Limited         0.98		1.13
CEAT Limited         1.09           City Union Bank         1.06           Balrampur Chini Mills Limited         1.06           Updater Services Ltd         1.00           Indiamart Intermesh Ltd         1.003           Firstsource Solutions Limited         1.00           Jupiter Hospitals Limited         0.98           Zensar Technologies Limited         0.98	-	
City Union Bank 1.06 Balrampur Chini Mills Limited 1.06 Updater Services Ltd 1.00 Indiamart Intermesh Ltd 1.003 Firstsource Solutions Limited 1.00 Jupiter Hospitals Limited 0.98 Zensar Technologies Limited. 0.98		
Balrampur Chini Mills Limited 1.06 Updater Services Ltd 1.00 Indiamart Intermesh Ltd 1.003 Firstsource Solutions Limited 1.00 Jupiter Hospitals Limited 0.98 Zensar Technologies Limited. 0.98		
Updater Services Ltd         1.00           Indiamart Intermesh Ltd         1.003           Firstsource Solutions Limited         1.00           Jupiter Hospitals Limited         0.98           Zensar Technologies Limited.         0.98	,	
Indiamart Intermesh Ltd 1.003 Firstsource Solutions Limited 1.00 Jupiter Hospitals Limited 0.98 Zensar Technologies Limited. 0.98	·	
Firstsource Solutions Limited 1.00  Jupiter Hospitals Limited 0.98  Zensar Technologies Limited. 0.98		
Jupiter Hospitals Limited     0.98       Zensar Technologies Limited.     0.98		
Zensar Technologies Limited. 0.98		
PVR Limited 0.96	PVR Limited	0.96

NMDC Limited	0.96
EPL Limited	0.96
Jubilant Ingrevia Ltd	0.94
Steel STRIPS Wheels Limited	0.93
Crompton Greaves Consumer Electricals Limited	0.92
Nuvoco Vistas Corporation Ltd	0.92
Aavas Financiers Limited	0.92
J.K. Lakshmi Cement Limited	0.91
PNB Housing Finance Limited.	0.91
Natco Pharma Limited	0.88
Graphite India Limited	0.84
Avalon Technologies Limited	0.82
Gandhar Oil Refinery (India) Limited	0.81
Sun Tv Network Limited	0.64
Dcb Bank Limited	0.61
VIP Industries Limited	0.55
MMI, Deposits, CBLO & Others	10.8
Mirae Asset Nifty Financial Services ETF	6.82
TREP-01 Feb 2024	5.35
ICICI Peudential FTF IT	2.25
Cash & Cash Equivalent	-3.56
ESG Fund	3.50
Equity	87.3
Epack Durable Ltd	5.67
Medi Assist Healthcare Services Ltd	5.41
Reliance Industries Limited	5.38
	5.20
Infosys Limited Pricol Limited	5.16
HDFC Bank Limited	4.63
ICICI Bank Limited	4.43
Axis Bank Limited	3.45
Kotak Mahindra Bank Limited	3.32
	2.65
HCL Technologies Limited  Bharti Airtel Limited	2.60
Tata Motors Limited	2.44
NHPC Limited	2.44
State Bank Of India	
Hindustan Unilever Limited	2.16
	2.02 1.93
Tata Consultancy Services Limited	
Bajaj Auto Limited	1.91
Bajaj Finance Limited	1.52
Dabur India Limited Sun Pharmaceuticals Industries Limited	1.42
	1.34
NTPC Limited	1.33
Asian Paints Limited	1.23
Interglobe Aviation Limited	1.20
Ltimindtree Limited	1.14
Tata Power Company Limited	0.89
Dr Reddy Laboratories	0.82
Ultratech Cement Limited	0.82
Larsen And Toubro Limited	0.75
	0.75
Titan Company Limited	
Godrej Consumer Products Limited	
Godrej Consumer Products Limited Tech Mahindra Limited	
Godrej Consumer Products Limited	0.70
Godrej Consumer Products Limited Tech Mahindra Limited	0.70 0.68
Godrej Consumer Products Limited Tech Mahindra Limited Power Grid Corporation Of India Limited	0.70 0.68 0.67
Godrej Consumer Products Limited Tech Mahindra Limited Power Grid Corporation Of India Limited Nestle India Limited	0.70 0.68 0.67 0.66
Godrej Consumer Products Limited Tech Mahindra Limited Power Grid Corporation Of India Limited Nestle India Limited Shriram Transport Finance Company Limited	0.71 0.70 0.68 0.67 0.66 0.65

GAIL (India) Limited  Zomato Limited	
Zomato Limited	0.64
Lorrato Lirritoa	0.58
Marico Limited	0.57
SBI Life Insurance Company Limited	0.57
Divis Laboratories Limited	0.52
HDFC Standard Life Insurance Company Limited	0.50
Wipro Limited	0.50
ICICI Prudential Life Insurance Company Limited	0.47
Tata Steel Limited	0.44
Eicher Motors Limited	0.41
PI Industries Limited	0.39
Cipla Limited Fv 2	0.36
Bosch Limited	0.32
Ambuja Cements Limited	0.30
Muthoot Finance Limited	0.28
Siemens Limited	0.28
Maruti Suzuki India Limited	0.27
Hindalco Industries Limited	0.23
Samvardhana Motherson International Ltd	0.18
SRF Limited	0.16
Tata Consumer Products Ltd	0.15
MMI, Deposits, CBLO & Others	12.67
TREP-01 Feb 2024	10.10
ICICI Peudential ETF It	1.55
Nippon India ETF PSU Bank Bee	0.56
Cash & Cash Equivalent	0.46
Platinum Premier Fund	
MMI, Deposits, CBLO & Others	100.00
TREP-01 Feb 2024 Cash & Cash Equivalent	95.45 4.55
Platinum Advantage Fund	
MMI, Deposits, CBLO & Others	400.00
	100.00
Cash & Cash Equivalent TREP-01 Feb 2024	51.06 48.94
Cash & Cash Equivalent TREP-01 Feb 2024	51.06
Cash & Cash Equivalent TREP-01 Feb 2024 Titanium 1 Fund	51.06 48.94
Cash & Cash Equivalent TREP-01 Feb 2024  Titanium 1 Fund  MMI, Deposits, CBLO & Others	51.06 48.94 100.00
Cash & Cash Equivalent TREP-01 Feb 2024 Titanium 1 Fund	51.06 48.94
Cash & Cash Equivalent TREP-01 Feb 2024  Titanium 1 Fund  MMI, Deposits, CBLO & Others	51.06 48.94 100.00
Cash & Cash Equivalent TREP-01 Feb 2024  Titanium 1 Fund  MMI, Deposits, CBLO & Others Cash & Cash Equivalent	51.06 48.94 100.00
Cash & Cash Equivalent TREP-01 Feb 2024  Titanium 1 Fund  MMI, Deposits, CBLO & Others  Cash & Cash Equivalent  Foresight Fund - FP	51.06 48.94 100.00
Cash & Cash Equivalent TREP-01 Feb 2024  Titanium 1 Fund  MMI, Deposits, CBLO & Others  Cash & Cash Equivalent  Foresight Fund - FP  MMI, Deposits, CBLO & Others	51.06 48.94 100.00 100.00
Cash & Cash Equivalent TREP-01 Feb 2024  Titanium 1 Fund  MMI, Deposits, CBLO & Others  Cash & Cash Equivalent  Foresight Fund - FP  MMI, Deposits, CBLO & Others  Cash & Cash Equivalent  Pension Nourish Fund	51.06 48.94 100.00 100.00
Cash & Cash Equivalent TREP-01 Feb 2024  Titanium 1 Fund  MMI, Deposits, CBLO & Others  Cash & Cash Equivalent  Foresight Fund - FP  MMI, Deposits, CBLO & Others  Cash & Cash Equivalent	51.06 48.94 100.00 100.00
Cash & Cash Equivalent TREP-01 Feb 2024  Titanium 1 Fund  MMI, Deposits, CBLO & Others  Cash & Cash Equivalent  Foresight Fund - FP  MMI, Deposits, CBLO & Others  Cash & Cash Equivalent  Pension Nourish Fund  Government Securities 7.26% GOI 2032 (MD 22/08/2032) 6.99% GOI 2051 (MD 15/12/2051)	51.06 48.94 100.00 100.00 100.00 43.90 12.87 11.01
Cash & Cash Equivalent TREP-01 Feb 2024  Titanium 1 Fund  MMI, Deposits, CBLO & Others  Cash & Cash Equivalent  Foresight Fund - FP  MMI, Deposits, CBLO & Others  Cash & Cash Equivalent  Pension Nourish Fund  Government Securities 7.26% GOI 2032 (MD 22/08/2032) 6.99% GOI 2051 (MD 15/12/2051) 6.54% GOI 2032 (MD 17/01/2032)	51.06 48.94 100.00 100.00 100.00 12.87 11.01 8.21
Cash & Cash Equivalent TREP-01 Feb 2024  Titanium 1 Fund  MMI, Deposits, CBLO & Others  Cash & Cash Equivalent  Foresight Fund - FP  MMI, Deposits, CBLO & Others  Cash & Cash Equivalent  Pension Nourish Fund  Government Securities 7.26% GOI 2032 (MD 22/08/2032) 6.99% GOI 2051 (MD 15/12/2051)	51.06 48.94 100.00 100.00 100.00 43.90 12.87 11.01
Cash & Cash Equivalent TREP-01 Feb 2024  Titanium 1 Fund  MMI, Deposits, CBLO & Others  Cash & Cash Equivalent  Foresight Fund - FP  MMI, Deposits, CBLO & Others  Cash & Cash Equivalent  Pension Nourish Fund  Government Securities  7.26% G01 2032 (MD 22/08/2032) 6.99% G01 2051 (MD 15/12/2051) 6.54% G01 2032 (MD 17/01/2032) 7.54% G01 2036 (MD 23/05/2036) 8.30% G01 2040 (MD 02/07/2040) 7.40% G01 2062 (MD 19/09/2062)	100.00 100.00 100.00 100.00 43.90 12.87 11.01 8.21 4.37 3.14
Cash & Cash Equivalent TREP-01 Feb 2024  Titanium 1 Fund  MMI, Deposits, CBLO & Others  Cash & Cash Equivalent  Foresight Fund - FP  MMI, Deposits, CBLO & Others  Cash & Cash Equivalent  Pension Nourish Fund  Government Securities  7.26% GOI 2032 (MD 22/08/2032) 6.99% GOI 2051 (MD 15/12/2051) 6.54% GOI 2032 (MD 17/01/2032) 7.54% GOI 2036 (MD 23/05/2036) 8.30% GOI 2040 (MD 02/07/2040) 7.40% GOI 2062 (MD 19/09/2062) 7.30% GOI 2053 (MD 19/06/2053)	100.00 100.00 100.00 100.00 43.90 12.87 11.01 8.21 4.37 3.14 1.45 1.43
Cash & Cash Equivalent TREP-01 Feb 2024  Titanium 1 Fund  MMI, Deposits, CBLO & Others  Cash & Cash Equivalent  Foresight Fund - FP  MMI, Deposits, CBLO & Others  Cash & Cash Equivalent  Pension Nourish Fund  Government Securities  7.26% G01 2032 (MD 22/08/2032) 6.99% G01 2031 (MD 15/12/2051) 6.54% G01 2032 (MD 23/05/2036) 8.30% G01 2040 (MD 02/07/2040) 7.40% G01 2036 (MD 19/09/2062) 7.30% G01 2053 (MD 19/06/2053) 7.18% G01 2037 (MD 24/07/2037)	100.00 100.00 100.00 100.00 43.90 12.87 11.01 8.21 4.37 3.14 1.45 1.43
Cash & Cash Equivalent TREP-01 Feb 2024  Titanium 1 Fund  MMI, Deposits, CBLO & Others  Cash & Cash Equivalent  Foresight Fund - FP  MMI, Deposits, CBLO & Others  Cash & Cash Equivalent  Pension Nourish Fund  Government Securities  7.26% G01 2032 (MD 22/08/2032) 6.99% G01 2051 (MD 15/12/2051) 6.54% G01 2032 (MD 23/05/2036) 8.30% G01 2040 (MD 02/07/2040) 7.40% G01 2062 (MD 19/09/2062) 7.30% G01 2053 (MD 19/06/2053) 7.18% G01 2037 (MD 24/07/2037)  Corporate Debt	100.00 100.00 100.00 100.00 43.90 12.87 11.01 8.21 4.37 3.14 1.45 1.43 1.42
Cash & Cash Equivalent TREP-01 Feb 2024  Titanium 1 Fund  MMI, Deposits, CBLO & Others  Cash & Cash Equivalent  Foresight Fund - FP  MMI, Deposits, CBLO & Others  Cash & Cash Equivalent  Pension Nourish Fund  Government Securities  7.26% GOI 2032 (MD 22/08/2032) 6.99% GOI 2051 (MD 15/12/2051) 6.54% GOI 2032 (MD 17/01/2032) 7.54% GOI 2036 (MD 23/05/2036) 8.30% GOI 2040 (MD 02/07/2040) 7.40% GOI 2062 (MD 19/09/2062) 7.30% GOI 2053 (MD 19/06/2053) 7.18% GOI 2037 (MD 24/07/2037)  Corporate Debt 5.75% Sundaram Finance Ltd. NCD (MD 07/05/2024)	100.00 100.00 100.00 100.00 43.90 12.87 11.01 8.21 4.37 3.14 1.45 1.43
Cash & Cash Equivalent TREP-01 Feb 2024  Titanium 1 Fund  MMI, Deposits, CBLO & Others  Cash & Cash Equivalent  Foresight Fund - FP  MMI, Deposits, CBLO & Others  Cash & Cash Equivalent  Pension Nourish Fund  Government Securities  7.26% GOI 2032 (MD 22/08/2032) 6.99% GOI 2051 (MD 15/12/2051) 6.54% GOI 2032 (MD 15/12/2051) 6.54% GOI 2032 (MD 19/02/2032) 7.54% GOI 2036 (MD 23/05/2036) 8.30% GOI 2040 (MD 02/07/2040) 7.40% GOI 2062 (MD 19/09/2062) 7.30% GOI 2053 (MD 19/06/2053) 7.18% GOI 2053 (MD 19/06/2053) 7.18% GOI 2053 (MD 19/06/2037)  Corporate Debt  5.75% Sundaram Finance Ltd. NCD (MD 07/05/2024) 7.80% HDFC Bank NCD Us-002 MD (03/05/2033)(HDFC) 8.22% NABARD GOI NCD Pmayg-Pb-2 (MD 13/12/2028)	100.00 100.00 100.00 100.00 100.00 43.90 12.87 11.01 8.21 4.37 3.14 1.45 1.43 1.42 34.38 9.91 8.60 4.38
Cash & Cash Equivalent TREP-01 Feb 2024  Titanium 1 Fund  MMI, Deposits, CBLO & Others  Cash & Cash Equivalent  Foresight Fund - FP  MMI, Deposits, CBLO & Others  Cash & Cash Equivalent  Pension Nourish Fund  Government Securities  7.26% GOI 2032 (MD 22/08/2032) 6.99% GOI 2051 (MD 15/12/2051) 6.54% GOI 2032 (MD 22/08/2032) 7.54% GOI 2032 (MD 17/01/2032) 7.54% GOI 2036 (MD 23/05/2036) 8.30% GOI 2040 (MD 02/07/2040) 7.40% GOI 2053 (MD 19/09/2062) 7.30% GOI 2053 (MD 19/09/2053) 7.18% GOI 2037 (MD 24/07/2037)  Corporate Debt  5.75% Sundaram Finance Ltd. NCD (MD 07/05/2024) 7.80% HDFC Bank NCD Us-002 MD (03/05/2033)(HDFC) 8.22% NABARD GOI NCD Pmayg-Pb-2 (MD 13/12/2028) 8.30% IRFC NCD (MD 25/03/2029)	100.00 100.00 100.00 100.00 100.00 12.87 11.01 8.21 4.37 3.14 1.45 1.43 1.42 34.38 9.91 8.60
Cash & Cash Equivalent TREP-01 Feb 2024  Titanium 1 Fund  MMI, Deposits, CBLO & Others  Cash & Cash Equivalent  Foresight Fund - FP  MMI, Deposits, CBLO & Others  Cash & Cash Equivalent  Pension Nourish Fund  Government Securities  7.26% GOI 2032 (MD 22/08/2032) 6.99% GOI 2051 (MD 15/12/2051) 6.54% GOI 2032 (MD 15/12/2051) 6.54% GOI 2032 (MD 23/05/2036) 8.30% GOI 2040 (MD 23/05/2036) 8.30% GOI 2053 (MD 19/06/2053) 7.30% GOI 2053 (MD 19/06/2053) 7.18% GOI 2053 (MD 24/07/2037)	100.00 100.00 100.00 100.00 100.00 43.90 12.87 11.01 8.21 4.37 3.14 1.45 1.43 1.42 34.38 9.91 8.60 4.38
Cash & Cash Equivalent TREP-01 Feb 2024  Titanium 1 Fund  MMI, Deposits, CBLO & Others  Cash & Cash Equivalent  Foresight Fund - FP  MMI, Deposits, CBLO & Others  Cash & Cash Equivalent  Pension Nourish Fund  Government Securities  7.26% GOI 2032 (MD 22/08/2032) 6.99% GOI 2051 (MD 15/12/2051) 6.54% GOI 2032 (MD 23/05/2036) 8.30% GOI 2036 (MD 23/05/2036) 8.30% GOI 2040 (MD 02/07/2040) 7.40% GOI 2062 (MD 19/09/2062) 7.30% GOI 2053 (MD 19/06/2053) 7.18% GOI 2053 (MD 24/07/2037)  Corporate Debt  5.75% Sundaram Finance Ltd. NCD (MD 07/05/2024) 7.80% HDFC Bank NCD Us-002 MD (03/05/2033)(HDFC) 8.22% NABARD GOI NCD Pmayg-Pb-2 (MD 13/12/2028) 8.30% IRFC NCD (MD 25/03/2029) 7.68% Power Finance Corporation Ltd (MD 15/07/2030) Sfr 201 7.44% Power Finance Corpo. Ltd. NCD (MD 11/06/2027)	100.00 100.00 100.00 100.00 100.00 12.87 11.01 8.21 4.37 3.14 1.45 1.43 1.42 34.38 9.91 8.60 4.38
Cash & Cash Equivalent TREP-01 Feb 2024  Titanium 1 Fund  MMI, Deposits, CBLO & Others  Cash & Cash Equivalent  Foresight Fund - FP  MMI, Deposits, CBLO & Others  Cash & Cash Equivalent  Pension Nourish Fund  Government Securities  7.26% GOI 2032 (MD 22/08/2032) 6.99% GOI 2051 (MD 15/12/2051) 6.54% GOI 2032 (MD 23/05/2036) 8.30% GOI 2036 (MD 23/05/2036) 8.30% GOI 2040 (MD 02/07/2040) 7.40% GOI 2062 (MD 19/09/2062) 7.30% GOI 2053 (MD 19/06/2053) 7.18% GOI 2053 (MD 19/06/2053) 7.18% GOI 2053 (MD 24/07/2037)  Corporate Debt  5.75% Sundaram Finance Ltd. NCD (MD 07/05/2024) 7.80% HDFC Bank NCD Us-002 MD (03/05/2033)(HDFC) 8.22% NABARD GOI NCD Pmayg-Pb-2 (MD 13/12/2028) 8.30% IRFC NCD (MD 25/03/2029) 7.68% Power Finance Corporation Ltd (MD 15/07/2030) Sr 201	100.00 100.00 100.00 100.00 100.00 12.87 11.01 8.21 4.37 3.14 1.45 1.43 1.42 34.38 9.91 8.60 4.38 4.38

	0.50
Equity	9.73
HDFC Bank Limited	1.08
Reliance Industries Limited  ICICI Bank Limited	1.03 0.75
Infosys Limited	0.64
ITC Limited	0.39
Tata Consultancy Services Limited	0.38
Larsen And Toubro Limited	0.31
Bharti Airtel Limited	0.27
Kotak Mahindra Bank Limited	0.26
Axis Bank Limited	0.26
State Bank Of India	0.24
Hindustan Unilever Limited Sun Pharmaceuticals Industries Limited	0.22
NTPC Limited	0.15
Tata Steel Limited	0.15
Titan Company Limited	0.14
Tata Motors Limited	0.14
Bajaj Finance Limited	0.14
HCL Technologies Limited	0.13
Ultratech Cement Limited	0.13
Power Grid Corporation Of India Limited	0.12
Asian Paints Limited	0.12
Indusind Bank Limited	0.11
Maruti Suzuki India Limited	0.10
SBI Life Insurance Company Limited  Oil And Natural Gas Corporation Limited	0.10
Glaxosmithkline Pharmaceuticals Limited	0.10
Coal India Limited	0.09
Mahindra And Mahindra Limited	0.08
Hindalco Industries Limited	0.08
Bharat Electronics Limited	0.08
Apollo Hospitals Enterprise Limited	0.08
Tata Consumer Products Ltd	0.08
Dr Reddy Laboratories	0.08
Cipla Limited Fv 2	0.08
Bajaj Auto Limited Tech Mahindra Limited	0.08
Nestle India Limited	0.07
JSW Steels Limited	0.07
Bajaj Finserv Limited	0.07
Adani Ports And Special Economic Zone Limited	0.07
Wipro Limited	0.06
Shriram Transport Finance Company Limited	0.06
Tata Power Company Limited	0.06
Indian Oil Corporation Limited	0.05
Divis Laboratories Limited  Piramal Enterprises Limited	0.05
Bharat Petroleum Corporation Limited	0.05
Godrej Consumer Products Limited	0.05
HDFC Standard Life Insurance Company Limited	0.05
GAIL (India) Limited	0.04
Britannia Industries Limited	0.04
Trent Ltd	0.04
Eicher Motors Limited	0.04
Ambuja Cements Limited	0.04
Dabur India Limited  DLF Limited	0.04
Cholamandalam Investment And Finance Company	0.03
Limited	0.03
PI Industries Limited	0.03
UPL Limited	0.03
Ashok Leyland Limited Fv 1	0.02
Bharat Forge Limited Fv 2	0.02
MMI, Deposits, CBLO & Others	12.00
TREP-01 Feb 2024	9.82
Cash & Cash Equivalent	2.18
Sasti & Sasti Equivalent	2.10

Pension Growth Fund	
Government Securities	49.30
7.18% State Developement Loan-Maharashtra2022(MD 28/06/2029)	12.15
7.59% GOI 2029 (MD 20/03/2029)	8.77
7.54% GOI 2036 (MD 23/05/2036)	7.05
6.99% GOI 2051 (MD 15/12/2051)	6.66
7.26% GOI 2032 (MD 22/08/2032)	4.94
7.40% GOI 2062 (MD 19/09/2062)	2.50
7.30% GOI 2053 (MD 19/06/2053)	2.47
7.18% GOI 2037 (MD 24/07/2037)	2.45

8.17% GOI 2044 (MD 01/12/2044)	1.35
6.01% GOI 2028 (MD 25/03/2028)	0.97
Corporate Debt	25.18
8.375% Exim Bank MD 24/07/2025 (Sr. S 02-2025)	8.41
8.025% LIC Housing Finance Ltd NCD (MD 23/03/2033)	6.03
7.80% HDFC Bank NCD Us-002 MD (03/05/2033)(HDFC)	4.95
8.70% Power Finance Corporation Ltd. NCD (MD 14/05/2025)	1.98
8.51% NABARD NCD (MD 19/12/2033) Series LTIF 3C	1.56
9.70% L And T Infra Debt Fund Ltd NCD (MD 10/06/2024) Option	1.25
8.40% Cholamandalam Invt And Fin Co Ltd NCD (MD 09/08/2028)	1.00

09/08/2028)	1.00
Equity	19.62
HDFC Bank Limited	2.29
Reliance Industries Limited	1.98
ICICI Bank Limited	1.51
Infosys Limited	1.13
ITC Limited	0.84
Tata Consultancy Services Limited	0.74
Larsen And Toubro Limited	0.65
Hindustan Unilever Limited	0.60
Bharti Airtel Limited	0.56
Axis Bank Limited  Kotak Mahindra Bank Limited	0.56 0.52
State Bank Of India	0.32
NTPC Limited	0.37
Sun Pharmaceuticals Industries Limited	0.33
Tata Steel Limited	0.32
HCL Technologies Limited	0.32
Titan Company Limited	0.29
Tata Motors Limited	0.26
Bajaj Finance Limited	0.26
Power Grid Corporation Of India Limited	0.25
Mahindra And Mahindra Limited	0.22
Asian Paints Limited	0.22
SBI Life Insurance Company Limited Ultratech Cement Limited	0.21
Oil And Natural Gas Corporation Limited	0.20
Maruti Suzuki India Limited	0.19
Indusind Bank Limited	0.18
Hindalco Industries Limited	0.17
Glaxosmithkline Pharmaceuticals Limited	0.17
Coal India Limited	0.16
Bharat Electronics Limited	0.16
Bajaj Auto Limited	0.15
Dr Reddy Laboratories	0.15
Nestle India Limited JSW Steels Limited	0.15 0.14
Tech Mahindra Limited	0.144
Tata Consumer Products Ltd	0.14
Adani Ports And Special Economic Zone Limited	0.14
Cipla Limited Fv 2	0.13
Britannia Industries Limited	0.13
Wipro Limited	0.13
Apollo Hospitals Enterprise Limited	0.12
Shriram Transport Finance Company Limited	0.12
Trent Ltd	0.12
Bajaj Finserv Limited	0.11
Indian Oil Corporation Limited	0.11
HDFC Standard Life Insurance Company Limited	0.11
Tata Power Company Limited	0.10
Godrej Consumer Products Limited  Eicher Motors Limited	0.10
Piramal Enterprises Limited	0.10
Bharat Petroleum Corporation Limited	0.09
Divis Laboratories Limited	0.09
GAIL (India) Limited	0.09
DLF Limited	0.08
Cholamandalam Investment And Finance Company	0.08
Limited	
Dabur India Limited	0.07
UPL Limited	0.07
Ambuja Cements Limited PI Industries Limited	0.05
Ashok Leyland Limited Fv 1	0.05
Crompton Greaves Consumer Electricals Limited	0.03
Bharat Forge Limited Fv 2	0.04
	F 00
MMI, Deposits, CBLO & Others	5.90
TREP-01 Feb 2024	3.78

Cash & Cash Equivalent	2.12
Pension Enrich Fund	
C	(0.12

Pension Enrich Fund	
Government Securities	40.13
7.26% GOI 2032 (MD 22/08/2032)	9.97
7.54% GOI 2036 (MD 23/05/2036)	6.29
6.54% GOI 2032 (MD 17/01/2032)	5.91
7.40% GOI 2062 (MD 19/09/2062)	4.46
8.28% GOI 2027 (MD 21/09/2027)	3.65
6.99% GOI 2051 (MD 15/12/2051)	2.72
8.60% GOI 2028 (MD 02/06/2028)	1.85
9.15% GOI 2024 (MD 14/11/2024)	1.78
7.30% GOI 2053 (MD 19/06/2053)	1.76
7.18% GOI 2037 (MD 24/07/2037)	1.75
Corporate Debt	20.38

	Corporate Debt	20.38
	9.25% Power Grid Corporation Ltd NCD (MD 09/03/2027)	9.12
	8.12% Export Import Bank Of India NCD (MD 25/04/2031)	4 31
	Sr-T02	4.31
	8.51% NABARD NCD (MD 19/12/2033) Series LTIF 3C	1.85
	8.05% NTPC Ltd NCD (MD 05/05/2026)-Series 60	1.76
	8.55% HDFC Bank NCD (MD 27/03/2029)(HDFC)	0.91
	8.49% L And T Infra Debt Fund Ltd NCD (MD 28/01/2025)	0.88
	8.02% Bpcl Ltd NCD (MD 11/03/2024)	0.88
	9.70% L And T Infra Debt Fund Ltd NCD (MD 10/06/2024)	0.67
	Option	0.67
ı		

Reliance Industries Limited   3.59	Equity	34.44
ICICI Bank Limited	HDFC Bank Limited	3.91
Infosys Limited 2.12 ITC Limited 1.47 Tata Consultancy Services Limited 1.37 Larsen And Toubro Limited 1.16 Axis Bank Limited 1.02 Hindustan Unilever Limited 1.02 Bharti Airtel Limited 0.93 Kotak Mahindra Bank Limited 0.93 State Bank Of India 0.80 NTPC Limited 0.63 HCL Technologies Limited 0.57 Sun Pharmaceuticals Industries Limited 0.57 Tata Steel Limited 0.55 Titan Company Limited 0.55 Titan Company Limited 0.56 Titan Company Limited 0.46 Power Grid Corporation Of India Limited 0.43 Ultratech Cement Limited 0.43 Mahindra And Mahindra Limited 0.39 Asian Paints Limited 0.39 Bli Life Insurance Company Limited 0.31 Maruti Suzuki India Limited 0.31 Maruti Suzuki India Limited 0.31 Indusind Bank Limited 0.30 Indusind Bank Limited 0.30 Indusind Bank Limited 0.29 Nestle India Limited 0.29 Restle India Limited 0.25 Issay Sharat Electronics Limited 0.25 JSW Steels Limited 0.25 Tech Mahindra Limited 0.25 Issay Steels Limited 0.25 Tech Mahindra Limited 0.25	Reliance Industries Limited	3.59
ITC Limited 1.47 Tata Consultancy Services Limited 1.37 Larsen And Toubro Limited 1.16 Axis Bank Limited 1.02 Bharti Airtel Limited 0.93 Kotak Mahindra Bank Limited 0.93 Kotak Mahindra Bank Limited 0.63 KTPC Limited 0.63 KTPC Limited 0.65 KTPC Limited 0.57 Tata Steel Limited 0.57 Tata Steel Limited 0.55 Titan Company Limited 0.53 Bajaj Finance Limited 0.45 Town Pharmaceuticals Industries Limited 0.45 Town Prower Grid Corporation Of India Limited 0.43 Mahindra And Mahindra Limited 0.38 Bijal Finance Limited 0.43 Mahindra And Mahindra Limited 0.39 Asian Paints Limited 0.39 Asian Paints Limited 0.31 Maruti Suzuki India Limited 0.30 Glaxosmithkline Pharmaceuticals Limited 0.29 Nestle India Limited 0.29 Bharat Electronics Limited 0.25 SB Life Insurance Company Limited 0.29 SB Life India Limited 0.29 Restle India Limited 0.25 Tata Consumer Products Ltd 0.25 Tata Consumer Products Ltd 0.24 Adani Ports And Special Economic Zone Limited 0.22 Urrend Limited 0.22 Dr Reddy Laboratories 0.21 Trent Ltd 0.22	ICICI Bank Limited	2.76
Tata Consultancy Services Limited         1.37           Larsen And Toubro Limited         1.16           Axis Bank Limited         1.02           Hindustan Unilever Limited         0.93           Kotak Mahindra Bank Limited         0.93           Kotak Mahindra Bank Limited         0.63           State Bank Of India         0.80           NTPC Limited         0.63           HCL Technologies Limited         0.57           Sun Pharmaceuticals Industries Limited         0.57           Tata Steel Limited         0.55           Titan Company Limited         0.53           Bajaj Finance Limited         0.46           Tata Motors Limited         0.45           Power Grid Corporation Of India Limited         0.43           Ultratech Cement Limited         0.43           Ultratech Cement Limited         0.43           Mahindra And Mahindra Limited         0.39           Asian Paints Limited         0.39           Oil And Natural Gas Corporation Limited         0.32           SBI Life Insurance Company Limited         0.31           Maruti Suzuki India Limited         0.31           Hindaclo Industries Limited         0.30           Indusind Bank Limited         0.30	Infosys Limited	2.12
Larsen And Toubro Limited         1.16           Axis Bank Limited         1.02           Hindustan Unilever Limited         0.93           Bharti Airtel Limited         0.93           Kotak Mahindra Bank Limited         0.80           NTPC Limited         0.63           HCL Technologies Limited         0.57           Sun Pharmaceuticals Industries Limited         0.57           Tata Steel Limited         0.55           Tata Steel Limited         0.56           Titan Company Limited         0.53           Bajaj Finance Limited         0.46           Tata Motors Limited         0.45           Power Grid Corporation Of India Limited         0.43           Ultratech Cement Limited         0.43           Ultratech Cement Limited         0.43           Mahindra And Mahindra Limited         0.39           Asian Paints Limited         0.38           Oil And Natural Gas Corporation Limited         0.32           SBI Life Insurance Company Limited         0.31           Maruti Suzuki India Limited         0.31           Hindalco Industries Limited         0.30           Indusind Bank Limited         0.30           Glaxosmithkline Pharmaceuticals Limited         0.29           <	ITC Limited	1.47
Axis Bank Limited         1.02           Hindustan Unilever Limited         0.93           Bratri Airtel Limited         0.93           Kotak Mahindra Bank Limited         0.80           NTPC Limited         0.63           HCL Technologies Limited         0.57           Sun Pharmaceuticals Industries Limited         0.57           Tata Steel Limited         0.55           Tata Steel Limited         0.53           Bajaj Finance Limited         0.46           Tata Motors Limited         0.45           Power Grid Corporation 0f India Limited         0.43           Ultratech Cement Limited         0.43           Mahindra And Mahindra Limited         0.39           Asian Paints Limited         0.39           SBI Life Insurance Company Limited         0.31           Maruti Suzuki India Limited         0.31           Maruti Suzuki India Limited         0.30           Indusind Bank Limited         0.30           Indusind Bank Limited         0.29           Nestle India Limited         0.29           Bharat Electronics Limited         0.29           Bestle India Limited         0.25           JSW Steels Limited         0.25           Tech Mahindra Limited         0	Tata Consultancy Services Limited	1.37
Hindustan Unilever Limited   0.93	Larsen And Toubro Limited	1.16
Bharti Airtel Limited         0.93           Kotak Mahindra Bank Limited         0.93           State Bank Of India         0.80           NTPC Limited         0.63           HCL Technologies Limited         0.57           Sun Pharmaceuticals Industries Limited         0.57           Tata Steel Limited         0.56           Titan Company Limited         0.46           Bajaj Finance Limited         0.46           Power Grid Corporation Of India Limited         0.43           Ultratech Cement Limited         0.43           Mahindra And Mahindra Limited         0.39           Asian Paints Limited         0.39           SBI Life Insurance Company Limited         0.31           Maruti Suzuki India Limited         0.31           Mindalco Industries Limited         0.30           Indusind Bank Limited         0.30           Indusind Bank Limited         0.29           Nestle India Limited         0.29           Bharat Electronics Limited         0.29           Bharat Electronics Limited         0.25           JSW Steels Limited         0.25           JSW Steels Limited         0.25           Tech Mahindra Limited         0.25           Tata Consumer Products Ltd	Axis Bank Limited	1.02
Kotak Mahindra Bank Limited         0.93           State Bank Of India         0.80           NTPC Limited         0.63           HCL Technologies Limited         0.57           Sun Pharmaceuticals Industries Limited         0.57           Tata Steel Limited         0.56           Iitan Company Limited         0.53           Bajaj Finance Limited         0.46           Tata Motors Limited         0.45           Power Grid Corporation Of India Limited         0.43           Mahindra And Mahindra Limited         0.39           Asian Paints Limited         0.38           Oil And Natural Gas Corporation Limited         0.32           SBI Life Insurance Company Limited         0.31           Maruti Suzuki India Limited         0.31           Hindalco Industries Limited         0.30           Indusind Bank Limited         0.30           Indusind Bank Limited         0.29           Nestle India Limited         0.29           Bharat Electronics Limited         0.29           Bharat Electronics Limited         0.25           Coal India Limited         0.25           JSW Steels Limited         0.25           Tech Mahindra Limited         0.25           Tata Consumer Products	Hindustan Unilever Limited	1.02
State Bank Of India         0.80           NTPC Limited         0.63           HCL Technologies Limited         0.57           Sun Pharmaceuticals Industries Limited         0.57           Tata Steel Limited         0.55           Titan Company Limited         0.53           Bajaj Finance Limited         0.46           Tata Motors Limited         0.45           Power Grid Corporation Of India Limited         0.43           Ultratech Cement Limited         0.43           Mahindra And Mahindra Limited         0.39           Asian Paints Limited         0.38           0il And Natural Gas Corporation Limited         0.32           SBI Life Insurance Company Limited         0.31           Maruti Suzuki India Limited         0.31           Hindalco Industries Limited         0.30           Indusind Bank Limited         0.30           Glaxosmithkline Pharmaceuticals Limited         0.29           Nestle India Limited         0.29           Bharat Electronics Limited         0.25           Coal India Limited         0.25           SISW Steels Limited         0.25           SISW Steels Limited         0.25           Tech Mahindra Limited         0.25           Tata Consumer	Bharti Airtel Limited	0.93
NTPC Limited         0.63           HCL Technologies Limited         0.57           Sun Pharmaceuticals Industries Limited         0.57           Tata Steel Limited         0.56           Titan Company Limited         0.53           Bajaj Finance Limited         0.46           Tata Motors Limited         0.45           Power Grid Corporation Of India Limited         0.43           Ultratech Cement Limited         0.43           Mahindra And Mahindra Limited         0.39           Asian Paints Limited         0.38           Gil And Natural Gas Corporation Limited         0.32           SBI Life Insurance Company Limited         0.31           Maruti Suzuki India Limited         0.31           Hindalco Industries Limited         0.30           Indusind Bank Limited         0.30           Indusind Bank Limited         0.29           Nestle India Limited         0.29           Bharat Electronics Limited         0.29           Bajaj Auto Limited         0.25           Coal India Limited         0.25           Tech Mahindra Limited         0.25           Tech Mahindra Limited         0.25           Tech Mahindra Limited         0.25           Tata Consumer Products Ltd </td <td>Kotak Mahindra Bank Limited</td> <td>0.93</td>	Kotak Mahindra Bank Limited	0.93
HCL Technologies Limited   0.57	State Bank Of India	0.80
Sun Pharmaceuticals Industries Limited         0.57           Tata Steel Limited         0.56           Titan Company Limited         0.45           Bajaj Finance Limited         0.46           Tata Motors Limited         0.45           Power Grid Corporation Of India Limited         0.43           Ultratech Cement Limited         0.43           Mahindra And Mahindra Limited         0.38           Asian Paints Limited         0.38           Oil And Natural Gas Corporation Limited         0.32           SBI Life Insurance Company Limited         0.31           Maruti Suzuki India Limited         0.31           Indusind Bank Limited         0.30           Indusind Bank Limited         0.30           Indusind Bank Limited         0.29           Nestle India Limited         0.29           Bestle India Limited         0.29           Bajaj Auto Limited         0.25           JSW Steels Limited         0.25           JSW Steels Limited         0.25           Tech Mahindra Limited         0.25           Tata Consumer Products Ltd         0.25           Adani Ports And Special Economic Zone Limited         0.24           Cipla Limited Fy 2         0.23           Apollo Hosp	NTPC Limited	0.63
Tata Steel Limited         0.56           Titan Company Limited         0.53           Bajaj Finance Limited         0.46           Tata Motors Limited         0.45           Ultratech Cement Limited         0.43           Ultratech Cement Limited         0.43           Mahindra And Mahindra Limited         0.39           Asian Paints Limited         0.38           0il And Natural Gas Corporation Limited         0.32           SBI Life Insurance Company Limited         0.31           Maruti Suzuki India Limited         0.31           Hindalco Industries Limited         0.30           Indusind Bank Limited         0.30           Glaxosmithkline Pharmaceuticals Limited         0.29           Nestle India Limited         0.29           Bharat Electronics Limited         0.27           Bajaj Auto Limited         0.25           Coal India Limited         0.25           JSW Steels Limited         0.25           Tech Mahindra Limited         0.25           Tech Mahindra Limited         0.25           Tata Consumer Products Ltd         0.24           Adani Ports And Special Economic Zone Limited         0.24           Cipla Limited Fv 2         0.23           Apollo Hospit	HCL Technologies Limited	0.57
Titan Company Limited         0.53           Bajaj Finance Limited         0.46           Tata Motors Limited         0.43           Power Grid Corporation Of India Limited         0.43           Mahindra And Mahindra Limited         0.39           Asian Paints Limited         0.38           Oil And Natural Gas Corporation Limited         0.32           SBI Life Insurance Company Limited         0.31           Maruti Suzuki India Limited         0.31           Hindalco Industries Limited         0.30           Indusind Bank Limited         0.30           Glaxosmithkline Pharmaceuticals Limited         0.29           Nestle India Limited         0.29           Bharat Electronics Limited         0.27           Bajaj Auto Limited         0.25           JSW Steels Limited         0.25           Tech Mahindra Limited         0.25           Tech Mahindra Limited         0.25           Tata Consumer Products Ltd         0.24           Adani Ports And Special Economic Zone Limited         0.24           Cipla Limited Fv 2         0.23           Apollo Hospitals Enterprise Limited         0.22           Wipro Limited         0.22           Dr Reddy Laboratories         0.21	Sun Pharmaceuticals Industries Limited	0.57
Bajaj Finance Limited         0.46           Tata Motors Limited         0.45           Power Grid Corporation Of India Limited         0.43           Ultratech Cement Limited         0.43           Mahindra And Mahindra Limited         0.39           Asian Paints Limited         0.38           Oil And Natural Gas Corporation Limited         0.32           SBI Life Insurance Company Limited         0.31           Maruti Suzuki India Limited         0.31           Hindalco Industries Limited         0.30           Indusind Bank Limited         0.30           Indusind Bank Limited         0.29           Nestle India Limited         0.29           Bharat Electronics Limited         0.27           Bajaj Auto Limited         0.25           Coal India Limited         0.25           ISW Steels Limited         0.25           Tech Mahindra Limited         0.25           Tech Mahindra Limited         0.25           Tata Consumer Products Ltd         0.24           Adani Ports And Special Economic Zone Limited         0.24           Cipla Limited Fv 2         0.23           Apollo Hospitals Enterprise Limited         0.22           Wipro Limited         0.22           Dr Redd	Tata Steel Limited	0.56
Tata Motors Limited 0.45 Power Grid Corporation Of India Limited 0.43 Ultratech Cement Limited 0.43 Mahindra And Mahindra Limited 0.39 Asian Paints Limited 0.38 Oil And Natural Gas Corporation Limited 0.32 SBI Life Insurance Company Limited 0.31 Maruti Suzuki India Limited 0.31 Hindalco Industries Limited 0.30 Indusind Bank Limited 0.30 Indusind Bank Limited 0.30 Indusind Bank Limited 0.29 Nestle India Limited 0.29 Nestle India Limited 0.29 Bharat Electronics Limited 0.29 SBJ Life Limited 0.25 Tach Mahindra Limited 0.25 Tach Mahindra Limited 0.25 Tach Mahindra Limited 0.25 Tata Consumer Products Ltd 0.24 Adani Ports And Special Economic Zone Limited 0.24 Apollo Hospitals Enterprise Limited 0.22 Mypro Limited 0.22 Trent Reddy Laboratories 0.21 Trent Ltd 0.221	Titan Company Limited	0.53
Power Grid Corporation 0f India Limited         0.43           Ultratech Cement Limited         0.43           Mahindra And Mahindra Limited         0.38           Asian Paints Limited         0.38           Oil And Natural Gas Corporation Limited         0.32           SBI Life Insurance Company Limited         0.31           Maruti Suzuki India Limited         0.30           Indusind Bank Limited         0.30           Indusind Bank Limited         0.30           Indusind Bank Limited         0.29           Nestle India Limited         0.29           Bajaj Auto Limited         0.25           Coal India Limited         0.25           JSW Steels Limited         0.25           JSW Steels Limited         0.25           Tech Mahindra Limited         0.25           Tata Consumer Products Ltd         0.24           Adani Ports And Special Economic Zone Limited         0.24           Cipla Limited Fv 2         0.23           Apollo Hospitals Enterprise Limited         0.22           Wipro Limited         0.22           Dr Reddy Laboratories         0.21           Trent Ltd         0.21	Bajaj Finance Limited	0.46
Ultratech Cement Limited   0.43	Tata Motors Limited	0.45
Mahindra And Mahindra Limited         0.39           Asian Paints Limited         0.38           0il And Natural Gas Corporation Limited         0.32           SBI Life Insurance Company Limited         0.31           Maruti Suzuki India Limited         0.30           Indusind Bank Limited         0.30           Indusind Bank Limited         0.29           Nestle India Limited         0.29           Bharat Electronics Limited         0.27           Bajaj Auto Limited         0.25           Coal India Limited         0.25           JSW Steels Limited         0.25           Tech Mahindra Limited         0.25           Tata Consumer Products Ltd         0.24           Adani Ports And Special Economic Zone Limited         0.24           Cipla Limited Fv 2         0.23           Apollo Hospitals Enterprise Limited         0.22           Wipro Limited         0.22           Dr Reddy Laboratories         0.21           Trent Ltd         0.21	Power Grid Corporation Of India Limited	0.43
Asian Paints Limited         0.38           0il And Natural Gas Corporation Limited         0.32           SBI Life Insurance Company Limited         0.31           Maruti Suzuki India Limited         0.30           Hindalco Industries Limited         0.30           Indusind Bank Limited         0.30           Glaxosmithkline Pharmaceuticals Limited         0.29           Nestle India Limited         0.29           Bharat Electronics Limited         0.27           Bajaj Auto Limited         0.25           Coal India Limited         0.25           JSW Steels Limited         0.25           Tech Mahindra Limited         0.25           Tata Consumer Products Ltd         0.24           Adani Ports And Special Economic Zone Limited         0.24           Cipla Limited Fv 2         0.23           Apollo Hospitals Enterprise Limited         0.22           Wipro Limited         0.22           Dr Reddy Laboratories         0.21           Trent Ltd         0.21	Ultratech Cement Limited	0.43
0il And Natural Gas Corporation Limited         0.32           SBI Life Insurance Company Limited         0.31           Maruti Suzuki India Limited         0.30           Hindalco Industries Limited         0.30           Indusind Bank Limited         0.30           Glaxosmithkline Pharmaceuticals Limited         0.29           Nestle India Limited         0.29           Bharat Electronics Limited         0.25           Coal India Limited         0.25           SW Steels Limited         0.25           Tech Mahindra Limited         0.25           Tata Consumer Products Ltd         0.24           Adani Ports And Special Economic Zone Limited         0.24           Cipla Limited Fv 2         0.23           Apollo Hospitals Enterprise Limited         0.22           Wipro Limited         0.22           Dr Reddy Laboratories         0.21           Trent Ltd         0.21	Mahindra And Mahindra Limited	0.39
SBI Life Insurance Company Limited         0.31           Maruti Suzuki India Limited         0.31           Hindalco Industries Limited         0.30           Indusind Bank Limited         0.30           Glaxosmithkline Pharmaceuticals Limited         0.29           Nestle India Limited         0.29           Bajaj Auto Limited         0.25           Coal India Limited         0.25           JSW Steels Limited         0.25           Tech Mahindra Limited         0.25           Tata Consumer Products Ltd         0.24           Adani Ports And Special Economic Zone Limited         0.24           Cipla Limited Fv 2         0.23           Apollo Hospitals Enterprise Limited         0.22           Wipro Limited         0.22           Dr Reddy Laboratories         0.21           Trent Ltd         0.21	Asian Paints Limited	0.38
Maruti Suzuki India Limited         0.31           Hindalco Industries Limited         0.30           Indusind Bank Limited         0.30           Glaxosmithkline Pharmaceuticals Limited         0.29           Nestle India Limited         0.27           Bajaj Auto Limited         0.25           Coal India Limited         0.25           JSW Steels Limited         0.25           Tech Mahindra Limited         0.25           Tata Consumer Products Ltd         0.24           Adani Ports And Special Economic Zone Limited         0.24           Cipla Limited Fv 2         0.23           Apollo Hospitals Enterprise Limited         0.22           Wipro Limited         0.22           Dr Reddy Laboratories         0.21           Trent Ltd         0.21	Oil And Natural Gas Corporation Limited	0.32
Hindalco Industries Limited   0.30     Indusind Bank Limited   0.30     Glaxosmithkline Pharmaceuticals Limited   0.29     Nestle India Limited   0.29     Bharat Electronics Limited   0.27     Bajaj Auto Limited   0.25     Coal India Limited   0.25     JSW Steels Limited   0.25     JSW Steels Limited   0.25     Tech Mahindra Limited   0.25     Tata Consumer Products Ltd   0.24     Adani Ports And Special Economic Zone Limited   0.24     Cipla Limited Fv 2   0.23     Apollo Hospitals Enterprise Limited   0.22     Wipro Limited   0.22     Dr Reddy Laboratories   0.21     Trent Ltd   0.21	SBI Life Insurance Company Limited	0.31
Indusind Bank Limited	Maruti Suzuki India Limited	0.31
Glaxosmithkline Pharmaceuticals Limited         0.29           Nestle India Limited         0.27           Bharat Electronics Limited         0.26           Bajaj Auto Limited         0.25           Coal India Limited         0.25           JSW Steels Limited         0.25           Tech Mahindra Limited         0.25           Tata Consumer Products Ltd         0.24           Adani Ports And Special Economic Zone Limited         0.24           Cipla Limited Fv 2         0.23           Apollo Hospitals Enterprise Limited         0.22           Wipro Limited         0.22           Dr Reddy Laboratories         0.21           Trent Ltd         0.21	Hindalco Industries Limited	0.30
Nestle India Limited         0.29           Bharat Electronics Limited         0.27           Bajaj Auto Limited         0.26           Coal India Limited         0.25           JSW Steels Limited         0.25           Tech Mahindra Limited         0.25           Tata Consumer Products Ltd         0.24           Adani Ports And Special Economic Zone Limited         0.24           Cipla Limited Fv 2         0.23           Apollo Hospitals Enterprise Limited         0.22           Wipro Limited         0.22           Dr Reddy Laboratories         0.21           Trent Ltd         0.21	Indusind Bank Limited	0.30
Bharat Electronics Limited         0.27           Bajaj Auto Limited         0.26           Coal India Limited         0.25           JSW Steels Limited         0.25           Tech Mahindra Limited         0.25           Tata Consumer Products Ltd         0.24           Adani Ports And Special Economic Zone Limited         0.24           Cipla Limited Fv 2         0.23           Apollo Hospitals Enterprise Limited         0.22           Wipro Limited         0.22           Dr Reddy Laboratories         0.21           Trent Ltd         0.21	Glaxosmithkline Pharmaceuticals Limited	0.29
Bajaj Auto Limited         0.26           Coal India Limited         0.25           JSW Steels Limited         0.25           Tech Mahindra Limited         0.25           Tata Consumer Products Ltd         0.24           Adani Ports And Special Economic Zone Limited         0.24           Cipla Limited Fv 2         0.23           Apollo Hospitals Enterprise Limited         0.22           Wipro Limited         0.22           Dr Reddy Laboratories         0.21           Trent Ltd         0.21	Nestle India Limited	0.29
Coal India Limited         0.25           JSW Steels Limited         0.25           Tech Mahindra Limited         0.25           Tata Consumer Products Ltd         0.24           Adani Ports And Special Economic Zone Limited         0.24           Cipla Limited Fv 2         0.23           Apollo Hospitals Enterprise Limited         0.22           Wipro Limited         0.22           Dr Reddy Laboratories         0.21           Trent Ltd         0.21	Bharat Electronics Limited	0.27
JSW Steels Limited         0.25           Tech Mahindra Limited         0.25           Tata Consumer Products Ltd         0.24           Adani Ports And Special Economic Zone Limited         0.24           Cipla Limited Fv 2         0.23           Apollo Hospitals Enterprise Limited         0.22           Wipro Limited         0.22           Dr Reddy Laboratories         0.21           Trent Ltd         0.21	Bajaj Auto Limited	0.26
Tech Mahindra Limited         0.25           Tata Consumer Products Ltd         0.24           Adani Ports And Special Economic Zone Limited         0.24           Cipla Limited Fv 2         0.23           Apollo Hospitals Enterprise Limited         0.22           Wipro Limited         0.22           Dr Reddy Laboratories         0.21           Trent Ltd         0.21	Coal India Limited	0.25
Tata Consumer Products Ltd         0.24           Adani Ports And Special Economic Zone Limited         0.24           Cipla Limited Fv 2         0.23           Apollo Hospitals Enterprise Limited         0.22           Wipro Limited         0.22           Dr Reddy Laboratories         0.21           Trent Ltd         0.21	JSW Steels Limited	0.25
Adani Ports And Special Economic Zone Limited         0.24           Cipla Limited Fv 2         0.23           Apollo Hospitals Enterprise Limited         0.22           Wipro Limited         0.22           Dr Reddy Laboratories         0.21           Trent Ltd         0.21	Tech Mahindra Limited	0.25
Cipla Limited Fv 2         0.23           Apollo Hospitals Enterprise Limited         0.22           Wipro Limited         0.22           Dr Reddy Laboratories         0.21           Trent Ltd         0.21	Tata Consumer Products Ltd	0.24
Apollo Hospitals Enterprise Limited         0.22           Wipro Limited         0.22           Dr Reddy Laboratories         0.21           Trent Ltd         0.21	Adani Ports And Special Economic Zone Limited	0.24
Wipro Limited         0.22           Dr Reddy Laboratories         0.21           Trent Ltd         0.21	Cipla Limited Fv 2	0.23
Dr Reddy Laboratories         0.21           Trent Ltd         0.21	Apollo Hospitals Enterprise Limited	0.22
Trent Ltd 0.21	Wipro Limited	0.22
	Dr Reddy Laboratories	0.21
Godrei Consumer Products Limited 0.20	Trent Ltd	0.21
	Godrej Consumer Products Limited	0.20
Britannia Industries Limited 0.20	Britannia Industries Limited	0.20
Shriram Transport Finance Company Limited 0.19	Shriram Transport Finance Company Limited	0.19
Bajaj Finserv Limited 0.19	Bajaj Finserv Limited	0.19
HDFC Standard Life Insurance Company Limited 0.18	HDFC Standard Life Insurance Company Limited	0.18
Indian Oil Corporation Limited 0.18	Indian Oil Corporation Limited	0.18
Piramal Enterprises Limited 0.18	Piramal Enterprises Limited	0.18
Divis Laboratories Limited 0.17	Divis Laboratories Limited	0.17
Tata Power Company Limited 0.16	Tata Power Company Limited	0.16
Bharat Petroleum Corporation Limited 0.16	Bharat Petroleum Corporation Limited	0.16
Eicher Motors Limited 0.15	Eicher Motors Limited	0.15

MMI, Deposits, CBLO & Others	5.05
Bharat Forge Limited Fv 2	0.06
Crompton Greaves Consumer Electricals Limited	0.07
Ashok Leyland Limited Fv 1	0.08
PI Industries Limited	0.08
UPL Limited	0.08
Ambuja Cements Limited	0.11
Dabur India Limited	0.13
DLF Limited	0.13
GAIL (India) Limited	0.14
Limited	0.14
Cholamandalam Investment And Finance Company	0.17

MMI, Deposits, CBLO & Others	5.05
TREP-01 Feb 2024	2.98
ICICI Peudential ETF IT	0.02
Cash & Cash Equivalent	2.05

Linked Discontinued Policy Fund	
Government Securities	82.68
364 Days TBill (MD 16/01/2025)	6.33
364 Days TBill (MD 02/05/2024)	5.65
364 Days TBill (MD 13/06/2024)	5.61
364 Days TBill (MD 12/09/2024)	4.54
8.40% GOI 2024 (MD 28/07/2024)	3.74
364 Days TBill (MD 20/06/2024)	3.62
364 Days TBill (MD 25/04/2024)	3.33
364 Days TBill (MD 25/07/2024)	3.27
364 Days TBill (MD 03/10/2024)	3.23
364 Days TBill (MD 23/01/2025)	3.16
364 Days TBill (MD 07/03/2024)	3.02
364 Days TBill (MD 04/04/2024)	3.01
364 Days TBill (MD 04/07/2024)	2.63
364 Days TBill (MD 28/11/2024)	2.55
364 Days TBill (MD 18/04/2024)	2.46
364 Days TBill (MD 08/02/2024)	2.36
364 Days TBill (MD 23/05/2024)	2.32
364 Days DTBill (MD 07/11/2024)	2.24
364 Days TBill (MD 30/05/2024)	1.98
364 Days TBill (MD 29/02/2024)	1.68
364 Days TBill (MD 14/03/2024)	1.68
364 Days TBill (MD 29/03/2024)	1.67
364 Days TBill (MD 18/07/2024)	1.64
364 Days TBill (MD 16/08/2024)	1.63
364 Days TBill (MD 14/11/2024)	1.60
364 Days TBill (MD 09/05/2024)	1.33
364 Days TBill (MD 08/08/2024)	1.31
364 Days TBill (MD 29/08/2024)	1.04
364 Days TBill (MD 05/12/2024)	0.96
364 Days TBill (MD 26/12/2024)	0.95
8.99% Madhya Pradesh SDL 2024 (MD 09/07/2024)	0.68
0% STRIPS GOI 2036(MD 07/06/2024)	0.49
0% STRIPS GOI 2041 (MD 12/06/2024)	0.29
9.11% Madhya Pradesh SDL 2024 (MD 28/05/2024)	0.27
0% STRIPS GOI 2051(MD 15/12/2024)	0.16
6.18% GOI (MD 04/11/2024)	0.13
0% STRIPS GOI 2051(MD 15/06/2024)	0.11
MMI, Deposits, CBLO & Others	17.32

MMI, Deposits, CBLO & Others	17.32
TREP-01 Feb 2024	6.75
Axis Bank Ltd Cd (MD 20/06/2024)	2.24
Kotak Mahindra Bank Cd (MD 17/04/2024)	1.66
Kotak Mahindra Bank Cd (MD 26/07/2024)	1.63
NABARD Cd (MD 28/03/2024)	1.34
Kotak Mahindra Bank Cd (MD 30/05/2024)	1.32
Indian Bank Cd (MD 05/02/2024)	1.01
Axis Bank Cd (MD 29/11/2024)	0.57
Sidbi Bank Cd (MD 06/06/2024)	0.46
ICICI Bank Cd (MD 18/09/24)	0.32
Cash & Cash Equivalent	0.01

Pension Discontinued Policy Fund	
Government Securities	81.69
364 Days TBill (MD 05/12/2024)	21.42
364 Days TBill (MD 09/01/2025)	8.87
364 Days TBill (MD 23/01/2025)	8.84
364 Days TBill (MD 20/06/2024)	7.38
364 Days TBill (MD 26/12/2024)	7.11
364 Days TBill (MD 08/02/2024)	3.78
364 Days TBill (MD 04/04/2024)	3.74
364 Days TBill (MD 02/05/2024)	3.72
364 Days TBill (MD 30/05/2024)	3.70
364 Days TBill (MD 13/06/2024)	3.69

364 Days TBill (MD 04/07/2024)	3.68
364 Days DTBill (MD 07/11/2024)	3.59
364 Days TBill (MD 12/09/2024)	2.18
MMI, Deposits, CBLO & Others	18.31
TREP-01 Feb 2024	11.78
Axis Bank Ltd Cd (MD 20/06/2024)	3.68
Axis Bank Cd (MD 29/11/2024)	2.84
Cash & Cash Equivalent	0.01

For any service related queries, please contact us:





care.lifeinsurance@adityabirlacapital.com



adityabirlasunlifeinsurance.com

Aditya Birla Sun Life Insurance Company Limited (Formerly known as Birla Sun Life Insurance Company Limited) Write to us at: Customer Service, Aditya Birla Sun Life Insurance Company Limited, G Corp Tech Park, 6th Floor, Kasar Wadavali, Ghodbunder Road, Thane - 400601. Registered office: Aditya Birla Sun Life Insurance Company Limited, One Indiabulls Centre, Tower 1, 16th Floor, Jupiter Mill Compound, 841, Senapati Bapat Marg, Elphinstone Road, Mumbai - 400 013 Tel. No. +91 22 6723 9100 | CIN: U99999MH2000PLC128110 | Reg. No. 109



adityabirlacapital.com

All Rights Reserved. No part of this publication may be reproduced or transmitted in any form or by any means, electronic or mechanical, including photocopy, recording or any information storage and retrieval system, without permission in writing from Aditya Birla Sun Life Insurance Company Limited.