Individual Fund Factsheet January 2022

Life Insurance

Aditya Birla Sun Life Insurance Company Limited



Aditya Birla Sun Life Insurance Company Limited | adityabirlasunlifeinsurance.com

LIFE INSURANCE

Aditya Birla Sun Life Insurance Company Limited



PROTECTING INVESTING FINANCING ADVISING

Index	Page No.
Market Outlook	1
Fund Management Details	3
Investment Performance	4
Liquid Plus	6
Assure Fund	7
Income Advantage Fund	8
Income Advantage Guaranteed Fund	9
Protector Fund	10
Builder Fund	11
Balancer Fund	12
Enhancer Fund	13
Creator Fund	14
Magnifier Fund	15
Maximiser Fund	16
Maximiser Guaranteed Fund	17
Super 20 Fund	18
Multiplier Fund	19
Pure Equity Fund	20
Value & Momentum Fund	21
Capped Nifty Index Fund	22
Asset Allocation Fund	23
MNC Fund	24
Platinum Premier Fund	25
Platinum Advantage Fund	26
Foresight Single Pay Fund	27
Foresight 5 Pay Fund	28
Titanium I Fund	29
Pension Nourish Fund	30
Pension Growth Fund	31
Pension Enrich Fund	32
Linked Discontinued Policy Fund	33
Pension Discountinued Fund	34
Annexure	35

Market Update

Economy Review

The key events in the month were -

Domestic Factors

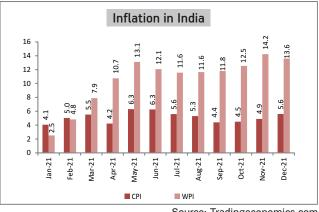
- a) Budget FY2022-23- Nominal GDP growth estimated at 11% for FY23 at Rs 258tn. Fiscal deficit for FY23 has been pegged at 6.4% of GDP and gross borrowing of Rs 14.95tn. Capital expenditure is estimated to go up by 25% yoy to Rs 7.5tn.
- b) GST- December'2021 GST collections (collected in January'2022) recorded the highest collection in GST history at Rs 1,410bn.
- c) Manufacturing PMI- India's manufacturing PMI moderated 54 in January'2022 Vs 55.5 for December'2021.
- d) Trade Deficit Trade deficit for January'2022 came in at \$17.9bn as exports grew 24% yoy to \$34.1bn while imports grew also 24% yoy to \$42.0bn.
- e) World Bank- The World Bank retained its FY2022 GDP growth forecast for India at 8.3% but upgraded it to 8.7% for FY2023 from 7.5% estimated earlier.

Global Factors

- a) FOMC- The FOMC in its first 2022 meeting, indicated that it would begin hiking rates, likely starting in March.
- b) Crude Oil Prices- Brent crude oil prices crossed \$90/bbl in the month of January'2022 due to geopolitical tensions between Russia and Ukraine posing supply side concerns and threats to UAE from Yemen Houthi movement.
- c) **Coronavirus-** Omicron being a very contagious variant has resulted in a spike in Covid cases globally in January'2022 but the infection is mild with a very low fatality rate.

Domestic Macro Economic Data

Inflation - CPI inflation increased to a 5 month high in December'21 to 5.6%. WPI inflation came in at 13.6% in December'21 Vs 14.2% last month, food inflation continues to rise.



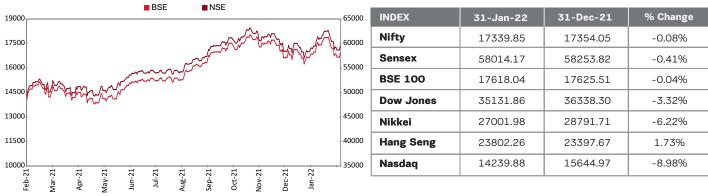
Source: Tradingeconomics.com

Outlook for Equities

In the month of January'2022, Nifty and Sensex was flat over a 1 month period, as rising bond yields globally along with high crude prices continued to weigh on investor sentiments. On the domestic front, Election Commission announced dates for assembly elections for five states starting from 10th February and results to be declared on 10th March. Union budget for FY23 was growth oriented with continued impetus on infrastructure without increasing the tax burden. Government conformed to fiscal consolidation path despite upcoming state elections. During the month of January'2022, FIIs remained net sellers and sold ~\$5.0bn while DIIs bought ~\$2.9bn of Indian equities.

The FY23 Budget highlighted the government's growth focus primarily through an investment and capex push without getting bogged down by higher-thanexpected FY22/23 fiscal deficit target of 6.9%/6.4% of GDP. The Finance Minister focused on sustaining growth and continued higher expenditure over and above the last year's expansionary budget resulting in slightly higher fiscal deficit of 6.4% of GDP. While there is a worry that the higher fiscal deficit will push up interest rates and the government 10 year yield went up to 6.92% but on the positive side the budget estimates are very conservative on the GDP growth estimate of 11.1% vs 12.5% street estimates looking at the current buoyancy. Hence the tax revenues could surprise on the upside and fiscal deficit number could actually be lower than the 6.4% targeted next year. The budget also mentioned that the domestic companies would be earmarked for 68% of defence budget and that should be seen positively for Indian corporates catering to this sector of strategic importance. As a relief, despite being ahead of state elections, the budget did not have any big populist measures, which some investors were nervous about.

Nifty is currently trading at ~21x FY23 P/E, overall valuations are not cheap, hence currently the earnings yield of less than 5.0% is much lower than the expected G-Sec 10yr yield of around 7%. Historically, such levels have led to single-digit returns on benchmark at best, hence the Nifty could be range bound next year. Economic recovery and underlying corporate earnings growth are very strong. We expect Nifty earnings to grow at 21-22% CAGR from FY21-24. We expect investment focussed sectors like infra cap goods, cement to do well and also areas with less demanding valuation like large banks can outperform. Investors can continue to invest in equities from a long term perspective.



Outlook for Debt

Much awaited Union Budget in beginning of February caused fireworks in the bond market, though not entirely surprising but the speed of disappointment in rates market was somewhat unexpected. Firstly, the high number on Government's gross borrowing programme at Rs 14.95tn was much higher than most estimates. This could be subject to some downward revision, however net borrowing at over Rs 11tn is at 4.3% of GDP at an augmented GDP base, up from 4% earlier is a negative surprise. Foreign portfolio investors had built up hopes of tax changes which would pave the way for inclusion of Indian government securities in the global bond indices. Absence of any change on the capital gains tax for FPI's was also not well received.

The budget also had more focus on growth and bringing several off-balance sheet items within the ambit of balance sheet. Reducing of subsidies and higher capital expenditure are some of the budget highlights. FY22 gross fiscal deficit to GDP ratio was revised higher at 6.9% against budgeted estimates of 6.8%. For FY23 gross fiscal deficit to GDP ratio was kept at 6.4% against much anticipated 6.0%.

FY22 Economic Survey touted as recovery on track and noted that given the progress of the vaccination program, economic momentum building back gradually and the likely long-term benefits of supply-side reforms. Real GDP growth is likely to be around 8.0-8.5% in FY23.

India merchandise trade deficit touched \$17.9bn in January'2022 lower than over \$20 bn handle earlier due to decrease in oil imports as well as gold imports. Exports at \$34.1bn, while imports were at \$52.0bn. December'21 CPI inflation increased to 5.59% (November: 4.91%) primarily on base effects. Core CPI inflation fell by 10 bps to 6.20%. December'21 WPI inflation moderated to 13.6% (November: 14.2%). November'21 IIP grew at 1.47% Vs 4% in October'21 as festive season impact faded. Contraction was seen in capital goods production and consumer durables. GST collection showed a robust clip at Rs 1.41tn for January 2022.

Global yields have been witnessing hardening bias, Federal Reserve in its first 2022 meeting, indicated that it would begin hiking rates, likely in March and also indicated that it will soon start the process of reducing its balance sheet soon after the rate hikes begin. This sent dollar strengthening and US yields rising as they touched 1.90% but ended the month lower at 1.78%. Brent crude prices have been on an upward trajectory moving past immediate resistance to end January'2022 at \$91/bbl.

In the near-term; RBI MPC in February'2022 will be watched closely for direction on changes in key rates. RBI OMO sales and management of system liquidity will be of note. Higher-than-expected borrowing announced by Government will be adding to supply pressure. 10 year G-sec closed at 6.68% on 31st January'2022 higher by 23 bps against previous month close. In the near term we expect 10 year yield to be in a range of 6.75%-7.00%. Corporate bond spread with G-sec is at 30 bps and likely to be in a range of 30-40 bps.



Key Indices	31-Jan-22	31-Dec-21	% Change
10 Year G-Sec	6.68	6.45	3.52%
5 Year G-Sec	5.89	5.79	1.71%
91 Day T Bill	3.71	3.59	3.34%
364 Day T-Bill	4.51	4.21	7.13%
Call Rates	3.22	3.64	-11.54%

2

Fund Management Details

Debt Funds	SFIN No	Fund Manager
Liquid Plus	ULIF02807/10/11BSLLIQPLUS109	Ms. Richa Sharma
Assure Fund	ULIF01008/07/05BSLIASSURE109	Ms. Richa Sharma
Income Advantage Fund	ULIF01507/08/08BSLIINCADV109	Ms. Richa Sharma
Income Advantage Guaranteed Fund	ULIF03127/08/13BSLIINADGT109	Ms. Richa Sharma

Balanced Funds	SFIN No	Fund M	Fund Manager			
Datanceu i unus		EquityDebt09Mr. Sandeep JainMs. Richa Sharma09Mr. Sandeep JainMs. Richa Sharma09Mr. Sandeep JainMs. Richa Sharma				
Protector Fund	ULIF00313/03/01BSLPROTECT109	Mr. Sandeep Jain	Ms. Richa Sharma			
Builder Fund	ULIF00113/03/01BSLBUILDER109	Mr. Sandeep Jain	Ms. Richa Sharma			
Balancer Fund	ULIF00931/05/05BSLBALANCE109	Mr. Sandeep Jain	Ms. Richa Sharma			
Enhancer Fund	ULIF00213/03/01BSLENHANCE109	Mr. Sameer Mistry	Ms. Richa Sharma			
Creator Fund	ULIF00704/02/04BSLCREATOR109	Mr. Sandeep Jain	Ms. Richa Sharma			

Equity Funds	SFIN No	Fund M	lanager			
		Equity	Debt			
Magnifier Fund	ULIF00826/06/04BSLIIMAGNI109	Mr. Trilok Agarwal	Ms. Richa Sharma			
Maximiser Fund	ULIF01101/06/07BSLIINMAXI109	Mr. Sameer Mistry	-			
Maximiser Guaranteed Fund	ULIF03027/08/13BSLIMAXGT109	Mr. Sameer Mistry	-			
Super 20 Fund	ULIF01723/06/09BSLSUPER20109	Mr. Sameer Mistry	-			
Multiplier Fund	ULIF01217/10/07BSLINMULTI109	Mr. Bhaumik Bhatia	-			
Pure Equity Fund	ULIF02707/10/11BSLIPUREEQ109	Mr. Trilok Agarwal	-			
Value & Momentum Fund	ULIF02907/10/11BSLIVALUEM109	Mr. Sandeep Jain	-			
Capped Nifty Index Fund	ULIF03530/10/14BSLICNFIDX109	Mr. Bhaumik Bhatia	-			
MNC Fund	ULIF03722/06/18ABSLIMUMNC109	Mr. Trilok Agarwal	Ms. Richa Sharma			
Asset allocation Fund	SFIN No	Fund M	lanager			
Asset allocation Fund		Equity	Debt			
Asset Allocation Fund	ULIF03430/10/14BSLIASTALC109	Mr. Trilok Agarwal	Ms. Richa Sharma			
Pension Funds	SFIN No	Fund M	lanager			
		Equity	Debt			
Pension Nourish Fund	ULIF00604/03/03BSLNOURISH109	Mr. Bhaumik Bhatia	Ms. Richa Sharma			
Pension Growth Fund	ULIF00504/03/03BSLIGROWTH109	Mr. Bhaumik Bhatia	Ms. Richa Sharma			
Pension Enrich Fund	ULIF00404/03/03BSLIENRICH109	Mr. Bhaumik Bhatia	Ms. Richa Sharma			
Guaranteed NAV Funds	SFIN No	Fund Manager				
		Equity	Debt			
Platinum Premier Fund	ULIF02203/02/10BSLPLATPR1109	Mr. Sameer Mistry	Ms. Richa Sharma			
Platinum Advantage Fund	ULIF02408/09/10BSLPLATADV109	Mr. Sameer Mistry	Ms. Richa Sharma			
Foresight Single Pay Fund	ULIF02610/02/11BSLFSITSP1109	Mr. Sameer Mistry	Ms. Richa Sharma			
Foresight 5 Pay Fund	ULIF02510/02/11BSLFSIT5P1109	Mr. Sameer Mistry	Ms. Richa Sharma			
Titanium I Fund	ULIF01911/12/09BSLITITAN1109	Mr. Sameer Mistry	Ms. Richa Sharma			
Discontinued Policy Funds	SFIN No	Fund Manager				
Linked Discontinued Policy Fund	ULIF03205/07/13BSLILDIS109	Ms. Richa	Sharma			
Pension Discontinued Policy Fund	ULIF03305/07/13BSLIPNDIS109	Ms. Richa	Sharma			

Fund Manager	No. of Funds Managed											
Fully Mallager	Debt Fund			Asset allocation Fund	Guaranteed NAV Fund	Pension Fund	Discontinued Policy Fund					
Mr. Sameer Mistry	-	1	3	-	5	-	-					
Mr. Trilok Agarwal	-	-	3	1	-	-	-					
Mr. Sandeep Jain	-	4	1	-	-	-	-					
Mr. Bhaumik Bhatia	-	-	2	-	-	3	-					
Ms. Richa Sharma	4	5	2	1	5	3	2					

Performance at a glance as on 31st January 2022

Individual Funds

Figures in percentage (%)

Returns	Period	Liquid Plus	ВМ	Assure	ВМ	Income Advantage	ВМ	Income Advantage Guarantee	ВМ	Protector	ВМ
	1 month	0.22	0.22	0.16	0.11	-0.06	-0.41	-0.33	-0.44	-0.15	-0.45
Absolute	3 months	0.75	0.68	0.63	0.65	0.39	0.10	0.25	0.01	0.10	-0.16
	6 months	1.47	1.25	1.59	1.47	2.01	1.17	1.40	0.99	2.40	1.93
	1 Year	3.06	2.50	3.65	3.57	3.12	2.05	2.41	1.69	5.06	4.28
	2 Years	3.87	2.86	6.02	5.75	6.95	5.30	6.09	4.93	7.14	7.28
04.00	3 Years	4.80	3.73	7.07	6.72	8.45	6.57	7.67	6.20	8.25	8.01
CAGR	4 Years	5.34	4.41	7.11	6.51	8.21	6.30	7.40	5.92	7.56	7.11
	5 Years	5.53	4.63	6.86	6.05	6.97	5.57	6.51	5.20	7.15	6.63
	Since Inception	6.67	5.99	8.44	6.86	9.40	7.11	8.08	6.87	8.38	7.44

Returns	Period	Builder	ВМ	Balancer	ВМ	Enhancer	ВМ	Creator	вм	Magnifier	вм
	1 month	-0.20	-0.41	-0.20	-0.41	-0.32	-0.39	-0.33	-0.30	0.03	-0.12
Absolute	3 months	0.07	-0.35	-0.11	-0.51	-0.55	-0.61	-0.70	-0.99	-1.53	-1.67
Absolute	6 months	3.30	2.70	3.35	2.93	3.49	3.32	5.29	4.84	8.77	7.43
	1 Year	7.43	6.61	9.18	7.48	9.92	8.65	14.91	13.44	27.47	22.01
	2 Years	8.80	8.90	10.71	9.37	10.24	10.14	13.35	13.01	19.14	16.93
04.05	3 Years	9.54	9.04	10.66	9.23	10.02	9.71	12.65	11.49	15.92	13.65
CAGR	4 Years	8.26	7.64	9.17	7.58	7.84	7.82	9.74	8.62	10.33	9.24
	5 Years	8.23	7.55	9.26	7.69	8.48	8.12	10.94	9.75	13.84	12.01
	Since Inception	9.98	8.31	9.97	8.05	10.69	9.13	11.94	9.50	13.13	12.12

Returns	Period	Maximiser	вм	Maximiser Guarantee		вм	Multiplier		Pure Equity	Value Momentum	BM	Capped Nifty Index	Asset Allocation	MNC
	1 month	-0.04	-0.14	0.57	0.36	-0.47	-1.02	-0.60	-2.89	0.51	-0.14	-0.11	-0.24	-1.02
Absolute	3 months	-1.81	-1.81	-1.52	-1.54	-2.24	-1.02	-0.86	-0.34	-0.07	-1.81	-1.25	-0.34	-1.89
	6 months	8.72	7.80	9.53	9.55	8.65	7.47	7.32	5.19	5.41	7.79	9.51	2.93	1.37
	1 Year	29.76	23.25	27.23	23.97	21.22	38.03	38.05	35.28	29.79	23.24	27.53	6.08	18.50
	2 Years	21.32	17.61	20.33	20.04	16.41	25.94	25.59	26.31	21.07	17.61	21.35	10.58	12.26
04.00	3 Years	17.46	14.13	16.57	17.52	14.27	19.49	18.35	20.35	13.50	14.12	16.60	10.60	-
CAGR	4 Years	11.57	9.43	10.97	12.84	10.54	9.64	8.17	12.82	3.77	9.43	11.69	9.17	-
	5 Years	15.21	12.37	14.26	15.89	13.40	15.20	12.19	16.10	7.27	12.37	14.36	10.17	-
	Since Inception	10.93	8.59	13.21	12.77	9.94	12.84	8.67	17.01	11.65	10.68	12.69	10.84	10.84

End No.							
Fund Name	Weightage	Index	Weightage	Index	Weightage	Index	SFIN
Liquid Plus	-	-	-	-	100%	Crisil Liquid Fund Index	ULIF02807/10/11BSLLIQPLUS109
Assure	-	-	100%	Crisil Short Term Bond Fund Index	-	-	ULIF01008/07/05BSLIASSURE109
Income Advantage	-	-	80%	Crisil Composite Bond Fund Index	20%	Crisil Liquid Fund Index	ULIF01507/08/08BSLIINCADV109
Income Advantage Guaranteed	-	-	80%	Crisil Composite Bond Fund Index	20%	Crisil Liquid Fund Index	ULIF03127/08/13BSLIINADGT109
Protector	10%	BSE 100	80%	Crisil Composite Bond Fund Index	10%	Crisil Liquid Fund Index	ULIF00313/03/01BSLPROTECT109
Builder	20%	BSE 100	70%	Crisil Composite Bond Fund Index	10%	Crisil Liquid Fund Index	ULIF00113/03/01BSLBUILDER109
Balancer	25%	BSE 100	65%	Crisil Composite Bond Fund Index	10%	Crisil Liquid Fund Index	ULIF00931/05/05BSLBALANCE109
Enhancer	30%	BSE 100	60%	Crisil Composite Bond Fund Index	10%	Crisil Liquid Fund Index	ULIF00213/03/01BSLENHANCE109
Creator	50%	BSE 100	40%	Crisil Composite Bond Fund Index	10%	Crisil Liquid Fund Index	ULIF00704/02/04BSLCREATOR109
Magnifier	85%	BSE 100	-	-	15%	Crisil Liquid Fund Index	ULIF00826/06/04BSLIIMAGNI109
Maximiser	90%	BSE 100	-	-	10%	Crisil Liquid Fund Index	ULIF01101/06/07BSLIINMAXI109
Maximiser Guaranteed	-	-	-	-	-	-	ULIF03027/08/13BSLIMAXGT109
Super 20	90%	BSE Sensex	-	-	10%	Crisil Liquid Fund Index	ULIF01723/06/09BSLSUPER20109
Multiplier	90%	Nifty Midcap 100	-	-	10%	Crisil Liquid Fund Index	ULIF01217/10/07BSLINMULTI109
Pure Equity	-	-	-	-	-	-	ULIF02707/10/11BSLIPUREEQ109
Value & Momentum	90%	BSE 100	-	-	10%	Crisil Liquid Fund Index	ULIF02907/10/11BSLIVALUEM109
Asset Allocation	-	-	-	-	-	-	ULIF03430/10/14BSLIASTALC109
MNC	-	-	-	-	-	-	ULIF03722/06/18ABSLIMUMNC109
Capped Nifty Index	-	-	-	-	-	-	ULIF03530/10/14BSLICNFIDX109

Disclaimer:

This document is issued by ABSLI. While all reasonable care has been taken in preparing this document, no responsibility or liability is accepted for errors of fact or for any opinion expressed herein. This document is for information purposes only. It does not constitute any offer, recommendation or solicitation to any person to enter into any transaction or adopt any investment strategy, nor does it constitute any prediction of likely future movements in AVAs. Past performance is not indicative of future performance. We have reviewed the report, and in so far as it includes current or hisroical information, it is believed to be reliable though its accuracy or completeness cannot be guaranteed. Neither Adity ablind Sun Life Insurance Company Limited, nor any person connected with it, accepts any liability arising from the use of this document. You are advised to make your own independent judgment with respect to any matter contained herein. The investment is a subject to investment the funds do not any way indicate their quality, future prospects or returns. The permiting adid in unit linked life insurance policies are subject to investment their quality. Future prospects or returns. The permiting adid number linker explicits are subject to investment in explicit and the unit price of the units may go up or down based on the performance of investment fund and factors influencing the capital market and the policyholder is responsible for his/her decisions Insurance is the subject matter of solicitation.

solicitation. BEWARE OF SPURIOUS PHONE CALLS AND FICTITIOUS/FRAUDULENT OFFERS: IRDA clarifies to public that IRDA or its officials do not involve inactivities like sale of any kind of insurance or financial products nor invest premiums. IRDA does not announce any bonus. Public receiving such phone calls are requested to lodge a police complaint along with details of phone call, number.

4

Performance at a glance as on 31st January 2022

Guaranteed	Jaranteed NAV Funds Figures in percentage (%)										
Returns	Period	Platinum Premier	Platinum Advantage	Foresight - Single Pay	Foresight - 5 Pay	Titanium I					
	1 month	0.11	0.17	0.15	0.12	-0.15					
Absolute	3 months	0.30	0.46	0.41	0.44	-0.46					
	6 months	0.53	0.85	0.79	0.79	-0.89					
	1 Year	1.00	1.69	1.68	1.84	-1.76					
	2 Years	1.42	1.20	3.21	1.66	-1.41					
04.00	3 Years	2.61	2.99	4.91	3.76	0.99					
CAGR	4 Years	2.20	2.68	4.17	3.23	0.71					
	5 Years	4.30	4.72	6.15	5.00	3.61					
	Since Inception	6.67	6.05	7.51	6.26	6.44					

Pension Funds

Figures in percentage (%)

Returns	Period	Pension - Nourish	вм	Pension - Growth	вм	Pension - Enrich	вм
	1 month	-0.23	-0.45	-0.18	-0.41	-0.17	-0.35
Absolute	3 months	0.29	-0.16	-0.07	-0.35	-0.37	-0.61
	6 months	2.71	1.93	3.40	2.70	4.10	3.43
	1 Year	5.38	4.28	8.41	6.61	11.18	9.03
	2 Years	8.60	7.28	10.64	8.90	12.11	10.38
CACD	3 Years	9.35	8.01	10.63	9.04	11.63	9.84
CAGR	4 Years	8.42	7.11	9.23	7.64	9.20	7.79
	5 Years	7.82	6.63	9.27	7.55	9.84	8.34
	Since Inception	8.42	7.41	10.14	8.43	11.31	9.64

Returns	Period	Linked Discontinued Policy Fund	Pension Discontinued Policy Fund
	1 month	0.28	0.29
Absolute	3 months	0.79	0.83
	6 months	1.50	1.52
	1 Year	3.16	3.25
	2 Years	3.51	3.56
04.00	3 Years	4.26	4.24
CAGR	4 Years	4.75	4.70
	5 Years	4.96	4.92
	Since Inception	5.50	5.46

End No.	Benchmark Composition						
Fund Name	Weightage	Index	Weightage	Index	Weightage	Index	SFIN
Platinum Premier	-	-	-	-	-	-	ULIF02203/02/10BSLPLATPR1109
Platinum Advantage	-	-	-	-	-	-	ULIF02408/09/10BSLPLATADV109
Foresight - Single Pay	-	-	-	-	-	-	ULIF02610/02/11BSLFSITSP1109
Foresight - 5 Pay	-	-	-	-	-	-	ULIF02510/02/11BSLFSIT5P1109
Titanium I	-	-	-	-	-	-	ULIF01911/12/09BSLITITAN1109
Pension Nourish	10%	BSE 100	80%	Crisil Composite Bond Fund Index	10%	Crisil Liquid Fund Index	ULIF00604/03/03BSLNOURISH109
Pension Growth	20%	BSE 100	70%	Crisil Composite Bond Fund Index	10%	Crisil Liquid Fund Index	ULIF00504/03/03BSLIGROWTH109
Pension Enrich	35%	BSE 100	55%	Crisil Composite Bond Fund Index	10%	Crisil Liquid Fund Index	ULIF00404/03/03BSLIENRICH109
Linked Discontinued Policy Fund	-	-	-	-	-	-	ULIF03205/07/13BSLILDIS109
Pension Discontinued Policy Fund	-	-	-	-	-	-	ULIF03305/07/13BSLIPNDIS109
						-	

Disclaimer:

This document is issued by ABSLI. While all reasonable care has been taken in preparing this document, no responsibility or liability is accepted for errors of fact or for any opinion expressed herein. This document is for information purposes only. It does not constitute any offer, recommendation or solicitation to any person to enter into any transaction or adopt any investment strategy, nor does it constitute any prediction or solicitation to any person to enter into any transaction or adopt any investment strategy, nor does it constitute any prediction or solicitation to any person to enter into any transaction or adopt any investment strategy, nor does it constitute any prediction or solicitation to any person to enter into any transaction or adopt any investment strategy, nor does it constitute any prediction or solicitation to any person to enter into any transaction or adopt any investment strategy, nor does it constitute any prediction of the use of this document. You are advised to make your own independent judgment with respect to any matter contained herein. The investment risk in investment portfolio is borne by the policyholder. The name of the funds do not in any way indicate their quality, future prospects or returns. The premium paid in unit linked life insurance policies are subject to investment risk associated with capital markets and the unit price of the units may go up or down based on the performance of investment fund and factors influencing the capital market and the policyholder is responsible for his/her decisions Insurance is the subject matter of solicitation. **BEWARE OF SPURIOUS PHONE CALLS AND FICTITIOUS/FRAUDULENT OFFERS**: IRDA clarifies to public that IRDA or its officials do not involve inactivities like sale of any kind of insurance or financial products nor invest premiums. RIDA does not announce any bonus. Public receiving such phone calls are requested to lodge a police complaint along with details of phone call, number.

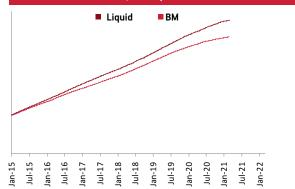
5

OBJECTIVE: To provide superior risk-adjusted returns with low volatility at a high level of safety and liquidity through investments in high quality short term fixed income instruments – upto one year maturity.

STRATEGY: Fund will invest in high quality short-term fixed income instruments – upto one year maturity. The endeavour will be to optimize returns while providing liquidity and safety with very low risk profile.


NAV as on 31st January 2022: ₹18.9623

Asset held as on 31st January 2022: ₹ 264.24 Cr



SECURITIES	Holding
GOVERNMENT SECURITIES	11.61%
364 Days TBill (MD 05/01/2023) 364 Days TBill (MD 12/01/2023) 364 Days TBill (MD 26/01/2023)	3.64% 2.73% 1.81%
8.90% Tamilnadu SDL 2022 (MD 20/09/2022) 9.13% Gujarat SDL 2022 (MD 09/05/2022) 8.92% Tamilnadu SDL 2022 (MD 05/09/2022)	1.54% 1.15% 0.75%
CORPORATE DEBT	59.11%
7.17%Reliance Industries Ltd NCD Ppd Series-D	
(MD 08/11/2022)	7.50%
8.02% Larsen & Toubro Ltd NCD (MD 22/05/2022)	7.27%
2% Tata Steel Ltd NCD (MD 23/04/2022)	6.95%
6.70% NABARD NCD SR 20H (MD 11/11/2022)	6.71%
5.05% Indian Oil Corpn. Ltd. NCD (MD 25/11/2022)	4.74%
7.42% LIC Housing Finance Ltd NCD (MD 15/07/2022)	3.83%
8.90 Bharti Telecom Limited MD(17/02/2022)	2.66%
9.60% Hindalco Industries Ltd. NCD (MD 02/08/2022)	1.94%
7.35% Power Finance Corpn. Ltdpfc-Bs-170-A	
(MD 22/11/2022)	1.93%
8.50% NHPC Ltd NCD SR-T Strrp D (MD 14/07/2022)	1.92%
Other Corporate Debt	13.66%
MMI, Deposits, CBL0 & Others	29.28%

FUND MANAGER: Ms. Richa Sharma **Asset Allocation Rating Profile** AA 3.60% G-Secs Sovereign 13.73% 11.61% MMI, Deposits, CBLO & Others 29.28% AA+ 15.33% AAA 41.57% NCD A1+ 25.77% 59.11% AUM (in Cr.)





Less than 2 years

Fund Update:

The average maturity of the fund has slightly increased to 0.53 years from 0.46 years on a MOM basis.

Liquid plus fund continues to be predominantly invested in highest rated fixed income instruments.

Date of Inception: 09-Mar-12

BENCHMARK: Crisil Liquid Fund Index

Date of Inception: 12-Sep-05

OBJECTIVE: To provide capital conservation at a high level of safety and liquidity through judicious investments in high quality short-term debt.

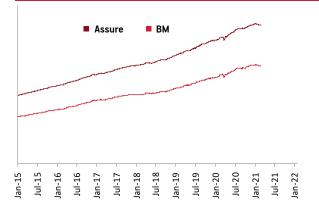
STRATEGY: To generate better return with low level of risk through investment into fixed interest securities having short-term maturity profile.

NAV as on 31st January 2022: ₹ 37.7831

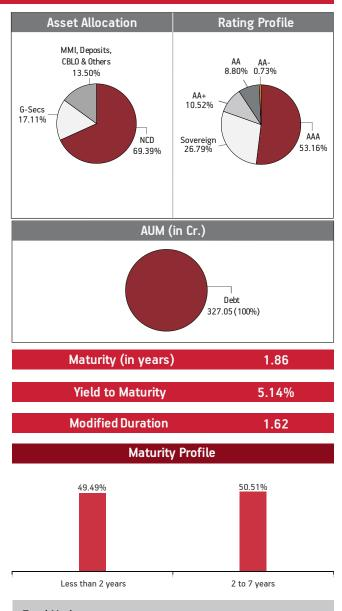
BENCHMARK: Crisil Short Term Bond Fund Index

FUND MANAGER: Ms. Richa Sharma





SECURITIES	Holding
GOVERNMENT SECURITIES	17.11%
4.56% GOI 2023 (MD 29/11/2023)	7.59%
5.22% GOI (MD 15/06/2025)	6.04%
6.84% GOI 2022 (MD 19/12/2022)	1.56%
8.20% Oil Mkt Co GOI Bond 2024 (MD 15/09/2024)	0.98%
9.23% State Developement -Gujrat 2022 (MD 30/03/2022)	0.57%
9.14% State Developement -Andhra Pradesh 2022	
(MD 25/04/2022	0.36%
CORPORATE DEBT	69.39%
5.27% NABARD NCD SR 22B (MD 23/07/2024)	6.66%
6.43% Godrej Industries Ltd. NCD MD (26/04/24) (Step Up)	6.18%
5.40% HDFC Ltd. NCD MD (11/08/2023)	6.13%
8.30% Rural Electrification Corpn. Ltd. NCD (MD 10/04/2025)	4.93%
7.38% Cholamandalam Invt And Fin Co Ltd NCD (MD 31/07/2024)	4.74%
5.70% Kotak Mahindra Prime Ltd NCD (MD 19/07/2024)	4.58%
5.08% HDB Financial Services Ltd NCD	
(MD 28/11/2023)SR-160	4.57%
8.90 Bharti Telecom Limited MD(17/02/2022)	4.29%
8.98% Power Finance Corpn Ltd NCD (MD 08/10/24) Put	2 200/
(08/10/1) 5-70% Paiai Housing Finance Ltd NCD (MD 10/06/2024)	3.30% 3.06%
5.70% Bajaj Housing Finance Ltd NCD (MD 10/06/2024)	
Other Corporate Debt	20.95%
MMI, Deposits, CBL0 & Others	13.50%



Fund Update:

The average maturity of the fund has slightly decreased to 1.86 years from 1.95 years on a MOM basis.

Assure fund continues to be predominantly invested in highest rated fixed income instruments.

Date of Inception: 22-Aug-08

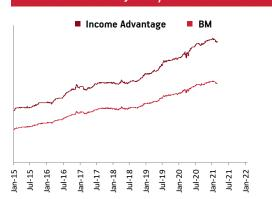
OBJECTIVE: To provide capital preservation and regular income, at a high level of safety over a medium term horizon by investing in high quality debt instruments.

STRATEGY: To actively manage the fund by building a portfolio of fixed income instruments with medium term duration. The fund will invest in government securities, high rated corporate bonds, high quality money market instruments and other fixed income securities. The quality of the assets purchased would aim to minimize the credit risk and liquidity risk of the portfolio. The fund will maintain reasonable level of liquidity.

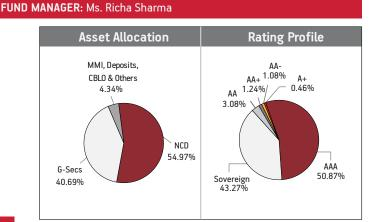
NAV as on 31st January 2022: ₹ 33.4681


Asset held as on 31st January 2022: ₹ 860.57 Cr

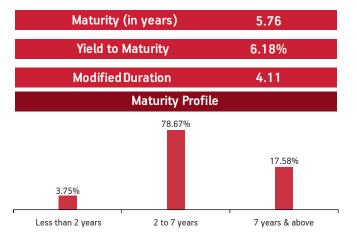
BENCHMARK: Crisil Composite Bond Fund Index & Crisil Liquid Fund Index



SECURITIES	Holding
GOVERNMENT SECURITIES	40.69%
5.15% GOI 2025 (MD 09/11/2025)	11.36%
5.63% GOI 2026 (MD 12/04/2026)	8.63%
6.67% GOI 2035 (MD 15/12/2035)	8.38%
7.27% GOI (MD 08/04/2026) 7.26% GOI (MD 14/01/2029)	3.04% 3.02%
6.64% GOI 2035 (MD 16/06/2035)	2.43%
6.99% GOI 2051 (MD 15/12/2051)	2.24%
8.18% State Developement Loan-Tamilnadu 2028	
(MD 19/12/2028)	0.88%
7.32% GOI 2024 (MD 28/01/2024)	0.22%
8.28% GOI 2027 (MD 21/09/2027)	0.19%
Other Government Securities	0.28%
CORPORATE DEBT	54.97%
5.55% Kotak Mahindra Prime Ltd NCD (MD 20/05/2024)	4.65%
5.55% Kotak Mahindra Prime Ltd NCD (MD 20/05/2024) 8.05% NTPC Ltd NCD (MD 05/05/2026)-Series 60	4.65% 4.57%
8.05% NTPC Ltd NCD (MD 05/05/2026)-Series 60	4.57%
8.05% NTPC Ltd NCD (MD 05/05/2026)-Series 60 9.05 HDFC Ltd. NCD Series U-001 (MD 16/10/2028)	4.57% 3.27%
8.05% NTPC Ltd NCD (MD 05/05/2026)-Series 60 9.05 HDFC Ltd. NCD Series U-001 (MD 16/10/2028) 7.79% LIC Housing Finance Ltd NCD (MD 18/10/2024)	4.57% 3.27% 3.05%
8.05% NTPC Ltd NCD (MD 05/05/2026)-Series 60 9.05 HDFC Ltd. NCD Series U-001 (MD 16/10/2028) 7.79% LIC Housing Finance Ltd NCD (MD 18/10/2024) 6.35% HDB Financial Services Ltd NCD (MD 11/09/2026)	4.57% 3.27% 3.05% 2.91%
8.05% NTPC Ltd NCD (MD 05/05/2026)-Series 60 9.05 HDFC Ltd. NCD Series U-001 (MD 16/10/2028) 7.79% LIC Housing Finance Ltd NCD (MD 18/10/2024) 6.35% HDB Financial Services Ltd NCD (MD 11/09/2026) 5.72% Axis Finance Limited (MD 21/06/24) 5.40% Kotak Mahindra Prime Ltd NCD (MD 20/09/2024)	4.57% 3.27% 3.05% 2.91% 2.91%
8.05% NTPC Ltd NCD (MD 05/05/2026)-Series 60 9.05 HDFC Ltd. NCD Series U-001 (MD 16/10/2028) 7.79% LIC Housing Finance Ltd NCD (MD 18/10/2024) 6.35% HDB Financial Services Ltd NCD (MD 11/09/2026) 5.72% Axis Finance Limited (MD 21/06/24) 5.40% Kotak Mahindra Prime Ltd NCD (MD 20/09/2024) 8.65% Power Finance Corpn. Ltd. NCD (MD 28/12/2024)	4.57% 3.27% 3.05% 2.91% 2.91% 2.88%
8.05% NTPC Ltd NCD (MD 05/05/2026)-Series 60 9.05 HDFC Ltd. NCD Series U-001 (MD 16/10/2028) 7.79% LIC Housing Finance Ltd NCD (MD 18/10/2024) 6.35% HDB Financial Services Ltd NCD (MD 11/09/2026) 5.72% Axis Finance Limited (MD 21/06/24) 5.40% Kotak Mahindra Prime Ltd NCD (MD 20/09/2024) 8.65% Power Finance Corpn. Ltd. NCD (MD 28/12/2024) 7.58% Godrej Industries Ltd. NCD MD (28/09/28) (Step Up	4.57% 3.27% 3.05% 2.91% 2.88% 2.50% 2.34%
8.05% NTPC Ltd NCD (MD 05/05/2026)-Series 60 9.05 HDFC Ltd. NCD Series U-001 (MD 16/10/2028) 7.79% LIC Housing Finance Ltd NCD (MD 18/10/2024) 6.35% HDB Financial Services Ltd NCD (MD 11/09/2026) 5.72% Axis Finance Limited (MD 21/06/24) 5.40% Kotak Mahindra Prime Ltd NCD (MD 20/09/2024) 8.65% Power Finance Corpn. Ltd. NCD (MD 28/12/2024)	4.57% 3.27% 3.05% 2.91% 2.88% 2.50%







Fund Update:

Exposure to G-secs has increased to 40.69% from 31.11% and MMI has decreased to 4.34% from 10.10% on a MOM basis.

Income Advantage fund continues to be predominantly invested in highest rated fixed income instruments.

Income Advantage Guaranteed Fund SFIN No.ULIF03127/08/13BSLIINADGT109

About The Fund

Date of Inception: 01-Jan-14

OBJECTIVE: To provide capital preservation and regular income, at a high level of safety over a medium term horizon by investing in high quality debt instruments.

STRATEGY: To actively manage the fund by building a portfolio of fixed income instruments with medium term duration. The fund will invest in government securities, high rated corporate bonds, high quality money market instruments and other fixed income securities. The quality of the assets purchased would aim to minimize the credit risk and liquidity risk of the portfolio. The fund will maintain reasonable level of liquidity.

NAV as on 31st January 2022: ₹ 18.7443

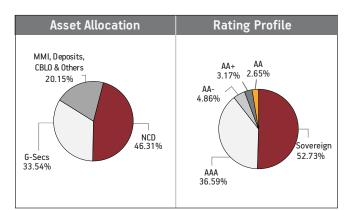
Asset held as on 31st January 2022: ₹ 118.44 Cr

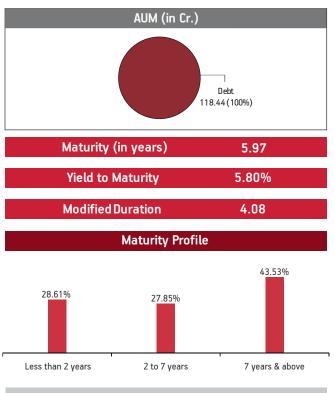
Income Advantage Guranteed BM Jan-16 Jul-16 Jan-19 Jul-20 Jan-22 an-15 Jul-18 Jul-15 an-17 Jul-17 Jan-18 Jul-19 Jan-20 an-21 Jul-21

SECURITIES	Holding
GOVERNMENT SECURITIES	33.54%
7.40% GOI 2035 (MD 09/09/2035)	8.65%
7.59% GOI 2029 (MD 20/03/2029)	8.47%
7.57% GOI (MD 17/06/2033)	4.43%
6.67% GOI 2035 (MD 15/12/2035)	4.06%
5.15% GOI 2025 (MD 09/11/2025)	3.30%
8.60% GOI 2028 (MD 02/06/2028)	1.87%
8.18% State Developement Loan-Tamilnadu 2028	
(MD 19/12/2028)	1.81%
8.30% GOI 2040 (MD 02/07/2040)	0.94%
CORPORATE DEBT	46.31%
10.90% Au Small Finance Bank Limited NCD	
(MD 30/05/2025)	4.76%
8.51% NABARD NCD (MD 19/12/2033) Series LTIF 3C	4.69%
5.27% NABARD NCD SR 22B (MD 23/07/2024)	3.68%
8.14% Nuclear Power Corpn Of India Ltd (MD 25/03/2026) SR-X	3.61%
6.67% HDFC Life Insurance Co Ltd Call(29/07/25)	5.0170
MD(29/07/30)	3.28%
2% Tata Steel Ltd NCD (MD 23/04/2022)	3.10%
Aditya Birla Fashion & Retail Ltd Zcb S-6	
(MD 11/11/2022)	2.60%
7.68% Power Finance Corporation Ltd	2.47%
(MD 15/07/2030) SR 201	2.47%
8.50% NHPC Ltd NCD SR-T Strrp L (MD 14/07/2030) 6.80% SBI 15 Year Basel 3 Tier 2	Z.3Z%0
[Call 21/8/30](21/08/2035)	2.02%
Other Corporate Debt	13.77%
MMI, Deposits, CBL0 & Others	20.15%

BENCHMARK: Crisil Composite Bond Fund Index & Crisil Liquid Fund Index

FUND MANAGER: Ms. Richa Sharma





Fund Update:

Exposure to G-secs has increased to 33.54% from 29.52% and MMI has decreased to 20.15% from 21.88% on a MOM basis.

Income Advantage Guaranteed fund continues to be predominantly invested in highest rated fixed income instruments.

an-15

lul-15 an-16 lul-16 an-17 lul-17

Date of Inception: 22-Mar-01

AA 0.96%

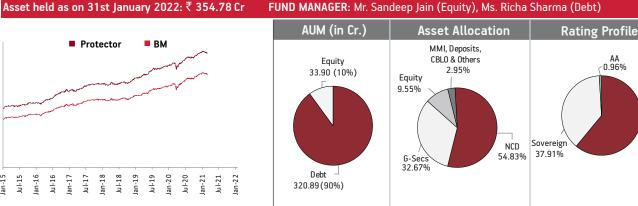
AAA

51.13%

OBJECTIVE: To generate consistent returns through active management of a fixed income portfolio and focus on creating a long-term equity portfolio, which will enhance the yield of the composite portfolio with minimum risk appetite.

STRATEGY: To invest in fixed income securities with marginal exposure to equity up to 10% at low level of risk. This investment fund is suitable for those who want to preserve their capital and earn steady return on investment through higher exposure to debt securities.

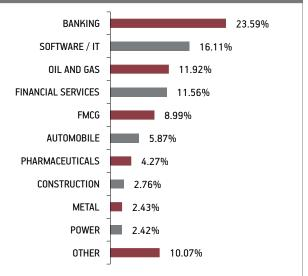
NAV as on 31st January 2022: ₹ 53.6168



SECURITIES	Holding
GOVERNMENT SECURITIES	32.67%
5.22% GOI (MD 15/06/2025)	12.54%
6.67% GOI 2035 (MD 15/12/2035)	5.42%
7.88% GOI 2030 (MD 19/03/2030)	4.54%
6.45% GOI 2029 (MD 07/10/2029)	4.20%
6.99% GOI 2051 (MD 15/12/2051)	2.72%
8.60% GOI 2028 (MD 02/06/2028)	1.56%
7.63% GOI 2059 (MD 17/06/2059)	1.17%
8.32% GOI (MD 02/08/2032)	0.53%
CORPORATE DEBT	54.83%
7.49% Nhai NCD MD (01/08/2029)	7.28%
5.65% Bajaj Finance Limited NCD (MD 10/05/2024) 7.40% Rural Electrification Corpn. Ltd. NCD	6.51%
(MD 26/11/2024)	6.47%
7.79% LIC Housing Finance Ltd NCD (MD 18/10/2024)	5.92%
6.48% Sundaram Finance Ltd. NCD (MD 15/05/2026)	5.67%
5.70% Kotak Mahindra Prime Ltd NCD (MD 19/07/2024)	4.23%
8.05% HDFC NCD (MD 22/10/2029)-W003 SR 9.25% Power Grid Corporation Ltd NCD (MD 09/03/2027)	3.01% 1.59%
8.85% Axis Bank NCD (MD 05/12/2024)	1.59%
8.45% HDFC Ltd. NCD MD (18/05/2026) (Series P - 012)	1.52%
Other Corporate Debt	11.12%
EQUITY	9.55%
Reliance Industries Limited	0.91%
HDFC Bank Limited	0.31%
Infosys Limited	0.73%
ICICI Bank Limited	0.64%
Housing Development Finance Corporation	0.50%
Tata Consultancy Services Limited	0.46%
Kotak Mahindra Bank Limited	0.28%
Axis Bank Limited	0.27%
Larsen And Toubro Limited	0.26%
State Bank Of India	0.25%
Other Equity	4.47%
MMI, Deposits, CBL0 & Others	2.95%

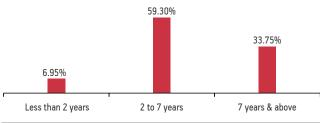
Sectoral Allocation

BENCHMARK: BSE 100, Crisil Composite Bond Fund Index & Crisil Liquid Fund Index



Maturity (in years) 6.15 **Yield to Maturity** 6.10% **Modified Duration** 4.14

Maturity Profile



Fund Update:

Exposure to G-secs has increased to 32.67% from 29.98% and MMI has decreased to 2.95% from 5.37% on a MOM basis.

Protector fund continues to be predominantly invested in highest rated fixed income instruments.

Date of Inception: 22-Mar-01

OBJECTIVE: To build your capital and generate better returns at moderate level of risk, over a medium or long-term period through a balance of investment in equity and debt.

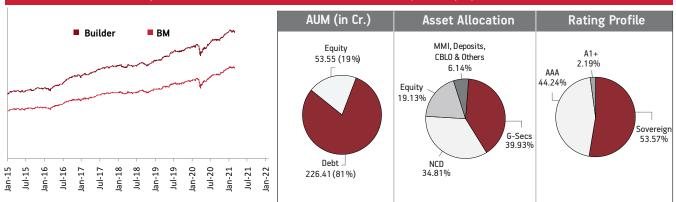
STRATEGY: To generate better return with moderate level of risk through active management of fixed income portfolio and focus on creating long term equity portfolio, which will enhance yield of composite portfolio with low level of risk appetite.

NAV as on 31st January 2022: ₹ 72.8116

Asset held as on 31st January 2022: ₹ 279.96 Cr

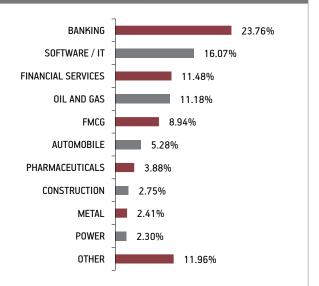
FUND MANAGER: Mr. Sandeep Jain (Equity), Ms. Richa Sharma (Debt)

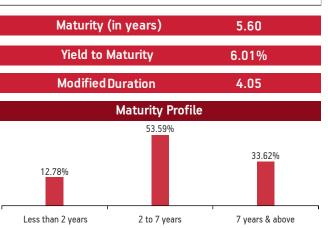
BENCHMARK: BSE 100, Crisil Composite Bond Fund Index & Crisil Liquid Fund Index



SECURITIES	Holding
GOVERNMENT SECURITIES	39.93%
5.22% GOI (MD 15/06/2025) 8.28% GOI 2027 (MD 21/09/2027) 6.97% GOI 2026 (MD 06/09/2026) 6.19% GOI 2034 (MD 16/09/2034) 7.88% GOI 2030 (MD 19/03/2030) 6.45% GOI 2029 (MD 07/10/2029) 6.67% GOI 2025 (MD 15/12/2035) 8.24% GOI (MD 15/02/2027) 8.30% GOI 2040 (MD 02/07/2040) 8.08% GOI (MD 02/08/2022)	7.06% 6.34% 5.18% 4.97% 3.83% 3.55% 3.43% 3.11% 1.39% 1.06%
CORPORATE DEBT	34.81%
5.70% Kotak Mahindra Prime Ltd NCD (MD 19/07/2024) 7.10% NABARD GOI Fully Serviced NCD (MD 08/02/2030) 9.25% Power Grid Corporation Ltd NCD (MD 09/03/2027) 9.475% Aditya Birla Finance Ltd NCD G-8 (MD 18/03/2022) 8.85% Axis Bank NCD (MD 05/12/2024) 8.29% MTNL NCD (MD 28/11/2024) Series Iv-D 2014 8.12% Export Import Bank Of India NCD (MD 25/04/2031) SR-T02 8.50% NHPC Ltd NCD SR-T Strrp D (MD 14/07/2022)	7.14% 5.45% 3.22% 2.88% 1.93% 1.91% 1.91% 1.82%
8.45% HDFC Ltd. NCD MD (18/05/2026) (Series P - 012) 7.79% LIC Housing Finance Ltd NCD (MD 18/10/2024) Other Corporate Debt	1.54% 1.13% 5.90%
EQUITY	19.13%
Reliance Industries Limited Infosys Limited HDFC Bank Limited ICICI Bank Limited Housing Development Finance Corporation Tata Consultancy Services Limited Kotak Mahindra Bank Limited State Bank Of India Axis Bank Limited Larsen And Toubro Limited Other Equity	1.82% 1.51% 1.28% 1.00% 0.91% 0.58% 0.56% 0.54% 0.53% 8.90%
MMI, Deposits, CBL0 & Others	6.14%

Sectoral Allocation





Fund Update:

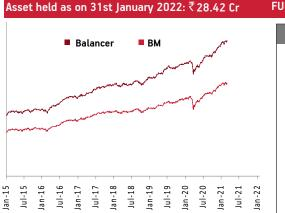
Exposure to NCD has slightly decreased to 34.81% from 34.89% and MMI has decreased to 6.14% from 8.42% on a MOM basis.

Builder fund continues to be predominantly invested in highest rated fixed income instruments.

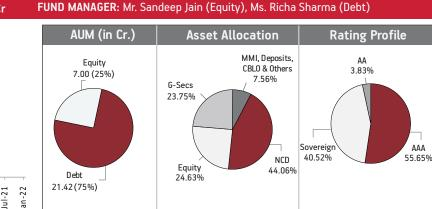
11

OBJECTIVE: The objective of this investment fund is to achieve value creation of the policyholder at an average risk level over medium to long-term period.

STRATEGY: The strategy is to invest predominantly in debt securities with an additional exposure to equity, maintaining medium term duration profile of the portfolio.



NAV as on 31st January 2022: ₹ 48.1760

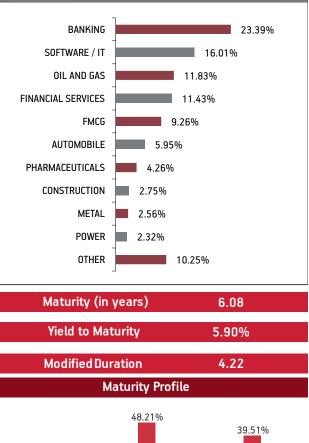


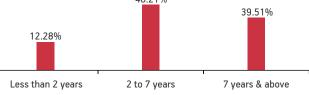
BENCHMARK: BSE 100, Crisil Composite Bond Fund Index & Crisil Liquid Fund Index

SECURITIES	Holding
GOVERNMENT SECURITIES	23.75%
6.67% GOI 2035 (MD 15/12/2035)	15.90%
5.15% GOI 2025 (MD 09/11/2025)	6.88%
8.28% GOI (MD 15/02/2032)	0.97%
CORPORATE DEBT	44.06%
7.40% Rural Electrification Corpn. Ltd. NCD	
(MD 26/11/2024)	9.17%
5.75% Sundaram Finance Ltd. NCD (MD 07/05/2024)	8.86% 7.07%
5.65% Bajaj Finance Limited NCD (MD 10/05/2024) 8.51% NABARD NCD (MD 19/12/2033) Series LTIF 3C	7.07% 5.47%
7.99% LIC Housing Finance Ltd.NCD (MD 12/07/2029)	J.47 %
[Put120721]	4.11%
8.25% Indian Railway Fin Corp NCD (MD 28/02/2024)	3.72%
7.85% Indian Hotels Co Ltd (MD 15/04/2022) S-1	2.83%
7.13% LIC Housing Finance Ltd NCD (MD 28/11/2031)	2.82%
EQUITY	24.63%
Reliance Industries Limited	2.34%
HDFC Bank Limited	1.93%
Infosys Limited	1.83%
Housing Development Finance Corporation	1.63% 1.28%
Tata Consultancy Services Limited	1.12%
Kotak Mahindra Bank Limited	0.74%
Larsen And Toubro Limited	0.68%
Axis Bank Limited	0.67%
State Bank Of India	0.66%
Other Equity	11.74%
MMI, Deposits, CBL0 & Others	7.56%

Sectoral Allocation

Date of Inception: 18-Jul-05





Fund Update:

Exposure to equities has decreased to 24.63% from 25.14% and MMI has increased to 7.56% from 2.31% on a MOM basis.

Balancer fund continues to be predominantly invested in highest rated fixed income instruments.

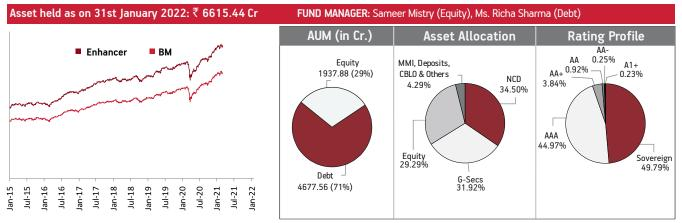
Date of Inception: 22-Mar-01

OBJECTIVE: To grow capital through enhanced returns over a medium to long-term period through investments in equity and debt instruments, thereby providing a good balance between risk and return. This investment fund is suitable for those who want to earn higher return on investment through balanced exposure to equity and debt securities.

STRATEGY: To earn capital appreciation by maintaining a diversified equity portfolio and seek to earn regular returns on the fixed income portfolio by active management resulting in wealth creation for policy owners.

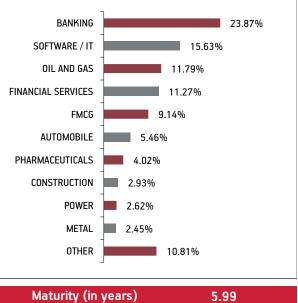
NAV as on 31st January 2022: ₹ 83.3230

BENCHMARK: BSE 100, Crisil Composite Bond Fund Index & Crisil Liquid Fund Index



SECURITIES	Holding
GOVERNMENT SECURITIES	31.92%
8.60% GOI 2028 (MD 02/06/2028)	2.39%
5.15% GOI 2025 (MD 09/11/2025) 8.24% GOI (MD 15/02/2027)	2.22% 1.83%
7.32% GOI 2024 (MD 28/01/2024)	1.58%
9.23% GOI 2043 (MD 23/12/2043)	1.56%
6.67% GOI 2035 (MD 15/12/2035) 7.88% GOI 2030 (MD 19/03/2030)	1.45% 1.38%
7.40% GOI 2030 (MD 19/03/2030) 7.40% GOI 2035 (MD 09/09/2035)	1.38%
6.97% GOI 2026 (MD 06/09/2026)	1.31%
8.33% GOI 2036 (07/06/2036)	1.24%
Other Government Securities	15.63%
CORPORATE DEBT	34.50%
6.69% NTPC Ltd NCD (MD 13/09/2031) 7.30% Power Grid Corporation NCD (MD 19/06/2027)	1.47% 1.17%
5.27% NABARD NCD SR 22B (MD 23/07/2024)	0.97%
6.40% NABARD NCD (MD 31/07/2023)	0.83%
8.90% SBI 10 Year Basel 3 Compliant Tier 2 SR 1 (02/11/28)	0.80%
9.55% Hindalco Industries Ltd. NCD (MD 25/04/2022)	0.78%
5.53% NABARD NCD SR 21H (MD 22/02/2024) 5.75% Sundaram Finance Ltd. NCD (MD 07/05/2024)	0.76% 0.76%
5.23% NABARD NCD SR 22C (MD 31/01/2025)	0.75%
6.80% SBI 15 Year Basel 3 Tier 2 [Call 21/8/30] (21/08/2035)	0.69%
Other Corporate Debt	25.53%
EQUITY	29.29%
Reliance Industries Limited	2.68%
HDFC Bank Limited	2.44%
Infosys Limited ICICI Bank Limited	2.18% 2.01%
Housing Development Finance Corporation	1.51%
Tata Consultancy Services Limited	1.25%
Kotak Mahindra Bank Limited	0.79%
Hindustan Unilever Limited Larsen And Toubro Limited	0.77% 0.77%
State Bank Of India	0.77%
Other Equity	14.18%
MMI, Deposits, CBLO & Others	4.29%

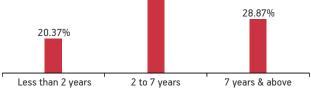
Sectoral Allocation



Yield to Maturity 6.05%

Modified Duration 4.15





Fund Update:

Exposure to equities has decreased to 29.29% from 30.64% and MMI has increased to 4.29% from 3.83% on a MOM basis.

Enhancer fund continues to be predominantly invested in highest rated fixed income instruments. 13

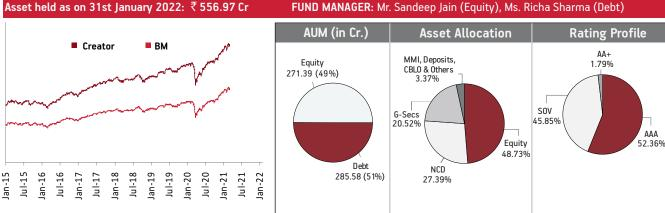
Date of Inception: 23-Feb-04

OBJECTIVE: To achieve optimum balance between growth and stability to provide long-term capital appreciation with balance level of risk by investing in fixed income securities and high quality equity security. This fund option is for those who are willing to take average to high level of risk to earn attractive returns over a long period of time.

STRATEGY: To invest into fixed income securities & maintaining diversified equity portfolio along with active fund management of the policyholder's wealth in long run.

NAV as on 31st January 2022: ₹ 75.7130

BENCHMARK: BSE 100, Crisil Composite Bond Fund Index & Crisil Liquid Fund Index

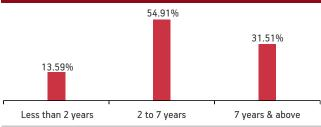


SECURITIES	Holding
GOVERNMENT SECURITIES	20.52%
5.15% GOI 2025 (MD 09/11/2025) 6.67% GOI 2035 (MD 15/12/2035) 7.69% GOI 2043 (MD 17/06/2043) 6.97% GOI 2026 (MD 06/09/2026) 7.88% GOI 2030 (MD 19/03/2030) 7.57% GOI (MD 17/06/2033) 0% STRIPS GOI 2040(MD 02/01/2026) 0% STRIPS GOI 2040(MD 02/07/2026) 8.13% GOI (MD 21/09/2022) 0% STRIPS GOI 2040(MD 02/07/2029) 0ther Government Securities	6.32% 3.94% 1.98% 1.86% 0.96% 0.94% 0.77% 0.74% 0.59% 0.59% 1.81%
CORPORATE DEBT	27.39%
5.50% Indian Oil Corpn. Ltd. NCD (MD 20/10/2025) 8.05% NTPC Ltd NCD (MD 05/05/2026)-Series 60 7.79% LIC Housing Finance Ltd NCD (MD 18/10/2024) 6.90% Rural Electrification Corpn.Ltd.NCD	4.93% 4.01% 2.64%
(MD 31/01/2031)204A 8.51% NABARD NCD (MD 19/12/2033) Series LTIF 3C 5.75% Sundaram Finance Ltd. NCD (MD 07/05/2024) 7.34% Power Finance Corpn. Ltd. NCD (MD 29/09/2035) 9.475% Aditya Birla Finance Ltd NCD G-8 (MD 18/03/2022) 8.02% BPCL Ltd NCD (MD 11/03/2024) 7.79% Power Finance Corpn. Ltd. NCD (MD 22/07/2030) 0ther Corporate Debt	1.42% 1.32% 1.27% 1.26% 1.17% 1.14% 1.13% 7.11%
EQUITY	48.73%
Reliance Industries Limited HDFC Bank Limited Infosys Limited ICICI Bank Limited Housing Development Finance Corporation Tata Consultancy Services Limited Kotak Mahindra Bank Limited Larsen And Toubro Limited State Bank Of India Axis Bank Limited Other Equity	4.54% 3.84% 3.71% 3.25% 2.49% 2.27% 1.41% 1.38% 1.33% 1.32% 23.19%
MMI, Deposits, CBL0 & Others	3.37%

Sectoral Allocation BANKING 23.33% SOFTWARE / IT 15.59% FINANCIAL SERVICES 11.57% OIL AND GAS 11.07% FMCG 8.66% AUTOMOBILE 6.92% PHARMACEUTICALS 4.32% CONSTRUCTION 2.84% POWER 2.34% METAL 2.27% OTHER 11.07%

Maturity (in years)	5.90
Yield to Maturity	5.99%
Modified Duration	4.15





Fund Update:

Exposure to equities has decreased to 48.73% from 49.94% and MMI has decreased to 3.37% from 5.29% on a MOM basis.

Creator fund continues to be predominantly invested in large cap stocks and maintains a well diversified portfolio with investments made across various sectors.

Jan-15

Date of Inception: 12-Aug-04

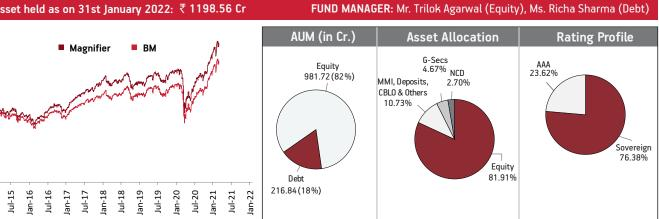
OBJECTIVE: To maximize wealth by actively managing a diversified equity portfolio.

STRATEGY: To invest in high quality equity security to provide long-term capital appreciation with high level of risk. This fund is suitable for those who want to have wealth maximization over long-term period with equity market dynamics.

NAV as on 31st January 2022: ₹ 86.4193

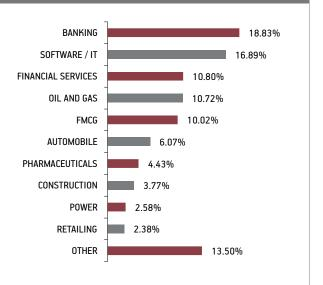
Asset held as on 31st January 2022: ₹ 1198.56 Cr

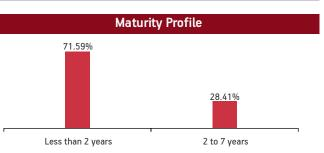
BENCHMARK: BSE 100 & Crisil Liquid Fund Index



SECURITIES	Holding
GOVERNMENT SECURITIES	4.67%
0% STRIPS GOI 2061 (MD 22/08/2023) 0% STRIPS GOI 2061 (MD 22/02/2022) 0% STRIPS GOI 2061 (MD 22/08/2022) 0% STRIPS GOI 2036 (MD 07/12/2022) 0% STRIPS GOI 2061 (MD 22/02/2024) 0% STRIPS GOI 2061 (MD 22/08/2024) 0% STRIPS GOI 2061 (MD 22/02/2025) 8.20% GOI (MD 15/02/2022)	1.18% 0.84% 0.60% 0.38% 0.37% 0.36% 0.10%
CORPORATE DEBT	2.70%
7.00% India Infradebt Ltd NCD (MD 12/11/2025) 7.00% HDFC Ltd NCD (MD 19/05/22) Series X-004 6.80% Hindustan Petroleum Corp Ltd NCD	2.13% 0.25%
(MD 15/12/2022) 6.70% NABARD NCD SR 20H (MD 11/11/2022)	0.23% 0.08%
EQUITY	81.91%
Reliance Industries Limited Infosys Limited	7.92% 6.98%
HDFC Bank Limited	5.24%
ICICI Bank Limited	5.16%
Housing Development Finance Corporation	4.71%
Tata Consultancy Services Limited	3.84% 2.64%
Larsen And Toubro Limited Hindustan Unilever Limited	2.64%
ITC Limited	2.07%
Bajaj Finance Limited	2.02%
	20.000/
Other Equity MMI, Deposits, CBLO & Others	38.98%

Sectoral Allocation





Fund Update:

Exposure to equities has decreased to 81.91% from 82.75% and MMI has increased to 10.73% from 8.76% on a MOM basis.

Magnifier fund continues to be predominantly invested in large cap stocks and maintains a well diversified portfolio with investments made across various sectors.

Modified Duration of the Fund is 1.09.

Date of Inception: 12-Jun-07

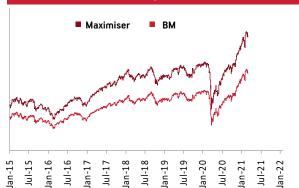
OBJECTIVE: To provide long term capital appreciation by actively managing a well-diversified equity portfolio of fundamentally strong blue chip companies. Further, the fund seeks to provide a cushion against the sudden volatility in the equities through some investments in short term money market instruments.

STRATEGY: To build and actively manage a well-diversified equity portfolio of value and growth driven stocks by following a research focused investment approach. While appreciating the high risk associated with equities, the fund would attempt to maximize the risk-return pay off for the long-term advantage of the policyholders. The fund will also explore the option of having exposure to quality mid cap stocks. The non-equity portion of the fund will be invested in good rated (P1/A1 & above) money market instruments and fixed deposits. The fund will also maintain a reasonable level of liquidity.

NAV as on 31st January 2022: ₹ 45.7050

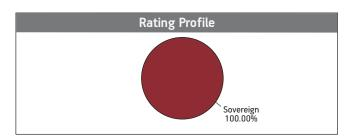
Asset held as on 31st January 2022: ₹ 2338.40 Cr

BENCHMARK: BSE 100 & Crisil Liquid Fund Index

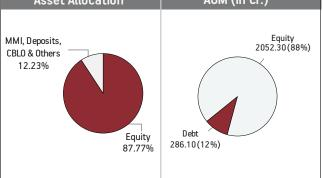


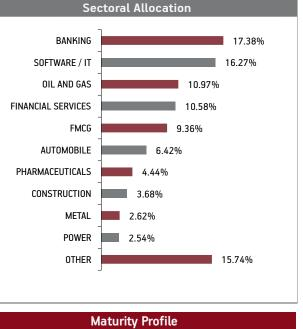
SECURITIES	Holding
EQUITY	87.77%
Reliance Industries Limited	8.13%
Infosys Limited	7.54%
ICICI Bank Limited	5.48%
Housing Development Finance Corporation	5.13%
HDFC Bank Limited	5.12%
Tata Consultancy Services Limited	3.77%
Larsen And Toubro Limited	2.94%
Hindustan Unilever Limited	2.67%
Bharti Airtel Limited	2.11%
ITC Limited	2.11%
Other Equity	42.78%

MMI, Deposits, CBLO & Others









100.00 %

Less than 2 years

Fund Update:

Exposure to equities has decreased to 87.77% from 90.03% and MMI has increased to 12.23% from 9.59% on a MOM basis.

Maximiser fund is predominantly invested in large cap stocks and maintains a well diversified portfolio with investments made across various sectors.

Refer annexure for complete portfolio details.

16

12.23%

Maximiser Guaranteed Fund SFIN No.ULIF03027/08/13BSLIMAXGT109

About The Fund

Date of Inception: 01-Jan-14

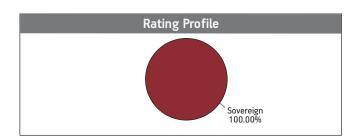
OBJECTIVE: To provide long term capital appreciation by actively managing a well-diversified equity portfolio of fundamentally strong bluechip companies. Further, the fund seeks to provide a cushion against the sudden volatility in the equities through some investments in short-term money market instruments.

STRATEGY: To build and actively manage a well-diversified equity portfolio of value and growth driven stocks by following a research focused investment approach. While appreciating the high risk associated with equities, the fund would attempt to maximise the risk-return pay off for the long-term advantage of the policyholders. The fund will also explore the option of having exposure to quality mid-cap stocks. The non-equity portion of the fund will be invested in good rated (P1/A1 & above) money market instruments and fixed deposits. The fund will also maintain a reasonable level of liquidity.


NAV as on 31st January 2022: ₹ 27.2713

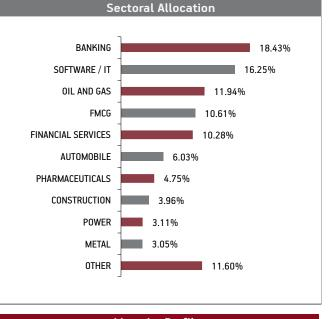
Asset held as on 31st January 2022: ₹ 8.17 Cr

SECURITIES	Holding
EQUITY	86.32%
Reliance Industries Limited	8.53%
Infosys Limited	7.54%
ICICI Bank Limited	5.71%
HDFC Bank Limited	5.30%
Housing Development Finance Corporation	5.26%
Tata Consultancy Services Limited	4.44%
Larsen And Toubro Limited	3.41%
Hindustan Unilever Limited	2.77%
Bajaj Finance Limited	2.74%
ITC Limited	2.15%
Other Equity	38.45%
MMI, Deposits, CBI 0 & Others	13 68%



FUND MANAGER: Mr. Sameer Mistry (Head - Equity)





Maturity Profile



Less than 2 years

Fund Update:

Exposure to equities has slightly decreased to 86.32% from 86.65% and MMI has slightly increased to 13.68% from 13.35% on a MOM basis.

Maximiser Guaranteed fund is predominantly invested in large cap stocks and maintains a well diversified portfolio with investments made across various sectors.

OBJECTIVE: To generate long-term capital appreciation for policy holders by making investments in fundamentally strong and liquid large cap companies.

STRATEGY: To build and actively manage an equity portfolio of 20 fundamentally strong large cap stocks in terms of market capitalization by following an in-depth research-focused investment approach. The fund will attempt to adequately diversify across sectors. The fund will invest in companies having financial strength, robust, efficient & visionary management, enjoying competitive advantage along with good growth prospects & adequate market liquidity. The fund will adopt a disciplined yet flexible long-term approach towards investing with a focus on generating long-term capital appreciation. The non-equity portion of the fund will be invested in high rated money market instruments and fixed deposits. The fund will also maintain reasonable level of liquidity.

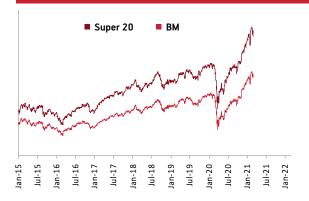
NAV as on 31st January 2022: ₹ 45.3347

Asset held as on 31st January 2022: ₹ 1432.70 Cr


BENCHMARK: BSE Sensex & Crisil Liquid Fund Index

Date of Inception: 06-Jul-09

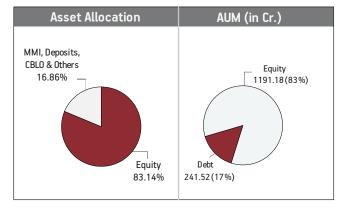
FUND MANAGER: Mr. Sameer Mistry (Head - Equity)

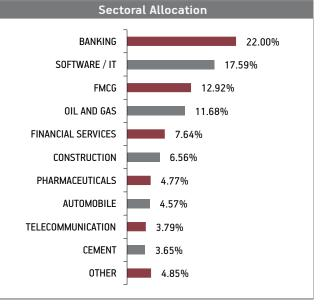


SECURITIES	Holding
EQUITY	83.14%
Reliance Industries Limited	9.71%
Infosys Limited	9.62%
HDFC Bank Limited	7.02%
ICICI Bank Limited	6.47%
Housing Development Finance Corporation	6.35%
Hindustan Unilever Limited	5.79%
Larsen And Toubro Limited	5.45%
Tata Consultancy Services Limited	5.01%
Bharti Airtel Limited	3.15%
Ultratech Cement Limited	3.03%
Other Equity	21.54%



MMI, Deposits, CBLO & Others





Maturity Profile



Less than 2 years

Fund Update:

Exposure to equities has decreased to 83.14% from 84.30% and MMI has increased to 16.86% from 15.70% on a MOM basis.

Super 20 fund is predominantly invested in large cap stocks and maintains a concentrated portfolio.

Refer annexure for complete portfolio details.

16.86%

Date of Inception: 30-Oct-07

OBJECTIVE: To provide long-term wealth maximization by actively managing a well-diversified equity portfolio, predominantly comprising of companies whose market capitalisation is close to Rs. 1000 crores and above.

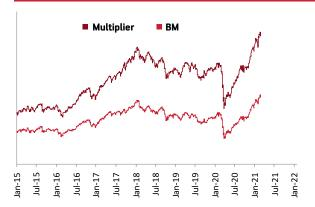
STRATEGY: To build and actively manage a well-diversified equity portfolio of value and growth driven stocks by following a research driven investment approach. The investments would be predominantly made in mid-cap stocks, with an option to invest 30% in large-cap stocks as well. While appreciating the high risk associated with equities, the fund would attempt to maximize the risk-return pay-off for the long-term advantage of the policyholders. The fund will also maintain reasonable level of liquidity.

NAV as on 31st January 2022: ₹ 56.0182

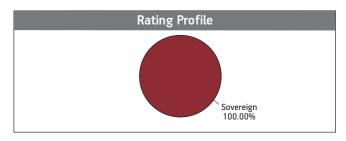
BENCHMARK: Nifty Midcap 100 & Crisil Liquid Fund Index

FUND MANAGER: Mr. Bhaumik Bhatia

Asset held as on 31st January 2022: ₹ 2504.76 Cr



SECURITIES	Holding
GOVERNMENT SECURITIES	1.01%
0% STRIPS GOI 2061(MD 22/08/2026)	0.16%
0% STRIPS GOI 2061(MD 22/08/2028)	0.13%
0% STRIPS GOI 2061(MD 22/02/2029)	0.13%
0% STRIPS GOI 2061(MD 22/08/2029)	0.12%
0% STRIPS GOI 2061(MD 22/02/2030)	0.12%
0% STRIPS GOI 2061(MD 22/08/2030)	0.11%
0% STRIPS GOI 2061(MD 22/02/2031)	0.11%
0% STRIPS GOI 2061(MD 22/08/2031)	0.11%
0% STRIPS GOI 2061(MD 22/02/2027)	0.01%
0% STRIPS GOI 2061(MD 22/08/2027)	0.01%
Other Government Securities	0.01%
EQUITY	95.75%
EQUITY Tata Power Company Limited	95.75% 2.96%
Tata Power Company Limited	2.96%
Tata Power Company Limited Adani Total Gas Limited	2.96% 2.92%
Tata Power Company Limited Adani Total Gas Limited Mphasis Limited	2.96% 2.92% 2.20%
Tata Power Company Limited Adani Total Gas Limited Mphasis Limited Zee Entertainment Enterprises Limited	2.96% 2.92% 2.20% 2.03%
Tata Power Company Limited Adani Total Gas Limited Mphasis Limited Zee Entertainment Enterprises Limited Max Financial Services Limited	2.96% 2.92% 2.20% 2.03% 1.98% 1.92% 1.88%
Tata Power Company Limited Adani Total Gas Limited Mphasis Limited Zee Entertainment Enterprises Limited Max Financial Services Limited SRF Limited	2.96% 2.92% 2.20% 2.03% 1.98% 1.92%
Tata Power Company Limited Adani Total Gas Limited Mphasis Limited Zee Entertainment Enterprises Limited Max Financial Services Limited SRF Limited Fedral Bank Limited Ashok Leyland Limited Fv 1 Shriram Transport Finance Company Limited	2.96% 2.92% 2.20% 2.03% 1.98% 1.92% 1.88% 1.79% 1.79%
Tata Power Company Limited Adani Total Gas Limited Mphasis Limited Zee Entertainment Enterprises Limited Max Financial Services Limited SRF Limited Fedral Bank Limited Ashok Leyland Limited Fv 1	2.96% 2.92% 2.20% 2.03% 1.98% 1.92% 1.88% 1.79% 1.79% 1.79%
Tata Power Company Limited Adani Total Gas Limited Mphasis Limited Zee Entertainment Enterprises Limited Max Financial Services Limited SRF Limited Fedral Bank Limited Ashok Leyland Limited Fv 1 Shriram Transport Finance Company Limited	2.96% 2.92% 2.20% 2.03% 1.98% 1.92% 1.88% 1.79% 1.79%



Asset AllocationAUM (in Cr.)MMI, Deposits,
CBL0 & OthersG-Secs
1.01%3.24%1.01%

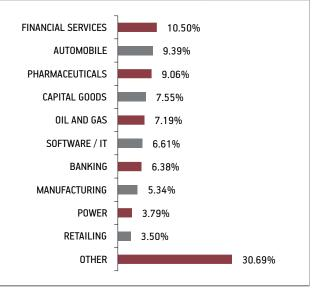


Debt

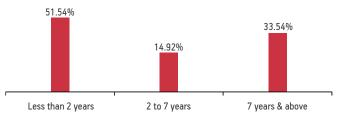
106.55 (4%)

Equity

95.75%



Maturity Profile



Fund Update:

Exposure to equities has decreased to 95.75% from 96.29% and MMI has slightly increased to 3.24% from 3.12% on MOM basis.

Multiplier fund is predominantly invested in high quality mid cap stocks and maintains a well diversified portfolio with investments made across various sectors.

Date of Inception: 09-Mar-12

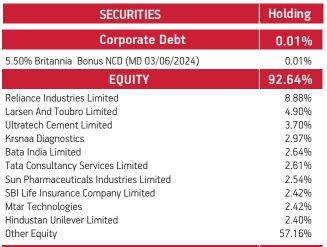
OBJECTIVE: To provide long-term wealth creation by actively managing portfolio through investment in selective businesses. Fund will not invest in businesses that provide goods or services in gambling, lottery /contests, animal produce, liquor, tobacco, entertainment like films or hotels, banks and financial institutions.

STRATEGY: To build and actively manage a well-diversified equity portfolio of value and growth driven fundamentally strong companies by following a research-focused investment approach. Equity investments in companies will be made in strict compliance with the objective of the fund. The fund will not invest in banks and financial institutions and companies whose interest income exceeds 3% of total revenues. Investment in leveraged-firms is restrained on the provision that heavily indebted companies ought to serve a considerable amount of their revenue in interest payments.

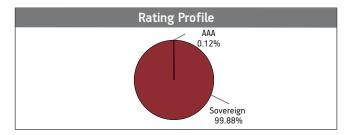
NAV as on 31st January 2022: ₹ 47.3951

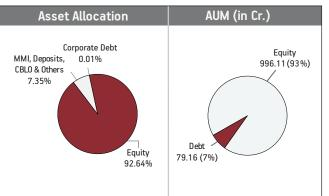
Asset held as on 31st January 2022: ₹ 1075.27 Cr

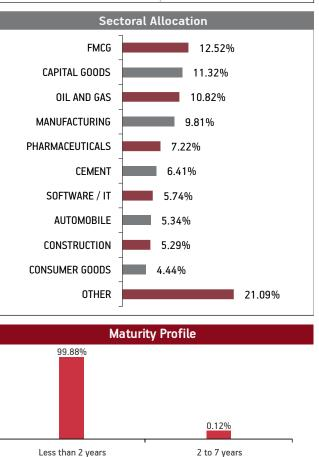
FUND MANAGER: Mr. Trilok Agarwal











Fund Update:

Exposure to equities has decreased to 92.64% from 93.03% and MMI has increased to 7.35% from 6.96% on a MOM basis.

Pure Equity fund maintains a diversified portfolio across various sectors excluding Media, Financial and Liquor sector.

Value & Momentum Fund SFIN No.ULIF02907/10/11BSLIVALUEM109

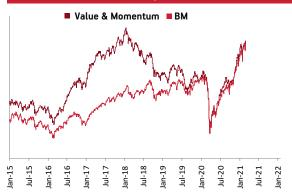
About The Fund

OBJECTIVE: To provide long-term wealth maximization by managing a well-diversified equity portfolio predominantly comprising of deep value stocks with strong price and earnings momentum.

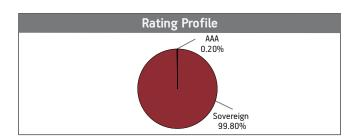
STRATEGY: To build and manage a well-diversified equity portfolio of value and momentum driven stocks by following a prudent mix of qualitative and quantitative investment factors. This strategy has outperformed the broader market indices over long-term. The fund would seek to identify companies, which have attractive business fundamentals, competent management and prospects of robust future growth and are yet available at a discount to their intrinsic value and display good momentum. The fund will also maintain reasonable levels of liquidity.

NAV as on 31st January 2022: ₹ 29.7736

Asset held as on 31st January 2022: ₹ 632.70 Cr

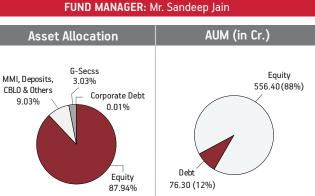


SECURITIES	Holding
Government Securities	3.03%
0% STRIPS GOI 2061(MD 22/08/2029) 0% STRIPS GOI 2061(MD 22/02/2030) 0% STRIPS GOI 2061(MD 22/08/2026) 0% STRIPS GOI 2061(MD 22/02/2026)	0.97% 0.94% 0.61% 0.51%
Corporate Debt	0.01%
5.50% Britannia Bonus NCD (MD 03/06/2024)	0.01%
EQUITY	87.94%
Infosys Limited ICICI Bank Limited HDFC Bank Limited Tata Consultancy Services Limited Housing Development Finance Corporation Sanofi India Limited Aia Engineering Limited Bharat Dynamics Ltd Tata Power Company Limited Larsen And Toubro Limited Other Equity	6.94% 5.33% 4.67% 4.34% 3.82% 3.26% 2.97% 2.82% 2.57% 2.53% 48.69%
MMI, Deposits, CBLO & Others	9.03%

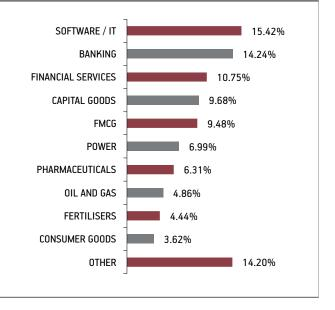


BENCHMARK: BSE 100 & Crisil Liquid Fund Index

Date of Inception: 09-Mar-12



Sectoral Allocation



Fund Update:

Exposure to equities has decreased to 87.94% from 89.81% and MMI has increased to 9.03% from 8.24% on a MOM basis.

Value & Momentum fund is predominantly invested in quality midcap stocks complying with value criteria.

Date of Inception: 24-Sep-15

OBJECTIVE: To provide capital appreciation by investing in a portfolio of equity shares that form part of a capped nifty Index.

1.21%

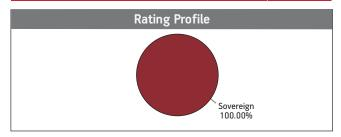
STRATEGY: To invest in all the equity shares that form part of the Capped Nifty in the same proportion as the Capped Nifty. The Capped Nifty Index will have all 50 companies that form part of Nifty index and will be rebalanced on a quarterly basis. The index composition will change with every change in the price of Nifty constituents. Rebalancing to meet the capping requirements will be done on a quarterly basis.

NAV as on 31st January 2022: ₹ 21.3781

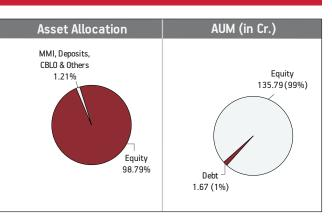
Asset held as on 31st January 2022: ₹137.46 Cr

SECURITIES	Holding
EQUITY	98.79%
Reliance Industries Limited	8.94%
Infosys Limited	6.07%
HDFC Bank Limited	5.73%
ICICI Bank Limited	4.84%
Larsen And Toubro Limited	4.73%
Hindustan Unilever Limited	4.16%
Housing Development Finance Corporation	4.00%
ITC Limited	3.95%
Tata Consultancy Services Limited	3.69%
Bharti Airtel Limited	3.53%
Other Equity	49.14%

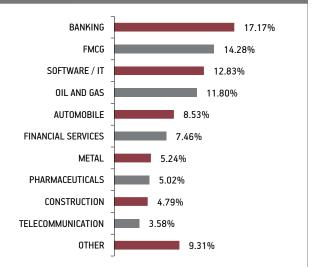
MMI, Deposits, CBL0 & Others



FUND MANAGER: Mr. Bhaumik Bhatia



Sectoral Allocation



Fund Update:

Exposure to equities has slightly increased to 98.79% from 98.23% and MMI has slightly decreased to 1.21% from 1.77% on a MOM basis.

Capped Nifty Index fund continues to be invested in all equity shares forming part of the nifty index.

Date of Inception: 24-Sep-15

OBJECTIVE: To provide capital appreciation by investing in a suitable mix of cash, debt and equities. The investment strategy will involve a flexible policy for allocating assets among equities, bonds and cash.

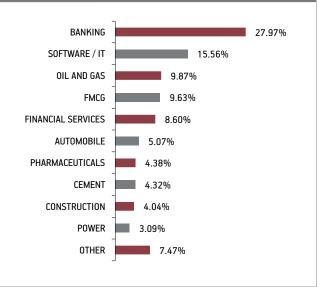
STRATEGY: To appropriately allocate money between equity, debt and money market instruments, to take advantage of the movement of asset prices resulting from changing financial and economic conditions.

NAV as on 31st January 2022: ₹ 19.2448

Asset held as on 31st January 2022: ₹ 231.86 Ci

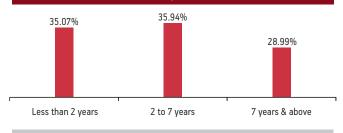
ID MANAGER: Mr. Trilok Agarwal (Equity), Ms. Richa Sharma (Debt)		
	Asset Allocation	Rating Profile
Equ 20.8		AA+ 5.56% 5.56% 72.72% AAA 21.73%

Sectoral Allocation



Maturity (in years) 4.42 **Yield to Maturity** 5.50% **Modified Duration** 3.82

Maturity Profile



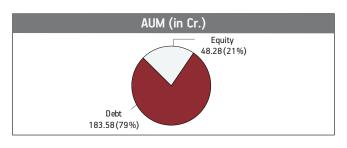
Fund Update:

Exposure to equities has slightly increased to 20.82% from 20.43% and MMI has increased to 14.38% from 11.12% on a MOM basis.

Asset Allocation fund continues to be predominantly invested in large cap stocks and highest rated fixed income instruments.

theld as an	24-4 1	 221 06 6-	

GOVERNMENT SECURITIES 364 Days TBill (MD 10/02/2022) 5.15% GOI 2025 (MD 09/11/2025) 9.16% State Developement -Rajasthan 2028 SPL SDL (MD 18/10/2 0% STRIPS GOI 2061 (MD 22/02/2031) 0% STRIPS GOI 2061 (MD 22/02/2031) 0% STRIPS GOI 2061 (MD 22/02/2032) 6.18% GOI (MD 04/11/2024) 0% STRIPS GOI 2061 (MD 22/08/2032) 0% STRIPS GOI 2061 (MD 22/08/2032) 0% STRIPS GOI 2061 (MD 22/08/2032) 0% STRIPS GOI 2061 (MD 22/08/2030) 0% STRIPS GOI 2061 (MD 22/07/2027) 0ther Government Securities CORPORATE DEBT 8.20% Power Grid Corporation NCD (MD 23/01/2025) SR-Xlviii S 7.89% Can Fin Homes Ltd. NCD MD (18/05/2022) Series 6	43.44% 6.46% 2.95% 2.40% 2.37% 2.30% 2.22% 2.20% 2.11% 2.08% 1.66% 1.66% 16.67% 21.35%
5.15% GOI 2025 (MD 09/11/2025) 9.16% State Developement -Rajasthan 2028 SPL SDL (MD 18/10/2 0% STRIPS GOI 2061 (MD 22/02/2031) 0% STRIPS GOI 2061 (MD 22/02/2032) 6.18% GOI (MD 04/11/2024) 0% STRIPS GOI 2061 (MD 22/08/2032) 0% STRIPS GOI 2061 (MD 22/08/2032) 0% STRIPS GOI 2061 (MD 22/08/2030) 0% STRIPS GOI 2061 (MD 22/08/2030) 0% STRIPS GOI 2040 (MD 02/07/2027) Other Government Securities CORPORATE DEBT 8.20% Power Grid Corporation NCD (MD 23/01/2025) SR-XIviii S 7.89% Can Fin Homes Ltd. NCD MD (18/05/2022) Series 6	2.95% 2.40% 2.37% 2.22% 2.20% 2.11% 2.08% 1.66% 16.67%
9.16% State Developement -Rajasthan 2028 SPL SDL (MD 18/10/2 0% STRIPS GOI 2061(MD 22/02/2031) 0% STRIPS GOI 2061(MD 22/08/2031) 0% STRIPS GOI 2061(MD 22/02/2032) 6.18% GOI (MD 04/11/2024) 0% STRIPS GOI 2061(MD 22/08/2032) 0% STRIPS GOI 2061(MD 22/08/2030) 0% STRIPS GOI 2061(MD 22/08/2030) 0% STRIPS GOI 2061(MD 22/07/2027) 0ther Government Securities CORPORATE DEBT 8.20% Power Grid Corporation NCD (MD 23/01/2025) SR-XIviii S 7.89% Can Fin Homes Ltd. NCD MD (18/05/2022) Series 6	2.40% 2.37% 2.22% 2.20% 2.11% 2.08% 1.66% 16.67%
SDL (MD 18/10/2 0% STRIPS GOI 2061 (MD 22/02/2031) 0% STRIPS GOI 2061 (MD 22/08/2031) 0% STRIPS GOI 2061 (MD 22/02/2032) 6.18% GOI (MD 04/11/2024) 0% STRIPS GOI 2061 (MD 22/08/2032) 0% STRIPS GOI 2061 (MD 22/08/2030) 0% STRIPS GOI 2061 (MD 22/08/2030) 0% STRIPS GOI 2040 (MD 02/07/2027) 0ther Government Securities CORPORATE DEBT 8.20% Power Grid Corporation NCD (MD 23/01/2025) SR-Xlviii S 7.89% Can Fin Homes Ltd. NCD MD (18/05/2022) Series 6	2.37% 2.30% 2.22% 2.20% 2.11% 2.08% 1.66% 16.67%
0% STRIPS GOI 2061 (MD 22/02/2031) 0% STRIPS GOI 2061 (MD 22/08/2031) 0% STRIPS GOI 2061 (MD 22/02/2032) 6.18% GOI (MD 04/11/2024) 0% STRIPS GOI 2061 (MD 22/08/2032) 0% STRIPS GOI 2061 (MD 22/08/2030) 0% STRIPS GOI 2040 (MD 02/07/2027) 0ther Government Securities CORPORATE DEBT 8.20% Power Grid Corporation NCD (MD 23/01/2025) SR-Xlviii S 7.89% Can Fin Homes Ltd. NCD MD (18/05/2022) Series 6	2.37% 2.30% 2.22% 2.20% 2.11% 2.08% 1.66% 16.67%
0% STRIPS GOI 2061 (MD 22/08/2031) 0% STRIPS GOI 2061 (MD 22/02/2032) 6.18% GOI (MD 04/11/2024) 0% STRIPS GOI 2061 (MD 22/08/2032) 0% STRIPS GOI 2061 (MD 22/08/2030) 0% STRIPS GOI 2040 (MD 02/07/2027) 0ther Government Securities CORPORATE DEBT 8.20% Power Grid Corporation NCD (MD 23/01/2025) SR-Xlviii S 7.89% Can Fin Homes Ltd. NCD MD (18/05/2022) Series 6	2.22% 2.20% 2.11% 2.08% 1.66% 16.67%
6.18% GOI (MD 04/11/2024) 0% STRIPS GOI 2061(MD 22/08/2032) 0% STRIPS GOI 2061(MD 22/08/2030) 0% STRIPS GOI 2040(MD 02/07/2027) 0ther Government Securities CORPORATE DEBT 8.20% Power Grid Corporation NCD (MD 23/01/2025) SR-Xlviii S 7.89% Can Fin Homes Ltd. NCD MD (18/05/2022) Series 6	2.20% 2.11% 2.08% 1.66% 16.67%
0% STRIPS GOI 2061 (MD 22/08/2032) 0% STRIPS GOI 2061 (MD 22/08/2030) 0% STRIPS GOI 2040 (MD 02/07/2027) 0ther Government Securities CORPORATE DEBT 8.20% Power Grid Corporation NCD (MD 23/01/2025) SR-Xlviii S 7.89% Can Fin Homes Ltd. NCD MD (18/05/2022) Series 6	2.11% 2.08% 1.66% 16.67%
0% STRIPS GOI 2061 (MD 22/08/2030) 0% STRIPS GOI 2040 (MD 02/07/2027) 0ther Government Securities CORPORATE DEBT 8.20% Power Grid Corporation NCD (MD 23/01/2025) SR-Xlviii S 7.89% Can Fin Homes Ltd. NCD MD (18/05/2022) Series 6	2.08% 1.66% 16.67%
0% STRIPS GOI 2040(MD 02/07/2027) Other Government Securities CORPORATE DEBT 8.20% Power Grid Corporation NCD (MD 23/01/2025) SR-Xlviii S 7.89% Can Fin Homes Ltd. NCD MD (18/05/2022) Series 6	1.66% 16.67%
Other Government Securities CORPORATE DEBT 8.20% Power Grid Corporation NCD (MD 23/01/2025) SR-Xlviii S 7.89% Can Fin Homes Ltd. NCD MD (18/05/2022) Series 6	16.67%
CORPORATE DEBT 8.20% Power Grid Corporation NCD (MD 23/01/2025) SR-Xlviii S 7.89% Can Fin Homes Ltd. NCD MD (18/05/2022) Series 6	
8.20% Power Grid Corporation NCD (MD 23/01/2025) SR-Xlviii S 7.89% Can Fin Homes Ltd. NCD MD (18/05/2022) Series 6	21.33%0
SR-Xlviii S 7.89% Can Fin Homes Ltd. NCD MD (18/05/2022) Series 6	
7.89% Can Fin Homes Ltd. NCD MD (18/05/2022) Series 6	4.60%
	4.35%
8.70% Power Grid Corporation NCD (MD 15/07/2028) [C] 7.69% BPCL Ltd NCD (MD 16/01/2023)-2018–Series I	2.40% 1.77%
Tata Ind Ltd. Zero Coupon (6.69% Xirr) NCD	1.7770
(MD 16/01/2026)	1.40%
7.41% Power Finance Corpn. Ltd. NCD (MD 25/02/2030) 8.55% HDFC Ltd NCD (MD 27/03/2029)	1.33% 1.32%
9.475% Aditya Birla Finance Ltd NCD G-8	1.52/0
(MD 18/03/2022)	1.30%
5.50% Indian Oil Corpn. Ltd. NCD (MD 20/10/2025) 8.40% Power Grid Corporation NCD (MD 27/05/2030) [L]	0.76% 0.57%
Other Corporate Debt	1.55%
EQUITY	20.82%
Reliance Industries Limited	2.06%
HDFC Bank Limited	2.05%
Infosys Limited	1.83%
ICICI Bank Limited Housing Development Finance Corporation	1.66% 1.26%
Tata Consultancy Services Limited	1.24%
Kotak Mahindra Bank Limited	0.90%
Larsen And Toubro Limited	0.84%
Hindustan Unilever Limited Axis Bank Limited	0.63% 0.62%
Other Equity	7.73%
MMI, Deposits, CBL0 & Others	



Refer annexure for complete portfolio details.

FUN

Date of Inception: 15-Feb-19

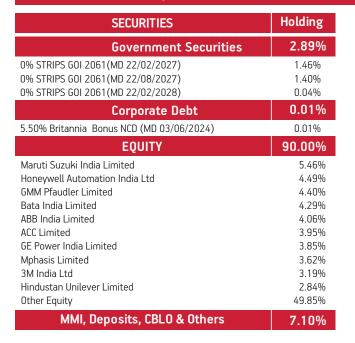
OBJECTIVE: To provide capital appreciation by investing in equity and equity related instruments of multi-national companies.

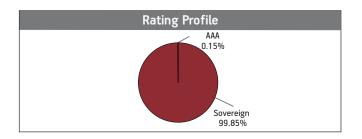
STRATEGY: The fund will predominantly invest in companies where FII / FDI and MNC parent combined holding is more than 50%. This theme has outperformed the broader market indices over long-term. The companies chosen are likely to have above average growth, enjoy distinct competitive advantages, and have superior financial strengths. The fund will also invest in high quality money market instruments and maintain adequate liquidity.

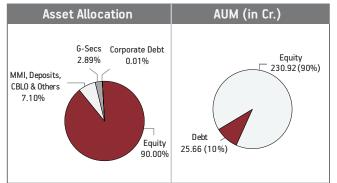
NAV as on 31st January 2022: ₹ 13.5625

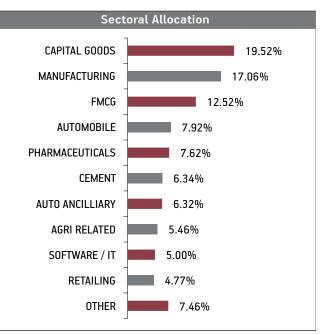
Asset held as on 31st January 2022: ₹ 256.58 Cr

FUND MANAGER: Mr. Trilok Agarwal (Equity), Ms. Richa Sharma (Debt)









Fund Update:


Exposure to equities has slightly decreased to 90.00% from 90.31% and MMI has increased to 7.10% from 4.38% on a MOM basis.

MNC Fund predominantly invests in companies where $\mathsf{FII}/\mathsf{FDI}$ and MNC parent combined holding is above 50%.

Date of Inception: 15-Feb-10

OBJECTIVE: To optimise the participation in an actively managed well-diversified equity portfolio of fundamentally strong blue chip companies while using debt instruments and derivatives to lock-in capital appreciations. The use of derivatives will be for hedging purposes only and as approved by the IRDA.

STRATEGY: To dynamically manage the allocation between equities and fixed income instruments, while using derivatives when necessary and for hedging purposes only. The equity investment strategy will revolve around building and actively managing a well-diversified equity portfolio of value & growth driven fundamentally strong blue chip companies by following a research-focused investment approach. On the fixed income side, investments will be made in government securities, high rated corporate bonds and money market instruments.



Yield to Maturity	3.15%
-------------------	-------



Fund Update:

Exposure to MMI has remains constant to 100.00% on a MOM basis.

Platinum Premier fund continues to be predominantly invested in large cap stocks and highest rated fixed income instruments.

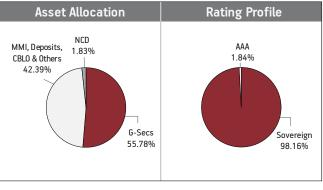
Date of Inception: 20-Sep-10

OBJECTIVE: To optimize the participation in an actively managed well-diversified equity portfolio of fundamentally strong blue chip companies while using debt instruments and derivatives to lock-in capital appreciations. The use of derivatives will be for hedgingpurposes only and as approved by the IRDA.

STRATEGY: To dynamically manage the allocation between equities and fixed income instruments, while using derivatives when necessary and for hedging purposes only. The equity investment strategy will revolve around building and actively managing awell-diversified equity portfolio of value & growth driven fundamentally strong blue-chipcompanies by following a research-focused investment approach. On the fixed income side, investments will be made in government securities, high rated corporate bonds and money market instruments.

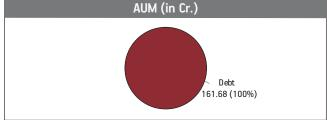
NAV as on 31st January 2022: ₹ 19.5118

Asset held as on 31st January 2022: ₹ 161.68 Cr FUND MANAGER: Mr. Sameer Mistry (Head - Equity), Ms. Richa Sharma (Debt) Holding SECURITIES **Asset Allocation GOVERNMENT SECURITIES** 55.78% NCD MMI, Deposits, 91 Days TBill (MD 24/03/2022) 30.77% 1.83% CBLO & Others 8.08% GOI (MD 02/08/2022) 15.75% 42.39% 8.15% GOI 2022 (MD 11/06/2022) 9.26% **CORPORATE DEBT** 1.83% 7.17% Reliance Industries Ltd NCD Ppd Series-D G-Secs (MD 08/11/2022) 1.26% 55.78% 8.49% NTPC Ltd Bonus NCD Part Redemption MD (25/03/2025) (FV) 0.57% MMI, Deposits, CBL0 & Others 42.39%



Maturity (in years) 0.19 **Yield to Maturity** 3.55%





Fund Update:

Less than 2 years

Exposure to G-secs has increased to 55.78% from 51.30%, NCD has slightly increased to 1.83% from 1.69% and MMI has decreased to 42.39% from 47.01% on a MOM basis.

0.58%

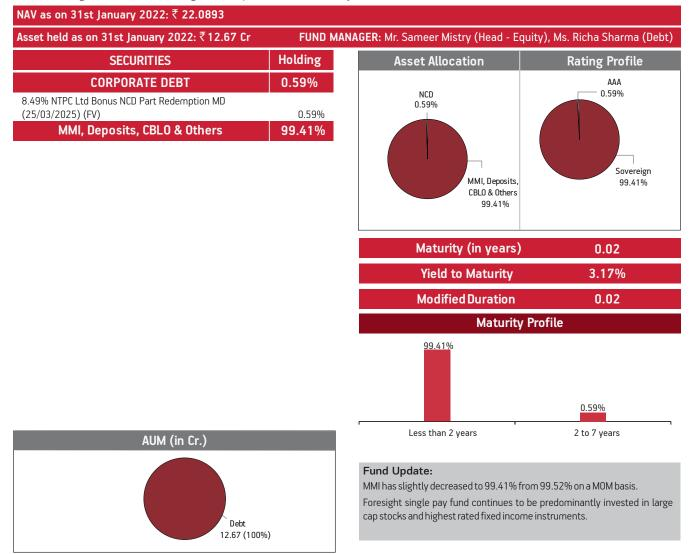
2 to 7 years

Platinum advantage fund continues to be predominantly invested in large cap stocks and highest rated fixed income instruments.

Date of Inception: 22-Feb-11

OBJECTIVE: To optimise the participation in an actively managed well-diversified equity portfolio of fundamentally strong blue chip companies while using debt instruments and derivatives to lock-in capital appreciations. The use of derivatives will be for hedging purposes only and as approved by the IRDA.

STRATEGY: To dynamically manage the allocation between equities and fixed income instruments, while using derivatives when necessary and for hedging purposes only. The equity investment strategy will revolve around building and actively managing a well-diversified equity portfolio of value & growth driven fundamentally strong blue-chip companies by following a research-focused investment approach. On the fixed income side, investments will be made in government securities, high rated corporate bonds and money market instruments.



OBJECTIVE: To optimise the participation in an actively managed well-diversified equity portfolio of fundamentally strong blue chip companies while using debt instruments and derivatives to lock-in capital appreciations. The use of derivatives will be for hedging purposes only and as approved by the IRDA.

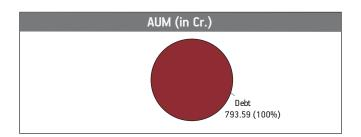
STRATEGY: To dynamically manage the allocation between equities and fixed income instruments, while using derivatives when necessary and for hedging purposes only. The equity investment strategy will revolve around building and actively managing a well-diversified equity portfolio of value & growth driven fundamentally strong blue-chip companies by following a research-focused investment approach. On the fixed income side, investments will be made in government securities, high rated corporate bonds and money market instruments.

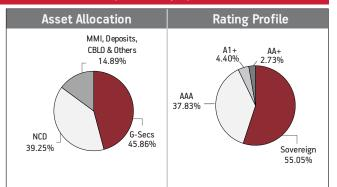
NAV as on 31st January 2022: ₹ 19.4360

Asset held as on 31st January 2022: ₹ 793.59 Cr

FUND MANAGER: Mr. Sameer Mistry (Head - Equity), Ms. Richa Sharma (Debt)

SECURITIES	Holding
GOVERNMENT SECURITIES	45.86%
8.15% GOI 2022 (MD 11/06/2022)	6.77%
8.35% GOI 2022 (M/D. 14.05.2022)	6.51%
8.51% State Developement -Maharashtra 2026	
(MD 09/03/2026)	3.42%
8.20% GOI (MD 15/02/2022)	2.74%
5.09% GOI (MD 13/04/2022) 6.65% Fertiliser GOI Bond 2023 (MD 29/01/2023)	2.53% 1.67%
0% STRIPS GOI 2061(MD 22/02/2022)	1.28%
0% STRIPS GOI 2061(MD 22/08/2022)	1.25%
364 Days TBill (MD 25/08/2022)	1.24%
0% STRIPS GOI 2033(MD 10/05/2022)	1.03%
Other Government Securities	17.45%
CORPORATE DEBT	39.25%
6.60% Rural Electrification Corpn. Ltd. NCD	
(MD 21/03/2022)	4.43%
6.98% NABARD NCD SR 20G (MD 19/09/2022)	3.19%
9.75% Larsen & Toubro Ltd NCD (MD 11/04/2022) Stepup Forrati	3.18%
7.00% HDFC Ltd NCD (MD 19/05/22) Series X-004	2.67%
9.02% Rural Electrification Corpn. Ltd. NCD	2.07 /0
(MD 19/11/2022)	1.56%
9.15% Export Import Bank Of India NCD	
(MD 05/09/2022)	1.38%
9.30% L And T Infra Debt Fund NCD 0pt:2 (MD 26/06/2024)	1.36%
7.89% Can Fin Homes Ltd. NCD MD (18/05/2022) Series 6	1.35%
9.15% Axis Bank NCD (MD 31/12/2022)	1.31%
9.30% LIC Housing Finance Ltd NCD (MD 14/09/2022)	1.29%
5	
Other Corporate Debt	17.53%
MMI, Deposits, CBLO & Others	14.89%





Date of Inception: 22-Feb-11



Fund Update:

Exposure to G-secs has increased to 45.86% from 37.67% and MMI has decreased to 14.89% from 29.95% on a MOM basis.


Foresight 5 pay fund continues to be predominantly invested in large cap stocks and highest rated fixed income instruments.

Date of Inception: 16-Dec-09

OBJECTIVE: To optimize the participation in an actively managed well-diversified equity portfolio of fundamentally strong blue chip companies which using debt instruments and derivatives to ensure capital protection after five years. The use of derivatives will be for hedging purposes only and as approved by the IRDA.

STRATEGY: To dynamically manage the allocation between equities and fixed income instruments, while using derivatives when necessary and for hedging purposes only. The equity investment strategy will revolve around building and actively managing a well-diversified equity portfolio of value & growth driven fundamentally strong blue-chip companies by following a research-focused investment approach. On the fixed income side, investments will be made in government securities, high rated corporate bonds and money market instruments.

NAV as on 31st January 2022: ₹ 21.3223 Asset held as on 31st January 2022: ₹ 0.00 Cr FUND MANAGER: Mr. Sameer Mistry (Head - Equity), Ms. Richa Sharma (Debt) SECURITIES Holding MMI, Deposits, CBL0 & Others 100.00% MMI, Deposits,



Fund Update:

Exposure to MMI has remains constant to 100.00% on a MOM basis. Titanium I fund continues to be predominantly invested in large cap stocks and highest rated fixed income instruments.

Date of Inception: 12-Mar-03

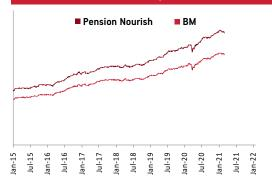
OBJECTIVE: The objective of this Investment Fund Option is to generate consistent returns through active management of fixed income portfolio and focus on creating long-term equity portfolio, which will enhance yield of composite portfolio with minimum risk.

STRATEGY: To invest in fixed income securities with marginal exposure to equity up to 10% at low level of risk. This product is suitable for those who want to preserve their capital and earn steady return on investment through higher exposure to debt securities.

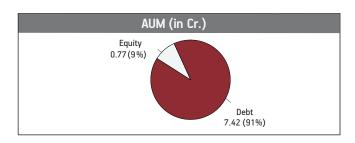
NAV as on 31st January 2022: ₹ 46.0946

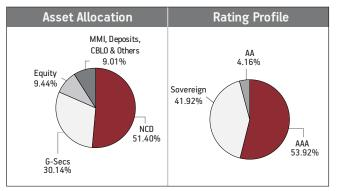
BENCHMARK: BSE 100, Crisil Composite Bond Fund Index & Crisil Liquid Fund Index

Asset held as on 31st January 2022: ₹ 8.20 Cr FUND MANAGER: Mr. Bhaumik Bhatia (Equity), Ms. Richa Sharma (Debt)

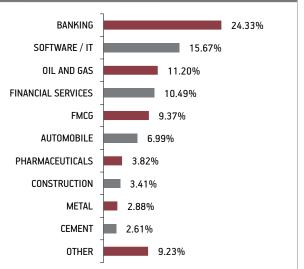


SECURITIES	Holding
GOVERNMENT SECURITIES	30.14%
7.26% GOI (MD 14/01/2029) 8.28% GOI 2027 (MD 21/09/2027) 6.19% GOI 2034 (MD 16/09/2034) 6.67% GOI 2035 (MD 15/12/2035) 8.30% GOI 2040 (MD 02/07/2040) 7.59% GOI 2026 (MD 11/01/2026)	8.87% 8.00% 4.53% 3.52% 2.71% 2.52%
CORPORATE DEBT	51.40%
5.75% Sundaram Finance Ltd. NCD (MD 07/05/2024) 7.13% LIC Housing Finance Ltd NCD (MD 28/11/2031) 8.00% Reliance Jio Infocomm Limited NCD	8.60% 8.55%
(MD 16/04/2023)	6.29%
5.27% NABARD NCD SR 22B (MD 23/07/2024) 10.70% IRFC NCD (MD 11/09/2023)	4.83% 3.97%
8.22% NABARD GOI NCD Pmayg-Pb-2 (MD 13/12/2028)	3.94%
8.30% IRFC NCD (MD 25/03/2029)	3.94%
7.85% Indian Hotels Co Ltd (MD 15/04/2022) S-1	3.68%
7.68% Power Finance Corporation Ltd (MD 15/07/2030) SR 201	2.55%
7.44% Power Finance Corpn. Ltd. NCD (MD 11/06/2027)	2.54%
Other Corporate Debt	2.51%
EQUITY	9.44%
Reliance Industries Limited	0.86%
Infosys Limited HDFC Bank Limited	0.76% 0.76%
ICICI Bank Limited	0.68%
Housing Development Finance Corporation	0.48%
Tata Consultancy Services Limited	0.41%
Kotak Mahindra Bank Limited	0.32%
Hindustan Unilever Limited	0.28%
Larsen And Toubro Limited State Bank Of India	0.27% 0.25%
Other Equity	4.38%
MMI, Deposits, CBL0 & Others	9.01%

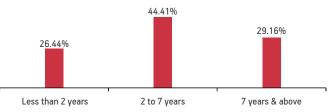




Sectoral Allocation



5.59		
5.94%		
3.99		
Maturity Profile		
	5.94%	



Fund Update:

Exposure to equities has slightly decreased to 9.44% from 9.85% and MMI has increased to 9.01% from 3.47% on a MOM basis.

Pension nourish fund continues to be predominantly invested in highest rated fixed income instruments.

Date of Inception: 18-Mar-03

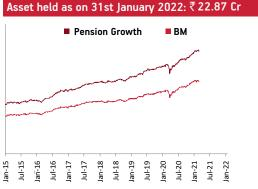
OBJECTIVE: This Investment Fund Option helps you grow your capital through enhanced returns over a medium to long term period through investments in equity and debt instruments, thereby providing a good balance between risk and return. This Investment Fund Option is suitable for those who want to earn a higher return on investment through balanced exposure to equity and debt securities.

STRATEGY: To earn capital appreciation by maintaining diversified equity portfolio and seek to earn regular return on the fixed income portfolio by active management resulting in wealth creation for policyholders.

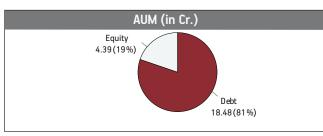
NAV as on 31st January 2022: ₹ 61.9603

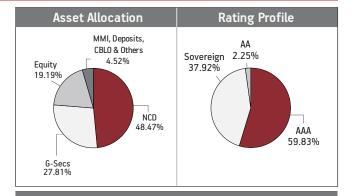
BENCHMARK: BSE 100, Crisil Composite Bond Fund Index & Crisil Liquid Fund Index

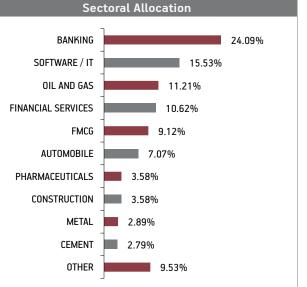
FUND MANAGER: Mr. Bhaumik Bhatia (Equity), Ms. Richa Sharma (Debt)

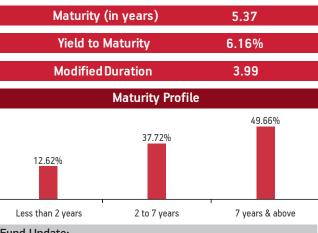


SECURITIES	Holding
GOVERNMENT SECURITIES	27.81%
7.18% State Developement Loan-Maharashtra 2022 (MD 28/06/2029) 7.59% GOI 2029 (MD 20/03/2029) 5.15% GOI 2025 (MD 09/11/2025) 8.17% GOI 2024 (MD 01/12/2044) 6.01% GOI 2028 (MD 25/03/2028)	11.06% 10.39% 4.28% 1.20% 0.88%
CORPORATE DEBT	48.47%
7.99% LIC Housing Finance Ltd.NCD (MD 12/07/2029) [Put120721] 8.375% Exim Bank MD 24/07/2025 (SR. S 02-2025) 8.39% Power Finance Corpn. Ltd. NCD (MD 19/04/2025) 7.40% HDFC Ltd NCD (MD 28/02/2030) 7.52% NHPC Ltd NCD SR-V2 Strrp A (MD 06/06/2023) 5.27% NABARD NCD SR 22B (MD 23/07/2024) 8.23% Rural Electrification Corpn. Ltd. NCD (MD 23/01/2025) 7.85% Indian Hotels Co Ltd (MD 15/04/2022) S-1 8.51% NABARD NCD (MD 19/12/2033) Series LTIF 3C 9.70% L And T Infra Debt Fund Ltd NCD (MD 10/06/2024) Option	8.35% 8.04% 7.06% 6.31% 6.30% 5.20% 2.80% 1.76% 1.46% 1.19%
EQUITY	19.19%
Reliance Industries Limited Infosys Limited HDFC Bank Limited ICICI Bank Limited Housing Development Finance Corporation Tata Consultancy Services Limited Kotak Mahindra Bank Limited Larsen And Toubro Limited Hindustan Unilever Limited State Bank Of India Other Equity	$\begin{array}{c} 1.73\% \\ 1.52\% \\ 1.50\% \\ 1.37\% \\ 0.99\% \\ 0.82\% \\ 0.63\% \\ 0.59\% \\ 0.54\% \\ 0.52\% \\ 8.98\% \end{array}$
MMI, Deposits, CBLO & Others	4.52%









Fund Update:

Exposure to equities has decreased to 19.19% from 20.04% and MMI has decreased to 4.52% from 5.10% on a MOM basis.

Pension growth fund continues to be predominantly invested in highest rated fixed income instruments.

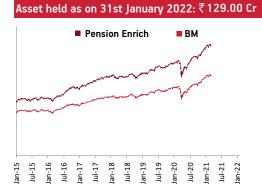
OBJECTIVE: This Investment Fund Option helps build your capital and generate better returns at moderate level of risk, over a medium or long-term period through a proper balance of investment in equity and debt.

STRATEGY: To generate better return with moderate level of risk through active management of fixed income portfolio and focus on creating a long-term equity portfolio, which will enhance yield of the composite portfolio with low level of risk.

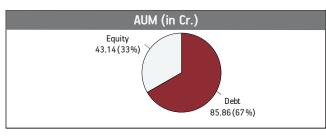
NAV as on 31st January 2022: ₹ 75.8273

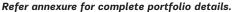
BENCHMARK: BSE 100, Crisil Composite Bond Fund Index & Crisil Liquid Fund Index

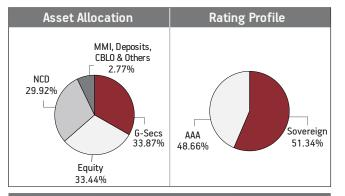
FUND MANAGER: Mr. Bhaumik Bhatia (Equity), Ms. Richa Sharma (Debt)



8.28% GOI 2027 (MD 21/09/2027) 5.63% GOI 2026 (MD 12/04/2026) 7.59% GOI 2026 (MD 11/01/2026) 6.67% GOI 2035 (MD 15/12/2035) 6.19% GOI 2034 (MD 16/09/2034) 8.60% GOI 2028 (MD 02/06/2028) 9.15% GOI 2024 (MD 14/11/2024) 9.95% Food Corporation Of India NCD (MD 07/03/2022) CORPORATE DEBT 2 9.25% Power Grid Corporation Ltd NCD (MD 09/03/2027)	33.87% 10.59% 7.68% 4.92% 2.98% 2.88% 1.72% 1.70% 1.40% 29.92% 8.72%
5.63% GOI 2026 (MD 12/04/2026) 7.59% GOI 2026 (MD 11/01/2026) 6.67% GOI 2035 (MD 15/12/2035) 6.19% GOI 2034 (MD 16/09/2034) 8.60% GOI 2028 (MD 02/06/2028) 9.15% GOI 2024 (MD 14/11/2024) 9.95% Food Corporation OF India NCD (MD 07/03/2022) CORPORATE DEBT 2 9.25% Power Grid Corporation Ltd NCD (MD 09/03/2027)	7.68% 4.92% 2.98% 2.88% 1.72% 1.70% 1.40% 29.92%
9.25% Power Grid Corporation Ltd NCD (MD 09/03/2027)	
	872%
5.27% NABARD NCD SR 22B (MD 23/07/2024) 8.12% Export Import Bank Of India NCD	5.37%
(MD 25/04/2031) SR-T02 8.51% NABARD NCD (MD 19/12/2033) Series LTIF 3C 9.37% Power Finance Corporation Ltd NCD (MD 19/08/2024) 8.05% NTPC Ltd NCD (MD 05/05/2026)-Series 60 10.70% IRFC NCD (MD 11/09/2023) 9.02% Rural Electrification Corpn. Ltd. NCD (MD 19/11/2022) 8.55% HDFC Ltd NCD (MD 27/03/2029) 8.49% L And T Infra Debt Fund Ltd NCD (MD 28/01/2025) Other Corporate Debt	3.97% 1.72% 1.68% 1.65% 1.26% 0.96% 0.85% 0.85% 0.83% 2.91%
EQUITY	33.44%
Reliance Industries Limited HDFC Bank Limited Infosys Limited ICICI Bank Limited Housing Development Finance Corporation Tata Consultancy Services Limited Kotak Mahindra Bank Limited Hindustan Unilever Limited Larsen And Toubro Limited State Bank Of India Other Equity	3.04% 2.73% 2.67% 2.41% 1.74% 1.42% 1.07% 0.97% 0.96% 0.91% 15.51%

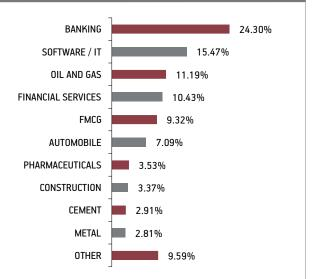






Date of Inception: 12-Mar-03

Sectoral Allocation



Maturity (in years)5.40Yield to Maturity6.10%Modified Duration4.02



Fund Update:

Exposure to equities has decreased to 33.44% from 34.80% and MMI has decreased to 2.77% from 4.82% on a MOM basis.

Pension enrich fund continues to be predominantly invested in large cap stocks and highest rated fixed income instruments.

32

Linked Discontinued Policy Fund SFIN No.ULIF03205/07/13BSLILDIS109

About The Fund

Date of Inception: 01-Jan-14

0.78

4.40%

0.43

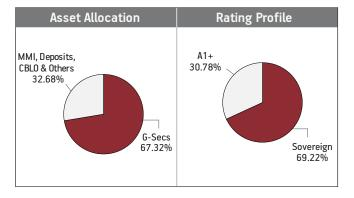
OBJECTIVE: The objective of the fund is to invest in a portfolio of money market instruments and Government Securities in order to generate superior returns within the prudent guidelines prescribed by IRDA from time to time.

STRATEGY: To keep the returns less volatile, the fund will invest in shorter tenor instruments with minimal credit and interest rate risk. The fund will invest in high quality money market instruments and Government securities.

NAV as on 31st January 2022: ₹ 15.4174

Asset held as on 31st January 2022: ₹ 1142.20 Cr

SECURITIES	Holding
GOVERNMENT SECURITIES	67.32%
6.84% GOI 2022 (MD 19/12/2022)	10.99%
7.37% GOI 2023 (MD 16/04/2023)	6.76%
8.13% GOI (MD 21/09/2022)	6.72%
364 Days TBill (MD 10/11/2022)	4.67%
7.16% GOI 2023 (MD 20/05/2023)	4.51%
8.08% GOI (MD 02/08/2022)	4.46%
3.96% GOI 2022 (MD 09/11/2022)	4.36%
4.26% GOI 2023 (MD 17/05/2023)	4.35%
364 Days TBill (MD 19/01/2023)	3.36%
8.35% GOI 2022 (M/D. 14.05.2022)	2.22%
Other Government Securities	14.92%
MMI, Deposits, CBL0 & Others	32.68%



FUND MANAGER: Ms. Richa Sharma

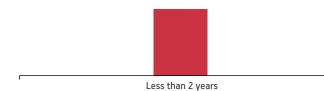
```
Maturity (in years)
```


Yield to Maturity

Modified Duration

Maturity Profile

100.00%





Date of Inception: 01-Jan-14 OBJECTIVE: The objective of the fund is to invest in a portfolio of money market instruments and Government Securities in order to generate superior returns within the prudent guidelines prescribed by IRDA from time to time.

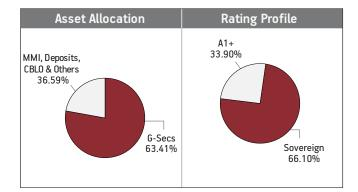
STRATEGY: To keep the returns less volatile, the fund will invest in shorter tenor instruments with minimal credit and interest rate risk. The fund will invest in high quality money market instruments and Government securities.

NAV as on 31st January 2022: ₹ 15.3763

Asset held as on 31st January 2022: ₹ 80.51 Cr


SECURITIES	Holding
GOVERNMENT SECURITIES	63.41%
6.84% GOI 2022 (MD 19/12/2022)	34.23%
8.35% GOI 2022 (M/D. 14.05.2022)	6.29%
364 Days TBill (MD 13/05/2022)	6.15%
364 Days TBill (MD 05/01/2023)	5.97%
364 Days TBill (MD 19/01/2023)	5.96%
364 Days TBill (MD 10/11/2022)	4.82%
MMI, Deposits, CBL0 & Others	36.59%





Maturity (in years)	0.71	
Yield to Maturity	4.27%	
Modified Duration	0.29	
Maturity Profile		
100.00 %		

Less than 2 years



Liquid Plus Fund	
Government Securities	11.61
364 Days TBill (MD 05/01/2023)	3.64
364 Days TBill (MD 12/01/2023)	2.73
364 Days TBill (MD 26/01/2023)	1.81
8.90% Tamilnadu SDL 2022 (MD 20/09/2022)	1.54
9.13% Gujarat SDL 2022 (MD 09/05/2022)	1.15
8.92% Tamilnadu SDL 2022 (MD 05/09/2022)	0.75
Corporate Debt	59.11
7.17%Reliance Industries Ltd NCD PPD Series-D (MD 08/11/2022)	7.50
8.02% Larsen & Toubro Ltd NCD (MD 22/05/2022)	7.27
2% Tata Steel Ltd NCD (MD 23/04/2022)	6.95
6.70% NABARD NCD SR 20H (MD 11/11/2022)	6.71
5.05% Indian Oil Corpn. Ltd. NCD (MD 25/11/2022)	4.74
7.42% LIC Housing Finance Ltd NCD (MD 15/07/2022)	3.83
8.90 Bharti Telecom Limited MD (17/02/2022)	2.66
9.60% Hindalco Industries Ltd. NCD (MD 02/08/2022)	1.94
7.35% Power Finance Corpn. Ltd PFC-Bs-170-A (MD 22/11/2022)	1.93
8.50% NHPC Ltd NCD SR-T STRRP D (MD 14/07/2022)	1.92
7.09% Rural Electrification Corpn. Ltd. NCD (MD 17/10/2022)	1.92
9.30% Steel Authority Of India (MD 25/05/2022)	1.92
7.89% Can Fin Homes Ltd. NCD MD (18/05/2022) Series 6	1.91
8.00% Britannia Bonus NCD (MD 28/08/2022)	1.91
7.85% Indian Hotels Co Ltd (MD 15/04/2022) S-1	1.60
7.09% Rural Electrification Corpn. Ltd. NCD(MD 13/12/2022)	0.96
9.15% Export Import Bank Of India NCD (MD 05/09/2022)	0.78
8.05% HDFC Ltd NCD (Md 20/06/2022)	0.77
9.55% Hindalco Industries Ltd. NCD (MD 25/04/2022)	0.77
5.48% Cholamandalam Invt And Fin Co Ltd NCD	0.76
(MD 30/12/2022)	
7.00% HDFC Ltd NCD (MD 19/05/22) Series X-004	0.38
MMI, Deposits, CBLO & Others	29.28
Federal Bank Ltd CD (MD 13/05/2022)	5.61
Bajaj Housing Finance Ltd CP (MD 22/02/2022).	5.47
Kotak Mahindra Investments Ltd CP (MD 18/01/2023)	3.61
Kotak Mahindra Prime Ltd CP (MD 07/11/2022)	3.29
Dabur India Limited Cp (MD 24/08/2022) NABARD CD (MD 18/01/2023)	2.59
Cholamandalam Invst And Finance CP (MD 14/03/2022)	1.88
TREP-01 Feb 2022	1.81
Kotak Mahindra Bank Cd (MD 18/10/2022)	0.55
Cash & Cash Equivalent	2.29
Assure Fund	
Government Securities	17.11
4.56% GOI 2023 (MD 29/11/2023)	7.59
5.22% GOI (MD 15/06/2025)	6.04
6.84% GOI 2022 (MD 19/12/2022)	1.56
8.20% Oil Mkt Co GOI Bond 2024 (MD 15/09/2024)	0.98
9.23% State Developement -Gujrat 2022 (MD 30/03/2022)	0.57
(MD 50/05/2022) 0.140/ State Development Andhra Bradesh 2022	

9.14% State Developement -Andhra Pradesh 2022 (MD 25/04/2022	0.36
Corporate Debt	69.39
5.27% NABARD NCD SR 22B (MD 23/07/2024)	6.66
6.43% Godrej Industries Ltd. NCD Md (26/04/24)(Step Up)	6.18
5.40% HDFC Ltd. NCD Md (11/08/2023)	6.13
8.30% Rural Electrification Corpn. Ltd. NCD (MD 10/04/2025)	4.93
7.38% Cholamandalam Invt And Fin Co Ltd NCD (MD 31/07/2024)	4.74
5.70% Kotak Mahindra Prime Ltd NCD (MD 19/07/2024)	4.58
5.08% HDB Financial Services Ltd NCD (MD 28/11/2023) Sr-160	4.57
8.90 Bharti Telecom Limited Md(17/02/2022)	4.29
8.98% Power Finance Corpn Ltd NCD (MD 08/10/24) Put (08/10/1	3.30
5.70% Bajaj Housing Finance Ltd NCD (MD 10/06/2024)	3.06
5.01% Sundaram Finance Ltd. NCD (MD 22/05/2023)	3.05
6.40% NABARD NCD (MD 31/07/2023)	1.86

5.01% Sundaram Finance Ltd. NCD (MD 22/05/2023)	3.05
6.40% NABARD NCD (MD 31/07/2023)	1.86
8.02% BPCL Ltd NCD (MD 11/03/2024)	1.77
8.85% Axis Bank NCD (MD 05/12/2024)	1.65
8.50% NHPC Ltd NCD SR-T STRRP E (MD 14/07/2023)	1.60

8.60% UNGC Petro Additions Limited NCU (MD 11/03/2022)	1.54
8.30% GAIL (India) Ltd. NCD 2015-Series-1(A)	1.53
(MD 23/02/20 8 25% Indian Pailway Fin Corn NCD (MD 28/02/2024)	1.29
8.25% Indian Railway Fin Corp NCD (MD 28/02/2024) 7.79% LIC Housing Finance Ltd NCD (MD 18/10/2024)	0.96
7.75% Sundaram Home Finance Ltd NCD Series 315 13/02/2023	0.94
10.90% AU Small Finance Bank Limited NCD	0.69
(MD 30/05/2025) 7.58% Godrej Industries Ltd. NCD Md (28/09/28)(Step Up)	0.62
8.85% Power Grid Corpn. Of India Ltd. NCD (MD	0.31
19/10/2022) 8.00% Britannia Bonus NCD (MD 28/08/2022)	0.002
MMI, Deposits, CBLO & Others	13.50
TREP-01 Feb 2022	8.29
6.35% DCB FD QTR Comp (MD 25/04/2022) (F.V. 2.5Cr)	2.29
Cash & Cash Equivalent	2.92
Income Advantage Fund	
Government Securities	40.69
5.15% GOI 2025 (MD 09/11/2025)	11.36
5.63% GOI 2026 (MD 12/04/2026)	8.63
6.67% GOI 2035 (MD 15/12/2035) 7.27% GOI (MD 08/04/2026)	8.38
7.26% GOI (MD 14/01/2029)	3.04
6.64% GOI 2035 (MD 16/06/2035)	2.43
6.99% GOI 2051 (MD 15/12/2051)	2.24
8.18% State Developement Loan-Tamilnadu 2028 (MD 19/12/2028)	0.88
7.32% GOI 2024 (MD 28/01/2024)	0.22
8.28% GOI 2027 (MD 21/09/2027)	0.19
8.19% Karnataka SDL (23/01/2029)	0.17
7.63% GOI 2059 (MD 17/06/2059)	0.11
Corporate Debt	54.97
5.55% Kotak Mahindra Prime Ltd NCD (MD 20/05/2024)	4.65
8.05% NTPC Ltd NCD (MD 05/05/2026)-Series 60	4.57
9.05 HDFC Ltd. NCD Series U-001 (MD 16/10/2028) 7.79% LIC Housing Finance Ltd NCD (MD 18/10/2024)	3.27 3.05
6.35% HDB Financial Services Ltd NCD (MD 11/09/2026)	2.91
5.72% Axis Finance Limited (MD 21/06/24)	2.91
5.40% Kotak Mahindra Prime Ltd NCD (MD 20/09/2024)	2.88
8.65% Power Finance Corpn. Ltd. NCD (MD 28/12/2024) 7.58% Godrej Industries Ltd. NCD Md (28/09/28) (Step Up	2.50 2.34
8.39% Power Finance Corpn. Ltd. NCD (MD 19/04/2025)	2.34
8.83% ONGC Petro Additions Limited NCD	1.89
(MD 10/03/2025) 7.65% Axis Bank NCD (MD 30/01/2027)	1.83
7.60% Grasim Industries Ltd. NCD (MD 04/06/2024)	1.82
9.25% Reliance Jio Infocomm Limited NCD	1.51
(MD 16/06/2024) 9.05% Reliance Industries Ltd NCD (MD 17/10/2028)	1.36
8.55% HDFC Ltd NCD (MD 27/03/2029)	1.30
7.40% LIC Housing Finance Ltd NCD (MD 06/09/2024)	1.21
7.05% Embassy-Reit NCD Md (18/10/2026) [Call-18/04/26]	1.20
7.38% Cholamandalam Invt And Fin Co Ltd NCD	1.20
(MD 31/07/2024) 6.80% Embassy-Reit NCD Md (07/09/2026)	1.20
[Call-07/03/26]	1.19
10.90% AU Small Finance Bank Limited NCD (MD 30/05/2025)	1.05
6.90% Rural Electrification Corpn.Ltd.NCD (MD 31/01/2031)204A	0.80
Aditya Birla Fashion & Retail Ltd ZCB S-6	0.64
(MD 11/11/2022) 8.55% LIC Housing Finance Ltd. NCD (MD 14/08/2025)	0.63
8.40% IRFC NCD (MD 08/01/2029)	0.63
8.35% IRFC NCD (MD 13/03/2029) 8.44% HDFC Ltd. NCD Md (01/06/2026)Put 01/12/2017	0.63
SR P - 15	0.63
8.30% Rural Electrification Corpn. Ltd. NCD (MD 10/04/2025)	0.62
8.12% Export Import Bank Of India NCD (MD 25/04/2031) SR-T02	0.62
6.48% Sundaram Finance Ltd. NCD (MD 15/05/2026)	0.58
7.05% Power Finance Corpn. Ltd. NCD (MD 09/08/2030) SR-205 A	0.58
9.75% U.P.Power Corp Series D (MD 20/10/22)	0.44
35	
00	

7.05% Embassy-Reit NCD MD (18/10/2026) [Call-18/04/26]

9.30% Steel Authority Of India (MD 25/05/2022)

1.58

1.55

Figures in percentage (%)

8.20% Power Finance Corpn. Ltd. NCD (MD 10/03/2025)	0.37
9.37% Power Finance Corporation Ltd NCD	0.25
(MD 19/08/2024)	0.25
8.85% Axis Bank NCD (MD 05/12/2024)	0.25
9.25% LIC Housing Finance Ltd NCD (MD 12/11/2022)	0.24
8.25% Rural Electrification Co.Ltd GOI Serviced	0.13
(MD 26/03/2030)	0.15
MMI, Deposits, CBLO & Others	4.34
	1.2/
TREP-01 Feb 2022	1.24
	1.24 0.87
TREP-01 Feb 2022	

Income Advantage Guaranteed

Income Advantage Guaranteed	
Government Securities	33.54
7.40% GOI 2035 (MD 09/09/2035)	8.65
7.59% GOI 2029 (MD 20/03/2029)	8.47
7.57% GOI (MD 17/06/2033)	4.43
6.67% GOI 2035 (MD 15/12/2035)	4.06
5.15% GOI 2025 (MD 09/11/2025)	3.30
8.60% GOI 2028 (MD 02/06/2028)	1.87
8.18% State Developement Loan-Tamilnadu 2028	1.81
(MD 19/12/2028) 8.30% GOI 2040 (MD 02/07/2040)	0.94
Corporate Debt 10.90% AU Small Finance Bank Limited NCD	46.31
(MD 30/05/2025)	4.76
8.51% NABARD NCD (MD 19/12/2033) Series LTIF 3C	4.69
5.27% NABARD NCD Sr 22B (MD 23/07/2024)	3.68
8.14% Nuclear Power Corpn Of India Ltd	3.61
(MD 25/03/2026) SR-X	
6.67% HDFC Life Insurance Co Ltd Call(29/07/25) Md(29/07/30)	3.28
2% Tata Steel Ltd NCD (MD 23/04/2022)	3.10
Aditya Birla Fashion & Retail Ltd ZCB S-6	2.60
(MD 11/11/2022) 7.68% Power Finance Corporation Ltd (MD 15/07/2030)	
Sr 201	2.47
8.50% NHPC Ltd NCD SR-T STRRP L (MD 14/07/2030)	2.32
6.80% SBI 15 Year Basel 3 Tier 2 [Call 21/8/30]	2.02
(21/08/2035) 0.25% Power Grid Corporation Ltd NCD (MD 00/02/2027)	1.90
9.25% Power Grid Corporation Ltd NCD (MD 09/03/2027) 8.20% Power Finance Corpn. Ltd. NCD (MD 10/03/2025)	1.90
8.14% Nuclear Power Corpn Of India Ltd (MD 25/03/2027)	
SR-XX	1.36
9.25% Reliance Jio Infocomm Limited NCD	0.91
(MD 16/06/2024) 8.85% Axis Bank NCD (MD 05/12/2024)	0.91
8.49% L&T Infra Debt Fund Ltd NCD (MD 28/01/2025)	0.91
8.84% Power Finance Corporation Ltd NCD	
(MD 04/03/2023)	0.88
9.475% Aditya Birla Finance Ltd NCD G-8	0.85
(MD 18/03/2022)	0.05
7.34% Power Finance Corpn. Ltd. NCD (MD 29/09/2035)	0.85
9.23% LIC Housing Finance Ltd NCD (MD 13/12/2022)	0.61
10.10% Power Grid Corporation NCD (12/06/2022)	0.54
8.30% Rural Electrification CrpltdNCD GOI S-VIII MD	0.46
25/03/202 10.70% IRFC NCD (MD 11/09/2023)	0.46
7.93% Power Grid Corporation NCD (MD 20/05/2028) [L]	0.46
8.70% Power Grid Corporation NCD (MD 20/03/2020) [E]	0.43
7.60% Axis Bank Ltd NCD (MD 20/10/2023)	0.44
MMI, Deposits, CBLO & Others	20.15
TREP-01 Feb 2022	18.12
Cash & Cash Equivalent	2.03
Protector Fund	
Government Securities	32.67
5.22% GOI (MD 15/06/2025)	12.54
6.67% GOI 2035 (MD 15/12/2035)	5.42
7.88% GOI 2030 (MD 19/03/2030)	4.54
6.45% GOI 2029 (MD 07/10/2029)	4.20
6.99% GOI 2051 (MD 15/12/2051)	2.72
8.60% GOI 2028 (MD 02/06/2028)	1.56
7.63% GOI 2059 (MD 17/06/2059)	1.17

 7.63% GOI 2059 (MD 17/06/2059)
 1.17

 8.32% GOI (MD 02/08/2032)
 0.53

 Corporate Debt
 54.83

 7.49% NHAI NCD Md (01/08/2029)
 7.28

 5.65% Bajaj Finance Limited NCD (MD 10/05/2024)
 6.51

7.40% Rural Electrification Corpn. Ltd. NCD (MD 26/11/2024)	
(MD 26/11/2024)	C / 7
(110 20/11/2024)	6.47
7.79% LIC Housing Finance Ltd NCD (MD 18/10/2024)	5.92
6.48% Sundaram Finance Ltd. NCD (MD 15/05/2026)	5.67
5.70% Kotak Mahindra Prime Ltd NCD (MD 19/07/2024)	4.23
8.05% HDFC NCD (MD 22/10/2029)-W003 SR	3.01
9.25% Power Grid Corporation Ltd NCD (MD 09/03/2027)	1.59
8.85% Axis Bank NCD (MD 05/12/2024)	1.52
8.45% HDFC Ltd. NCD Md (18/05/2026) (Series P - 012)	1.52
7.60% Grasim Industries Ltd. NCD (MD 04/06/2024)	1.47
8.88% Export Import Bank Of India NCD (MD 18/10/2022)	1.45
5.40% HDFC Ltd. NCD MD (11/08/2023)	1.41
7.60% Axis Bank Ltd NCD (MD 20/10/2023)	1.32
7.58% Godrej Industries Ltd. NCD MD (28/09/28)	1.52
(Step Up)	0.85
7.20% Power Finance Corpn. Ltd. NCD (MD 10/08/2035)	0.70
9.25% LIC Housing Finance Ltd NCD (MD 12/11/2022)	0.58
8.85% Power Grid Corpn. Of India Ltd. NCD	0.50
(MD 19/10/2022)	0.58
9.45% Power Finance Corpn NCD (01/09/2026) Series	
77 B	0.47
9.39% Power Finance Corporation Ltd NCD	0.40
(MD 27/08/2024)	0.46
8.98% Power Finance Corpn Ltd NCD (MD 08/10/24)	0.46
Put (08/10/1	0.40
8.70% Power Finance Corporation Ltd. NCD	0.31
(MD 14/05/2025)	2.51
8.30% Rural Electrification Corpn. Ltd. NCD	0.30
(MD 10/04/2025)	0.30
8.02% BPCL Ltd NCD (MD 11/03/2024)	
8.40% Power Grid Corporation NCD (MD 27/05/2030) [L]	0.25
8.95% Power Finance Corpn.Ltd.NCD 64.IIi(A&B) (MD 30/03/2025)	0.22
(MD 30/03/2023)	
Equity	9.55
Reliance Industries Limited	0.91
HDFC Bank Limited	0.76
Infosys Limited	0.73
ICICI Bank Limited	0.64
Housing Development Finance Corporation	0.50
Tata Consultancy Services Limited	0.46
Kotak Mahindra Bank Limited	0.28
Axis Bank Limited	0.27
Larsen And Toubro Limited	0.26
State Bank Of India	0.25
Bajaj Finance Limited	0.24
Hindustan Unilever Limited	0.24
ITC Limited	0.21
Bharti Airtel Limited	0.20
Tata Steel Limited	0.15
Asian Paints Limited	0.14
Asian Paints Limited Maruti Suzuki India Limited	0.14 0.14
Asian Paints Limited Maruti Suzuki India Limited HCL Technologies Limited	0.14 0.14 0.13
Asian Paints Limited Maruti Suzuki India Limited HCL Technologies Limited Sun Pharmaceuticals Industries Limited	0.14 0.14 0.13 0.11
Asian Paints Limited Maruti Suzuki India Limited HCL Technologies Limited Sun Pharmaceuticals Industries Limited Ultratech Cement Limited	0.14 0.14 0.13 0.11 0.11
Asian Paints Limited Maruti Suzuki India Limited HCL Technologies Limited Sun Pharmaceuticals Industries Limited Ultratech Cement Limited Tata Motors Limited	0.14 0.14 0.13 0.11 0.11 0.11
Asian Paints Limited Maruti Suzuki India Limited HCL Technologies Limited Sun Pharmaceuticals Industries Limited Ultratech Cement Limited Tata Motors Limited Bajaj Finsery Limited	0.14 0.13 0.11 0.11 0.11 0.11 0.11
Asian Paints Limited Maruti Suzuki India Limited HCL Technologies Limited Sun Pharmaceuticals Industries Limited Ultratech Cement Limited Tata Motors Limited Bajaj Finserv Limited Wipro Limited	0.14 0.13 0.11 0.11 0.11 0.11 0.11 0.11
Asian Paints Limited Maruti Suzuki India Limited HCL Technologies Limited Sun Pharmaceuticals Industries Limited Ultratech Cement Limited Tata Motors Limited Bajaj Finserv Limited Wipro Limited Mahindra And Mahindra Limited	0.14 0.13 0.11 0.11 0.11 0.11 0.11 0.10 0.10
Asian Paints Limited Maruti Suzuki India Limited HCL Technologies Limited Sun Pharmaceuticals Industries Limited Ultratech Cement Limited Tata Motors Limited Bajaj Finserv Limited Wipro Limited Mahindra And Mahindra Limited Titan Company Limited	0.14 0.14 0.13 0.11 0.11 0.11 0.11 0.10 0.10 0.10
Asian Paints Limited Maruti Suzuki India Limited HCL Technologies Limited Sun Pharmaceuticals Industries Limited Ultratech Cement Limited Tata Motors Limited Bajaj Finserv Limited Wipro Limited Mahindra And Mahindra Limited Titan Company Limited Power Grid Corporation Of India Limited	0.14 0.13 0.11 0.11 0.11 0.11 0.10 0.10 0.10
Asian Paints Limited Maruti Suzuki India Limited HCL Technologies Limited Sun Pharmaceuticals Industries Limited Ultratech Cement Limited Tata Motors Limited Bajaj Finserv Limited Wipro Limited Mahindra And Mahindra Limited Titan Company Limited Power Grid Corporation Of India Limited Nestle India Limited	0.14 0.13 0.11 0.11 0.11 0.11 0.11 0.10 0.10
Asian Paints Limited Maruti Suzuki India Limited HCL Technologies Limited Sun Pharmaceuticals Industries Limited Ultratech Cement Limited Tata Motors Limited Bajaj Finserv Limited Wipro Limited Mahindra And Mahindra Limited Titan Company Limited Power Grid Corporation Of India Limited Nestle India Limited Hindalco Industries Limited	0.14 0.13 0.11 0.11 0.11 0.11 0.10 0.10 0.10
Asian Paints Limited Maruti Suzuki India Limited HCL Technologies Limited Sun Pharmaceuticals Industries Limited Ultratech Cement Limited Tata Motors Limited Bajaj Finserv Limited Wipro Limited Mahindra And Mahindra Limited Tittan Company Limited Power Grid Corporation Of India Limited Nestle India Limited Hindalco Industries Limited Tech Mahindra Limited	0.14 0.13 0.11 0.11 0.11 0.11 0.10 0.10 0.10
Asian Paints Limited Maruti Suzuki India Limited HCL Technologies Limited Sun Pharmaceuticals Industries Limited Ultratech Cement Limited Tata Motors Limited Bajaj Finserv Limited Wipro Limited Mahindra And Mahindra Limited Titan Company Limited Power Grid Corporation Of India Limited Nestle India Limited Hindalco Industries Limited Tech Mahindra Limited NTPC Limited	0.14 0.13 0.11 0.11 0.11 0.10 0.10 0.10 0.09 0.08 0.08 0.08
Asian Paints Limited Maruti Suzuki India Limited HCL Technologies Limited Sun Pharmaceuticals Industries Limited Ultratech Cement Limited Tata Motors Limited Bajaj Finserv Limited Wipro Limited Mahindra And Mahindra Limited Titan Company Limited Power Grid Corporation Of India Limited Nestle India Limited Hindalco Industries Limited Tech Mahindra Limited NTPC Limited SBI Life Insurance Company Limited	0.14 0.13 0.11 0.11 0.11 0.10 0.10 0.10 0.09 0.08 0.08 0.08 0.08 0.08
Asian Paints Limited Maruti Suzuki India Limited HCL Technologies Limited Sun Pharmaceuticals Industries Limited Ultratech Cement Limited Tata Motors Limited Bajaj Finserv Limited Wipro Limited Mahindra And Mahindra Limited Titan Company Limited Power Grid Corporation Of India Limited Nestle India Limited Hindalco Industries Limited Tech Mahindra Limited NTPC Limited SBI Life Insurance Company Limited Dr Reddy Laboratories	0.14 0.13 0.11 0.11 0.11 0.10 0.10 0.10 0.09 0.08 0.08 0.08 0.08 0.08 0.08 0.0
Asian Paints Limited Maruti Suzuki India Limited HCL Technologies Limited Sun Pharmaceuticals Industries Limited Ultratech Cement Limited Tata Motors Limited Bajaj Finserv Limited Wipro Limited Mahindra And Mahindra Limited Titan Company Limited Power Grid Corporation Of India Limited Nestle India Limited Hindalco Industries Limited Tech Mahindra Limited NTPC Limited SBI Life Insurance Company Limited Dr Reddy Laboratories Oil And Natural Gas Corporation Limited	0.14 0.13 0.11 0.11 0.11 0.10 0.10 0.10 0.09 0.08 0.08 0.08 0.08 0.08 0.08 0.0
Asian Paints Limited Maruti Suzuki India Limited HCL Technologies Limited Sun Pharmaceuticals Industries Limited Ultratech Cement Limited Tata Motors Limited Bajaj Finserv Limited Wipro Limited Mahindra And Mahindra Limited Titan Company Limited Power Grid Corporation Of India Limited Nestle India Limited Hindalco Industries Limited Tech Mahindra Limited SBI Life Insurance Company Limited Dr Reddy Laboratories Oil And Natural Gas Corporation Limited Avenue Supermarts Limited	0.14 0.13 0.11 0.11 0.11 0.10 0.10 0.10 0.09 0.08 0.08 0.08 0.08 0.08 0.08 0.0
Asian Paints Limited Maruti Suzuki India Limited HCL Technologies Limited Sun Pharmaceuticals Industries Limited Ultratech Cement Limited Tata Motors Limited Bajaj Finserv Limited Mahindra Limited Titan Company Limited Power Grid Corporation Of India Limited Nestle India Limited Hindalco Industries Limited Tech Mahindra Limited NTPC Limited SBI Life Insurance Company Limited Avenue Supermarts Limited HDFC Standard Life Insurance Company Limited	0.14 0.13 0.11 0.11 0.11 0.10 0.10 0.10 0.10
Asian Paints Limited Maruti Suzuki India Limited HCL Technologies Limited Sun Pharmaceuticals Industries Limited Ultratech Cement Limited Tata Motors Limited Bajaj Finserv Limited Wipro Limited Mahindra And Mahindra Limited Titan Company Limited Power Grid Corporation Of India Limited Nestle India Limited Hindalco Industries Limited Tech Mahindra Limited NTPC Limited SBI Life Insurance Company Limited Dr Reddy Laboratories Oil And Natural Gas Corporation Limited Avenue Supermarts Limited HDFC Standard Life Insurance Company Limited HDFC Standard Life Insurance Company Limited	0.14 0.13 0.11 0.11 0.11 0.10 0.10 0.09 0.08 0.08 0.08 0.08 0.08 0.08 0.0
Asian Paints Limited Maruti Suzuki India Limited HLL Technologies Limited Sun Pharmaceuticals Industries Limited Ultratech Cement Limited Tata Motors Limited Bajaj Finserv Limited Wipro Limited Mahindra And Mahindra Limited Titan Company Limited Power Grid Corporation Of India Limited Nestle India Limited Hindalco Industries Limited SBI Life Insurance Company Limited Dr Reddy Laboratories Oil And Natural Gas Corporation Limited Avenue Supermarts Limited Cipla Limited FV 2 Divis Laboratories Limited	0.14 0.13 0.11 0.11 0.11 0.10 0.10 0.10 0.09 0.08 0.08 0.08 0.08 0.08 0.08 0.0
Asian Paints Limited Maruti Suzuki India Limited HLL Technologies Limited Sun Pharmaceuticals Industries Limited Ultratech Cement Limited Tata Motors Limited Bajaj Finserv Limited Wipro Limited Mahindra And Mahindra Limited Titan Company Limited Power Grid Corporation Of India Limited Nestle India Limited Hindalco Industries Limited SBI Life Insurance Company Limited Dr Reddy Laboratories Oil And Natural Gas Corporation Limited Avenue Supermarts Limited HDFC Standard Life Insurance Company Limited Poris Laboratories Limited Tata Consumer Products Ltd	0.14 0.13 0.11 0.11 0.11 0.10 0.10 0.10 0.09 0.08 0.08 0.08 0.08 0.08 0.08 0.08 0.07 0.07 0.07 0.07 0.07 0.07 0.07 0.06 0.06
Asian Paints Limited Maruti Suzuki India Limited HCL Technologies Limited Sun Pharmaceuticals Industries Limited Ultratech Cement Limited Tata Motors Limited Bajaj Finserv Limited Wipro Limited Mahindra And Mahindra Limited Titan Company Limited Power Grid Corporation Of India Limited Nestle India Limited Hindalco Industries Limited SBI Life Insurance Company Limited Dr Reddy Laboratories Oil And Natural Gas Corporation Limited Avenue Supermarts Limited Ibivis Laboratories Limited Tata Consumer Products Ltd Adani Ports And Special Economic Zone Limited	0.14 0.14 0.13 0.11 0.11 0.10 0.10 0.10 0.09 0.08 0.08 0.08 0.08 0.08 0.08 0.08 0.08 0.08 0.07 0.07 0.07 0.07 0.07 0.07 0.06 0.06 0.06
Asian Paints Limited Maruti Suzuki India Limited HCL Technologies Limited Sun Pharmaceuticals Industries Limited Ultratech Cement Limited Tata Motors Limited Bajaj Finserv Limited Mahindra And Mahindra Limited Titan Company Limited Power Grid Corporation Of India Limited Nestle India Limited Tech Mahindra Limited Tech Mahindra Limited NTPC Limited SBI Life Insurance Company Limited Dr Reddy Laboratories Oil And Natural Gas Corporation Limited HDFC Standard Life Insurance Company Limited HDFC Standard Life Insurance Company Limited Cipla Limited FV 2 Divis Laboratories Limited Tata Consumer Products Ltd Adani Ports And Special Economic Zone Limited Bharat Petroleum Corporation Limited	0.14 0.14 0.13 0.11 0.11 0.11 0.10 0.10 0.09 0.08 0.08 0.08 0.08 0.08 0.08 0.08 0.08 0.08 0.07 0.07 0.07 0.07 0.07 0.06 0.06 0.06 0.06
Asian Paints Limited Maruti Suzuki India Limited HLL Technologies Limited Sun Pharmaceuticals Industries Limited Ultratech Cement Limited Tata Motors Limited Bajaj Finserv Limited Mahindra And Mahindra Limited Titan Company Limited Power Grid Corporation Of India Limited Nestle India Limited Hindalco Industries Limited Tech Mahindra Limited NTPC Limited SBI Life Insurance Company Limited Dr Reddy Laboratories Oil And Natural Gas Corporation Limited Avenue Supermarts Limited HDFC Standard Life Insurance Company Limited Cipla Limited FV 2 Divis Laboratories Limited Tata Consumer Products Ltd Adani Ports And Special Economic Zone Limited Bharat Petroleum Corporation Limited	0.14 0.13 0.11 0.11 0.11 0.11 0.10 0.09 0.08 0.08 0.08 0.08 0.08 0.08 0.08 0.08 0.07 0.07 0.07 0.07 0.07 0.07 0.06 0.06 0.06 0.06
Asian Paints Limited Maruti Suzuki India Limited HLL Technologies Limited Sun Pharmaceuticals Industries Limited Ultratech Cement Limited Tata Motors Limited Bajaj Finserv Limited Mahindra And Mahindra Limited Titan Company Limited Power Grid Corporation Of India Limited Nestle India Limited Hindalco Industries Limited Tech Mahindra Limited NTPC Limited SBI Life Insurance Company Limited Dr Reddy Laboratories Oil And Natural Gas Corporation Limited HDFC Standard Life Insurance Company Limited Cipla Limited FV 2 Divis Laboratories Limited Tata Consumer Products Ltd Adani Ports And Special Economic Zone Limited Bharat Petroleum Corporation Limited Tata Power Company Limited	0.14 0.13 0.11 0.11 0.11 0.11 0.10 0.10 0.10 0.09 0.08 0.08 0.08 0.08 0.08 0.08 0.08 0.08 0.07 0.07 0.07 0.07 0.07 0.07 0.07 0.06 0.06 0.06 0.06 0.05
Asian Paints Limited Maruti Suzuki India Limited HLL Technologies Limited Sun Pharmaceuticals Industries Limited Ultratech Cement Limited Tata Motors Limited Bajaj Finserv Limited Wipro Limited Mahindra And Mahindra Limited Titan Company Limited Power Grid Corporation Of India Limited Nestle India Limited Hindalco Industries Limited SBI Life Insurance Company Limited Dr Reddy Laboratories Oil And Natural Gas Corporation Limited Avenue Supermarts Limited Tata Consumer Products Ltd Adani Ports And Special Economic Zone Limited Bharat Petroleum Corporation Limited Tata Power Company Limited United SBI Life Insurance Company Limited United FV 2 Divis Laboratories Limited Tata Consumer Products Ltd Adani Ports And Special Economic Zone Limited UPL Limited	0.14 0.14 0.13 0.11 0.11 0.11 0.10 0.10 0.09 0.08 0.08 0.08 0.08 0.08 0.08 0.08 0.08 0.08 0.07 0.07 0.07 0.07 0.07 0.07 0.07 0.07 0.06 0.06 0.06 0.06 0.05 0.05
Asian Paints Limited Maruti Suzuki India Limited HCL Technologies Limited Sun Pharmaceuticals Industries Limited Ultratech Cement Limited Tata Motors Limited Mabindra Limited Mahindra And Mahindra Limited Titan Company Limited Power Grid Corporation Of India Limited Nestle India Limited Tech Mahindra Limited Tech Mahindra Limited NTPC Limited SBI Life Insurance Company Limited O'R Eddy Laboratories O'il And Natural Gas Corporation Limited Avenue Supermarts Limited HDFC Standard Life Insurance Company Limited Tata Consumer Products Ltd Adani Ports And Special Economic Zone Limited Bharat Petroleum Corporation Limited Tata Power Company Limited	0.14 0.14 0.13 0.11 0.11 0.10 0.10 0.10 0.09 0.08 0.08 0.08 0.08 0.08 0.08 0.08 0.08 0.08 0.08 0.07 0.07 0.07 0.07 0.07 0.07 0.07 0.06 0.06 0.06 0.06 0.05 0.05 0.05
Asian Paints Limited Maruti Suzuki India Limited HCL Technologies Limited Sun Pharmaceuticals Industries Limited Ultratech Cement Limited Tata Motors Limited Bajaj Finserv Limited Mahindra And Mahindra Limited Titan Company Limited Power Grid Corporation Of India Limited Nestle India Limited Tech Mahindra Limited Tech Mahindra Limited NTPC Limited SBI Life Insurance Company Limited Dr Reddy Laboratories Oil And Natural Gas Corporation Limited HDFC Standard Life Insurance Company Limited HDFC Standard Life Insurance Company Limited HDFC Standard Life Insurance Company Limited Tata Consumer Products Ltd Adani Ports And Special Economic Zone Limited Bharat Petroleum Corporation Limited Tata Power Company Limited HDFC Standard Life Insurance Iconomic Zone Limited Bharat Petroleum Corporation Limited Tata Power Company Limited HDFC Standard Services Limited Tata Power Company Limited Bharat Petroleum Corporation Limited Tata Power Schors Limited Ficher Motors	0.14 0.14 0.13 0.11 0.11 0.11 0.10 0.09 0.08 0.08 0.08 0.08 0.08 0.08 0.08 0.08 0.08 0.08 0.08 0.08 0.07 0.07 0.07 0.07 0.07 0.07 0.06 0.06 0.06 0.06 0.05 0.05 0.05 0.05
Asian Paints Limited Maruti Suzuki India Limited HLL Technologies Limited Sun Pharmaceuticals Industries Limited Ultratech Cement Limited Tata Motors Limited Bajaj Finserv Limited Mahindra And Mahindra Limited Titan Company Limited Power Grid Corporation Of India Limited Nestle India Limited Hindalco Industries Limited Tech Mahindra Limited NTPC Limited SBI Life Insurance Company Limited Dr Reddy Laboratories Oil And Natural Gas Corporation Limited HDFC Standard Life Insurance Company Limited HDFC Standard Life Insurance Company Limited Cipla Limited FV 2 Divis Laboratories Limited Tata Power Organy Limited Tata Petroleum Corporation Limited Marted Rade Shara Shar	0.14 0.13 0.11 0.11 0.11 0.10 0.10 0.09 0.08 0.08 0.08 0.08 0.08 0.08 0.08 0.08 0.08 0.08 0.08 0.07 0.07 0.07 0.07 0.07 0.07 0.07 0.06 0.06 0.06 0.06 0.06 0.05 0.05 0.05 0.05 0.05
Asian Paints Limited Maruti Suzuki India Limited HLL Technologies Limited Sun Pharmaceuticals Industries Limited Ultratech Cement Limited Tata Motors Limited Bajaj Finserv Limited Mahindra And Mahindra Limited Titan Company Limited Power Grid Corporation Of India Limited Nestle India Limited Hindalco Industries Limited Tech Mahindra Limited NTPC Limited SBI Life Insurance Company Limited Dr Reddy Laboratories Oil And Natural Gas Corporation Limited HDFC Standard Life Insurance Company Limited HDFC Standard Life Insurance Company Limited Tata Consumer Products Ltd Adani Ports And Special Economic Zone Limited Bharat Petroleum Corporation Limited Tata Power Company Limited	0.14 0.13 0.11 0.11 0.11 0.11 0.10 0.10 0.09 0.08 0.08 0.08 0.08 0.08 0.08 0.08 0.08 0.08 0.08 0.07 0.07 0.07 0.07 0.07 0.07 0.07 0.07 0.06 0.06 0.06 0.06 0.05 0.05 0.05 0.05 0.05
Asian Paints Limited Maruti Suzuki India Limited HLL Technologies Limited Sun Pharmaceuticals Industries Limited Ultratech Cement Limited Tata Motors Limited Bajaj Finserv Limited Mahindra And Mahindra Limited Titan Company Limited Power Grid Corporation Of India Limited Nestle India Limited Hindalco Industries Limited Tech Mahindra Limited NTPC Limited SBI Life Insurance Company Limited Dr Reddy Laboratories Oil And Natural Gas Corporation Limited HDFC Standard Life Insurance Company Limited Cipla Limited FV 2 Divis Laboratories Limited Tata Consumer Products Ltd Adani Ports And Special Economic Zone Limited Bharat Petroleum Corporation Limited Tata Power Company Limited UPL Limited Bharat Petroleum Corporation Limited Bharat Detroleum Corp	0.14 0.13 0.11 0.11 0.11 0.10 0.10 0.09 0.08 0.08 0.08 0.08 0.08 0.08 0.08 0.08 0.08 0.08 0.08 0.07 0.07 0.07 0.07 0.07 0.07 0.07 0.06 0.06 0.06 0.06 0.06 0.05 0.05 0.05 0.05 0.05

GAIL (India) Limited	0.05
Indusind Bank Limited	0.04
Bharat Forge Limited FV 2	0.04
Dabur India Limited	0.04
Info Edge (India) Ltd	0.04
Hero Motocorp Limited	0.04
Havells India Limited	0.04
Crompton Greaves Consumer Electricals Limited	0.04
Jubilant Foodworks Limited	0.04
Marico Limited	0.03
Ashok Leyland Limited FV 1	0.03
Zee Entertainment Enterprises Limited	0.03
Voltas Limited	0.03
ACC Limited	0.03
PI Industries Limited	0.03
Piramal Enterprises Limited	0.03
Indian Oil Corporation Limited	0.03
Cholamandalam Investment And Finance Company	0.03
Limited	0.00
Bharat Electronics Limited	0.03
Page Industries Limited	0.02
Container Corporation Of India Limited	0.02
Indraprastha Gas Limited	0.02
MRF Limited	0.02
MMI, Deposits, CBLO & Others	2.95
TREP-01 Feb 2022	0.80
Cash & Cash Equivalent	2.14

Builder Fund

Government Securities	39.93
5.22% GOI (MD 15/06/2025)	7.06
8.28% GOI 2027 (MD 21/09/2027)	6.34
6.97% GOI 2026 (MD 06/09/2026)	5.18
6.19% GOI 2034 (MD 16/09/2034)	4.97
7.88% GOI 2030 (MD 19/03/2030)	3.83
6.45% GOI 2029 (MD 07/10/2029)	3.55
6.67% GOI 2035 (MD 15/12/2035)	3.43
8.24% GOI (MD 15/02/2027)	3.11
8.30% GOI 2040 (MD 02/07/2040)	1.39
8.08% GOI (MD 02/08/2022)	1.06

Corporate Debt	34.81
5.70% Kotak Mahindra Prime Ltd NCD (MD 19/07/2024)	7.14
7.10% NABARD GOI Fully Serviced NCD (MD 08/02/2030)	5.45
9.25% Power Grid Corporation Ltd NCD (MD 09/03/2027)	3.22
9.475% Aditya Birla Finance Ltd NCD G-8	2.88
(MD 18/03/2022)	
8.85% Axis Bank NCD (MD 05/12/2024)	1.93
8.29% Mtnl NCD (MD 28/11/2024) Series IV-D 2014	1.91
8.12% Export Import Bank Of India NCD (MD 25/04/2031) Sr-T02	1.91
8.50% NHPC Ltd NCD SR-T STRRP D (MD 14/07/2022)	1.82
8.45% HDFC Ltd. NCD Md (18/05/2026) (Series P - 012)	1.54
7.79% LIC Housing Finance Ltd NCD (MD 18/10/2024)	1.13
9.39% Power Finance Corporation Ltd NCD (MD 27/08/2029)	1.02
7.79% Rec Limited NCD 2030 (MD 21/05/2030)	0.90
8.30% Rural Electrification Corpn. Ltd. NCD	0.77
(MD 10/04/2025)	
8.02% BPCL Ltd NCD (MD 11/03/2024)	0.75
9.45% Power Finance Corpn NCD (01/09/2026) Series 77 B	0.72
9.39% Power Finance Corporation Ltd NCD	0.58
(MD 27/08/2024)	
9.05% Reliance Industries Ltd NCD (MD 17/10/2028)	0.40
8.49% L&T Infra Debt Fund Ltd NCD (MD 28/01/2025)	0.38
8.85% Power Grid Corpn. Of India Ltd. NCD	0.37
(MD 19/10/2022) 5.50% Britannia Bonus NCD (MD 03/06/2024)	0.001
	0.001
Equity	19.13
Reliance Industries Limited	1.82
Infosys Limited	1.51
HDFC Bank Limited	1.49
ICICI Bank Limited	1.28
Housing Development Finance Corporation	1.00
Tata Consultancy Services Limited	0.91
Kotak Mahindra Bank Limited	0.58
State Bank Of India	0.56
Axis Bank Limited	0.54
Larsen And Toubro Limited	0.53

Hindustan Unilever Limited Bajaj Finance Limited	0.49
ITC Limited	0.48
Bharti Airtel Limited	0.43
HCL Technologies Limited	0.30
Maruti Suzuki India Limited	0.30
Tata Steel Limited	0.29
Asian Paints Limited	0.27
Sun Pharmaceuticals Industries Limited Bajaj Finserv Limited	0.24
Ultratech Cement Limited	0.21
Tata Motors Limited	0.20
Wipro Limited	0.20
Titan Company Limited	0.18
Mahindra And Mahindra Limited	0.18
Hindalco Industries Limited	0.18
Power Grid Corporation Of India Limited Tech Mahindra Limited	0.17
Nestle India Limited	0.15
SBI Life Insurance Company Limited	0.15
NTPC Limited	0.15
Cipla Limited FV 2	0.15
Avenue Supermarts Limited	0.13
Divis Laboratories Limited	0.13
Dr Reddy Laboratories Adani Ports And Special Economic Zone Limited	0.13
UPL Limited	0.12
Bharat Forge Limited FV 2	0.12
Page Industries Limited	0.12
Tata Power Company Limited	0.12
Tata Consumer Products Ltd	0.11
Bharat Petroleum Corporation Limited Max Financial Services Limited	0.11
Shree Cement Limited	0.10
ACC Limited	0.10
Supriya Lifescience Limited	0.10
Muthoot Finance Limited	0.10
Honeywell Automation India Ltd	0.10
Eicher Motors Limited Britannia Industries Limited	0.10
HDFC Standard Life Insurance Company Limited	0.10
Dabur India Limited	0.09
Emami Limited	0.09
GAIL (India) Limited	0.09
Indusind Bank Limited	0.09
PI Industries Limited Oil And Natural Gas Corporation Limited	0.08
Crompton Greaves Consumer Electricals Limited	0.08
Zee Entertainment Enterprises Limited	0.06
Jubilant Foodworks Limited	0.06
Marico Limited	0.06
Ashok Leyland Limited FV 1	0.06
Voltas Limited	0.06
MTAR Technologies Cholamandalam Investment And Finance Company Ltd	0.06
United Breweries Limited	0.06
Bharat Electronics Limited	0.05
Bajaj Auto Limited	0.05
MRF Limited	0.05
Indraprastha Gas Limited	0.04
Container Corporation Of India Limited	0.04
MMI, Deposits, CBLO & Others	6.14
TREP-01 Feb 2022	2.22
Kotak Mahindra Prime Ltd CP (MD 07/11/2022)	1.72
Cash & Cash Equivalent	2.19
Balancer Fund	
Government Securities	23.75
6.67% GOI 2035 (MD 15/12/2035)	15.90
	6.88
5.15% GOI 2025 (MD 09/11/2025)	0.97
5.15% GOI 2025 (MD 09/11/2025) 8.28% GOI (MD 15/02/2032)	
8.28% GOI (MD 15/02/2032) Corporate Debt	44.06
8.28% GOI (MD 15/02/2032)	44.06 9.17
8.28% GOI (MD 15/02/2032) Corporate Debt 7.40% Rural Electrification Corpn. Ltd. NCD (MD 26/11/2024) 5.75% Sundaram Finance Ltd. NCD (MD 07/05/2024)	9.17 8.86
8.28% GOI (MD 15/02/2032) Corporate Debt 7.40% Rural Electrification Corpn. Ltd. NCD (MD 26/11/2024)	

8.25% Indian Railway Fin Corp NCD (MD 28/02/2024)	3.72
7.85% Indian Hotels Co Ltd (MD 15/04/2022) S-1	2.83
7.13% LIC Housing Finance Ltd NCD (MD 28/11/2031) 5.50% Britannia Bonus NCD (MD 03/06/2024)	2.82
Equity Reliance Industries Limited	24.63
HDFC Bank Limited	1.93
Infosys Limited	1.83
ICICI Bank Limited	1.63
Housing Development Finance Corporation	1.28
Tata Consultancy Services Limited Kotak Mahindra Bank Limited	0.74
Larsen And Toubro Limited	0.68
Axis Bank Limited	0.67
State Bank Of India	0.66
Bajaj Finance Limited Hindustan Unilever Limited	0.64
ITC Limited	0.60
Bharti Airtel Limited	0.52
Asian Paints Limited	0.38
Maruti Suzuki India Limited	0.36
Tata Steel Limited HCL Technologies Limited	0.36
Ultratech Cement Limited	0.34
Bajaj Finserv Limited	0.30
Tata Motors Limited	0.29
Sun Pharmaceuticals Industries Limited Mahindra And Mahindra Limited	0.28
Titan Company Limited	0.27
Tech Mahindra Limited	0.27
Hindalco Industries Limited	0.27
Wipro Limited	0.27
Power Grid Corporation Of India Limited NTPC Limited	0.22
Nestle India Limited	0.20
Oil And Natural Gas Corporation Limited	0.19
Dr Reddy Laboratories	0.18
Tata Consumer Products Ltd Cipla Limited FV 2	0.18
Avenue Supermarts Limited	0.16
UPL Limited	0.16
Divis Laboratories Limited	0.16
Tata Power Company Limited	0.15
SBI Life Insurance Company Limited HDFC Standard Life Insurance Company Limited	0.15
Britannia Industries Limited	0.15
Eicher Motors Limited	0.15
Adani Ports And Special Economic Zone Limited	0.15
Apollo Hospitals Enterprise Limited	0.14
Bharat Forge Limited FV 2 Max Financial Services Limited	0.14
Supriya Lifescience Limited	0.13
Dabur India Limited	0.12
Info Edge (India) Ltd	0.12
Indusind Bank Limited Bharat Petroleum Corporation Limited	0.12
GAIL (India) Limited	0.12
Jubilant Foodworks Limited	0.11
Havells India Limited	0.10
Crompton Greaves Consumer Electricals Limited Ashok Leyland Limited FV 1	0.10
Zee Entertainment Enterprises Limited	0.09
Indian Oil Corporation Limited	0.09
Shree Cement Limited	0.09
Voltas Limited	0.08
Marico Limited Cholamandalam Investment And Finance Company	0.08
Limited	0.08
Bharat Electronics Limited	0.08
PI Industries Limited	0.08
Hero Motocorp Limited MRF Limited	0.08
Piramal Enterprises Limited	0.08
Bajaj Auto Limited	0.08
Page Industries Limited	0.07
ACC Limited Indraprastha Gas Limited	0.07
Container Corporation Of India Limited	0.06
	0.04

MMI, Deposits, CBLO & Others	7.56
TREP-01 Feb 2022	6.26
Cash & Cash Equivalent	1.30
Enhancer Fund	
Government Securities	31.92
8.60% GOI 2028 (MD 02/06/2028)	2.39
5.15% GOI 2025 (MD 09/11/2025)	2.22
8.24% GOI (MD 15/02/2027)	1.83
7.32% GOI 2024 (MD 28/01/2024) 9.23% GOI 2043 (MD 23/12/2043)	1.58
6.67% GOI 2035 (MD 15/12/2035)	1.45
7.88% GOI 2030 (MD 19/03/2030)	1.38
7.40% GOI 2035 (MD 09/09/2035)	1.34
6.97% GOI 2026 (MD 06/09/2026)	1.31
8.33% GOI 2036 (07/06/2036)	1.24
5.63% GOI 2026 (MD 12/04/2026)	1.12
7.17% GOI 2028 (MD 08/01/2028)	1.10
6.22% GOI 2035 (MD 16/03/2035)	1.06
6.84% GOI 2022 (MD 19/12/2022)	1.00
7.50% GOI 2034 (10.08.2034) 5.22% GOI (MD 15/06/2025)	0.89
7.59% GOI 2026 (MD 11/01/2026)	0.82
8.33% GOI 2026 (MD 09/07/2026)	0.67
8.28% GOI 2027 (MD 21/09/2027)	0.64
6.79% GOI 2029 (MD 26/12/2029)	0.61
7.57% GOI (MD 17/06/2033)	0.56
7.73% GOI 2034 (MD 19/12/2034)	0.44
8.20% GOI 2025 (MD 24/09/2025)	0.41
8.22% State Developement -Punjab Spl 2026 (MD 30/03/2026)	0.40
7.27% GOI (MD 08/04/2026)	0.40
7.06% GOI 2046 (MD 10/10/2046)	0.39
6.99% GOI 2051 (MD 15/12/2051)	0.36
7.69% GOI 2043 (MD 17/06/2043)	0.31
8.32% GOI (MD 02/08/2032)	0.30
6.19% GOI 2034 (MD 16/09/2034)	0.22
8.97% GOI 2030 (MD 05/12/2030) 8.43% State Developement Loan-Tn2028	0.17
(MD 07/03/2028)	0.16
8.35% State Developement -Gujrat 2029 (MD 06/03/2029)	0.16
7% Fertilizer Co SPL GOI 2022 (MD 10/12/2022)	0.16
6.18% GOI (MD 04/11/2024)	0.15
8.20% GOI Oil Spl Bond 2023 (MD - 10/11/2023)	0.12
9.63% State Developement -Maharashtra 2024 (MD 12/02/2024)	0.12
8.24% GOI 2033 (MD 10/11/2033)	0.11
8.17% GOI 2044 (MD 01/12/2044)	0.11
0% STRIPS GOI 2033(MD 10/05/2025)	0.10
0% STRIPS GOI 2033(MD 10/11/2025)	0.10
0% STRIPS GOI 2033(MD 10/05/2026)	0.10
0% STRIPS GOI 2061(MD 22/02/2029)	0.10
0% STRIPS GOI 2036(MD 07/06/2025)	0.09
0% STRIPS GOI 2033(MD 10/11/2026)	0.09
0% STRIPS GOI 2036(MD 07/06/2026) 0% STRIPS GOI 2036(MD 07/06/2027)	0.09
8.91% State Developement -Andhra Pradesh 2022	
(MD 21/11/2022) 8.85% State Developement Loan-Maharashtra2022	0.08
(MD 03/10/2022)	0.08
0% STRIPS GOI 2036(MD 07/06/2028)	0.08
0% STRIPS GOI 2036 (MD 07/12/2028)	0.07
7.26% GOI (MD 14/01/2029)	0.07
8.83% GOI 2023 (MD 25/11/2023)	0.07
37	

	10.18% GOI 2026 (M/D. 11.09.2026)	0.06
ĺ	0% STRIPS GOI 2061(MD 22/08/2025)	0.06
	0% STRIPS GOI 2061(MD 22/02/2026)	0.06
	0% STRIPS GOI 2061(MD 22/08/2030)	0.06
	8.30% Fertilizer Co GOI (MD 07/12/2023)	0.05
	6.64% GOI 2035 (MD 16/06/2035)	0.05
_	0% STRIPS GOI 2033(MD 10/05/2027)	0.05
	0% STRIPS GOI 2033(MD 10/11/2027)	0.04
_		
	0% STRIPS GOI 2033(MD 10/05/2028)	0.04
_	6.13% GOI 2028 (MD 04.06.2028)	0.03
_	8.35% GOI 2022 (M/D. 14.05.2022)	0.03
_	8.03% FCI SPL Bonds (MD 15/12/2024)	0.03
	8.83% GOI 2041 (MD 12/12/2041)	0.03
	7.18% State Developement Loan-Maharashtra 2022 (MD 28/06/2029)	0.02
	8.26% GOI 2027 (MD - 02/08/2027)	0.02
	7.62% GOI 2039 (MD 15/09/2039)	0.01
	8.15% GOI FCI SB Bonds (MD 16/10/2022)	0.01
-	6.30% GOI 2023 (MD 09/04/2023)	0.01
	8.20% GOI 0il (MD 12/02/2024)	0.01
	8.40% 0il Mkt Co GOI Bond 2026 (MD 29/03/2026)	
_		0.01
_	7.63% GOI 2059 (MD 17/06/2059)	0.01
_	7.59% GOI 2029 (MD 20/03/2029)	0.01
	8.20% GOI (MD 15/02/2022)	0.005
	7.95% GOI Fertilizers Co SPL Bonds (MD 18/02/2026)	0.002
	8.23% FCI GOI Bond 2027 (MD 12/02/2027)	0.002
	7.95% GOI 2032 (28.08.2032)	0.002
	8.13% GOI (MD 21/09/2022)	0.002
	8.00% Oil Mkt Co GOI Bond 2026	0.001
	6.90% Oil Mkt Co GOI Bond 2026 (MD 04/02/2026)	0.001
	6.01% GOI 2028 (MD 25/03/2028)	0.000
	Cornorate Deht	34 50
	Corporate Debt 6.69% NTPC Ltd NCD (MD 13/09/2031)	34.50
	Corporate Debt 6.69% NTPC Ltd NCD (MD 13/09/2031) 7.30% Power Grid Corporation NCD (MD 19/06/2027)	34.50 1.47 1.17
	6.69% NTPC Ltd NCD (MD 13/09/2031) 7.30% Power Grid Corporation NCD (MD 19/06/2027) 5.27% NABARD NCD SR 22B (MD 23/07/2024)	1.47 1.17 0.97
	6.69% NTPC Ltd NCD (MD 13/09/2031) 7.30% Power Grid Corporation NCD (MD 19/06/2027) 5.27% NABARD NCD SR 22B (MD 23/07/2024) 6.40% NABARD NCD (MD 31/07/2023)	1.47 1.17
	6.69% NTPC Ltd NCD (MD 13/09/2031) 7.30% Power Grid Corporation NCD (MD 19/06/2027) 5.27% NABARD NCD SR 22B (MD 23/07/2024) 6.40% NABARD NCD (MD 31/07/2023) 8.90% SBI 10 Year Basel 3 Compliant Tier 2 SR	1.47 1.17 0.97
	6.69% NTPC Ltd NCD (MD 13/09/2031) 7.30% Power Grid Corporation NCD (MD 19/06/2027) 5.27% NABARD NCD SR 22B (MD 23/07/2024) 6.40% NABARD NCD (MD 31/07/2023)	1.47 1.17 0.97 0.83
	6.69% NTPC Ltd NCD (MD 13/09/2031) 7.30% Power Grid Corporation NCD (MD 19/06/2027) 5.27% NABARD NCD SR 228 (MD 23/07/2024) 6.40% NABARD NCD (MD 31/07/2023) 8.90% SBI 10 Year Basel 3 Compliant Tier 2 SR 1(02/11/28) 9.55% Hindalco Industries Ltd. NCD (MD 25/04/2022) 5.33% NABARD NCD SR 21H (MD 22/02/2024)	1.47 1.17 0.97 0.83 0.80 0.78 0.76
	6.69% NTPC Ltd NCD (MD 13/09/2031) 7.30% Power Grid Corporation NCD (MD 19/06/2027) 5.27% NABARD NCD SR 228 (MD 23/07/2024) 6.40% NABARD NCD (MD 31/07/2023) 8.90% SBI 10 Year Basel 3 Compliant Tier 2 SR 1(02/11/28) 9.55% Inidalco Industries Ltd. NCD (MD 25/04/2022) 5.3% NABARD NCD SR 21H (MD 22/02/2024) 5.75% Sundaram Finance Ltd. NCD (MD 07/05/2024)	1.47 1.17 0.97 0.83 0.80 0.78 0.76 0.76
	6.69% NTPC Ltd NCD (MD 13/09/2031) 7.30% Power Grid Corporation NCD (MD 19/06/2027) 5.27% NABARD NCD SR 22B (MD 23/07/2024) 6.40% NABARD NCD (MD 31/07/2023) 8.90% SB1 10 Year Basel 3 Compliant Tier 2 SR 1(02/11/28) 9.55% Hindalco Industries Ltd. NCD (MD 25/04/2022) 5.53% NABARD NCD SR 21H (MD 22/02/2024) 5.75% Sundaram Finance Ltd. NCD (MD 07/05/2024) 5.23% NABARD NCD Sr 22C (MD 31/01/2025)	1.47 1.17 0.97 0.83 0.80 0.78 0.76 0.76 0.75
	6.69% NTPC Ltd NCD (MD 13/09/2031) 7.30% Power Grid Corporation NCD (MD 19/06/2027) 5.27% NABARD NCD SR 22B (MD 23/07/2024) 6.40% NABARD NCD SR 22B (MD 23/07/2024) 8.90% SBI 10 Year Basel 3 Compliant Tier 2 SR 10(2/11/28) 9.55% Hindalco Industries Ltd. NCD (MD 25/04/2022) 5.53% NABARD NCD SR 21H (MD 22/02/2024) 5.75% Sundaram Finance Ltd. NCD (MD 07/05/2024) 5.23% NABARD NCD Sr 22C (MD 31/01/2025) 6.80% SBI 15 Year Basel 3 Tier 2 [Call 21/8/30] (21/08/2035)	1.47 1.17 0.97 0.83 0.80 0.78 0.76 0.76
	6.69% NTPC Ltd NCD (MD 13/09/2031) 7.30% Power Grid Corporation NCD (MD 19/06/2027) 5.27% NABARD NCD SR 228 (MD 23/07/2024) 6.40% NABARD NCD (MD 31/07/2023) 8.90% SBI 10 Year Basel 3 Compliant Tier 2 SR 1(02/11/28) 9.55% Hindalco Industries Ltd. NCD (MD 25/04/2022) 5.53% NABARD NCD SR 21H (MD 22/02/2024) 5.75% Sundaram Finance Ltd. NCD (MD 07/05/2024) 5.23% NABARD NCD Sr 22C (MD 31/01/2025) 6.80% SBI 15 Year Basel 3 Tier 2 [Call 21/8/30] (21/08/2035) 8.30% Rec Limited NCD 2029 (MD 25/06/2029)	1.47 1.17 0.97 0.83 0.80 0.78 0.76 0.76 0.75
	6.69% NTPC Ltd NCD (MD 13/09/2031) 7.30% Power Grid Corporation NCD (MD 19/06/2027) 5.27% NABARD NCD SR 228 (MD 23/07/2024) 6.40% NABARD NCD (MD 31/07/2023) 8.90% SBI 10 Year Basel 3 Compliant Tier 2 SR 1(02/11/28) 9.55% Hindalco Industries Ltd. NCD (MD 25/04/2022) 5.53% NABARD NCD SR 21H (MD 22/02/2024) 5.75% Sundaram Finance Ltd. NCD (MD 07/05/2024) 5.23% NABARD NCD Sr 22C (MD 31/01/2025) 6.80% SBI 15 Year Basel 3 Tier 2 [Call 21/8/30] (21/08/2035) 8.30% Rec Limited NCD 2029 (MD 25/06/2029) 8.30% Rural Electrification CrpltdNCD GOI S-VIII MD	1.47 1.17 0.97 0.83 0.80 0.78 0.76 0.76 0.75 0.69
	6.69% NTPC Ltd NCD (MD 13/09/2031) 7.30% Power Grid Corporation NCD (MD 19/06/2027) 5.27% NABARD NCD SR 228 (MD 23/07/2024) 6.40% NABARD NCD (MD 31/07/2023) 8.90% SBI 10 Year Basel 3 Compliant Tier 2 SR 1(02/11/28) 9.55% Hindalco Industries Ltd. NCD (MD 25/04/2022) 5.53% NABARD NCD SR 21H (MD 22/02/2024) 5.75% Sundaram Finance Ltd. NCD (MD 07/05/2024) 5.23% NABARD NCD Sr 22C (MD 31/01/2025) 6.80% SBI 15 Year Basel 3 Tier 2 [Call 21/8/30] (21/08/2035) 8.30% Rec Limited NCD 2029 (MD 25/06/2029)	1.47 1.17 0.97 0.83 0.80 0.78 0.76 0.76 0.75 0.69 0.65
	6.69% NTPC Ltd NCD (MD 13/09/2031) 7.30% Power Grid Corporation NCD (MD 19/06/2027) 5.27% NABARD NCD SR 22B (MD 23/07/2024) 6.40% NABARD NCD (MD 31/07/2023) 8.90% SBI 10 Year Basel 3 Compliant Tier 2 SR 10(2/11/28) 9.55% Hindalco Industries Ltd. NCD (MD 25/04/2022) 5.53% NABARD NCD SR 21H (MD 22/02/2024) 5.75% Sundaram Finance Ltd. NCD (MD 07/05/2024) 5.23% NABARD NCD Sr 22C (MD 31/01/2025) 6.80% SBI 15 Year Basel 3 Tier 2 [Call 21/8/30] (21/08/2035) 8.30% Rec Limited NCD 2029 (MD 25/06/2029) 8.30% Rural Electrification CrpltdNCD G0I S-VIII MD 25/03/202 9.05% Reliance Industries Ltd NCD (MD 17/10/2028) 7.00% India Infradebt Ltd NCD (MD 12/11/2025)	1.47 1.17 0.97 0.83 0.80 0.78 0.76 0.75 0.69 0.65 0.61
	6.69% NTPC Ltd NCD (MD 13/09/2031) 7.30% Power Grid Corporation NCD (MD 19/06/2027) 5.27% NABARD NCD SR 228 (MD 23/07/2024) 6.40% NABARD NCD (MD 31/07/2023) 8.90% SBI 10 Year Basel 3 Compliant Tier 2 SR 1(02/11/28) 9.55% Hindalco Industries Ltd. NCD (MD 25/04/2022) 5.53% NABARD NCD SR 21H (MD 22/02/2024) 5.75% Sundaram Finance Ltd. NCD (MD 07/05/2024) 5.23% NABARD NCD SR 221 (MD 31/01/2025) 6.80% SBI 15 Year Basel 3 Tier 2 [Call 21/8/30] (21/08/2035) 8.30% Rec Limited NCD 2029 (MD 25/06/2029) 8.30% Rural Electrification CrpltdNCD G0I S-VIII MD 25/03/202 9.05% Reliance Industries Ltd NCD (MD 17/10/2028) 7.00% India Infradebt Ltd NCD (MD 12/11/2025) 9.475% Aditya Birla Finance Ltd NCD G-8 (MD	1.47 1.17 0.97 0.83 0.80 0.78 0.76 0.76 0.75 0.69 0.65 0.61 0.57
	6.69% NTPC Ltd NCD (MD 13/09/2031) 7.30% Power Grid Corporation NCD (MD 19/06/2027) 5.27% NABARD NCD SR 22B (MD 23/07/2024) 6.40% NABARD NCD (MD 31/07/2023) 8.90% SBI 10 Year Basel 3 Compliant Tier 2 SR 1(02/11/28) 9.55% Inidalco Industries Ltd. NCD (MD 25/04/2022) 5.3% NABARD NCD SR 21H (MD 22/02/2024) 5.75% Sundaram Finance Ltd. NCD (MD 07/05/2024) 5.23% NABARD NCD SR 21H (MD 22/02/2024) 5.23% NABARD NCD SR 21H (MD 22/02/2024) 5.23% NABARD NCD SR 21H (MD 22/02/2024) 5.23% NABARD NCD SR 21E (MD 31/01/2025) 6.80% SBI 15 Year Basel 3 Tier 2 [Call 21/8/30] (21/08/2035) 8.30% Rural Electrification CrpitdNCD GOI S-VIII MD 25/03/202 9.05% Reliance Industries Ltd NCD (MD 17/10/2028) 7.00% India Infradebt Ltd NCD (MD 12/11/2025) 9.475% Aditya Birla Finance Ltd NCD G-8 (MD 18/03/2022) 7.50% Apollo Tyres Limited Maturity 20Th Oct 2023	1.47 1.17 0.97 0.83 0.80 0.78 0.76 0.75 0.69 0.65 0.61 0.57 0.57
	6.69% NTPC Ltd NCD (MD 13/09/2031) 7.30% Power Grid Corporation NCD (MD 19/06/2027) 5.27% NABARD NCD SR 22B (MD 23/07/2024) 6.40% NABARD NCD SR 22B (MD 23/07/2024) 8.90% SBI 10 Year Basel 3 Compliant Tier 2 SR 1(02/11/28) 9.55% Hindalco Industries Ltd. NCD (MD 25/04/2022) 5.53% NABARD NCD SR 21H (MD 22/02/2024) 5.75% Sundaram Finance Ltd. NCD (MD 07/05/2024) 5.23% NABARD NCD Sr 22C (MD 31/01/2025) 6.80% SBI 15 Year Basel 3 Tier 2 [Call 21/8/30] (21/08/2035) 8.30% Rural Electrification CrpltdNCD GOI S-VIII MD 25/03/202 9.05% India Infradebt Ltd NCD (MD 17/10/2028) 7.00% India Infradebt Ltd NCD (MD 12/11/2025) 9.475% Aditya Birla Finance Ltd NCD G-8 (MD 18/03/2022) 7.55% Apollo Tyres Limited Maturity 20Th Oct 2023 9.39% Power Finance Corporation Ltd NCD	1.47 1.17 0.97 0.83 0.80 0.78 0.76 0.76 0.75 0.69 0.65 0.61 0.57 0.57 0.57
	6.69% NTPC Ltd NCD (MD 13/09/2031) 7.30% Power Grid Corporation NCD (MD 19/06/2027) 5.27% NABARD NCD SR 22B (MD 23/07/2024) 6.40% NABARD NCD (MD 31/07/2023) 8.90% SBI 10 Year Basel 3 Compliant Tier 2 SR 1(02/11/28) 9.55% Inidalco Industries Ltd. NCD (MD 25/04/2022) 5.3% NABARD NCD SR 21H (MD 22/02/2024) 5.75% Sundaram Finance Ltd. NCD (MD 07/05/2024) 5.23% NABARD NCD SR 21H (MD 22/02/2024) 5.23% NABARD NCD SR 21H (MD 22/02/2024) 5.23% NABARD NCD SR 21H (MD 22/02/2024) 5.23% NABARD NCD SR 21E (MD 31/01/2025) 6.80% SBI 15 Year Basel 3 Tier 2 [Call 21/8/30] (21/08/2035) 8.30% Rural Electrification CrpitdNCD GOI S-VIII MD 25/03/202 9.05% Reliance Industries Ltd NCD (MD 17/10/2028) 7.00% India Infradebt Ltd NCD (MD 12/11/2025) 9.475% Aditya Birla Finance Ltd NCD G-8 (MD 18/03/2022) 7.50% Apollo Tyres Limited Maturity 20Th Oct 2023	1.47 1.17 0.97 0.83 0.80 0.78 0.76 0.75 0.69 0.65 0.61 0.57 0.57 0.57 0.56 0.47
	6.69% NTPC Ltd NCD (MD 13/09/2031) 7.30% Power Grid Corporation NCD (MD 19/06/2027) 5.27% NABARD NCD SR 228 (MD 23/07/2024) 6.40% NABARD NCD SR 228 (MD 23/07/2024) 6.40% NABARD NCD (MD 31/07/2023) 8.90% SBI 10 Year Basel 3 Compliant Tier 2 SR 1(02/11/28) 9.55% Hindalco Industries Ltd. NCD (MD 25/04/2022) 5.53% NABARD NCD SR 21H (MD 22/02/2024) 5.75% Sundaram Finance Ltd. NCD (MD 07/05/2024) 5.23% NABARD NCD SR 21H (MD 22/02/2024) 5.23% NABARD NCD SR 22C (MD 31/01/2025) 6.80% SBI 15 Year Basel 3 Tier 2 [Call 21/8/30] (21/08/2035) 8.30% Rec Limited NCD 2029 (MD 25/06/2029) 8.30% Rec Limited NCD 2029 (MD 25/06/2029) 8.30% Rural Electrification CrpltdNCD GOI S-VIII MD 25/03/202 9.05% Reliance Industries Ltd NCD (MD 17/10/2028) 7.00% India Infradebt Ltd NCD (MD 12/11/2025) 9.475% Aditya Birla Finance Ltd NCD G-8 (MD 18/03/2022) 7.50% Apollo Tyres Limited Maturity 20Th Oct 2023 9.39% Power Finance Corporation Ltd NCD (MD 27/08/2029) 7.554% HDB Financial Services Ltd NCD (MD 20/01/2023)	1.47 1.17 0.97 0.83 0.80 0.78 0.76 0.75 0.69 0.65 0.61 0.57 0.57 0.57 0.56 0.47 0.44
	6.69% NTPC Ltd NCD (MD 13/09/2031) 7.30% Power Grid Corporation NCD (MD 19/06/2027) 5.27% NABARD NCD SR 22B (MD 23/07/2024) 6.40% NABARD NCD SR 22B (MD 23/07/2024) 8.90% SBI 10 Year Basel 3 Compliant Tier 2 SR 1(02/11/28) 9.55% Hindalco Industries Ltd. NCD (MD 25/04/2022) 5.53% NABARD NCD SR 21H (MD 22/02/2024) 5.75% Sundaram Finance Ltd. NCD (MD 07/05/2024) 5.23% NABARD NCD SR 21H (MD 22/02/2024) 5.23% NABARD NCD SR 21E (MD 31/01/2025) 6.80% SBI 15 Year Basel 3 Tier 2 [Call 21/8/30] (21/08/2035) 8.30% Rec Limited NCD 2029 (MD 25/06/2029) 8.30% Rural Electrification CrpltdNCD GOI S-VIII MD 25/03/202 9.05% Reliance Industries Ltd NCD (MD 12/11/2025) 9.475% Aditya Birla Finance Ltd NCD G-8 (MD 18/03/2022) 7.50% Apollo Tyres Limited Maturity 20Th Oct 2023 9.39% Power Finance Corporation Ltd NCD (MD 22/01/2023) 8.45% IRFC NCD (MD 04/12/2028)	1.47 1.17 0.97 0.83 0.80 0.78 0.76 0.75 0.69 0.65 0.61 0.57 0.57 0.57 0.56 0.47
	6.69% NTPC Ltd NCD (MD 13/09/2031) 7.30% Power Grid Corporation NCD (MD 19/06/2027) 5.27% NABARD NCD SR 228 (MD 23/07/2024) 6.40% NABARD NCD SR 228 (MD 23/07/2024) 6.40% NABARD NCD (MD 31/07/2023) 8.90% SBI 10 Year Basel 3 Compliant Tier 2 SR 1(02/11/28) 9.55% Hindalco Industries Ltd. NCD (MD 25/04/2022) 5.53% NABARD NCD SR 21H (MD 22/02/2024) 5.75% Sundaram Finance Ltd. NCD (MD 07/05/2024) 5.23% NABARD NCD SR 21H (MD 22/02/2024) 5.23% NABARD NCD SR 22C (MD 31/01/2025) 6.80% SBI 15 Year Basel 3 Tier 2 [Call 21/8/30] (21/08/2035) 8.30% Rec Limited NCD 2029 (MD 25/06/2029) 8.30% Rec Limited NCD 2029 (MD 25/06/2029) 8.30% Rural Electrification CrpltdNCD GOI S-VIII MD 25/03/202 9.05% Reliance Industries Ltd NCD (MD 17/10/2028) 7.00% India Infradebt Ltd NCD (MD 12/11/2025) 9.475% Aditya Birla Finance Ltd NCD G-8 (MD 18/03/2022) 7.50% Apollo Tyres Limited Maturity 20Th Oct 2023 9.39% Power Finance Corporation Ltd NCD (MD 27/08/2029) 7.554% HDB Financial Services Ltd NCD (MD 20/01/2023)	1.47 1.17 0.97 0.83 0.80 0.78 0.76 0.75 0.69 0.65 0.61 0.57 0.57 0.57 0.56 0.47 0.44
	6.69% NTPC Ltd NCD (MD 13/09/2031) 7.30% Power Grid Corporation NCD (MD 19/06/2027) 5.27% NABARD NCD SR 228 (MD 23/07/2024) 6.40% NABARD NCD (MD 31/07/2023) 8.90% SBI 10 Year Basel 3 Compliant Tier 2 SR 1(02/11/28) 9.55% Hindalco Industries Ltd. NCD (MD 25/04/2022) 5.53% NABARD NCD SR 21H (MD 22/02/2024) 5.75% Sundaram Finance Ltd. NCD (MD 07/05/2024) 5.23% NABARD NCD SR 21H (MD 22/02/2024) 5.75% Sundaram Finance Ltd. NCD (MD 07/05/2024) 5.23% NABARD NCD SR 22C (MD 31/01/2025) 6.80% SBI 15 Year Basel 3 Tier 2 [Call 21/8/30] (21/08/2035) 8.30% Rac Limited NCD 2029 (MD 25/06/2029) 8.30% Rec Limited NCD 2029 (MD 25/06/2029) 8.30% Rec Limited NCD (MD 17/10/2028) 7.00% India Infradebt Ltd NCD (MD 12/11/2025) 9.475% Aditya Birla Finance Ltd NCD (MD 12/11/2028) 7.50% Apollo Tyres Limited Maturity 20Th Oct 2023 9.39% Power Finance Corporation Ltd NCD (MD 27/08/2029) 7.549% HDB Financial Services Ltd NCD (MD 20/01/2023) 8.45% IRFC NCD (MD 04/12/2028) 8.98% Power Finance Corpn Ltd NCD (MD 08/10/24) Put 081016B 8.27% Rural Electrification Corpn.	1.47 1.17 0.97 0.83 0.80 0.78 0.76 0.76 0.75 0.69 0.65 0.61 0.57 0.57 0.57 0.56 0.47 0.44 0.41 0.41
	6.69% NTPC Ltd NCD (MD 13/09/2031) 7.30% Power Grid Corporation NCD (MD 19/06/2027) 5.27% NABARD NCD SR 22B (MD 23/07/2024) 6.40% NABARD NCD SR 22B (MD 23/07/2024) 6.40% NABARD NCD SR 22B (MD 23/07/2023) 8.90% SBI 10 Year Basel 3 Compliant Tier 2 SR 10(2/11/28) 9.55% Hindalco Industries Ltd. NCD (MD 25/04/2022) 5.53% NABARD NCD SR 21H (MD 22/02/2024) 5.75% Sundaram Finance Ltd. NCD (MD 07/05/2024) 5.23% NABARD NCD SR 21H (MD 22/02/2024) 5.23% NABARD NCD SR 21H (MD 22/02/2024) 5.23% NABARD NCD SR 21H (MD 22/02/2024) 5.23% NABARD NCD SR 21E (MD 31/01/2025) 6.80% SBI 15 Year Basel 3 Tier 2 [Call 21/8/30] (21/08/2035) 8.30% Rec Limited NCD 2029 (MD 25/06/2029) 8.30% Rural Electrification CrpltdNCD GOI S-VIII MD 25/03/202 9.05% Reliance Industries Ltd NCD (MD 12/11/2025) 9.475% Aditya Birla Finance Ltd NCD G-8 (MD 18/03/2022) 7.50% Apollo Tyres Limited Maturity 20Th Oct 2023 9.39% Power Financial Services Ltd NCD (MD 27/08/2029) 7.545% HDB Financial Services Ltd NCD (MD 20/01/2023) 8.45% IRFC NCD (MD 04/12/2028)	1.47 1.17 0.97 0.83 0.80 0.78 0.76 0.76 0.75 0.69 0.65 0.61 0.57 0.57 0.56 0.47 0.44 0.41
	6.69% NTPC Ltd NCD (MD 13/09/2031) 7.30% Power Grid Corporation NCD (MD 19/06/2027) 5.27% NABARD NCD SR 228 (MD 23/07/2024) 6.40% NABARD NCD (MD 31/07/2023) 8.90% SBI 10 Year Basel 3 Compliant Tier 2 SR 1(02/11/28) 9.55% Hindalco Industries Ltd. NCD (MD 25/04/2022) 5.53% NABARD NCD SR 21H (MD 22/02/2024) 5.75% Sundaram Finance Ltd. NCD (MD 07/05/2024) 5.23% NABARD NCD SR 21H (MD 22/02/2024) 5.75% Sundaram Finance Ltd. NCD (MD 07/05/2024) 5.23% NABARD NCD SR 22C (MD 31/01/2025) 6.80% SBI 15 Year Basel 3 Tier 2 [Call 21/8/30] (21/08/2035) 8.30% Rac Limited NCD 2029 (MD 25/06/2029) 8.30% Rec Limited NCD 2029 (MD 25/06/2029) 8.30% Rec Limited NCD (MD 17/10/2028) 7.00% India Infradebt Ltd NCD (MD 12/11/2025) 9.475% Aditya Birla Finance Ltd NCD (MD 12/11/2028) 7.50% Apollo Tyres Limited Maturity 20Th Oct 2023 9.39% Power Finance Corporation Ltd NCD (MD 27/08/2029) 7.549% HDB Financial Services Ltd NCD (MD 20/01/2023) 8.45% IRFC NCD (MD 04/12/2028) 8.98% Power Finance Corpn Ltd NCD (MD 08/10/24) Put 081016B 8.27% Rural Electrification Corpn.	1.47 1.17 0.97 0.83 0.80 0.78 0.76 0.76 0.75 0.69 0.65 0.61 0.57 0.57 0.57 0.56 0.47 0.44 0.41 0.41
	6.69% NTPC Ltd NCD (MD 13/09/2031) 7.30% Power Grid Corporation NCD (MD 19/06/2027) 5.27% NABARD NCD SR 228 (MD 23/07/2024) 6.40% NABARD NCD SR 228 (MD 23/07/2024) 6.40% NABARD NCD SR 228 (MD 23/07/2023) 8.90% SBI 10 Year Basel 3 Compliant Tier 2 SR 1(02/11/28) 9.55% Hindalco Industries Ltd. NCD (MD 25/04/2022) 5.53% NABARD NCD SR 21H (MD 22/02/2024) 5.75% Sundaram Finance Ltd. NCD (MD 07/05/2024) 5.23% NABARD NCD SR 221 (MD 31/01/2025) 6.80% SBI 15 Year Basel 3 Tier 2 [Call 21/8/30] 21/18/2035) 8.30% Rec Limited NCD 2029 (MD 25/06/2029) 8.30% Rural Electrification CrpltdNCD GOI S-VIII MD 25/03/202 9.05% Reliance Industries Ltd NCD (MD 12/11/2028) 9.30% Audita Birla Finance Ltd NCD G-8 (MD 18/03/2022) 7.50% Apollo Tyres Limited Maturity 20Th Oct 2023 9.39% Power Finance Corporation Ltd NCD (MD 27/08/2029) 7.5549% HDB Financial Services Ltd NCD (MD 22/01/2023) 8.45% IRF NCD (MD 04/12/2028) 8.98% Power Finance Corpn Ltd NCD (MD 08/10/24) Put 081016B 8.27% Rural Electrification Corpn. Ltd. NCD (MD 06/02	1.47 1.17 0.97 0.83 0.80 0.78 0.76 0.76 0.75 0.69 0.65 0.61 0.57 0.57 0.57 0.56 0.47 0.44 0.41 0.41 0.41 0.40 0.40
	6.69% NTPC Ltd NCD (MD 13/09/2031) 7.30% Power Grid Corporation NCD (MD 19/06/2027) 5.27% NABARD NCD SR 22B (MD 23/07/2024) 6.40% NABARD NCD SR 22B (MD 23/07/2024) 6.40% NABARD NCD SR 22B (MD 23/07/2023) 8.90% SBI 10 Year Basel 3 Compliant Tier 2 SR 1(02/11/28) 9.55% Hindalco Industries Ltd. NCD (MD 25/04/2022) 5.53% NABARD NCD SR 21H (MD 22/02/2024) 5.75% Sundaram Finance Ltd. NCD (MD 07/05/2024) 5.23% NABARD NCD SR 21H (MD 22/02/2024) 5.23% NABARD NCD SR 22C (MD 31/01/2025) 6.80% SBI 15 Year Basel 3 Tier 2 [Call 21/8/30] (21/08/2035) 8.30% Rural Electrification CrpltdNCD G0I S-VIII MD 25/03/202 9.05% Reliance Industries Ltd NCD (MD 17/10/2028) 7.00% India Infradebt Ltd NCD (MD 12/11/2025) 9.475% Aditya Birla Finance Ltd NCD G-8 (MD 18/03/2022) 7.50% Apollo Tyres Limited Maturity 20Th Oct 2023 9.39% Power Finance Corporation Ltd NCD (MD 22/01/2023) 8.45% IRFC NCD (MD 04/12/2028) 8.98% Power Finance Corporation Ltd NCD (MD 06/02/2025) 8.03% Power Finance Corporation Ltd NCD (MD 06/02/2025) 8.15% Tata	1.47 1.17 0.97 0.83 0.76 0.76 0.76 0.76 0.75 0.69 0.65 0.61 0.57 0.56 0.47 0.44 0.41 0.41 0.40
	6.69% NTPC Ltd NCD (MD 13/09/2031) 7.30% Power Grid Corporation NCD (MD 19/06/2027) 5.27% NABARD NCD SR 22B (MD 23/07/2024) 6.40% NABARD NCD SR 22B (MD 23/07/2024) 6.40% NABARD NCD SR 22B (MD 23/07/2023) 8.90% SBI 10 Year Basel 3 Compliant Tier 2 SR 10(2/11/28) 9.55% Hindalco Industries Ltd. NCD (MD 25/04/2022) 5.53% NABARD NCD SR 21H (MD 22/02/2024) 5.75% Sundaram Finance Ltd. NCD (MD 07/05/2024) 5.23% NABARD NCD SR 21H (MD 22/02/2024) 5.23% NABARD NCD SR 21H (MD 22/02/2024) 5.23% NABARD NCD SR 21E (MD 31/01/2025) 6.80% SBI 15 Year Basel 3 Tier 2 [Call 21/8/30] (21/08/2035) 8.30% Ret Limited NCD 2029 (MD 25/06/2029) 8.30% Rural Electrification CrpltdNCD GOI S-VIII MD 25/03/202 9.05% Reliance Industries Ltd NCD (MD 17/10/2028) 7.00% India Infradebt Ltd NCD (MD 12/11/2025) 9.475% Aditya Birla Finance Ltd NCD G-8 (MD 18/03/2022) 7.550% Apollo Tyres Limited Maturity 20Th Oct 2023 9.39% Power Finance Corporation Ltd NCD (MD 27/08/2029) 7.549% HDB Financial Services Ltd NCD (MD 20/01/2023) 8.45% (RFC NCD (MD 04/12/2028) <	1.47 1.17 0.97 0.83 0.80 0.78 0.76 0.76 0.75 0.69 0.65 0.61 0.57 0.57 0.57 0.56 0.47 0.44 0.41 0.41 0.41 0.40 0.40
	6.69% NTPC Ltd NCD (MD 13/09/2031) 7.30% Power Grid Corporation NCD (MD 19/06/2027) 5.27% NABARD NCD SR 22B (MD 23/07/2024) 6.40% NABARD NCD SR 22B (MD 23/07/2024) 6.40% NABARD NCD SR 22B (MD 23/07/2023) 8.90% SBI 10 Year Basel 3 Compliant Tier 2 SR 1(02/11/28) 9.55% Hindalco Industries Ltd. NCD (MD 25/04/2022) 5.53% NABARD NCD SR 21H (MD 22/02/2024) 5.75% Sundaram Finance Ltd. NCD (MD 07/05/2024) 5.23% NABARD NCD SR 21H (MD 22/02/2024) 5.23% NABARD NCD SR 22C (MD 31/01/2025) 6.80% SBI 15 Year Basel 3 Tier 2 [Call 21/8/30] (21/08/2035) 8.30% Rural Electrification CrpltdNCD G0I S-VIII MD 25/03/202 9.05% Reliance Industries Ltd NCD (MD 17/10/2028) 7.00% India Infradebt Ltd NCD (MD 12/11/2025) 9.475% Aditya Birla Finance Ltd NCD G-8 (MD 18/03/2022) 7.50% Apollo Tyres Limited Maturity 20Th Oct 2023 9.39% Power Finance Corporation Ltd NCD (MD 22/01/2023) 8.45% IRFC NCD (MD 04/12/2028) 8.98% Power Finance Corporation Ltd NCD (MD 06/02/2025) 8.03% Power Finance Corporation Ltd NCD (MD 06/02/2025) 8.15% Tata	1.47 1.17 0.97 0.83 0.80 0.78 0.76 0.76 0.75 0.69 0.65 0.61 0.57 0.57 0.56 0.47 0.44 0.41 0.41 0.41 0.41 0.40 0.40
	6.69% NTPC Ltd NCD (MD 13/09/2031) 7.30% Power Grid Corporation NCD (MD 19/06/2027) 5.27% NABARD NCD SR 228 (MD 23/07/2024) 6.40% NABARD NCD (MD 31/07/2023) 8.90% SBI 10 Year Basel 3 Compliant Tier 2 SR 1(02/11/28) 9.55% Hindalco Industries Ltd. NCD (MD 25/04/2022) 5.53% NABARD NCD SR 21H (MD 22/02/2024) 5.75% Sundaram Finance Ltd. NCD (MD 07/05/2024) 5.23% NABARD NCD SR 21H (MD 22/02/2024) 5.75% Sundaram Finance Ltd. NCD (MD 07/05/2024) 5.23% NABARD NCD SR 22C (MD 31/01/2025) 6.80% SBI 15 Year Basel 3 Tier 2 [Call 21/8/30] 21/18/2035) 8.30% Rec Limited NCD 2029 (MD 25/06/2029) 8.30% Recl Limited NCD 2029 (MD 25/06/2029) 8.30% Recl Inited NCD 2029 (MD 25/06/2029) 8.30% Recliance Industries Ltd NCD (MD 17/10/2028) 7.00% India Infradebt Ltd NCD (MD 12/11/2025) 9.475% Aditya Birla Finance Ltd NCD 6-8 (MD 18/03/2022) 7.50% Apollo Tyres Limited Maturity 20Th Oct 2023 9.39% Power Finance Corporation Ltd NCD (MD 22/01/2023) 8.45% IRF NCD (MD 04/12/2028) 8.98% Power Finance Corporation Ltd NCD (MD 26/02/2025) 8.03% Power Finance Corporation Lt	1.47 1.17 0.97 0.83 0.80 0.78 0.76 0.76 0.75 0.69 0.65 0.61 0.57 0.57 0.57 0.56 0.47 0.44 0.41 0.41 0.41 0.41 0.41 0.41 0.40 0.40
	6.69% NTPC Ltd NCD (MD 13/09/2031) 7.30% Power Grid Corporation NCD (MD 19/06/2027) 5.27% NABARD NCD SR 228 (MD 23/07/2024) 6.40% NABARD NCD (MD 31/07/2023) 8.90% SBI 10 Year Basel 3 Compliant Tier 2 SR 1(02/11/28) 9.55% Hindalco Industries Ltd. NCD (MD 25/04/2022) 5.53% NABARD NCD SR 21H (MD 22/02/2024) 5.75% Sundaram Finance Ltd. NCD (MD 07/05/2024) 5.75% Sundaram Finance Ltd. NCD (MD 07/05/2024) 5.23% NABARD NCD SR 221H (MD 22/02/2024) 5.75% Sundaram Finance Ltd. NCD (MD 07/05/2024) 5.23% NABARD NCD SR 221C (MD 31/01/2025) 6.80% SBI 15 Year Basel 3 Tier 2 [Call 21/8/30] (21/08/2035) 8.30% Rec Limited NCD 2029 (MD 25/06/2029) 8.30% Rural Electrification CrpltdNCD 60I S-VIII MD 25/03/202 9.05% Reliance Industries Ltd NCD (MD 17/10/2028) 9.05% Reliance Industries Ltd NCD (MD 12/11/2025) 9.475% Aditya Birla Finance Ltd NCD G-8 (MD 18/03/2022) 7.50% Apollo Tyres Limited Maturity 20Th Oct 2023 9.39% Power Finance Corporation Ltd NCD (MD 2/01/2023) 8.45% IRFE NCD (MD 04/12/2028) 8.29% Power Finance Corpn Ltd. NCD (MD 08/10/24) Put 081016B 8.27% Rural Electrification Corpn. Ltd. NCD (MD 06/02/2025) 8.03% Power Finance Corpn. Ltd. NCD (MD 31/12/20	1.47 1.17 0.97 0.83 0.80 0.76 0.76 0.75 0.69 0.65 0.61 0.57 0.57 0.56 0.47 0.44 0.41 0.41 0.41 0.41 0.41 0.41 0.40 0.40

6.45% Cholamandalam Invt And Fin Co Ltd NCD	0.39
(MD 23/02/2024) 5.65% Bajaj Finance Limited NCD (MD 10/05/2024)	0.38
5.44% NABARD NCD SR 21F (MD 05/02/2024)	0.38
5.14% NABARD NCD SR 21D (MD 31/01/2024).	0.38
6.92% IRFC NCD (MD 31/08/2031)	0.37
5.67% Balkrishna Industries Limited (MD 27/04/2025)	0.37
6.44% HDFC Bank Ltd. Infra Bond NCD (MD 27/09/2028)	0.37
8.63% L&T Infra Debt Fund Ltd NCD (MD 07/01/2026) Series	0.33
8.57% Rural Electrification Corpn. Ltd. NCD (MD 21/12/2024)	0.32
7.75% LIC Housing Finance Ltd NCD (MD 23/11/2027)	0.32
Tr 353 10.70% IRFC NCD (MD 11/09/2023)	0.29
8.25% Indian Railway Fin Corp NCD (MD 28/02/2024)	0.26
9.60% Hindalco Industries Ltd. NCD (MD 02/08/2022)	0.26
7.33% LIC Housing Finance Ltd NCD (MD 12/02/2025)	0.25
9.25% Reliance Jio Infocomm Limited NCD (MD 16/06/2024)	0.25
8.48% Power Finance Corpn. Ltd. NCD (09/12/2024) Series 124	0.24
9.25% LIC Housing Finance Ltd NCD (MD 01/01/2023)	0.24
8.00% Hindustan Petroleum Corp Ltd NCD	0.24
(MD 25/04/2024) 8.89% LIC Housing Finance Ltd NCD (MD 25/04/2023)	0.24
7.60% ICICI Bank Ltd NCD (MD 07/10/2023)	0.24
8.25%Rural Electrification Co.Ltd GOI Serviced	0.24
(MD 26/03/2030) 7.15% Bajaj Finance Limited NCD (MD 02/12/2031)	
8.93% Power Grid Corporation Of India Ltd NCD	0.23
(MD 20/10/2025)	0.19
9.15% ICICI Bank Ltd NCD (MD 31/12/2022)	0.19
7.09% Rural Electrification Corpn. Ltd. NCD (MD 13/12/2022)	0.18
9.82% Rural Electrification Corpn. Ltd. NCD (MD 12/04/2023)	0.17
8.30% Rural Electrification Corpn. Ltd. NCD	0.17
(MD 10/04/2025) 10.90% AU Small Finance Bank Limited NCD	
(MD 30/05/2025)	0.17
8.70% Power Grid Corporation NCD (MD 15/07/2028) [C]	0.17
8.50% NHPC Ltd NCD SR-T STRRP J (MD 14/07/2028)	0.17
8.80% LIC Housing Finance Ltd NCD (MD 25/01/2029)	0.17
8.50% NHPC Ltd NCD SR-T STRRP K (MD 14/07/2029) 8.51% NABARD NCD (MD 19/12/2033) Series LTIF 3C	0.16
8.65% Power Finance Corpn. Ltd. NCD (MD 28/12/2024)	0.16
8.14% Nuclear Power Corpn Of India Ltd	0.16
(MD 25/03/2026) SR-X 8.32% Power Grid Corporation Of India Ltd NCD	
(MD 23/12/2025 8.23% Rural Electrification Corpn. Ltd. NCD	0.16
(MD 23/01/2025)	0.16
7.86% LIC Housing Finance Ltd. NCD (MD 17/05/2027)	0.16
7.20% Power Grid Corporation NCD (MD 09/08/2027)	0.16
7.44% Power Finance Corpn. Ltd. NCD (MD 11/06/2027) 8.30% GAIL (India) Ltd.Ib NCD (MD 23/02/2023) Call -	0.15
23/0	0.15
8.02% BPCL Ltd NCD (MD 11/03/2024)	0.15
3.23% LIC Housing Finance Ltd NCD (MD 13/12/2022)	0.15
7.79% Power Finance Corpn. Ltd. NCD (MD 22/07/2030) 8.14% Nuclear Power Corpn Of India Ltd	0.14
(MD 25/03/2027) SR-XX	0.12
8.13% Power Grid Corporation NCD (MD 25/04/2025) [F]	0.12
8.13% Power Grid Corporation NCD (MD 25/04/2026) [G]	0.12
8.13% Power Grid Corporation NCD (MD 25/04/2024) [E]	0.12
8.13% Power Grid Corporation NCD (MD 25/04/2023) [D] 8.85% Axis Bank NCD (MD 05/12/2024)	0.12
8.83% Export Import Bank Of India NCD (MD 09/01/2023)	0.11
7.41% Power Finance Corpn. Ltd. NCD (MD 25/02/2030)	0.11
3.70% LIC Housing Finance NCD (MD 23/03/2029)	0.11
Aditya Birla Fashion & Retail Ltd ZCB S-6	0.10
(MD 11/11/2022) 8.49% L&T Infra Debt Fund Ltd NCD (MD 28/01/2025)	0.10
8.46% HDFC Ltd. NCD Md (15/06/2026)Put 15/07/2017	0.10
SR P - 16 9.75% Cholamandalam Invt And Fin Co Ltd NCD	
(MD 23/08/2028)	0.09
	0.09
9.15% Export Import Bank Of India NCD (MD 05/09/2022)	
9.15% Export Import Bank Of India NCD (MD 05/09/2022) 7.89% Can Fin Homes Ltd. NCD Md (18/05/2022) Series 6 9.25% Power Grid Corporation Ltd NCD (MD 09/03/2027)	0.09

8.12% Export Import Bank Of India NCD (MD 25/04/2031)	0.08
SR-T02 8.85% Power Finance Corpn. Ltd. NCD (MD 25/05/2029)	0.08
8.55% Rural Electrification Corpn.Ltd.NCD	0.08
(MD 09/08/2028) 8.67% Power Finance Corporation Ltd NCD	0.00
BS-179(MD18/11/2028)	0.08
8.54% NHPC Ltd NCD (MD 26/11/2027) (SR S2) 8.54% NHPC Ltd NCD (MD 26/11/2029) (SR S2)	0.08
9.70% HDB Fin.Ser.Ltd NCD T-II S-2014//1/7Sub	
(MD 20/06/2024)	0.08
8.54% NHPC Ltd NCD (MD 26/11/2026) (SR S2) 8.40% Nuclear Power Corp Of India Ltd (B)	0.08
(MD 28/11/2026) SE	0.08
8.65% India Infradebt Ltd NCD (MD 21/03/2026) Series II 8.54% NHPC Ltd NCD (MD 26/11/2028) (Sr S2)	0.08
8.37% Rural Electrification Corpn. Ltd. NCD	0.08
(MD 07/12/2028)	0.08
9.34% HDFC Ltd. NCD Md (28/08/2024) 8.50% NHPC Ltd NCD SR-T STRRP H (MD 14/07/2026)	0.08
9.30% India Infradebt Ltd NCD (MD 19/06/2024) Series I	0.08
8.15% Power Grid Corporation NCD (MD 09/03/2030).	0.08
8.54% NHPC Ltd NCD (MD 26/11/2025) (SR S2)	0.08
8.54% NHPC Ltd NCD (MD 26/11/2024) (SR S2) 8.49% NHPC Ltd NCD (MD 26/11/2024) (SR S1)	0.08
8.15% Power Grid Corporation NCD (MD 09/03/2025)	0.08
8.60% Power Finance Corporation Ltd NCD	0.08
(MD 07/08/2024) 7.93% Power Grid Corporation NCD (MD 20/05/2025) [I]	0.08
7.33% Power Grid Corporation NCD (MD 20/05/2023) [1] 7.93% Power Grid Corporation NCD (MD 20/05/2027) [K]	0.08
9.20% Cholamandalam Invt And Fin Co Ltd NCD	0.08
(MD 09/11/2023) 7.93% Power Grid Corporation NCD (MD 20/05/2026) [J]	0.08
8.54% NHPC Ltd NCD (MD 26/11/2023) (SR S2)	0.08
8.49% NHPC Ltd NCD (MD 26/11/2023) (SR S1)	0.08
7.93% Power Grid Corporation NCD (MD 20/05/2024) [H] 7.68% Power Finance Corporation Ltd (MD 15/07/2030)	0.08
Sr 201	0.08
7.25% Nuclear Power Corpn Of India Ltd	0.08
(MD 15/12/2027) SR-X 8.80% Power Grid Corporation Of India Ltd NCD	
(MD 13/03/2023	0.08
8.85% NHPC Ltd NCD (MD 11/02/2023) (SR R2) 8.54% Nuclear Power Corporation Of India Limited	0.08
(MD 15/03/2	0.08
9.15% Axis Bank NCD (MD 31/12/2022)	0.08
7.93% Power Grid Corporation NCD (MD 20/05/2023) [6] 8.54% NHPC Ltd NCD (MD 26/11/2022) (SR S2)	0.08
8.49% NHPC Ltd NCD (MD 26/11/2022) (SR S1)	0.08
7.25% Nuclear Power Corpn Of India Ltd	0.08
(MD 15/12/2028) SR-X 7.25% Nuclear Power Corpn Of India Ltd	
(MD 15/12/2029) SR-X	0.08
7.25% Nuclear Power Corpn Of India Ltd (MD 15/12/2031) SR-X	0.08
9.30% Power Grid Corpn. Of India Ltd. NCD	0.08
(MD 28/06/2022) 9.55% Hindalco Industries Ltd. NCD (MD 27/06/2022)	0.08
7.25% Nuclear Power Corpn Of India Ltd	
(MD 15/12/2030) SR-X	0.08
7.25% HDFC Ltd NCD (MD 17/06/2030) 7.85% Indian Hotels Co Ltd (MD 15/04/2022) S-1	0.08
8.30% GAIL (India) Ltd.Id NCD (MD 23/02/2025) Call -	0.08
23/0 8.30% GAIL (India) Ltd.Ic NCD (MD 23/02/2024)	0.00
8.30% GAIL (India) Ltd.IC NCD (MD 23/02/2024) Call - 23/0	0.08
8.32% Power Grid Corporation Of India Ltd NCD	0.07
(MD 23/12/2030 7.93% Power Grid Corporation NCD (MD 20/05/2028) [L]	0.07
8.50% LIC Housing Finance Ltd. NCD (MD 24/02/2025)	0.07
Put Optio 7.53% Ultratech Cement Ltd NCD (MD 21/08/2026)	0.06
9.25% LIC Housing Finance Ltd NCD (MD 12/11/2022)	0.06
9.50 HDFC Ltd. NCD (MD 04/07/2022)	0.06
7.40% HDFC Ltd NCD (MD 28/02/2030)	0.05
8.94% Power Finance Corporation Ltd (MD 25/03/2028) 8.45% Bajaj Finance Limited Sub Tier II NCD	0.05
(MD 29/09/2026)	0.05
7.75% Power Finance Corpn. Ltd. NCD (MD 11/06/2030) 8.40% Nuclear Power Corp Of India Ltd (E)	0.05
(MD 28/11/2029) SE	0.05
9.35% Rural Electrification Corpn. Ltd. NCD	0.05
(MD 15/06/2022) 9.47% Power Grid Corporation Ltd NCD (MD 31/03/2022)	0.05
38	

	0.07
8.50% NHPC Ltd NCD SR-T STRRP L (MD 14/07/2030)	0.04
8.13% Power Grid Corporation NCD (MD 25/04/2028) [I] 8.13% Power Grid Corporation NCD (MD 25/04/2030) [K]	0.04
8.13% Power Grid Corporation NCD (MD 25/04/2027) [H]	0.04
8.13% Power Grid Corporation NCD (MD 25/04/2029) [J]	0.04
8.13% Power Grid Corporation NCD (MD 25/04/2031) [L]	0.04
9.00 HDFC Ltd. NCD (MD 29/11/2028) Series U-005	0.04
7.52% NHPC Ltd NCD Sr-V2 STRRP E (MD 06/06/2027)	0.04
7.85% Power Finance Corpn. Ltd. NCD PFC-Bs-177 (MD 03/04/2028)	0.03
Power Finance Corporation Ltd Tx SR-19 ZCB (MD 30/12/2022)	0.03
7.75% Sundaram Home Finance Ltd NCD Series 315	0.03
13/02/2023 7.34% Power Finance Corpn. Ltd. NCD (MD 29/09/2035)	0.03
9.00% Export Import Bank Of India NCD (MD 07/02/2022)	0.03
8.93% Power Grid Corporation Of India Ltd NCD (MD 20/10/2029	0.03
8.93% Power Grid Corporation Of India Ltd NCD (MD 20/10/2028	0.03
8.93% Power Grid Corporation Of India Ltd NCD	0.03
(MD 20/10/2027 8.93% Power Grid Corporation Of India Ltd NCD	0.03
(MD 20/10/2026 8.93% Power Grid Corporation Of India Ltd NCD	0.02
(MD 20/10/2024 8.93% Power Grid Corporation Of India Ltd NCD	0.02
(MD 20/10/2023 8.84% Power Finance Corporation Ltd NCD	
(MD 04/03/2023) 8.93% Power Grid Corporation Of India Ltd NCD	0.02
(MD 20/10/2022	0.02
8.05% HDFC Ltd NCD (MD 20/06/2022) 9.24% LIC Housing Finance Ltd NCD (MD 30/09/2024)	0.02
9.37% Power Finance Corporation Ltd NCD	0.02
(MD 19/08/2024) 8.98% Power Finance Corpn Ltd NCD (MD 08/10/24) Put	0.02
(08/10/1 7.70% Des Lissiand NCD 2020 (MD 21/05/2020)	
7.79% Rec Limited NCD 2030 (MD 21/05/2030) 7.52% NHPC Ltd NCD Sr-V2 Strrp A (MD 06/06/2023)	0.02
7.20% Power Finance Corpn. Ltd. NCD (MD 10/08/2035)	0.02
8.55% HDFC Ltd NCD (MD 27/03/2029)	0.01
8.70% Power Finance Corporation Ltd. NCD (MD 14/05/2025)	0.005
8.49% NTPC Ltd Bonus NCD Part Redemption MD (25/03/2025) (FV)	0.002
8.40% Power Grid Corporation NCD (MD 27/05/2023) [E]	0.002
5.50% Britannia Bonus NCD (MD 03/06/2024)	0.001
	0.001
Equity	
Equity	
Equity Reliance Industries Limited	29.29
Equity Reliance Industries Limited HDFC Bank Limited Infosys Limited	29.29 2.68 2.44 2.18
Equity Reliance Industries Limited HDFC Bank Limited Infosys Limited ICICI Bank Limited	29.29 2.68 2.44 2.18 2.01
Equity Reliance Industries Limited HDFC Bank Limited Infosys Limited ICICI Bank Limited Housing Development Finance Corporation	29.29 2.68 2.44 2.18 2.01 1.51
Equity Reliance Industries Limited HDFC Bank Limited Infosys Limited ICICI Bank Limited Housing Development Finance Corporation Tata Consultancy Services Limited	29.29 2.68 2.44 2.18 2.01 1.51 1.25
Equity Reliance Industries Limited HDFC Bank Limited Infosys Limited ICICI Bank Limited Housing Development Finance Corporation Tata Consultancy Services Limited Kotak Mahindra Bank Limited	29.29 2.68 2.44 2.18 2.01 1.51 1.25 0.79
Equity Reliance Industries Limited HDFC Bank Limited Infosys Limited ICICI Bank Limited Housing Development Finance Corporation Tata Consultancy Services Limited Kotak Mahindra Bank Limited Hindustan Unilever Limited	29.29 2.68 2.44 2.18 2.01 1.51 1.25
Equity Reliance Industries Limited HDFC Bank Limited Infosys Limited ICICI Bank Limited Housing Development Finance Corporation Tata Consultancy Services Limited Kotak Mahindra Bank Limited Hindustan Unilever Limited Larsen And Toubro Limited	29.29 2.68 2.44 2.18 2.01 1.51 1.25 0.79 0.77
Equity Reliance Industries Limited HDFC Bank Limited Infosys Limited ICICI Bank Limited ICICI Bank Limited Housing Development Finance Corporation Tata Consultancy Services Limited Kotak Mahindra Bank Limited Hindustan Unilever Limited Larsen And Toubro Limited State Bank Of India	29.29 2.68 2.44 2.18 2.01 1.51 1.25 0.79 0.77 0.77
Equity Reliance Industries Limited HDFC Bank Limited Infosys Limited Infosys Limited ICICI Bank Limited Housing Development Finance Corporation Tata Consultancy Services Limited Kotak Mahindra Bank Limited Liarsen And Toubro Limited Larsen And Toubro Limited State Bank Of India Axis Bank Limited ITC Limited	29.29 2.68 2.44 2.18 2.01 1.51 1.25 0.79 0.77 0.77 0.77 0.72 0.70 0.63
Equity Reliance Industries Limited HDFC Bank Limited Inforys Limited Inforys Limited ICICI Bank Limited Housing Development Finance Corporation Tata Consultancy Services Limited Kotak Mahindra Bank Limited Hindustan Unilever Limited Larsen And Toubro Limited State Bank Of India Axis Bank Limited ITC Limited Bajaj Finance Limited	29.29 2.68 2.44 2.18 2.01 1.51 1.25 0.79 0.77 0.77 0.77 0.72 0.70 0.63 0.63
Equity Reliance Industries Limited HDFC Bank Limited Inforsys Limited Inforsys Limited ICICI Bank Limited Housing Development Finance Corporation Tata Consultancy Services Limited Kotak Mahindra Bank Limited HIndustan Unilever Limited Larsen And Toubro Limited State Bank Of India Axis Bank Limited ITC Limited Bajaj Finance Limited Bharti Airtel Limited	29.29 2.68 2.44 2.18 2.01 1.51 1.25 0.79 0.77 0.77 0.77 0.72 0.70 0.63 0.63 0.59
Equity Reliance Industries Limited HDFC Bank Limited Infosys Limited Infosys Limited ICICI Bank Limited Housing Development Finance Corporation Tata Consultancy Services Limited Kotak Mahindra Bank Limited HIndustan Unilever Limited Larsen And Toubro Limited State Bank Of India Axis Bank Limited ITC Limited Bajaj Finance Limited Bharti Airtel Limited	29.29 2.68 2.44 2.18 2.01 1.51 1.25 0.79 0.77 0.77 0.77 0.72 0.70 0.63 0.63 0.59 0.47
Equity Reliance Industries Limited HDFC Bank Limited Infosys Limited Infosys Limited ICICI Bank Limited Housing Development Finance Corporation Tata Consultancy Services Limited Kotak Mahindra Bank Limited Hindustan Unilever Limited Larsen And Toubro Limited State Bank Of India Axis Bank Limited ITC Limited Bharti Airtel Limited HCL Technologies Limited	29.29 2.68 2.44 2.18 2.01 1.51 1.25 0.77 0.77 0.77 0.77 0.77 0.77 0.77 0.7
Equity Reliance Industries Limited HDFC Bank Limited Infosys Limited ICICI Bank Limited ICICI Bank Limited Housing Development Finance Corporation Tata Consultancy Services Limited Kotak Mahindra Bank Limited Larsen And Toubro Limited Larsen And Toubro Limited State Bank Of India Axis Bank Limited ITC Limited Bajaj Finance Limited Bharti Airtel Limited AKIA Manted ITC Lenhologies Limited Maruti Suzuki India Limited	29.29 2.68 2.44 2.18 2.01 1.51 1.25 0.77 0.77 0.77 0.77 0.77 0.72 0.70 0.63 0.63 0.63 0.59 0.47 0.43 0.39
Equity Reliance Industries Limited HDFC Bank Limited Infosys Limited Infosys Limited ICICI Bank Limited Housing Development Finance Corporation Tata Consultancy Services Limited Kotak Mahindra Bank Limited Liarsen And Toubro Limited Larsen And Toubro Limited State Bank Of India Axis Bank Limited ITC Limited Bharti Airtel Limited Asian Paints Limited HCL Technologies Limited Maruti Suzuki India Limited Ultratech Cement Limited	29.29 2.68 2.44 2.18 2.01 1.51 1.25 0.79 0.77 0.77 0.77 0.77 0.77 0.77 0.72 0.70 0.63 0.63 0.63 0.63 0.59 0.47 0.43 0.39
Equity Reliance Industries Limited HDFC Bank Limited Inforsys Limited Inforsys Limited ICICI Bank Limited Housing Development Finance Corporation Tata Consultancy Services Limited Kotak Mahindra Bank Limited Hindustan Unilever Limited Larsen And Toubro Limited State Bank Of India Axis Bank Limited ITC Limited Bharti Airtel Limited HCL Technologies Limited Maruti Suzuki India Limited Ultratech Cement Limited Sun Pharmaceuticals Industries Limited	29.29 2.68 2.44 2.18 2.01 1.51 1.25 0.79 0.77 0.77 0.72 0.70 0.63 0.63 0.63 0.59 0.47 0.43 0.39 0.37
Equity Reliance Industries Limited HDFC Bank Limited Infosys Limited Infosys Limited ICICI Bank Limited Housing Development Finance Corporation Tata Consultancy Services Limited Kotak Mahindra Bank Limited Hindustan Unilever Limited Larsen And Toubro Limited State Bank Of India Axis Bank Limited ITC Limited Bajaj Finance Limited Bharti Airtel Limited HCL Technologies Limited Maruti Suzuki India Limited Ultratech Cement Limited Sun Pharmaceuticals Industries Limited Mahindra And Mahindra Limited	29.29 2.68 2.44 2.18 2.01 1.51 1.25 0.79 0.77 0.77 0.77 0.77 0.77 0.77 0.72 0.70 0.63 0.63 0.63 0.63 0.59 0.47 0.43 0.39
Equity Reliance Industries Limited HDFC Bank Limited Infosys Limited Infosys Limited ICICI Bank Limited Housing Development Finance Corporation Tata Consultancy Services Limited Kotak Mahindra Bank Limited Hindustan Unilever Limited Larsen And Toubro Limited State Bank Of India Axis Bank Limited ITC Limited Bajaj Finance Limited Bharti Airtel Limited Bharti Airtel Limited HCL Technologies Limited Ultratech Cement Limited Sun Pharmaceuticals Industries Limited Manuti Suzuki India Limited Sun Pharmaceuticals Industries Limited Mahindra And Mahindra Limited Titan Company Limited	29.29 2.68 2.44 2.18 2.24 2.18 2.01 1.51 1.25 0.79 0.77 0.77 0.77 0.77 0.77 0.77 0.77
Equity Reliance Industries Limited HDFC Bank Limited Inforsys Limited Inforsys Limited ICICI Bank Limited Housing Development Finance Corporation Tata Consultancy Services Limited Kotak Mahindra Bank Limited Hindustan Unilever Limited Larsen And Toubro Limited State Bank Of India Axis Bank Limited ITC Limited Bajaj Finance Limited Bajaj Finance Limited HCL Technologies Limited Maruti Suzuki India Limited Ultratech Cement Limited Sun Pharmaceuticals Industries Limited Mahindra And Mahindra Limited Titan Company Limited NTPC Limited	29.29 2.68 2.44 2.18 2.01 1.51 1.25 0.79 0.77 0.77 0.77 0.72 0.72 0.72 0.72 0.72
Equity Reliance Industries Limited HDFC Bank Limited Infosys Limited Infosys Limited ICICI Bank Limited Housing Development Finance Corporation Tata Consultancy Services Limited Kotak Mahindra Bank Limited Liarsen And Toubro Limited Larsen And Toubro Limited Larsen And Toubro Limited State Bank Of India Axis Bank Limited ITC Limited Bajaj Finance Limited Bharti Airtel Limited Asian Paints Limited HCL Technologies Limited Ultratech Cement Limited Ultratech Cement Limited Sun Pharmaceuticals Industries Limited Mahindra And Mahindra Limited ITtan Company Limited Tata Motors Limited Tata Motors Limited	29.29 2.68 2.44 2.18 2.01 1.51 1.25 0.79 0.77 0.77 0.77 0.77 0.77 0.77 0.77
Equity Reliance Industries Limited HDFC Bank Limited Inforsys Limited Inforsys Limited ICICI Bank Limited Housing Development Finance Corporation Tata Consultancy Services Limited Kotak Mahindra Bank Limited Liarsen And Toubro Limited Larsen And Toubro Limited State Bank Of India Axis Bank Limited ITC Limited Bajaj Finance Limited HCL Technologies Limited Maruti Suzuki India Limited Ultratech Cement Limited Ultratech Cement Limited Sun Pharmaceuticals Industries Limited Mahindra And Mahindra Limited NTPC Limited Tata Motors Limited Bajaj Finance Limited	29.29 2.68 2.44 2.18 2.01 1.51 1.25 0.79 0.77 0.77 0.77 0.77 0.77 0.77 0.77
Equity Reliance Industries Limited HDFC Bank Limited Inforsys Limited Inforsys Limited ICICI Bank Limited Housing Development Finance Corporation Tata Consultancy Services Limited Kotak Mahindra Bank Limited Hindustan Unilever Limited Larsen And Toubro Limited State Bank Of India Axis Bank Limited ITC Limited Bajaj Finance Limited HCL Technologies Limited Maruti Suzuki India Limited Ultratech Cement Limited Sun Pharmaceuticals Industries Limited Mahindra And Mahindra Limited Ttan Company Limited NTPC Limited Tata Motors Limited Tata Steel Limited Tata Steel Limited	29.29 2.68 2.44 2.18 2.01 1.51 1.25 0.79 0.77 0.77 0.77 0.77 0.77 0.77 0.77
Equity Reliance Industries Limited HDFC Bank Limited Inforsys Limited Inforsys Limited ICICI Bank Limited Housing Development Finance Corporation Tata Consultancy Services Limited Kotak Mahindra Bank Limited Hindustan Unilever Limited Larsen And Toubro Limited State Bank Of India Axis Bank Limited ITC Limited Bajaj Finance Limited Matri Suzuki India Limited Ultratech Cement Limited Mathindra And Mahindra Limited Ultratech Cement Limited Sun Pharmaceuticals Industries Limited Mathindra And Mahindra Limited Tata Motors Limited Tata Steel Limited Tata Steel Limited Tata Steel Limited Tech Mahindra Limited Tata Steel Limited Tata Steel Limited Tata Steel Limited Tata Motors Limited Tata Steel Limited Tata Steel Limited Tata Steel Limited Tata Steel Limited Tata Motor Limited	29.29 2.68 2.44 2.18 2.24 2.18 2.01 1.51 1.25 0.79 0.77 0.77 0.77 0.77 0.77 0.77 0.77
Equity Reliance Industries Limited HDFC Bank Limited IDFC Bank Limited IDfosys Limited ICICI Bank Limited Housing Development Finance Corporation Tata Consultancy Services Limited Kotak Mahindra Bank Limited Hindustan Unilever Limited Larsen And Toubro Limited State Bank Of India Axis Bank Limited ITC Limited Bajaj Finance Limited Bajaj Finance Limited Maruti Suzuki India Limited Ultratech Cement Limited Sun Pharmaceuticals Industries Limited Mahindra And Mahindra Limited ITC Limited Tata Motors Limited Tata Steel Limited Tata Steel Limited Power Grid Corporation Of India Limited Wipro Limited	29.29 268 2.68 2.44 2.18 2.01 1.51 1.25 0.79 0.77 0.77 0.72 0.72 0.72 0.72 0.72 0.72
Equity Reliance Industries Limited HDFC Bank Limited Inforsys Limited Inforsys Limited ICICI Bank Limited Housing Development Finance Corporation Tata Consultancy Services Limited Kotak Mahindra Bank Limited Hindustan Unilever Limited Larsen And Toubro Limited State Bank Of India Axis Bank Limited ITC Limited Bajaj Finance Limited Matri Suzuki India Limited Ultratech Cement Limited Mathindra And Mahindra Limited Ultratech Cement Limited Sun Pharmaceuticals Industries Limited Mathindra And Mahindra Limited Tata Motors Limited Tata Steel Limited Tata Steel Limited Tata Steel Limited Tech Mahindra Limited Tata Steel Limited Tata Steel Limited Tata Steel Limited Tata Motors Limited Tata Steel Limited Tata Steel Limited Tata Steel Limited Tata Steel Limited Tata Motor Limited	29.29 2.68 2.44 2.18 2.24 2.18 2.01 1.51 1.25 0.79 0.77 0.77 0.77 0.77 0.77 0.77 0.77

Cipla Limited FV 2 0.2 Avenue Supermarts Limited 0.2 Oil And Natural Gas Corporation Limited 0.2 HDFC Standard Life Insurance Company Limited 0.1 Adani Ports And Special Economic Zone Limited 0.1 SBI Life Insurance Company Limited 0.1 Divis Laboratories Limited 0.1 Indusind Bank Limited 0.1 Tata Power Company Limited 0.1 JSW Steels Limited 0.1 Tata Consumer Products Ltd 0.1 Tata Consumer Products Ltd 0.1 Britannia Industries Limited 0.1
Oil And Natural Gas Corporation Limited 0.2 HDFC Standard Life Insurance Company Limited 0.1 Adani Ports And Special Economic Zone Limited 0.1 SBI Life Insurance Company Limited 0.1 Divis Laboratories Limited 0.1 Indusind Bank Limited 0.1 Tata Power Company Limited 0.1 JSW Steels Limited 0.1 JSW Steels Limited 0.1 UPL Limited 0.1
HDFC Standard Life Insurance Company Limited 0.1 Adani Ports And Special Economic Zone Limited 0.1 SBI Life Insurance Company Limited 0.1 Divis Laboratories Limited 0.1 Indusind Bank Limited 0.1 Tata Power Company Limited 0.1 Bajaj Auto Limited 0.1 JSW Steels Limited 0.1 UPL Limited 0.1 UPL Limited 0.1
Adani Ports And Special Economic Zone Limited 0.1 SBI Life Insurance Company Limited 0.1 Divis Laboratories Limited 0.1 Indusind Bank Limited 0.1 Tata Power Company Limited 0.1 Bajaj Auto Limited 0.1 JSW Steels Limited 0.1 Tata Consumer Products Ltd 0.1 UPL Limited 0.1
SBI Life Insurance Company Limited 0.1 Divis Laboratories Limited 0.1 Indusind Bank Limited 0.1 Tata Power Company Limited 0.1 Bajaj Auto Limited 0.1 JSW Steels Limited 0.1 Tata Consumer Products Ltd 0.1 UPL Limited 0.1
Divis Laboratories Limited 0.1 Indusind Bank Limited 0.1 Tata Power Company Limited 0.1 Bajaj Auto Limited 0.1 JSW Steels Limited 0.1 Tata Consumer Products Ltd 0.1 UPL Limited 0.1
Indusind Bank Limited 0.1 Tata Power Company Limited 0.1 Bajaj Auto Limited 0.1 JSW Steels Limited 0.1 Tata Consumer Products Ltd 0.1 UPL Limited 0.1
Tata Power Company Limited 0.1 Bajaj Auto Limited 0.1 JSW Steels Limited 0.1 Tata Consumer Products Ltd 0.1 UPL Limited 0.1
Bajaj Auto Limited 0.1 JSW Steels Limited 0.1 Tata Consumer Products Ltd 0.1 UPL Limited 0.1
JSW Steels Limited 0.1 Tata Consumer Products Ltd 0.1 UPL Limited 0.1
Tata Consumer Products Ltd 0.1 UPL Limited 0.1
UPL Limited 0.1
Britannia Industries Limited 0.1
Eicher Motors Limited 0.1
Shree Cement Limited 0.1
Bharat Petroleum Corporation Limited 0.1
Dabur India Limited 0.1
Info Edge (India) Ltd 0.1
Hero Motocorp Limited 0.1
GAIL (India) Limited 0.1
Indian Oil Corporation Limited 0.1
Godrej Consumer Products Limited 0.1
Aditya Birla Capital Limited 0.1
Marico Limited 0.1
ICICI Lombard General Insurance Company Limited 0.1
Karur Vysya Bank Limited 0.1
Ambuja Cements Limited 0.1
Voltas Limited 0.0
Piramal Enterprises Limited 0.0
Bharat Electronics Limited 0.0
Zee Entertainment Enterprises Limited 0.0
Page Industries Limited 0.0
Bharti Infratel Limited 0.0
DLF Limited 0.0
Bharat Forge Limited FV 2 0.0
Shriram Transport Finance Company Limited 0.0
Lupin Limited 0.0
Siemens Limited 0.0
ICICI Prudential Life Insurance Company Limited 0.0
Hindustan Petroleum Corporation Limited FV 10 0.0
Ashok Leyland Limited FV 1 0.0
Colgate Palmolive India Limited 0.0
Jubilant Foodworks Limited 0.0
Container Corporation Of India Limited 0.0
Crompton Greaves Consumer Electricals Limited 0.0
PI Industries Limited 0.0
Aurobindo Pharma Limited 0.0
MRF Limited 0.0
Indraprastha Gas Limited 0.0
EPL Limited 0.0
Ujjivan Small Finance Bank Ltd 0.0
Petronet LNG Limited 0.0
6% Zee Entertainment Enterprises Ltd Cum Red Non Con 0.0
Preference Share
MMI, Deposits, CBL0 & Others 4.2

MMI, Deposits, CBLU & Uthers	4.29
TREP-01 Feb 2022	2.46
Bajaj Housing Finance Ltd CP (MD 22/02/2022).	0.16
Cash & Cash Equivalent	1.67

Creator Fund

Government Securities	20.52
5.15% GOI 2025 (MD 09/11/2025)	6.32
6.67% GOI 2035 (MD 15/12/2035)	3.94
7.69% GOI 2043 (MD 17/06/2043)	1.98
6.97% GOI 2026 (MD 06/09/2026)	1.86
7.88% GOI 2030 (MD 19/03/2030)	0.96
7.57% GOI (MD 17/06/2033)	0.94
0% STRIPS GOI 2040(MD 02/01/2026)	0.77
0% STRIPS GOI 2040(MD 02/07/2026)	0.74
8.13% GOI (MD 21/09/2022)	0.59
0% STRIPS GOI 2040(MD 02/07/2029)	0.59
0% STRIPS GOI 2040(MD 02/01/2027)	0.45
8.20% GOI 2025 (MD 24/09/2025)	0.39
8.30% GOI 2040 (MD 02/07/2040)	0.28
7.95% GOI 2032 (28.08.2032)	0.27
8.20% GOI (MD 15/02/2022)	0.24
8.08% GOI (MD 02/08/2022)	0.18
Corporate Debt	27.39

5.50% Indian Oil Corpn. Ltd. NCD (MD 20/10/2025)	4.93
8.05% NTPC Ltd NCD (MD 05/05/2026)-Series 60	4.01
7.79% LIC Housing Finance Ltd NCD (MD 18/10/2024)	2.64
6.90% Rural Electrification Corpn.Ltd.NCD	
(MD 31/01/2031)204A	1.42
8.51% NABARD NCD (MD 19/12/2033) Series LTIF 3C	1.32
5.75% Sundaram Finance Ltd. NCD (MD 07/05/2024)	1.27
7.34% Power Finance Corpn. Ltd. NCD (MD 29/09/2035)	1.26
9.475% Aditya Birla Finance Ltd NCD G-8	
(MD 18/03/2022)	1.17
8.02% BPCL Ltd NCD (MD 11/03/2024)	1.14
7.79% Power Finance Corpn. Ltd. NCD (MD 22/07/2030)	1.13
7.69% BPCL Ltd NCD (MD 16/01/2023)-2018–Series I	1.11
8.29% Mtnl NCD (MD 28/11/2024) Series IV-D 2014	
	0.96
7.85% Grasim Industries Ltd. NCD (MD 15/04/2024)	0.95
7.89% Can Fin Homes Ltd. NCD Md (18/05/2022) Series 6	0.91
6.67% HDFC Life Insurance Co Ltd Call(29/07/25)	0.79
Md(29/07/30)	
9.39% Power Finance Corporation Ltd NCD	0.68
(MD 27/08/2024)	0.57
8.25% Indian Railway Fin Corp NCD (MD 28/02/2024)	0.57
9.39% Power Finance Corporation Ltd NCD	0.51
(MD 27/08/2029)	
7.99% LIC Housing Finance Ltd.NCD (MD 12/07/2029)	0.40
[Put120721]	0.10
7.15% Bajaj Finance Limited NCD (MD 02/12/2031)	0.13
7.40% Rural Electrification Corpn. Ltd. NCD	0.09
(MD 26/11/2024)	
7.40% HDFC Ltd NCD (MD 28/02/2030)	0.02
5.50% Britannia Bonus NCD (MD 03/06/2024)	0.001
Fauity	48.73
Equity	
Reliance Industries Limited	4.54
HDFC Bank Limited	3.84
Infosys Limited	3.71
ICICI Bank Limited	3.25
	2.49
Housing Development Finance Corporation	
Tata Consultancy Services Limited	2.27
Kotak Mahindra Bank Limited	1.41
Larsen And Toubro Limited	1.38
State Bank Of India	1.33
Axis Bank Limited	1.32
Axis Bank Limited Bajaj Finance Limited	1.32 1.25
Axis Bank Limited Bajaj Finance Limited Hindustan Unilever Limited	1.32 1.25 1.24
Axis Bank Limited Bajaj Finance Limited Hindustan Unilever Limited ITC Limited	1.32 1.25 1.24 1.09
Axis Bank Limited Bajaj Finance Limited Hindustan Unilever Limited	1.32 1.25 1.24
Axis Bank Limited Bajaj Finance Limited Hindustan Unilever Limited ITC Limited	1.32 1.25 1.24 1.09
Axis Bank Limited Bajaj Finance Limited Hindustan Unilever Limited ITC Limited Bharti Airtel Limited	1.32 1.25 1.24 1.09 0.95
Axis Bank Limited Bajaj Finance Limited Hindustan Unilever Limited ITC Limited Bharti Airtel Limited Asian Paints Limited Tata Steel Limited	1.32 1.25 1.24 1.09 0.95 0.73 0.69
Axis Bank Limited Bajaj Finance Limited Hindustan Unilever Limited ITC Limited Bharti Airtel Limited Asian Paints Limited Tata Steel Limited HCL Technologies Limited	1.32 1.25 1.24 1.09 0.95 0.73 0.69 0.67
Axis Bank Limited Bajaj Finance Limited Hindustan Unitever Limited ITC Limited Bharti Airtel Limited Asian Paints Limited Tata Steel Limited HCL Technologies Limited Maruti Suzuki India Limited	1.32 1.25 1.24 1.09 0.95 0.73 0.69 0.67 0.66
Axis Bank Limited Bajaj Finance Limited Hindustan Unilever Limited ITC Limited Bharti Airtel Limited Asian Paints Limited Tata Steel Limited HCL Technologies Limited Maruti Suzuki India Limited Sun Pharmaceuticals Industries Limited	1.32 1.25 1.24 1.09 0.95 0.73 0.69 0.67 0.66 0.62
Axis Bank Limited Bajaj Finance Limited Hindustan Unitever Limited ITC Limited Bharti Airtel Limited Asian Paints Limited Tata Steel Limited HCL Technologies Limited Maruti Suzuki India Limited	1.32 1.25 1.24 1.09 0.95 0.73 0.69 0.67 0.66
Axis Bank Limited Bajaj Finance Limited Hindustan Unilever Limited ITC Limited Bharti Airtel Limited Asian Paints Limited Tata Steel Limited HCL Technologies Limited Maruti Suzuki India Limited Sun Pharmaceuticals Industries Limited	1.32 1.25 1.24 1.09 0.95 0.73 0.69 0.67 0.66 0.62
Axis Bank Limited Bajaj Finance Limited Hindustan Unilever Limited ITC Limited Bharti Airtel Limited Asian Paints Limited Tata Steel Limited HCL Technologies Limited Maruti Suzuki India Limited Sun Pharmaceuticals Industries Limited Tata Motors Limited	1.32 1.25 1.24 1.09 0.95 0.73 0.69 0.67 0.66 0.62 0.57
Axis Bank Limited Bajaj Finance Limited Hindustan Unilever Limited ITC Limited Bharti Airtel Limited Asian Paints Limited Tata Steel Limited HCL Technologies Limited Maruti Suzuki India Limited Sun Pharmaceuticals Industries Limited Tata Motors Limited Sj Finserv Limited	1.32 1.25 1.24 1.09 0.95 0.73 0.69 0.67 0.66 0.62 0.57 0.56 0.53
Axis Bank Limited Bajaj Finance Limited Hindustan Unilever Limited ITC Limited Bharti Airtel Limited Asian Paints Limited Tata Steel Limited Maruti Suzuki India Limited Sun Pharmaceuticals Industries Limited Tata Motors Limited Bajaj Finserv Limited SJS Enterprises Ultratech Cement Limited	1.32 1.25 1.24 1.09 0.95 0.73 0.69 0.67 0.66 0.62 0.57 0.56 0.53 0.53
Axis Bank Limited Bajaj Finance Limited Hindustan Unitever Limited ITC Limited Bharti Airtel Limited Asian Paints Limited Tata Steel Limited HCL Technologies Limited Maruti Suzuki India Limited Sun Pharmaceuticals Industries Limited Tata Motors Limited SjS Enterprises Ultratech Cement Limited Tech Mahindra Limited	1.32 1.25 1.24 1.09 0.95 0.73 0.69 0.67 0.66 0.62 0.57 0.56 0.53 0.53 0.50
Axis Bank Limited Bajaj Finance Limited Hindustan Unilever Limited ITC Limited Bharti Airtel Limited Asian Paints Limited Tata Steel Limited HCL Technologies Limited Maruti Suzuki India Limited Sun Pharmaceuticals Industries Limited Tata Motors Limited Sup Finserv Limited Ultratech Cement Limited Tech Mahindra Limited	1.32 1.25 1.24 1.09 0.95 0.73 0.69 0.67 0.66 0.62 0.57 0.56 0.53 0.53 0.53 0.50 0.47
Axis Bank Limited Bajaj Finance Limited Hindustan Unilever Limited ITC Limited Bharti Airtel Limited Asian Paints Limited Tata Steel Limited HCL Technologies Limited Maruti Suzuki India Limited Sun Pharmaceuticals Industries Limited Tata Motors Limited SJS Enterprises Ultratech Cement Limited Tech Mahindra Limited Mahindra And Mahindra Limited	1.32 1.25 1.24 1.09 0.95 0.73 0.69 0.67 0.66 0.62 0.57 0.56 0.53 0.53 0.53 0.50 0.47 0.46
Axis Bank Limited Bajaj Finance Limited Hindustan Unilever Limited ITC Limited Bharti Airtel Limited Asian Paints Limited Tata Steel Limited HLC Technologies Limited Maruti Suzuki India Limited Sun Pharmaceuticals Industries Limited Tata Motors Limited SjS Enterprises Ultratech Cement Limited Mahindra Limited Mahindra And Mahindra Limited Nestle India Limited Wipro Limited	1.32 1.25 1.24 1.09 0.95 0.69 0.67 0.66 0.62 0.57 0.56 0.53 0.53 0.53 0.53 0.50 0.47 0.46
Axis Bank Limited Bajaj Finance Limited Hindustan Unilever Limited ITC Limited Bharti Airtel Limited Asian Paints Limited Tata Steel Limited HCL Technologies Limited Maruti Suzuki India Limited Sun Pharmaceuticals Industries Limited Tata Motors Limited SJS Enterprises Ultratech Cement Limited Tech Mahindra Limited Mahindra And Mahindra Limited	1.32 1.25 1.24 1.09 0.95 0.73 0.69 0.67 0.66 0.62 0.57 0.56 0.53 0.53 0.53 0.50 0.47 0.46
Axis Bank Limited Bajaj Finance Limited Hindustan Unilever Limited ITC Limited Bharti Airtel Limited Asian Paints Limited Tata Steel Limited HLC Technologies Limited Maruti Suzuki India Limited Sun Pharmaceuticals Industries Limited Tata Motors Limited SjS Enterprises Ultratech Cement Limited Mahindra Limited Mahindra And Mahindra Limited Nestle India Limited Wipro Limited	1.32 1.25 1.24 1.09 0.95 0.69 0.67 0.66 0.62 0.57 0.56 0.53 0.53 0.53 0.53 0.50 0.47 0.46
Axis Bank Limited Bajaj Finance Limited Hindustan Unilever Limited ITC Limited Bharti Airtel Limited Asian Paints Limited Tata Steel Limited HCL Technologies Limited Maruti Suzuki India Limited Sun Pharmaceuticals Industries Limited Tata Motors Limited SjS Enterprises Ultratech Cement Limited Mahindra Limited Mahindra Limited Mahindra Limited Mahindra Limited Power Grid Corporation Of India Limited Titan Company Limited	1.32 1.25 1.24 1.09 0.95 0.73 0.69 0.67 0.66 0.62 0.57 0.56 0.53 0.53 0.53 0.50 0.47 0.46 0.46 0.43 0.42
Axis Bank Limited Bajaj Finance Limited Hindustan Unilever Limited ITC Limited Bharti Airtel Limited Asian Paints Limited Tata Steel Limited HCL Technologies Limited Maruti Suzuki India Limited Sun Pharmaceuticals Industries Limited Tata Motors Limited SjS Enterprises Ultratech Cement Limited Mahindra Limited Mahindra Limited Wipro Limited Power Grid Corporation Of India Limited Titan Company Limited Hindalco Industries Limited	1.32 1.25 1.24 1.09 0.95 0.73 0.69 0.67 0.66 0.62 0.57 0.56 0.53 0.50 0.53 0.50 0.47 0.46 0.43 0.42 0.42
Axis Bank Limited Bajaj Finance Limited Hindustan Unitever Limited ITC Limited Bharti Airtel Limited Asian Paints Limited Tata Steel Limited HCL Technologies Limited Maruti Suzuki India Limited Sun Pharmaceuticals Industries Limited Tata Motors Limited SjS Enterprises Ultratech Cement Limited Tech Mahindra Limited Mahindra And Mahindra Limited Nestle India Limited Power Grid Corporation Of India Limited Titan Company Limited Hindalco Industries Limited Mindaco Industries Limited	1.32 1.25 1.24 1.09 0.95 0.73 0.69 0.67 0.66 0.62 0.57 0.56 0.53 0.53 0.53 0.50 0.47 0.46 0.43 0.42 0.42 0.42
Axis Bank Limited Bajaj Finance Limited Hindustan Unilever Limited ITC Limited Bharti Airtel Limited Asian Paints Limited Tata Steel Limited HCL Technologies Limited Maruti Suzuki India Limited Sun Pharmaceuticals Industries Limited Tata Motors Limited Sup Fharmaceuticals Industries Limited Sup Finsery Limited SJS Enterprises Ultratech Cement Limited Mahindra And Mahindra Limited Nestle India Limited Power Grid Corporation Of India Limited Pindaco Industries Limited Hindalco Industries Limited Mindra Limited Power Grid Corporation Of India Limited Mindra Indired Mindra Inder Limited Mindra Inder Limited Power Grid Corporation Of India Limited Mindra Inder Limited Mindra Inder Limited Pindalco Industries Limited MITE Limited Itinat Company Limited Mindra Inder V 2	1.32 1.25 1.24 1.09 0.95 0.67 0.66 0.62 0.57 0.56 0.53 0.53 0.53 0.53 0.53 0.53 0.54 0.47 0.46 0.44 0.42 0.42 0.42 0.42
Axis Bank Limited Bajaj Finance Limited Hindustan Unilever Limited ITC Limited Bharti Airtel Limited Asian Paints Limited Tata Steel Limited HCL Technologies Limited Sun Pharmaceuticals Industries Limited Tata Motors Limited Sy Pharmaceuticals Industries Limited Bajaj Finsery Limited SJS Enterprises Ultratech Cement Limited Mahindra And Mahindra Limited Nestle India Limited Power Grid Corporation Of India Limited Titan Company Limited Hindalco Industries Limited MTPC Limited Power Grid Corporation Of India Limited Titan Company Limited Hindalco Industries Limited MITPC Limited Cipla Limited FV 2 Ernami Limited	1.32 1.25 1.24 1.09 0.95 0.67 0.66 0.62 0.57 0.56 0.53 0.53 0.53 0.50 0.47 0.46 0.43 0.42 0.42 0.42 0.42 0.42 0.42 0.43 0.42
Axis Bank Limited Bajaj Finance Limited Hindustan Unilever Limited ITC Limited Bharti Airtel Limited Asian Paints Limited Tata Steel Limited HCL Technologies Limited Maruti Suzuki India Limited Sun Pharmaceuticals Industries Limited Tata Motors Limited Sup Fharmaceuticals Industries Limited Sup Finsery Limited SJS Enterprises Ultratech Cement Limited Mahindra And Mahindra Limited Nestle India Limited Power Grid Corporation Of India Limited Titan Company Limited Hindalco Industries Limited Mindra Limited Power Grid Corporation Of India Limited Mindra Inde Limited Mindra Inde Limited Pindalco Industries Limited MITA Titan Company Limited Mindra Indextries Limited Mindra Indextries Limited Cipla Limited FV 2	1.32 1.25 1.24 1.09 0.95 0.67 0.66 0.62 0.57 0.56 0.53 0.53 0.53 0.53 0.53 0.53 0.54 0.47 0.46 0.44 0.42 0.42 0.42 0.42
Axis Bank Limited Bajaj Finance Limited Hindustan Unilever Limited ITC Limited Bharti Airtel Limited Asian Paints Limited Tata Steel Limited HCL Technologies Limited Sun Pharmaceuticals Industries Limited Tata Motors Limited Sy Pharmaceuticals Industries Limited Bajaj Finsery Limited SJS Enterprises Ultratech Cement Limited Mahindra And Mahindra Limited Nestle India Limited Power Grid Corporation Of India Limited Titan Company Limited Hindalco Industries Limited MTPC Limited Power Grid Corporation Of India Limited Titan Company Limited Hindalco Industries Limited MITPC Limited Cipla Limited FV 2 Ernami Limited	1.32 1.25 1.24 1.09 0.95 0.67 0.66 0.62 0.57 0.56 0.53 0.53 0.53 0.50 0.47 0.46 0.43 0.42 0.42 0.42 0.42 0.42 0.42 0.43 0.42
Axis Bank Limited Bajaj Finance Limited Hindustan Unilever Limited ITC Limited Bharti Airtel Limited Asian Paints Limited Tata Steel Limited HCL Technologies Limited Sun Pharmaceuticals Industries Limited Tata Motors Limited Sjs Enterprises Ultratech Cement Limited Mahindra Limited Mahindra Limited Mahindra Limited Maturi Suzuki India Limited Tata Motors Limited Bajaj Finserv Limited Bujai Finserv Limited Vibro Surface Power Grid Corporation Of India Limited Mipro Limited Power Grid Corporation Of India Limited Hindalco Industries Limited MITPC Limited Cipla Limited FV 2 Ermami Limited Avenue Supermarts Limited	1.32 1.25 1.24 1.09 0.95 0.67 0.66 0.62 0.57 0.56 0.53 0.53 0.50 0.47 0.46 0.46 0.44 0.42 0.42 0.40 0.35 0.34 0.43
Axis Bank Limited Bajaj Finance Limited Hindustan Unilever Limited ITC Limited Bharti Airtel Limited Asian Paints Limited Tata Steel Limited Maruti Suzuki India Limited Maruti Suzuki India Limited Sun Pharmaceuticals Industries Limited Tata Motors Limited Bajaj Finserv Limited SJS Enterprises Ultratech Cement Limited Mahindra Limited Nestle India Limited Wipro Limited Power Grid Corporation Of India Limited Titan Company Limited NTPC Limited VIPRO Limited FV 2 Emami Limited Avenue Supermarts Limited Avenue Supermarts Limited Dr Reddy Laboratories	1.32 1.25 1.24 1.09 0.95 0.63 0.67 0.66 0.62 0.57 0.56 0.53 0.50 0.53 0.50 0.47 0.46 0.43 0.42 0.42 0.42 0.42 0.43 0.33 0.33 0.33
Axis Bank Limited Bajaj Finance Limited Hindustan Unilever Limited ITC Limited Bharti Airtel Limited Asian Paints Limited Tata Steel Limited Maruti Suzuki India Limited Sun Pharmaceuticals Industries Limited Bajaj Finserv Limited SjS Enterprises Ultratech Cement Limited Mahindra Limited Mabindra And Mahindra Limited Wipro Limited Power Grid Corporation Of India Limited Hindalco Industries Limited Hindalco Industries Limited Pitted Zipla Limited FV 2 Emami Limited Stel Life Insurance Company Limited SB Life Insurance Company Limited Divis Laboratories Limited	1.32 1.25 1.24 1.09 0.95 0.73 0.69 0.67 0.66 0.62 0.57 0.56 0.53 0.53 0.50 0.57 0.56 0.47 0.46 0.44 0.44 0.44 0.44 0.44 0.45 0.44 0.45 0.44 0.33 0.33 0.33 0.32
Axis Bank Limited Bajaj Finance Limited Hindustan Unitever Limited ITC Limited Bharti Airtel Limited Asian Paints Limited Tata Steel Limited Harti Suzuki India Limited Maruti Suzuki India Limited Sun Pharmaceuticals Industries Limited Tata Motors Limited SjS Enterprises Ultratech Cement Limited Mahindra And Mahindra Limited Nestle India Limited Power Grid Corporation Of India Limited Titan Company Limited NTPC Limited Cipla Limited FV 2 Emami Limited SBI Life Insurance Company Limited SBI Life Insurance Supermarts Limited Drivis Laboratories Divis Laboratories Divis Laboratories Divis Laboratories	1.32 1.25 1.24 1.09 0.95 0.73 0.69 0.67 0.66 0.62 0.57 0.56 0.53 0.50 0.47 0.46 0.43 0.42 0.42 0.42 0.42 0.42 0.43 0.33 0.33 0.33 0.33 0.33
Axis Bank Limited Bajaj Finance Limited Hindustan Unilever Limited ITC Limited Bharti Airtel Limited Asian Paints Limited Tata Steel Limited HIC Lechnologies Limited Maruti Suzuki India Limited Sun Pharmaceuticals Industries Limited Tata Motors Limited Bajaj Finserv Limited SJS Enterprises Ultratech Cement Limited Mahindra And Mahindra Limited Nestle India Limited Power Grid Corporation Of India Limited Titan Company Limited Hindatco Industries Limited NTPC Limited SBI Life Insurance Company Limited SBI Life Insurance Company Limited Dirk Laboratories Divis Laboratories Limited Adani Ports And Special Economic Zone Limited	1.32 1.25 1.24 1.09 0.95 0.67 0.66 0.62 0.57 0.56 0.53 0.53 0.53 0.53 0.53 0.53 0.53 0.53
Axis Bank Limited Bajaj Finance Limited Hindustan Unitever Limited ITC Limited Bharti Airtel Limited Asian Paints Limited Tata Steel Limited Harti Suzuki India Limited Maruti Suzuki India Limited Sun Pharmaceuticals Industries Limited Tata Motors Limited SjS Enterprises Ultratech Cement Limited Mahindra And Mahindra Limited Nestle India Limited Power Grid Corporation Of India Limited Titan Company Limited NTPC Limited Cipla Limited FV 2 Emami Limited SBI Life Insurance Company Limited SBI Life Insurance Supermarts Limited Drivis Laboratories Divis Laboratories Divis Laboratories Divis Laboratories	1.32 1.25 1.24 1.09 0.95 0.73 0.69 0.67 0.66 0.62 0.57 0.56 0.53 0.50 0.47 0.46 0.43 0.42 0.42 0.42 0.42 0.42 0.43 0.33 0.33 0.33 0.33 0.33
Axis Bank Limited Bajaj Finance Limited Hindustan Unilever Limited ITC Limited Bharti Airtel Limited Asian Paints Limited Tata Steel Limited HIC Lechnologies Limited Maruti Suzuki India Limited Sun Pharmaceuticals Industries Limited Tata Motors Limited Bajaj Finserv Limited SJS Enterprises Ultratech Cement Limited Mahindra And Mahindra Limited Nestle India Limited Power Grid Corporation Of India Limited Titan Company Limited Hindatco Industries Limited NTPC Limited SBI Life Insurance Company Limited SBI Life Insurance Company Limited Dirk Laboratories Divis Laboratories Limited Adani Ports And Special Economic Zone Limited	1.32 1.25 1.24 1.09 0.95 0.73 0.69 0.67 0.66 0.62 0.57 0.56 0.53 0.53 0.53 0.50 0.47 0.46 0.44 0.44 0.44 0.44 0.44 0.44 0.44
Axis Bank Limited Bajaj Finance Limited Hindustan Unilever Limited ITC Limited Bharti Airtel Limited Asian Paints Limited Tata Steel Limited HCL Technologies Limited Maruti Suzuki India Limited Sun Pharmaceuticals Industries Limited Tata Motors Limited Bajaj Finserv Limited SJS Enterprises Ultratech Cement Limited Mahindra And Mahindra Limited Wapro Limited Power Grid Corporation Of India Limited MTPC Limited NPPC Limited SI Life Insurance Company Limited SB Life Insurance Company Limited Superarts Limited Or Reddy Laboratories Divis Laboratories Limited Tata Power Company Limited Adani Ports And Special Economic Zone Limited	1.32 1.25 1.24 1.09 0.95 0.67 0.66 0.62 0.57 0.56 0.53 0.53 0.53 0.53 0.53 0.53 0.53 0.53
Axis Bank Limited Bajaj Finance Limited Hindustan Unilever Limited ITC Limited Bharti Airtel Limited Asian Paints Limited Tata Steel Limited HCL Technologies Limited Maruti Suzuki India Limited Sun Pharmaceuticals Industries Limited Tata Motors Limited Bajaj Finserv Limited Bajaj Finserv Limited SJS Enterprises Ultratech Cement Limited Mahindra Limited Mahindra Limited Mabindra Corporation Of India Limited Power Grid Corporation Of India Limited Titan Company Limited Hindalco Industries Limited NTPC Limited FV 2 Ernami Limited Avenue Supermarts Limited SBI Life Insurance Company Limited Or Reddy Laboratories Divis Laboratories Limited Tata Power Company Limited Tata Power Company Limited Page Industries Limited Cholamandalam Investment And Finance Company Limited	1.32 1.25 1.24 1.09 0.95 0.73 0.69 0.67 0.66 0.62 0.57 0.56 0.53 0.53 0.53 0.50 0.47 0.46 0.44 0.44 0.44 0.44 0.44 0.44 0.44
Axis Bank Limited Bajaj Finance Limited Hindustan Unilever Limited ITC Limited Bharti Airtel Limited Asian Paints Limited Tata Steel Limited HLL Technologies Limited Maruti Suzuki India Limited Sun Pharmaceuticals Industries Limited Tata Motors Limited Bajaj Finserv Limited SjS Enterprises Ultratech Cement Limited Mestle India Limited Mahindra Limited Nestle India Limited Vipro Limited Power Grid Corporation Of India Limited Titan Company Limited Vipro Limited Vipro Limited Power Grid Corporation Of India Limited Titan Company Limited NTPC Limited Cipla Limited FV 2 Emami Limited Avenue Supermarts Limited SBI Life Insurance Company Limited Drix Laboratories Limited Tata Power Company Limited Adani Ports And Special Economic Zone Limited Page Industries Limited Cholamandalam Investment And Finance Company Limited Bharat Forge Limited FV 2	1.32 1.25 1.24 1.09 0.95 0.69 0.67 0.66 0.62 0.57 0.56 0.53 0.50 0.53 0.50 0.53 0.50 0.53 0.50 0.47 0.46 0.43 0.42 0.42 0.42 0.42 0.43 0.33 0.33 0.33 0.34 0.33 0.32 0.31 0.30 0.29 0.28 0.27
Axis Bank Limited Bajaj Finance Limited Hindustan Unilever Limited ITC Limited Bharti Airtel Limited Asian Paints Limited Tata Steel Limited Maruti Suzuki India Limited Maruti Suzuki India Limited Sun Pharmaceuticals Industries Limited Tata Motors Limited Baji Finserv Limited SjS Enterprises Ultratech Cement Limited Mahindra Limited Mahindra Limited Nestle India Limited Mahindra And Mahindra Limited Nestle India Limited Power Grid Corporation Of India Limited Titan Company Limited Mindalco Industries Limited NTPC Limited Verue Supermarts Limited SBI Life Insurance Company Limited Divis Laboratories Divis Laboratories Limited Tata Power Company Limited Adami Ports And Special Economic Zone Limited Page Industries Limited Cholamandalam Investment And Finance Company Limited Bharat Forge Limited FV 2 Ashok Leyland Limited FV 1	1.32 1.25 1.24 1.09 0.95 0.73 0.69 0.67 0.66 0.57 0.56 0.53 0.53 0.50 0.57 0.56 0.47 0.46 0.43 0.42 0.44 0.44 0.44 0.44 0.44 0.44 0.44
Axis Bank Limited Bajaj Finance Limited Hindustan Unilever Limited ITC Limited Bharti Airtel Limited Asian Paints Limited Tata Steel Limited Harti Suzuki India Limited Sun Pharmaceuticals Industries Limited Tata Motors Limited Bajaj Finserv Limited SJS Enterprises Ultratech Cement Limited Mahindra And Mahindra Limited Nestle India Limited Power Grid Corporation Of India Limited Titah Company Limited Ninde Industries Limited NTPC Limited SBI Life Insurance Company Limited SBI Life Insurance Company Limited Drivis Laboratories Divis Laboratories Limited Adani Ports And Special Economic Zone Limited Page Industries Limited Adani Ports And Special Economic Zone Limited Page Industries Limited Bharat Forge Limited FV 2 Ashok Leyland Limited FV 2 Ashok Leyland Limited FV 1 Bharat Petroleum Corporation Limited	1.32 1.25 1.24 1.09 0.95 0.67 0.66 0.62 0.57 0.56 0.53 0.53 0.53 0.53 0.53 0.53 0.53 0.53
Axis Bank Limited Bajaj Finance Limited Hindustan Unilever Limited ITC Limited Bharti Airtel Limited Asian Paints Limited Tata Steel Limited HCL Technologies Limited Maruti Suzuki India Limited Sun Pharmaceuticals Industries Limited Tata Motors Limited Bajaj Finserv Limited SJS Enterprises Ultratech Cement Limited Mahindra And Mahindra Limited Mahindra Corporation Of India Limited Power Grid Corporation Of India Limited Mirpo Limited Pinted VIPC Limited SBI Life Insurance Company Limited Pinted V 2 Ermani Limited SBI Life Insurance Company Limited Dir Reddy Laboratories Divis Laboratories Limited Adani Ports And Special Economic Zone Limited Page Industries Limited Adani Ports And Special Economic Zone Limited Page Industries Limited Adani Ports And Special Economic Zone Limited Page Industries Limited FV 2 Ashok Leyland Limited FV 1 Bharat Forge Limited FV 1 <t< td=""><td>1.32 1.25 1.24 1.09 0.95 0.67 0.66 0.62 0.57 0.56 0.53 0.53 0.53 0.53 0.53 0.53 0.53 0.53</td></t<>	1.32 1.25 1.24 1.09 0.95 0.67 0.66 0.62 0.57 0.56 0.53 0.53 0.53 0.53 0.53 0.53 0.53 0.53
Axis Bank Limited Bajaj Finance Limited Hindustan Unilever Limited ITC Limited Bharti Airtel Limited Asian Paints Limited Tata Steel Limited Harti Suzuki India Limited Sun Pharmaceuticals Industries Limited Tata Motors Limited Bajaj Finserv Limited SJS Enterprises Ultratech Cement Limited Mahindra And Mahindra Limited Nestle India Limited Power Grid Corporation Of India Limited Titah Company Limited Ninde Industries Limited NTPC Limited SBI Life Insurance Company Limited SBI Life Insurance Company Limited Drivis Laboratories Divis Laboratories Limited Adani Ports And Special Economic Zone Limited Page Industries Limited Adani Ports And Special Economic Zone Limited Page Industries Limited Bharat Forge Limited FV 2 Ashok Leyland Limited FV 2 Ashok Leyland Limited FV 1 Bharat Petroleum Corporation Limited	1.32 1.25 1.24 1.09 0.95 0.67 0.66 0.62 0.57 0.56 0.53 0.53 0.53 0.53 0.53 0.53 0.53 0.53
Axis Bank Limited Bajaj Finance Limited Hindustan Unilever Limited ITC Limited Bharti Airtel Limited Asian Paints Limited Tata Steel Limited HCL Technologies Limited Maruti Suzuki India Limited Sun Pharmaceuticals Industries Limited Tata Motors Limited Bajaj Finserv Limited SJS Enterprises Ultratech Cement Limited Mahindra And Mahindra Limited Mahindra Corporation Of India Limited Power Grid Corporation Of India Limited Mirpo Limited Pinted VIPC Limited SBI Life Insurance Company Limited Pinted V 2 Ermani Limited SBI Life Insurance Company Limited Dir Reddy Laboratories Divis Laboratories Limited Adani Ports And Special Economic Zone Limited Page Industries Limited Adani Ports And Special Economic Zone Limited Page Industries Limited Adani Ports And Special Economic Zone Limited Page Industries Limited FV 2 Ashok Leyland Limited FV 1 Bharat Forge Limited FV 1 <t< td=""><td>1.32 1.25 1.24 1.09 0.95 0.67 0.66 0.62 0.57 0.56 0.53 0.53 0.53 0.53 0.53 0.53 0.53 0.53</td></t<>	1.32 1.25 1.24 1.09 0.95 0.67 0.66 0.62 0.57 0.56 0.53 0.53 0.53 0.53 0.53 0.53 0.53 0.53

Max Financial Services Limited	0.26
UPL Limited	0.26
Bajaj Auto Limited	0.25
Muthoot Finance Limited	0.25
Supriva Lifescience Limited	0.25
Biocon Limited	0.25
ACC Limited	0.24
Eicher Motors Limited	0.23
IndusInd Bank Limited	0.22
HDFC Standard Life Insurance Company Limited	0.21
GAIL (India) Limited	0.21
	0.20
PI Industries Limited	
MTAR Technologies	0.20
Oil And Natural Gas Corporation Limited	0.19
Bharat Electronics Limited	0.19
Shree Cement Limited	0.19
Indraprastha Gas Limited	0.18
Jubilant Foodworks Limited	0.17
Crompton Greaves Consumer Electricals Limited	0.16
Voltas Limited	0.15
Container Corporation Of India Limited	0.14
United Breweries Limited	0.13
Sona Blw Precision Forgings Limited	0.12
Zee Entertainment Enterprises Limited	0.12
MMI, Deposits, CBL0 & Others	3.37
TREP-01 Feb 2022	2.67
	0.70
Cash & Cash Equivalent	0.70
Magnifier Fund	
Government Securities	4.67
0% STRIPS GOI 2061(MD 22/08/2023)	1.18
0% STRIPS GOI 2061(MD 22/02/2022)	0.84
0% STRIPS GOI 2061 (MD 22/08/2022)	0.83
0% STRIPS GOI 2036(MD 07/12/2022)	0.60
0% STRIPS GOI 2061(MD 22/02/2024)	0.38
0/0 51111 5 001 2001 (MB 22/02/2024)	
0% STRIPS GOI 2061(MD 22/08/2024)	0.37
0% STRIPS GOI 2061 (MD 22/08/2024) 0% STRIPS GOI 2061 (MD 22/02/2025)	0.37
0% STRIPS GOI 2061 (MD 22/02/2025)	
0% STRIPS GOI 2061 (MD 22/02/2025) 8.20% GOI (MD 15/02/2022)	0.36 0.10
0% STRIPS GOI 2061 (MD 22/02/2025) 8.20% GOI (MD 15/02/2022) Corporate Debt	0.36 0.10 2.70
0% STRIPS GOI 2061(MD 22/02/2025) 8.20% GOI (MD 15/02/2022) Corporate Debt 7.00% India Infradebt Ltd NCD (MD 12/11/2025)	0.36 0.10
0% STRIPS GOI 2061 (MD 22/02/2025) 8.20% GOI (MD 15/02/2022) Corporate Debt 7.00% India Infradebt Ltd NCD (MD 12/11/2025) 7.00% HDFC Ltd NCD (MD 19/05/22) Series X-004	0.36 0.10 2.70
0% STRIPS GOI 2061 (MD 22/02/2025) 8.20% GOI (MD 15/02/2022) Corporate Debt 7.00% India Infradebt Ltd NCD (MD 12/11/2025) 7.00% HDFC Ltd NCD (MD 19/05/22) Series X-004 6.80% Hindustan Petroleum Corp Ltd NCD	0.36 0.10 2.70 2.13 0.25
0% STRIPS GOI 2061 (MD 22/02/2025) 8.20% GOI (MD 15/02/2022) Corporate Debt 7.00% India Infradebt Ltd NCD (MD 12/11/2025) 7.00% HDFC Ltd NCD (MD 19/05/22) Series X-004 6.80% Hindustan Petroleum Corp Ltd NCD (MD 15/12/2022)	0.36 0.10 2.70 2.13 0.25 0.23
0% STRIPS GOI 2061 (MD 22/02/2025) 8.20% GOI (MD 15/02/2022) Corporate Debt 7.00% India Infradebt Ltd NCD (MD 12/11/2025) 7.00% HDFC Ltd NCD (MD 19/05/22) Series X-004 6.80% Hindustan Petroleum Corp Ltd NCD	0.36 0.10 2.70 2.13 0.25
0% STRIPS GOI 2061 (MD 22/02/2025) 8.20% GOI (MD 15/02/2022) Corporate Debt 7.00% India Infradebt Ltd NCD (MD 12/11/2025) 7.00% HDFC Ltd NCD (MD 19/05/22) Series X-004 6.80% Hindustan Petroleum Corp Ltd NCD (MD 15/12/2022)	0.36 0.10 2.70 2.13 0.25 0.23
0% STRIPS GOI 2061 (MD 22/02/2025) 8.20% GOI (MD 15/02/2022) Corporate Debt 7.00% India Infradebt Ltd NCD (MD 12/11/2025) 7.00% HDFC Ltd NCD (MD 19/05/22) Series X-004 6.80% Hindustan Petroleum Corp Ltd NCD (MD 15/12/2022) 6.70% NABARD NCD SR 20H (MD 11/11/2022)	0.36 0.10 2.70 2.13 0.25 0.23 0.08
0% STRIPS GOI 2061 (MD 22/02/2025) 8.20% GOI (MD 15/02/2022) Corporate Debt 7.00% India Infradebt Ltd NCD (MD 12/11/2025) 7.00% HDFC Ltd NCD (MD 19/05/22) Series X-004 6.80% Hindustan Petroleum Corp Ltd NCD (MD 15/12/2022) 6.70% NABARD NCD SR 20H (MD 11/11/2022) Equity	0.36 0.10 2.70 2.13 0.25 0.23 0.08 81.91
0% STRIPS GOI 2061 (MD 22/02/2025) 8.20% GOI (MD 15/02/2022) Corporate Debt 7.00% India Infradebt Ltd NCD (MD 12/11/2025) 7.00% InDFC Ltd NCD (MD 19/05/22) Series X-004 6.80% Indiustan Petroleum Corp Ltd NCD (MD 15/12/2022) 6.70% NABARD NCD SR 20H (MD 11/11/2022) Equity Reliance Industries Limited	0.36 0.10 2.70 2.13 0.25 0.23 0.08 81.91 7.92
0% STRIPS GOI 2061 (MD 22/02/2025) 8.20% GOI (MD 15/02/2022) Corporate Debt 7.00% India Infradebt Ltd NCD (MD 12/11/2025) 7.00% HDFC Ltd NCD (MD 19/05/22) Series X-004 6.80% Hindustan Petroleum Corp Ltd NCD (MD 15/12/2022) 6.70% NABARD NCD SR 20H (MD 11/11/2022) Equity Reliance Industries Limited Infosys Limited	0.36 0.10 2.70 2.13 0.25 0.23 0.08 81.91 7.92 6.98
0% STRIPS GOI 2061 (MD 22/02/2025) 8.20% GOI (MD 15/02/2022) Corporate Debt 7.00% India Infradebt Ltd NCD (MD 12/11/2025) 7.00% HDFC Ltd NCD (MD 19/05/22) Series X-004 6.80% Hindustan Petroleum Corp Ltd NCD (MD 15/12/2022) 6.70% NABARD NCD SR 20H (MD 11/11/2022) Equity Reliance Industries Limited Infosys Limited	0.36 0.10 2.70 2.13 0.25 0.23 0.08 81.91 7.92 6.98 5.24
0% STRIPS GOI 2061 (MD 22/02/2025) 8.20% GOI (MD 15/02/2022) Corporate Debt 7.00% India Infradebt Ltd NCD (MD 12/11/2025) 7.00% HDFC Ltd NCD (MD 19/05/22) Series X-004 6.80% Hindustan Petroleum Corp Ltd NCD (MD 15/12/2022) 6.70% NABARD NCD SR 20H (MD 11/11/2022) Equity Reliance Industries Limited Infosys Limited HDFC Bank Limited ICICI Bank Limited	0.36 0.10 2.70 2.13 0.25 0.23 0.08 81.91 7.92 6.98 5.24 5.16
0% STRIPS GOI 2061 (MD 22/02/2025) 8.20% GOI (MD 15/02/2022) Corporate Debt 7.00% India Infradebt Ltd NCD (MD 12/11/2025) 7.00% HDFC Ltd NCD (MD 19/05/22) Series X-004 6.80% Hindustan Petroleum Corp Ltd NCD (MD 15/12/2022) 6.70% NABARD NCD SR 20H (MD 11/11/2022) Equity Reliance Industries Limited Infosys Limited HDFC Bank Limited ICICI Bank Limited Housing Development Finance Corporation	0.36 0.10 2.70 2.13 0.25 0.23 0.08 81.91 7.92 6.98 5.24 5.16 4.71
0% STRIPS GOI 2061 (MD 22/02/2025) 8.20% GOI (MD 15/02/2022) Corporate Debt 7.00% India Infradebt Ltd NCD (MD 12/11/2025) 7.00% HDFC Ltd NCD (MD 19/05/22) Series X-004 6.80% Hindustan Petroleum Corp Ltd NCD (MD 15/12/2022) 6.70% NABARD NCD SR 20H (MD 11/11/2022) Equity Reliance Industries Limited Infosys Limited HDFC Bank Limited HDFC Bank Limited HOLICI Bank Limited Housing Development Finance Corporation Tata Consultancy Services Limited	0.36 0.10 2.70 2.13 0.25 0.23 0.08 81.91 7.92 6.98 5.24 5.16 4.71 3.84
0% STRIPS GOI 2061 (MD 22/02/2025) 8.20% GOI (MD 15/02/2022) Corporate Debt 7.00% India Infradebt Ltd NCD (MD 12/11/2025) 7.00% India Infradebt Ltd NCD (MD 19/05/22) Series X-004 6.80% Indiustan Petroleum Corp Ltd NCD (MD 15/12/2022) 6.70% NABARD NCD SR 20H (MD 11/11/2022) Equity Reliance Industries Limited Infosys Limited Infosys Limited ICICI Bank Limited ICICI Bank Limited Housing Development Finance Corporation Tata Consultancy Services Limited Larsen And Toubro Limited	0.36 0.10 2.70 2.13 0.25 0.23 0.08 81.91 7.92 6.98 5.24 5.16 4.71 3.84 2.64
0% STRIPS GOI 2061 (MD 22/02/2025) 8.20% GOI (MD 15/02/2022) Corporate Debt 7.00% India Infradebt Ltd NCD (MD 12/11/2025) 7.00% India Infradebt Ltd NCD (MD 12/11/2025) 7.00% Indiastan Petroleum Corp Ltd NCD (MD 15/12/2022) 6.70% NABARD NCD SR 20H (MD 11/11/2022) Equity Reliance Industries Limited Infosys Limited Infosys Limited HDPC Bank Limited ICICI Bank Limited Housing Development Finance Corporation Tata Consultancy Services Limited Larsen And Toubro Limited Hindustan Unilever Limited	0.36 0.10 2.70 2.13 0.25 0.23 0.08 81.91 7.92 6.98 5.24 5.16 4.71 3.84 2.64 2.33
0% STRIPS GOI 2061 (MD 22/02/2025) 8.20% GOI (MD 15/02/2022) Corporate Debt 7.00% India Infradebt Ltd NCD (MD 12/11/2025) 7.00% HDFC Ltd NCD (MD 19/05/22) Series X-004 6.80% Hindustan Petroleum Corp Ltd NCD (MD 15/12/2022) 6.70% NABARD NCD SR 20H (MD 11/11/2022) Equity Reliance Industries Limited Infosys Limited HDFC Bank Limited HDFC Bank Limited HDFC Bank Limited Housing Development Finance Corporation Tata Consultancy Services Limited Larsen And Toubro Limited Hindustan Unilever Limited Hindustan Unilever Limited	0.36 0.10 2.70 2.13 0.25 0.23 0.08 81.91 7.92 6.98 5.24 5.16 4.71 3.84 2.64 2.33 2.07
0% STRIPS GOI 2061 (MD 22/02/2025) 8.20% GOI (MD 15/02/2022) Corporate Debt 7.00% India Infradebt Ltd NCD (MD 12/11/2025) 7.00% HDFC Ltd NCD (MD 19/05/22) Series X-004 6.80% Hindustan Petroleum Corp Ltd NCD (MD 15/12/2022) 6.70% NABARD NCD SR 20H (MD 11/11/2022) Equity Reliance Industries Limited Infosys Limited HDFC Bank Limited IDFC Bank Limited ICICI Bank Limited ICICI Bank Limited ICICI Bank Limited ICICI Bank Limited Hubusing Development Finance Corporation Tata Consultancy Services Limited Larsen And Toubro Limited Hindustan Unilever Limited ITC Limited Bajaj Finance Limited	0.36 0.10 2.70 2.13 0.25 0.23 0.08 81.91 7.92 6.98 5.24 5.16 4.71 3.84 2.64 2.33 2.07 2.02
0% STRIPS G0I 2061 (MD 22/02/2025) 8.20% G0I (MD 15/02/2022) Corporate Debt 7.00% India Infradebt Ltd NCD (MD 12/11/2025) 7.00% HDFC Ltd NCD (MD 19/05/22) Series X-004 6.80% Hindustan Petroleum Corp Ltd NCD (MD 15/12/2022) 6.70% NABARD NCD SR 20H (MD 11/11/2022) Equity Reliance Industries Limited Infosys Limited Infosys Limited HDFC Bank Limited HDFC Bank Limited HOLS Bank Limited HOLS Bank Limited Larsen And Toubro Limited Hindustan Unilever Limited Hindustan Unilever Limited Bajaj Finance Limited Bharti Airtel Limited	0.36 0.10 2.70 2.13 0.25 0.23 0.08 81.91 7.92 6.98 5.24 5.16 4.71 3.84 2.64 4.71 3.84 2.33 2.07 2.02 1.82
0% STRIPS G0I 2061 (MD 22/02/2025) 8.20% G0I (MD 15/02/2022) Corporate Debt 7.00% India Infradebt Ltd NCD (MD 12/11/2025) 7.00% HDFC Ltd NCD (MD 19/05/22) Series X-004 6.80% Hindustan Petroleum Corp Ltd NCD (MD 15/12/2022) 6.70% NABARD NCD SR 20H (MD 11/11/2022) Equity Reliance Industries Limited Infosys Limited HDFC Bank Limited HDFC Bank Limited HDFC Bank Limited HOEC Bank Limited HOEC Bank Limited Housing Development Finance Corporation Tata Consultancy Services Limited Larsen And Toubro Limited Hindustan Unilever Limited Hindustan Unilever Limited Biaja Finance Limited Bharti Airtel Limited State Bank 0f India	0.36 0.10 2.70 2.13 0.25 0.23 0.08 81.91 7.92 6.98 5.24 5.16 4.71 3.84 2.64 2.33 2.02 1.82 1.81
0% STRIPS GOI 2061 (MD 22/02/2025) 8.20% GOI (MD 15/02/2022) Corporate Debt 7.00% India Infradebt Ltd NCD (MD 12/11/2025) 7.00% India Infradebt Ltd NCD (MD 19/05/22) Series X-004 6.80% Hindustan Petroleum Corp Ltd NCD (MD 15/12/2022) 6.70% NABARD NCD SR 20H (MD 11/11/2022) Equity Reliance Industries Limited Infosys Limited HDFC Bank Limited ICICI Bank Limited LCICI Bank Limited Housing Development Finance Corporation Tata Consultancy Services Limited Larsen And Toubro Limited Hindustan Unilever Limited ITC Limited Bajaj Finance Limited Bharti Airtel Limited State Bank Of India Kotak Mahindra Bank Limited	0.36 0.10 2.70 2.13 0.25 0.23 0.08 81.91 7.92 6.98 5.24 5.16 4.71 3.84 2.64 2.33 2.07 2.02 1.82 1.81 1.76
0% STRIPS GOI 2061 (MD 22/02/2025) 8.20% GOI (MD 15/02/2022) Corporate Debt 7.00% India Infradebt Ltd NCD (MD 12/11/2025) 7.00% India Infradebt Ltd NCD (MD 12/11/2025) 7.00% Indix an Petroleum Corp Ltd NCD (MD 15/12/2022) 6.70% NABARD NCD SR 20H (MD 11/11/2022) Equity Reliance Industries Limited Infosys Limited Infosys Limited Infosys Limited ICICI Bank Limited ICICI Bank Limited Housing Development Finance Corporation Tata Consultancy Services Limited Larsen And Toubro Limited Larsen And Toubro Limited Hindustan Unilever Limited ITC Limited Bharti Airtel Limited State Bank 0f India Kotak Mahindra Bank Limited	0.36 0.10 2.70 2.13 0.25 0.23 0.08 81.91 7.92 6.98 5.24 5.16 4.71 3.84 2.64 2.33 2.07 2.02 1.82 1.81 1.76 1.45
0% STRIPS GOI 2061 (MD 22/02/2025) 8.20% GOI (MD 15/02/2022) Corporate Debt 7.00% India Infradebt Ltd NCD (MD 12/11/2025) 7.00% India Infradebt Ltd NCD (MD 12/11/2025) 7.00% HDFC Ltd NCD (MD 19/05/22) Series X-004 6.80% Hindustan Petroleum Corp Ltd NCD (MD 15/12/2022) 6.70% NABARD NCD SR 20H (MD 11/11/2022) Equity Reliance Industries Limited Infosys Limited Infosys Limited HDFC Bank Limited ICICI Bank Limited HOEC Bank Limited HOEC Bank Limited Larsen And Toubro Limited Larsen And Toubro Limited Hindustan Unilever Limited ITC Limited Bharti Airtel Limited State Bank Of India Kotak Mahindra Bank Limited Axis Bank Limited	0.36 0.10 2.70 2.13 0.25 0.23 0.08 81.91 7.92 6.98 5.24 5.16 4.71 3.84 2.64 2.33 2.07 2.02 1.82 1.81 1.76 1.45 1.43
0% STRIPS G0I 2061 (MD 22/02/2025) 8.20% G0I (MD 15/02/2022) Corporate Debt 7.00% India Infradebt Ltd NCD (MD 12/11/2025) 7.00% HDFC Ltd NCD (MD 19/05/22) Series X-004 6.80% Hindustan Petroleum Corp Ltd NCD (MD 15/12/2022) 6.70% NABARD NCD SR 20H (MD 11/11/2022) Equity Reliance Industries Limited Infosys Limited HDFC Bank Limited ICICI Bank Limited Housing Development Finance Corporation Tata Consultancy Services Limited Larsen And Toubro Limited Hindustan Unilever Limited ITC Limited Bajaj Finance Limited Bharti Airtel Limited State Bank Of India Kotak Mahindra Bank Limited Axis Bank Limited Axis Bank Limited Ultratech Cement Limited HCL Technologies Limited	0.36 0.10 2.70 2.13 0.25 0.23 0.08 81.91 7.92 6.98 5.24 5.16 4.71 3.84 2.64 2.33 2.07 2.02 1.82 1.81 1.76 1.43 1.31
0% STRIPS GOI 2061 (MD 22/02/2025) 8.20% GOI (MD 15/02/2022) Corporate Debt 7.00% India Infradebt Ltd NCD (MD 12/11/2025) 7.00% HDFC Ltd NCD (MD 19/05/22) Series X-004 6.80% Hindustan Petroleum Corp Ltd NCD (MD 15/12/2022) 6.70% NABARD NCD SR 20H (MD 11/11/2022) Equity Reliance Industries Limited Infosys Limited HDFC Bank Limited HDFC Bank Limited HDFC Bank Limited HOB Services Limited HOB Services Limited Housing Development Finance Corporation Tata Consultancy Services Limited Larsen And Toubro Limited Hindustan Unilever Limited Hindustan Unilever Limited Bajaj Finance Limited State Bank Of India Kotak Mahindra Bank Limited Asisan Paints Limited Ultratech Cement Limited	0.36 0.10 2.70 2.13 0.25 0.23 0.08 81.91 7.92 6.98 5.24 5.16 4.71 3.84 2.64 2.33 2.07 2.02 1.82 1.81 1.76 1.45 1.43 1.31 1.27
0% STRIPS GOI 2061 (MD 22/02/2025) 8.20% GOI (MD 15/02/2022) Corporate Debt 7.00% India Infradebt Ltd NCD (MD 12/11/2025) 7.00% India Infradebt Ltd NCD (MD 19/05/22) Series X-004 6.80% Hindustan Petroleum Corp Ltd NCD (MD 15/12/2022) 6.70% NABARD NCD SR 20H (MD 11/11/2022) Equity Reliance Industries Limited Infosys Limited HDFC Bank Limited ICICI Bank Limited ICICI Bank Limited Housing Development Finance Corporation Tata Consultancy Services Limited Larsen And Toubro Limited Hindustan Unilever Limited ITC Limited Bajaj Finance Limited Bharti Airtel Limited State Bank Of India Kotak Mahindra Bank Limited Axis Bank Limited Axis Bank Limited Maruti Suzuki India Limited Maruti Suzuki India Limited Maruti Suzuki India Limited Sun Pharmaceuticals Industries Limited	0.36 0.10 2.70 2.13 0.25 0.23 0.08 81.91 7.92 6.98 5.24 5.16 4.71 3.84 2.64 2.33 2.07 2.02 1.82 1.81 1.76 1.45 1.43 1.31 1.27 1.22 1.06
0% STRIPS GOI 2061 (MD 22/02/2025) 8.20% GOI (MD 15/02/2022) Corporate Debt 7.00% India Infradebt Ltd NCD (MD 12/11/2025) 7.00% India Infradebt Ltd NCD (MD 12/11/2025) 7.00% HDFC Ltd NCD (MD 19/05/22) Series X-004 6.80% Hindustan Petroleum Corp Ltd NCD (MD 15/12/2022) 6.70% NABARD NCD SR 20H (MD 11/11/2022) Equity Reliance Industries Limited Infosys Limited Infosys Limited HDFC Bank Limited ICICI Bank Limited HOUSING Development Finance Corporation Tata Consultancy Services Limited Larsen And Toubro Limited Hindustan Unilever Limited ITC Limited Bharti Airtel Limited State Bank Of India Kotak Mahindra Bank Limited Axis Bank Limited Maruti Suzuki India Limited Maruti Suzuki India Limited Sun Pharmaceuticals Industries Limited Tata Motors Limited	0.36 0.10 2.70 2.13 0.25 0.23 0.08 81.91 7.92 6.98 5.24 5.16 4.71 3.84 2.64 2.33 2.07 2.02 1.82 1.81 1.76 1.45 1.43 1.31 1.22 1.06 1.04
0% STRIPS GOI 2061 (MD 22/02/2025) 8.20% GOI (MD 15/02/2022) Corporate Debt 7.00% India Infradebt Ltd NCD (MD 12/11/2025) 7.00% India Infradebt Ltd NCD (MD 12/11/2025) 7.00% Indix Ltd NCD (MD 19/05/22) Series X-004 6.80% Hindustan Petroleum Corp Ltd NCD (MD 15/12/2022) 6.70% NABARD NCD SR 20H (MD 11/11/2022) Equity Reliance Industries Limited Infosys Limited Infosys Limited HDFC Bank Limited ICICI Bank Limited ICICI Bank Limited Housing Development Finance Corporation Tata Consultancy Services Limited Larsen And Toubro Limited Hindustan Unilever Limited ITC Limited Bharti Airtel Limited State Bank Of India Kotak Mahindra Bank Limited Axis Bank Limited Ultratech Cement Limited HCL Technologies Limited Maruti Suzuki India Limited Sun Pharmaceuticals Industries Limited Tata Motors Limited	0.36 0.10 2.70 2.13 0.25 0.23 0.08 81.91 7.92 6.98 5.24 5.16 4.71 3.84 2.64 2.33 2.07 2.02 1.82 1.81 1.76 1.45 1.43 1.31 1.27 1.22 1.06 1.04 1.03
0% STRIPS G0I 2061 (MD 22/02/2025) 8.20% G0I (MD 15/02/2022) Corporate Debt 7.00% India Infradebt Ltd NCD (MD 12/11/2025) 7.00% India Infradebt Ltd NCD (MD 12/11/2025) 7.00% HDFC Ltd NCD (MD 19/05/22) Series X-004 6.80% Hindustan Petroleum Corp Ltd NCD (MD 15/12/2022) 6.70% NABARD NCD SR 20H (MD 11/11/2022) Equity Reliance Industries Limited Infosys Limited HDFC Bank Limited HDFC Bank Limited HDFC Bank Limited HOUSING Development Finance Corporation Tata Consultancy Services Limited Larsen And Toubro Limited Hindustan Unilever Limited Elarisen And Toubro Limited Bajaj Finance Limited Blarti Airtel Limited State Bank 0f India Kotak Mahindra Bank Limited Axis Bank Limited Ultratech Cement Limited HCL Technologies Limited Maruti Suzuki India Limited Sun Pharmaceuticals Industries Limited Tata Motors Limited Titan Company Limited Mahindra And Mahindra Limited	0.36 0.10 2.70 2.13 0.25 0.23 0.08 81.91 7.92 6.98 5.24 5.16 4.71 3.84 2.64 2.33 2.07 2.02 1.82 1.81 1.76 1.45 1.43 1.31 1.27 1.22 1.06 4.04 1.03 1.02
0% STRIPS G0I 2061 (MD 22/02/2025) 8.20% G0I (MD 15/02/2022) Corporate Debt 7.00% India Infradebt Ltd NCD (MD 12/11/2025) 7.00% HDFC Ltd NCD (MD 19/05/22) Series X-004 6.80% Hindustan Petroleum Corp Ltd NCD (MD 15/12/2022) 6.70% NABARD NCD SR 20H (MD 11/11/2022) Equity Reliance Industries Limited Infosys Limited HDFC Bank Limited HDFC Bank Limited HDFC Bank Limited HDFC Bank Limited HOFC Bank Limited HOSING Development Finance Corporation Tata Consultancy Services Limited Hindustan Unilever Limited Hindustan Unilever Limited Hindustan Unilever Limited Bharti Airtel Limited State Bank Of India Kotak Mahindra Bank Limited Asian Paints Limited HICL Technologies Limited Maruti Suzuki India Limited Sun Pharmaceuticals Industries Limited Tata Motors Limited Maruti Suzuki India Limited Tata Motors Limited Mahindra And Mahindra Limited Tata Steel Limited	0.36 0.10 2.70 2.13 0.25 0.23 0.08 81.91 7.92 6.98 5.24 5.16 4.71 3.84 2.64 2.33 2.07 2.02 1.82 1.81 1.76 1.45 1.43 1.31 1.27 1.22 1.06 1.04 1.03 1.02 0.96
0% STRIPS G0I 2061 (MD 22/02/2025) 8.20% G0I (MD 15/02/2022) Corporate Debt 7.00% India Infradebt Ltd NCD (MD 12/11/2025) 7.00% HDFC Ltd NCD (MD 19/05/22) Series X-004 6.80% Hindustan Petroleum Corp Ltd NCD (MD 15/12/2022) 6.70% NABARD NCD SR 20H (MD 11/11/2022) Equity Reliance Industries Limited Infosys Limited HDFC Bank Limited ICICI Bank Limited ICICI Bank Limited ICICI Bank Limited ICICI Bank Limited Housing Development Finance Corporation Tata Consultancy Services Limited Larsen And Toubro Limited Hindustan Unilever Limited ITC Limited Bajaj Finance Limited Bharti Airtel Limited State Bank Of India Kotak Mahindra Bank Limited Axis Bank Limited Ultratech Cement Limited HCL Technologies Limited Maruti Suzuki India Limited Sun Pharmaceuticals Industries Limited Tata Motors Limited Maruti Suzuki India Limited Tata Motors Limited Tata Steel Limited	0.36 0.10 2.70 2.13 0.25 0.23 0.08 81.91 7.92 6.98 5.24 5.16 4.71 3.84 2.64 2.63 2.07 2.02 1.82 1.81 1.76 1.43 1.31 1.27 1.22 1.06 1.04 1.03 0.93
0% STRIPS GOI 2061 (MD 22/02/2025) 8.20% GOI (MD 15/02/2022) Corporate Debt 7.00% India Infradebt Ltd NCD (MD 12/11/2025) 7.00% India Infradebt Ltd NCD (MD 19/05/22) Series X-004 6.80% Hindustan Petroleum Corp Ltd NCD (MD 15/12/2022) 6.70% NABARD NCD SR 20H (MD 11/11/2022) Equity Reliance Industries Limited Infosys Limited Infosys Limited HDFC Bank Limited ICICI Bank Limited ICICI Bank Limited HOLT Bevelopment Finance Corporation Tata Consultancy Services Limited Larsen And Toubro Limited Hindustan Unilever Limited ITC Limited Bajaj Finance Limited Bharti Airtel Limited State Bank Of India Kotak Mahindra Bank Limited Axis Bank Limited Axis Bank Limited Maruti Suzuki India Limited Maruti Suzuki India Limited Maruti Suzuki India Limited Tata Motors Limited Tata Motors Limited Tata Motors Limited Mahindra And Mahindra Limited Tata Steel Limited Power Grid Corporation Of India Limited	0.36 0.10 2.70 2.13 0.25 0.23 0.08 81.91 7.92 6.98 5.24 5.16 4.71 3.84 2.64 4.71 3.84 2.64 4.71 3.84 2.64 1.31 1.76 1.45 1.45 1.45 1.45 1.45 1.45 1.45 1.06 1.04 1.03 1.02 0.96 0.93 0.84
0% STRIPS GOI 2061 (MD 22/02/2025) 8.20% GOI (MD 15/02/2022) Corporate Debt 7.00% India Infradebt Ltd NCD (MD 12/11/2025) 7.00% India Infradebt Ltd NCD (MD 12/11/2025) 7.00% HDFC Ltd NCD (MD 19/05/22) Series X-004 6.80% Hindustan Petroleum Corp Ltd NCD (MD 15/12/2022) 6.70% NABARD NCD SR 20H (MD 11/11/2022) Equity Reliance Industries Limited Infosys Limited Infosys Limited HDFC Bank Limited ICICI Bank Limited HOUSING Development Finance Corporation Tata Consultancy Services Limited Larsen And Toubro Limited Hindustan Unilever Limited ITC Limited Bajaj Finance Limited Bharti Airtel Limited State Bank Of India Kotak Mahindra Bank Limited Asian Paints Limited Ultratech Cement Limited HCL Technologies Limited Maruti Suzuki India Limited Sun Pharmaceuticals Industries Limited Tata Motors Limited Tata Motors Limited Tata Notors Limited Tata Steel Limited Tata Steel Limited Power Grid Corporation Of India Limited Cipla Limited FV 2	0.36 0.10 2.70 2.13 0.25 0.23 0.08 81.91 7.92 6.98 5.24 5.16 4.71 3.84 2.64 2.33 2.07 2.02 1.82 1.81 1.76 1.45 1.43 1.31 1.22 1.06 1.04 1.03 1.02 0.96 0.93 0.84 0.82
0% STRIPS GOI 2061 (MD 22/02/2025) 8.20% GOI (MD 15/02/2022) Corporate Debt 7.00% India Infradebt Ltd NCD (MD 12/11/2025) 7.00% India Infradebt Ltd NCD (MD 19/05/22) Series X-004 6.80% Hindustan Petroleum Corp Ltd NCD (MD 15/12/2022) 6.70% NABARD NCD SR 20H (MD 11/11/2022) Equity Reliance Industries Limited Infosys Limited Infosys Limited HDFC Bank Limited ICICI Bank Limited ICICI Bank Limited HOLT Bevelopment Finance Corporation Tata Consultancy Services Limited Larsen And Toubro Limited Hindustan Unilever Limited ITC Limited Bajaj Finance Limited Bharti Airtel Limited State Bank Of India Kotak Mahindra Bank Limited Axis Bank Limited Axis Bank Limited Maruti Suzuki India Limited Maruti Suzuki India Limited Maruti Suzuki India Limited Tata Motors Limited Tata Motors Limited Tata Motors Limited Mahindra And Mahindra Limited Tata Steel Limited Power Grid Corporation Of India Limited	0.36 0.10 2.70 2.13 0.25 0.23 0.08 81.91 7.92 6.98 5.24 5.16 4.71 3.84 2.64 4.71 3.84 2.64 4.71 3.84 2.64 1.31 1.76 1.45 1.45 1.45 1.45 1.45 1.45 1.45 1.06 1.04 1.03 1.02 0.96 0.93 0.84

NTPC Limited	0.76
Dr Reddy Laboratories	0.75
Nestle India Limited	0.69
Bajaj Finserv Limited	0.67
Honeywell Automation India Ltd	0.55
Divis Laboratories Limited	0.54
Page Industries Limited	0.53
Tata Power Company Limited	0.52
Ashok Leyland Limited FV 1	0.51
UPL Limited	0.51
SBI Life Insurance Company Limited	0.51
Bajaj Auto Limited	0.50
Bata India Limited	0.50
United Breweries Limited	0.49
Tata Chemicals Limited	0.48
Abb India Limited	0.48
Bharat Forge Limited FV 2	0.47
Bharat Electronics Limited	0.46
Tata Consumer Products Ltd	0.45
DLF Limited	0.45
Biocon Limited	0.45
Britannia Industries Limited	0.44
Bharat Petroleum Corporation Limited	0.43
Voltas Limited	0.43
Ambuja Cements Limited	0.43
GAIL (India) Limited	0.42
Trent Ltd	0.42
Dabur India Limited	0.40
Jubilant Foodworks Limited	0.39
HDFC Standard Life Insurance Company Limited	0.36
MTAR Technologies	0.36
Mahindra Logistics Limited	0.35
Indian Hotels Co. Limited	0.35
Shriram Transport Finance Company Limited	0.31
PI Industries Limited	0.28
Cholamandalam Investment And Finance Company Ltd	0.27
Zee Entertainment Enterprises Limited	0.26
Sona BLW Precision Forgings Limited	0.22
Godrej Consumer Products Limited	0.21
MMI, Deposits, CBI 0 & Others	10.73

MMI, Depusits, CDLU & Utilets	10.75
TREP-01 Feb 2022	4.06
ICICI Prudential Bank ETF	3.02
SBI-ETF Nifty Bank	2.72
Aditya Birla Sun Life Banking ETF	0.67
Cash & Cash Equivalent	0.26

Maximiser Fund

Equity	87.77
Reliance Industries Limited	8.13
Infosys Limited	7.54
ICICI Bank Limited	5.48
Housing Development Finance Corporation	5.13
HDFC Bank Limited	5.12
Tata Consultancy Services Limited	3.77
Larsen And Toubro Limited	2.94
Hindustan Unilever Limited	2.67
Bharti Airtel Limited	2.11
ITC Limited	2.11
Bajaj Finance Limited	2.10
State Bank Of India	1.93
Kotak Mahindra Bank Limited	1.63
Asian Paints Limited	1.50
Tata Steel Limited	1.31
Maruti Suzuki India Limited	1.29
HCL Technologies Limited	1.24
Ultratech Cement Limited	1.18
Tata Motors Limited	1.16
Axis Bank Limited	1.09
Mahindra And Mahindra Limited	1.08
Sun Pharmaceuticals Industries Limited	1.07
Titan Company Limited	1.06
Hindalco Industries Limited	0.99
Tech Mahindra Limited	0.93
Power Grid Corporation Of India Limited	0.89
Cipla Limited FV 2	0.87
Dr Reddy Laboratories	0.85
Nestle India Limited	0.83
NTPC Limited	0.82

Wipro Limited	0.80
Bajaj Finserv Limited	0.77
HDFC Standard Life Insurance Company Limited	0.68
Divis Laboratories Limited	0.62
Oil And Natural Gas Corporation Limited	0.56
Bharat Electronics Limited	0.55
Fine Organics Ltd	0.54
Tata Power Company Limited	0.52
Cummins India Limited FV 2	0.52
UPL Limited	0.50
Bajaj Auto Limited	0.50
Bharat Forge Limited FV 2	0.50
Bharat Petroleum Corporation Limited	0.49
Biocon Limited	0.49
Honeywell Automation India Ltd	0.49
Indian Hotels Co. Limited	0.45
Ambuja Cements Limited	0.45
Trent Ltd	0.44
GAIL (India) Limited	0.44
Voltas Limited	0.43
MTAR Technologies	0.43
Eicher Motors Limited	0.43
GMM Pfaudler Limited	0.43
Westlife Development Limited	0.43
Dabur India Limited	0.42
Ashok Leyland Limited FV 1	0.42
Krsnaa Diagnostics	0.42
Tata Chemicals Limited	0.39
Crompton Greaves Consumer Electricals Limited	0.39
Zee Entertainment Enterprises Limited	0.33
Shoppers Stop Limited	0.37
Mahindra Logistics Limited	0.35
Shree Cement Limited	0.35
EPL Limited	0.35
Cholamandalam Investment And Finance Company	
Limited	0.32
PI Industries Limited	0.32
GE Power India Limited	0.31
DLF Limited	0.30
Container Corporation Of India Limited	0.30
Page Industries Limited	0.29
Shriram Transport Finance Company Limited	0.29
Jubilant Foodworks Limited	0.26
Sona BLW Precision Forgings Limited	0.25
MMI, Deposits, CBLO & Others	12.23
ICICI Prudential Bank ETF	3.46
Nippon India ETF Bank Bees	3.13
SBI-ETF Nifty Bank	2.67
TREP-01 Feb 2022	1.44
ICICI Peudential ETF IT	0.91
Cash & Cash Equivalent	0.63

Maximiser Guaranteed Fund

Infosys Limited Infosys Limited ICICI Bank Limited HDFC Bank Limited HDFC Bank Limited Housing Development Finance Corporation Tata Consultancy Services Limited Larsen And Toubro Limited Hindustan Unilever Limited Bajaj Finance Limited ITC Limited HCL Technologies Limited Kotak Mahindra Bank Limited Asian Paints Limited Nestle India Limited Tata Steel Limited Tata Motors Limited	8.53 7.54 5.71 5.30 5.26 4.44 3.41
ICICI Bank Limited HDFC Bank Limited Housing Development Finance Corporation Tata Consultancy Services Limited Larsen And Toubro Limited Hindustan Unilever Limited Bajaj Finance Limited ITC Limited Bharti Airtel Limited HCL Technologies Limited State Bank Of India Sun Pharmaceuticals Industries Limited Kotak Mahindra Bank Limited Asian Paints Limited Nestle India Limited Tata Steel Limited Tata Motors Limited	5.71 5.30 5.26 4.44
HDFC Bank Limited Housing Development Finance Corporation Tata Consultancy Services Limited Larsen And Toubro Limited Hindustan Unilever Limited Bajaj Finance Limited ITC Limited Bharti Airtel Limited HCL Technologies Limited State Bank Of India Sun Pharmaceuticals Industries Limited Kotak Mahindra Bank Limited Asian Paints Limited Nestle India Limited Tata Steel Limited	5.30 5.26 4.44
Housing Development Finance Corporation Tata Consultancy Services Limited Larsen And Toubro Limited Hindustan Unilever Limited Bajaj Finance Limited ITC Limited Bharti Airtel Limited HCL Technologies Limited State Bank Of India Sun Pharmaceuticals Industries Limited Kotak Mahindra Bank Limited Asian Paints Limited Nestle India Limited Tata Steel Limited Tata Motors Limited	5.26 4.44
Tata Consultancy Services Limited Larsen And Toubro Limited Hindustan Unilever Limited Bajaj Finance Limited ITC Limited Bharti Airtel Limited HCL Technologies Limited State Bank Of India Sun Pharmaceuticals Industries Limited Kotak Mahindra Bank Limited Asian Paints Limited Nestle India Limited Tata Steel Limited Tata Motors Limited	4.44
Larsen And Toubro Limited Hindustan Unilever Limited Bajaj Finance Limited ITC Limited Bharti Airtel Limited HLC Technologies Limited State Bank Of India Sun Pharmaceuticals Industries Limited Kotak Mahindra Bank Limited Asian Paints Limited Nestle India Limited Tata Steel Limited Tata Motors Limited	
Hindustan Unilever Limited Bajaj Finance Limited ITC Limited Bharti Airtel Limited HCL Technologies Limited State Bank Of India Sun Pharmaceuticals Industries Limited Kotak Mahindra Bank Limited Asian Paints Limited Nestle India Limited Tata Steel Limited Tata Motors Limited	3.41
Bajaj Finance Limited ITC Limited ITC Limited Bharti Airtel Limited HCL Technologies Limited State Bank Of India Sun Pharmaceuticals Industries Limited Kotak Mahindra Bank Limited Asian Paints Limited Nestle India Limited Tata Steel Limited Tata Motors Limited	
ITC Limited Bharti Airtel Limited HCL Technologies Limited State Bank Of India Sun Pharmaceuticals Industries Limited Kotak Mahindra Bank Limited Asian Paints Limited Nestle India Limited Tata Steel Limited Tata Motors Limited	2.77
Bharti Airtel Limited HCL Technologies Limited State Bank Of India Sun Pharmaceuticals Industries Limited Kotak Mahindra Bank Limited Asian Paints Limited Nestle India Limited Tata Steel Limited Tata Motors Limited	2.74
HCL Technologies Limited State Bank Of India Sun Pharmaceuticals Industries Limited Kotak Mahindra Bank Limited Asian Paints Limited Nestle India Limited Tata Steel Limited Tata Motors Limited	2.15
State Bank Of India Sun Pharmaceuticals Industries Limited Kotak Mahindra Bank Limited Asian Paints Limited Nestle India Limited Tata Steel Limited Tata Motors Limited	2.11
Sun Pharmaceuticals Industries Limited Kotak Mahindra Bank Limited Asian Paints Limited Nestle India Limited Tata Steel Limited Tata Motors Limited	2.04
Kotak Mahindra Bank Limited Asian Paints Limited Nestle India Limited Tata Steel Limited Tata Motors Limited	2.01
Asian Paints Limited Nestle India Limited Tata Steel Limited Tata Motors Limited	1.92
Nestle India Limited Tata Steel Limited Tata Motors Limited	1.80
Tata Steel Limited Tata Motors Limited	1.66
Tata Motors Limited	1.59
	1.47
Maruti Suzuki India Limited	1.41
	1.28
Power Grid Corporation Of India Limited	1.25
Hindalco Industries Limited	1.16
Axis Bank Limited	1.10
Mahindra And Mahindra Limited	
Cipla Limited FV 2	1.10
Ultratech Cement Limited	1.10 1.04

Figures in percentage (%)

Titan Company Limited	0.92
NTPC Limited	0.91
Dr Reddy Laboratories	0.84
GMM Pfaudler Limited	0.67
Cummins India Limited FV 2	0.66
HDFC Standard Life Insurance Company Limited	0.58
Bharat Electronics Limited	0.56
Oil And Natural Gas Corporation Limited	0.56
Westlife Development Limited	0.56
GE Power India Limited	0.56
Tata Chemicals Limited	0.54
Ambuja Cements Limited	0.53
Honeywell Automation India Ltd	0.52
Tata Power Company Limited	0.52
Page Industries Limited	0.52
Eicher Motors Limited	0.52
Bharat Petroleum Corporation Limited	0.50
Bharat Forge Limited FV 2	0.49
Indian Hotels Co. Limited	0.49
Dabur India Limited	0.43
Bajaj Auto Limited	0.39
Zee Entertainment Enterprises Limited	0.39
Petronet LNG Limited	0.37
GAIL (India) Limited	0.35
Divis Laboratories Limited	0.30
Shriram Transport Finance Company Limited	0.29
PI Industries Limited	0.27
Container Corporation Of India Limited	0.26
MMI, Deposits, CBLO & Others	13.68
Nippon India ETF Bank Bees	9.37
ICICI Prudential Bank ETF	2.32
TREP-01 Feb 2022	1.96
Cash & Cash Equivalent	0.04

Super 20 Fund

Equity	83.14
Reliance Industries Limited	9.71
Infosys Limited	9.62
HDFC Bank Limited	7.02
ICICI Bank Limited	6.47
Housing Development Finance Corporation	6.35
Hindustan Unilever Limited	5.79
Larsen And Toubro Limited	5.45
Tata Consultancy Services Limited	5.01
Bharti Airtel Limited	3.15
Ultratech Cement Limited	3.03
ITC Limited	2.90
State Bank Of India	2.61
Sun Pharmaceuticals Industries Limited	2.43
Kotak Mahindra Bank Limited	2.19
NTPC Limited	2.19
Nestle India Limited	2.05
Maruti Suzuki India Limited	2.04
Tata Steel Limited	1.84
Mahindra And Mahindra Limited	1.76
Dr Reddy Laboratories	1.53
MMI, Deposits, CBL0 & Others	16.86
Nippon India ETF Bank Bees	5.30
ICICI Peudential ETF IT	4.28
SBI-ETF Nifty Bank	3.11
ICICI Prudential Bank ETF	2.29
TREP-01 Feb 2022	1.89
Cash & Cash Equivalent	0.01
Multiplier Fund	

Government Securities	1.01
0% STRIPS GOI 2061(MD 22/08/2026)	0.16
0% STRIPS GOI 2061(MD 22/08/2028)	0.13
0% STRIPS GOI 2061(MD 22/02/2029)	0.13
0% STRIPS GOI 2061(MD 22/08/2029)	0.12
0% STRIPS GOI 2061(MD 22/02/2030)	0.12
0% STRIPS GOI 2061(MD 22/08/2030)	0.11
0% STRIPS GOI 2061(MD 22/02/2031)	0.11
0% STRIPS GOI 2061(MD 22/08/2031)	0.11

0% CTDIDE COL 2001 (ND 22/02/2027)	0.01
0% STRIPS GOI 2061 (MD 22/02/2027)	0.01
0% STRIPS GOI 2061 (MD 22/08/2027)	0.01
0% STRIPS GOI 2061 (MD 22/02/2026)	0.004
0% STRIPS GOI 2061 (MD 22/02/2028)	0.004
Equity	95.7
Tata Power Company Limited Adani Total Gas Limited	2.96
Mphasis Limited	2.32
Zee Entertainment Enterprises Limited	2.03
Max Financial Services Limited Srf Limited	1.98
Fedral Bank Limited	1.92
Ashok Leyland Limited FV 1	1.79
Shriram Transport Finance Company Limited	1.79
Voltas Limited Bharat Electronics Limited	1.70
Mindtree Limited	1.68 1.67
Bharat Forge Limited FV 2	1.66
Alkem Laboratories Ltd	1.65
Aarti Industries Limited Honeywell Automation India Ltd	1.58 1.55
Astral Poly Technik Limited	1.33
Dalmia Bharat Limited	1.46
Laurus Labs Limited	1.45
Godrej Properties Limited Varun Beverages Limited	1.44
Petronet LNG Limited	1.42
Eicher Motors Limited	1.35
State Bank Of India	1.34
Ipca Laboratories Limited Tata Communications Limited	1.34
AU Small Finance Bank Limited	1.30
ICICI Bank Limited	1.28
Crompton Greaves Consumer Electricals Limited	1.28
Trent Ltd Container Corporation Of India Limited	1.28
Muthoot Finance Limited	1.21
Krsnaa Diagnostics	1.17
Indian Hotels Co. Limited Page Industries Limited	1.16
Bata India Limited	1.12
Power Finance Corporation Limited	1.10
India Glycols Limited	1.09
Apollo Tyres Limited Natco Pharma Limited	1.08
Rural Electrification Corporation Limited	1.06
MTAR Technologies	1.05
Arvind Limited	1.05
Infosys Limited SJS Enterprises	1.01
DLF Limited	0.99
Tata Chemicals Limited	0.97
Shoppers Stop Limited Cummins India Limited FV 2	0.97
Biocon Limited	0.96
J.K. Lakshmi Cement Limited	0.96
Dixon Technologies (India) Ltd	0.94
Craftsman Automation Limited Emami Limited	0.93
Apollo Hospitals Enterprise Limited	0.91
Mahindra Logistics Limited	0.89
City Union Bank	0.84
Navin Fluorine International Limited LIC Housing Finance Limited	0.84
Minda Corporation Limited	0.83
L&T Technology Services Limited	0.81
Mahindra N Mahindra Financial Services Limited	0.79
Sanofi India Limited	0.77
Colgate Palmolive India Limited HDFC Bank Limited	0.75
Indraprastha Gas Limited	0.73
Tata Steel Limited	0.71
Hindustan Aeronautics Ltd Gujarat State Petronet Limited	0.68
Torrent Power Ltd	0.67
TVS Motor Company Limited	0.67
Coforge Limited	0.63

Sona BLW Precision Forgings Limited	0.62
Oil And Natural Gas Corporation Limited Endurance Technologies Limited	0.61
Hindustan Zinc Limited	0.59
Gujarat Gas Company Limited	0.59
Vodafone Idea Limited	0.59
Indiamart Intermesh Ltd	0.56
Indian Railway Catering And Tourism Corporation LT	0.55
Glenmark Pharmaceuticals Limited Fine Organics Ltd	0.54
Oberoi Realty Limited	0.50
Deepak Nitrite Limited	0.45
Bajaj Electricals Limited	0.08
MMI, Deposits, CBLO & Others	3.24
TREP-01 Feb 2022	1.07
Nippon India ETF PSU Bank Bee	0.85
Cash & Cash Equivalent	1.32
Pure Equity Fund	
Corporate Debt	0.01
5.50% Britannia Bonus NCD (MD 03/06/2024)	0.01
Equity	92.64
Reliance Industries Limited	8.88
Larsen And Toubro Limited	4.90
Ultratech Cement Limited	3.70
Krsnaa Diagnostics Bata India Limited	2.97
Tata Consultancy Services Limited	2.64
Sun Pharmaceuticals Industries Limited	2.54
SBI Life Insurance Company Limited	2.42
Mtar Technologies	2.42
Hindustan Unilever Limited	2.40
Balrampur Chini Mills Limited	2.32
GMM Pfaudler Limited	2.08
Maruti Suzuki India Limited	2.07
Crompton Greaves Consumer Electricals Limited PI Industries Limited	1.91
Emami Limited	1.79
HCL Technologies Limited	1.77
Nestle India Limited	1.77
Bharat Electronics Limited	1.76
EPL Limited	1.70
Atul Limited Rallis India Limited	1.65
Hero Motocorp Limited	1.56
Westlife Development Limited	1.55
Cipla Limited FV 2	1.54
Honeywell Automation India Ltd	1.51
Bajaj Electricals Limited	1.49
Dixon Technologies (India) Ltd	1.44
Mahindra Logistics Limited Shree Cement Limited	1.33
Dr Reddy Laboratories	1.23
Hindustan Aeronautics Ltd	1.18
3M India Ltd	1.18
Indraprastha Gas Limited	1.14
Asian Paints Limited	1.14
Devyani International India Glycols Limited	1.12
India Glycols Limited Coromandel International Limited	1.03
Abb India Limited	1.02
Dabur India Limited	1.01
J.K. Lakshmi Cement Limited	1.01
Container Corporation Of India Limited	0.99
Trent Ltd	0.95
Mphasis Limited Endurance Technologies Limited	0.93
Astral Poly Technik Limited	0.92
Whirlpool Of India Limited	0.89
Sona Blw Precision Forgings Limited	0.84
Marico Limited	0.80
Jubilant Foodworks Limited	0.79
Tata Consumer Products Ltd	0.79
Divis Laboratories Limited	0.73
Sanofi India Limited Orient Electric Limited	0.69
	0.40

-		
FIGURAC	in percentage (U/n 1
I IZUI CO		////
.		

Central Depository Services Limited1.05Bharat Petroleum Corporation Limited1.04Balrampur Chini Mills Limited0.94EPL Limited0.94Steel Authority Of India Limited0.94Cummins India Limited FV 20.94Mahanagar Gas Limited0.93Abbott India Ltd0.93Marico Limited0.92Engineers India Limited0.91Power Grid Corporation Of India Limited0.89Sun Tv Network Limited0.88Symphony Limited0.68Tata Consumer Products Ltd0.67Colgate Palmolive India Limited0.49Hero Motocorp Limited0.49Hero Motocorp Limited0.49Griden Reach Shipbuilders Engineers Ltd0.37Coal India Limited0.41Garden Reach Shipbuilders Engineers Ltd0.37Coal India Limited0.21MNI, Deposits, CBLO & Others9.03Aditya Birla Sun Life Banking ETF4.47ICICI Peudential ETF It2.31Nippon India ETF Bank Bees2.00TREP-01 Feb 20220.20Cash & Cash Equivalent0.04	CRISIL Limited	1.07
Central Depository Services Limited1.05Bharat Petroleum Corporation Limited1.04Balrampur Chini Mills Limited1.00EPL Limited0.94Steel Authority Of India Limited0.94Cummins India Limited FV 20.94Mahanagar Gas Limited0.93Abbott India Limited FV 20.94India Limited FV 20.94Marico Limited0.93Marico Limited0.92Engineers India Limited0.91Power Grid Corporation Of India Limited0.88Symphony Limited0.88Symphony Limited0.68Tata Consumer Products Ltd0.67Colgate Palmolive India Limited0.49Fedral Bank Limited0.49Hero Motocorp Limited0.47ICICI Securities Limited0.41Garden Reach Shipbuilders Engineers Ltd0.37Coal India Sun Life Banking ETF4.47ICICI Peudential ETF It2.31Nippon India ETF Bank Bees2.00TREP-01 Feb 20220.20	Chambal Fertilisers N Chemicals Limited	1.07
CRISIL Limited1.06Central Depository Services Limited1.05Bharat Petroleum Corporation Limited1.04Balrampur Chini Mills Limited0.94Steel Authority Of India Limited0.94Cummins India Limited FV 20.94Mahanagar Gas Limited0.93Abbott India Ltd0.93Marico Limited0.92Engineers India Limited0.91Power Grid Corporation Of India Limited0.89Sun Tv Network Limited0.88Symphony Limited0.68JM Financial Ltd0.68Tat Consumer Products Ltd0.67Colgate Palmolive India Limited0.49Fedral Bank Limited0.49Hero Motocorp Limited0.44Eicher Motors Limited0.47ICICI Securities Limited0.37Coal India Limited0.21MII, Deposits, CBLO & Others9.03Aditya Birda Sun Life Banking ETF4.47ICICI Peudential ETF It2.31Nippon India ETF Bank Bees2.00TREP-01 Feb 20220.20		1.08
Chambal Fertilisers N Chemicals Limited1.07CRISIL Limited1.06Central Depository Services Limited1.05Bharat Petroleum Corporation Limited1.04Batrampur Chini Mills Limited0.94Steel Authority Of India Limited0.94Cummins India Limited FV 20.94Mahanagar Gas Limited0.93Abbott India Limited0.93Marico Limited0.92Engineers India Limited0.91Power Grid Corporation Of India Limited0.88Symphony Limited0.88Symphony Limited0.68Tata Consumer Products Ltd0.67Colgate Palmolive India Limited0.49Hero Motocorp Limited0.49Hero Motocorp Limited0.47ICICI Securities Limited0.41Garden Reach Shipbuilders Engineers Ltd0.37Coal India Limited0.21MMI, Deposits, CBLO & Others9.03Aditya Birla Sun Life Banking ETF4.47ICICI Peudential ETF It2.31Nippon India ETF Bank Bees2.00TREP-01 Feb 20220.20		
Tech Mahindra Limited1.08Chambal Fertilisers N Chemicals Limited1.07CRISIL Limited1.06Central Depository Services Limited1.05Bharat Petroleum Corporation Limited1.04Balrampur Chini Mills Limited0.94Steel Authority Of India Limited0.94Cummins India Limited FV 20.94Mahanagar Gas Limited0.93Abbott India Limited FV 20.94Steel Authority Of India Limited0.93Marico Limited0.93Marico Limited0.92Engineers India Limited0.91Power Grid Corporation Of India Limited0.88Symphony Limited0.88Symphony Limited0.68Tata Consumer Products Ltd0.67Colgate Palmolive India Limited0.49Hero Motocorp Limited0.47ICICI Securities Limited0.41Garden Reach Shipbuilders Engineers Ltd0.37Coal India Limited0.21MMI, Deposits, CBLO & Others9.03Aditya Birda Sun Life Banking ETF4.47ICICI Peudential ETF It2.31Nippon India ETF Bank Bees2.00TREP-01 Feb 20220.20		1.21
Tech Mahindra Limited1.08Chambal Fertilisers N Chemicals Limited1.07CRISIL Limited1.06Central Depository Services Limited1.05Bharat Petroleum Corporation Limited1.04Balrampur Chini Mills Limited0.94Steel Authority Of India Limited0.94Cummins India Limited FV 20.94Mahanagar Gas Limited0.93Abbott India Limited FV 20.94Steel Authority Of India Limited0.93Marico Limited0.93Marico Limited0.92Engineers India Limited0.91Power Grid Corporation Of India Limited0.88Symphony Limited0.88Symphony Limited0.68Tata Consumer Products Ltd0.67Colgate Palmolive India Limited0.49Hero Motocorp Limited0.47ICICI Securities Limited0.41Garden Reach Shipbuilders Engineers Ltd0.37Coal India Limited0.21MMI, Deposits, CBLO & Others9.03Aditya Birda Sun Life Banking ETF4.47ICICI Peudential ETF It2.31Nippon India ETF Bank Bees2.00TREP-01 Feb 20220.20	HCL Technologies Limited	1.21
Multi Commodity Exchange Of India Limited1.11Tech Mahindra Limited1.08Chambal Fertilisers N Chemicals Limited1.07CRISIL Limited1.06Entral Depository Services Limited1.05Bharat Petroleum Corporation Limited1.04Balrampur Chini Mills Limited0.94Steel Authority Of India Limited0.94Cummins India Limited PV 20.94Mahanagar Gas Limited0.93Abbott India Limited0.93Marico Limited0.92Engineers India Limited0.91Power Grid Corporation Of India Limited0.89Sun Tv Network Limited0.88JM Financial Ltd0.68Tata Consumer Products Ltd0.67Colgate Palmolive India Limited0.49Hero Motocorp Limited0.47IICIC Securities Limited0.47ICICI Securities Limited0.41Garden Reach Shipbuilders Engineers Ltd0.37Aditya Birda Sun Life Banking ETF4.47ICICI Peudential ETF It2.31Nippon India ETF Bank Bees2.00TREP-01 Feb 20220.20		
Multi Commodity Exchange Of India Limited1.11Tech Mahindra Limited1.08Chambal Fertilisers N Chemicals Limited1.07CRISIL Limited1.06Entral Depository Services Limited1.05Bharat Petroleum Corporation Limited1.04Balrampur Chini Mills Limited0.94Steel Authority Of India Limited0.94Cummins India Limited PV 20.94Mahanagar Gas Limited0.93Abbott India Limited0.93Marico Limited0.92Engineers India Limited0.91Power Grid Corporation Of India Limited0.89Sun Tv Network Limited0.88JM Financial Ltd0.68Tata Consumer Products Ltd0.67Colgate Palmolive India Limited0.49Hero Motocorp Limited0.47IICIC Securities Limited0.47ICICI Securities Limited0.41Garden Reach Shipbuilders Engineers Ltd0.37Aditya Birda Sun Life Banking ETF4.47ICICI Peudential ETF It2.31Nippon India ETF Bank Bees2.00TREP-01 Feb 20220.20	Akzo Nobel India Limited	1.33
Multi Commodity Exchange Of India Limited1.11Tech Mahindra Limited1.08Chambal Fertilisers N Chemicals Limited1.07CRISIL Limited1.06Entral Depository Services Limited1.05Bharat Petroleum Corporation Limited1.04Balrampur Chini Mills Limited0.94Steel Authority Of India Limited0.94Cummins India Limited PV 20.94Mahanagar Gas Limited0.93Abbott India Limited0.93Marico Limited0.92Engineers India Limited0.91Power Grid Corporation Of India Limited0.89Sun Tv Network Limited0.88JM Financial Ltd0.68Tata Consumer Products Ltd0.67Colgate Palmolive India Limited0.49Hero Motocorp Limited0.47IICIC Securities Limited0.47ICICI Securities Limited0.41Garden Reach Shipbuilders Engineers Ltd0.37Aditya Birda Sun Life Banking ETF4.47ICICI Peudential ETF It2.31Nippon India ETF Bank Bees2.00TREP-01 Feb 20220.20	Akzo Nobel India Limited	1.33
HCL Technologies Limited1.21Multi Commodity Exchange Of India Limited1.11Tech Mahindra Limited1.08Chambal Fertilisers N Chemicals Limited1.07CRISIL Limited1.06Central Depository Services Limited1.00EPL Limited0.94Steel Authority Of India Limited0.94Steel Authority Of India Limited0.94Mahanagar Gas Limited0.93Abbott India Limited0.93Marico Limited0.92Engineers India Limited0.92Engineers India Limited0.93Marico Limited0.92Engineers India Limited0.93Sun Tv Network Limited0.89Symphony Limited0.85JM Financial Ltd0.68Tata Consumer Products Ltd0.67Colgate Palmolive India Limited0.49Hero Motocorp Limited0.47ICICI Securities Limited0.47ICICI Securities Limited0.21MMI, Deposits, CBLO & Others9.03Aditya Birds Sun Life Banking ETF4.47ICICI Peudential ETF It2.31Nippon India ETF Bank Bees2.00TREP-01 Feb 20220.20		
HCL Technologies Limited1.21Multi Commodity Exchange Of India Limited1.11Tech Mahindra Limited1.08Chambal Fertilisers N Chemicals Limited1.07CRISIL Limited1.06Central Depository Services Limited1.00EPL Limited0.94Steel Authority Of India Limited0.94Steel Authority Of India Limited0.94Mahanagar Gas Limited0.93Abbott India Limited0.93Marico Limited0.92Engineers India Limited0.92Engineers India Limited0.93Marico Limited0.92Engineers India Limited0.93Sun Tv Network Limited0.89Symphony Limited0.85JM Financial Ltd0.68Tata Consumer Products Ltd0.67Colgate Palmolive India Limited0.49Hero Motocorp Limited0.47ICICI Securities Limited0.47ICICI Securities Limited0.21MMI, Deposits, CBLO & Others9.03Aditya Birds Sun Life Banking ETF4.47ICICI Peudential ETF It2.31Nippon India ETF Bank Bees2.00TREP-01 Feb 20220.20		1.36
HCL Technologies Limited1.21Multi Commodity Exchange Of India Limited1.11Tech Mahindra Limited1.08Chambal Fertilisers N Chemicals Limited1.07CRISIL Limited1.06Central Depository Services Limited1.00EPL Limited0.94Steel Authority Of India Limited0.94Steel Authority Of India Limited0.94Mahanagar Gas Limited0.93Abbott India Limited0.93Marico Limited0.92Engineers India Limited0.92Engineers India Limited0.93Marico Limited0.92Engineers India Limited0.93Sun Tv Network Limited0.89Symphony Limited0.85JM Financial Ltd0.68Tata Consumer Products Ltd0.67Colgate Palmolive India Limited0.49Hero Motocorp Limited0.47ICICI Securities Limited0.47ICICI Securities Limited0.21MMI, Deposits, CBLO & Others9.03Aditya Birds Sun Life Banking ETF4.47ICICI Peudential ETF It2.31Nippon India ETF Bank Bees2.00TREP-01 Feb 20220.20	Glaxosmithkline Pharmaceuticals Limited	
HCL Technologies Limited1.21Multi Commodity Exchange Of India Limited1.11Tech Mahindra Limited1.08Chambal Fertilisers N Chemicals Limited1.07CRISIL Limited1.06Central Depository Services Limited1.00EPL Limited0.94Steel Authority Of India Limited0.94Steel Authority Of India Limited0.94Mahanagar Gas Limited0.93Abbott India Limited0.93Marico Limited0.92Engineers India Limited0.92Engineers India Limited0.93Marico Limited0.92Engineers India Limited0.93Sun Tv Network Limited0.89Symphony Limited0.85JM Financial Ltd0.68Tata Consumer Products Ltd0.67Colgate Palmolive India Limited0.49Hero Motocorp Limited0.47ICICI Securities Limited0.47ICICI Securities Limited0.21MMI, Deposits, CBLO & Others9.03Aditya Birds Sun Life Banking ETF4.47ICICI Peudential ETF It2.31Nippon India ETF Bank Bees2.00TREP-01 Feb 20220.20		
HCL Technologies Limited1.21Multi Commodity Exchange Of India Limited1.11Tech Mahindra Limited1.08Chambal Fertilisers N Chemicals Limited1.07CRISIL Limited1.06Central Depository Services Limited1.00EPL Limited0.94Steel Authority Of India Limited0.94Steel Authority Of India Limited0.94Mahanagar Gas Limited0.93Abbott India Limited0.93Marico Limited0.92Engineers India Limited0.92Engineers India Limited0.93Marico Limited0.92Engineers India Limited0.93Sun Tv Network Limited0.89Symphony Limited0.85JM Financial Ltd0.68Tata Consumer Products Ltd0.67Colgate Palmolive India Limited0.49Hero Motocorp Limited0.47ICICI Securities Limited0.47ICICI Securities Limited0.21MMI, Deposits, CBLO & Others9.03Aditya Birds Sun Life Banking ETF4.47ICICI Peudential ETF It2.31Nippon India ETF Bank Bees2.00TREP-01 Feb 20220.20		
HCL Technologies Limited1.21Multi Commodity Exchange Of India Limited1.11Tech Mahindra Limited1.08Chambal Fertilisers N Chemicals Limited1.07CRISIL Limited1.06Central Depository Services Limited1.00EPL Limited0.94Steel Authority Of India Limited0.94Steel Authority Of India Limited0.94Mahanagar Gas Limited0.93Abbott India Limited0.93Marico Limited0.92Engineers India Limited0.92Engineers India Limited0.93Marico Limited0.92Engineers India Limited0.93Sun Tv Network Limited0.89Symphony Limited0.85JM Financial Ltd0.68Tata Consumer Products Ltd0.67Colgate Palmolive India Limited0.49Hero Motocorp Limited0.47ICICI Securities Limited0.47ICICI Securities Limited0.21MMI, Deposits, CBLO & Others9.03Aditya Birds Sun Life Banking ETF4.47ICICI Peudential ETF It2.31Nippon India ETF Bank Bees2.00TREP-01 Feb 20220.20		
HCL Technologies Limited1.21Multi Commodity Exchange Of India Limited1.11Tech Mahindra Limited1.08Chambal Fertilisers N Chemicals Limited1.07CRISIL Limited1.06Central Depository Services Limited1.00EPL Limited0.94Steel Authority Of India Limited0.94Steel Authority Of India Limited0.94Mahanagar Gas Limited0.93Abbott India Limited0.93Marico Limited0.92Engineers India Limited0.92Engineers India Limited0.93Marico Limited0.92Engineers India Limited0.93Sun Tv Network Limited0.89Symphony Limited0.85JM Financial Ltd0.68Tata Consumer Products Ltd0.67Colgate Palmolive India Limited0.49Hero Motocorp Limited0.47ICICI Securities Limited0.47ICICI Securities Limited0.21MMI, Deposits, CBLO & Others9.03Aditya Birds Sun Life Banking ETF4.47ICICI Peudential ETF It2.31Nippon India ETF Bank Bees2.00TREP-01 Feb 20220.20		
HCL Technologies Limited1.21Multi Commodity Exchange Of India Limited1.11Tech Mahindra Limited1.08Chambal Fertilisers N Chemicals Limited1.07CRISIL Limited1.06Central Depository Services Limited1.00EPL Limited0.94Steel Authority Of India Limited0.94Steel Authority Of India Limited0.94Mahanagar Gas Limited0.93Abbott India Limited0.93Marico Limited0.92Engineers India Limited0.92Engineers India Limited0.93Marico Limited0.92Engineers India Limited0.93Sun Tv Network Limited0.89Symphony Limited0.85JM Financial Ltd0.68Tata Consumer Products Ltd0.67Colgate Palmolive India Limited0.49Hero Motocorp Limited0.47ICICI Securities Limited0.47ICICI Securities Limited0.21MMI, Deposits, CBLO & Others9.03Aditya Birds Sun Life Banking ETF4.47ICICI Peudential ETF It2.31Nippon India ETF Bank Bees2.00TREP-01 Feb 20220.20		
Multi Commodity Exchange Of India Limited1.11Tech Mahindra Limited1.08Chambal Fertilisers N Chemicals Limited1.07CRISIL Limited1.06Entral Depository Services Limited1.05Bharat Petroleum Corporation Limited1.04Balrampur Chini Mills Limited0.94Steel Authority Of India Limited0.94Cummins India Limited PV 20.94Mahanagar Gas Limited0.93Abbott India Limited0.93Marico Limited0.92Engineers India Limited0.91Power Grid Corporation Of India Limited0.89Sun Tv Network Limited0.88JM Financial Ltd0.68Tata Consumer Products Ltd0.67Colgate Palmolive India Limited0.49Hero Motocorp Limited0.47IICIC Securities Limited0.47ICICI Securities Limited0.41Garden Reach Shipbuilders Engineers Ltd0.37Aditya Birda Sun Life Banking ETF4.47ICICI Peudential ETF It2.31Nippon India ETF Bank Bees2.00TREP-01 Feb 20220.20		
Multi Commodity Exchange Of India Limited1.11Tech Mahindra Limited1.08Chambal Fertilisers N Chemicals Limited1.07CRISIL Limited1.06Entral Depository Services Limited1.05Bharat Petroleum Corporation Limited1.04Balrampur Chini Mills Limited0.94Steel Authority Of India Limited0.94Cummins India Limited PV 20.94Mahanagar Gas Limited0.93Abbott India Limited0.93Marico Limited0.92Engineers India Limited0.91Power Grid Corporation Of India Limited0.89Sun Tv Network Limited0.88JM Financial Ltd0.68Tata Consumer Products Ltd0.67Colgate Palmolive India Limited0.49Hero Motocorp Limited0.47IICIC Securities Limited0.47ICICI Securities Limited0.41Garden Reach Shipbuilders Engineers Ltd0.37Aditya Birda Sun Life Banking ETF4.47ICICI Peudential ETF It2.31Nippon India ETF Bank Bees2.00TREP-01 Feb 20220.20		
Tech Mahindra Limited1.08Chambal Fertilisers N Chemicals Limited1.07CRISIL Limited1.06Central Depository Services Limited1.05Bharat Petroleum Corporation Limited1.04Balrampur Chini Mills Limited0.94Steel Authority Of India Limited0.94Cummins India Limited FV 20.94Mahanagar Gas Limited0.93Abbott India Limited FV 20.94Steel Authority Of India Limited0.93Marico Limited0.92Engineers India Limited0.92Engineers India Limited0.93Marico Limited0.88Symphony Limited0.88Symphony Limited0.68Tata Consumer Products Ltd0.67Colgate Palmolive India Limited0.49Hero Motocorp Limited0.47ICICI Securities Limited0.41Garden Reach Shipbuilders Engineers Ltd0.37Coal India Limited0.21MMI, Deposits, CBLO & Others9.03Aditya Birda Sun Life Banking ETF4.47ICICI Peudential ETF It2.31Nippon India ETF Bank Bees2.00TREP-01 Feb 20220.20	HCL Technologies Limited	1.21
Tech Mahindra Limited1.08Chambal Fertilisers N Chemicals Limited1.07CRISIL Limited1.06Central Depository Services Limited1.05Bharat Petroleum Corporation Limited1.04Balrampur Chini Mills Limited0.94Steel Authority Of India Limited0.94Cummins India Limited FV 20.94Mahanagar Gas Limited0.93Abbott India Limited FV 20.94Steel Authority Of India Limited0.93Marico Limited0.92Engineers India Limited0.92Engineers India Limited0.93Marico Limited0.88Symphony Limited0.88Symphony Limited0.68Tata Consumer Products Ltd0.67Colgate Palmolive India Limited0.49Hero Motocorp Limited0.47ICICI Securities Limited0.41Garden Reach Shipbuilders Engineers Ltd0.37Coal India Limited0.21MMI, Deposits, CBLO & Others9.03Aditya Birda Sun Life Banking ETF4.47ICICI Peudential ETF It2.31Nippon India ETF Bank Bees2.00TREP-01 Feb 20220.20		
Chambal Fertilisers N Chemicals Limited1.07CRISIL Limited1.06Central Depository Services Limited1.05Bharat Petroleum Corporation Limited1.04Batrampur Chini Mills Limited0.94Steel Authority Of India Limited0.94Cummins India Limited FV 20.94Mahanagar Gas Limited0.93Abbott India Limited0.93Marico Limited0.92Engineers India Limited0.91Power Grid Corporation Of India Limited0.88Symphony Limited0.88Symphony Limited0.68Tata Consumer Products Ltd0.67Colgate Palmolive India Limited0.49Hero Motocorp Limited0.49Hero Motocorp Limited0.47ICICI Securities Limited0.41Garden Reach Shipbuilders Engineers Ltd0.37Coal India Limited0.21MMI, Deposits, CBLO & Others9.03Aditya Birla Sun Life Banking ETF4.47ICICI Peudential ETF It2.31Nippon India ETF Bank Bees2.00TREP-01 Feb 20220.20		1.11
Chambal Fertilisers N Chemicals Limited1.07CRISIL Limited1.06Central Depository Services Limited1.05Bharat Petroleum Corporation Limited1.04Batrampur Chini Mills Limited0.94Steel Authority Of India Limited0.94Cummins India Limited FV 20.94Mahanagar Gas Limited0.93Abbott India Limited0.93Marico Limited0.92Engineers India Limited0.91Power Grid Corporation Of India Limited0.88Symphony Limited0.88Symphony Limited0.68Tata Consumer Products Ltd0.67Colgate Palmolive India Limited0.49Hero Motocorp Limited0.49Hero Motocorp Limited0.47ICICI Securities Limited0.41Garden Reach Shipbuilders Engineers Ltd0.37Coal India Limited0.21MMI, Deposits, CBLO & Others9.03Aditya Birla Sun Life Banking ETF4.47ICICI Peudential ETF It2.31Nippon India ETF Bank Bees2.00TREP-01 Feb 20220.20		
Chambal Fertilisers N Chemicals Limited1.07CRISIL Limited1.06Central Depository Services Limited1.05Bharat Petroleum Corporation Limited1.04Batrampur Chini Mills Limited0.94Steel Authority Of India Limited0.94Cummins India Limited FV 20.94Mahanagar Gas Limited0.93Abbott India Limited0.93Marico Limited0.92Engineers India Limited0.91Power Grid Corporation Of India Limited0.88Symphony Limited0.88Symphony Limited0.68Tata Consumer Products Ltd0.67Colgate Palmolive India Limited0.49Hero Motocorp Limited0.49Hero Motocorp Limited0.47ICICI Securities Limited0.41Garden Reach Shipbuilders Engineers Ltd0.37Coal India Limited0.21MMI, Deposits, CBLO & Others9.03Aditya Birla Sun Life Banking ETF4.47ICICI Peudential ETF It2.31Nippon India ETF Bank Bees2.00TREP-01 Feb 20220.20		
CRISIL Limited1.06Central Depository Services Limited1.05Bharat Petroleum Corporation Limited1.04Balrampur Chini Mills Limited0.94EPL Limited0.94Steel Authority Of India Limited0.94Cummins India Limited FV 20.94Mahanagar Gas Limited0.93Abbott India Ltd0.93Marico Limited0.92Engineers India Limited0.91Power Grid Corporation Of India Limited0.89Sun Tv Network Limited0.88Symphony Limited0.68JM Financial Ltd0.68Tata Consumer Products Ltd0.67Colgate Palmolive India Limited0.49Fedral Bank Limited0.49Hero Motocorp Limited0.44Eicher Motors Limited0.37Coal India Limited0.21MII, Deposits, CBLO & Others9.03Aditya Birda Sun Life Banking ETF4.47ICICI Peudential ETF It2.31Nippon India ETF Bank Bees2.00TREP-01 Feb 20220.20		
Central Depository Services Limited1.05Bharat Petroleum Corporation Limited1.04Balrampur Chini Mills Limited1.00EPL Limited0.94Steel Authority Of India Limited0.94Cummins India Limited FV 20.94Mahanagar Gas Limited0.93Abbott India Limited FV 20.94India Limited FV 20.94Marico Limited0.93Marico Limited0.92Engineers India Limited0.91Power Grid Corporation Of India Limited0.88Symphony Limited0.88Symphony Limited0.68Tata Consumer Products Ltd0.67Colgate Palmolive India Limited0.49Fedral Bank Limited0.49Hero Motocorp Limited0.47ICICI Securities Limited0.41Garden Reach Shipbuilders Engineers Ltd0.37Coal India Sun Life Banking ETF4.47ICICI Peudential ETF It2.31Nippon India ETF Bank Bees2.00TREP-01 Feb 20220.20		
Central Depository Services Limited1.05Bharat Petroleum Corporation Limited1.04Balrampur Chini Mills Limited1.00EPL Limited0.94Steel Authority Of India Limited0.94Cummins India Limited FV 20.94Mahanagar Gas Limited0.93Abbott India Limited FV 20.94India Limited FV 20.94Marico Limited0.93Marico Limited0.92Engineers India Limited0.91Power Grid Corporation Of India Limited0.88Symphony Limited0.88Symphony Limited0.68Tata Consumer Products Ltd0.67Colgate Palmolive India Limited0.49Fedral Bank Limited0.49Hero Motocorp Limited0.47ICICI Securities Limited0.41Garden Reach Shipbuilders Engineers Ltd0.37Coal India Sun Life Banking ETF4.47ICICI Peudential ETF It2.31Nippon India ETF Bank Bees2.00TREP-01 Feb 20220.20		
Bharat Petroleum Corporation Limited1.04Balrampur Chini Mills Limited1.00EPL Limited0.94Steel Authority Of India Limited0.94Cummins India Limited FV 20.94Mahanagar Gas Limited0.93Abbott India Limited FV 20.93Marico Limited0.92Engineers India Limited0.91Power Grid Corporation Of India Limited0.89Sun Tv Network Limited0.88Symphony Limited0.85JM Financial Ltd0.68Tata Consumer Products Ltd0.67Colgate Palmolive India Limited0.49Hero Motocorp Limited0.49Hero Motocorp Limited0.47ICICI Securities Limited0.41Garden Reach Shipbuilders Engineers Ltd0.37Coal India Limited0.21MMI, Deposits, CBLO & Others9.03Aditya Birda Sun Life Banking ETF4.47ICICI Peudential ETF It2.31Nippon India ETF Bank Bees2.00TREP-01 Feb 20220.20		
Bharat Petroleum Corporation Limited1.04Balrampur Chini Mills Limited1.00EPL Limited0.94Steel Authority Of India Limited0.94Cummins India Limited FV 20.94Mahanagar Gas Limited0.93Abbott India Limited FV 20.93Marico Limited0.92Engineers India Limited0.91Power Grid Corporation Of India Limited0.89Sun Tv Network Limited0.88Symphony Limited0.85JM Financial Ltd0.68Tata Consumer Products Ltd0.67Colgate Palmolive India Limited0.49Hero Motocorp Limited0.49Hero Motocorp Limited0.47ICICI Securities Limited0.41Garden Reach Shipbuilders Engineers Ltd0.37Coal India Limited0.21MMI, Deposits, CBLO & Others9.03Aditya Birda Sun Life Banking ETF4.47ICICI Peudential ETF It2.31Nippon India ETF Bank Bees2.00TREP-01 Feb 20220.20		
Balrampur Chini Mills Limited1.00EPL Limited0.94Steel Authority Of India Limited0.94Cummins India Limited FV 20.94Mahanagar Gas Limited FV 20.93Abbott India Ltd0.93Matico Limited0.92Engineers India Limited0.91Power Grid Corporation Of India Limited0.89Sun Tv Network Limited0.88Symphony Limited0.85JM Financial Ltd0.68Tata Consumer Products Ltd0.67Colgate Palmolive India Limited0.49Fedral Bank Limited0.49Hero Motocorp Limited0.47ICICI Securities Limited0.41Gaen Reach Shipbuilders Engineers Ltd0.37Coal India Limited0.21MMI, Deposits, CBLO & Others9.03Aditya Birda Sun Life Banking ETF4.47ICICI Peudential ETF It2.31Nippon India ETF Bank Bees2.00TREP-01 Feb 20220.20		
EPL Limited0.94Steel Authority 0f India Limited0.94Cummins India Limited FV 20.94Mahanagar Gas Limited0.93Abbott India Ltd0.93Marico Limited0.92Engineers India Limited0.91Power Grid Corporation 0f India Limited0.88Sun Tv Network Limited0.88Symphony Limited0.88Tata Consumer Products Ltd0.67Colgate Palmolive India Limited0.64CESC Limited0.64Indian Oil Corporation Limited0.49Hero Motocorp Limited0.47ICICI Securities Limited0.41Gaden Reach Shipbuilders Engineers Ltd0.37Coal India Limited0.21MMI, Deposits, CBLO & Others9.03Aditya Birla Sun Life Banking ETF4.47ICICI Peudential ETF It2.31Nippon India ETF Bank Bees2.00TREP-01 Feb 20220.20	•	
Steel Authority Of India Limited0.94Cummins India Limited FV 20.94Mahanagar Gas Limited0.93Abbott India Ltd0.93Marico Limited0.92Engineers India Limited0.91Power Grid Corporation Of India Limited0.88Symphony Limited0.88Symphony Limited0.88JM Financial Ltd0.68Tata Consumer Products Ltd0.67Colgate Palmolive India Limited0.51India O Corporation Limited0.49Fedral Bank Limited0.44Eicher Motors Limited0.47ICIC Securities Limited0.41Garden Reach Shipbuilders Engineers Ltd0.37Coal India Limited0.21MNI, Deposits, CBLO & Others9.03Aditya Birla Sun Life Banking ETF4.47ICICI Peudential ETF It2.31Nippon India ETF Bank Bees2.00TREP-01 Feb 20220.20	Balrampur Chini Mills Limited	1.00
Steel Authority Of India Limited0.94Cummins India Limited FV 20.94Mahanagar Gas Limited0.93Abbott India Ltd0.93Marico Limited0.92Engineers India Limited0.91Power Grid Corporation Of India Limited0.88Symphony Limited0.88Symphony Limited0.88JM Financial Ltd0.68Tata Consumer Products Ltd0.67Colgate Palmolive India Limited0.51India O Corporation Limited0.49Fedral Bank Limited0.44Eicher Motors Limited0.47ICIC Securities Limited0.41Garden Reach Shipbuilders Engineers Ltd0.37Coal India Limited0.21MNI, Deposits, CBLO & Others9.03Aditya Birla Sun Life Banking ETF4.47ICICI Peudential ETF It2.31Nippon India ETF Bank Bees2.00TREP-01 Feb 20220.20		
Cummins India Limited FV 20.94Mahanagar Gas Limited0.93Abbott India Ltd0.93Marico Limited0.92Engineers India Limited0.91Power Grid Corporation Of India Limited0.88Sun Tv Network Limited0.88Symphony Limited0.85JM Financial Ltd0.68Tata Consumer Products Ltd0.67Colgate Palmolive India Limited0.49Fedral Bank Limited0.49Fedral Bank Limited0.41Garden Reach Shipbuilders Engineers Ltd0.37Coal India Limited0.21MII, Deposits, CBLO & Others9.03Aditya Birla Sun Life Banking ETF4.47ICICI Peudential ETF It2.31Nippon India ETF Bank Bees2.00TREP-01 Feb 20220.20		
Mahanagar Gas Limited0.93Abbott India Ltd0.93Marico Limited0.92Engineers India Limited0.91Power Grid Corporation Of India Limited0.89Sun Tv Network Limited0.88Symphony Limited0.85JM Financial Ltd0.68Tata Consumer Products Ltd0.67Colgate Palmolive India Limited0.64CESC Limited0.51Indian Oil Corporation Limited0.49Fedral Bank Limited0.44Eder Motors Limited0.44Ci Cl Securities Limited0.41Garden Reach Shipbuilders Engineers Ltd0.37Coal India Limited0.21MMI, Deposits, CBLO & Others9.03Aditya Birta Sun Life Banking ETF4.47ICICI Peudential ETF It2.31Nippon India ETF Bank Bees2.00TREP-01 Feb 20220.20		
Abbott India Ltd0.93Marico Limited0.92Engineers India Limited0.91Power Grid Corporation Of India Limited0.89Sun Tv Network Limited0.88Symphony Limited0.85JM Financial Ltd0.68Tata Consumer Products Ltd0.67Colgate Palmolive India Limited0.64CESC Limited0.64Indian Oil Corporation Limited0.49Hero Motocorp Limited0.47ICICI Securities Limited0.47Coal India Limited0.47Coal India Limited0.41Garden Reach Shipbuilders Engineers Ltd0.37Coal India Limited0.21MMI, Deposits, CBLO & Others9.03Aditya Birta Sun Life Banking ETF4.47ICICI Peudential ETF It2.31Nippon India ETF Bank Bees2.00TREP-01 Feb 20220.20		
Marico Limited 0.92 Engineers India Limited 0.91 Power Grid Corporation Of India Limited 0.89 Sun Tv Network Limited 0.88 Symphony Limited 0.85 JM Financial Ltd 0.67 Colgate Palmolive India Limited 0.64 CESC Limited 0.61 Indian Oil Corporation Limited 0.49 Hero Motocorp Limited 0.47 ICICI Securities Limited 0.44 Eicher Motors Limited 0.47 Garden Reach Shipbuilders Engineers Ltd 0.37 Coal India Limited 0.21 MMI, Deposits, CBLO & Others 9.03 Aditya Birla Sun Life Banking ETF 4.47 ICICI Peudential ETF It 2.31 Nippon India ETF Bank Bees 2.00 TREP-01 Feb 2022 0.20		
Engineers India Limited0.91Power Grid Corporation Of India Limited0.89Sun Tv Network Limited0.88Symphony Limited0.85JM Financial Ltd0.68Tata Consumer Products Ltd0.67Colgate Palmolive India Limited0.64CESC Limited0.51Indian Oil Corporation Limited0.49Fedral Bank Limited0.44Eicher Motocorp Limited0.47ICIC Securities Limited0.41Garden Reach Shipbuilders Engineers Ltd0.37Coal India Limited0.21MNI, Deposits, CBLO & Others9.03Aditya Birla Sun Life Banking ETF4.47ICICI Peudential ETF It2.31Nippon India ETF Bank Bees2.00TREP-01 Feb 20220.20	Abbott India Ltd	0.93
Engineers India Limited0.91Power Grid Corporation Of India Limited0.89Sun Tv Network Limited0.88Symphony Limited0.85JM Financial Ltd0.68Tata Consumer Products Ltd0.67Colgate Palmolive India Limited0.64CESC Limited0.51Indian Oil Corporation Limited0.49Fedral Bank Limited0.44Eicher Motocorp Limited0.41Garden Reach Shipbuilders Engineers Ltd0.37Coal India Limited0.21MNI, Deposits, CBLO & Others9.03Aditya Birla Sun Life Banking ETF4.47ICICI Peudential ETF It2.31Nippon India ETF Bank Bees2.00TREP-01 Feb 20220.20	Marico Limited	
Power Grid Corporation Of India Limited 0.89 Sun Tv Network Limited 0.88 Symphony Limited 0.85 JM Financial Ltd 0.68 Tata Consumer Products Ltd 0.67 Colgate Palmolive India Limited 0.64 CESC Limited 0.51 Indian Oil Corporation Limited 0.49 Fedral Bank Limited 0.49 Hero Motocorp Limited 0.47 ICIC Securities Limited 0.41 Garden Reach Shipbuilders Engineers Ltd 0.37 Coal India Limited 0.21 MNI, Deposits, CBLO & Others 9.03 Aditya Birla Sun Life Banking ETF 4.47 ICICI Peudential ETF It 2.31 Nippon India ETF Bank Bees 2.00 TREP-01 Feb 2022 0.20		
Sun Tv Network Limited0.88Symphony Limited0.85JM Financial Ltd0.68Tata Consumer Products Ltd0.67Colgate Palmolive India Limited0.64CESC Limited0.51Indian Oil Corporation Limited0.49Fedral Bank Limited0.49Hero Motocorp Limited0.47ICICI Securities Limited0.44Eicher Motors Limited0.41Garden Reach Shipbuilders Engineers Ltd0.37Coal India Limited0.21MNI, Deposits, CBLO & Others9.03Aditya Birla Sun Life Banking ETF4.47ICICI Peudential ETF It2.31Nippon India ETF Bank Bees2.00TREP-01 Feb 20220.20	•	
Symphony Limited0.85JM Financial Ltd0.68Tata Consumer Products Ltd0.67Colgate Palmolive India Limited0.64CESC Limited0.51Indian Oil Corporation Limited0.49Fedral Bank Limited0.47ICICI Securities Limited0.41Garden Reach Shipbuilders Engineers Ltd0.37Coal India Limited0.21MMI, Deposits, CBLO & Others9.03Aditya Birla Sun Life Banking ETF4.47ICICI Peudential ETF It2.31Nippon India ETF Bank Bees2.00TREP-01 Feb 20220.20	· · · · · · · · · · · · · · · · · · ·	
JM Financial Ltd0.68Tata Consumer Products Ltd0.67Colgate Palmolive India Limited0.64CESC Limited0.51Indian Oil Corporation Limited0.49Fedral Bank Limited0.49Hero Motocorp Limited0.47ICICI Securities Limited0.44Eicher Motors Limited0.41Garden Reach Shipbuilders Engineers Ltd0.37Coal India Limited0.21MMI, Deposits, CBLO & Others9.03Aditya Birla Sun Life Banking ETF4.47ICICI Peudential ETF It2.31Nippon India ETF Bank Bees2.00TREP-01 Feb 20220.20	Sun Tv Network Limited	0.88
JM Financial Ltd0.68Tata Consumer Products Ltd0.67Colgate Palmolive India Limited0.64CESC Limited0.51Indian Oil Corporation Limited0.49Fedral Bank Limited0.49Hero Motocorp Limited0.47ICICI Securities Limited0.44Eicher Motors Limited0.41Garden Reach Shipbuilders Engineers Ltd0.37Coal India Limited0.21MMI, Deposits, CBLO & Others9.03Aditya Birla Sun Life Banking ETF4.47ICICI Peudential ETF It2.31Nippon India ETF Bank Bees2.00TREP-01 Feb 20220.20		
Tata Consumer Products Ltd 0.67 Colgate Palmolive India Limited 0.64 CESC Limited 0.51 Indian Oil Corporation Limited 0.49 Fedral Bank Limited 0.47 ICICI Securities Limited 0.47 ICICI Securities Limited 0.44 Eicher Motors Limited 0.41 Garden Reach Shipbuilders Engineers Ltd 0.37 Coal India Limited 0.21 MMI, Deposits, CBLO & Others 9.03 Aditya Birla Sun Life Banking ETF 4.47 ICICI Peudential ETF It 2.31 Nippon India ETF Bank Bees 2.00 TREP-01 Feb 2022 0.20		
Colgate Palmolive India Limited0.64CESC Limited0.51Indian Oil Corporation Limited0.49Fedral Bank Limited0.47Hero Motocorp Limited0.47ICICI Securities Limited0.44Eicher Motors Limited0.41Garden Reach Shipbuilders Engineers Ltd0.37Coal India Limited0.21MMI, Deposits, CBL0 & Others9.03Aditya Birla Sun Life Banking ETF4.47ICICI Peudential ETF It2.31Nippon India ETF Bank Bees2.00TREP-01 Feb 20220.20	•	
CESC Limited 0.51 Indian Oil Corporation Limited 0.49 Fedral Bank Limited 0.49 Hero Motocorp Limited 0.47 ICICI Securities Limited 0.44 Eicher Motors Limited 0.41 Garden Reach Shipbuilders Engineers Ltd 0.37 Coal India Limited 0.21 MMI, Deposits, CBLO & Others 9.03 Aditya Birla Sun Life Banking ETF 4.47 ICICI Peudential ETF It 2.31 Nippon India ETF Bank Bees 2.00 TREP-01 Feb 2022 0.20		
Indian Oil Corporation Limited 0.49 Fedral Bank Limited 0.49 Hero Motocorp Limited 0.47 ICICI Securities Limited 0.44 Eicher Motors Limited 0.44 Garden Reach Shipbuilders Engineers Ltd 0.37 Coal India Limited 0.21 MNI, Deposits, CBLO & Others 9.03 Aditya Birla Sun Life Banking ETF 4.47 ICICI Peudential ETF It 2.31 Nippon India ETF Bank Bees 2.00 TREP-01 Feb 2022 0.20	Colgate Palmolive India Limited	0.64
Indian Oil Corporation Limited 0.49 Fedral Bank Limited 0.49 Hero Motocorp Limited 0.47 ICICI Securities Limited 0.44 Eicher Motors Limited 0.44 Garden Reach Shipbuilders Engineers Ltd 0.37 Coal India Limited 0.21 MNI, Deposits, CBLO & Others 9.03 Aditya Birla Sun Life Banking ETF 4.47 ICICI Peudential ETF It 2.31 Nippon India ETF Bank Bees 2.00 TREP-01 Feb 2022 0.20		0.51
Fedral Bank Limited 0.49 Hero Motocorp Limited 0.47 ICICI Securities Limited 0.44 Eicher Motors Limited 0.41 Garden Reach Shipbuilders Engineers Ltd 0.37 Coal India Limited 0.21 MMI, Deposits, CBLO & Others 9.03 Aditya Birla Sun Life Banking ETF 4.47 ICICI Peudential ETF It 2.31 Nippon India ETF Bank Bees 2.00 TREP-01 Feb 2022 0.20		
Hero Motocorp Limited 0.47 ICICI Securities Limited 0.44 Eicher Motors Limited 0.41 Garden Reach Shipbuilders Engineers Ltd 0.37 Coal India Limited 0.21 MMI, Deposits, CBLO & Others 9.03 Aditya Birla Sun Life Banking ETF 4.47 ICICI Peudential ETF It 2.31 Nippon India ETF Bank Bees 2.00 TREP-01 Feb 2022 0.20	· · · · · · · · · · · · · · · · · · ·	
ICICI Securities Limited 0.44 Eicher Motors Limited 0.41 Garden Reach Shipbuilders Engineers Ltd 0.37 Coal India Limited 0.21 MMI, Deposits, CBLO & Others 9.03 Aditya Birla Sun Life Banking ETF 4.47 ICICI Peudential ETF It 2.31 Nippon India ETF Bank Bees 2.00 TREP-01 Feb 2022 0.20		
Eicher Motors Limited 0.41 Garden Reach Shipbuilders Engineers Ltd 0.37 Coal India Limited 0.21 MMI, Deposits, CBLO & Others 9.03 Aditya Birla Sun Life Banking ETF 4.47 ICICI Peudential ETF It 2.31 Nippon India ETF Bank Bees 2.00 TREP-01 Feb 2022 0.20	Hero Motocorp Limited	0.47
Eicher Motors Limited 0.41 Garden Reach Shipbuilders Engineers Ltd 0.37 Coal India Limited 0.21 MMI, Deposits, CBLO & Others 9.03 Aditya Birla Sun Life Banking ETF 4.47 ICICI Peudential ETF It 2.31 Nippon India ETF Bank Bees 2.00 TREP-01 Feb 2022 0.20	•	0.44
Garden Reach Shipbuilders Engineers Ltd 0.37 Coal India Limited 0.21 MMI, Deposits, CBL0 & Others 9.03 Aditya Birla Sun Life Banking ETF 4.47 ICICI Peudential ETF It 2.31 Nippon India ETF Bank Bees 2.00 TREP-01 Feb 2022 0.20		
Coal India Limited 0.21 MMI, Deposits, CBL0 & Others 9.03 Aditya Birla Sun Life Banking ETF 4.47 ICICI Peudential ETF It 2.31 Nippon India ETF Bank Bees 2.00 TREP-01 Feb 2022 0.20		
MMI, Deposits, CBL0 & Others 9.03 Aditya Birla Sun Life Banking ETF 4.47 ICICI Peudential ETF It 2.31 Nippon India ETF Bank Bees 2.00 TREP-01 Feb 2022 0.20		
Aditya Birla Sun Life Banking ETF4.47ICICI Peudential ETF It2.31Nippon India ETF Bank Bees2.00TREP-01 Feb 20220.20	Cost India Limited	0.21
Aditya Birla Sun Life Banking ETF4.47ICICI Peudential ETF It2.31Nippon India ETF Bank Bees2.00TREP-01 Feb 20220.20	Cual Inula Linniteu	9.03
ICICI Peudential ETF It 2.31 Nippon India ETF Bank Bees 2.00 TREP-01 Feb 2022 0.20		
Nippon India ETF Bank Bees 2.00 TREP-01 Feb 2022 0.20	MMI, Deposits, CBLO & Others	/ / 7
TREP-01 Feb 2022 0.20	MMI, Deposits, CBLO & Others Aditya Birla Sun Life Banking ETF	
	MMI, Deposits, CBLO & Others Aditya Birla Sun Life Banking ETF	
	MMI, Deposits, CBLO & Others Aditya Birla Sun Life Banking ETF ICICI Peudential ETF It	2.31
	MMI, Deposits, CBLO & Others Aditya Birla Sun Life Banking ETF ICICI Peudential ETF It Nippon India ETF Bank Bees	2.31 2.00

Reliance Industries Limited8.94Reliance Industries Limited6.07HDFC Bank Limited5.73ICICI Bank Limited4.84Larsen And Toubro Limited4.73Hindustan Unilever Limited4.16Housing Development Finance Corporation4.00ITC Limited3.95Tata Consultancy Services Limited3.69Bharti Airtel Limited2.91Kotak Mahindra Bank Limited2.40Maruti Suzuki India Limited2.36Titan Company Limited1.91Sun Pharmaceuticals Industries Limited1.86Tata Steel Limited1.77State Bank Of India1.75Mahindra And Mahindra Limited1.75Axis Bank Limited1.71Bajaj Finance Limited1.71Bajaj Finance Limited1.65Power Grid Corporation Of India Limited1.34Oil And Natural Gas Corporation Limited1.29JSW Steels Limited1.06Divis Laboratories1.07State Scorporation Limited1.28HCL Technologies Limited1.05Cipla Limited0.85Bajaj Finance Limited0.05Tata Consumer Products Ltd0.85Bajaj Auto Limited0.74Hero Motocorp Limited0.74Hero Motocorp Limited0.76Eicher Motors Limited0.76Eicher Motors Limited0.76Eicher Motors Limited0.76Eicher Motors Limited0.76Birdan Ports And Special Economic Zone Limited0.76	Equity	98.79
Infosys Limited6.07HDFC Bank Limited5.73ICICI Bank Limited4.84Larsen And Toubro Limited4.16Housing Development Finance Corporation4.00ITC Limited3.95Tata Consultancy Services Limited3.69Bharti Airtel Limited2.91Kotak Mahindra Bank Limited2.40Maruti Suzuki India Limited2.36Trata Company Limited1.91Sun Pharmaceuticals Industries Limited1.86Tata Steel Limited1.77State Bank Of India1.775Mahindra And Mahindra Limited1.75Mahindra And Mahindra Limited1.75Mahindra Corporation Of India Limited1.55Power Grid Corporation Of India Limited1.50Hindalco Industries Limited1.34Oil And Natural Gas Corporation Limited1.29JSW Steels Limited1.28HCL Technologies Limited1.07Adani Ports And Special Economic Zone Limited1.07Adani Ports And Special Economic Zone Limited1.06Divis Laboratories1.07Adani Ports And Special Economic Zone Limited0.88Britannia Industries Limited0.95Tata Consumer Products Ltd0.88Britannia Industries Limited0.74Hero Matoral Limited0.74Hero Motocorp Limited0.72Indian Oil Corporation Limited0.74Hero Motocorp Limited0.66Shree Cement Limited0.65Hore Company Limited0.66Shree		
HDFC Bank Limited5.73ICICI Bank Limited4.84Larsen And Toubro Limited4.73Hindustan Unilever Limited4.16Housing Development Finance Corporation4.00ITC Limited3.95Tata Consultancy Services Limited3.69Bharti Airtel Limited2.91Kotak Mahindra Bank Limited2.40Maruti Suzuki India Limited2.36Tran Company Limited2.04Tata Motors Limited1.91Sun Pharmaceuticals Industries Limited1.86Tata Steel Limited1.77State Bank Of India1.77Mahindra And Mahindra Limited1.74Ultratech Cement Limited1.65Power Grid Corporation Of India Limited1.65Power Grid Corporation Of India Limited1.34Oil And Natural Gas Corporation Limited1.29JSW Steels Limited1.07Adani Ports And Special Economic Zone Limited1.06Drivis Laboratories Limited0.05Cipla Limited FV 20.97Bajaj Finance Limited0.05Steels Limited0.05Tata Consumer Products Ltd0.88UPL Limited0.85Britannia Industries Limited0.74Hero Motocorp Limited0.74Hero Motocorp Limited0.72Indian Oil Corporation Limited0.72Indian Oil Corporation Limited0.66Shrear Cennent Limited0.74Hero Motocorp Limited0.67Coal India Limited0.66Shrear Cennent		
ICICI Bank Limited4.84Larsen And Toubro Limited4.73Hindustan Unilever Limited4.16Housing Development Finance Corporation4.00ITC Limited3.95Tata Consultancy Services Limited3.69Bharti Airtel Limited2.91Kotak Mahindra Bank Limited2.40Maruti Suzuki India Limited2.36Tata Company Limited2.04Tata Motors Limited1.91Sun Pharmaceuticals Industries Limited1.86Tata Steel Limited1.77State Bank Of India1.75Mahindra Almidra Limited1.75Makindra Limited1.74Ultratech Cement Limited1.65Power Grid Corporation Of India Limited1.50Hindalco Industries Limited1.34Oil And Natural Gas Corporation Limited1.28HCL Technologies Limited1.08Dr Reddy Laboratories1.07Gipla Limited1.05Cipla Limited1.05Divis Laboratories Limited1.05Divis Laboratories Limited0.05Tata Consumer Products Ltd0.88UPL Limited0.85Britannia Industries Limited0.74Hero Motocorp Limited0.74Hero Motocorp Limited0.74Hero Motocorp Limited0.66Shree Cement Limited0.66Shree Cement Limited0.50Indian Oil Corporation Limited0.67Coal India Limited0.50Indian Oil Corporation Limited0.66Shre		
Larsen And Toubro Limited4.73Hindustan Unilever Limited4.16Housing Development Finance Corporation4.00ITC Limited3.95Tata Consultancy Services Limited3.63Bharti Airtel Limited2.91Kotak Mahindra Bank Limited2.40Maruti Suzuki India Limited2.36Titan Company Limited2.04Tata Motors Limited1.91Sun Pharmaceuticals Industries Limited1.77State Bank Of India1.77State Bank Of India1.75Mahindra And Mahindra Limited1.75Mahindra Corporation Of India Limited1.65Power Grid Corporation Of India Limited1.50Hindalco Industries Limited1.34Oil And Natural Gas Corporation Limited1.28MCL Technologies Limited1.28IPC Echnologies Limited1.07Adani Ports And Special Economic Zone Limited1.06Divis Laboratories1.07Adani Ports And Special Economic Zone Limited1.05Grig Limited FV 20.97Bajaj Finance Limited0.85Urited FV 20.97Bajaj Auto Limited0.74HCL Technologies Limited0.75Didani Ports And Special Economic Zone Limited0.66Divis Laboratories Limited0.76Eicher Motors Limited0.77Bajaj Finserv Limited0.76Bijaj Finserv Limited0.76Eicher Motors Limited0.76Eicher Motors Limited0.76Bijaj Finserv Limited		
Hindustan Unilever Limited4.16Housing Development Finance Corporation4.00ITC Limited3.95Tata Consultancy Services Limited3.69Bharti Airtel Limited2.91Kotak Mahindra Bank Limited2.40Maruti Suzuki India Limited2.40Maruti Suzuki India Limited2.04Tata Company Limited2.04Tata Motors Limited1.91Sun Pharmaceuticals Industries Limited1.86Tata Steel Limited1.77State Bank Of India1.75Mahindra And Mahindra Limited1.74Ultratech Cement Limited1.71Bajaj Finance Limited1.55Power Grid Corporation Of India Limited1.50Hindalco Industries Limited1.47Oil And Natural Gas Corporation Limited1.28HCL Technologies Limited1.05Cipla Limited FV 20.97Bajaj Auto Limited0.85Britannia Industries Limited0.95Tata Consumer Products Ltd0.88UPL Limited0.85Britannia Industries Limited0.74Hero Motorop Limited0.74Hero Motorop Limited0.74Hero Motorop Limited0.77Adani Parts Aurited0.50India Oil Corporation Limited0.67Coal India Limited0.55HDFC Standard Life Insurance Company Limited0.50Indusind Bank Limited0.50Indusind Bank Limited0.50Indusind Bank Limited0.50Indusind Bank Limited <td></td> <td></td>		
Housing Development Finance Corporation4.00ITC Limited3.95Tata Consultancy Services Limited3.69Bharti Airtel Limited2.91Kotak Mahindra Bank Limited2.40Maruti Suzuki India Limited2.36Titan Company Limited2.36Titan Company Limited1.91Sun Pharmaceuticals Industries Limited1.86Tata Motors Limited1.77State Bank Of India1.775Axis Bank Limited1.77Axis Bank Limited1.74Ultratech Cement Limited1.74Ultratech Cement Limited1.65Power Grid Corporation Of India Limited1.36Pistel India Limited1.34Oil And Natural Gas Corporation Limited1.29JSW Steels Limited1.06Divis Laboratories1.07Adam Ports And Special Economic Zone Limited0.65Pineddy Laboratories0.97Bajaj Auto Limited0.85Britannia Industries Limited0.85Britania Industries Limited0.74Hero Motoror Limited0.79Bajaj Auto Limited0.74Hero Motoror Limited0.774Hero Motoror Limited0.67Coal India Corporation Limited0.74Hero Motoror Limited0.74Hero Motoror Limited0.67Coal India Limited0.55HOL Depositor, CBLO & Others0.50Indusind Bank Limited0.50Indusind Bank Limited0.50Indusind Bank Limited0.50 <tr< td=""><td></td><td></td></tr<>		
ITC Limited3.95Tata Consultancy Services Limited3.69Bharti Airtel Limited3.53Asian Paints Limited2.91Kotak Mahindra Bank Limited2.40Titan Company Limited2.36Titan Company Limited2.04Tata Motors Limited1.91Sun Pharmaceuticals Industries Limited1.86Tata Steel Limited1.77State Bank Of India1.75Mahindra Limited1.74Ultratech Cement Limited1.74Ultratech Cement Limited1.65Power Grid Corporation Of India Limited1.30Hindalco Industries Limited1.34Oil And Natural Gas Corporation Limited1.29JSW Steels Limited1.06Divis Laboratories1.07Adan Ports And Special Economic Zone Limited0.85Tata Consumer Products Ltd0.89Tech Mahindra Limited0.95Tata Consumer Products Ltd0.85Wipro Limited0.74Hero Motorop Limited0.74Hero Motorop Limited0.74Hero Motorop Limited0.67Coal India Limited0.65HDFC Standard Life Insurance Company Limited0.66Eicher Motors Limited0.50Indusind Bank Limited0.50Indusind Bank Limited0.65HDFC Standard Life Insurance Company Limited0.66Kirpe Cement Limited0.65HDFC Standard Life Insurance Company Limited0.42Yes Bank Limited0.48SBI Life Insurance Com		
Tata Consultancy Services Limited3.69Bharti Airtel Limited3.53Asian Paints Limited2.91Kotak Mahindra Bank Limited2.40Maruti Suzuki India Limited2.36Titan Company Limited2.04Tata Motors Limited1.91Sun Pharmaceuticals Industries Limited1.86Tata Steel Limited1.77State Bank Of India1.75Mahindra And Mahindra Limited1.74Ultratech Cement Limited1.71Bajaj Finance Limited1.65Power Grid Corporation Of India Limited1.50Hindalco Industries Limited1.34Oil And Natural Gas Corporation Limited1.29JSW Steels Limited1.28HCL Technologies Limited1.05Diva Laboratories1.07Adani Ports And Special Economic Zone Limited1.06Divis Laboratories Limited0.95Tata Consumer Products Ltd0.89Tech Mahindra Limited0.85Witpro Limited0.79Bajaj Finance Limited0.74Hero Motoro Limited0.72India Oil Corporation Limited0.76Eicher Motors Limited0.72India Oil Corporation Limited0.75Tata Consumer Products Ltd0.89Tech Mahindra Limited0.72Indian Oil Corporation Limited0.74Hero Motoro Limited0.76Eicher Motors Limited0.72Indian Oil Corporation Limited0.65HDFC Standard Life Insurance Company Limited0.50 <td></td> <td></td>		
Bharti Airtel Limited3.53Asian Paints Limited2.91Kotak Mahindra Bank Limited2.40Martti Suzuki India Limited2.04Titan Company Limited1.91Sun Pharmaceuticals Industries Limited1.86Tata Motors Limited1.77State Bank Of India1.75Mahindra And Mahindra Limited1.75Mahindra And Mahindra Limited1.75Mahindra And Mahindra Limited1.71Bajaj Finance Limited1.55Power Grid Corporation Of India Limited1.50Hindalco Industries Limited1.34Oil And Natural Gas Corporation Limited1.29JSW Steels Limited1.28HCL Technologies Limited1.05Diye Laboratories1.07Adani Ports And Special Economic Zone Limited1.06Divis Laboratories Limited0.95Tata Consumer Products Ltd0.89Tech Mahindra Limited0.79Bajaj Finserv Limited0.79Baja Finserv Limited0.79Baja Finserv Limited0.79Baja Finserv Limited0.79Baja Finserv Limited0.72Indian Oil Corporation Limited0.76Eicher Motors Limited0.75Bajaj Finserv Limited0.72Indian Oil Corporation Limited0.72Indian Oil Corporation Limited0.72Indian Oil Corporation Limited0.65Shree Cement Limited0.65Shree Cement Limited0.65Shree Cement Limited0.65Indusind		
Asian Paints Limited2.91Kotak Mahindra Bank Limited2.40Maruti Suzuki India Limited2.36Titan Company Limited2.04Tata Motors Limited1.91Sun Pharmaceuticals Industries Limited1.86Tata Steel Limited1.77State Bank Of India1.75Mahindra And Mahindra Limited1.75Mahindra And Mahindra Limited1.74Uttratech Cement Limited1.65Power Grid Corporation Of India Limited1.50Hindalco Industries Limited1.34Oil And Natural Gas Corporation Limited1.28NTPC Limited1.28JSW Steels Limited1.28HCL Technologies Limited1.05Diya Laboratories1.07Adani Ports And Special Economic Zone Limited1.06Divis Laboratories Limited0.95Tata Consumer Products Ltd0.88UPL Limited0.85Bajaj Finserv Limited0.79Bajaj Finserv Limited0.76Eicher Motors Limited0.76Eicher Motors Limited0.72India Oil Corporation Limited0.76Eicher Motors Limited0.72Indian Oil Corporation Limited0.74Hero Motocorp Limited0.72Indian Oil Corporation Limited0.65Shree Cement Limited0.66Shree Cement Limited0.66Shree Cement Limited0.66Shree Cement Limited0.50Indusind Bank Limited0.48SBI Life Insurance Company Limited		
Kotak Mahindra Bank Limited2.40Maruti Suzuki India Limited2.36Titan Company Limited2.04Tata Motors Limited1.91Sun Pharmaceuticals Industries Limited1.86Tata Steel Limited1.77State Bank Of India1.75Mahindra And Mahindra Limited1.74Ultratech Cement Limited1.71Bajaj Finance Limited1.65Power Grid Corporation Of India Limited1.65Power Grid Corporation Of India Limited1.34Ultratech Limited1.38Nestle India Limited1.34Oil And Natural Gas Corporation Limited1.29JSW Steels Limited1.06Divis Laboratories1.07Adani Ports And Special Economic Zone Limited1.05Cipla Limited FV 20.97Bajaj Auto Limited0.85Britannia Industries Limited0.85Britannia Industries Limited0.85Britannia Industries Limited0.74Here Motocorp Limited0.74Hero Motocorp Limited0.67Coal India Limited0.67Coal India Limited0.65HDFC Standard Life Insurance Company Limited0.50Indusind Bank Limited0.50Indusind Bank Limited0.50Indusind Bank Limited0.51MMI, Deposits, CBLO & Others1.21TREP-01 Feb 20221.19		
Maruti Suzuki India Limited2.36Titan Company Limited2.04Tata Motors Limited1.91Sun Pharmaceuticals Industries Limited1.86Tata Steel Limited1.77State Bank Of India1.75Akindra And Mahindra Limited1.74Ultratech Cement Limited1.71Bajaj Finance Limited1.55Power Grid Corporation Of India Limited1.50Hindalco Industries Limited1.38Nestle India Limited1.38Nestle India Limited1.29JSW Steels Limited1.28HCL Technologies Limited1.05Cipla Limited FV 20.97Bajaj Auto Limited1.05Cipla Limited FV 20.97Bajaj Auto Limited0.85Britannia Industries Limited0.85Britannia Industries Limited0.74Hero Motororp Limited0.74Hero Motorop Limited0.74Hero Motorop Limited0.74Hero Motorop Limited0.55HDFC Standard Life Insurance Company Limited0.50Indusind Bank Limited0.50Indusind Bank Limited0.48SBI Life Insurance Company Limited0.42Yes Bank Limited0.43SBI Life Insurance Company Limited0.44Yes Bank Limited0.41Hero Motorop Limited0.50Indusind Bank Limited0.50Indusind Bank Limited0.50Indusind Bank Limited0.50Indusind Bank Limited0.51MMI, Deposits, CBLO &		
Titan Company Limited2.04Tata Motors Limited1.91Sun Pharmaceuticals Industries Limited1.86Tata Steel Limited1.77State Bank Of India1.75Mahindra Almidra Limited1.75Makindra Mahindra Limited1.74Ultratech Cement Limited1.74Ultratech Cement Limited1.65Power Grid Corporation Of India Limited1.50Hindalco Industries Limited1.34Oil And Natural Gas Corporation Limited1.29JSW Steels Limited1.28HCL Technologies Limited1.05Divis Laboratories1.07Adani Ports And Special Economic Zone Limited1.05Divis Laboratories1.07Adani Ports And Special Economic Zone Limited0.85Bajaj Auto Limited0.85Brata Consumer Products Ltd0.89Tech Mahindra Limited0.85Britannia Industries Limited0.85Britannia Industries Limited0.74Hero Motoror Limited0.74Hero Motoror Limited0.66Eicher Motors Limited0.65HDFC Standard Life Insurance Company Limited0.65HDFC Standard Life Insurance Company Limited0.48SBI Life Insurance Company Limited0.42Yes Bank Limited0.42Yes Bank Limited0.42Yes Bank Limited0.42Yes Bank Limited0.41		
Tata Motors Limited1.91Sun Pharmaceuticals Industries Limited1.86Tata Steel Limited1.77State Bank Of India1.75Mahindra And Mahindra Limited1.75Makindra Mahindra Limited1.74Ultratech Cement Limited1.74Ultratech Cement Limited1.65Power Grid Corporation Of India Limited1.65Power Grid Corporation Of India Limited1.30Hindalco Industries Limited1.34Oil And Natural Gas Corporation Limited1.29JSW Steels Limited1.18Dr Reddy Laboratories1.07Adani Ports And Special Economic Zone Limited1.06Divis Laboratories Limited0.97Bajaj Auto Limited0.95Tata Consumer Products Ltd0.89Tech Mahindra Limited0.85Britannia Industries Limited0.74Hero Motorop Limited0.72Indian Oil Corporation Limited0.74Hero Motorop Limited0.72India Oil Corporation Limited0.65Shree Cement Limited0.6		
Sun Pharmaceuticals Industries Limited1.86Tata Steel Limited1.77State Bank Of India1.75Mahindra And Mahindra Limited1.75Axis Bank Limited1.74Ultratech Cement Limited1.71Bajaj Finance Limited1.65Power Grid Corporation Of India Limited1.50Hindalco Industries Limited1.47NTPC Limited1.38Nestle India Limited1.29JSW Steels Limited1.28HCL Technologies Limited1.18Dr Reddy Laboratories1.07Adani Ports And Special Economic Zone Limited1.06Divis Laboratories Limited0.97Bajaj Finance Limited0.95Tata Consumer Products Ltd0.88UPL Limited0.85Britannia Industries Limited0.79Bharat Petroleum Corporation Limited0.79Bharat Petroleum Corporation Limited0.72India Oil Corporation Limited0.74Hero Motors Limited0.72India Oil Corporation Limited0.65Shree Cement Limited0.65Shree Cement Limited0.65Indusind Bank Limited0.65Indusind Bank Limited0.48SBI Life Insurance Company Limited0.42Yes Bank Limited0.42Yes Bank Limited0.42Yes Bank Limited0.41TREP-01 Feb 20221.19		
Tata Steel Limited1.77State Bank Of India1.75Mahindra And Mahindra Limited1.75Axis Bank Limited1.74Ultratech Cement Limited1.71Bajaj Finance Limited1.65Power Grid Corporation Of India Limited1.50Hindalco Industries Limited1.47NTPC Limited1.38Nestle India Limited1.24Oil And Natural Gas Corporation Limited1.28HCL Technologies Limited1.18Dr Reddy Laboratories1.07Adani Ports And Special Economic Zone Limited1.06Divis Laboratories limited0.95Tata Consumer Products Ltd0.89Tech Mahindra Limited0.85Briga Finserv Limited0.79Bharat Petroleum Corporation Limited0.72India Nitred0.72India Oil Corporation Limited0.72India Oil Corporation Limited0.72India Oil Corporation Limited0.72India Oil Corporation Limited0.65Shree Cement Limited0.65Shree Cement Limited0.65Indusind Bank Limited0.48SBI Life Insurance Company Limited0.50Indusind Bank Limited0.48SBI Life Insurance Company Limited0.42Yes Bank Limited0.42Yes Bank Limited0.42Yes Bank Limited0.41		
State Bank Of India1.75Mahindra And Mahindra Limited1.75Axis Bank Limited1.74Uttratech Cernent Limited1.71Bajaj Finance Limited1.65Power Grid Corporation Of India Limited1.65Power Grid Corporation Of India Limited1.47NTPC Limited1.38Nestle India Limited1.34Oil And Natural Gas Corporation Limited1.29JSW Steels Limited1.28HCL Technologies Limited1.06Divis Laboratories1.07Adani Ports And Special Economic Zone Limited1.05Cipla Limited0.97Bajaj Auto Limited0.95Tata Consumer Products Ltd0.88UPL Limited0.85Britannia Industries Limited0.85Britannia Industries Limited0.79Bajaj Finserv Limited0.72India Oil Corporation Limited0.76Eicher Motors Limited0.67Coal India Limited0.67Coal India Limited0.65HDFC Standard Life Insurance Company Limited0.48SBI Life Insurance Company Limited0.42Yes Bank Limited0.42Yes Bank Limited0.41		
Mahindra And Mahindra Limited1.75Axis Bank Limited1.74Ultratech Cement Limited1.71Bajaj Finance Limited1.55Power Grid Corporation Of India Limited1.55Power Grid Corporation Of India Limited1.50Hindalco Industries Limited1.47NTPC Limited1.38Nestle India Limited1.34Oil And Natural Gas Corporation Limited1.29JSW Steels Limited1.28HCL Technologies Limited1.06Divis Laboratories1.07Adani Ports And Special Economic Zone Limited1.05Cipla Limited FV 20.97Bajaj Auto Limited0.85Britannia Industries Limited0.88UPL Limited0.85Britannia Industries Limited0.79Bajaj Finserv Limited0.74Hero Motoros Limited0.74Hero Motoros Limited0.67Coal India Limited0.65HDFC Standard Life Insurance Company Limited0.50Indusind Bank Limited0.48SBI Life Insurance Company Limited0.42Yes Bank Limited0.42Yes Bank Limited0.42Yes Bank Limited0.41		
Axis Bank Limited1.74Ultratech Cement Limited1.71Bajaj Finance Limited1.65Power Grid Corporation Of India Limited1.50Hindalco Industries Limited1.34NTPC Limited1.34Oil And Natural Gas Corporation Limited1.29JSW Steels Limited1.28HCL Technologies Limited1.18Dr Reddy Laboratories1.07Adani Ports And Special Economic Zone Limited1.05Cipla Limited FV 20.97Bajaj Auto Limited0.85Britannia Industries Limited0.85Britannia Industries Limited0.85Britannia Industries Limited0.79Bajaj Auto Limited0.79Bajaj Finserv Limited0.74Hero Motorcop Limited0.74Hero Motorcop Limited0.67Coal India Limited0.657Hort Corporation Limited0.67Coal India Limited0.50Indusind Bank Limited0.50Indusind Bank Limited0.50Indusind Bank Limited0.48SBI Life Insurance Company Limited0.42Yes Bank Limited0.01MMI, Deposits, CBLO & Others1.21TREP-01 Feb 20221.19		
Ultratech Cement Limited1.71Bajaj Finance Limited1.65Power Grid Corporation Of India Limited1.50Hindalco Industries Limited1.47NTPC Limited1.38Nestle India Limited1.34Oil And Natural Gas Corporation Limited1.29JSW Steels Limited1.28HCL Technologies Limited1.18Dr Reddy Laboratories1.07Adani Ports And Special Economic Zone Limited1.06Divis Laboratories Limited1.05Tata Consumer Products Ltd0.89Tech Mahindra Limited0.85Britannia Industries Limited0.85Britannia Industries Limited0.79Bajaj Auto Limited0.79Bajar Percelum Corporation Limited0.74Hero Motoror Limited0.72Indian Oil Corporation Limited0.65HDFC Standard Life Insurance Company Limited0.50Indusind Bank Limited0.48SBI Life Insurance Company Limited0.42Yes Bank Limited0.42Yes Bank Limited0.41		
Bajaj Finance Limited1.65Power Grid Corporation Of India Limited1.50Hindalco Industries Limited1.47NTPC Limited1.38Nestle India Limited1.34Oil And Natural Gas Corporation Limited1.29JSW Steels Limited1.28HCL Technologies Limited1.18Dr Reddy Laboratories1.07Adani Ports And Special Economic Zone Limited1.06Divis Laboratories Limited1.05Gipla Limited FV 20.97Bajaj Auto Limited0.95Tata Consumer Products Ltd0.89Tech Mahindra Limited0.85Wipro Limited0.79Bharat Petroleum Corporation Limited0.79Bharat Petroleum Corporation Limited0.72India Oil Corporation Limited0.72India Oil Corporation Limited0.65Shree Cement Limited0.65HDFC Standard Life Insurance Company Limited0.50Indusind Bank Limited0.48SBI Life Insurance Company Limited0.42Yes Bank Limited0.01MMI, Deposits, CBLO & Others1.21TREP-01 Feb 20221.19		
Power Grid Corporation Of India Limited1.50Hindalco Industries Limited1.47NTPC Limited1.38Nestle India Limited1.34Oil And Natural Gas Corporation Limited1.29JSW Steels Limited1.28HCL Technologies Limited1.28HCL Technologies Limited1.07Adani Ports And Special Economic Zone Limited1.06Diris Laboratories1.07Adani Ports And Special Economic Zone Limited1.05Cipla Limited FV 20.97Bajaj Auto Limited0.89Tech Mahindra Limited0.88UPL Limited0.85Britannia Industries Limited0.85Bajaj Finserv Limited0.79Bharat Petroleum Corporation Limited0.72India Oil Corporation Limited0.65Shree Cement Limited0.65Indusind Bank Limited0.65Indusind Bank Limited0.50Indusind Bank Limited0.42Yes Bank Limited0.01MMI, Deposits, CBLO & Others1.21TREP-01 Feb 20221.19		
Hindalco Industries Limited1.47NTPC Limited1.38Nestle India Limited1.34Oil And Natural Gas Corporation Limited1.29JSW Steels Limited1.28HCL Technologies Limited1.18Dr Reddy Laboratories1.07Adani Ports And Special Economic Zone Limited1.06Divis Laboratories Limited1.05Cipla Limited FV 20.97Bajaj Auto Limited0.95Tata Consumer Products Ltd0.88UPL Limited0.85Britannia Industries Limited0.85Britannia Industries Limited0.79Bajaj Finserv Limited0.72Indian Oil Corporation Limited0.72Indian Oil Corporation Limited0.66Shree Cement Limited0.66Shree Cement Limited0.50Indusind Bank Limited0.48SBI Life Insurance Company Limited0.42Yes Bank Limited0.42Yes Bank Limited0.01MMI, Deposits, CBLO & Others1.21TREP-01 Feb 20221.19		
NTPC Limited1.38Nestle India Limited1.34Oil And Natural Gas Corporation Limited1.29JSW Steels Limited1.28HCL Technologies Limited1.78Dr Reddy Laboratories1.07Adani Ports And Special Economic Zone Limited1.06Divis Laboratories Limited0.97Bajaj Auto Limited0.95Tata Consumer Products Ltd0.88UPL Limited0.85Britannia Industries Limited0.85Bajaj Finserv Limited0.79Bajaj Finserv Limited0.79Bharat Petroleum Corporation Limited0.76Eicher Motors Limited0.67Coal India Limited0.66Shree Cement Limited0.55HDFC Standard Life Insurance Company Limited0.50Indusind Bank Limited0.48SBI Life Insurance Company Limited0.42Yes Bank Limited0.11MMI, Deposits, CBLO & Others1.21TREP-01 Feb 20221.19	-	
Nestle India Limited1.34Oil And Natural Gas Corporation Limited1.29JSW Steels Limited1.28HCL Technologies Limited1.18Dr Reddy Laboratories1.07Adani Ports And Special Economic Zone Limited1.05Cipla Limited FV 20.97Bajaj Auto Limited0.95Tata Consumer Products Ltd0.88UPL Limited0.85Britannia Industries Limited0.85Britannia Industries Limited0.79Bajaj Finserv Limited0.79Bajaj Finserv Limited0.74Hero Motoroguinted0.74Hero Motoroguinted0.67Coal India Limited0.65HDFC Standard Life Insurance Company Limited0.50Indusind Bank Limited0.48SBI Life Insurance Company Limited0.42Yes Bank Limited0.11MMI, Deposits, CBLO & Others1.21TREP-01 Feb 20221.19		
Oil And Natural Gas Corporation Limited1.29JSW Steels Limited1.28HCL Technologies Limited1.18Dr Reddy Laboratories1.07Adani Ports And Special Economic Zone Limited1.06Divis Laboratories Limited1.05Cipla Limited FV 20.97Bajaj Auto Limited0.89Tech Mahindra Limited0.88UPL Limited Most0.85Britannia Industries Limited0.85Britannia Industries Limited0.79Bajaj Finserv Limited0.79Bharat Petroleum Corporation Limited0.74Hero Motorcorp Limited0.67Coal India Limited0.65HDFC Standard Life Insurance Company Limited0.50Indusind Bank Limited0.48SBI Life Insurance Company Limited0.42Yes Bank Limited0.01MMI, Deposits, CBLO & Others1.21TREP-01 Feb 20221.19		
JSW Steels Limited1.28HCL Technologies Limited1.18Dr Reddy Laboratories1.07Adani Ports And Special Economic Zone Limited1.06Divis Laboratories Limited1.05Gipla Limited FV 20.97Bajaj Auto Limited0.95Tata Consumer Products Ltd0.89Tech Mahindra Limited0.85Britannia Industries Limited0.85Britannia Industries Limited0.79Bharat Petroleum Corporation Limited0.76Eicher Motors Limited0.74Hero Motocorp Limited0.67Coal India Limited0.65HDFC Standard Life Insurance Company Limited0.50Indusind Bank Limited0.48SBI Life Insurance Company Limited0.42Yes Bank Limited0.01MMI, Deposits, CBLO & Others1.21TREP-01 Feb 20221.19		
HCL Technologies Limited 1.18 Dr Reddy Laboratories 1.07 Adani Ports And Special Economic Zone Limited 1.06 Divis Laboratories Limited 1.05 Cipla Limited FV 2 0.97 Bajaj Auto Limited 0.95 Tata Consumer Products Ltd 0.89 Tech Mahindra Limited 0.88 UPL Limited 0.85 Britannia Industries Limited 0.85 Bajaj Finserv Limited 0.79 Bharat Petroleum Corporation Limited 0.72 Indian Oil Corporation Limited 0.65 Shree Cement Limited 0.65 Indusind Bank Limited 0.50 Indusind Bank Limited 0.48 SBI Life Insurance Company Limited 0.42 Yes Bank Limited 0.01 MMI, Deposits, CBL0 & Others 1.21 TREP-01 Feb 2022 1.19		
Dr Reddy Laboratories1.07Adani Ports And Special Economic Zone Limited1.06Divis Laboratories Limited1.05Cipla Limited FV 20.97Bajaj Auto Limited0.95Tata Consumer Products Ltd0.89Tech Mahindra Limited0.88UPL Limited0.85Britannia Industries Limited0.85Bajaj Finserv Limited0.79Bharat Petroleum Corporation Limited0.72India Oil Corporation Limited0.65Shree Cement Limited0.665Shree Cement Limited0.65Indusind Bank Limited0.48SBI Life Insurance Company Limited0.42Yes Bank Limited0.01MMI, Deposits, CBLO & Others1.21TREP-01 Feb 20221.19		
Adani Ports And Special Economic Zone Limited1.06Divis Laboratories Limited1.05Cipla Limited FV 20.97Bajaj Auto Limited0.95Tata Consumer Products Ltd0.89Tech Mahindra Limited0.88UPL Limited0.85Britannia Industries Limited0.85Bajaj Finserv Limited0.85Bajaj Finserv Limited0.79Bharat Petroleum Corporation Limited0.72Indian Oil Corporation Limited0.65Shree Cement Limited0.65HDFC Standard Life Insurance Company Limited0.50Indusind Bank Limited0.42Yes Bank Limited0.11MMI, Deposits, CBLO & Others1.21TREP-01 Feb 20221.19		
Divis Laboratories Limited 1.05 Cipla Limited FV 2 0.97 Bajaj Auto Limited 0.95 Tata Consumer Products Ltd 0.89 Tech Mahindra Limited 0.88 UPL Limited 0.85 Britannia Industries Limited 0.85 Bajaj Finserv Limited 0.85 Bajaj Finserv Limited 0.79 Bharat Petroleum Corporation Limited 0.76 Eicher Motors Limited 0.72 Indian Oil Corporation Limited 0.66 Shree Cement Limited 0.65 HDFC Standard Life Insurance Company Limited 0.50 Indusind Bank Limited 0.48 SBI Life Insurance Company Limited 0.42 Yes Bank Limited 0.01 MMI, Deposits, CBLO & Others 1.21 TREP-01 Feb 2022 1.19		
Cipla Limited FV 20.97Bajaj Auto Limited0.95Tata Consumer Products Ltd0.89Tech Mahindra Limited0.88UPL Limited0.85Britannia Industries Limited0.85Wipro Limited0.85Bajaj Finserv Limited0.79Bharat Petroleum Corporation Limited0.76Eicher Motors Limited0.72India Oil Corporation Limited0.66Shree Cement Limited0.65HDFC Standard Life Insurance Company Limited0.50Indusind Bank Limited0.42Yes Bank Limited0.01MMI, Deposits, CBLO & Others1.21TREP-01 Feb 20221.19		
Bajaj Auto Limited 0.95 Tata Consumer Products Ltd 0.89 Tech Mahindra Limited 0.88 UPL Limited 0.85 Britannia Industries Limited 0.85 Britannia Industries Limited 0.85 Bajaj Finserv Limited 0.85 Bajaj Finserv Limited 0.79 Bharat Petroleum Corporation Limited 0.76 Eicher Motors Limited 0.74 Hero Motocorp Limited 0.67 Coal India Limited 0.667 Shree Cement Limited 0.55 HDFC Standard Life Insurance Company Limited 0.50 Indusind Bank Limited 0.48 SBI Life Insurance Company Limited 0.42 Yes Bank Limited 0.01 MMI, Deposits, CBLO & Others 1.21 TREP-01 Feb 2022 1.19		
Tata Consumer Products Ltd 0.89 Tech Mahindra Limited 0.88 UPL Limited 0.85 Britannia Industries Limited 0.85 Wipro Limited 0.85 Bajaj Finserv Limited 0.79 Bharat Petroleum Corporation Limited 0.76 Eicher Motors Limited 0.72 Indian Oil Corporation Limited 0.67 Coal India Limited 0.66 Shree Cement Limited 0.65 Indusind Bank Limited 0.48 SBI Life Insurance Company Limited 0.42 Yes Bank Limited 0.01 MMI, Deposits, CBLO & Others 1.21 TREP-01 Feb 2022 1.19	•	
Tech Mahindra Limited0.88UPL Limited0.85Britannia Industries Limited0.85Wipro Limited0.85Bajaj Finserv Limited0.79Bharat Petroleum Corporation Limited0.76Eicher Motors Limited0.74Hero Motocorp Limited0.67Indian Oil Corporation Limited0.66Shree Cement Limited0.665HDFC Standard Life Insurance Company Limited0.50Indusind Bank Limited0.48SBI Life Insurance Company Limited0.42Yes Bank Limited0.01MMI, Deposits, CBL0 & Others1.21TREP-01 Feb 20221.19		
UPL Limited 0.85 Britannia Industries Limited 0.85 Wipro Limited 0.85 Bajaj Finserv Limited 0.79 Bharat Petroleum Corporation Limited 0.76 Eicher Motors Limited 0.72 Indian Oil Corporation Limited 0.67 Coal India Limited 0.66 Shree Cement Limited 0.65 HDFC Standard Life Insurance Company Limited 0.48 SBI Life Insurance Company Limited 0.42 Yes Bank Limited 0.01 MMI, Deposits, CBL0 & Others 1.21 TREP-01 Feb 2022 1.19		
Britannia Industries Limited 0.85 Wipro Limited 0.85 Bajaj Finserv Limited 0.79 Bharat Petroleum Corporation Limited 0.76 Eicher Motors Limited 0.72 Indian Oil Corporation Limited 0.72 India Oil Corporation Limited 0.66 Shree Cement Limited 0.65 HDFC Standard Life Insurance Company Limited 0.48 SBI Life Insurance Company Limited 0.42 Yes Bank Limited 0.01 MMI, Deposits, CBL0 & Others 1.21 TREP-01 Feb 2022 1.19		
Wipro Limited 0.85 Bajaj Finserv Limited 0.79 Bharat Petroleum Corporation Limited 0.76 Eicher Motors Limited 0.76 Icher Motors Limited 0.72 Indian Oil Corporation Limited 0.67 Coal India Limited 0.66 Shree Cement Limited 0.55 HDFC Standard Life Insurance Company Limited 0.50 Indusind Bank Limited 0.48 SBI Life Insurance Company Limited 0.42 Yes Bank Limited 0.01 MMI, Deposits, CBL0 & Others 1.21 TREP-01 Feb 2022 1.19		
Bajaj Finserv Limited 0.79 Bharat Petroleum Corporation Limited 0.76 Eicher Motors Limited 0.74 Hero Motocorp Limited 0.72 Indian Oil Corporation Limited 0.67 Coal India Limited 0.66 Shree Cement Limited 0.55 HDFC Standard Life Insurance Company Limited 0.50 Indusind Bank Limited 0.48 SBI Life Insurance Company Limited 0.42 Yes Bank Limited 0.01 MMI, Deposits, CBL0 & Others 1.21 TREP-01 Feb 2022 1.19	Britannia Industries Limited	0.85
Bharat Petroleum Corporation Limited 0.76 Eicher Motors Limited 0.74 Hero Motocorp Limited 0.72 Indian Oil Corporation Limited 0.67 Coal India Limited 0.667 Shree Cement Limited 0.65 HDFC Standard Life Insurance Company Limited 0.50 Indusind Bank Limited 0.48 SBI Life Insurance Company Limited 0.42 Yes Bank Limited 0.01 MMI, Deposits, CBL0 & Others 1.21 TREP-01 Feb 2022 1.19	· · · · · · · · · · · · · · · · · · ·	
Eicher Motors Limited 0.74 Hero Motocorp Limited 0.72 Indian Oil Corporation Limited 0.65 Shree Cement Limited 0.65 HDFC Standard Life Insurance Company Limited 0.50 Indusind Bank Limited 0.48 SBI Life Insurance Company Limited 0.42 Yes Bank Limited 0.01 MMI, Deposits, CBL0 & Others 1.21 TREP-01 Feb 2022 1.19		0.79
Hero Motocorp Limited 0.72 Indian Oil Corporation Limited 0.67 Coal India Limited 0.66 Shree Cement Limited 0.65 HDFC Standard Life Insurance Company Limited 0.50 Indusind Bank Limited 0.48 SBI Life Insurance Company Limited 0.42 Yes Bank Limited 0.01 MMI, Deposits, CBL0 & Others 1.21 TREP-01 Feb 2022 1.19		
Indian Oil Corporation Limited 0.67 Coal India Limited 0.66 Shree Cement Limited 0.65 HDFC Standard Life Insurance Company Limited 0.50 Indusind Bank Limited 0.48 SBI Life Insurance Company Limited 0.42 Yes Bank Limited 0.01 MMI, Deposits, CBL0 & Others 1.21 TREP-01 Feb 2022 1.19		0.74
Coal India Limited 0.66 Shree Cement Limited 0.65 HDFC Standard Life Insurance Company Limited 0.50 Indusind Bank Limited 0.48 SBI Life Insurance Company Limited 0.42 Yes Bank Limited 0.01 MMI, Deposits, CBL0 & Others 1.21 TREP-01 Feb 2022 1.19	Hero Motocorp Limited	0.72
Shree Cement Limited 0.65 HDFC Standard Life Insurance Company Limited 0.50 Indusind Bank Limited 0.48 SBI Life Insurance Company Limited 0.42 Yes Bank Limited 0.01 MMI, Deposits, CBL0 & Others 1.21 TREP-01 Feb 2022 1.19	· · · · · · · · · · · · · · · · · · ·	0.67
HDFC Standard Life Insurance Company Limited 0.50 Indusind Bank Limited 0.48 SBI Life Insurance Company Limited 0.42 Yes Bank Limited 0.01 MMI, Deposits, CBL0 & Others 1.21 TREP-01 Feb 2022 1.19		0.66
Indusind Bank Limited 0.48 SBI Life Insurance Company Limited 0.42 Yes Bank Limited 0.01 MMI, Deposits, CBL0 & Others 1.21 TREP-01 Feb 2022 1.19	Shree Cement Limited	0.65
SBI Life Insurance Company Limited 0.42 Yes Bank Limited 0.01 MMI, Deposits, CBL0 & Others 1.21 TREP-01 Feb 2022 1.19		
Yes Bank Limited 0.01 MMI, Deposits, CBL0 & Others 1.21 TREP-01 Feb 2022 1.19		
MMI, Deposits, CBLO & Others 1.21 TREP-01 Feb 2022 1.19	SBI Life Insurance Company Limited	0.42
TREP-01 Feb 2022 1.19	Yes Bank Limited	0.01
TREP-01 Feb 2022 1.19	MMI, Deposits, CBL0 & Others	1.21
		1.19
	Cash & Cash Equivalent	0.02

Asset Allocation Fund

Government Securities	43.44
364 Days TBill (MD 10/02/2022)	6.46
5.15% GOI 2025 (MD 09/11/2025)	2.95
9.16% State Developement -Rajasthan 2028 SPL SDL (MD 18/10/2)	2.40
0% STRIPS GOI 2061(MD 22/02/2031)	2.37
0% STRIPS GOI 2061(MD 22/08/2031)	2.30
0% STRIPS GOI 2061(MD 22/02/2032)	2.22
6.18% GOI (MD 04/11/2024)	2.20
0% STRIPS GOI 2061(MD 22/08/2032)	2.11
0% STRIPS GOI 2061(MD 22/08/2030)	2.08
0% STRIPS GOI 2040(MD 02/07/2027)	1.66
0% STRIPS GOI 2040(MD 02/01/2028)	1.59
0% STRIPS GOI 2040(MD 02/07/2028)	1.53
0% STRIPS GOI 2040(MD 02/01/2029)	1.47
0% STRIPS GOI 2061(MD 22/08/2028)	1.43
0% STRIPS GOI 2061(MD 22/02/2029)	1.37
6.67% GOI 2035 (MD 15/12/2035)	1.33
0% STRIPS GOI 2061(MD 22/08/2029)	1.33
0% STRIPS GOI 2061(MD 22/02/2030)	1.28

	1.14
0% STRIPS GOI 2033(MD 10/05/2029)	1.10
0% STRIPS GOI 2033(MD 10/11/2029)	1.06
8.33% GOI 2026 (MD 09/07/2026)	0.70
0% STRIPS GOI 2040(MD 02/01/2027)	0.64
8.28% GOI (MD 15/02/2032)	0.40
7.95% GOI 2032 (28.08.2032)	0.21
7.88% GOI 2030 (MD 19/03/2030)	0.09
Corporate Debt	21.35
8.20% Power Grid Corporation NCD (MD 23/01/2025)	4.60
SR-XLVIII S	4.00
7.89% Can Fin Homes Ltd. NCD Md (18/05/2022) Series 6	4.35
8.70% Power Grid Corporation NCD (MD 15/07/2028) [C]	2.40
7.69% BPCL Ltd NCD (MD 16/01/2023)-2018-Series I	1.77
Tata Ind Ltd. Zero Coupon (6.69% XIRR) NCD	1.40
(MD 16/01/2026)	
7.41% Power Finance Corpn. Ltd. NCD (MD 25/02/2030)	1.33
8.55% HDFC Ltd NCD (MD 27/03/2029)	1.32
9.475% Aditya Birla Finance Ltd NCD G-8	1.30
(MD 18/03/2022)	0.70
5.50% Indian Oil Corpn. Ltd. NCD (MD 20/10/2025)	0.76
8.40% Power Grid Corporation NCD (MD 27/05/2030) [L] 8.40% Nuclear Power Corp Of India Ltd (B)	0.57
	0.47
(MD 28/11/2026) SE 8.45% HDFC Ltd. NCD Md (18/05/2026) (Series P - 012)	0.46
8.49% NTPC Ltd Bonus NCD Part Redemption	0.40
MD (25/03/2025) (FV)	0.29
8.32% Power Grid Corporation Of India Ltd NCD	
(MD 23/12/2030	0.23
9.15% Export Import Bank Of India NCD (MD 05/09/2022)	0.09
5.50% Britannia Bonus NCD (MD 03/06/2024)	0.01
Equity	20.82
Reliance Industries Limited	2.06
HDFC Bank Limited	2.05
Infosys Limited	1.83
ICICI Bank Limited	1.66
Housing Development Finance Corporation	1.26
Tata Consultancy Services Limited	1.24
Kotak Mahindra Bank Limited	0.90
Larsen And Toubro Limited	0.84
	0.63
Hindustan Unilever Limited	0.05
Hindustan Unilever Limited Axis Bank Limited	0.62
Axis Bank Limited	0.62
Axis Bank Limited State Bank Of India	0.62 0.59
Axis Bank Limited State Bank Of India ITC Limited	0.62 0.59 0.58
Axis Bank Limited State Bank Of India ITC Limited Bharti Airtel Limited	0.62 0.59 0.58 0.57
Axis Bank Limited State Bank Of India ITC Limited Bharti Airtel Limited Bajaj Finance Limited	0.62 0.59 0.58 0.57 0.53
Axis Bank Limited State Bank Of India ITC Limited Bharti Airtel Limited Bajaj Finance Limited Ultratech Cement Limited	0.62 0.59 0.58 0.57 0.53 0.49
Axis Bank Limited State Bank Of India ITC Limited Bharti Airtel Limited Bajaj Finance Limited Ultratech Cement Limited Maruti Suzuki India Limited	0.62 0.59 0.58 0.57 0.53 0.49 0.47
Axis Bank Limited State Bank Of India ITC Limited Bharti Airtel Limited Bajaj Finance Limited Ultratech Cement Limited Maruti Suzuki India Limited Mahindra And Mahindra Limited	0.62 0.59 0.58 0.57 0.53 0.49 0.47 0.40
Axis Bank Limited State Bank Of India ITC Limited Bharti Airtel Limited Bajaj Finance Limited Ultratech Cement Limited Maruti Suzuki India Limited Mahindra And Mahindra Limited Sun Pharmaceuticals Industries Limited	0.62 0.59 0.58 0.57 0.53 0.49 0.47 0.40 0.38
Axis Bank Limited State Bank Of India ITC Limited Bharti Airtel Limited Bajaj Finance Limited Ultratech Cement Limited Maruti Suzuki India Limited Mahindra And Mahindra Limited Sun Pharmaceuticals Industries Limited Tata Steel Limited	0.62 0.59 0.58 0.57 0.53 0.49 0.47 0.40 0.38 0.28
Axis Bank Limited State Bank Of India ITC Limited Bharti Airtel Limited Bajaj Finance Limited Ultratech Cement Limited Maruti Suzuki India Limited Mahindra And Mahindra Limited Sun Pharmaceuticals Industries Limited Tata Steel Limited Power Grid Corporation Of India Limited	0.62 0.59 0.58 0.57 0.53 0.49 0.47 0.40 0.38 0.28 0.27
Axis Bank Limited State Bank Of India ITC Limited Bharti Airtel Limited Bajaji Finance Limited Ultratech Cement Limited Maruti Suzuki India Limited Mahindra And Mahindra Limited Sun Pharmaceuticals Industries Limited Tata Steel Limited Power Grid Corporation Of India Limited Chambal Fertilisers N Chemicals Limited	0.62 0.59 0.58 0.57 0.53 0.49 0.47 0.40 0.38 0.28 0.27 0.25
Axis Bank Limited State Bank Of India ITC Limited Bharti Airtel Limited Bajaj Finance Limited Ultratech Cement Limited Maruti Suzuki India Limited Mahindra And Mahindra Limited Sun Pharmaceuticals Industries Limited Tata Steel Limited Power Grid Corporation Of India Limited Chambal Fertilisers N Chemicals Limited Asian Paints Limited	0.62 0.59 0.58 0.57 0.49 0.47 0.40 0.38 0.28 0.27 0.25 0.24
Axis Bank Limited State Bank Of India ITC Limited Bharti Airtel Limited Bajaj Finance Limited Ultratech Cement Limited Maruti Suzuki India Limited Mahindra And Mahindra Limited Sun Pharmaceuticals Industries Limited Tata Steel Limited Power Grid Corporation Of India Limited Chambal Fertilisers N Chemicals Limited Asian Paints Limited	0.62 0.59 0.58 0.57 0.49 0.47 0.40 0.38 0.28 0.27 0.25 0.24 0.24
Axis Bank Limited State Bank Of India ITC Limited Bharti Airtel Limited Bajaj Finance Limited Ultratech Cement Limited Maruti Suzuki India Limited Mahindra And Mahindra Limited Sun Pharmaceuticals Industries Limited Tata Steel Limited Power Grid Corporation Of India Limited Chambal Fertilisers N Chemicals Limited Asian Paints Limited ACC Limited Crompton Greaves Consumer Electricals Limited Tata Power Company Limited	0.62 0.59 0.58 0.57 0.53 0.49 0.47 0.40 0.38 0.28 0.27 0.25 0.24 0.24 0.23
Axis Bank Limited State Bank Of India ITC Limited Bharti Airtel Limited Biaja Jinance Limited Ultratech Cement Limited Maruti Suzuki India Limited Mahindra And Mahindra Limited Mahindra And Mahindra Limited Sun Pharmaceuticals Industries Limited Tata Steel Limited Power Grid Corporation Of India Limited Chambal Fertilisers N Chemicals Limited Asian Paints Limited ACC Limited Crompton Greaves Consumer Electricals Limited Tata Power Company Limited	0.62 0.59 0.58 0.57 0.53 0.49 0.47 0.40 0.38 0.28 0.27 0.25 0.24 0.24 0.23 0.22 0.22
Axis Bank Limited State Bank Of India ITC Limited Bharti Airtel Limited Bajaj Finance Limited Ultratech Cement Limited Maruti Suzuki India Limited Mahindra And Mahindra Limited Mahindra And Mahindra Limited Sun Pharmaceuticals Industries Limited Tata Steel Limited Power Grid Corporation Of India Limited Chambal Fertilisers N Chemicals Limited Asian Paints Limited ACC Limited Crompton Greaves Consumer Electricals Limited Tata Power Company Limited Siemens Limited	0.62 0.59 0.58 0.57 0.53 0.49 0.47 0.40 0.38 0.28 0.27 0.25 0.24 0.24 0.24 0.23 0.22 0.22 0.22
Axis Bank Limited State Bank Of India ITC Limited Bharti Airtel Limited Bajaj Finance Limited Ultratech Cement Limited Maruti Suzuki India Limited Mahindra And Mahindra Limited Sun Pharmaceuticals Industries Limited Tata Steel Limited Power Grid Corporation Of India Limited Chambal Fertilisers N Chemicals Limited Asian Paints Limited ACC Limited Sterens Consumer Electricals Limited Tata Power Company Limited Siemens Limited Cipla Limited FV 2 Tata Consumer Products Ltd	0.62 0.59 0.58 0.57 0.53 0.49 0.40 0.38 0.28 0.27 0.25 0.24 0.24 0.24 0.23 0.22 0.22 0.22 0.20 0.19
Axis Bank Limited State Bank Of India ITC Limited Bharti Airtel Limited Bajaj Finance Limited Ultratech Cement Limited Mahindra And Mahindra Limited Mahindra And Mahindra Limited Sun Pharmaceuticals Industries Limited Tata Steel Limited Power Grid Corporation Of India Limited Chambal Fertilisers N Chemicals Limited Asian Paints Limited ACC Limited Crompton Greaves Consumer Electricals Limited Tata Power Company Limited Siemens Limited FV 2 Tata Consumer Products Ltd Bajaj Auto Limited	0.62 0.59 0.58 0.57 0.53 0.49 0.47 0.40 0.38 0.27 0.25 0.24 0.24 0.23 0.22 0.22 0.22 0.20 0.19 0.19
Axis Bank Limited State Bank Of India ITC Limited Bharti Airtel Limited Bajaj Finance Limited Ultratech Cement Limited Maruti Suzuki India Limited Mahindra And Mahindra Limited Sun Pharmaceuticals Industries Limited Tata Steel Limited Power Grid Corporation Of India Limited Chambal Fertilisers N Chemicals Limited Asian Paints Limited ACC Limited Crompton Greaves Consumer Electricals Limited Tata Power Company Limited Siemens Limited FV 2 Tata Consumer Products Ltd Bajaj Auto Limited	0.62 0.59 0.58 0.57 0.53 0.49 0.47 0.40 0.38 0.28 0.28 0.25 0.24 0.24 0.23 0.22 0.22 0.22 0.20 0.19 0.19 0.18
Axis Bank Limited State Bank Of India ITC Limited Bharti Airtel Limited Bajaj Finance Limited Ultratech Cement Limited Maruti Suzuki India Limited Maruti Suzuki India Limited Mahindra And Mahindra Limited Sun Pharmaceuticals Industries Limited Tata Steel Limited Power Grid Corporation Of India Limited Chambal Fertilisers N Chemicals Limited Ascian Paints Limited ACC Limited Crompton Greaves Consumer Electricals Limited Tata Power Company Limited Siemens Limited FV 2 Tata Consumer Products Ltd Bajaj Auto Limited Britannia Industries Limited Britannia Industries Limited	0.62 0.59 0.58 0.57 0.53 0.49 0.47 0.40 0.38 0.28 0.28 0.27 0.25 0.24 0.24 0.24 0.23 0.22 0.22 0.22 0.20 0.19 0.18 0.18
Axis Bank Limited State Bank Of India ITC Limited Bharti Airtel Limited Bajaj Finance Limited Ultratech Cement Limited Maruti Suzuki India Limited Mahindra And Mahindra Limited Mahindra And Mahindra Limited Sun Pharmaceuticals Industries Limited Tata Steel Limited Power Grid Corporation Of India Limited Chambal Fertilisers N Chemicals Limited Asian Paints Limited ACC Limited Crompton Greaves Consumer Electricals Limited Tata Power Company Limited Siemens Limited Gipla Limited FV 2 Tata Consumer Products Ltd Bajaj Auto Limited Britannia Industries Limited Dabur India Limited Shree Cement Limited	0.62 0.59 0.58 0.57 0.53 0.49 0.47 0.40 0.38 0.28 0.27 0.25 0.24 0.24 0.23 0.22 0.22 0.22 0.22 0.22 0.20 0.19 0.18 0.18 0.17
Axis Bank Limited State Bank Of India ITC Limited Bharti Airtel Limited Bajaj Finance Limited Ultratech Cement Limited Maruti Suzuki India Limited Mahindra And Mahindra Limited Sun Pharmaceuticals Industries Limited Tata Steel Limited Power Grid Corporation Of India Limited Chambal Fertilisers N Chemicals Limited Asian Paints Limited ACC Limited Crompton Greaves Consumer Electricals Limited Tata Power Company Limited Siemens Limited Gipla Limited FV 2 Tata Consumer Products Ltd Bajaj Auto Limited Brited Cement Limited Dabur India Limited Dabur India Limited Dabur India Limited Dabur India Limited Divis Laboratories Limited	0.62 0.59 0.58 0.57 0.53 0.49 0.47 0.40 0.38 0.28 0.28 0.27 0.25 0.24 0.24 0.24 0.23 0.22 0.22 0.22 0.20 0.19 0.18 0.18
Axis Bank Limited State Bank Of India ITC Limited Bharti Airtel Limited Bajaj Finance Limited Ultratech Cement Limited Maruti Suzuki India Limited Mahindra And Mahindra Limited Mahindra And Mahindra Limited Sun Pharmaceuticals Industries Limited Tata Steel Limited Power Grid Corporation Of India Limited Chambal Fertilisers N Chemicals Limited Asian Paints Limited ACC Limited Crompton Greaves Consumer Electricals Limited Tata Power Company Limited Siemens Limited Cipla Limited FV 2 Tata Consumer Products Ltd Bajaj Auto Limited Britannia Industries Limited Dabur India Limited Dabur India Limited Drivis Laboratories Limited Divis Laboratories Limited Divis Laboratories Limited	0.62 0.59 0.58 0.57 0.53 0.49 0.47 0.40 0.38 0.27 0.25 0.24 0.23 0.22 0.22 0.20 0.19 0.19 0.18 0.17 0.17
Axis Bank Limited State Bank Of India ITC Limited Bharti Airtel Limited Bajaj Finance Limited Ultratech Cement Limited Maruti Suzuki India Limited Mahindra And Mahindra Limited Sun Pharmaceuticals Industries Limited Tata Steel Limited Power Grid Corporation Of India Limited Chambal Fertilisers N Chemicals Limited Asian Paints Limited ACC Limited Crompton Greaves Consumer Electricals Limited Tata Power Company Limited Siemens Limited Gipla Limited FV 2 Tata Consumer Products Ltd Bajaj Auto Limited Brited Cement Limited Dabur India Limited Dabur India Limited Dabur India Limited Dabur India Limited Divis Laboratories Limited	0.62 0.59 0.58 0.57 0.53 0.49 0.47 0.40 0.38 0.27 0.25 0.24 0.24 0.24 0.23 0.22 0.22 0.20 0.19 0.19 0.18 0.17 0.17
Axis Bank Limited State Bank Of India ITC Limited Bharti Airtel Limited Bajaj Finance Limited Ultratech Cement Limited Maruti Suzuki India Limited Mahindra And Mahindra Limited Mahindra And Mahindra Limited Sun Pharmaceuticals Industries Limited Tata Steel Limited Power Grid Corporation Of India Limited Chambal Fertilisers N Chemicals Limited Asian Paints Limited ACC Limited Crompton Greaves Consumer Electricals Limited Tata Power Company Limited Siemens Limited Gipla Limited FV 2 Tata Consumer Products Ltd Bajaj Auto Limited Britannia Industries Limited Dabur India Limited Divis Laboratories Limited Divis Laboratories Limited Divis Laboratories Limited Dr Reddy Laboratories HCL Technologies Limited	0.62 0.59 0.58 0.57 0.53 0.49 0.47 0.40 0.38 0.27 0.25 0.24 0.23 0.22 0.22 0.22 0.20 0.19 0.19 0.19 0.18 0.17 0.17 0.17 0.17
Axis Bank Limited State Bank Of India ITC Limited Bharti Airtel Limited Bajaj Finance Limited Ultratech Cement Limited Maruti Suzuki India Limited Mahindra And Mahindra Limited Mahindra And Mahindra Limited Sun Pharmaceuticals Industries Limited Tata Steel Limited Power Grid Corporation Of India Limited Chambal Fertilisers N Chemicals Limited Asian Paints Limited ACC Limited Crompton Greaves Consumer Electricals Limited Tata Power Company Limited Siemens Limited Cipla Limited FV 2 Tata Consumer Products Ltd Bajaj Auto Limited Dabur India Limited Dabur India Limited Divis Laboratories Limited Divis Laboratories Limited Dr Reddy Laboratories HCL Technologies Limited NTPC Limited MMI, Deposits, CBLO & Others	0.62 0.59 0.58 0.57 0.53 0.49 0.47 0.40 0.38 0.27 0.25 0.24 0.23 0.22 0.22 0.20 0.19 0.19 0.19 0.19 0.18 0.17 0.17 0.17 0.17 0.15 14.38
Axis Bank Limited State Bank Of India ITC Limited Bharti Airtel Limited Bajaj Finance Limited Ultratech Cement Limited Maruti Suzuki India Limited Mahindra And Mahindra Limited Sun Pharmaceuticals Industries Limited Tata Steel Limited Power Grid Corporation Of India Limited Chambal Fertilisers N Chemicals Limited Asian Paints Limited ACC Limited Crompton Greaves Consumer Electricals Limited Tata Power Company Limited Siemens Limited Cipla Limited FV 2 Tata Consumer Products Ltd Bajaj Auto Limited Dabur India Limited Divis Laboratories Limited Divis Laboratories HCL Technologies Limited NTPC Limited MMI, Deposits, CBLO & Others TREP-01 Feb 2022	0.62 0.59 0.58 0.57 0.53 0.49 0.47 0.40 0.38 0.27 0.25 0.24 0.23 0.22 0.22 0.22 0.20 0.19 0.19 0.19 0.18 0.17 0.17 0.17 0.17
Axis Bank Limited State Bank Of India ITC Limited Bharti Airtel Limited Bajaj Finance Limited Ultratech Cement Limited Maruti Suzuki India Limited Mahindra And Mahindra Limited Mahindra And Mahindra Limited Sun Pharmaceuticals Industries Limited Tata Steel Limited Power Grid Corporation Of India Limited Chambal Fertilisers N Chemicals Limited Asian Paints Limited ACC Limited Crompton Greaves Consumer Electricals Limited Tata Power Company Limited Siemens Limited Cipla Limited FV 2 Tata Consumer Products Ltd Bajaj Auto Limited Dabur India Limited Dabur India Limited Divis Laboratories Limited Divis Laboratories Limited Dr Reddy Laboratories HCL Technologies Limited NTPC Limited MMI, Deposits, CBLO & Others	0.62 0.59 0.58 0.57 0.53 0.49 0.47 0.40 0.38 0.27 0.25 0.24 0.23 0.22 0.22 0.20 0.19 0.19 0.19 0.19 0.18 0.17 0.17 0.17 0.17 0.15 14.38
Axis Bank Limited State Bank Of India ITC Limited Bharti Airtel Limited Bajaj Finance Limited Ultratech Cement Limited Mahindra And Mahindra Limited Mahindra And Mahindra Limited Sun Pharmaceuticals Industries Limited Tata Steel Limited Power Grid Corporation Of India Limited Chambal Fertilisers N Chemicals Limited Asian Paints Limited ACC Limited Crompton Greaves Consumer Electricals Limited Tata Power Company Limited Siemens Limited Orgla Limited FV 2 Tata Consumer Products Ltd Bajaj Auto Limited Britannia Industries Limited Dabur India Limited Drivis Laboratories Limited Dr Reddy Laboratories HCL Technologies Limited NTPC Limited MII, Deposits, CBLO & Others TREP-01 Feb 2022 Cash & Cash Equivalent	0.62 0.59 0.58 0.57 0.53 0.49 0.47 0.40 0.38 0.28 0.25 0.24 0.25 0.24 0.23 0.22 0.22 0.22 0.20 0.19 0.19 0.19 0.18 0.17 0.17 0.17 0.17 0.15 0.15 14.38 13.47
Axis Bank Limited State Bank Of India ITC Limited Bharti Airtel Limited Bajaj Finance Limited Ultratech Cement Limited Maruti Suzuki India Limited Mahindra And Mahindra Limited Mahindra And Mahindra Limited Sun Pharmaceuticals Industries Limited Tata Steel Limited Power Grid Corporation Of India Limited Chambal Fertilisers N Chemicals Limited Asian Paints Limited ACC Limited Crompton Greaves Consumer Electricals Limited Tata Power Company Limited Siemens Limited Gipla Limited FV 2 Tata Consumer Products Ltd Bajaj Auto Limited Dabur India Limited Shree Cement Limited Divis Laboratories Limited Dr Reddy Laboratories HCL Technologies Limited NTPC Limited MMI, Deposits, CBLO & Others TREP-01 Feb 2022 Cash & Cash Equivalent	0.62 0.59 0.58 0.57 0.53 0.49 0.47 0.40 0.38 0.27 0.25 0.24 0.22 0.22 0.22 0.20 0.19 0.19 0.19 0.19 0.19 0.17 0.17 0.17 0.17 0.17 0.17 0.17 0.15 0.15
Axis Bank Limited State Bank Of India ITC Limited Bharti Airtel Limited Bajaj Finance Limited Ultratech Cement Limited Mahindra And Mahindra Limited Mahindra And Mahindra Limited Sun Pharmaceuticals Industries Limited Tata Steel Limited Power Grid Corporation Of India Limited Chambal Fertilisers N Chemicals Limited Asian Paints Limited ACC Limited Crompton Greaves Consumer Electricals Limited Tata Power Company Limited Siemens Limited Gipla Limited FV 2 Tata Consumer Products Ltd Bajaj Auto Limited Britennia Industries Limited Dabur India Limited Divis Laboratories Limited Divis Laboratories Limited Divis Laboratories Limited MII, Deposits, CBLO & Others TREP-01 Feb 2022 Cash & Cash Equivalent MNC Fund Government Securities	0.62 0.59 0.58 0.57 0.53 0.49 0.47 0.40 0.38 0.27 0.25 0.24 0.23 0.22 0.24 0.24 0.23 0.22 0.22 0.20 0.19 0.19 0.19 0.19 0.19 0.17 0.17 0.17 0.17 0.17 0.17 0.17 0.17
Axis Bank Limited State Bank Of India ITC Limited Bharti Airtel Limited Bajaj Finance Limited Ultratech Cement Limited Mahindra And Mahindra Limited Mahindra And Mahindra Limited Sun Pharmaceuticals Industries Limited Tata Steel Limited Power Grid Corporation Of India Limited Chambal Fertilisers N Chemicals Limited Asian Paints Limited ACC Limited Crompton Greaves Consumer Electricals Limited Tata Power Company Limited Siemens Limited Oipla Limited FV 2 Tata Consumer Products Ltd Bajaj Auto Limited Britannia Industries Limited Divis Laboratories Limited Divis Laboratories Limited Divis Laboratories HCL Technologies Limited NTPC Limited MII, Deposits, CBLO & Others TREP-01 Feb 2022 Cash & Cash Equivalent MNC Fund Government Securities 0% STRIPS Gol 2061(MD 22/02/2027)	0.62 0.59 0.58 0.57 0.53 0.49 0.47 0.40 0.38 0.28 0.25 0.24 0.25 0.24 0.23 0.22 0.22 0.22 0.20 0.19 0.19 0.19 0.18 0.17 0.17 0.17 0.17 0.17 0.17 0.17 0.17
Axis Bank Limited State Bank Of India ITC Limited Bharti Airtel Limited Bajaj Finance Limited Ultratech Cement Limited Maruti Suzuki India Limited Mahindra And Mahindra Limited Mahindra And Mahindra Limited Sun Pharmaceuticals Industries Limited Tata Steel Limited Power Grid Corporation Of India Limited Chambal Fertilisers N Chemicals Limited Asian Paints Limited ACC Limited Crompton Greaves Consumer Electricals Limited Tata Toosumer Products Ltd Bajaj Auto Limited Britannia Industries Limited Dabur India Limited Dabur India Limited Divis Laboratories Limited Dirks Laboratories Limited Dirks Laboratories Limited NTPC Limited MMI, Deposits, CBLO & Others TREP-01 Feb 2022 Cash & Cash Equivalent MNC Fund Government Securities 0% STRIPS G01 2061(MD 22/02/2027) 0% STRIPS G01 2061(MD 22/08/2027)	0.62 0.59 0.58 0.57 0.53 0.49 0.47 0.40 0.38 0.28 0.27 0.25 0.24 0.24 0.24 0.23 0.22 0.22 0.22 0.22 0.20 0.19 0.19 0.18 0.18 0.17 0.17 0.17 0.17 0.16 0.15 14.38 13.47 0.91
Axis Bank Limited State Bank Of India ITC Limited Bharti Airtel Limited Bajaj Finance Limited Ultratech Cement Limited Mahindra And Mahindra Limited Mahindra And Mahindra Limited Sun Pharmaceuticals Industries Limited Tata Steel Limited Power Grid Corporation Of India Limited Chambal Fertilisers N Chemicals Limited Asian Paints Limited ACC Limited Crompton Greaves Consumer Electricals Limited Tata Power Company Limited Siemens Limited Oipla Limited FV 2 Tata Consumer Products Ltd Bajaj Auto Limited Britannia Industries Limited Divis Laboratories Limited Divis Laboratories Limited Divis Laboratories HCL Technologies Limited NTPC Limited MII, Deposits, CBLO & Others TREP-01 Feb 2022 Cash & Cash Equivalent MNC Fund Government Securities 0% STRIPS Gol 2061(MD 22/02/2027)	0.62 0.59 0.58 0.57 0.53 0.49 0.47 0.40 0.38 0.28 0.25 0.24 0.25 0.24 0.23 0.22 0.22 0.22 0.20 0.19 0.19 0.19 0.18 0.17 0.17 0.17 0.17 0.17 0.17 0.17 0.17
Axis Bank Limited State Bank Of India ITC Limited Bharti Airtel Limited Bajaj Finance Limited Ultratech Cement Limited Maruti Suzuki India Limited Mahindra And Mahindra Limited Mahindra And Mahindra Limited Sun Pharmaceuticals Industries Limited Tata Steel Limited Chambal Fertilisers N Chemicals Limited AcC Limited Crompton Greaves Consumer Electricals Limited Tata Power Company Limited Siemens Limited Gipla Limited FV 2 Tata Consumer Products Ltd Bajaj Auto Limited Draked Laboratories HCL Technologies Limited NTPC Limited MII, Deposits, CBLO & Others TREP-01 Feb 2022 Cash & Cash Equivalent MIC Fund Government Securities O% STRIPS GOI 2061(MD 22/02/2027) O% STRIPS GOI 2061(MD 22/02/2028)	0.62 0.59 0.58 0.57 0.53 0.49 0.47 0.40 0.38 0.28 0.27 0.25 0.24 0.24 0.24 0.23 0.22 0.22 0.22 0.22 0.20 0.19 0.19 0.18 0.18 0.17 0.17 0.17 0.17 0.16 0.15 14.38 13.47 0.91
Axis Bank Limited State Bank Of India ITC Limited Bharti Airtel Limited Bajaj Finance Limited Ultratech Cement Limited Maruti Suzuki India Limited Mahindra And Mahindra Limited Mahindra And Mahindra Limited Sun Pharmaceuticals Industries Limited Tata Steel Limited Power Grid Corporation Of India Limited Chambal Fertilisers N Chemicals Limited Asian Paints Limited ACC Limited Crompton Greaves Consumer Electricals Limited Tata Toosumer Products Ltd Bajaj Auto Limited Britannia Industries Limited Dabur India Limited Dabur India Limited Divis Laboratories Limited Dirks Laboratories Limited Dirks Laboratories Limited NTPC Limited MMI, Deposits, CBLO & Others TREP-01 Feb 2022 Cash & Cash Equivalent MNC Fund Government Securities 0% STRIPS G01 2061(MD 22/02/2027) 0% STRIPS G01 2061(MD 22/08/2027)	0.62 0.59 0.58 0.57 0.53 0.49 0.47 0.40 0.38 0.28 0.27 0.25 0.24 0.24 0.23 0.22 0.22 0.22 0.20 0.19 0.19 0.19 0.19 0.19 0.19 0.19 0.1

Figures in percentage (%)

Equity Maruti Suzuki India Limited	
	90.00
	5.46
Honeywell Automation India Ltd	4.49
GMM Pfaudler Limited	4.40
Bata India Limited ABB India Limited	4.29
ACC Limited	3.95
GE Power India Limited	3.85
Mphasis Limited	3.62
3M India Ltd	3.19
Hindustan Unilever Limited	2.84
Britannia Industries Limited	2.78
Sanofi India Limited	2.73
EPL Limited	2.71
BASF India Limited	2.69
Colgate Palmolive India Limited	2.62
Bosch Limited	2.50
United Breweries Limited	2.45
United Spirits Limited	2.30
Gujarat Pipavav Port Limited	2.24
Bayer Cropscience Limited	2.23
Siemens Limited	2.16
Whirlpool Of India Limited	2.08
CRISIL Limited	2.02
Cummins India Limited FV 2	1.96
Glaxosmithkline Pharmaceuticals Limited	1.93
Grindwell Norton Limited	1.82
Nestle India Limited	1.82
Heidelbergcement India Limited	1.76
Wabco India Limited	1.67
Pfizer Limited	1.49
SKF India Limited	1.34
Kansai Nerolac Paints Limited	1.21
Timken India Limited	0.93
Oracle Financial Services Software Limited	0.89
Goodyear India Limited	0.82
Abbott India Ltd	0.71
MMI, Deposits, CBLO & Others	7.10
TREP-01 Feb 2022 Cash & Cash Equivalent	7.09 0.01
Platinum Premier Fund	
MMI, Deposits, CBLO & Others	100.00
TREP-01 Feb 2022	84.54
Cash & Cash Equivalent	
Sash & Subir Equivatoric	15.46
Platinum Advantage Fund	
Platinum Advantage Fund Government Securities	15.46
Platinum Advantage Fund Government Securities 91 Days TBill (MD 24/03/2022)	15.46 55.78
Platinum Advantage Fund Government Securities	15.46 55.78 30.77
Platinum Advantage Fund Government Securities 91 Days TBill (MD 24/03/2022) 8.08% GOI (MD 02/08/2022) 8.15% GOI 2022 (MD 11/06/2022)	15.46 55.78 30.77 15.75 9.26
Platinum Advantage Fund Government Securities 91 Days TBill (MD 24/03/2022) 8.08% GOI (MD 02/08/2022) 8.15% GOI 2022 (MD 11/06/2022) Corporate Debt	15.46 55.78 30.77 15.75
Platinum Advantage Fund Government Securities 91 Days TBill (MD 24/03/2022) 8.08% GOI (MD 02/08/2022) 8.15% GOI 2022 (MD 11/06/2022) Corporate Debt 7.17%Reliance Industries Ltd NCD PPD Series-D	15.46 55.78 30.77 15.75 9.26
Platinum Advantage Fund Government Securities 91 Days TBill (MD 24/03/2022) 8.08% GOI (MD 02/08/2022) 8.15% GOI 2022 (MD 11/06/2022) Corporate Debt 7.17%Reliance Industries Ltd NCD PPD Series-D (MD 08/11/2022)	15.46 55.78 30.77 15.75 9.26 1.83 1.26
Platinum Advantage Fund Government Securities 91 Days TBill (MD 24/03/2022) 8.08% GOI (MD 02/08/2022) 8.15% GOI 2022 (MD 11/06/2022) Corporate Debt 7.17%Reliance Industries Ltd NCD PPD Series-D (MD 08/11/2022) 8.49% NTPC Ltd Bonus NCD Part Redemption MD	15.46 55.78 30.77 15.75 9.26 1.83
Platinum Advantage Fund Government Securities 91 Days TBill (MD 24/03/2022) 8.08% GOI (MD 02/08/2022) 8.15% GOI 2022 (MD 11/06/2022) Corporate Debt 7.17%Reliance Industries Ltd NCD PPD Series-D (MD 08/11/2022) 8.49% NTPC Ltd Bonus NCD Part Redemption MD (25/03/2025) (FV)	15.46 55.78 30.77 15.75 9.26 1.83 1.26 0.57
Platinum Advantage Fund Government Securities 91 Days TBill (MD 24/03/2022) 8.08% GOI (MD 02/08/2022) 8.15% GOI 2022 (MD 11/06/2022) Corporate Debt 7.17%Reliance Industries Ltd NCD PPD Series-D (MD 08/11/2022) 8.49% NTPC Ltd Bonus NCD Part Redemption MD (25/03/2025) (FV) MMI, Deposits, CBL0 & Others	15.46 55.78 30.77 15.75 9.26 1.83 1.26
Platinum Advantage Fund Government Securities 91 Days TBill (MD 24/03/2022) 8.08% GOI (MD 02/08/2022) 8.15% GOI 2022 (MD 11/06/2022) Corporate Debt 7.17%Reliance Industries Ltd NCD PPD Series-D (MD 08/11/2022) 8.49% NTPC Ltd Bonus NCD Part Redemption MD (25/03/2025) (FV) MMI, Deposits, CBL0 & Others TREP-01 Feb 2022	15.46 55.78 30.77 15.75 9.26 1.83 1.26 0.57 42.39 41.60
Platinum Advantage Fund Government Securities 91 Days TBill (MD 24/03/2022) 8.08% GOI (MD 02/08/2022) 8.15% GOI 2022 (MD 11/06/2022) Corporate Debt 7.17%Reliance Industries Ltd NCD PPD Series-D (MD 08/11/2022) 8.49% NTPC Ltd Bonus NCD Part Redemption MD (25/03/2025) (FV) MMI, Deposits, CBL0 & Others	15.46 55.78 30.77 15.75 9.26 1.83 1.26 0.57 42.39
Platinum Advantage Fund Government Securities 91 Days TBill (MD 24/03/2022) 8.08% GOI (MD 02/08/2022) 8.15% GOI 2022 (MD 11/06/2022) Corporate Debt 7.17%Reliance Industries Ltd NCD PPD Series-D (MD 08/11/2022) 8.49% NTPC Ltd Bonus NCD Part Redemption MD (25/03/2025) (FV) MMI, Deposits, CBL0 & Others TREP-01 Feb 2022	15.46 55.78 30.77 15.75 9.26 1.83 1.26 0.57 42.39 41.60
Platinum Advantage Fund Government Securities 91 Days TBill (MD 24/03/2022) 8.08% GOI (MD 02/08/2022) 8.15% GOI 2022 (MD 11/06/2022) Corporate Debt 7.17%Reliance Industries Ltd NCD PPD Series-D (MD 08/11/2022) 8.49% NTPC Ltd Bonus NCD Part Redemption MD (25/03/2025) (FV) MMI, Deposits, CBLO & Others TREP-01 Feb 2022 Cash & Cash Equivalent <u>Titanium 1 Fund</u>	15.46 55.78 30.77 15.75 9.26 1.83 1.26 0.57 42.39 41.60 0.79
Platinum Advantage Fund Government Securities 91 Days TBill (MD 24/03/2022) 8.08% GOI (MD 02/08/2022) 8.15% GOI 2022 (MD 11/06/2022) Corporate Debt 7.17%Reliance Industries Ltd NCD PPD Series-D (MD 08/11/2022) 8.49% NTPC Ltd Bonus NCD Part Redemption MD (25/03/2025) (FV) MMI, Deposits, CBL0 & Others TREP-01 Feb 2022 Cash & Cash Equivalent Titanium 1 Fund MMI, Deposits, CBL0 & Others	15.46 55.78 30.77 15.75 9.26 1.83 1.26 0.57 42.39 41.60 0.79
Platinum Advantage Fund Government Securities 91 Days TBill (MD 24/03/2022) 8.08% GOI (MD 02/08/2022) 8.15% GOI 2022 (MD 11/06/2022) Corporate Debt 7.17%Reliance Industries Ltd NCD PPD Series-D (MD 08/11/2022) 8.49% NTPC Ltd Bonus NCD Part Redemption MD (25/03/2025) (FV) MMI, Deposits, CBL0 & Others TREP-01 Feb 2022 Cash & Cash Equivalent Titanium 1 Fund MMI, Deposits, CBL0 & Others Cash & Cash Equivalent	15.46 55.78 30.77 15.75 9.26 1.83 1.26 0.57 42.39 41.60 0.79
Platinum Advantage Fund Government Securities 91 Days TBill (MD 24/03/2022) 8.08% GOI (MD 02/08/2022) 8.15% GOI 2022 (MD 11/06/2022) Corporate Debt 7.17%Reliance Industries Ltd NCD PPD Series-D (MD 08/11/2022) 8.49% NTPC Ltd Bonus NCD Part Redemption MD (25/03/2025) (FV) MMI, Deposits, CBL0 & Others TREP-01 Feb 2022 Cash & Cash Equivalent Titanium 1 Fund MMI, Deposits, CBL0 & Others	15.46 55.78 30.77 15.75 9.26 1.83 1.26 0.57 42.39 41.60 0.79
Platinum Advantage Fund Government Securities 91 Days TBill (MD 24/03/2022) 8.08% GOI (MD 02/08/2022) 8.15% GOI 2022 (MD 11/06/2022) Corporate Debt 7.17%Reliance Industries Ltd NCD PPD Series-D (MD 08/11/2022) 8.49% NTPC Ltd Bonus NCD Part Redemption MD (25/03/2025) (FV) MMI, Deposits, CBL0 & Others TREP-01 Feb 2022 Cash & Cash Equivalent MMI, Deposits, CBL0 & Others Titanium 1 Fund MMI, Deposits, CBL0 & Others Cash & Cash Equivalent	15.46 55.78 30.77 15.75 9.26 1.83 1.26 0.57 42.39 41.60 0.79
Platinum Advantage Fund Government Securities 91 Days TBill (MD 24/03/2022) 8.08% GOI (MD 02/08/2022) 8.15% GOI 2022 (MD 11/06/2022) Corporate Debt 7.17%Reliance Industries Ltd NCD PPD Series-D (MD 08/11/2022) 8.49% NTPC Ltd Bonus NCD Part Redemption MD (25/03/2025) (FV) MMI, Deposits, CBL0 & Others TIREP-01 Feb 2022 Cash & Cash Equivalent MMI, Deposits, CBL0 & Others Titanium 1 Fund MMI, Deposits, CBL0 & Others Cash & Cash Equivalent Corporate Debt Corporate Debt 8.49% NTPC Ltd Bonus NCD Part Redemption MD	15.46 55.78 30.77 15.75 9.26 1.83 1.26 0.57 42.39 41.60 0.79 41.60 0.79 100.00
Platinum Advantage Fund Government Securities 91 Days TBill (MD 24/03/2022) 8.08% GOI (MD 02/08/2022) 8.15% GOI 2022 (MD 11/06/2022) Corporate Debt 7.17%Reliance Industries Ltd NCD PPD Series-D (MD 08/11/2022) AMMI, Deposits, CBL0 & Others TREP-01 Feb 2022 Cash & Cash Equivalent Titanium 1 Fund MMI, Deposits, CBL0 & Others Titanium 1 Fund MMI, Deposits, CBL0 & Others Cash & Cash Equivalent Deposits, CBL0 & Others Cash & Cash Equivalent	15.46 55.78 30.77 15.75 9.26 1.83 1.26 0.57 42.39 41.60 0.79 100.00
Platinum Advantage Fund Government Securities 91 Days TBill (MD 24/03/2022) 8.08% GOI (MD 02/08/2022) 8.15% GOI 2022 (MD 11/06/2022) Corporate Debt 7.17%Reliance Industries Ltd NCD PPD Series-D (MD 08/11/2022) 8.49% NTPC Ltd Bonus NCD Part Redemption MD (25/03/2025) (FV) MMI, Deposits, CBL0 & Others TIREP-01 Feb 2022 Cash & Cash Equivalent MMI, Deposits, CBL0 & Others Titanium 1 Fund MMI, Deposits, CBL0 & Others Cash & Cash Equivalent Corporate Debt Corporate Debt 8.49% NTPC Ltd Bonus NCD Part Redemption MD	15.46 55.78 30.77 15.75 9.26 1.83 1.26 0.57 42.39 41.60 0.79 41.60 0.79 100.00
Platinum Advantage Fund Government Securities 91 Days TBill (MD 24/03/2022) 8.08% GOI (MD 02/08/2022) 8.15% GOI 2022 (MD 11/06/2022) Corporate Debt 7.17%Reliance Industries Ltd NCD PPD Series-D (MD 08/11/2022) 8.49% NTPC Ltd Bonus NCD Part Redemption MD (25/03/2025) (FV) MMI, Deposits, CBL0 & Others TIREP-01 Feb 2022 Cash & Cash Equivalent MMI, Deposits, CBL0 & Others TREP-01 Feb 2022 Cash & Cash Equivalent MMI, Deposits, CBL0 & Others TREP-01 Feb 2022 Cash & Cash Equivalent Foresight Fund - SP Corporate Debt 8.49% NTPC Ltd Bonus NCD Part Redemption MD (25/03/2025) (FV)	15.46 55.78 30.77 15.75 9.26 1.83 1.26 0.57 42.39 41.60 0.79 100.00 100.00 0.59 0.59
Platinum Advantage Fund Government Securities 91 Days TBill (MD 24/03/2022) 8.08% GOI (MD 02/08/2022) 8.15% GOI 2022 (MD 11/06/2022) State St	15.46 55.78 30.77 15.75 9.26 1.83 1.26 0.57 42.39 41.60 0.79 100.00 100.00 0.59 0.59 9.59 9.59
Platinum Advantage Fund Government Securities 91 Days TBill (MD 24/03/2022) 8.08% GOI (MD 02/08/2022) 8.15% GOI 2022 (MD 11/06/2022) 8.15% GOI 2022 (MD 11/06/2022) Corporate Debt 7.17%Reliance Industries Ltd NCD PPD Series-D (MD 08/11/2022) 8.49% NTPC Ltd Bonus NCD Part Redemption MD (25/03/2025) (FV) MMI, Deposits, CBL0 & Others TIREP-01 Feb 2022 Cash & Cash Equivalent MMI, Deposits, CBL0 & Others TREP-01 Feb 2022 Cash & Cash Equivalent Corporate Debt AVMI, Deposits, CBL0 & Others Corporate Debt 8.49% NTPC Ltd Bonus NCD Part Redemption MD (25/03/2025) (FV) MMI, Deposits, CBL0 & Others REP-01 Feb 2022 Cash & Cash Equivalent TREP-01 Feb 2022 Cash & Cash Equivalent	15.46 55.78 30.77 15.75 9.26 1.83 1.26 0.57 42.39 41.60 0.79 100.00 100.00 0.59 0.59 99.41 99.30
Platinum Advantage Fund Government Securities 91 Days TBill (MD 24/03/2022) 8.08% GOI (MD 02/08/2022) 8.15% GOI 2022 (MD 11/06/2022) Corporate Debt 7.17%Reliance Industries Ltd NCD PPD Series-D (MD 08/11/2022) 8.49% NTPC Ltd Bonus NCD Part Redemption MD (25/03/2025) (FV) MMI, Deposits, CBL0 & Others TREP-01 Feb 2022 Cash & Cash Equivalent Titanium 1 Fund MMI, Deposits, CBL0 & Others Cash & Cash Equivalent Corporate Debt 8.49% NTPC Ltd Bonus NCD Part Redemption MD (25/03/2025) (FV) MMI, Deposits, CBL0 & Others Cash & Cash Equivalent Base Cash Equivalent <tr< td=""><td>15.46 55.78 30.77 15.75 9.26 1.83 1.26 0.57 42.39 41.60 0.79 100.00 100.00 0.59 0.59 99.41 99.30</td></tr<>	15.46 55.78 30.77 15.75 9.26 1.83 1.26 0.57 42.39 41.60 0.79 100.00 100.00 0.59 0.59 99.41 99.30
Platinum Advantage Fund Government Securities 91 Days TBill (MD 24/03/2022) 8.08% GOI (MD 02/08/2022) 8.15% GOI 2022 (MD 11/06/2022) Corporate Debt 7.17%Reliance Industries Ltd NCD PPD Series-D (MD 08/11/2022) 8.49% NTPC Ltd Bonus NCD Part Redemption MD (25/03/2025) (FV) MMI, Deposits, CBL0 & Others TITEP-01 Feb 2022 Cash & Cash Equivalent MMI, Deposits, CBL0 & Others TREP-01 Feb 2022 Cash & Cash Equivalent MMI, Deposits, CBL0 & Others Corporate Debt 8.49% NTPC Ltd Bonus NCD Part Redemption MD (25/03/2025) (FV) MMI, Deposits, CBL0 & Others TREP-01 Feb 2022 Cash & Cash Equivalent MMI, Deposits, CBL0 & Others TREP-01 Feb 2022 Cash & Cash Equivalent	15.46 30.77 15.75 9.26 1.83 1.26 0.57 42.39 41.60 0.79 100.00 100.00 0.59 99.41 99.30 0.11
Platinum Advantage Fund Government Securities 91 Days TBill (MD 24/03/2022) 8.08% GOI (MD 02/08/2022) 8.15% GOI 2022 (MD 11/06/2022) Corporate Debt 7.17%Reliance Industries Ltd NCD PPD Series-D (MD 08/11/2022) 8.49% NTPC Ltd Bonus NCD Part Redemption MD (25/03/2025) (FV) MMI, Deposits, CBL0 & Others TIREP-01 Feb 2022 Cash & Cash Equivalent Corporate Debt MMI, Deposits, CBL0 & Others TREP-01 Feb 2022 Cash & Cash Equivalent Corporate Debt AMMI, Deposits, CBL0 & Others MMI, Deposits, CBL0 & Others Corporate Debt 8.49% NTPC Ltd Bonus NCD Part Redemption MD (25/03/2025) (FV) MMI, Deposits, CBL0 & Others TREP-01 Feb 2022 Cash & Cash Equivalent	15.46 55.78 30.77 15.75 9.26 1.83 1.26 0.57 42.39 41.60 0.79 100.00 100.00 0.59 0.59 99.41 99.30

42

8.51% State Developement -Maharashtra 2026	3.42
(MD 09/03/2026) 8.20% GOI (MD 15/02/2022)	2.74
5.09% GOI (MD 13/04/2022)	2.53
6.65% Fertiliser GOI Bond 2023 (MD 29/01/2023)	1.67
0% STRIPS GOI 2061(MD 22/02/2022)	1.28
0% STRIPS GOI 2061 (MD 22/08/2022)	1.25
364 Days TBill (MD 25/08/2022) 0% STRIPS GOI 2033(MD 10/05/2022)	1.24
0% STRIPS GOI 2033(MD 10/05/2022) 0% STRIPS GOI 2033(MD 10/11/2022)	1.03
0% STRIPS GOI 2033(MD 10/05/2023)	0.98
0% STRIPS GOI 2033(MD 10/11/2023)	0.95
0% STRIPS GOI 2036(MD 07/06/2022)	0.93
0% STRIPS GOI 2033(MD 10/05/2024)	0.93
0% STRIPS GOI 2033(MD 10/11/2024)	0.90
0% STRIPS GOI 2036(MD 07/06/2023) 0% STRIPS GOI 2036(MD 07/12/2023)	0.89
0% STRIPS GOI 2036(MD 07/06/2024)	0.84
0% STRIPS GOI 2036(MD 07/12/2024)	0.81
0% STRIPS GOI 2040(MD 02/07/2022)	0.67
0% STRIPS GOI 2040(MD 02/01/2023)	0.65
0% STRIPS GOI 2040(MD 02/07/2023)	0.64
0% STRIPS GOI 2061(MD 22/02/2023) 0% STRIPS GOI 2040(MD 02/07/2024)	0.61
0% STRIPS GOI 2040(MD 02/01/2025)	0.58
0% STRIPS GOI 2040(MD 02/07/2025)	0.56
0% STRIPS GOI 2041Md 12/06/2022	0.55
0% STRIPS GOI 2041Md 12/12/2022	0.54
0% STRIPS GOI 2041 (MD 12/06/2023) 0% STRIPS GOI 2041 (MD 12/12/2023)	0.52
0% STRIPS GOI 2041 (MD 12/12/2023)	0.31
0% STRIPS GOI 2041 (MD 12/12/2024)	0.48
8.20% GOI Oil Spl Bond 2023 (MD - 10/11/2023)	0.30
8.13% GOI (MD 21/09/2022)	0.18
8.08% GOI (MD 02/08/2022)	0.13
8.15% GOI FCI Sb Bonds (MD 16/10/2022) 0% STRIPS GOI 2061(MD 22/02/2026)	0.13
8.83% GOI 2023 (MD 25/11/2023)	0.05
0% STRIPS GOI 2040(MD 02/01/2024)	0.05
7.16% GOI 2023 (MD 20/05/2023)	0.001
364 Days TBill (MD 10/02/2022)	0.000
Corporate Debt	
Corporate Debt 6.60% Rural Electrification Corpn. Ltd. NCD	0.000
Corporate Debt 6.60% Rural Electrification Corpn. Ltd. NCD (MD 21/03/2022)	0.000 39.25 4.43
Corporate Debt 6.60% Rural Electrification Corpn. Ltd. NCD (MD 21/03/2022) 6.98% NABARD NCD SR 20G (MD 19/09/2022)	0.000
Corporate Debt 6.60% Rural Electrification Corpn. Ltd. NCD (MD 21/03/2022) 6.98% NABARD NCD SR 20G (MD 19/09/2022) 9.75% Larsen & Toubro Ltd NCD (MD 11/04/2022)	0.000 39.25 4.43
Corporate Debt 6.60% Rural Electrification Corpn. Ltd. NCD (MD 21/03/2022) 6.98% NABARD NCD SR 20G (MD 19/09/2022)	0.000 39.25 4.43 3.19
Corporate Debt 6.60% Rural Electrification Corpn. Ltd. NCD (MD 21/03/2022) 6.98% NABARD NCD SR 20G (MD 19/09/2022) 9.75% Larsen & Toubro Ltd NCD (MD 11/04/2022) Stepup Forrati	0.000 39.25 4.43 3.19 3.18 2.67
Corporate Debt 6.60% Rural Electrification Corpn. Ltd. NCD (MD 21/03/2022) 6.98% NABARD NCD SR 20G (MD 19/09/2022) 9.75% Larsen & Toubro Ltd NCD (MD 11/04/2022) Stepup Forrati 7.00% HDFC Ltd NCD (MD 19/05/22) Series X-004	0.000 39.25 4.43 3.19 3.18
Corporate Debt 6.60% Rural Electrification Corpn. Ltd. NCD (MD 21/03/2022) 6.98% NABARD NCD SR 20G (MD 19/09/2022) 9.75% Larsen & Toubro Ltd NCD (MD 11/04/2022) Stepup Forrati 7.00% HDFC Ltd NCD (MD 19/05/22) Series X-004 9.02% Rural Electrification Corpn. Ltd. NCD (MD 19/11/2022) 9.15% Export Import Bank Of India NCD (MD 05/09/2022)	0.000 39.25 4.43 3.19 3.18 2.67 1.56 1.38
Corporate Debt 6.60% Rural Electrification Corpn. Ltd. NCD (MD 21/03/2022) 6.98% NABARD NCD SR 20G (MD 19/09/2022) 9.75% Larsen & Toubro Ltd NCD (MD 11/04/2022) Stepup Forrati 7.00% HDFC Ltd NCD (MD 19/05/22) Series X-004 9.02% Rural Electrification Corpn. Ltd. NCD (MD 19/11/2022) 9.15% Export Import Bank Of India NCD (MD 05/09/2022) 9.30% L&T Infra Debt Fund. NCD Opt:2 (MD 26/06/2024)	0.000 39.25 4.43 3.19 3.18 2.67 1.56 1.38 1.36
Corporate Debt 6.60% Rural Electrification Corpn. Ltd. NCD (MD 21/03/2022) 6.98% NABARD NCD SR 20G (MD 19/09/2022) 9.75% Larsen & Toubro Ltd NCD (MD 11/04/2022) Stepup Forrati 7.00% HDFC Ltd NCD (MD 19/05/22) Series X-004 9.02% Rural Electrification Corpn. Ltd. NCD (MD 19/11/2022) 9.15% Export Import Bank Of India NCD (MD 05/09/2022) 9.30% L&T Infra Debt Fund. NCD Opt:2 (MD 26/06/2024) 7.89% Can Fin Homes Ltd. NCD Md (18/05/2022) Series 6	0.000 39.25 4.43 3.19 3.18 2.67 1.56 1.38 1.36 1.35
Corporate Debt 6.60% Rural Electrification Corpn. Ltd. NCD (MD 21/03/2022) 6.98% NABARD NCD SR 20G (MD 19/09/2022) 9.75% Larsen & Toubro Ltd NCD (MD 11/04/2022) Stepup Forrati 7.00% HDFC Ltd NCD (MD 19/05/22) Series X-004 9.02% Rural Electrification Corpn. Ltd. NCD (MD 19/11/2022) 9.15% Export Import Bank Of India NCD (MD 05/09/2022) 9.30% L&T Infra Debt Fund. NCD Opt.2 (MD 26/06/2024) 7.89% Can Fin Homes Ltd. NCD Md (18/05/2022) Series 6 9.15% Axis Bank NCD (MD 31/12/2022)	0.000 39.25 4.43 3.19 3.18 2.67 1.56 1.38 1.36 1.35 1.31
Corporate Debt 6.60% Rural Electrification Corpn. Ltd. NCD (MD 21/03/2022) 6.98% NABARD NCD SR 20G (MD 19/09/2022) 9.75% Larsen & Toubro Ltd NCD (MD 11/04/2022) Stepup Forrati 7.00% HDFC Ltd NCD (MD 19/05/22) Series X-004 9.02% Rural Electrification Corpn. Ltd. NCD (MD 19/11/2022) 9.15% Export Import Bank Of India NCD (MD 05/09/2022) 9.30% L&T Infra Debt Fund. NCD Opt:2 (MD 26/06/2024) 7.89% Can Fin Homes Ltd. NCD Md (18/05/2022) Series 6	0.000 39.25 4.43 3.19 3.18 2.67 1.56 1.38 1.36 1.35 1.31 1.29
Corporate Debt 6.60% Rural Electrification Corpn. Ltd. NCD (MD 21/03/2022) 6.98% NABARD NCD SR 20G (MD 19/09/2022) 9.75% Larsen & Toubro Ltd NCD (MD 11/04/2022) Stepup Forrati 7.00% HDFC Ltd NCD (MD 19/05/22) Series X-004 9.02% Rural Electrification Corpn. Ltd. NCD (MD 19/11/2022) 9.15% Export Import Bank Of India NCD (MD 05/09/2022) 9.30% LXT Infra Debt Fund. NCD Opt:2 (MD 26/06/2024) 7.89% Can Fin Homes Ltd. NCD Md (18/05/2022) Series 6 9.15% Axis Bank NCD (MD 31/12/2022) 9.30% LIC Housing Finance Ltd NCD (MD 14/09/2022)	0.000 39.25 4.43 3.19 3.18 2.67 1.56 1.38 1.36 1.35 1.31
Corporate Debt 6.60% Rural Electrification Corpn. Ltd. NCD (MD 21/03/2022) 6.98% NABARD NCD SR 20G (MD 19/09/2022) 9.75% Larsen & Toubro Ltd NCD (MD 11/04/2022) Stepup Forati 7.00% HDFC Ltd NCD (MD 19/05/22) Series X-004 9.02% Rural Electrification Corpn. Ltd. NCD (MD 19/11/2022) 9.15% Export Import Bank Of India NCD (MD 05/09/2022) 9.30% L&T Infra Debt Fund NCD Opt:2 (MD 26/06/2024) 7.89% Can Fin Homes Ltd. NCD Md (18/05/2022) Series 6 9.15% Axis Bank NCD (MD 31/12/2022) 9.30% LIC Housing Finance Ltd NCD (MD 14/09/2022) 8.10% Sundaram Home Finance Ltd NCD (MD 05/12/2022) 8.05% HDFC Ltd NCD (M 20/06/2022)	0.000 39.25 4.43 3.19 3.18 2.67 1.56 1.38 1.36 1.35 1.31 1.29
Corporate Debt 6.60% Rural Electrification Corpn. Ltd. NCD (MD 21/03/2022) 6.98% NABARD NCD SR 20G (MD 19/09/2022) 9.75% Larsen & Toubro Ltd NCD (MD 11/04/2022) Stepup Forrati 7.00% HDFC Ltd NCD (MD 19/05/22) Series X-004 9.02% Rural Electrification Corpn. Ltd. NCD (MD 19/11/2022) 9.15% Export Import Bank Of India NCD (MD 05/09/2022) 9.30% L&T Infra Debt Fund NCD Opt:2 (MD 26/06/2024) 7.89% Can Fin Homes Ltd. NCD Md (18/05/2022) Series 6 9.15% Axis Bank NCD (MD 31/12/2022) 9.30% LIC Housing Finance Ltd NCD (MD 14/09/2022) 8.10% Sundaram Home Finance Ltd NCD (MD 05/12/2022) 8.05% HDFC Ltd NCD (Md 20/06/2022) 7.09% Rural Electrification Corpn. Ltd. NCD	0.000 39.25 4.43 3.19 3.18 2.67 1.56 1.38 1.36 1.35 1.31 1.29 1.29 1.28
Corporate Debt 6.60% Rural Electrification Corpn. Ltd. NCD (MD 21/03/2022) 6.98% NABARD NCD SR 20G (MD 19/09/2022) 9.75% Larsen & Toubro Ltd NCD (MD 11/04/2022) Stepup Forrati 7.00% HDFC Ltd NCD (MD 19/05/22) Series X-004 9.02% Rural Electrification Corpn. Ltd. NCD (MD 19/11/2022) 9.15% Export Import Bank Of India NCD (MD 05/09/2022) 9.30% L&T Infra Debt Fund. NCD Opt.2 (MD 26/06/2024) 7.89% Can Fin Homes Ltd. NCD Md (18/05/2022) Series 6 9.15% Axis Bank NCD (MD 31/12/2022) 9.30% LIC Housing Finance Ltd NCD (MD 14/09/2022) 8.10% Sundaram Home Finance Ltd NCD (MD 05/12/2022) 8.05% HDFC Ltd NCD (Md 20/06/2022) 7.09% Rural Electrification Corpn. Ltd. NCD (MD 13/12/2022)	0.000 39.25 4.43 3.19 3.18 2.67 1.56 1.38 1.36 1.35 1.31 1.29 1.29 1.29 1.28 1.15
Corporate Debt 6.60% Rural Electrification Corpn. Ltd. NCD (MD 21/03/2022) 6.98% NABARD NCD SR 20G (MD 19/09/2022) 9.75% Larsen & Toubro Ltd NCD (MD 11/04/2022) Stepup Forrati 7.00% HDFC Ltd NCD (MD 19/05/22) Series X-004 9.02% Rural Electrification Corpn. Ltd. NCD (MD 19/11/2022) 9.15% Export Import Bank Of India NCD (MD 05/09/2022) 9.30% L&T Infra Debt Fund. NCD Opt.2 (MD 26/06/2024) 7.89% Can Fin Homes Ltd. NCD Md (18/05/2022) Series 6 9.15% Axis Bank NCD (MD 31/12/2022) 9.30% LIC Housing Finance Ltd NCD (MD 14/09/2022) 8.10% Sundaram Home Finance Ltd NCD (MD 05/12/2022) 8.05% HDFC Ltd NCD (Md 20/06/2022) 7.09% Rural Electrification Corpn. Ltd. NCD (MD 13/12/2022) 5.45% NTPC Ltd NCD (MD 15/10/2025)	0.000 39.25 4.43 3.19 3.18 2.67 1.56 1.38 1.36 1.35 1.31 1.29 1.29 1.29 1.28 1.15 0.98
Corporate Debt 6.60% Rural Electrification Corpn. Ltd. NCD (MD 21/03/2022) 6.98% NABARD NCD SR 20G (MD 19/09/2022) 9.75% Larsen & Toubro Ltd NCD (MD 11/04/2022) Stepup Forrati 7.00% HDFC Ltd NCD (MD 19/05/22) Series X-004 9.02% Rural Electrification Corpn. Ltd. NCD (MD 19/11/2022) 9.15% Export Import Bank Of India NCD (MD 05/09/2022) 9.30% L&T Infra Debt Fund. NCD Opt.2 (MD 26/06/2024) 7.89% Can Fin Homes Ltd. NCD Md (18/05/2022) Series 6 9.15% Axis Bank NCD (MD 31/12/2022) 9.30% L&T Infra Debt Fund. NCD Opt.2 (MD 14/09/2022) 8.10% Sundaram Home Finance Ltd NCD (MD 14/09/2022) 8.10% Sundaram Home Finance Ltd NCD (MD 15/12/2022) 8.05% HDFC Ltd NCD (Md 20/06/2022) 7.09% Rural Electrification Corpn. Ltd. NCD (MD 13/12/2022) 5.45% NTPC Ltd NCD (MD 15/10/2025) 7.35% BPCL Ltd NCD (MD 10/03/2022)	0.000 39.25 4.43 3.19 3.18 2.67 1.56 1.38 1.36 1.35 1.31 1.29 1.29 1.28 1.15 0.98 0.97
Corporate Debt 6.60% Rural Electrification Corpn. Ltd. NCD (MD 21/03/2022) 6.98% NABARD NCD SR 20G (MD 19/09/2022) 9.75% Larsen & Toubro Ltd NCD (MD 11/04/2022) Stepup Forrati 7.00% HDFC Ltd NCD (MD 19/05/22) Series X-004 9.02% Rural Electrification Corpn. Ltd. NCD (MD 19/11/2022) 9.15% Export Import Bank Of India NCD (MD 05/09/2022) 9.30% LaT Infra Debt Fund. NCD Opt:2 (MD 26/06/2024) 7.89% Can Fin Homes Ltd. NCD Md (18/05/2022) Series 6 9.15% Axis Bank NCD (MD 31/12/2022) 9.30% LIC Housing Finance Ltd NCD (MD 14/09/2022) 8.10% Sundaram Home Finance Ltd NCD (MD 05/12/2022) 8.05% HDFC Ltd NCD (Md 20/06/2022) 7.09% Rural Electrification Corpn. Ltd. NCD (MD 13/12/2022) 5.45% NTPC Ltd NCD (MD 15/10/2025) 7.35% BPCL Ltd NCD (MD 10/03/2022) 5.05% Indian Oil Corpn. Ltd. NCD (MD 25/11/2022)	0.000 39.25 4.43 3.19 3.18 2.67 1.56 1.38 1.36 1.35 1.31 1.29 1.29 1.29 1.28 1.15 0.98 0.97 0.95
Corporate Debt 6.60% Rural Electrification Corpn. Ltd. NCD (MD 21/03/2022) 6.98% NABARD NCD SR 20G (MD 19/09/2022) 9.75% Larsen & Toubro Ltd NCD (MD 11/04/2022) Stepup Forrati 7.00% HDFC Ltd NCD (MD 19/05/22) Series X-004 9.02% Rural Electrification Corpn. Ltd. NCD (MD 19/11/2022) 9.15% Export Import Bank Of India NCD (MD 05/09/2022) 9.30% L&T Infra Debt Fund. NCD Opt.2 (MD 26/06/2024) 7.89% Can Fin Homes Ltd. NCD Md (18/05/2022) Series 6 9.15% Axis Bank NCD (MD 31/12/2022) 9.30% L&T Infra Debt Fund. NCD Opt.2 (MD 14/09/2022) 8.10% Sundaram Home Finance Ltd NCD (MD 14/09/2022) 8.10% Sundaram Home Finance Ltd NCD (MD 15/12/2022) 8.05% HDFC Ltd NCD (Md 20/06/2022) 7.09% Rural Electrification Corpn. Ltd. NCD (MD 13/12/2022) 5.45% NTPC Ltd NCD (MD 15/10/2025) 7.35% BPCL Ltd NCD (MD 10/03/2022)	0.000 39.25 4.43 3.19 3.18 2.67 1.56 1.38 1.36 1.35 1.31 1.29 1.29 1.29 1.28 1.15 0.98 0.97 0.95 0.82
Corporate Debt 6.60% Rural Electrification Corpn. Ltd. NCD (MD 21/03/2022) 6.98% NABARD NCD SR 20G (MD 19/09/2022) 9.75% Larsen & Toubro Ltd NCD (MD 11/04/2022) Stepup Forrati 7.00% HDFC Ltd NCD (MD 19/05/22) Series X-004 9.02% Rural Electrification Corpn. Ltd. NCD (MD 19/11/2022) 9.15% Export Import Bank Of India NCD (MD 05/09/2022) 9.30% LaT Infra Debt Fund NCD Opt:2 (MD 26/06/2024) 7.89% Can Fin Homes Ltd. NCD Md (18/05/2022) Series 6 9.15% Axis Bank NCD (MD 31/12/2022) 9.30% LIC Housing Finance Ltd NCD (MD 14/09/2022) 8.10% Sundaram Home Finance Ltd NCD (MD 05/12/2022) 8.05% HDFC Ltd NCD (Md 20/06/2022) 7.09% Rural Electrification Corpn. Ltd. NCD (MD 13/12/2022) 5.45% NTPC Ltd NCD (MD 15/10/2025) 7.35% BPCL Ltd NCD (MD 15/10/2025) 7.35% BPCL Ltd NCD (MD 10/03/2022) 5.05% Indian Oil Corpn. Ltd. NCD (MD 25/11/2022) 9.24% LIC Housing Finance Ltd NCD (MD 30/09/2024)	0.000 39.25 4.43 3.19 3.18 2.67 1.56 1.38 1.36 1.35 1.31 1.29 1.29 1.29 1.28 1.15 0.98 0.97 0.95
Corporate Debt 6.60% Rural Electrification Corpn. Ltd. NCD (MD 21/03/2022) 6.98% NABARD NCD SR 206 (MD 19/09/2022) 9.75% Larsen & Toubro Ltd NCD (MD 11/04/2022) Stepup Forrati 7.00% HDFC Ltd NCD (MD 19/05/22) Series X-004 9.02% Rural Electrification Corpn. Ltd. NCD (MD 19/11/2022) 9.15% Export Import Bank Of India NCD (MD 05/09/2022) 9.30% L&T Infra Debt Fund. NCD Opt.2 (MD 26/06/2024) 7.89% Can Fin Homes Ltd. NCD Md (18/05/2022) Series 6 9.15% Axis Bank NCD (MD 31/12/2022) 9.30% L&T Infra Debt Fund. NCD Opt.2 (MD 14/09/2022) 8.10% Sundaram Home Finance Ltd NCD (MD 14/09/2022) 8.10% Sundaram Home Finance Ltd NCD (MD 14/09/2022) 8.05% HDFC Ltd NCD (Md 20/06/2022) 7.09% Rural Electrification Corpn. Ltd. NCD (MD 13/12/2022) 5.45% NTPC Ltd NCD (MD 15/10/2025) 7.35% BPCL Ltd NCD (MD 15/10/2022) 9.24% LIC Housing Finance Ltd NCD (MD 25/11/2022) 9.24% LIC Housing Finance Ltd NCD (MD 30/09/2024) 9.35% Rural Electrification Corpn. Ltd. NCD (MD 15/06/2022) 9.25% Power Grid Corporation NCD (MD 26/12/2022)	0.000 39.25 4.43 3.19 3.18 2.67 1.56 1.38 1.36 1.35 1.31 1.29 1.29 1.29 1.28 1.15 0.98 0.97 0.95 0.82
Corporate Debt 6.60% Rural Electrification Corpn. Ltd. NCD (MD 21/03/2022) 6.98% NABARD NCD SR 20G (MD 19/09/2022) 9.75% Larsen & Toubro Ltd NCD (MD 11/04/2022) Stepup Forrati 7.00% HDFC Ltd NCD (MD 19/05/22) Series X-004 9.02% Rural Electrification Corpn. Ltd. NCD (MD 19/11/2022) 9.15% Export Import Bank Of India NCD (MD 05/09/2022) 9.30% L&T Infra Debt Fund. NCD Opt.2 (MD 26/06/2024) 7.89% Can Fin Hornes Ltd. NCD Md (18/05/2022) Series 6 9.15% Axis Bank NCD (MD 31/12/2022) 9.30% L&T Infra Debt Fund. NCD Opt.2 (MD 14/09/2022) 8.10% Sundaram Home Finance Ltd NCD (MD 14/09/2022) 8.10% Sundaram Home Finance Ltd NCD (MD 14/09/2022) 8.05% HDFC Ltd NCD (Md 20/06/2022) 7.09% Rural Electrification Corpn. Ltd. NCD (MD 15/12/2022) 5.45% NTPC Ltd NCD (MD 15/10/2025) 7.35% BPCL Ltd NCD (MD 10/03/2022) 5.45% INFC Ltd NCD (MD 10/03/2022) 5.45% ILCH Auxing Finance Ltd NCD (MD 30/09/2024) 9.35% Rural Electrification Corpn. Ltd. NCD (MD 30/09/2024) 9.35% Rural Electrification Corpn. Ltd. NCD (MD 15/06/2022) 9.25% Power Grid Corporation NCD (MD 26/12/2022) 9.35% Rural Electrification Cor	0.000 39.25 4.43 3.19 3.18 2.67 1.56 1.38 1.36 1.35 1.31 1.29 1.29 1.29 1.29 1.28 1.15 0.98 0.97 0.95 0.82 0.72
Corporate Debt 6.60% Rural Electrification Corpn. Ltd. NCD (MD 21/03/2022) 6.98% NABARD NCD SR 20G (MD 19/09/2022) 9.75% Larsen & Toubro Ltd NCD (MD 11/04/2022) Stepup Forrati 7.00% HDFC Ltd NCD (MD 19/05/22) Series X-004 9.02% Rural Electrification Corpn. Ltd. NCD (MD 19/11/2022) 9.15% Export Import Bank Of India NCD (MD 05/09/2022) 9.30% L&T Infra Debt Fund. NCD Opt.2 (MD 26/06/2024) 7.89% Can Fin Homes Ltd. NCD Md (18/05/2022) Series 6 9.15% Axis Bank NCD (MD 31/12/2022) 9.30% L&T Infra Debt Fund. NCD Opt.2 (MD 14/09/2022) 8.10% Sundaram Home Finance Ltd NCD (MD 14/09/2022) 8.10% Sundaram Home Finance Ltd NCD (MD 14/09/2022) 8.05% HDFC Ltd NCD (Md 20/06/2022) 7.09% Rural Electrification Corpn. Ltd. NCD (MD 13/12/2022) 9.45% NTPC Ltd NCD (MD 15/10/2025) 7.35% BPCL Ltd NCD (MD 15/10/2025) 7.35% BPCL Ltd NCD (MD 10/03/2022) 9.26% Indian Oil Corpn. Ltd. NCD (MD 25/11/2022) 9.24% LIC Housing Finance Ltd NCD (MD 30/09/2024) 9.35% Rural Electrification Corpn. Ltd. NCD (MD 15/06/2022) 9.25% Power Grid Corporation NCD (MD 26/12/2022) 9.10 L&T Shipbuilding Limited SR I Call 25/	0.000 39.25 4.43 3.19 3.18 2.67 1.56 1.38 1.36 1.35 1.31 1.29 1.29 1.29 1.28 1.15 0.98 0.97 0.95 0.82 0.72 0.65
Corporate Debt 6.60% Rural Electrification Corpn. Ltd. NCD (MD 21/03/2022) 6.98% NABARD NCD SR 20G (MD 19/09/2022) 9.75% Larsen & Toubro Ltd NCD (MD 11/04/2022) Stepup Forrati 7.00% HDFC Ltd NCD (MD 19/05/22) Series X-004 9.02% Rural Electrification Corpn. Ltd. NCD (MD 19/11/2022) 9.15% Export Import Bank Of India NCD (MD 05/09/2022) 9.30% L&T Infra Debt Fund. NCD Opt:2 (MD 26/06/2024) 7.89% Can Fin Homes Ltd. NCD Md (18/05/2022) Series 6 9.15% Axis Bank NCD (MD 31/12/2022) 9.30% LIC Housing Finance Ltd NCD (MD 14/09/2022) 8.10% Sundaram Home Finance Ltd NCD (MD 14/09/2022) 8.05% HDFC Ltd NCD (Md 20/06/2022) 7.09% Rural Electrification Corpn. Ltd. NCD (MD 05/12/2022) 9.45% NDFC Ltd NCD (MD 15/10/2025) 7.35% BPCL Ltd NCD (MD 15/10/2025) 7.35% BPCL Ltd NCD (MD 15/10/2025) 7.35% Rural Electrification Corpn. Ltd. NCD (MD 15/06/2022) 9.24% LIC Housing Finance Ltd NCD (MD 25/11/2022) 9.24% Power Grid Corporation NCD (MD 26/12/2022) 9.25% Power Grid Corporation NCD (MD 26/12/2022) 9.25% Power Grid Corpo. 0f India Ltd. NCD (MD 15/10/2 8.85% Power Grid Corpn. 0f India Ltd. NCD (MD 19/10/2022)	0.000 39.25 4.43 3.19 3.18 2.67 1.56 1.38 1.36 1.35 1.31 1.29 1.29 1.29 1.29 1.29 1.28 0.97 0.95 0.82 0.72 0.65 0.65 0.65
Corporate Debt 6.60% Rural Electrification Corpn. Ltd. NCD (MD 21/03/2022) 6.98% NABARD NCD SR 206 (MD 19/09/2022) 9.75% Larsen & Toubro Ltd NCD (MD 11/04/2022) Stepup Forrati 7.00% HDFC Ltd NCD (MD 19/05/22) Series X-004 9.02% Rural Electrification Corpn. Ltd. NCD (MD 19/11/2022) 9.15% Export Import Bank Of India NCD (MD 05/09/2022) 9.30% L&T Infra Debt Fund. NCD Opt.2 (MD 26/06/2024) 7.89% Can Fin Homes Ltd. NCD Md (18/05/2022) Series 6 9.15% Axis Bank NCD (MD 31/12/2022) 9.30% L&T Infra Debt Fund. NCD Opt.2 (MD 14/09/2022) 8.10% Sundaram Home Finance Ltd NCD (MD 14/09/2022) 8.10% Sundaram Home Finance Ltd NCD (MD 14/09/2022) 8.05% HDFC Ltd NCD (Md 20/06/2022) 7.09% Rural Electrification Corpn. Ltd. NCD (MD 05/12/2022) 8.05% INFC Ltd NCD (MD 15/10/2025) 7.35% BPCL Ltd NCD (MD 15/10/2025) 7.35% BPCL Ltd NCD (MD 15/10/2025) 7.35% Rural Electrification Corpn. Ltd. NCD (MD 15/06/2022) 9.24% LIC Housing Finance Ltd NCD (MD 25/11/2022) 9.25% Power Grid Corporation NCD (MD 26/12/2022) 9.10 L&T Shipbuilding Limited SR I Call 25/10/22 9.25% P	0.000 39.25 4.43 3.19 3.18 2.67 1.56 1.38 1.36 1.35 1.31 1.29 1.29 1.29 1.29 1.29 1.28 1.15 0.98 0.97 0.95 0.82 0.72 0.65 0.65 0.65 0.65 0.64
Corporate Debt 6.60% Rural Electrification Corpn. Ltd. NCD (MD 21/03/2022) 6.98% NABARD NCD SR 20G (MD 19/09/2022) 9.75% Larsen & Toubro Ltd NCD (MD 11/04/2022) Stepup Forrati 7.00% HDFC Ltd NCD (MD 19/05/22) Series X-004 9.02% Rural Electrification Corpn. Ltd. NCD (MD 19/11/2022) 9.15% Export Import Bank Of India NCD (MD 05/09/2022) 9.30% L&T Infra Debt Fund. NCD Opt.2 (MD 26/06/2024) 7.89% Can Fin Homes Ltd. NCD Md (18/05/2022) Series 6 9.15% Axis Bank NCD (MD 31/12/2022) 9.30% LIC Housing Finance Ltd NCD (MD 14/09/2022) 8.10% Sundaram Home Finance Ltd NCD (MD 05/12/2022) 8.05% HDFC Ltd NCD (Md 20/06/2022) 7.09% Rural Electrification Corpn. Ltd. NCD (MD 05/12/2022) 5.45% NTPC Ltd NCD (MD 15/10/2025) 7.35% BPCL Ltd NCD (MD 15/10/2022) 9.24% LIC Housing Finance Ltd NCD (MD 25/11/2022) 9.25% Power Grid Corpnation Corpn. Ltd. NCD (MD 15/06/2022) 9.25% Power Grid Corporation NCD (MD 26/12/2022) 9.10 L&T Shipbuilding Limited SR I Call 25/10/22 9.25% Power Grid Corpn. Of India Ltd. NCD (MD 15/01/2022) 9.4	0.000 39.25 4.43 3.19 3.18 2.67 1.56 1.38 1.36 1.35 1.31 1.29 1.29 1.29 1.29 1.29 1.29 1.29 1.29 0.95 0.97 0.95 0.82 0.72 0.65 0.65 0.65 0.64 0.64
Corporate Debt6.60% Rural Electrification Corpn. Ltd. NCD(MD 21/03/2022)6.98% NABARD NCD SR 20G (MD 19/09/2022)9.75% Larsen & Toubro Ltd NCD (MD 11/04/2022)Stepup Forrati7.00% HDFC Ltd NCD (MD 19/05/22) Series X-0049.02% Rural Electrification Corpn. Ltd. NCD(MD 19/11/2022)9.15% Export Import Bank Of India NCD (MD 05/09/2022)9.30% L&T Infra Debt Fund. NCD 0pt.2 (MD 26/06/2024)7.89% Can Fin Homes Ltd. NCD Md (18/05/2022) Series 69.15% Axis Bank NCD (MD 31/12/2022)9.30% LLC Housing Finance Ltd NCD (MD 14/09/2022)8.10% Sundaram Home Finance Ltd NCD(MD 05/12/2022)8.05% HDFC Ltd NCD (MD 15/10/2025)7.35% BPCL Ltd NCD (MD 15/10/2025)7.35% BPCL Ltd NCD (MD 15/10/2022)9.26% Indian 0il Corpn. Ltd. NCD (MD 25/11/2022)9.25% Power Grid Corporation Corpn. Ltd. NCD(MD 15/06/2022)9.25% Power Grid Corporation NCD (MD 26/12/2022)9.10 L&T Shipbuilding Limited SR I Call 25/10/22(MD 25/10/229.04% Export Import Bank Of India NCD (MD 21/09/2022)9.04% Export Import Bank Of India NCD (MD 13/01/2023)8.50% burer Grid Corporation NCD (MD 21/09/2022)9.04% Export Import Bank Of India NCD (MD 13/01/2023)8.50% LIC Housing Finance Ltd NCD (MD 21/09/2022)7.4450% LIC Housing Finance Ltd NCD (MD 21/09/2022)7.4450% LIC Housing Finance Ltd NCD (MD 20/06/2022)7.33% Power Grid Corporation NCD (MD 20/05/2022) [F]	0.000 39.25 4.43 3.19 3.18 2.67 1.56 1.38 1.36 1.35 1.31 1.29 1.29 1.29 1.29 1.29 1.28 1.15 0.98 0.97 0.95 0.82 0.72 0.65 0.65 0.65 0.65 0.64
Corporate Debt 6.60% Rural Electrification Corpn. Ltd. NCD (MD 21/03/2022) 6.98% NABARD NCD SR 20G (MD 19/09/2022) 9.75% Larsen & Toubro Ltd NCD (MD 11/04/2022) Stepup Forrati 7.00% HDFC Ltd NCD (MD 19/05/22) Series X-004 9.02% Rural Electrification Corpn. Ltd. NCD (MD 19/11/2022) 9.15% Export Import Bank Of India NCD (MD 05/09/2022) 9.30% L&T Infra Debt Fund. NCD Opt.2 (MD 26/06/2024) 7.89% Can Fin Homes Ltd. NCD Md (18/05/2022) Series 6 9.15% Axis Bank NCD (MD 31/12/2022) 9.30% LIC Housing Finance Ltd NCD (MD 14/09/2022) 8.10% Sundaram Home Finance Ltd NCD (MD 05/12/2022) 8.05% HDFC Ltd NCD (Md 20/06/2022) 7.09% Rural Electrification Corpn. Ltd. NCD (MD 05/12/2022) 5.45% NTPC Ltd NCD (MD 15/10/2025) 7.35% BPCL Ltd NCD (MD 15/10/2022) 9.24% LIC Housing Finance Ltd NCD (MD 25/11/2022) 9.25% Power Grid Corpnation Corpn. Ltd. NCD (MD 15/06/2022) 9.25% Power Grid Corporation NCD (MD 26/12/2022) 9.10 L&T Shipbuilding Limited SR I Call 25/10/22 9.25% Power Grid Corpn. Of India Ltd. NCD (MD 15/01/2022) 9.4	0.000 39.25 4.43 3.19 3.18 2.67 1.56 1.38 1.36 1.35 1.31 1.29 1.29 1.29 1.29 1.29 1.29 1.29 1.29 0.95 0.97 0.95 0.82 0.72 0.65 0.65 0.65 0.64 0.64

7.17% Reliance Industries Ltd NCD PPD Series-D	0.38
(MD 08/11/2022)	
6.70% NABARD NCD SR 20H (MD 11/11/2022) 7.10% Power Finance Corporation Ltd NCD	0.38
(MD 08/08/2022)	0.38
8.60% ONGC Petro Additions Limited NCD	0.20
(MD 11/03/2022)	0.38
8.40% Power Grid Corporation NCD (MD 27/05/2023) [E]	0.31
9.50 HDFC Ltd. NCD (MD 04/07/2022)	0.31
Tata Ind Ltd. Zero Coupon (6.69% XIRR) NCD	0.27
(MD 16/01/2026) 7.00% India Infradebt Ltd NCD (MD 12/11/2025)	0.24
9.29% LIC Housing Finance Ltd NCD (MD 12/11/2025)	0.24
9.37% Power Finance Corporation Ltd NCD	
(MD 19/08/2024)	0.19
9.25% LIC Housing Finance Ltd NCD (MD 12/11/2022)	0.17
7.33% LIC Housing Finance Ltd NCD (MD 12/02/2025)	0.13
10.10% Power Grid Corporation NCD (12/06/2022)	0.13
9.00% Export Import Bank Of India NCD (MD 07/02/2022)	0.13
8.49% NTPC Ltd Bonus NCD Part Redemption MD	0.11
(25/03/2025) (FV) 8.49% L&T Infra Debt Fund Ltd NCD (MD 28/01/2025)	0.10
8.88% Export Import Bank Of India NCD (MD 18/10/2022)	0.10
MMI, Deposits, CBLO & Others	14.89
TREP-01 Feb 2022	7.42
Export Import Bank Of India CD (MD 02/08/2022) Nippon India Liquid Fund- Direct Plan Growth	1.85
Plan-Growth Opt	1.26
Kotak Mahindra Bank CD (MD 18/10/2022)	1.16
Federal Bank Ltd CD (MD 13/05/2022)	0.62
Dabur India Limited CP (MD 24/08/2022)	0.62
Cash & Cash Equivalent	1.96
Pension Nourish Fund	
Government Securities	30.14
7.26% GOI (MD 14/01/2029)	8.87
8.28% GOI 2027 (MD 21/09/2027)	8.00
6.19% GOI 2034 (MD 16/09/2034)	4.53
6.67% GOI 2035 (MD 15/12/2035)	3.52
8.30% GOI 2040 (MD 02/07/2040)	2.71
7.59% GOI 2026 (MD 11/01/2026)	2.52
Corporate Debt	51.40
5.75% Sundaram Finance Ltd. NCD (MD 07/05/2024)	8.60
5.75% Sundaram Finance Ltd. NCD (MD 07/05/2024) 7.13% LIC Housing Finance Ltd NCD (MD 28/11/2031)	
5.75% Sundaram Finance Ltd. NCD (MD 07/05/2024) 7.13% LIC Housing Finance Ltd NCD (MD 28/11/2031) 8.00% Reliance Jio Infocomm Limited NCD	8.60
5.75% Sundaram Finance Ltd. NCD (MD 07/05/2024) 7.13% LIC Housing Finance Ltd NCD (MD 28/11/2031)	8.60 8.55
5.75% Sundaram Finance Ltd. NCD (MD 07/05/2024) 7.13% LIC Housing Finance Ltd NCD (MD 28/11/2031) 8.00% Reliance Jio Infocomm Limited NCD (MD 16/04/2023) 5.27% NABARD NCD Sr 22B (MD 23/07/2024) 10.70% IRFC NCD (MD 11/09/2023)	8.60 8.55 6.29 4.83 3.97
5.75% Sundaram Finance Ltd. NCD (MD 07/05/2024) 7.13% LIC Housing Finance Ltd NCD (MD 28/11/2031) 8.00% Reliance Jio Infocomm Limited NCD (MD 16/04/2023) 5.27% NABARD NCD 5r 22B (MD 23/07/2024) 10.70% IRFC NCD (MD 11/09/2023) 8.22% NABARD GOI NCD Pmayg-PB-2 (MD 13/12/2028)	8.60 8.55 6.29 4.83 3.97 3.94
5.75% Sundaram Finance Ltd. NCD (MD 07/05/2024) 7.13% LIC Housing Finance Ltd NCD (MD 28/11/2031) 8.00% Reliance Jio Infocomm Limited NCD (MD 16/04/2023) 5.27% NABARD NCD Sr 22B (MD 23/07/2024) 10.70% IRFC NCD (MD 11/09/2023) 8.22% NABARD GOI NCD Pmayg-PB-2 (MD 13/12/2028) 8.30% IRFC NCD (MD 25/03/2029)	8.60 8.55 6.29 4.83 3.97 3.94 3.94
5.75% Sundaram Finance Ltd. NCD (MD 07/05/2024) 7.13% LIC Housing Finance Ltd NCD (MD 28/11/2031) 8.00% Reliance Jio Infocomm Limited NCD (MD 16/04/2023) 5.27% NABARD NCD Sr 22B (MD 23/07/2024) 10.70% IRFC NCD (MD 11/09/2023) 8.22% NABARD GOI NCD Prnayg-PB-2 (MD 13/12/2028) 8.30% IRFC NCD (MD 25/03/2029) 7.85% Indian Hotels Co Ltd (MD 15/04/2022) S-1	8.60 8.55 6.29 4.83 3.97 3.94 3.94 3.68
5.75% Sundaram Finance Ltd. NCD (MD 07/05/2024) 7.13% LIC Housing Finance Ltd NCD (MD 28/11/2031) 8.00% Reliance Jio Infocomm Limited NCD (MD 16/04/2023) 5.27% NABARD NCD Sr 22B (MD 23/07/2024) 10.70% IRFC NCD (MD 11/09/2023) 8.22% NABARD GOI NCD Pmayg-PB-2 (MD 13/12/2028) 8.30% IRFC NCD (MD 25/03/2029) 7.85% Indian Hotels Co Ltd (MD 15/04/2022) S-1 7.68% Power Finance Corporation Ltd (MD 15/07/2030) SR 201	8.60 8.55 6.29 4.83 3.97 3.94 3.94 3.68 2.55
5.75% Sundaram Finance Ltd. NCD (MD 07/05/2024) 7.13% LIC Housing Finance Ltd NCD (MD 28/11/2031) 8.00% Reliance Jio Infocomm Limited NCD (MD 16/04/2023) 5.27% NABARD NCD Sr 22B (MD 23/07/2024) 10.70% IRFC NCD (MD 11/09/2023) 8.22% NABARD GOI NCD Pmayg-PB-2 (MD 13/12/2028) 8.30% IRFC NCD (MD 25/03/2029) 7.85% Indian Hotels Co Ltd (MD 15/04/2022) S-1 7.68% Power Finance Corporation Ltd (MD 15/07/2030) SR 201 7.44% Power Finance Corpn. Ltd. NCD (MD 11/06/2027)	8.60 8.55 6.29 4.83 3.97 3.94 3.94 3.68 2.55 2.54
5.75% Sundaram Finance Ltd. NCD (MD 07/05/2024) 7.13% LIC Housing Finance Ltd NCD (MD 28/11/2031) 8.00% Reliance Jio Infocomm Limited NCD (MD 16/04/2023) 5.27% NABARD NCD Sr 22B (MD 23/07/2024) 10.70% IRFC NCD (MD 11/09/2023) 8.22% NABARD GOI NCD Pmayg-PB-2 (MD 13/12/2028) 8.30% IRFC NCD (MD 25/03/2029) 7.85% Indian Hotels Co Ltd (MD 15/04/2022) S-1 7.68% Power Finance Corporation Ltd (MD 15/07/2030) SR 201 7.44% Power Finance Corpn. Ltd. NCD (MD 01/06/2027) 9.15% Export Import Bank Of India NCD (MD 05/09/2022)	8.60 8.55 6.29 4.83 3.97 3.94 3.94 3.68 2.55
5.75% Sundaram Finance Ltd. NCD (MD 07/05/2024) 7.13% LIC Housing Finance Ltd NCD (MD 28/11/2031) 8.00% Reliance Jio Infocomm Limited NCD (MD 16/04/2023) 5.27% NABARD NCD Sr 22B (MD 23/07/2024) 10.70% IRFC NCD (MD 11/09/2023) 8.22% NABARD GOI NCD Pmayg-PB-2 (MD 13/12/2028) 8.30% IRFC NCD (MD 25/03/2029) 7.85% Indian Hotels Co Ltd (MD 15/04/2022) S-1 7.68% Power Finance Corporation Ltd (MD 15/07/2030) SR 201 7.44% Power Finance Corpn. Ltd. NCD (MD 11/06/2027)	8.60 8.55 6.29 4.83 3.97 3.94 3.94 3.68 2.55 2.54
5.75% Sundaram Finance Ltd. NCD (MD 07/05/2024) 7.13% LIC Housing Finance Ltd NCD (MD 28/11/2031) 8.00% Reliance Jio Infocomm Limited NCD (MD 16/04/2023) 5.27% NABARD NCD Sr 22B (MD 23/07/2024) 10.70% IRFC NCD (MD 11/09/2023) 8.22% NABARD GOI NCD Pmayg-PB-2 (MD 13/12/2028) 8.30% IRFC NCD (MD 15/03/2029) 7.85% Indian Hotels Co Ltd (MD 15/04/2022) S-1 7.68% Power Finance Corporation Ltd (MD 15/07/2030) SR 201 7.44% Power Finance Corpn. Ltd. NCD (MD 05/09/2022) 8.49% NTPC Ltd Bonus NCD Part Redemption MD (25/03/2025) (FV)	8.60 8.55 6.29 4.83 3.97 3.94 3.68 2.55 2.54 2.50 0.01
5.75% Sundaram Finance Ltd. NCD (MD 07/05/2024) 7.13% LIC Housing Finance Ltd NCD (MD 28/11/2031) 8.00% Reliance jio Infocomm Limited NCD (MD 16/04/2023) 5.27% NABARD NCD Sr 22B (MD 23/07/2024) 10.70% IRFC NCD (MD 11/09/2023) 8.22% NABARD GOI NCD Pmayg-PB-2 (MD 13/12/2028) 8.30% IRFC NCD (MD 15/03/2029) 7.85% Indian Hotels Co Ltd (MD 15/04/2022) S-1 7.68% Power Finance Corporation Ltd (MD 15/07/2030) SR 201 7.44% Power Finance Corpn. Ltd. NCD (MD 05/09/2022) 8.49% NTPC Ltd Bonus NCD Part Redemption MD (25/03/2025) (FV)	8.60 8.55 6.29 4.83 3.97 3.94 3.68 2.55 2.54 2.50 0.01 9.44
5.75% Sundaram Finance Ltd. NCD (MD 07/05/2024) 7.13% LIC Housing Finance Ltd NCD (MD 28/11/2031) 8.00% Reliance Jio Infocomm Limited NCD (MD 16/04/2023) 5.27% NABARD NCD Sr 22B (MD 23/07/2024) 10.70% IRFC NCD (MD 11/09/2023) 8.22% NABARD GOI NCD Pmaye-PB-2 (MD 13/12/2028) 8.30% IRFC NCD (MD 25/03/2029) 7.85% Indian Hotels Co Ltd (MD 15/04/2022) S-1 7.68% Power Finance Corporation Ltd (MD 15/07/2030) SR 201 7.44% Power Finance Corpon. Ltd. NCD (MD 11/06/2027) 9.15% Export Import Bank Of India NCD (MD 05/09/2022) 8.49% NTFC Ltd Bonus NCD Part Redemption MD (25/03/2025) (FV) Equity Reliance Industries Limited	8.60 8.55 6.29 4.83 3.97 3.94 3.68 2.55 2.54 2.50 0.01 9.44 0.86
5.75% Sundaram Finance Ltd. NCD (MD 07/05/2024) 7.13% LIC Housing Finance Ltd NCD (MD 28/11/2031) 8.00% Reliance Jio Infocomm Limited NCD (MD 16/04/2023) 5.27% NABARD NCD Sr 22B (MD 23/07/2024) 10.70% IRFC NCD (MD 11/09/2023) 8.22% NABARD GOI NCD Pmayg-PB-2 (MD 13/12/2028) 8.30% IRFC NCD (MD 25/03/2029) 7.85% Indian Hotels Co Ltd (MD 15/04/2022) S-1 7.68% Power Finance Corporation Ltd (MD 15/07/2030) SR 201 7.44% Power Finance Corpn. Ltd. NCD (MD 05/09/2022) 8.49% NTPC Ltd Bonus NCD Part Redemption MD (25/03/2025) (FV) Equity	8.60 8.55 6.29 4.83 3.97 3.94 3.68 2.55 2.54 2.50 0.01 9.44
5.75% Sundaram Finance Ltd. NCD (MD 07/05/2024) 7.13% LIC Housing Finance Ltd NCD (MD 28/11/2031) 8.00% Reliance Jio Infocomm Limited NCD (MD 16/04/2023) 5.27% NABARD NCD Sr 22B (MD 23/07/2024) 10.70% IRFC NCD (MD 11/09/2023) 8.22% NABARD GOI NCD Pmayg-PB-2 (MD 13/12/2028) 8.30% IRFC NCD (MD 25/03/2029) 7.85% Indian Hotels Co Ltd (MD 15/04/2022) S-1 7.68% Power Finance Corporation Ltd (MD 15/07/2030) SR 201 7.44% Power Finance Corp. Ltd. NCD (MD 11/06/2027) 9.15% Export Import Bank 0f India NCD (MD 05/09/2022) 8.49% NTPC Ltd Bonus NCD Part Redemption MD (25/03/2025) (FV) Equity Reliance Industries Limited Infosys Limited	8.60 8.55 6.29 4.83 3.97 3.94 3.68 2.55 2.54 2.50 0.01 9.44 0.86 0.76
5.75% Sundaram Finance Ltd. NCD (MD 07/05/2024) 7.13% LIC Housing Finance Ltd NCD (MD 28/11/2031) 8.00% Reliance Jio Infocomm Limited NCD (MD 16/04/2023) 5.27% NABARD NCD Sr 22B (MD 23/07/2024) 10.70% IRFC NCD (MD 11/09/2023) 8.22% NABARD GOI NCD Pmayg-PB-2 (MD 13/12/2028) 8.30% IRFC NCD (MD 25/03/2029) 7.85% Indian Hotels Co Ltd (MD 15/04/2022) S-1 7.68% Power Finance Corporation Ltd (MD 15/07/2030) SR 201 7.44% Power Finance Corporation Ltd. NCD (MD 05/09/2022) 8.49% NTPC Ltd Bonus NCD Part Redemption MD (25/03/2025) (FV) Equity Reliance Industries Limited Infosys Limited HOFC Bank Limited ICICI Bank Limited Housing Development Finance Corporation	8.60 8.55 6.29 4.83 3.97 3.94 3.94 3.68 2.55 2.54 2.50 0.01 9.44 0.86 0.76 0.76 0.76 0.68 0.48
5.75% Sundaram Finance Ltd. NCD (MD 07/05/2024) 7.13% LIC Housing Finance Ltd NCD (MD 28/11/2031) 8.00% Reliance jio Infocomm Limited NCD (MD 16/04/2023) 5.27% NABARD NCD Sr 22B (MD 23/07/2024) 10.70% IRFC NCD (MD 11/09/2023) 8.22% NABARD GOI NCD Pmayg-PB-2 (MD 13/12/2028) 8.30% IRFC NCD (MD 25/03/2029) 7.85% Indian Hotels Co Ltd (MD 15/04/2022) S-1 7.68% Power Finance Corporation Ltd (MD 15/07/2030) SR 201 7.44% Power Finance Corpor. Ltd. NCD (MD 05/09/2022) 8.49% NTPC Ltd Bonus NCD Part Redemption MD (25/03/2025) (FV) Equity Reliance Industries Limited Infosys Limited HDFC Bank Limited HOLS Market Second	8.60 8.55 6.29 4.83 3.97 3.94 3.68 2.55 2.54 2.50 0.01 9.44 0.86 0.76 0.76 0.76 0.68 0.48 0.41
5.75% Sundaram Finance Ltd. NCD (MD 07/05/2024) 7.13% LIC Housing Finance Ltd NCD (MD 28/11/2031) 8.00% Reliance Jio Infocomm Limited NCD (MD 16/04/2023) 5.27% NABARD NCD Sr 22B (MD 23/07/2024) 10.70% IRFC NCD (MD 11/09/2023) 8.22% NABARD 60I NCD Pmayg-PB-2 (MD 13/12/2028) 8.30% IRFC NCD (MD 25/03/2029) 7.85% Indian Hotels Co Ltd (MD 15/04/2022) S-1 7.68% Power Finance Corporation Ltd (MD 15/07/2030) SR 201 7.44% Power Finance Corporation Ltd (MD 15/07/2030) SR 201 7.44% Power Finance Corporation MD (25/03/2025) (FV) Equity Reliance Industries Limited Infosys Limited HDFC Bank Limited HDFC Bank Limited HOLSING DEVELOPMENT Finance Corporation Tata Consultancy Services Limited Kotak Mahindra Bank Limited	8.60 8.55 6.29 4.83 3.97 3.94 3.68 2.55 2.54 2.50 0.01 9.44 0.86 0.76 0.68 0.48 0.41 0.32
5.75% Sundaram Finance Ltd. NCD (MD 07/05/2024) 7.13% LIC Housing Finance Ltd NCD (MD 28/11/2031) 8.00% Reliance Jio Infocomm Limited NCD (MD 16/04/2023) 5.27% NABARD NCD Sr 22B (MD 23/07/2024) 10.70% IRFC NCD (MD 11/09/2023) 8.22% NABARD GOI NCD Pmayg-PB-2 (MD 13/12/2028) 8.30% IRFC NCD (MD 25/03/2029) 7.85% Indian Hotels Co Ltd (MD 15/04/2022) S-1 7.68% Power Finance Corporation Ltd (MD 15/07/2030) SR 201 7.44% Power Finance Corp. Ltd. NCD (MD 05/09/2022) 8.49% NTPC Ltd Bonus NCD Part Redemption MD (25/03/2025) (FV) Equity Reliance Industries Limited Infosys Limited HDFC Bank Limited HOFC Bank Limited Housing Development Finance Corporation Tata Consultancy Services Limited Hindustan Unilever Limited	8.60 8.55 6.29 4.83 3.97 3.94 3.68 2.55 2.54 2.50 0.01 9.44 0.86 0.76 0.76 0.76 0.68 0.48 0.41 0.32 0.28
5.75% Sundaram Finance Ltd. NCD (MD 07/05/2024) 7.13% LIC Housing Finance Ltd NCD (MD 28/11/2031) 8.00% Reliance Jio Infocomm Limited NCD (MD 16/04/2023) 5.27% NABARD NCD Sr 22B (MD 23/07/2024) 10.70% IRFC NCD (MD 11/09/2023) 8.22% NABARD GOI NCD Pmayg-PB-2 (MD 13/12/2028) 8.30% IRFC NCD (MD 25/03/2029) 7.85% Indian Hotels Co Ltd (MD 15/04/2022) S-1 7.68% Power Finance Corporation Ltd (MD 15/07/2030) SR 201 7.44% Power Finance Corp. Ltd. NCD (MD 05/09/2022) 8.49% NTPC Ltd Bonus NCD Part Redemption MD (25/03/2025) (FV) Equity Reliance Industries Limited Infosys Limited HDFC Bank Limited HDFC Bank Limited HOFC Bank Limited HOLD Services Limited Hindustan Unilever Limited Hindustan Unilever Limited	8.60 8.55 6.29 4.83 3.97 3.94 3.68 2.55 2.54 2.50 0.01 9.44 0.86 0.76 0.68 0.48 0.41 0.32 0.28 0.27
5.75% Sundaram Finance Ltd. NCD (MD 07/05/2024) 7.13% LIC Housing Finance Ltd NCD (MD 28/11/2031) 8.00% Reliance Jio Infocomm Limited NCD (MD 16/04/2023) 5.27% NABARD NCD Sr 22B (MD 23/07/2024) 10.70% IRFC NCD (MD 11/09/2023) 8.22% NABARD GOI NCD Pmayg-PB-2 (MD 13/12/2028) 8.30% IRFC NCD (MD 25/03/2029) 7.85% Indian Hotels Co Ltd (MD 15/04/2022) S-1 7.68% Power Finance Corporation Ltd (MD 15/07/2030) SR 201 7.44% Power Finance Corp. Ltd. NCD (MD 05/09/2022) 8.49% NTPC Ltd Bonus NCD Part Redemption MD (25/03/2025) (FV) Equity Reliance Industries Limited Infosys Limited HDFC Bank Limited HOFC Bank Limited Housing Development Finance Corporation Tata Consultancy Services Limited Hindustan Unilever Limited	8.60 8.55 6.29 4.83 3.97 3.94 3.68 2.55 2.54 2.50 0.01 9.44 0.86 0.76 0.76 0.76 0.68 0.48 0.41 0.32 0.28
5.75% Sundaram Finance Ltd. NCD (MD 07/05/2024) 7.13% LIC Housing Finance Ltd NCD (MD 28/11/2031) 8.00% Reliance Jio Infocomm Limited NCD (MD 16/04/2023) 5.27% NABARD NCD Sr 22B (MD 23/07/2024) 10.70% IRFC NCD (MD 11/09/2023) 8.22% NABARD GOI NCD Pmayg-PB-2 (MD 13/12/2028) 8.30% IRFC NCD (MD 25/03/2029) 7.85% Indian Hotels Co Ltd (MD 15/04/2022) S-1 7.68% Power Finance Corporation Ltd (MD 15/07/2030) SR 201 7.44% Power Finance Corporation Ltd (MD 15/09/2022) 9.15% Export Import Bank 0f India NCD (MD 05/09/2022) 8.49% NTPC Ltd Bonus NCD Part Redemption MD (25/03/2025) (FV) Equity Reliance Industries Limited Infosys Limited HDFC Bank Limited HDFC Bank Limited HDFC Bank Limited HOsing Development Finance Corporation Tata Consultancy Services Limited Kotak Mahindra Bank Limited Hindustan Unilever Limited Larsen And Toubro Limited	8.60 8.55 6.29 4.83 3.97 3.94 3.68 2.55 2.54 2.50 0.01 9.44 0.86 0.76 0.68 0.48 0.41 0.32 0.27 0.25
5.75% Sundaram Finance Ltd. NCD (MD 07/05/2024) 7.13% LIC Housing Finance Ltd NCD (MD 28/11/2031) 8.00% Reliance jio Infocomm Limited NCD (MD 16/04/2023) 5.27% NABARD NCD Sr 22B (MD 23/07/2024) 10.70% IRFC NCD (MD 11/09/2023) 8.22% NABARD GOI NCD Pmayg-PB-2 (MD 13/12/2028) 8.30% IRFC NCD (MD 25/03/2029) 7.85% Indian Hotels Co Ltd (MD 15/04/2022) S-1 7.68% Power Finance Corporation Ltd (MD 15/07/2030) SR 201 7.44% Power Finance Corpor. Ltd. NCD (MD 05/09/2022) 8.49% NTPC Ltd Bonus NCD Part Redemption MD (25/03/2025) (FV) Equity Reliance Industries Limited Infosys Limited HDFC Bank Limited HOFC Bank Limited Housing Development Finance Corporation Tata Consultancy Services Limited Kotak Mahindra Bank Limited Hindustan Unilever Limited Larsen And Toubro Limited State Bank Df India Axis Bank Limited	8.60 8.55 6.29 4.83 3.97 3.94 9.44 0.86 0.76 0.68 0.48 0.27 0.28 0.27 0.25 0.23
5.75% Sundaram Finance Ltd. NCD (MD 07/05/2024) 7.13% LIC Housing Finance Ltd NCD (MD 28/11/2031) 8.00% Reliance Jio Infocomm Limited NCD (MD 16/04/2023) 5.27% NABARD NCD Sr 22B (MD 23/07/2024) 10.70% IRFC NCD (MD 11/09/2023) 8.22% NABARD GOI NCD Pmayg-PB-2 (MD 13/12/2028) 8.30% IRFC NCD (MD 25/03/2029) 7.85% Indian Hotels Co Ltd (MD 15/04/2022) S-1 7.68% Power Finance Corporation Ltd (MD 15/07/2030) SR 201 7.44% Power Finance Corp. Ltd. NCD (MD 05/09/2022) 8.49% NTPC Ltd Bonus NCD Part Redemption MD (25/03/2025) (FV) Equity Reliance Industries Limited Infosys Limited HDFC Bank Limited HDFC Bank Limited HOFC Bank Limited Housing Development Finance Corporation Tata Consultancy Services Limited Hindustan Unilever Limited Hindustan Unilever Limited Larsen And Toubro Limited State Bank 0f India Axis Bank Limited ITC Limited Bajaj Finance Limited	8.60 8.55 6.29 4.83 3.97 3.94 3.68 2.55 2.54 2.50 0.01 9.44 0.86 0.76 0.68 0.48 0.41 0.32 0.28 0.27 0.25 0.23 0.21 0.19 0.17
5.75% Sundaram Finance Ltd. NCD (MD 07/05/2024) 7.13% LIC Housing Finance Ltd NCD (MD 28/11/2031) 8.00% Reliance Jio Infocomm Limited NCD (MD 16/04/2023) 5.27% NABARD NCD Sr 22B (MD 23/07/2024) 10.70% IRFC NCD (MD 11/09/2023) 8.22% NABARD GOI NCD Pmayg-PB-2 (MD 13/12/2028) 8.30% IRFC NCD (MD 25/03/2029) 7.85% Indian Hotels Co Ltd (MD 15/04/2022) S-1 7.68% Power Finance Corporation Ltd (MD 15/07/2030) SR 201 7.44% Power Finance Corpn. Ltd. NCD (MD 05/09/2022) 8.49% NTPC Ltd Bonus NCD Part Redemption MD (25/03/2025) (FV) Equity Reliance Industries Limited Infosys Limited HDFC Bank Limited HDFC Bank Limited HDFC Bank Limited HDFC Bank Limited Hindustan Unilever Limited Larsen And Toubro Limited Larsen And Toubro Limited State Bank 0f India Axis Bank Limited HTC Limited Bajaj Finance Limited Bharti Arttel Limited HCL Technologies Limited	8.60 8.55 6.29 4.83 3.97 3.94 3.68 2.55 2.54 2.50 0.01 9.44 0.86 0.76 0.76 0.68 0.48 0.41 0.32 0.23 0.21 0.17 0.15
5.75% Sundaram Finance Ltd. NCD (MD 07/05/2024) 7.13% LIC Housing Finance Ltd NCD (MD 28/11/2031) 8.00% Reliance Jio Infocomm Limited NCD (MD 16/04/2023) 5.27% NABARD NCD Sr 22B (MD 23/07/2024) 10.70% IRFC NCD (MD 11/09/2023) 8.22% NABARD GOI NCD Pmayg-PB-2 (MD 13/12/2028) 8.30% IRFC NCD (MD 25/03/2029) 7.85% Indian Hotels Co Ltd (MD 15/04/2022) S-1 7.68% Power Finance Corporation Ltd (MD 15/07/2030) SR 201 7.44% Power Finance Corpor. Ltd. NCD (MD 05/09/2022) 9.15% Export Import Bank 0f India NCD (MD 05/09/2022) 8.49% NTPC Ltd Bonus NCD Part Redemption MD (25/03/2025) (FV) Equity Reliance Industries Limited Infosys Limited HDFC Bank Limited HDFC Bank Limited HDFC Bank Limited Hindustan Unilever Limited Larsen And Toubro Limited Larsen And Toubro Limited State Bank 0f India Axis Bank Limited HTC Limited Bajaj Finance Limited HCL Technologies Limited Asian Paints Limited	8.60 8.55 6.29 4.83 3.94 9.44 0.86 0.76 0.76 0.76 0.76 0.76 0.76 0.76 0.27 0.23 0.21 0.17 0.15 0.14
5.75% Sundaram Finance Ltd. NCD (MD 07/05/2024) 7.13% LIC Housing Finance Ltd NCD (MD 28/11/2031) 8.00% Reliance jio Infocomm Limited NCD (MD 16/04/2023) 5.27% NABARD NCD 5r 22B (MD 23/07/2024) 10.70% IRFC NCD (MD 11/09/2023) 8.22% NABARD GOI NCD Pmayg-PB-2 (MD 13/12/2028) 8.30% IRFC NCD (MD 25/03/2029) 7.85% Indian Hotels Co Ltd (MD 15/04/2022) S-1 7.68% Power Finance Corporation Ltd (MD 15/07/2030) SR 201 7.44% Power Finance Corpn. Ltd. NCD (MD 05/09/2022) 9.15% Export Import Bank Of India NCD (MD 05/09/2022) 8.49% NTPC Ltd Bonus NCD Part Redemption MD (25/03/2025) (FV) Equity Reliance Industries Limited Infosys Limited HDFC Bank Limited HDFC Bank Limited HDFC Bank Limited HDFC Bank Limited Hindustan Unilever Limited Larsen And Toubro Limited Larsen And Toubro Limited Larsen And Toubro Limited State Bank 0f India Axis Bank Limited ITC Limited Bajaj Finance Limited HCL Technologies Limited	8.60 8.55 6.29 4.83 3.97 3.94 3.68 2.55 2.54 2.50 0.01 9.44 0.86 0.76 0.76 0.68 0.48 0.41 0.32 0.23 0.21 0.17 0.15

Sun Pharmaceuticals Industries Limited	
Jun mannaceuticals Industries Linnited	0.11
Ultratech Cement Limited	0.11
Tata Motors Limited	0.10
Titan Company Limited	0.10
Bajaj Auto Limited	0.10
Bajaj Finserv Limited	0.10
Ashok Leyland Limited FV 1	0.09
Tech Mahindra Limited	0.09
Hindalco Industries Limited	0.08
Power Grid Corporation Of India Limited	0.08
NTPC Limited	0.08
J.K. Lakshmi Cement Limited	0.08
Eicher Motors Limited	0.07
Krsnaa Diagnostics	0.07
Wipro Limited	0.07
Cipla Limited FV 2	0.07
JSW Steels Limited	0.07
Nestle India Limited	0.07
Tata Power Company Limited	0.07
Oil And Natural Gas Corporation Limited	0.07
Dalmia Bharat Limited	0.07
Mahindra And Mahindra Limited	0.06
Indusind Bank Limited	0.06
Bharat Forge Limited FV 2	0.06
Tata Consumer Products Ltd	0.06
Adani Ports And Special Economic Zone Limited	0.06
SBI Life Insurance Company Limited	0.06
Divis Laboratories Limited	0.06
Zee Entertainment Enterprises Limited	0.05
DLF Limited	0.05
Max Financial Services Limited	0.05
Dabur India Limited	0.05
Indian Oil Corporation Limited	0.05
HDFC Standard Life Insurance Company Limited	0.05
Shriram Transport Finance Company Limited	0.04
Bharat Petroleum Corporation Limited	0.04
Godrej Consumer Products Limited	0.04
Britannia Industries Limited	0.04
Jubilant Foodworks Limited	0.04
Sona BLW Precision Forgings Limited	0.04
UPL Limited	0.04
Cholamandalam Investment And Finance Company	0.03
Limited	0.00
man a second sec	
PI Industries Limited	0.03
Voltas Limited	0.03
Voltas Limited GAIL (India) Limited	0.03 0.03
Voltas Limited GAIL (India) Limited Crompton Greaves Consumer Electricals Limited	0.03 0.03 0.03
Voltas Limited GAIL (India) Limited Crompton Greaves Consumer Electricals Limited Container Corporation Of India Limited	0.03 0.03 0.03 0.02
Voltas Limited GAIL (India) Limited Crompton Greaves Consumer Electricals Limited	0.03 0.03 0.03
Voltas Limited GAIL (India) Limited Crompton Greaves Consumer Electricals Limited Container Corporation Of India Limited Indraprastha Gas Limited	0.03 0.03 0.03 0.02 0.02
Voltas Limited GAIL (India) Limited Crompton Greaves Consumer Electricals Limited Container Corporation Of India Limited Indraprastha Gas Limited MMI, Deposits, CBLO & Others	0.03 0.03 0.03 0.02 0.02 9.01
Voltas Limited GAIL (India) Limited Crompton Greaves Consumer Electricals Limited Container Corporation Of India Limited Indraprastha Gas Limited	0.03 0.03 0.03 0.02 0.02
Voltas Limited GAIL (India) Limited Crompton Greaves Consumer Electricals Limited Container Corporation Of India Limited Indraprastha Gas Limited MMI, Deposits, CBLO & Others TREP-01 Feb 2022 Cash & Cash Equivalent	0.03 0.03 0.02 0.02 0.02 9.01 6.95
Voltas Limited GAIL (India) Limited Crompton Greaves Consumer Electricals Limited Container Corporation Of India Limited Indraprastha Gas Limited MMI, Deposits, CBLO & Others TREP-01 Feb 2022	0.03 0.03 0.02 0.02 9.01 6.95 2.06
Voltas Limited GAIL (India) Limited Crompton Greaves Consumer Electricals Limited Container Corporation Of India Limited Indraprastha Gas Limited MMI, Deposits, CBL0 & Others TREP-01 Feb 2022 Cash & Cash Equivalent Pension Growth Fund Government Securities	0.03 0.03 0.02 0.02 0.02 9.01 6.95
Voltas Limited GAIL (India) Limited Crompton Greaves Consumer Electricals Limited Container Corporation Of India Limited Indraprastha Gas Limited MMI, Deposits, CBLO & Others TREP-01 Feb 2022 Cash & Cash Equivalent Pension Growth Fund Government Securities 7.18% State Developement Loan-Maharashtra 2022	0.03 0.03 0.03 0.02 0.02 9.01 6.95 2.06 27.81
Voltas Limited GAIL (India) Limited Crompton Greaves Consumer Electricals Limited Container Corporation Of India Limited Indraprastha Gas Limited MMI, Deposits, CBLO & Others TREP-01 Feb 2022 Cash & Cash Equivalent Pension Growth Fund Government Securities 7.18% State Developement Loan-Maharashtra 2022 (MD 28/06/2029)	0.03 0.03 0.03 0.02 0.02 9.01 6.95 2.06 27.81 11.06
Voltas Limited GAIL (India) Limited Crompton Greaves Consumer Electricals Limited Container Corporation Of India Limited Indraprastha Gas Limited MMI, Deposits, CBLO & Others TREP-01 Feb 2022 Cash & Cash Equivalent Pension Growth Fund Government Securities 7.18% State Developement Loan-Maharashtra 2022 (MD 28/06/2029) 7.59% GOI 2029 (MD 20/03/2029)	0.03 0.03 0.03 0.02 0.02 9.01 6.95 2.06 27.81 11.06 10.39
Voltas Limited GAIL (India) Limited Crompton Greaves Consumer Electricals Limited Container Corporation Of India Limited Indraprastha Gas Limited MMI, Deposits, CBLO & Others TREP-01 Feb 2022 Cash & Cash Equivalent Pension Growth Fund Government Securities 7.18% State Developement Loan-Maharashtra 2022 (MD 28/06/2029) 7.59% GOI 2029 (MD 20/03/2029) 5.15% GOI 2025 (MD 09/11/2025)	0.03 0.03 0.02 0.02 9.01 6.95 2.06 27.81 11.06 10.39 4.28
Voltas Limited GAIL (India) Limited Crompton Greaves Consumer Electricals Limited Container Corporation Of India Limited Indraprastha Gas Limited MMI, Deposits, CBLO & Others TREP-01 Feb 2022 Cash & Cash Equivalent Pension Growth Fund Government Securities 7.18% State Developement Loan-Maharashtra 2022 (MD 28/06/2029) 7.59% GOI 2029 (MD 20/03/2029) 5.15% GOI 2025 (MD 09/11/2025) 8.17% GOI 2044 (MD 01/12/2044)	0.03 0.03 0.02 0.02 9.01 6.95 2.06 27.81 11.06 10.39 4.28 1.20
Voltas Limited GAIL (India) Limited Crompton Greaves Consumer Electricals Limited Container Corporation Of India Limited Indraprastha Gas Limited MMI, Deposits, CBLO & Others TREP-01 Feb 2022 Cash & Cash Equivalent Pension Growth Fund Government Securities 7.18% State Developement Loan-Maharashtra 2022 (MD 28/06/2029) 7.59% GOI 2029 (MD 20/03/2029) 5.15% GOI 2025 (MD 09/11/2025)	0.03 0.03 0.02 0.02 9.01 6.95 2.06 27.81 11.06 10.39 4.28
Voltas Limited GAIL (India) Limited Crompton Greaves Consumer Electricals Limited Container Corporation Of India Limited Indraprastha Gas Limited MMI, Deposits, CBLO & Others TREP-01 Feb 2022 Cash & Cash Equivalent Pension Growth Fund Government Securities 7.18% State Developement Loan-Maharashtra 2022 (MD 28/06/2029) 7.59% GOI 2029 (MD 20/03/2029) 5.15% GOI 2025 (MD 09/11/2025) 8.17% GOI 2044 (MD 01/12/2044)	0.03 0.03 0.02 0.02 9.01 6.95 2.06 27.81 11.06 10.39 4.28 1.20
Voltas Limited GAIL (India) Limited Crompton Greaves Consumer Electricals Limited Container Corporation Of India Limited Indraprastha Gas Limited MMI, Deposits, CBLO & Others TREP-01 Feb 2022 Cash & Cash Equivalent Pension Growth Fund Government Securities 7.18% State Developement Loan-Maharashtra 2022 (MD 28/06/2029) 7.59% GOI 2029 (MD 20/03/2029) 5.15% GOI 2029 (MD 20/03/2029) 5.15% GOI 2024 (MD 01/12/2044) 6.01% GOI 2028 (MD 25/03/2028) Corporate Debt 7.99% LIC Housing Finance Ltd.NCD (MD 12/07/2029)	0.03 0.03 0.02 0.02 9.01 6.95 2.06 27.81 11.06 10.39 4.28 1.20 0.88 48.47
Voltas Limited GAIL (India) Limited Crompton Greaves Consumer Electricals Limited Container Corporation Of India Limited Indraprastha Gas Limited MMI, Deposits, CBLO & Others TREP-01 Feb 2022 Cash & Cash Equivalent Pension Growth Fund Covernment Securities 7.18% State Developement Loan-Maharashtra 2022 (MD 28/06/2029) 7.59% GOI 2029 (MD 20/03/2029) 5.15% GOI 2025 (MD 09/11/2025) 8.17% GOI 2025 (MD 09/11/2/2044) 6.01% GOI 2028 (MD 25/03/2028) Corporate Debt 7.99% LIC Housing Finance Ltd.NCD (MD 12/07/2029) [Put120721]	0.03 0.03 0.02 0.02 9.01 6.95 2.06 27.81 11.06 10.39 4.28 1.20 0.88 48.47 8.35
Voltas Limited GAIL (India) Limited Crompton Greaves Consumer Electricals Limited Container Corporation Of India Limited Indraprastha Gas Limited MMI, Deposits, CBLO & Others TREP-01 Feb 2022 Cash & Cash Equivalent Pension Growth Fund Government Securities 7.18% State Developement Loan-Maharashtra 2022 (MD 28/06/2029) 7.59% 601 2029 (MD 20/03/2029) 5.15% G01 2029 (MD 20/03/2029) 5.15% G01 2029 (MD 09/11/2025) 8.17% G01 2024 (MD 01/12/2044) 6.01% G01 2028 (MD 25/03/2028) Corporate Debt 7.99% LIC Housing Finance Ltd.NCD (MD 12/07/2029) [Put120721] 8.375% Exim Bank MD 24/07/2025 (Sr. S 02-2025)	0.03 0.03 0.02 0.02 9.01 6.95 2.06 27.81 11.06 10.39 4.28 1.20 0.88 48.47 8.35 8.04
Voltas Limited GAIL (India) Limited Crompton Greaves Consumer Electricals Limited Container Corporation Of India Limited Indraprastha Gas Limited MMI, Deposits, CBLO & Others TREP-01 Feb 2022 Cash & Cash Equivalent Pension Growth Fund Government Securities 7.18% State Developement Loan-Maharashtra 2022 (MD 28/06/2029) 7.59% GOI 2029 (MD 20/03/2029) 5.15% GOI 2029 (MD 20/03/2029) 5.15% GOI 2025 (MD 09/11/2025) 8.17% GOI 2024 (MD 01/12/2044) 6.01% GOI 2028 (MD 25/03/2028) Corporate Debt 7.99% LIC Housing Finance Ltd.NCD (MD 12/07/2029) [Put120721] 8.375% Exim Bank MD 24/07/2025 (Sr. S 02-2025) 8.39% Power Finance Corpn. Ltd. NCD (MD 19/04/2025)	0.03 0.03 0.02 0.02 9.01 6.95 2.06 27.81 11.06 10.39 4.28 1.20 0.88 48.47 8.35 8.04 7.06
Voltas Limited GAIL (India) Limited Crompton Greaves Consumer Electricals Limited Container Corporation Of India Limited Indraprastha Gas Limited MMI, Deposits, CBLO & Others TREP-01 Feb 2022 Cash & Cash Equivalent Pension Growth Fund Government Securities 7.18% State Developement Loan-Maharashtra 2022 (MD 28/06/2029) 7.59% GOI 2029 (MD 20/03/2029) 5.15% GOI 2029 (MD 20/03/2029) 5.15% GOI 2024 (MD 01/12/2044) 6.01% GOI 2028 (MD 25/03/2028) Corporate Debt 7.99% LIC Housing Finance Ltd.NCD (MD 12/07/2029) [Put120721] 8.375% Exim Bank MD 24/07/2025 (Sr. S 02-2025) 8.39% Power Finance Corpn. Ltd. NCD (MD 19/04/2025) 7.40% HDFC Ltd NCD (MD 28/02/2030)	0.03 0.03 0.02 0.02 9.01 6.95 2.06 27.81 11.06 10.39 4.28 1.20 0.88 48.47 8.35 8.04 7.06 6.31
Voltas Limited GAIL (India) Limited Crompton Greaves Consumer Electricals Limited Container Corporation Of India Limited Indraprastha Gas Limited MMI, Deposits, CBLO & Others TREP-01 Feb 2022 Cash & Cash Equivalent Pension Growth Fund Government Securities 7.18% State Developement Loan-Maharashtra 2022 (MD 28/06/2029) 7.59% GOI 2029 (MD 20/03/2029) 5.15% GOI 2029 (MD 20/03/2029) 5.15% GOI 2029 (MD 09/11/2025) 8.17% GOI 2024 (MD 01/12/2044) 6.01% GOI 2028 (MD 25/03/2028) Corporate Debt 7.99% LIC Housing Finance Ltd.NCD (MD 12/07/2029) [Put120721] 8.375% Exim Bank MD 24/07/2025 (Sr. S 02-2025) 8.39% Power Finance Corpn. Ltd. NCD (MD 19/04/2025) 7.40% HDFC Ltd NCD SR-V2 STRRP A (MD 06/06/2023)	0.03 0.03 0.02 0.02 9.01 6.95 2.06 27.81 11.06 10.39 4.28 1.20 0.88 48.47 8.35 8.04 7.06 6.31 6.30
Voltas Limited GAIL (India) Limited Crompton Greaves Consumer Electricals Limited Container Corporation Of India Limited Indraprastha Gas Limited MMI, Deposits, CBLO & Others TREP-01 Feb 2022 Cash & Cash Equivalent Pension Growth Fund Covernment Securities 7.18% State Developement Loan-Maharashtra 2022 (MD 28/06/2029) 7.59% 601 2029 (MD 20/03/2029) 5.15% 601 2025 (MD 09/11/2025) 8.17% 601 2025 (MD 09/11/2025) 8.17% 601 2025 (MD 01/12/2044) 6.01% 601 2028 (MD 25/03/2028) Corporate Debt 7.99% LIC Housing Finance Ltd NCD (MD 12/07/2029) [Put120721] 8.375% Exim Bank MD 24/07/2025 (Sr. S 02-2025) 8.39% Power Finance Corpn. Ltd. NCD (MD 19/04/2025) 7.40% HDFC Ltd NCD (MD 28/02/2030) 7.52% NHPC Ltd NCD (MD 28/02/2030)	0.03 0.03 0.02 0.02 9.01 6.95 2.06 27.81 11.06 10.39 4.28 1.20 0.88 48.47 8.35 8.04 7.06 6.31
Voltas Limited GAIL (India) Limited Crompton Greaves Consumer Electricals Limited Container Corporation Of India Limited Indraprastha Gas Limited MMI, Deposits, CBLO & Others TREP-01 Feb 2022 Cash & Cash Equivalent Pension Growth Fund Government Securities 7.18% State Developement Loan-Maharashtra 2022 (MD 28/06/2029) 7.59% 601 2029 (MD 20/03/2029) 5.15% 601 2029 (MD 20/03/2029) 5.15% 601 2029 (MD 09/11/2025) 8.17% 601 2024 (MD 01/12/2044) 6.01% 601 2028 (MD 25/03/2028) Corporate Debt 7.99% LIC Housing Finance Ltd.NCD (MD 12/07/2029) [Put120721] 8.375% Exim Bank MD 24/07/2025 (Sr. S 02-2025) 8.39% Power Finance Corpn. Ltd. NCD (MD 19/04/2025) 7.40% HDFC Ltd NCD (MD 28/02/2030) 7.52% NHPC Ltd NCD SR-V2 STRRP A (MD 06/06/2023) 5.27% NABARD NCD SR 22B (MD 23/07/2024) 8.23% Rural Electrification Corpn. Ltd. NCD	0.03 0.03 0.02 0.02 9.01 6.95 2.06 27.81 11.06 10.39 4.28 1.20 0.88 48.47 8.35 8.04 7.06 6.31 6.30
Voltas Limited GAIL (India) Limited Crompton Greaves Consumer Electricals Limited Container Corporation Of India Limited Indraprastha Gas Limited MMI, Deposits, CBLO & Others TREP-01 Feb 2022 Cash & Cash Equivalent Pension Growth Fund Government Securities 7.18% State Developement Loan-Maharashtra 2022 (MD 28/06/2029) 7.59% GOI 2029 (MD 20/03/2029) 5.15% GOI 2029 (MD 20/03/2029) 5.15% GOI 2029 (MD 09/11/2025) 8.17% GOI 2024 (MD 01/12/2044) 6.01% GOI 2028 (MD 25/03/2028) Corporate Debt 7.99% LIC House Finance Ltd.NCD (MD 12/07/2029) [Put120721] 8.375% Exim Bank MD 24/07/2025 (Sr. S 02-2025) 8.39% Power Finance Corpn. Ltd. NCD (MD 19/04/2025) 7.40% HDFC Ltd NCD (MD 28/02/2030) 7.52% NABARD NCD SR 22B (MD 23/07/2024) 8.23% Rural Electrification Corpn. Ltd. NCD (MD 23/01/2025)	0.03 0.03 0.02 0.02 9.01 6.95 2.06 27.81 11.06 10.39 4.28 1.20 0.88 48.47 8.35 8.04 7.06 6.31 6.30 5.20 2.80
Voltas Limited GAIL (India) Limited Crompton Greaves Consumer Electricals Limited Container Corporation Of India Limited Indraprastha Gas Limited MMI, Deposits, CBLO & Others TREP-01 Feb 2022 Cash & Cash Equivalent Pension Growth Fund Government Securities 7.18% State Developement Loan-Maharashtra 2022 (MD 28/06/2029) 7.59% GOI 2029 (MD 20/03/2029) 5.15% GOI 2029 (MD 20/03/2029) 5.15% GOI 2029 (MD 02/12/205) 8.17% GOI 2024 (MD 01/12/2044) 6.01% GOI 2028 (MD 25/03/2028) Corporate Debt 7.99% LIC Housing Finance Ltd.NCD (MD 12/07/2029) [Put120721] 8.375% Exim Bank MD 24/07/2025 (Sr. S 02-2025) 8.39% Power Finance Corpn. Ltd. NCD (MD 19/04/2025) 7.40% HDFC Ltd NCD (MD 28/02/2030) 7.52% NHPC Ltd NCD SR 228 (MD 23/07/2024) 8.23% Rural Electrification Corpn. Ltd. NCD (MD 23/01/2025) 7.85% Indian Hotels Co Ltd (MD 15/04/2022) S-1	0.03 0.03 0.02 0.02 9.01 6.95 2.06 27.81 11.06 10.39 4.28 1.20 0.88 48.47 8.35 8.04 7.06 6.31 6.30 5.20 2.80 1.76
Voltas Limited GAIL (India) Limited Crompton Greaves Consumer Electricals Limited Container Corporation Of India Limited Indraprastha Gas Limited MMI, Deposits, CBLO & Others TREP-01 Feb 2022 Cash & Cash Equivalent Pension Growth Fund Covernment Securities 7.18% State Developement Loan-Maharashtra 2022 (MD 28/06/2029) 7.59% 601 2029 (MD 20/03/2029) 5.15% 601 2025 (MD 09/11/2025) 8.17% 601 2025 (MD 09/11/2025) 8.17% 601 2025 (MD 01/12/2044) 6.01% GOI 2028 (MD 25/03/2028) Corporate Debt 7.99% LIC Housing Finance Ltd NCD (MD 12/07/2029) [Put120721] 8.375% Exim Bank MD 24/07/2025 (Sr. S 02-2025) 8.39% Power Finance Corpn. Ltd. NCD (MD 19/04/2025) 7.40% HDFC Ltd NCD (MD 28/02/2030) 7.52% NHPC Ltd NCD (MD 28/02/2030) 7.52% NHPC Ltd NCD SR -22 STRP A (MD 06/06/2023) 5.27% NABARD NCD SR 228 (MD 23/07/2024) 8.23% Rural Electrification Corpn. Ltd. NCD (MD 23/01/2025) 7.85% indian Hotels Co Ltd (MD 15/04/2022) S-1 8.51% NABARD NCD (MD 19/12/2033) Series LTIF 3C	0.03 0.03 0.02 0.02 9.01 6.95 2.06 27.81 11.06 10.39 4.28 1.20 0.88 48.47 8.35 8.04 7.06 6.31 6.30 5.20 2.80 1.76 1.46
Voltas Limited GAIL (India) Limited Crompton Greaves Consumer Electricals Limited Container Corporation Of India Limited Indraprastha Gas Limited MMI, Deposits, CBLO & Others TREP-01 Feb 2022 Cash & Cash Equivalent Pension Growth Fund Government Securities 7.18% State Developement Loan-Maharashtra 2022 (MD 28/06/2029) 7.59% 601 2029 (MD 20/03/2029) 5.15% 601 2029 (MD 20/03/2029) 5.15% 601 2029 (MD 09/11/2025) 8.17% 601 2044 (MD 01/12/2044) 6.01% 601 2028 (MD 25/03/2028) Corporate Debt 7.99% LIC Housing Finance Ltd.NCD (MD 12/07/2029) [Put120721] 8.375% Exim Bank MD 24/07/2025 (Sr. S 02-2025) 8.39% Power Finance Corpn. Ltd. NCD (MD 19/04/2025) 7.40% HDFC Ltd NCD (MD 28/02/2030) 7.52% NHPC Ltd NCD SR 228 (MD 23/07/2024) 8.23% Rural Electrification Corpn. Ltd. NCD (MD 23/01/2025) 7.85% Indian Hotels Co Ltd (MD 15/04/2022) S-1	0.03 0.03 0.02 0.02 9.01 6.95 2.06 27.81 11.06 10.39 4.28 1.20 0.88 48.47 8.35 8.04 7.06 6.31 6.30 5.20 2.80 1.76
Voltas Limited GAIL (India) Limited Crompton Greaves Consumer Electricals Limited Container Corporation Of India Limited Indraprastha Gas Limited MMI, Deposits, CBLO & Others TREP-01 Feb 2022 Cash & Cash Equivalent Pension Growth Fund Government Securities 7.18% State Developement Loan-Maharashtra 2022 (MD 28/06/2029) 7.59% 601 2029 (MD 20/03/2029) 5.15% 601 2024 (MD 09/11/2025) 8.17% 601 2025 (MD 09/11/2025) 8.17% 601 2028 (MD 25/03/2028) Corporate Debt 7.99% LIC Housing Finance Ltd.NCD (MD 12/07/2029) [Put120721] 8.375% Exim Bank MD 24/07/2025 (Sr. S 02-2025) 8.39% Power Finance Corpn. Ltd. NCD (MD 19/04/2025) 7.52% NHPC Ltd NCD (MD 28/02/2030) 7.52% NHPC Ltd NCD (MD 28/02/2030) 7.52% NHPC Ltd NCD SR v2 STRRP A (MD 06/06/2023) 5.27% NABARD NCD SR 228 (MD 23/07/2024) 8.23% Rural Electrification Corpn. Ltd. NCD (MD 23/01/2025) 7.85% Indian Hotels Co Ltd (MD 15/04/2022) S-1 8.51% NABARD NCD (MD 19/12/2033) Series LTIF 3C 9.70% L&T Infra Debt Fund Ltd NCD (MD 10/06/2024) Option	0.03 0.03 0.02 0.02 9.01 6.95 2.06 27.81 11.06 10.39 4.28 1.20 0.88 48.47 8.35 8.04 7.06 6.31 6.30 5.20 2.80 1.76 1.46
Voltas Limited GAIL (India) Limited Crompton Greaves Consumer Electricals Limited Container Corporation Of India Limited Indraprastha Gas Limited MMI, Deposits, CBLO & Others TREP-01 Feb 2022 Cash & Cash Equivalent Pension Growth Fund Covernment Securities 7.18% State Developement Loan-Maharashtra 2022 (MD 28/06/2029) 7.59% 601 2029 (MD 20/03/2029) 5.15% 601 2029 (MD 20/03/2029) 5.15% 601 2025 (MD 09/11/2/2044) 6.01% 601 2028 (MD 25/03/2028) Corporate Debt 7.99% LIC Housing Finance Ltd.NCD (MD 12/07/2029) [Put120721] 8.375% Exim Bank MD 24/07/2025 (Sr. S 02-2025) 8.39% Power Finance Corpn. Ltd. NCD (MD 19/04/2025) 7.52% NHBC Ltd NCD (MD 28/02/2030) 7.52% NHPC Ltd NCD (MD 28/02/2030) 5.27% NABARD NCD SR 228 (MD 23/07/2024) 8.23% Rural Electrification Corpn. Ltd. NCD (MD 023/01/2025) 7.85% Indian Hotels Co Ltd (MD 15/04/2022) S-1 8.51% NABARD NCD (MD 19/12/2033) Series LTIF 3C 9.70% L&T Infra Debt Fund Ltd NCD (MD 10/06/2024) Option Equity	0.03 0.03 0.02 0.02 9.01 6.95 2.06 27.81 11.06 10.39 4.28 1.20 0.88 48.47 8.35 8.04 7.06 6.31 6.30 5.20 2.80 1.76 1.46 1.19
Voltas Limited GAIL (India) Limited Crompton Greaves Consumer Electricals Limited Container Corporation Of India Limited Indraprastha Gas Limited MMI, Deposits, CBLO & Others TREP-01 Feb 2022 Cash & Cash Equivalent Pension Growth Fund Government Securities 7.18% State Developement Loan-Maharashtra 2022 (MD 28/06/2029) 7.59% 601 2029 (MD 20/03/2029) 5.15% 601 2024 (MD 09/11/2025) 8.17% 601 2025 (MD 09/11/2025) 8.17% 601 2028 (MD 25/03/2028) Corporate Debt 7.99% LIC Housing Finance Ltd.NCD (MD 12/07/2029) [Put120721] 8.375% Exim Bank MD 24/07/2025 (Sr. S 02-2025) 8.39% Power Finance Corpn. Ltd. NCD (MD 19/04/2025) 7.52% NHPC Ltd NCD (MD 28/02/2030) 7.52% NHPC Ltd NCD (MD 28/02/2030) 7.52% NHPC Ltd NCD SR v2 STRRP A (MD 06/06/2023) 5.27% NABARD NCD SR 228 (MD 23/07/2024) 8.23% Rural Electrification Corpn. Ltd. NCD (MD 23/01/2025) 7.85% Indian Hotels Co Ltd (MD 15/04/2022) S-1 8.51% NABARD NCD (MD 19/12/2033) Series LTIF 3C 9.70% L&T Infra Debt Fund Ltd NCD (MD 10/06/2024) Option	0.03 0.03 0.02 0.02 9.01 6.95 2.06 27.81 11.06 10.39 4.28 1.20 0.88 48.47 8.35 8.04 7.06 6.31 6.30 5.20 2.80 1.76 1.46

HDFC Bank Limited	1.50
ICICI Bank Limited	1.30
Housing Development Finance Corporation	0.99
Tata Consultancy Services Limited Kotak Mahindra Bank Limited	0.82
Larsen And Toubro Limited	0.63
Hindustan Unilever Limited	0.54
State Bank Of India	0.52
Axis Bank Limited ITC Limited	0.48
Bajaj Finance Limited	0.39
Bharti Airtel Limited	0.35
HCL Technologies Limited Maruti Suzuki India Limited	0.30
Asian Paints Limited	0.30
Ultratech Cement Limited	0.25
Tata Steel Limited	0.23
Dr Reddy Laboratories Sun Pharmaceuticals Industries Limited	0.23
Tata Motors Limited	0.22
Titan Company Limited	0.21
Bajaj Finserv Limited	0.21
Tech Mahindra Limited	0.19
Ashok Leyland Limited FV 1 Hindalco Industries Limited	0.19
Power Grid Corporation Of India Limited	0.18
NTPC Limited	0.17
J.K. Lakshmi Cement Limited	0.16
Bajaj Auto Limited	0.16
Krsnaa Diagnostics ISW Steels Limited	0.15
Wipro Limited	0.13
Cipla Limited FV 2	0.14
Eicher Motors Limited	0.14
Bharat Forge Limited FV 2 Oil And Natural Gas Corporation Limited	0.14
Mahindra And Mahindra Limited	0.14
Honeywell Automation India Ltd	0.13
Tata Power Company Limited	0.13
Dalmia Bharat Limited Tata Consumer Products Ltd	0.12
Adani Ports And Special Economic Zone Limited	0.12
Indusind Bank Limited	0.12
SBI Life Insurance Company Limited	0.11
Britannia Industries Limited	0.11
Divis Laboratories Limited Zee Entertainment Enterprises Limited	0.11 0.10
Jubilant Foodworks Limited	0.10
Dabur India Limited	0.10
DLF Limited	0.10
Max Financial Services Limited Indian Oil Corporation Limited	0.10
HDFC Standard Life Insurance Company Limited	0.09
Bharat Petroleum Corporation Limited	0.09
UPL Limited	0.09
Shriram Transport Finance Company Limited Sona BLW Precision Forgings Limited	0.09
Nestle India Limited	0.08
Cholamandalam Investment And Finance Company	0.07
Limited Container Corporation Of India Limited	
GAIL (India) Limited	0.06
PI Industries Limited	0.05
Crompton Greaves Consumer Electricals Limited	0.05
Voltas Limited Indraprastha Gas Limited	0.05
MMI, Deposits, CBLO & Others	4.52
TREP-01 Feb 2022 Cash & Cash Equivalent	1.79 2.73
cuan a cuan Equivatent	2.1 J

Pension Enrich Fund	
Government Securities	33.87
8.28% GOI 2027 (MD 21/09/2027)	10.59
5.63% GOI 2026 (MD 12/04/2026)	7.68
7.59% GOI 2026 (MD 11/01/2026)	4.92
6.67% GOI 2035 (MD 15/12/2035)	2.98
6.19% GOI 2034 (MD 16/09/2034)	2.88
8.60% GOI 2028 (MD 02/06/2028)	1.72
9.15% GOI 2024 (MD 14/11/2024)	1.70
9.95% Food Corporation Of India NCD (MD 07/03/2022)	1.40

Corporate Debt	29.92
9.25% Power Grid Corporation Ltd NCD (MD 09/03/2027)	8.72
5.27% NABARD NCD SR 22B (MD 23/07/2024)	5.37
8.12% Export Import Bank Of India NCD (MD 25/04/2031)	3.97
SR-T02	
8.51% NABARD NCD (MD 19/12/2033) Series LTIF 3C	1.72
9.37% Power Finance Corporation Ltd NCD	1.68
(MD 19/08/2024)	1.00
8.05% NTPC Ltd NCD (MD 05/05/2026)-Series 60	1.65
10.70% IRFC NCD (MD 11/09/2023)	1.26
9.02% Rural Electrification Corpn. Ltd. NCD	0.96
(MD 19/11/2022)	0.90
8.55% HDFC Ltd NCD (MD 27/03/2029)	0.85
8.49% L&T Infra Debt Fund Ltd NCD (MD 28/01/2025)	0.83
8.25% Indian Railway Fin Corp NCD (MD 28/02/2024)	0.82
8.02% BPCL Ltd NCD (MD 11/03/2024)	0.82
9.15% Export Import Bank Of India NCD (MD 05/09/2022)	0.64
9.70% L&T Infra Debt Fund Ltd NCD (MD 10/06/2024)	0.00
Option	0.63

Uption	1
Equity	33.44
Reliance Industries Limited	3.04
HDFC Bank Limited	2.73
Infosys Limited	2.67
ICICI Bank Limited	2.41
Housing Development Finance Corporation	1.74
Tata Consultancy Services Limited	1.42
Kotak Mahindra Bank Limited	1.07
Hindustan Unilever Limited	0.97
Larsen And Toubro Limited	0.96
State Bank Of India	0.91
Axis Bank Limited	0.81
ITC Limited	0.74
Bajaj Finance Limited	0.65
Bharti Airtel Limited	0.59
Maruti Suzuki India Limited	0.53
HCL Technologies Limited	0.52
Asian Paints Limited	0.49
Ultratech Cement Limited	0.49
Tata Steel Limited	0.39
Dr Reddy Laboratories	0.37
Sun Pharmaceuticals Industries Limited	0.36
Titan Company Limited	0.35
Tata Motors Limited	0.34
Tech Mahindra Limited	0.33
Ashok Leyland Limited FV 1	0.32
Bajaj Finserv Limited	0.32
Eicher Motors Limited	0.31
Hindalco Industries Limited	0.30
Power Grid Corporation Of India Limited	0.29
NTPC Limited	0.28
Bajaj Auto Limited	0.28
J.K. Lakshmi Cement Limited	0.27
Krsnaa Diagnostics	0.25
Wipro Limited	0.25
JSW Steels Limited	0.25
Bharat Forge Limited FV 2	0.24
Cipla Limited FV 2	0.24
Mahindra And Mahindra Limited	0.23
Oil And Natural Gas Corporation Limited	0.23
Dalmia Bharat Limited	0.22
Tata Power Company Limited	0.22
Divis Laboratories Limited	0.21
Tata Consumer Products Ltd	0.20
Honeywell Automation India Ltd	0.20
Adani Ports And Special Economic Zone Limited	0.20
Indusind Bank Limited	0.20
SBI Life Insurance Company Limited	0.19
Nestle India Limited	0.19
Britannia Industries Limited	0.18
Jubilant Foodworks Limited	0.18
Max Financial Services Limited	0.10
Dabur India Limited	0.17
DLF Limited	0.17
Godrej Consumer Products Limited	
	0.17
Zee Entertainment Enterprises Limited	0.16
Indian Oil Corporation Limited	0.16
HDFC Standard Life Insurance Company Limited	0.15
Bharat Petroleum Corporation Limited	0.15
UPL Limited	0.15

Figures in percentage (%)

Shriram Transport Finance Company Limited	0.14
Sona BLW Precision Forgings Limited	0.13
Cholamandalam Investment And Finance Company Limited	0.12
GAIL (India) Limited	0.09
Container Corporation Of India Limited	0.09
Crompton Greaves Consumer Electricals Limited	0.09
PI Industries Limited	0.09
Voltas Limited	0.08
Indraprastha Gas Limited	0.07
MMI, Deposits, CBL0 & Others	2.77
TREP-01 Feb 2022	0.59
Cash & Cash Equivalent	2.18

Linked Discontinued Policy Fund

Government Securities	67.32
6.84% GOI 2022 (MD 19/12/2022)	10.99
7.37% GOI 2023 (MD 16/04/2023)	6.76
8.13% GOI (MD 21/09/2022)	6.72
364 Days TBill (MD 10/11/2022)	4.67
7.16% GOI 2023 (MD 20/05/2023)	4.07
8.08% GOI (MD 02/08/2022)	4.46
3.96% GOI 2022 (MD 09/11/2022)	4.40
	4.30
4.26% GOI 2023 (MD 17/05/2023)	
364 Days TBill (MD 19/01/2023)	3.36
8.35% GOI 2022 (M/D. 14.05.2022)	2.22
364 Days TBill (MD 13/05/2022)	2.17
364 Days TBill (MD 05/01/2023)	2.10
6.17% GOI 2023 (MD 12/06/2023)	1.78
364 Days TBill (MD 12/01/2023)	1.47
6.30% GOI 2023 (MD 09/04/2023)	1.34
5.09% GOI (MD 13/04/2022)	1.32
364 Days TBill (MD 25/08/2022)	1.29
0% STRIPS GOI 2061(MD 22/02/2023)	1.27
8.15% GOI 2022 (MD 11/06/2022)	0.89
364 Days TBill (MD 26/01/2023)	0.84
0% STRIPS GOI 2061 (MD 22/08/2023)	0.41
8.20% GOI (MD 15/02/2022)	0.04
MMI, Deposits, CBLO & Others	32.68
NABARD Cd (MD 18/01/2023)	5.37
Bank Of Baroda CD (MD 12/01/2023)	3.44
Kotak Mahindra Bank CD (MD 03/06/2022)	3.02
Export Import Bank Of India CD (MD 02/08/2022)	2.58
Kotak Mahindra Investments Ltd CP (MD 18/01/2023)	2.50
Kotak Mahindra Prime Ltd CP (MD 15/04/2022)	2.17
Axis Bank Ltd CD (MD 28/04/2022)	2.17
Axis Bank Ltd CD (MD 13/05/2022)	2.17
Axis Bank Ltd CD (MD 09/12/2022)	2.11
Cholamandalam Invst And Finance CP (MD 14/03/2022)	1.57
TREP-01 Feb 2022	1.31
Dabur India Limited CP (MD 24/08/2022)	1.28
Federal Bank Ltd CD (MD 13/05/2022)	1.13
Kotak Mahindra Bank CD (MD 18/10/2022)	0.85
Kotak Mahindra Prime Ltd CP (MD 07/11/2022)	0.17
Cash & Cash Equivalent	0.85
Pension Discontinued Policy Fund	
Government Securities	63.41
6.84% GOI 2022 (MD 19/12/2022)	34.23
8.35% GOI 2022 (M/D. 14.05.2022)	6.29
364 Days TBill (MD 13/05/2022)	6.15
364 Days TBill (MD 05/01/2023)	5.97
364 Days TBill (MD 19/01/2023)	5.96
364 Days TBill (MD 10/11/2022)	4.82
MMI, Deposits, CBLO & Others	36.59
Kotak Mahindra Bank CD (MD 03/06/2022)	6.13
Dabur India Limited CP (MD 24/08/2022)	6.08
NABARD CD (MD 18/01/2023)	5.95
Kotak Mahindra Investments Ltd CP (MD 18/01/2023)	5.92
Bank Of Baroda CD (MD 12/01/2023)	4.76
Cholamandalam Invst And Finance CP (MD 14/03/2022)	2.47
Federal Bank Ltd CD (MD 13/05/2022)	2.46
TREP-01 Feb 2022	2.43
Cash & Cash Equivalent	0.38
cash a cash Equivalent	0.50

For any service related queries, please contact us:

<u>ि</u> 1800 270 7000

care.lifeinsurance@adityabirlacapital.com

adityabirlasunlifeinsurance.com

Aditya Birla Sun Life Insurance Company Limited

(Formerly known as Birla Sun Life Insurance Company Limited) Write to us at: Customer Service, Aditya Birla Sun Life Insurance Company Limited, G Corp Tech Park, 6th Floor, Kasar Wadavali, Ghodbunder Road, Thane - 400601. Registered office: Aditya Birla Sun Life Insurance Company Limited, One Indiabulls Centre, Tower 1, 16th Floor, Jupiter Mill Compound, 841, Senapati Bapat Marg, Elphinstone Road, Mumbai - 400 013 Tel. No. +91 22 6723 9100 | CIN: U99999MH2000PLC128110 | Reg. No. 109



adityabirlacapital.com

All Rights Reserved. No part of this publication may be reproduced or transmitted in any form or by any means, electronic or mechanical, including photocopy, recording or any information storage and retrieval system, without permission in writing from Aditya Birla Sun Life Insurance Company Limited.