

# **LIFE INSURANCE**





PROTECTING INVESTING FINANCING ADVISING

Index	Page No.
Market Outlook	1
Fund Management Details	3
Investment Performance	4
Liquid Plus	6
Assure Fund	7
Income Advantage Fund	8
Income Advantage Guaranteed Fund	9
Protector Fund	10
Builder Fund	11
Balancer Fund	12
Enhancer Fund	13
Creator Fund	14
Magnifier Fund	15
Maximiser Fund	16
Maximiser Guaranteed Fund	17
Super 20 Fund	18
Multiplier Fund	19
Pure Equity Fund	20
Value & Momentum Fund	21
Capped Nifty Index Fund	22
Asset Allocation Fund	23
MNC Fund	24
Platinum Premier Fund	25
Platinum Advantage Fund	26
Foresight Single Pay Fund	27
Foresight 5 Pay Fund	28
Titanium I Fund	29
Pension Nourish Fund	30
Pension Growth Fund	31
Pension Enrich Fund	32
Linked Discontinued Policy Fund	33
Pension Discountinued Fund	34
Annexure	35

# **Market Update**

#### **Economy Review**

The key events in the month were -

#### **Domestic Factors**

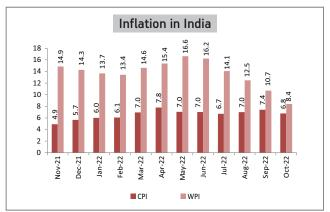
- a) GDP- India's Real GDP grew 6.3% in Q2FY23 in line with estimates. Government consumption continued to lag private consumption even in Q2FY23, de-growing by 4.4%.
- b) GST Collection GST collection for the month of October 2022 (collected in November) was Rs 1.46tn, a surge of 11% on an annual basis.
- c) Manufacturing PMI- India's manufacturing PMI data marginally edged up from 55.3 in October'2022 to 55.7 in November'2022. This was largely attributed to significant increases in new orders and production, reflecting resilience in demand and ease off in cost pressure.
- d) Trade Deficit- October'2022 trade deficit widened to \$26.9bn as exports declined 15.8% mom due to slowing global demand while imports declined 7.3% mom.

#### **Global Factors**

- a) US PMI- The United States Manufacturing sector continues to show signs of weakness as the PMI number breached the 50 mark for November'2022, came in at 49.
- b) US Inflation-Inflation in US moderated to 7.7% in October Vs 8.2% in September'2022.
- c) China- Massive protests emerged in China due to lockdown and restrictions to contain COVID outbreak leading to contraction in PMI (below 50 for both manufacturing and service).
- d) Crude Oil Prices- Brent crude corrected by around 10% last month on global recession fears coupled with continued lockdowns in China.

#### **Domestic Macro Economic Data**

**Inflation-** CPI inflation eased to 6.8% in October'2022 from 7.4% in September'2022 due to base effect, MoM decline came from food. WPI inflation came in at 8.4% in October'2022 lowest in the last 18 months.



Source: Tradingeconomics.com

## Market Update

#### **Outlook for Equities**

Nifty moved up 4.1% in November leading to an all-time high close. Mid-cap and small-cap indices underperformed large-cap indices and were up 2% and 3%, respectively. Strong FII flows, good Q2 results, lower-than-expected US CPI inflation that fuelled hopes that the Fed could tone down its aggressive pace of interest rate hikes and falling crude oil prices drove the Nifty to a new high. However, geo-political tensions, global slowdown and massive protests in China over lockdown weighed on investor sentiment.

On the domestic front, strong GST collection, inline real GDP for Q2FY23 and softening inflation numbers helped the equity markets. State elections for HP was held on 12th November and for Gujarat will be held from 1st to 5th December 2022 in two phases. Results for both elections will be declared on 8th Dec 2022. FIIs buying was very strong in the month of November specially on last day of the month which saw MSCI Global index rebalance. FII bought \$4.7bn of equities while DII sold \$0.8bn worth of equities in the month of November.

Post the recent run up, Nifty is currently trading at ~20x FY24 P/E. Indian economy is doing well with strong Manufacturing and Services PMI data and strong tax collections. Bank credit growth has picked up strongly to around 18%. On the caution front, India's CAD is expected to be around 3.5% of the GDP as the import bill has risen due to higher oil and coal prices while exports have slowed down. We expect Nifty earnings to grow at around 14% CAGR from FY22-24. Indian equity markets are likely to consolidate in a range for some time on global slowdown fears.



INDEX	30-Nov-22	31-Oct-22	% Change	
Nifty	18758.35	18012.20	4.14%	
Sensex	63099.65	60746.59	3.87%	
BSE 100	19081.70	18405.94	3.67%	
Dow Jones	34589.77	32732.95	5.67%	
Nikkei	27968.99	27587.46	1.38%	
Hang Seng	18597.23	14687.02	26.62%	
Nasdaq	11468.00	10988.15	4.37%	

#### **Outlook for Debt**

November month remained one of wait and watch as market tried to read cues from global factors on the trajectory of rates path. Domestic data points did not show a clear direction however expectations turned towards slower rate hikes globally and thus eased pressure on India and other emerging markets to hike aggressively.

Real GDP growth for July-September Q2FY23 was at 6.3% amid favourable base effects even as industrial activity contracted. Gross Fixed Capital Formation growth of 10.4% and private consumption growth of 9.7% aided growth in Q2FY23. Government consumption however, contracted by 4.4%. On the production side, services growth led followed by agriculture growth. Industrial sector however contracted led by contraction in manufacturing activity while construction registered growth. Contact-based services such as trade, hotels, transport, led the growth within services at followed by financial services and real estate.

Gross tax revenue showed growth of 18% in 7MFY23 standing at 58.4% of FY2023BE, whereas net tax revenue registered growth of 11.2%. Expenditure side was led by a sharp rise in transfer to states for capex and increase in pace of expenditure for roads and railways. Fiscal deficit in 7MFY23 remained in check at 45.6% of FY2023BE. GST collections for October (collected in November) stood at Rs 1.46 tn. Trade deficit in October'22 stood at \$26.9 bn. October exports, at \$29.8 bn fell by 16.7% YoY, imports, at \$56.7 bn, increased by 5.7% YoY. This was mainly due to a fall in non-oil imports as oil imports remained steady.

Infrastructure output growth was at 0.1% in October'2022. Growth was led by fertilizer production, steel and coal production. On the other hand, cement production contracted, natural gas production fell along with refinery products and crude oil production. September IIP registered a growth of 3.1% YoY with a favourable base. On a sectoral basis, all components reported positive growth led by electricity production. October CPI inflation fell sharply to 6.8% despite rising food prices. October core inflation remained steady at 6.3%. WPI inflation continued to fall sharply with October print at 8.4%. Favourable base effects continued to pull down WPI inflation even as momentum reverted marginally to positive.

Global news reflected minutes of the November FOMC meeting pointing to members' considering smaller rate increases as they evaluate the impact of monetary tightening on growth. US 10-year declined by 50 bps during November to close at 3.50% as market anticipated smaller 50 bps rate hike by FOMC in December. Brent crude oil prices also declined by nearly 10% to ~\$85/bbl as demand concerns from China overshadowed supply side concerns.

In the near-term RBI MPC in December, FOMC meeting and impact of supply on demand as well as global commodity prices will be watched for further cues on interest rates. 10 year yield closed at 7.28% on 30th November 2022 lower by 17 bps. In the near term 10 year is likely to remain between 7.10%-7.40%. Spread of 10 year Gsec with 10 year corporate bond is 20 bps and likely to remain between 20-40 bps.



Key Indices	30-Nov-22	31-Oct-22	% Change		
10 Year G-Sec	7.28	7.45	-2.22%		
5 Year G-Sec	7.13	7.37	-3.27%		
91 Day T Bill	6.37	6.42	-0.78%		
364 Day T-Bill	6.84	6.87	-0.44%		
Call Rates	5.82	6.21	-6.28%		

# Fund Management Details

Debt Funds	SFIN No	Fund Manager
Liquid Plus	ULIF02807/10/11BSLLIQPLUS109	Ms. Richa Sharma
Assure Fund	ULIF01008/07/05BSLIASSURE109	Ms. Richa Sharma
Income Advantage Fund	ULIF01507/08/08BSLIINCADV109	Ms. Richa Sharma
Income Advantage Guaranteed Fund	ULIF03127/08/13BSLIINADGT109	Ms. Richa Sharma

Balanced Funds	SFIN No	Fund Manager			
Balancea Fanas	SI IIVINO	Equity	Debt		
Protector Fund	ULIF00313/03/01BSLPROTECT109	Mr. Sujit Lodha	Ms. Richa Sharma		
Builder Fund	ULIF00113/03/01BSLBUILDER109	Mr. Sujit Lodha	Ms. Richa Sharma		
Balancer Fund	ULIF00931/05/05BSLBALANCE109	Mr. Sujit Lodha	Ms. Richa Sharma		
Enhancer Fund	ULIF00213/03/01BSLENHANCE109	Mr. Sameer Mistry Ms. Richa Sharm			
Creator Fund	ULIF00704/02/04BSLCREATOR109	Mr. Sujit Lodha Ms. Richa Sharn			

Equity Funds	SFIN No	Fund Manager				
		Equity	Debt			
Magnifier Fund	ULIF00826/06/04BSLIIMAGNI109	Mr. Bhaumik Bhatia	Ms. Richa Sharma			
Maximiser Fund	ULIF01101/06/07BSLIINMAXI109	Mr. Sameer Mistry	-			
Maximiser Guaranteed Fund	ULIF03027/08/13BSLIMAXGT109	Mr. Sameer Mistry	-			
Super 20 Fund	ULIF01723/06/09BSLSUPER20109	Mr. Sameer Mistry	-			
Multiplier Fund	ULIF01217/10/07BSLINMULTI109	Mr. Bhaumik Bhatia	-			
Pure Equity Fund	ULIF02707/10/11BSLIPUREEQ109	Mr. Sameer Mistry	-			
Value & Momentum Fund	ULIF02907/10/11BSLIVALUEM109	Mr. Bhaumik Bhatia	-			
Capped Nifty Index Fund	ULIF03530/10/14BSLICNFIDX109	Mr. Bhaumik Bhatia	-			
MNC Fund	ULIF03722/06/18ABSLIMUMNC109	Mr. Sameer Mistry	Ms. Richa Sharma			

Asset allocation Fund	SFIN No	Fund Manager				
Asset anotation i unu	St 114 110	Equity	Debt			
Asset Allocation Fund	ULIF03430/10/14BSLIASTALC109	Mr. Sameer Mistry	Ms. Richa Sharma			

Pension Funds	SFIN No	Fund Manager			
	21.11.11	Equity	Debt		
Pension Nourish Fund	ULIF00604/03/03BSLNOURISH109	Mr. Bhaumik Bhatia	Ms. Richa Sharma		
Pension Growth Fund	ULIF00504/03/03BSLIGROWTH109	Mr. Bhaumik Bhatia	Ms. Richa Sharma		
Pension Enrich Fund	ULIF00404/03/03BSLIENRICH109	Mr. Bhaumik Bhatia Ms. Richa Sharma			

Guaranteed NAV Funds	SFIN No	Fund Manager			
		Equity	Debt		
Platinum Premier Fund	ULIF02203/02/10BSLPLATPR1109	Mr. Sameer Mistry	Ms. Richa Sharma		
Platinum Advantage Fund	ULIF02408/09/10BSLPLATADV109	Mr. Sameer Mistry	Ms. Richa Sharma		
Foresight Single Pay Fund	ULIF02610/02/11BSLFSITSP1109	Mr. Sameer Mistry	Ms. Richa Sharma		
Foresight 5 Pay Fund	ULIF02510/02/11BSLFSIT5P1109	Mr. Sameer Mistry	Ms. Richa Sharma		
Titanium I Fund	ULIF01911/12/09BSLITITAN1109	Mr. Sameer Mistry	Ms. Richa Sharma		

Discontinued Policy Funds	SFIN No	Fund Manager
Linked Discontinued Policy Fund	ULIF03205/07/13B\$LILDI\$109	Ms. Richa Sharma
Pension Discontinued Policy Fund	ULIF03305/07/13BSLIPNDIS109	Ms. Richa Sharma

Fund Manager	No. of Funds Managed								
i ullu Mallagei	Debt Fund	Balanced Fund			Guaranteed NAV Fund	Pension Fund	Discontinued Policy Fund		
Mr. Sameer Mistry	-	1	5	1	5	-	-		
Mr. Sujit Lodha	-	4	-	-	-	-	-		
Mr. Bhaumik Bhatia	-	-	4	-	-	3	-		
Ms. Richa Sharma	4	5	2	1	5	3	2		

# Performance at a glance as on 30th November 2022

#### **Individual Funds** Figures in percentage (%)

Returns	Period	Liquid Plus	ВМ	Assure	ВМ	Income Advantage	вм	Income Advantage Guarantee	вм	Protector	ВМ
	1 month	0.43	0.46	0.76	0.76	1.29	1.09	1.23	1.06	1.43	1.40
Absolute	3 months	1.27	1.25	1.04	0.84	1.33	0.97	1.14	0.88	1.39	1.30
	6 months	2.38	2.27	2.49	2.39	3.52	3.15	3.28	2.97	4.05	4.19
	1 Year	3.83	3.64	2.72	2.08	2.28	1.28	2.05	0.92	2.56	1.87
	2 Years	3.43	3.03	3.28	2.67	2.93	2.03	2.49	1.67	4.14	3.65
0.4.00	3 Years	3.99	3.23	5.08	.08 4.77 5.63 4.39	5.08	4.03	5.86	5.81		
CAGR	4 Years	4.75	3.88	6.29	5.85	7.41	5.78	6.83	5.41	7.24	6.93
	5 Years	5.14	4.35	6.29	5.57	6.88	5.29	6.28	4.92	6.54	6.15
	Since Inception	6.47	5.82	8.17	6.63	9.00	6.83	7.59	6.40	8.17	7.26

Returns	Period	Builder	ВМ	Balancer	вм	Enhancer	ВМ	Creator	вм	Magnifier	ВМ
	1 month	1.83	1.63	1.86	1.73	1.90	1.84	2.25	2.31	3.24	3.07
Absolute	3 months	1.92	1.66	2.12	1.77	2.19	1.94	3.04	2.65	4.48	3.86
	6 months	5.35	5.11	5.39	5.42	5.94	5.88	7.99	7.69	12.07	10.68
	1 Year	3.74	2.75	4.03	2.89	3.89	3.32	6.11	5.00	9.29	7.86
	2 Years	6.00	5.41	7.37	5.99	7.62	6.87	11.22	10.39	19.24	16.55
0400	3 Years	7.22	7.04	8.46	7.34	8.11	7.92	10.81	10.10	14.95	13.13
CAGR	4 Years	8.36	7.79	9.21	7.91	8.59	8.31	10.87	9.80	13.34	11.66
	5 Years	7.42	6.85	8.24	6.89	7.32	7.21	9.33	8.41	10.93	9.86
	Since Inception	9.75	8.12	9.69	7.84	10.45	8.92	11.68	9.32	12.92	11.92

Returns	Period	Maximiser	ВМ	Maximiser Guarantee		вм	Multiplier	ВМ	Pure Equity	Value Momentum	ВМ	Capped Nifty Index	Asset Allocation	MNC
	1 month	3.35	3.23	3.38	3.94	3.41	2.16	1.66	1.26	3.73	3.23	3.79	3.10	1.27
Absolute	3 months	4.85	4.01	4.85	6.51	5.15	3.06	1.36	3.04	5.83	4.01	5.29	3.90	-1.26
	6 months	12.96	11.16	13.12	14.34	11.66	14.53	11.43	12.75	13.55	11.16	13.67	11.18	8.23
	1 Year	10.15	8.09	11.31	13.08	8.43	7.28	6.27	5.67	13.65	8.08	12.52	11.77	2.69
	2 Years	20.78	17.37	19.86	19.72	16.18	23.81	23.11	21.42	23.11	17.37	21.70	9.15	9.89
0400	3 Years	16.59	13.60	16.21	16.77	13.07	19.82	19.64	19.56	17.50	13.59	17.06	11.14	8.47
CAGR	4 Years	14.82	12.03	13.93	15.40	12.43	15.39	13.80	15.66	12.78	12.02	14.62	11.31	-
	5 Years	12.07	10.11	11.62	13.80	11.42	9.55	8.24	11.92	5.74	10.10	12.76	10.08	-
	Since Inception	10.85	8.56	12.93	12.78	9.86	12.54	8.49	16.12	11.73	10.47	12.63	11.24	8.45

- 111				Benchmark Composition			OFIN	
Fund Name	Weightage	ghtage Index Weightage		Index	Weightage	Index	SFIN	
Liquid Plus	-	-	-	-	100%	Crisil Liquid Fund Index	ULIF02807/10/11BSLLIQPLUS109	
Assure	-	-	100%	Crisil Short Term Bond Fund Index	-	-	ULIF01008/07/05BSLIASSURE109	
Income Advantage	-	-	80%	Crisil Composite Bond Fund Index	20%	Crisil Liquid Fund Index	ULIF01507/08/08BSLIINCADV109	
Income Advantage Guaranteed	-	-	80%	Crisil Composite Bond Fund Index	20%	Crisil Liquid Fund Index	ULIF03127/08/13BSLIINADGT109	
Protector	10%	BSE 100	80%	Crisil Composite Bond Fund Index	10%	Crisil Liquid Fund Index	ULIF00313/03/01BSLPROTECT109	
Builder	20%	BSE 100	70%	Crisil Composite Bond Fund Index	10%	Crisil Liquid Fund Index	ULIF00113/03/01BSLBUILDER109	
Balancer	25%	BSE 100	65%	Crisil Composite Bond Fund Index	10%	Crisil Liquid Fund Index	ULIF00931/05/05BSLBALANCE109	
Enhancer	30%	BSE 100	60%	Crisil Composite Bond Fund Index	10%	Crisil Liquid Fund Index	ULIF00213/03/01BSLENHANCE109	
Creator	50%	BSE 100	40%	Crisil Composite Bond Fund Index	10%	Crisil Liquid Fund Index	ULIF00704/02/04BSLCREATOR109	
Magnifier	85%	BSE 100	-	-	15%	Crisil Liquid Fund Index	ULIF00826/06/04BSLIIMAGNI109	
Maximiser	90%	BSE 100	-	-	10%	Crisil Liquid Fund Index	ULIF01101/06/07BSLIINMAXI109	
Maximiser Guaranteed	-	-	-	-	-	-	ULIF03027/08/13BSLIMAXGT109	
Super 20	90%	BSE Sensex	-	-	10%	Crisil Liquid Fund Index	ULIF01723/06/09BSLSUPER20109	
Multiplier	90%	Nifty Midcap 100	-	-	10%	Crisil Liquid Fund Index	ULIF01217/10/07BSLINMULTI109	
Pure Equity	-	-	-	-	-	-	ULIF02707/10/11BSLIPUREEQ109	
Value & Momentum	90%	BSE 100	-	-	10%	Crisil Liquid Fund Index	ULIF02907/10/11BSLIVALUEM109	
Asset Allocation	-	-	-	-	-	-	ULIF03430/10/14BSLIASTALC109	
MNC	-	-	-	-	-	-	ULIF03722/06/18ABSLIMUMNC109	
Capped Nifty Index	-	-	-	-	-	-	ULIF03530/10/14BSLICNFIDX109	

Disclaimer:
This document is issued by ABSL. While all reasonable care has been taken in preparing this document, no responsibility or liability is accepted for errors of fact or for any opinion expressed herein. This document is for information purposes only. It does not constitute any offer, recommendation or solicitation to any person to enter into any transaction or adopt any investment strategy, nor does it constitute any prediction of likely future movements in NAVs. Past performance is not necessarily indicative of future performance. We have reviewed the report, and in so far as it includes current or historical information, it is believed to be reliable though its accuracy or completeness cannot be guaranteed. Neither Aditys Birlia Sub-Life Insurance Company, Limited, nor any person connected with it, accepts any liability arising from the use of this document. You are advised to make your own independent judgment with respect to any matter contained herein. The investment risk is insurance possible. The name of the funds do not in any way indicate their quality, future prospects or returns. The premium paid in unit linked life insurance policies are subject to investment in the answer of the units prace of the units may go up or down based on the performance of investment fund and factors influencing the capital market and the policyholder is responsible for his/Fer decisions insurance is the subject market subject market subject market subject market subject market subject market products nor investment fund and factors influencing the capital market and the policyholder is responsible for his/Fer decisions insurance is the subject market subject market subject market products nor invest premiums. IRDA

eiving such phone calls are requested to lodge a police complaint along with details of phone call, number.

# Performance at a glance as on 30th November 2022

#### **Guaranteed NAV Funds**

#### Figures in percentage (%)

Returns	Period	Platinum Premier	Platinum Advantage	Foresight - Single Pay	Foresight - 5 Pay	Titanium I
	1 month	0.25	0.30	0.24	0.44	-0.15
Absolute	3 months	0.76	0.85	0.72	0.79	-0.44
	6 months	1.34	1.64	1.39	1.59	-0.88
	1 Year	1.97	2.58	2.33	1.89	-1.75
	2 Years	1.45	2.08	1.95	1.81	-1.75
0.400	3 Years	1.78	1.71	2.99	1.78	-1.24
CAGR	4 Years	2.53	3.01	4.37	3.39	0.42
	5 Years	2.71	3.09	4.31	3.42	1.06
	Since Inception	6.37	5.83	7.14	5.95	5.89

#### **Pension Funds**

#### Figures in percentage (%)

Returns	Period	Pension - Nourish	вм	Pension - Growth	вм	Pension - Enrich	вм
	1 month	1.49	1.40	1.79	1.63	2.11	1.85
Absolute	3 months	1.55	1.30	2.06	1.66	2.72	2.01
	6 months	4.16	4.19	5.54	5.11	6.73	5.98
	1 Year	3.38	1.87	3.93	2.75	4.57	3.56
	2 Years	4.79	3.65	7.23	5.41	8.75	7.18
0.4.0.0	3 Years	6.84	5.81	8.45	7.04	9.62	8.10
CAGR	4 Years	8.14	6.93	9.23	7.79	9.94	8.41
	5 Years	7.31	6.15	8.36	6.85	8.51	7.30
	Since Inception	8.21	7.21	9.89	8.23	11.04	9.41

Returns	Period	Linked Discontinued Policy Fund	Pension Discontinued Policy Fund		
	1 month	0.44	0.43		
Absolute	3 months	1.20	1.21		
	6 months	2.30	2.32		
	1 Year	3.75	3.91		
	2 Years	3.46	3.56		
04.00	3 Years	3.70	3.76		
CAGR	4 Years	4.28	4.29		
	5 Years	4.64	4.63		
	Since Inception	5.35	5.33		

Found Manne				Benchmark Composition			CEIN	
Fund Name	Weightage	Index Weightage		Index	Weightage	Index	SFIN	
Platinum Premier	-	-	-	-	-	-	ULIF02203/02/10BSLPLATPR1109	
Platinum Advantage	-	-	-	-	-	-	ULIF02408/09/10BSLPLATADV109	
Foresight - Single Pay	-	-	-	-	-	-	ULIF02610/02/11BSLFSITSP1109	
Foresight - 5 Pay	-	-	-	-	-	-	ULIF02510/02/11BSLFSIT5P1109	
Titanium I	-	-	-	-	-	-	ULIF01911/12/09BSLITITAN1109	
Pension Nourish	10%	BSE 100	80%	Crisil Composite Bond Fund Index	10%	Crisil Liquid Fund Index	ULIF00604/03/03BSLNOURISH109	
Pension Growth	20%	BSE 100	70%	Crisil Composite Bond Fund Index	10%	Crisil Liquid Fund Index	ULIF00504/03/03BSLIGROWTH109	
Pension Enrich	35%	BSE 100	55%	Crisil Composite Bond Fund Index	10%	Crisil Liquid Fund Index	ULIF00404/03/03BSLIENRICH109	
Linked Discontinued Policy Fund	-	-	-	-	-	-	ULIF03205/07/13BSLILDIS109	
Pension Discontinued Policy Fund	-	-	-	-	-	-	ULIF03305/07/13BSLIPNDIS109	
						-		

#### Disclaimer:

This document is issued by ABSLI. While all reasonable care has been taken in preparing this document, no responsibility or liability is accepted for errors of fact or for any opinion expressed herein. This document is for information purposes only. It does not constitute any prefixed any person to enter into any transaction or adopt any investment strategy, nor does it constitute any prediction of likely future movements in NAVs. Past performance is not necessarily indicative of future performance. We have reviewed the report, and in so far as it includes current or historical information, it is believed to be reliable though its accuracy or completeness cannot be guaranteed. Neither Aditya Birla Sun Life Insurance Company Limited, nor any person connected with it, accepts any liability arising from the use of this document. You are advised to make your own independent judgment with respect to any matter contained herein. The investment risk in investment portfolio is borne by the policyholder. The name of the funds do not in any way indicate their quality, future prospects or returns. The premium paid in until linked life insurance policies are subject to investment risk associated with capital markets and the unit price of the units may go up or down based on the performance of investment fund and factors influencing the capital markets and the policyholder is responsible for his/her decisions Insurance is the subject matter of solicitation.

BEWARE OF SPURIOUS PHONE CALLS AND FICTITIOUS/FRAUDULENT OFFERS: IRDA clarifies to public that IRDA or its officials do not involve inactivities like sale of any kind of insurance or financial products nor invest premiums. IRDA does not announce any bonus. Public receiving such phone calls are requested to lodge a police complaint along with details of phone call, number.

#### **About The Fund**

#### Date of Inception: 09-Mar-12

OBJECTIVE: To provide superior risk-adjusted returns with low volatility at a high level of safety and liquidity through investments in high quality short term fixed income instruments - upto one year maturity.

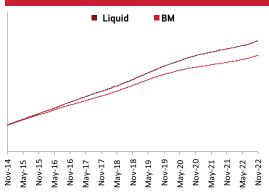
STRATEGY: Fund will invest in high quality short-term fixed income instruments – upto one year maturity. The endeavour will be to optimize returns while providing liquidity and safety with very low risk profile.

#### NAV as on 30th November 2022: ₹ 19.5966

#### **BENCHMARK:** Crisil Liquid Fund Index

### Asset held as on 30th November 2022: ₹ 251.11 Cr






						L	qui	d		BM	1						
NOV-11	May-15	Nov-15 -	May-16	Nov-16	May-17	Nov-17 -	May-18	Nov-18	May-19	Nov-19 -	May-20	Nov-20	May-21	Nov-21	May-22	Nov-22	
						SI	ECU	IRIT	ΠE	S							Holding

Asset Allocation	Rating Profile				
NCD 27.60% G-Secs 36.65% MMI, Deposits, CBL0 & Others 35.75%	A1+ 28.47% S0V 42.50%				

	3
GOVERNMENT SECURITIES	36.65%
364 Days TBill (MD 10/08/2023)	9.55%
364 Days TBill (MD 20/07/2023)	7.67%
364 Days TBill (MD 15/06/2023)	5.78%
364 Days TBill (MD 29/06/2023)	3.85%
364 Days TBill (MD 31/08/2023)	3.81%
364 Days TBill (MD 14/09/2023)	2.85%
364 Days TBill (MD 22/06/2023)	1.93%
9.52% State Developement-Andhra Pradesh	
(MD 18/12/2023)	1.22%



(MD 18/12/2023)	1.22%
CORPORATE DEBT	27.60%
5.04% IRFC NCD (MD 05/05/2023)	6.71%
5.69% REC Limited NCD (MD 30/09/2023)	5.89%
7.25% Larsen & Toubro Ltd NCD (MD 24/04/2023)	3.98%
6.98% Power Finance Corpn. Ltd. NCDpfc-Bs-198	
(MD 20/04/2023)	3.97%
8.13% Power Grid Corporation NCD (MD 25/04/2023) [D]	2.99%
7.45% LIC Housing Finance Ltd NCD (MD 10/02/2023)	1.60%
8.82% Rural Electrification Corpn. Ltd. NCD	
(MD 12/04/2023)	0.80%
7.6351% Kotak Mahindra Prime Ltd NCD (MD 23/02/2023)	0.80%
Power Finance Corporation Ltd Tx Sr-19 ZCB	
(MD 30/12/2022)	0.79%
9.00% LIC Housing Finance Ltd NCD (MD 09/04/2023)	0.04%
Other Corporate Debt	0.04%
MMI, Deposits, CBLO & Others	35.75%



#### Fund Update:

The average maturity of the fund has slightly increased to 0.60 years from 0.55 years on a MOM basis.

Liquid plus fund continues to be predominantly invested in highest rated fixed income instruments.

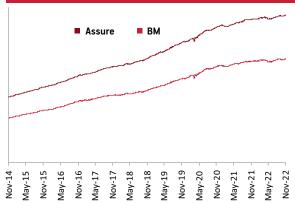
About The Fund Date of Inception: 12-Sep-05

OBJECTIVE: To provide capital conservation at a high level of safety and liquidity through judicious investments in high quality short-term debt.

STRATEGY: To generate better return with low level of risk through investment into fixed interest securities having short-term maturity profile.

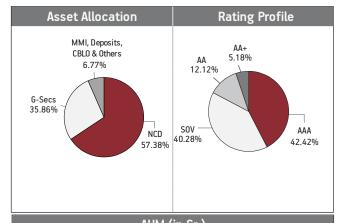
#### NAV as on 30th November 2022: ₹ 38.7134


### Asset held as on 30th November 2022: ₹ 302.00 Cr



SECURITIES	Holding
GOVERNMENT SECURITIES	35.86%
7.38% GOI 2027 (MD 20/06/2027)	23.39%
364 Days TBill (MD 02/03/2023)	8.51%
364 Days TBill (MD 16/03/2023)	2.94%
8.20% Oil Mkt Co GOI Bond 2024 (MD 15/09/2024)	1.01%
CORPORATE DEBT	57.38%
7.70% Axis Finance Limited (MD 08/09/27)	8.35%
6.43% Godrej Industries Ltd. NCD MD	
(26/04/24) (Step Up)	6.49%
6.59% Rashtriya Chem. & Fertilizers Ltd.	
NCD (MD 31/01/2025)	5.15%
7.80% Can Fin Homes Ltd. NCD MD (24/11/2025)	4.97%
5.08% HDB Financial Services Ltd NCD	
(MD 28/11/2023)Sr-160	4.86%
5.70% Kotak Mahindra Prime Ltd NCD (MD 19/07/2024)	4.84%
7.77% HDFC Ltd. NCD Aa-008 MD (28/06/2027)	3.68%
7.90% Mahindra And Mahindra Fin Serv Ltd	
NCD (MD 30/08/2027)	3.37%
5.70% Bajaj Housing Finance Ltd NCD (MD 10/06/2024)	3.23%
7.95% Mindspace-Reit NCD MD (27/07/2027)	2.89%
Other Corporate Debt	9.53%
MMI, Deposits, CBLO & Others	6.77%

#### FUND MANAGER: Ms. Richa Sharma





Yield to Maturity	6.99%
Modified Duration	2 10

2.68

Maturity (in years)



#### **Fund Update:**

The average maturity of the fund has increased to 2.68 years from 2.44 years on a MOM basis.

Assure fund continues to be predominantly invested in highest rated fixed income instruments.

About The Fund Date of Inception: 22-Aug-08

**OBJECTIVE:** To provide capital preservation and regular income, at a high level of safety over a medium term horizon by investing in high quality debt instruments

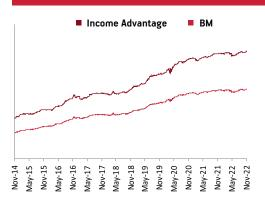
**STRATEGY:** To actively manage the fund by building a portfolio of fixed income instruments with medium term duration. The fund will invest in government securities, high rated corporate bonds, high quality money market instruments and other fixed income securities. The quality of the assets purchased would aim to minimize the credit risk and liquidity risk of the portfolio. The fund will maintain reasonable level of liquidity.

#### NAV as on 30th November 2022: ₹ 34.2497

**BENCHMARK:** Crisil Composite Bond Fund Index & Crisil Liquid Fund Index

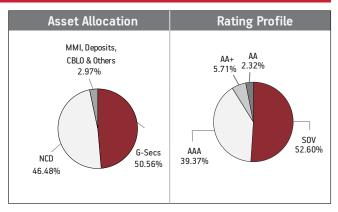
#### Asset held as on 30th November 2022: ₹ 803.82 Cr


FUND MANAGER: Ms. Richa Sharma



SECURITIES	Holding
GOVERNMENT SECURITIES	50.56%
7.26% GOI 2032 (MD 22/08/2032)	18.96%
7.54% GOI 2036 (MD 23/05/2036)	13.86%
6.99% GOI 2051 (MD 15/12/2051)	7.87%
7.36% GOI 2052 (MD 12/09/2052)	7.44%
7.40% GOI 2062 (MD 19/09/2062)	1.87%
8.18% State Developement Loan-Tamilnadu 2028	
(MD 19/12/2028)	0.26%
8.19% Karnataka Sdl (23/01/2029)	0.18%
7.63% GOI 2059 (MD 17/06/2059)	0.12%

7.05% 001 2053 (MD 17/00/2053)	0.1270
CORPORATE DEBT	46.48%
5.55% Kotak Mahindra Prime Ltd NCD (MD 20/05/2024)	4.85%
7.39% SBI Cards & Payment Ltd NCD (MD 15/09/2025)	4.47%
7.80% Can Fin Homes Ltd. NCD MD (24/11/2025)	4.36%
7.80% HDFC Ltd. NCD Aa-010 MD (06/09/2032)	3.16%
5.72% Axis Finance Limited (MD 21/06/24)	3.03%
5.40% Kotak Mahindra Prime Ltd NCD (MD 20/09/2024)	3.01%
6.35% HDB Financial Services Ltd NCD (MD 11/09/2026)	3.00%
7.95% Mindspace-Reit NCD MD (27/07/2027)	2.11%
8.83% ONGC Petro Additions Limited NCD	
(MD 10/03/2025)	1.92%
7.60% Grasim Industries Ltd. NCD (MD 04/06/2024)	1.87%
Other Corporate Debt	14.70%
MMI, Deposits, CBLO & Others	2.97%





Maturity	(in years)	10.88
Yield to	Maturity	7.41%
Modified	Duration	5.91
	Maturity Profile	
19.54%	23.29%	57.17%
Less than 2 years	2 to 7 years	7 years & above

#### Fund Update:

Exposure to G-secs has increased to 50.56% from 48.62% and MMI has decreased to 2.97% from 3.30% on a M0M basis.

Income Advantage fund continues to be predominantly invested in highest rated fixed income instruments.

#### About The Fund Date of Inception: 01-Jan-14

**OBJECTIVE:** To provide capital preservation and regular income, at a high level of safety over a medium term horizon by investing in high quality debt instruments

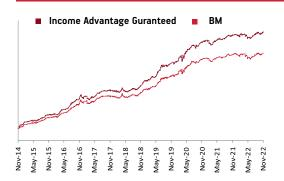
**STRATEGY:** To actively manage the fund by building a portfolio of fixed income instruments with medium term duration. The fund will invest in government securities, high rated corporate bonds, high quality money market instruments and other fixed income securities. The quality of the assets purchased would aim to minimize the credit risk and liquidity risk of the portfolio. The fund will maintain reasonable level of liquidity.

#### NAV as on 30th November 2022: ₹ 19.1946

BENCHMARK: Crisil Composite Bond Fund Index & Crisil Liquid Fund Index

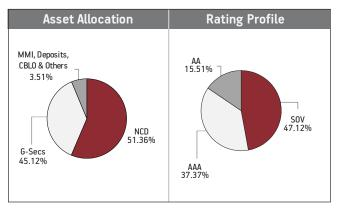
Asset held as on 30th November 2022: ₹ 93.46 Cr

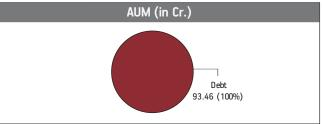
FUND MANAGER: Ms. Richa Sharma



SECURITIES	Holding
GOVERNMENT SECURITIES	45.12%
7.26% GOI 2032 (MD 22/08/2032)	17.09%
7.36% GOI 2052 (MD 12/09/2052)	16.00%
7.54% GOI 2036 (MD 23/05/2036)	5.96%
7.57% GOI (MD 17/06/2033)	2.70%
8.18% State Developement Loan-Tamilnadu 2028	
(MD 19/12/2028)	2.21%
8.30% GOI 2040 (MD 02/07/2040)	1.17%

0.50 /0 001 20+0 (IVID 02/07/20+0)	1.17 /0
CORPORATE DEBT	51.36%
6.59% Rashtriya Chem. & Fertilizers Ltd. NCD	
(MD 31/01/2025)	9.37%
8.51% NABARD NCD (MD 19/12/2033) Series LTIF 3C	5.73%
10.90% AU Small Finance Bank Limited NCD	
(MD 30/05/2025)	5.69%
8.14% Nuclear Power Corpn Of India Ltd	
(MD 25/03/2026) Sr-X	4.38%
6.67% HDFC Life Insurance Co Ltd Call(29/07/25)	
MD(29/07/30)	4.08%
7.68% Power Finance Corporation Ltd	
(MD 15/07/2030) Sr 201	3.03%
8.50% NHPC Ltd NCD Sr-T Strrp L (MD 14/07/2030)	2.83%
9.25% Power Grid Corporation Ltd NCD (MD 09/03/2027)	2.28%
8.14% Nuclear Power Corpn Of India Ltd	
(MD 25/03/2027) Sr-Xx	1.65%
8.70% Power Finance Corporation Ltd. NCD	
(MD 14/05/2025)	1.65%
Other Corporate Debt	10.67%
MMI, Deposits, CBLO & Others	3.51%





Maturity (in years)	10.56
Yield to Maturity	7.45%
Modified Duration	5.84



#### **Fund Update:**

Exposure to G-secs has increased to 45.12% from 37.32% and MMI has decreased to 3.51% from 6.26% on a MOM basis.

Income Advantage Guaranteed fund continues to be predominantly invested in highest rated fixed income instruments.

**About The Fund** Date of Inception: 22-Mar-01

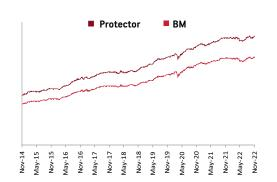
OBJECTIVE: To generate consistent returns through active management of a fixed income portfolio and focus on creating a long-term equity portfolio, which will enhance the yield of the composite portfolio with minimum risk appetite.


STRATEGY: To invest in fixed income securities with marginal exposure to equity up to 10% at low level of risk. This investment fund is suitable for those who want to preserve their capital and earn steady return on investment through higher exposure to debt securities.

NAV as on 30th November 2022: ₹ 54.9679

BENCHMARK: BSE 100, Crisil Composite Bond Fund Index & Crisil Liquid Fund Index

#### Asset held as on 30th November 2022: ₹ 324.02 Cr FUND MANAGER: Mr. Sujit Lodha (Equity), Ms. Richa Sharma (Debt)

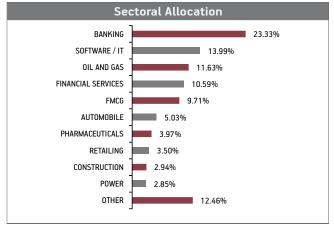




SECURITIES	Holding
GOVERNMENT SECURITIES	41.29%
7.26% GOI 2032 (MD 22/08/2032)	12.32%
6.54% GOI 2032 (MD 17/01/2032)	7.02%
7.54% GOI 2036 (MD 23/05/2036)	6.25%
7.36% GOI 2052 (MD 12/09/2052)	6.15%
7.88% GOI 2030 (MD 19/03/2030)	4.79%
6.99% GOI 2051 (MD 15/12/2051)	2.93%
7.63% GOI 2059 (MD 17/06/2059)	1.26%
8.32% GOI (MD 02/08/2032)	0.56%
CORPORATE DEBT	45.67%
7.49% NHAI NCD MD (01/08/2029)	7.72%
5.65% Bajaj Finance Limited NCD (MD 10/05/2024)	6.93%
7.79% LIC Housing Finance Ltd NCD (MD 18/10/2024)	6.21%
6.48% Sundaram Finance Ltd. NCD (MD 15/05/2026)	5.99%
8.05% HDFC NCD (MD 22/10/2029)-W003 Sr	3.18%
5.70% Kotak Mahindra Prime Ltd NCD (MD 19/07/2024)	2.85%
8.00% HDFC Ltd. NCD Aa-009 MD (27/07/2032)	2.22%
9.25% Power Grid Corporation Ltd NCD (MD 09/03/2027)	1.64%
8.45% HDFC Ltd. NCD MD (18/05/2026) (Series P - 012)	1.59%
8.85% Axis Bank NCD (MD 05/12/2024)	1.58%

7.36% GOI 2052 (MD 12/09/2052)	6.15%
7.88% GOI 2030 (MD 19/03/2030)	4.79%
6.99% GOI 2051 (MD 15/12/2051)	2.93%
7.63% GOI 2059 (MD 17/06/2059)	1.26%
8.32% GOI (MD 02/08/2032)	0.56%
CORPORATE DEBT	45.67%
7.49% NHAI NCD MD (01/08/2029)	7.72%
5.65% Bajaj Finance Limited NCD (MD 10/05/2024)	6.93%
7.79% LIC Housing Finance Ltd NCD (MD 18/10/2024)	6.21%
6.48% Sundaram Finance Ltd. NCD (MD 15/05/2026)	5.99%
8.05% HDFC NCD (MD 22/10/2029)-W003 Sr	3.18%
5.70% Kotak Mahindra Prime Ltd NCD (MD 19/07/2024)	2.85%
8.00% HDFC Ltd. NCD Aa-009 MD (27/07/2032)	2.22%
9.25% Power Grid Corporation Ltd NCD (MD 09/03/2027)	1.64%
8.45% HDFC Ltd. NCD MD (18/05/2026) (Series P - 012)	1.59%
8.85% Axis Bank NCD (MD 05/12/2024)	1.58%
Other Corporate Debt	5.76%
EQUITY	10.07%
Reliance Industries Limited	0.97%
HDFC Bank Limited	0.76%
ICICI Bank Limited	0.71%
Infosys Limited	0.70%
Housing Development Finance Corporation	0.54%

0.00 /0 / Mio Bullil 110B (MB 00/ 12/2021)	1.5070
Other Corporate Debt	5.76%
EQUITY	10.07%
Reliance Industries Limited	0.97%
HDFC Bank Limited	0.76%
ICICI Bank Limited	0.71%
Infosys Limited	0.70%
Housing Development Finance Corporation	0.54%
Tata Consultancy Services Limited	0.39%
ITC Limited	0.30%
Kotak Mahindra Bank Limited	0.27%
Larsen And Toubro Limited	0.26%
Hindustan Unilever Limited	0.26%
Other Equity	4.90%
MMI, Deposits, CBLO & Others	2.96%



Maturity (in years)	9.20
Yield to Maturity	7.39%
Modified Duration	5.41



#### Fund Update:

Exposure to G-secs has increased to 41.29% from 34.54% and MMI has slightly increased to 2.96% from 2.45% on a MOM basis.

Protector fund continues to be predominantly invested in highest rated fixed income instruments.

#### About The Fund Date of Inception: 22-Mar-01

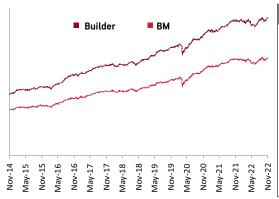
**OBJECTIVE:** To build your capital and generate better returns at moderate level of risk, over a medium or long-term period through a balance of investment in equity and debt.

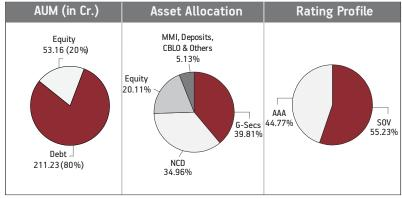
**STRATEGY:** To generate better return with moderate level of risk through active management of fixed income portfolio and focus on creating long term equity portfolio, which will enhance yield of composite portfolio with low level of risk appetite.

NAV as on 30th November 2022: ₹ 75.3374

BENCHMARK: BSE 100, Crisil Composite Bond Fund Index & Crisil Liquid Fund Index

#### Asset held as on 30th November 2022: ₹ 264.39 Cr FUND MANAGER: Mr. Sujit Lodha (Equity), Ms. Richa Sharma (Debt)

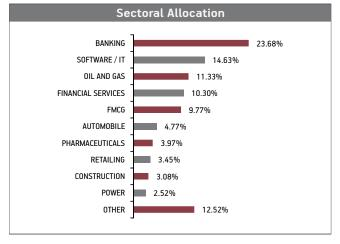




SECURITIES	Holding
GOVERNMENT SECURITIES	39.81%
7.36% GOI 2052 (MD 12/09/2052)	11.31%
7.54% GOI 2036 (MD 23/05/2036)	8.43%
7.26% GOI 2032 (MD 22/08/2032)	7.55%
6.54% GOI 2032 (MD 17/01/2032)	7.17%
7.88% GOI 2030 (MD 19/03/2030)	3.91%
8.30% GOI 2040 (MD 02/07/2040)	1.44%
CORPORATE DEBT	34.96%
5.70% Kotak Mahindra Prime Ltd NCD (MD 19/07/2024)	7.37%

CORPORATE DEBT	34.96%
5.70% Kotak Mahindra Prime Ltd NCD (MD 19/07/2024)	7.37%
7.10% NABARD GOI Fully Serviced NCD (MD 08/02/2030)	5.60%
6.00% HDFC Ltd. NCD Z-001 MD (29/05/2026)	5.43%
9.25% Power Grid Corporation Ltd NCD (MD 09/03/2027)	3.22%
8.12% Export Import Bank Of India NCD	
(MD 25/04/2031) Sr-T02	1.96%
8.85% Axis Bank NCD (MD 05/12/2024)	1.94%
8.29% MTNL NCD (MD 28/11/2024) Series Iv-D 2014	1.93%
8.45% HDFC Ltd. NCD MD (18/05/2026) (Series P - 012)	1.56%
7.79% LIC Housing Finance Ltd NCD (MD 18/10/2024)	1.14%
9.39% Power Finance Corporation Ltd NCD	
(MD 27/08/2029)	1.04%
Other Corporate Debt	3.78%
FOLUTY	20 1104

EQUITY	20.11%
Reliance Industries Limited	1.93%
HDFC Bank Limited	1.53%
ICICI Bank Limited	1.45%
Infosys Limited	1.31%
Housing Development Finance Corporation	1.05%
Tata Consultancy Services Limited	0.78%
ITC Limited	0.60%
Axis Bank Limited	0.57%
Larsen And Toubro Limited	0.56%
Hindustan Unilever Limited	0.54%
Other Equity	9.79%
MMI, Deposits, CBLO & Others	5.13%



Maturity (in years)	10.02
Yield to Maturity	7.31%
Modified Duration	5.70



### Fund Update:

Exposure to NCD has slightly decreased to 34.96% from 35.06% and MMI has slightly decreased to 5.13% from 5.92% on a MOM basis.

Builder fund continues to be predominantly invested in highest rated fixed income instruments.

About The Fund Date of Inception: 18-Jul-05

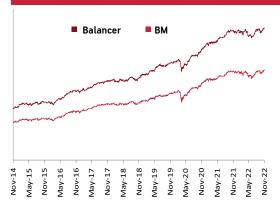
**OBJECTIVE:** The objective of this investment fund is to achieve value creation of the policyholder at an average risk level over medium to long-term period.

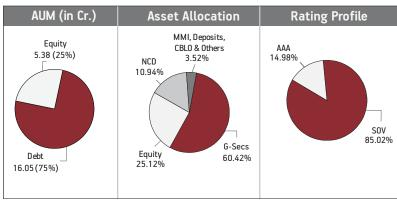
**STRATEGY:** The strategy is to invest predominantly in debt securities with an additional exposure to equity, maintaining medium term duration profile of the portfolio.

NAV as on 30th November 2022: ₹ 49.9003

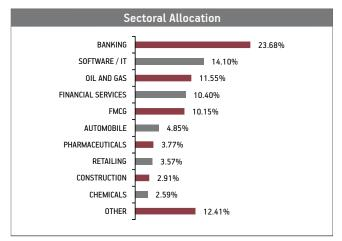
BENCHMARK: BSE 100, Crisil Composite Bond Fund Index & Crisil Liquid Fund Index

Asset held as on 30th November 2022: ₹ 21.43 Cr FUND MANAGER: Mr. Sujit Lodha (Equity), Ms. Richa Sharma (Debt)



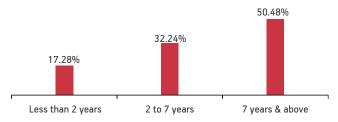


SECURITIES	Holding
GOVERNMENT SECURITIES	60.42%
7.38% GOI 2027 (MD 20/06/2027) 7.54% GOI 2036 (MD 23/05/2036) 7.26% GOI 2032 (MD 22/08/2032) 6.54% GOI 2032 (MD 17/01/2032) 7.36% GOI 2052 (MD 12/09/2052) 8.28% GOI (MD 15/02/2032)	23.55% 11.82% 9.32% 7.52% 6.98% 1.24%
CORPORATE DEBT	10.94%
5.75% Sundaram Finance Ltd. NCD (MD 07/05/2024) 5.65% Bajaj Finance Limited NCD (MD 10/05/2024)	6.39% 4.55%
EQUITY	25.12%
Reliance Industries Limited HDFC Bank Limited ICICI Bank Limited Infosys Limited Housing Development Finance Corporation Tata Consultancy Services Limited ITC Limited Kotak Mahindra Bank Limited Hindustan Unilever Limited Larsen And Toubro Limited Other Equity	25.12% 2.43% 1.95% 1.79% 1.72% 1.32% 1.01% 0.77% 0.70% 0.69% 0.66% 12.07%



Maturity (in years)	9.05
Yield to Maturity	7.25%
Modified Duration	5.51

#### **Maturity Profile**



#### Fund Update:

Exposure to equities has slightly decreased to 25.12% from 25.16% and MMI has decreased to 3.52% from 4.04% on a MOM basis.

Balancer fund continues to be predominantly invested in highest rated fixed income instruments.

#### **About The Fund**

#### Date of Inception: 22-Mar-01

**OBJECTIVE:** To grow capital through enhanced returns over a medium to long-term period through investments in equity and debt instruments, thereby providing a good balance between risk and return. This investment fund is suitable for those who want to earn higher return on investment through balanced exposure to equity and debt securities.

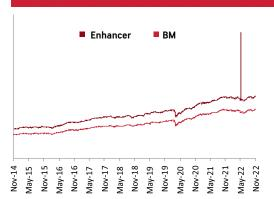
**STRATEGY:** To earn capital appreciation by maintaining a diversified equity portfolio and seek to earn regular returns on the fixed income portfolio by active management resulting in wealth creation for policy owners.


NAV as on 30th November 2022: ₹ 86.411

BENCHMARK: BSE 100, Crisil Composite Bond Fund Index & Crisil Liquid Fund Index

#### Asset held as on 30th November 2022: ₹ 6302.44 Cr





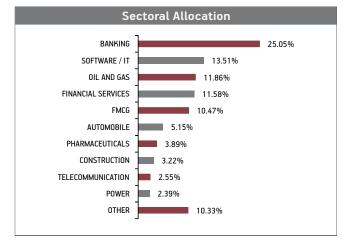


SECURITIES	Holding
GOVERNMENT SECURITIES	30.83%
7.26% GOI 2032 (MD 22/08/2032)	5.39%
7.36% GOI 2052 (MD 12/09/2052)	3.64%
7.54% GOI 2036 (MD 23/05/2036)	2.87%
8.60% GOI 2028 (MD 02/06/2028)	2.36%
9.23% GOI 2043 (MD 23/12/2043)	1.51%
7.88% GOI 2030 (MD 19/03/2030)	1.39%
8.33% GOI 2036 (07/06/2036)	1.26%
6.99% GOI 2051 (MD 15/12/2051)	1.17%
7.17% GOI 2028 (MD 08/01/2028)	1.11%
7.59% GOI 2026 (MD 11/01/2026)	0.67%
Other Government Securities	9.47%

CORPORATE DEBT	33.85%
7.44% NTPC Ltd NCD (MD 25/08/2032)	1.57%
6.69% NTPC Ltd NCD (MD 13/09/2031)	1.50%
5.27% NABARD NCD Sr 22B (MD 23/07/2024)	1.39%
7.30% Power Grid Corporation NCD (MD 19/06/2027)	1.18%
8.90% SBI 10 Year Basel 3 Compliant	
Tier 2 Sr 1(02/11/28)	0.80%
5.75% Sundaram Finance Ltd. NCD (MD 07/05/2024)	0.78%
5.53% NABARD NCD Sr 21H (MD 22/02/2024)	0.78%
5.23% NABARD NCD Sr 22C (MD 31/01/2025)	0.76%
8.30% REC Limited NCD 2029 (MD 25/06/2029)	0.66%
8.30% Rural Electrification CrpltdNCD GOI	
S-VIIImd 25/03/202	0.62%
Other Corporate Debt	23.80%
ENIITV	20 70%

EQUITY	29.79%
Reliance Industries Limited	2.96%
HDFC Bank Limited	2.32%
ICICI Bank Limited	2.20%
Infosys Limited	1.89%
Housing Development Finance Corporation	1.52%
Tata Consultancy Services Limited	1.10%
ITC Limited	0.95%
Kotak Mahindra Bank Limited	0.86%
Larsen And Toubro Limited	0.83%
Hindustan Unilever Limited	0.80%
Other Equity	14.36%
MMI, Deposits, CBLO & Others	5.53%

Refer annexure for complete portfolio details.



Maturity (in years)	7.98
Yield to Maturity	7.29%
Modified Duration	4.81



#### **Fund Update:**

Exposure to equities has slightly decreased to 29.79% from 29.92% and MMI has slightly increased to 5.53% from 5.12% on a M0M basis.

 $\label{lem:eq:continues} Enhancer fund continues to be predominantly invested in highest rated fixed income instruments.$ 

#### **About The Fund**

#### Date of Inception: 23-Feb-04

OBJECTIVE: To achieve optimum balance between growth and stability to provide long-term capital appreciation with balanced level of risk by investing in fixed income securities and high quality equity security. This fund option is for those who are willing to take average to high level of risk to earn attractive returns over a long period of time.

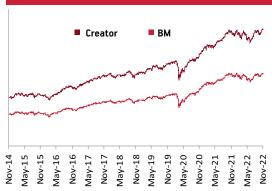
STRATEGY: To invest into fixed income securities & maintaining diversified equity portfolio along with active fund management of the policyholder's wealth in long run.

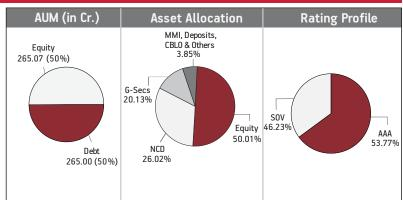
NAV as on 30th November 2022: ₹ 79.5843

BENCHMARK: BSE 100, Crisil Composite Bond Fund Index & Crisil Liquid Fund Index

#### Asset held as on 30th November 2022: ₹ 530.07 Cr

#### FUND MANAGER: Mr. Sujit Lodha (Equity), Ms. Richa Sharma (Debt)

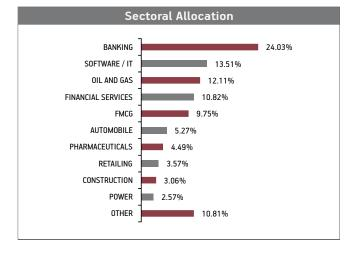




SECURITIES	Holding
GOVERNMENT SECURITIES	20.13%
6.99% GOI 2051 (MD 15/12/2051) 7.26% GOI 2032 (MD 22/08/2032) 7.54% GOI 2036 (MD 23/05/2036) 7.69% GOI 2043 (MD 17/06/2043) 6.54% GOI 2032 (MD 17/01/2032) 0% Strips GOI 2051 (MD 15/06/2029) 7.88% GOI 2030 (MD 19/03/2030) 0% Strips GOI 2040 (MD 02/07/2029) 0% Strips GOI 2040 (MD 02/07/2029) 0% Strips GOI 2040 (MD 02/01/2027) 7.57% GOI (MD 17/06/2033) 0ther Government Securities	5.02% 3.77% 2.87% 2.04% 1.97% 1.24% 0.63% 0.48% 0.48% 0.66%
CORPORATE DEBT	26.02%
8.05% NTPC Ltd NCD (MD 05/05/2026)-Series 60 7.79% LIC Housing Finance Ltd NCD (MD 18/10/2024) 8.00% HDFC Ltd. NCD Aa-009 MD (27/07/2032) 7.85% LIC Housing Finance Ltd NCD (MD 18/08/2032) 8.51% NABARD NCD (MD 19/12/2033) Series LTIF 3C 6.90% Rural Electrification Corpn.Ltd.	4.03% 2.66% 1.94% 1.92% 1.62%
NCD(MD 31/01/2031)204A 5.75% Sundaram Finance Ltd. NCD (MD 07/05/2024) 7.34% Power Finance Corpn. Ltd. NCD (MD 29/09/2035) 7.79% Power Finance Corpn. Ltd. NCD (MD 22/07/2030) 8.02% BPCL Ltd NCD (MD 11/03/2024)	1.46% 1.44% 1.30% 1.15% 1.14%

8.02% BPCL Ltd NCD (MD 11/03/2024) Other Corporate Debt	1.14% 7.37%
EQUITY	50.01%
Reliance Industries Limited	4.80%
HDFC Bank Limited	3.95%
ICICI Bank Limited	3.65%
Infosys Limited	3.41%
Housing Development Finance Corporation	2.65%
Tata Consultancy Services Limited	1.95%
ITC Limited	1.59%
Axis Bank Limited	1.36%
Hindustan Unilever Limited	1.35%
State Bank Of India	1.33%
Other Equity	23.96%
MMI, Deposits, CBLO & Others	3.85%

Refer annexure for complete portfolio details.



Maturity (in years)	9.50
Yield to Maturity	7.31%
Modified Duration	5.50



#### Fund Update:

Exposure to equities has slightly decreased to 50.01% from 50.13% and MMI has decreased to 3.85% from 5.94% on a MOM basis.

Creator fund continues to be predominantly invested in large cap stocks and maintains a well diversified portfolio with investments made across various About The Fund Date of Inception: 12-Aug-04

**OBJECTIVE:** To maximize wealth by actively managing a diversified equity portfolio.

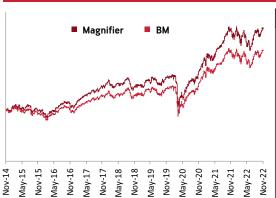
**STRATEGY:** To invest in high quality equity security to provide long-term capital appreciation with high level of risk. This fund is suitable for those who want to have wealth maximization over long-term period with equity market dynamics.

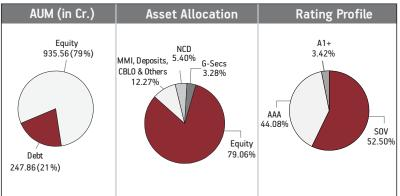
#### NAV as on 30th November 2022: ₹ 92.6081

#### BENCHMARK: BSE 100 & Crisil Liquid Fund Index

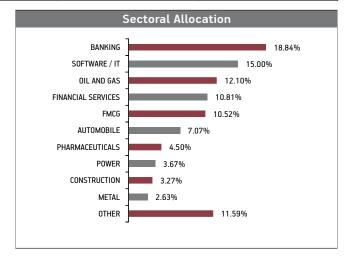
#### Asset held as on 30th November 2022: ₹ 1183.42 Cr

FUND MANAGER: Mr. Bhaumik Bhatia (Equity), Ms. Richa Sharma (Debt)





	SECURITIES	Holding
	GOVERNMENT SECURITIES	3.28%
	0% Strips GOI 2061(MD 22/08/2023) 0% Strips GOI 2036(MD 07/12/2022) 0% Strips GOI 2061(MD 22/02/2030) 0% Strips GOI 2061(MD 22/08/2024) 0% Strips GOI 2061(MD 22/08/2026) 8.20% GOI Oil Spl Bond 2023 (MD - 10/11/2023) 0% Strips GOI 2061(MD 22/02/2025)	1.22% 0.63% 0.51% 0.38% 0.33% 0.19% 0.01%
- 1	CORRORATE REPT	
ı	CORPORATE DEBT	5.40%
	7.00% India Infradebt Ltd NCD (MD 12/11/2025) 7.79% LIC Housing Finance Ltd NCD (MD 18/10/2024) 7.45% LIC Housing Finance Ltd NCD (MD 10/02/2023) 9.25% Power Grid Corporation NCD (MD 26/12/2022) 6.75% India Infradebt Ltd NCD (MD 14/06/2027) 6.80% Hindustan Petroleum Corp Ltd NCD (MD 15/12/2022) 7.09% Rural Electrification Corpn. Ltd. NCD(MD 13/12/2022) 5.69% REC Limited NCD (MD 30/09/2023)	2.09% 1.02% 0.85% 0.42% 0.41% 0.23% 0.21% 0.17%
	7.00% India Infradebt Ltd NCD (MD 12/11/2025) 7.79% LIC Housing Finance Ltd NCD (MD 18/10/2024) 7.45% LIC Housing Finance Ltd NCD (MD 10/02/2023) 9.25% Power Grid Corporation NCD (MD 26/12/2022) 6.75% India Infradebt Ltd NCD (MD 14/06/2027) 6.80% Hindustan Petroleum Corp Ltd NCD (MD 15/12/2022) 7.09% Rural Electrification Corpn. Ltd. NCD(MD 13/12/2022)	2.09% 1.02% 0.85% 0.42% 0.41% 0.23% 0.21%







#### Fund Update:

Exposure to equities has increased to 79.06% from 78.74% and MMI has slightly increased to 12.27% from 12.16% on a M0M basis.

Magnifier fund continues to be predominantly invested in large cap stocks and maintains a well diversified portfolio with investments made across various sectors.

Modified Duration of the Fund is 1.22.

#### **About The Fund** Date of Inception: 12-Jun-07

OBJECTIVE: To provide long term capital appreciation by actively managing a well-diversified equity portfolio of fundamentally strong blue chip companies. Further, the fund seeks to provide a cushion against the sudden volatility in the equities through some investments in short term money market instruments.

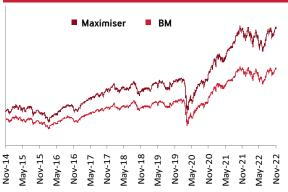
STRATEGY: To build and actively manage a well-diversified equity portfolio of value and growth driven stocks by following a research focused investment approach. While appreciating the high risk associated with equities, the fund would attempt to maximize the risk-return pay off for the longterm advantage of the policyholders. The fund will also explore the option of having exposure to quality mid cap stocks. The non-equity portion of the fund will be invested in good rated (P1/A1 & above) money market instruments and fixed deposits. The fund will also maintain a reasonable level of

NAV as on 30th November 2022: ₹ 49.2892

BENCHMARK: BSE 100 & Crisil Liquid Fund Index

#### Asset held as on 30th November 2022: ₹2518.31 Cr

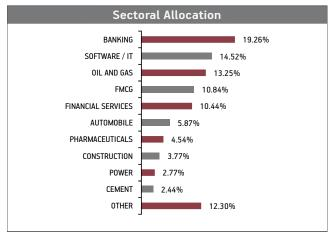


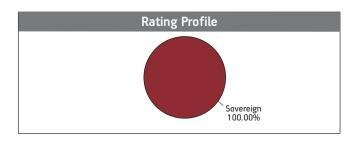


	■ Maxi	imiser	■ B	M	Mary Mary	,***\\ ,***\\	W M
Nov-14 May-15 -	May-16 - Nov-16 - May-17 -	Nov-17 - May-18 -	Nov-18 - May-19 -	Nov-19 - May-20 -	Nov-20 - May-21 -	Nov-21 - May-22 -	Nov-22

Asset Allocation	AUM (in Cr.)
MMI, Deposits, CBLO & Others 9.97%  Equity 89.32%	Equity 2249.40(89%)  Debt 268.91(11%)

SECURITIES	Holding
Government Securities	0.71%
0% Strips GOI 2051(MD 15/12/2024) 0% Strips GOI 2051(MD 15/06/2025)	0.36% 0.35%
EQUITY	89.32%
Reliance Industries Limited Infosys Limited HDFC Bank Limited ICICI Bank Limited Housing Development Finance Corporation Tata Consultancy Services Limited ITC Limited Larsen And Toubro Limited Hindustan Unilever Limited Bharti Airtel Limited Other Equity	9.72% 6.33% 5.83% 5.43% 5.07% 3.63% 3.15% 2.82% 2.60% 2.16% 42.59%
MMI, Deposits, CBLO & Others	9.97%







#### Fund Update:

Exposure to equities has increased to 89.32% from 87.32% and MMI has decreased to 9.97% from 11.96% on a MOM basis.

Maximiser fund is predominantly invested in large cap stocks and maintains a well diversified portfolio with investments made across various sectors.

#### About The Fund Date of Inception: 01-Jan-14

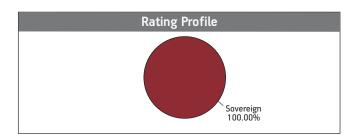
**OBJECTIVE:** To provide long term capital appreciation by actively managing a well-diversified equity portfolio of fundamentally strong bluechip companies. Further, the fund seeks to provide a cushion against the sudden volatility in the equities through some investments in short-term money market instruments.

**STRATEGY:** To build and actively manage a well-diversified equity portfolio of value and growth driven stocks by following a research focused investment approach. While appreciating the high risk associated with equities, the fund would attempt to maximise the risk-return pay off for the long-term advantage of the policyholders. The fund will also explore the option of having exposure to quality mid-cap stocks. The non-equity portion of the fund will be invested in good rated (P1/A1 & above) money market instruments and fixed deposits. The fund will also maintain a reasonable level of liquidity.

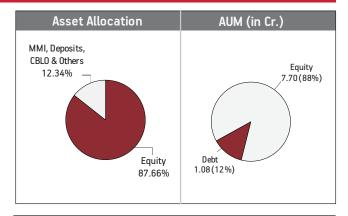
#### NAV as on 30th November 2022: ₹ 29.5760

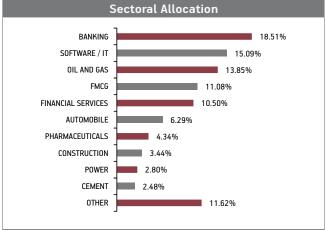
#### Asset held as on 30th November 2022: ₹ 8.78 Cr

SECURITIES	Holding
EQUITY	87.66%
Reliance Industries Limited	9.64%
Infosys Limited	6.35%
HDFC Bank Limited	5.54%
Housing Development Finance Corporation	5.23%
ICICI Bank Limited	5.09%
Tata Consultancy Services Limited	3.66%
ITC Limited	3.11%
Larsen And Toubro Limited	2.78%
Hindustan Unilever Limited	2.64%
Bajaj Finance Limited	2.22%
Other Equity	41.41%
MMI. Deposits. CBLO & Others	12.34%



### FUND MANAGER: Mr. Sameer Mistry (Equity)





#### Fund Update:

Exposure to equities has increased to 87.66% from 84.89% and MMI has decreased to 12.34% from 15.11% on a MOM basis.

Maximiser Guaranteed fund is predominantly invested in large cap stocks and maintains a well diversified portfolio with investments made across various sectors.

#### Date of Inception: 06-Jul-09 **About The Fund**

OBJECTIVE: To generate long-term capital appreciation for policy holders by making investments in fundamentally strong and liquid large cap

STRATEGY: To build and actively manage an equity portfolio of 20 fundamentally strong large cap stocks in terms of market capitalization by following an in-depth research-focused investment approach. The fund will attempt to adequately diversify across sectors. The fund will invest in companies having financial strength, robust, efficient & visionary management, enjoying competitive advantage along with good growth prospects & adequate market liquidity. The fund will adopt a disciplined yet flexible long-term approach towards investing with a focus on generating long-term capital appreciation. The non-equity portion of the fund will be invested in high rated money market instruments and fixed deposits. The fund will also maintain reasonable level of liquidity.

NAV as on 30th November 2022: ₹ 50.1624

BENCHMARK: BSE Sensex & Crisil Liquid Fund Index

AUM (in Cr.)

Asset held as on 30th November 2022: ₹ 1646.82 Cr

FUND MANAGER: Mr. Sameer Mistry (Equity)

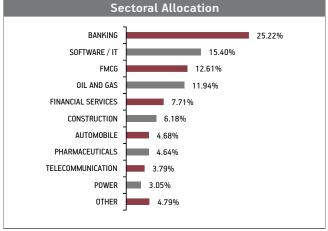


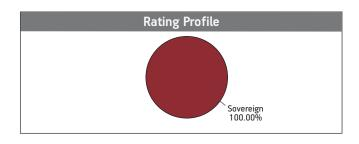
May-1/ Nov-18 Nov-19 May-20 May-21 May-21 May-22 May-22 May-22			
May-11 - Mov-17 - Mov-18 - Mov-19 - Mov-19 - Mov-19 - Mov-20 - Mov-21 - Mov-22 - Mov-22 - Mov-22 - Mov-22 - Mov-22 - Mov-22 - Mov-23 - Mov-22 - Mov-23 - Mov-24 - Mov	The same of the sa	Many May	•
May-17  Nov-18  Nov-19  Nov-19  Nov-20  Nov-21  May-21  Nov-21  Nov-21			
May-17  May-18  May-18  Nov-18  Nov-19  Nov-20  May-21  May-21  May-21	William W		
May- Nov- Nov- Nov- Nov- Nov- Nov-	15 - 16 - 17 - 17 - 17 - 17 - 17 - 17 - 17	19 - 19 - 20 -	20 -
2 - 2 - 2 - 2 - 2 - 2 -	Nov-15 May-16 Nov-16 May-17 Nov-17	May-	Mov-
	- 2 - 2 - 2		
		N a No	N M

/ lood / little dation	Acim (iii ci.)
MMI, Deposits, CBL0 & Others 16.47%  Equity 83.08%	Equity 1368.20 (83%) Debt 278.62 (17%)
Sectoral Al	llocation

Asset Allocation

SECURITIES	Holding
Government Securities	0.45%
0% Strips GOI 2051(MD 15/12/2027)	0.45%
EQUITY	83.08%
Reliance Industries Limited	9.92%
HDFC Bank Limited	8.30%
Infosys Limited	8.18%
ICICI Bank Limited	7.14%
Housing Development Finance Corporation	6.41%
Larsen And Toubro Limited	5.14%
Tata Consultancy Services Limited	4.61%
ITC Limited	4.17%
Hindustan Unilever Limited	3.87%
Kotak Mahindra Bank Limited	3.30%
Other Equity	22.05%
MMI, Deposits, CBLO & Others	16.47%







#### Fund Update:

Exposure to equities has slightly decreased to 83.08% from 83.09% and MMI has slightly increased to 16.47% from 16.46% on a MOM basis. Super 20 fund is predominantly invested in large cap stocks and maintains a concentrated portfolio.

#### **About The Fund** Date of Inception: 30-Oct-07

OBJECTIVE: To provide long-term wealth maximization by actively managing a well-diversified equity portfolio, predominantly comprising of companies whose market capitalisation is close to Rs. 1000 crores and above.

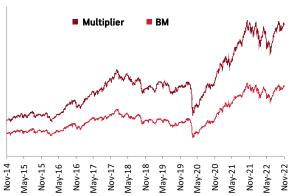
STRATEGY: To build and actively manage a well-diversified equity portfolio of value and growth driven stocks by following a research driven investment approach. The investments would be predominantly made in mid-cap stocks, with an option to invest 30% in large-cap stocks as well. While appreciating the high risk associated with equities, the fund would attempt to maximize the risk-return pay-off for the long-term advantage of the policyholders. The fund will also maintain reasonable level of liquidity.

#### NAV as on 30th November 2022: ₹ 59.4692

#### BENCHMARK: Nifty Midcap 100 & Crisil Liquid Fund Index

#### Asset held as on 30th November 2022: ₹ 2942.03 Cr

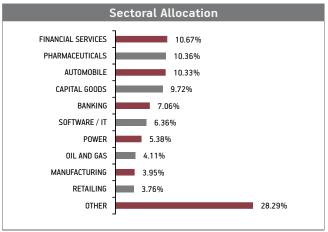


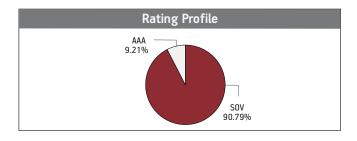


				- 1	Mult	iplie	er	•	ВМ					M	₩	N
				ال نصدات	17 TW	MANAAA	<b>\</b> ^\_	m	M	المديمة	1/	الأكهم	مهادم سس	M	, Wy	de.
*	and the fore	<b>&amp;~~</b> &~~~	محمدم) ممہیم	مهر اسم مهروبات	and the same	Marray 1	<b>~</b> ~~	٧m	m	المديمانية		للمحبيع	M		,	
Nov-14	May-15	Nov-15 -	May-16	Nov-16	May-17	Nov-17 -	May-18	Nov-18	May-19	Nov-19	May-20	Nov-20 -	May-21	Nov-21 -	May-22	Nov-22

Asset Allocation	AUM (in Cr.)
MMI, Deposits, CBLO & Others 6.27%  Equity 92.86%	Equity 2732.11(93%) Debt 209.91 (7%)

SECURITIES	Holding
Government Securities	0.38%
0% Strips GOI 2051(MD 15/12/2023) 0% Strips GOI 2051(MD 15/06/2024)	0.33% 0.05%
Corporate Debt	0.48%
7.77% HDFC Ltd. NCD Aa-008 MD (28/06/2027)	0.48%
EQUITY	92.86%
Varun Beverages Limited Rural Electrification Corporation Limited Trent Ltd Fedral Bank Limited Tata Power Company Limited Ashok Leyland Limited Fv 1 Eicher Motors Limited Zee Entertainment Enterprises Limited Indian Hotels Co. Limited Max Financial Services Limited Other Equity	2.71% 2.45% 2.34% 2.19% 2.01% 1.91% 1.89% 1.87% 1.86% 1.82% 71.81%
MMI, Deposits, CBLO & Others	6.27%







#### Fund Update:

Exposure to equities has increased to 92.86% from 91.90% and MMI has decreased to 6.27% from 7.22% on MOM basis.

Multiplier fund is predominantly invested in high quality mid cap stocks and maintains a well diversified portfolio with investments made across various sectors.

#### About The Fund Date of Inception: 09-Mar-12

**OBJECTIVE:** To provide long-term wealth creation by actively managing portfolio through investment in selective businesses. Fund will not invest in businesses that provide goods or services in gambling, lottery /contests, animal produce, liquor, tobacco, entertainment like films or hotels, banks and financial institutions.

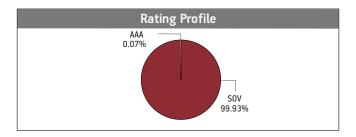
**STRATEGY:** To build and actively manage a well-diversified equity portfolio of value and growth driven fundamentally strong companies by following a research-focused investment approach. Equity investments in companies will be made in strict compliance with the objective of the fund. The fund will not invest in banks and financial institutions and companies whose interest income exceeds 3% of total revenues. Investment in leveraged-firms is restrained on the provision that heavily indebted companies ought to serve a considerable amount of their revenue in interest payments.

8.29%

#### NAV as on 30th November 2022: ₹ 49.7321

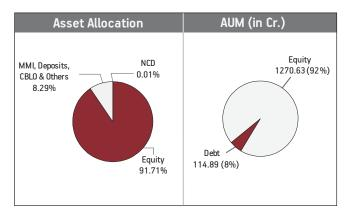
#### Asset held as on 30th November 2022: ₹ 1385.53 Cr

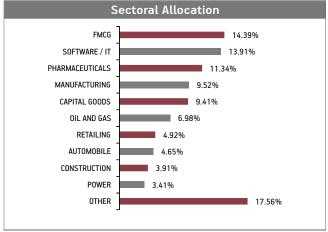
SECURITIES	Holding
Corporate Debt	0.01%
5.50% Britannia Bonus NCD (MD 03/06/2024)	0.01%
EQUITY	91.71%
Infosys Limited	6.49%
Nestle India Limited	4.09%
Hindustan Unilever Limited	3.92%
Larsen And Toubro Limited	3.59%
Tata Consultancy Services Limited	3.53%
Glaxosmithkline Pharmaceuticals Limited	3.47%
Honeywell Automation India Ltd	3.27%
NTPC Limited	3.12%
EPL Limited	3.09%
GMM Pfaudler Limited	2.83%
Other Equity	54.30%



MMI, Deposits, CBLO & Others

#### FUND MANAGER: Mr. Sameer Mistry (Equity)







#### Fund Update:

Exposure to equities has decreased to 91.71% from 94.17% and MMI has increased to 8.29% from 5.82% on a MOM basis.

Pure Equity fund maintains a diversified portfolio across various sectors excluding Media, Financial and Liquor sector.

#### **About The Fund** Date of Inception: 09-Mar-12

OBJECTIVE: To provide long-term wealth maximization by managing a well-diversified equity portfolio predominantly comprising of deep value stocks with strong price and earnings momentum.

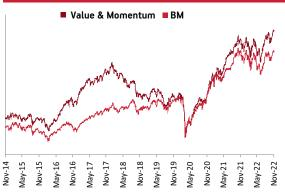
STRATEGY: To build and manage a well-diversified equity portfolio of value and momentum driven stocks by following a prudent mix of qualitative and quantitative investment factors. This strategy has outperformed the broader market indices over long-term. The fund would seek to identify companies, which have attractive business fundamentals, competent management and prospects of robust future growth and are yet available at a discount to their intrinsic value and display good momentum. The fund will also maintain reasonable levels of liquidity.

#### NAV as on 30th November 2022: ₹ 32.8750

#### BENCHMARK: BSE 100 & Crisil Liquid Fund Index

#### Asset held as on 30th November 2022: ₹ 641.09 Cr

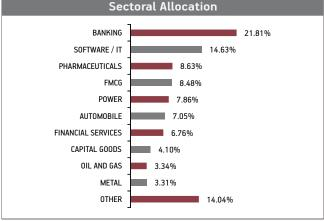


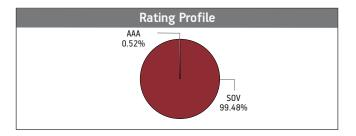


			•	V a	lue	& M	ome	ntu	m I	BM	1					
aks W	~~~ <sub>~</sub>	Ly.	garden and a	ard ~~	المحالية المحالية المحالية المحالية	المهما	*\*\	John John John John John John John John	M	p cha	Washington, and the same of th	24 A			₩	w W
Nov-14	May-15 -	Nov-15 -	May-16 -	Nov-16 -	May-17 -	Nov-17 -	May-18 -	Nov-18 -	May-19 -	Nov-19 -	May-20 -	Nov-20 -	May-21	Nov-21 -	May-22	Nov-22

Asset Allocation	AUM (in Cr.)			
MMI, Deposits, CBLO & Others 8.23%  O.01%  Equity 91.76%	Equity 588.29 (92%) Debt 52.81 (8%)			
Sectoral Allocation				

SECURITIES	Holding
Corporate Debt	0.01%
5.50% Britannia Bonus NCD (MD 03/06/2024)	0.01%
EQUITY	91.76%
Infosys Limited ICICI Bank Limited HDFC Bank Limited Ujjivan Small Finance Bank Ltd Tata Consultancy Services Limited State Bank Of India Housing Development Finance Corporation Glaxosmithkline Pharmaceuticals Limited ITC Limited Hindustan Unilever Limited Other Equity	6.90% 6.36% 4.99% 4.36% 3.60% 3.51% 3.47% 3.14% 3.04% 2.59% 49.79%
MMI Denosits CRLO & Others	0 220%





#### Fund Update:

Exposure to equities has slightly increased to 91.76% from 91.24% and MMI has slightly decreased to 8.23% from 8.75% on a MOM basis.

Value & Momentum fund is predominantly invested in quality midcap stocks complying with value criteria.

Date of Inception: 24-Sep-15 **About The Fund** 

OBJECTIVE: To provide capital appreciation by investing in a portfolio of equity shares that form part of a capped nifty Index.

STRATEGY: To invest in all the equity shares that form part of the Capped Nifty in the same proportion as the Capped Nifty. The Capped Nifty Index will have all 50 companies that form part of Nifty index and will be rebalanced on a quarterly basis. The index composition will change with every change in the price of Nifty constituents. Rebalancing to meet the capping requirements will be done on a quarterly basis.

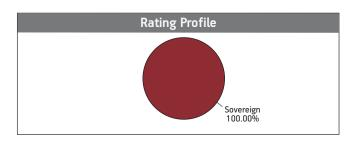
#### NAV as on 30th November 2022: ₹ 23.5082

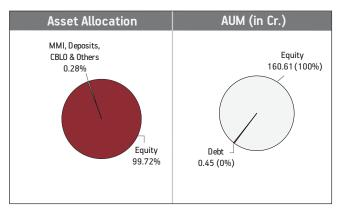
#### Asset held as on 30th November 2022: ₹ 161.06 Cr

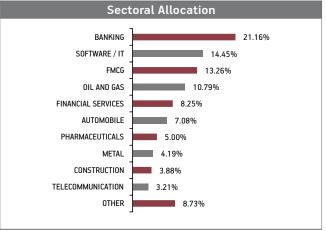
FUND MANAGER: Mr. Bhaumik Bhatia (Equity)

SECURITIES	Holding
EQUITY	99.72%
Reliance Industries Limited	9.40%
Infosys Limited	7.32%
HDFC Bank Limited	6.77%
ICICI Bank Limited	6.34%
Housing Development Finance Corporation	4.67%
ITC Limited	4.61%
Tata Consultancy Services Limited	4.21%
Larsen And Toubro Limited	3.86%
Hindustan Unilever Limited	3.69%
Bharti Airtel Limited	3.20%
Other Equity	45.64%
MMI Denosits CRI 0 & Others	0.200/

Reliance Industries Limited	9.40%
Infosys Limited	7.32%
HDFC Bank Limited	6.77%
ICICI Bank Limited	6.34%
Housing Development Finance Corporation	4.67%
ITC Limited	4.61%
Tata Consultancy Services Limited	4.21%
Larsen And Toubro Limited	3.86%
Hindustan Unilever Limited	3.69%
Bharti Airtel Limited	3.20%
Other Equity	45.64%
MMI, Deposits, CBLO & Others	0.28%







#### Fund Update:

Exposure to equities slightly has increased to 99.72% from 99.59% and MMI has slightly decreased to 0.28% from 0.41% on a MOM basis.

Capped Nifty Index fund continues to be invested in all equity shares forming part of the nifty index.

#### About The Fund Date of Inception: 24-Sep-15

**OBJECTIVE:** To provide capital appreciation by investing in a suitable mix of cash, debt and equities. The investment strategy will involve a flexible policy for allocating assets among equities, bonds and cash.

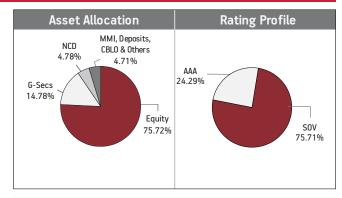
**STRATEGY:** To appropriately allocate money between equity, debt and money market instruments, to take advantage of the movement of asset prices resulting from changing financial and economic conditions.

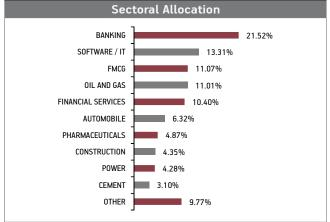
#### NAV as on 30th November 2022: ₹ 21.5069

#### Asset held as on 30th November 2022: ₹ 247.53 Cr

#### FUND MANAGER: Mr. Sameer Mistry (Equity), Ms. Richa Sharma (Debt)

SECURITIES	Holding
GOVERNMENT SECURITIES	14.78%
7.36% GOI 2052 (MD 12/09/2052)	2.62%
0% Strips GOI 2040(MD 02/01/2028)	1.52%
0% Strips GOI 2061(MD 22/08/2029)	1.51%
0% Strips GOI 2040(MD 02/07/2028)	1.47%
0% Strips GOI 2040(MD 02/01/2029)	1.41%
0% Strips GOI 2061(MD 22/02/2030)	1.22%
7.54% GOI 2036 (MD 23/05/2036)	1.10%
0% Strips GOI 2033(MD 10/05/2029)	1.05%
0% Strips GOI 2061(MD 22/08/2027)	1.01%
0% Strips GOI 2033(MD 10/11/2029)	1.01%
Other Government Securities	0.85%
CORPORATE DEBT	4.78%
7.79% LIC Housing Finance Ltd NCD (MD 18/10/2024) Tata Ind Ltd. Zero Coupon (6.69% Xirr)	1.63%
NCD (MD 16/01/2026)	1.34%
8.40% Power Grid Corporation NCD (MD 27/05/2030) [L] 8.40% Nuclear Power Corp Of India Ltd (B)	0.51%
(MD 28/11/2026) Se	0.42%
8.45% HDFC Ltd. NCD MD (18/05/2026) (Series P - 012) 8.49% NTPC Ltd Bonus NCD Part Redemption	0.42%
MD (25/03/2025) (FV)	0.26%
8.32% Power Grid Corporation Of India Ltd	0.21%
NCD (MD 23/12/2030 5.50% Britannia Bonus NCD (MD 03/06/2024)	0.21%
EQUITY	75.72%
Reliance Industries Limited	7.48%
HDFC Bank Limited	6.08%
ICICI Bank Limited	6.03%
Infosys Limited	5.14%
Housing Development Finance Corporation	4.19%
Larsen And Toubro Limited	3.30%
Tata Consultancy Services Limited	2.61%
Hindustan Unilever Limited	2.59%
ITC Limited	2.55%



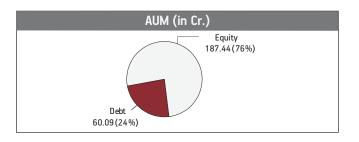


9.11
7.38%
5.94

Maturity Profile
57.99%

33.06%

7 years & above



MMI, Deposits, CBLO & Others

#### Fund Update:

8.95%

Less than 2 years

Exposure to equities has slightly increased to 75.72% from 75.60% and MMI has decreased to 4.71% from 7.73% on a M0M basis.

2 to 7 years

Asset Allocation fund continues to be predominantly invested in large cap stocks and highest rated fixed income instruments.

Refer annexure for complete portfolio details.

NTPC Limited

Other Equity

1.77% 33.99%

4.71%

About The Fund Date of Inception: 15-Feb-19

OBJECTIVE: To provide capital appreciation by investing in equity and equity related instruments of multi-national companies.

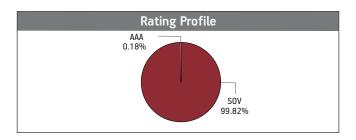
**STRATEGY:** The fund will predominantly invest in companies where FII / FDI and MNC parent combined holding is more than 50%. This theme has outperformed the broader market indices over long-term. The companies chosen are likely to have above average growth, enjoy distinct competitive advantages, and have superior financial strengths. The fund will also invest in high quality money market instruments and maintain adequate liquidity.

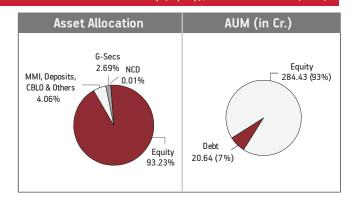
#### NAV as on 30th November 2022: ₹ 13.5998

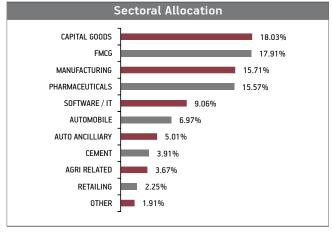
Asset held as on 30th November 2022: ₹ 305.07 Cr

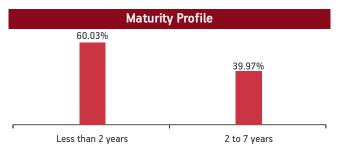
FUND MANAGER: Mr. Sameer Mistry (Equity), Ms. Richa Sharma (Debt)

SECURITIES	Holding
Government Securities	2.69%
0% Strips GOI 2051(MD 15/12/2026)	2.59%
0% Strips GOI 2061(MD 22/02/2027)	0.07%
0% Strips GOI 2061 (MD 22/02/2028)	0.03%
Corporate Debt	0.01%
5.50% Britannia Bonus NCD (MD 03/06/2024)	0.01%
EQUITY	93.23%
Nestle India Limited	8.26%
Glaxosmithkline Pharmaceuticals Limited	6.69%
Oracle Financial Services Software Limited	5.74%
Abbott India Ltd	4.83%
Hindustan Unilever Limited	4.80%
Maruti Suzuki India Limited	4.79%
Honeywell Automation India Ltd	3.88%
EPL Limited	3.32%
GE Power India Limited	3.14%
ABB India Limited	3.12%
Other Equity	44.67%
MMI, Deposits, CBLO & Others	4.06%









#### Fund Update:

Exposure to equities has slightly decreased to 93.23% from 93.40% and MMI has increased to 4.06% from 3.87% on a MOM basis.

MNC Fund predominantly invests in companies where FII/FDI and MNC parent combined holding is above 50%.

About The Fund Date of Inception: 15-Feb-10

**OBJECTIVE:** To optimise the participation in an actively managed well-diversified equity portfolio of fundamentally strong blue chip companies while using debt instruments and derivatives to lock-in capital appreciations. The use of derivatives will be for hedging purposes only and as approved by the IRDA.

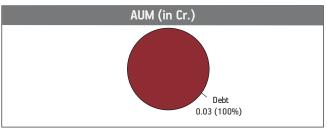
**STRATEGY:** To dynamically manage the allocation between equities and fixed income instruments, while using derivatives when necessary and for hedging purposes only. The equity investment strategy will revolve around building and actively managing a well-diversified equity portfolio of value & growth driven fundamentally strong blue chip companies by following a research-focused investment approach. On the fixed income side, investments will be made in government securities, high rated corporate bonds and money market instruments.

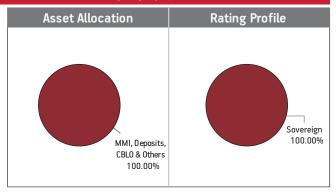
#### NAV as on 30th November 2022: ₹ 22.0396

Asset held as on 30th November 2022: ₹ 0.03 Cr

FUND MANAGER: Mr. Sameer Mistry (Equity), Ms. Richa Sharma (Debt)

SECURITIES	Holding
MMI, Deposits, CBLO & Others	100.00%
AUM (in Cr.)	





Yield to Maturity

5.65%



### Fund Update:

Exposure to MMI has remains constant to 100.00% on a MOM basis.

Platinum Premier fund continues to be predominantly invested in large cap stocks and highest rated fixed income instruments.

#### **About The Fund**

#### Date of Inception: 20-Sep-10

0.28

2 to 7 years

**OBJECTIVE:** To optimize the participation in an actively managed well-diversified equity portfolio of fundamentally strong blue chip companies while using debt instruments and derivatives to lock-in capital appreciations. The use of derivatives will be for hedgingpurposes only and as approved by the IPDA

**STRATEGY:** To dynamically manage the allocation between equities and fixed income instruments, while using derivatives when necessary and for hedging purposes only. The equity investment strategy will revolve around building and actively managing awell-diversified equity portfolio of value & growth driven fundamentally strong blue-chipcompanies by following a research-focused investment approach. On the fixed income side, investments will be made in government securities, high rated corporate bonds and money market instruments.

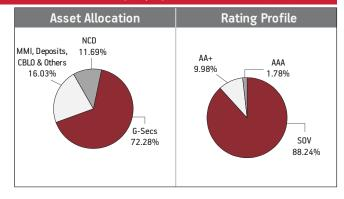
#### NAV as on 30th November 2022: ₹19.9573

Asset held as on 30th November 2022: ₹ 55.39 Cr

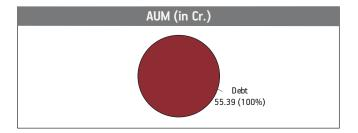
FUND MANAGER: Mr. Sameer Mistry (Equity), Ms. Richa Sharma (Debt)

Maturity (in years)

SECURITIES	Holding
GOVERNMENT SECURITIES	72.28%
364 Days TBill (MD 20/04/2023)	39.02%
0% Strips GOI 2051(MD 15/12/2022)	10.07%
0% Strips GOI 2051(MD 15/06/2023)	9.74%
364 Days TBill (MD 12/01/2023)	8.08%
364 Days TBill (MD 16/02/2023)	5.37%
CORPORATE DEBT	11.69%
5.48% Cholamandalam Invt And Fin Co Ltd NCD	
(MD 30/12/2022)	9.92%
8.49% NTPC Ltd Bonus NCD Part Redemption MD	
(25/03/2025) (FV)	1.59%
9.15% ICICI Bank Ltd NCD (MD 31/12/2022)	0.18%
MMI, Deposits, CBLO & Others	16.03%



Yield to Maturity	5.19%
Modified Duration	0.08
Maturity Profile	:
98.40%	1.60%



#### Fund Update:

Less than 2 years

Exposure to G-secs has increased to 72.28% from 66.14%, NCD has slightly increased to 11.69% from 11.56% and MMI has decreased to 16.03% from 22.30% on a MOM basis.

Platinum advantage fund continues to be predominantly invested in large cap stocks and highest rated fixed income instruments.

#### About The Fund Date of Inception: 22-Feb-11

**OBJECTIVE:** To optimise the participation in an actively managed well-diversified equity portfolio of fundamentally strong blue chip companies while using debt instruments and derivatives to lock-in capital appreciations. The use of derivatives will be for hedging purposes only and as approved by the IRDA

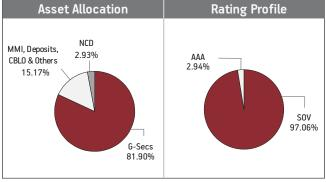
**STRATEGY:** To dynamically manage the allocation between equities and fixed income instruments, while using derivatives when necessary and for hedging purposes only. The equity investment strategy will revolve around building and actively managing a well-diversified equity portfolio of value & growth driven fundamentally strong blue-chip companies by following a research-focused investment approach. On the fixed income side, investments will be made in government securities, high rated corporate bonds and money market instruments.

#### NAV as on 30th November 2022: ₹ 22.5423

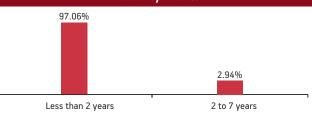
Asset held as on 30th November 2022: ₹ 2.42 C


FUND MANAGER: Mr. Sameer Mistry (Equity), Ms. Richa Sharma (Debt)

Asset held as on 30th November 2022: < 2.42 Lr	FUND N
SECURITIES	Holding
Government Securities	81.90%
364 Days TBill (MD 16/02/2023)	81.90%
CORPORATE DEBT	2.93%
8.49% NTPC Ltd Bonus NCD Part Redemption	
MD (25/03/2025) (FV)	2.93%
MMI, Deposits, CBLO & Others	15.17%



Maturity (in years)	0.24
Yield to Maturity	4.68%
Modified Duration	0.06
Maturity Profile	
0.7.000/	





#### Fund Update:

MMI has decreased to 15.17% from 25.99% on a MOM basis.

Foresight single pay fund continues to be predominantly invested in large cap stocks and highest rated fixed income instruments.

#### **About The Fund**

### Date of Inception: 22-Feb-11

**OBJECTIVE:** To optimise the participation in an actively managed well-diversified equity portfolio of fundamentally strong blue chip companies while using debt instruments and derivatives to lock-in capital appreciations. The use of derivatives will be for hedging purposes only and as approved by the IPDA

**STRATEGY:** To dynamically manage the allocation between equities and fixed income instruments, while using derivatives when necessary and for hedging purposes only. The equity investment strategy will revolve around building and actively managing a well-diversified equity portfolio of value & growth driven fundamentally strong blue-chip companies by following a research-focused investment approach. On the fixed income side, investments will be made in government securities, high rated corporate bonds and money market instruments.


#### NAV as on 30th November 2022: ₹ 19.7639

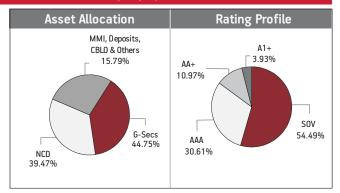
Asset held as on 30th November 2022: ₹ 345.16 Cr

FUND MANAGER: Mr. Sameer Mistry (Equity), Ms. Richa Sharma (Debt)

SECURITIES	Holding
GOVERNMENT SECURITIES	44.75%
364 Days TBill (MD 16/03/2023)	3.86%
0% Strips GOI 2051(MD 15/12/2025)	3.77%
6.65% Fertiliser GOI Bond 2023 (MD 29/01/2023)	3.77%
364 Days TBill (MD 27/04/2023)	3.41%
0% Strips GOI 2051(MD 15/06/2026)	2.37%
0% Strips GOI 2033(MD 10/05/2023)	2.32%
0% Strips GOI 2033(MD 10/11/2023)	2.24%
0% Strips GOI 2036(MD 07/06/2023)	2.10%
0% Strips GOI 2036(MD 07/12/2023)	2.03%
0% Strips GOI 2036(MD 07/06/2024)	1.96%
Other Government Securities	16.91%
CODDODATE DERT	30 // 70/2

Other Government Securities	16.91%
CORPORATE DEBT	39.47%
5.48% Cholamandalam Invt And Fin Co Ltd	
NCD (MD 30/12/2022)	7.09%
7.45% LIC Housing Finance Ltd NCD (MD 10/02/2023)	4.06%
9.30% L And T Infra Debt Fund NCD	
Opt:2 (MD 26/06/2024)	2.97%
9.15% Axis Bank NCD (MD 31/12/2022)	2.90%
8.10% Sundaram Home Finance Ltd	
NCD (MD 05/12/2022)	2.90%
7.57% HDB Fin.Ser.Ltd NCD Sr2020A/1Fx-148	
(MD 16/02/2023)Reis	2.76%
7.09% Rural Electrification Corpn. Ltd.	
NCD (MD 13/12/2022)	2.61%
5.45% NTPC Ltd NCD (MD 15/10/2025)	2.20%
7.38% Cholamandalam Invt And Fin Co Ltd	
NCD (MD 31/07/2024)	2.16%
9.24% LIC Housing Finance Ltd NCD (MD 30/09/2024)	1.79%
Other Corporate Debt	8.02%
MMI. Deposits. CBLO & Others	15 79%





Maturity (in years)	0.83
Yield to Maturity	6.28%
<b>Modified Duration</b>	0.66
Maturity	Profile
84.09%	15.91%
Less than 2 years	2 to 7 years

#### Fund Update:

Exposure to G-secs has slightly increased to 44.75% from 44.21% and MMI has decreased to 15.79% from 19.44% on a MOM basis.

Foresight 5 pay fund continues to be predominantly invested in large cap stocks and highest rated fixed income instruments.

#### About The Fund Date of Inception: 16-Dec-09


**OBJECTIVE:** To optimize the participation in an actively managed well-diversified equity portfolio of fundamentally strong blue chip companies which using debt instruments and derivatives to ensure capital protection after five years. The use of derivatives will be for hedging purposes only and as approved by the IRDA.

**STRATEGY:** To dynamically manage the allocation between equities and fixed income instruments, while using derivatives when necessary and for hedging purposes only. The equity investment strategy will revolve around building and actively managing a well-diversified equity portfolio of value & growth driven fundamentally strong blue-chip companies by following a research-focused investment approach. On the fixed income side, investments will be made in government securities, high rated corporate bonds and money market instruments.

#### NAV as on 30th November 2022: ₹ 21.0113

Asset held as on 30th November 2022: ₹ 0.00 Cr FUND MANAGER: Mr. Sameer Mistry (Equity), Ms. Richa Sharma (Debt)

SECURITIES	Holding
MMI, Deposits, CBLO & Others	100.00%



#### Fund Update:

Exposure to MMI has remains constant to 100.00% on a MOM basis. Titanium I fund continues to be predominantly invested in large cap stocks and highest rated fixed income instruments.

#### About The Fund Date of Inception: 12-Mar-03

**OBJECTIVE:** The objective of this Investment Fund Option is to generate consistent returns through active management of fixed income portfolio and focus on creating long-term equity portfolio, which will enhance yield of composite portfolio with minimum risk.

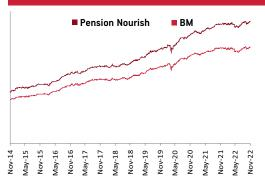
**STRATEGY:** To invest in fixed income securities with marginal exposure to equity up to 10% at low level of risk. This product is suitable for those who want to preserve their capital and earn steady return on investment through higher exposure to debt securities.

NAV as on 30th November 2022: ₹ 47.4519

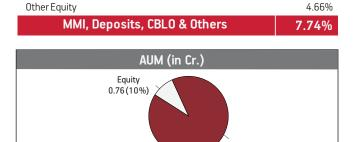
BENCHMARK: BSE 100, Crisil Composite Bond Fund Index & Crisil Liquid Fund Index

Asset held as on 30th November 2022: ₹ 7.70 Cr

FUND MANAGER: Mr. Bhaumik Bhatia (Equity), Ms. Richa Sharma (Debt)

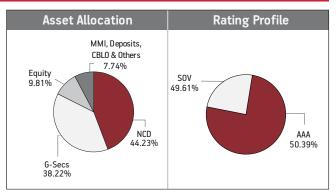


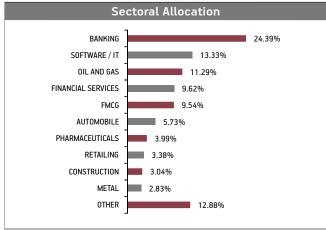
SECURITIES	Holding
GOVERNMENT SECURITIES	38.22%
7.26% GOI 2032 (MD 22/08/2032) 6.99% GOI 2051 (MD 15/12/2051) 6.54% GOI 2032 (MD 17/01/2032) 7.54% GOI 2036 (MD 23/05/2036) 8.30% GOI 2040 (MD 02/07/2040) 7.40% GOI 2062 (MD 19/09/2062)	11.66% 9.87% 8.62% 3.94% 2.83% 1.30%
CORPORATE DEBT	44.23%
5.75% Sundaram Finance Ltd. NCD (MD 07/05/2024) 7.13% LIC Housing Finance Ltd NCD (MD 28/11/2031) 8.00% Reliance Jio Infocomm Limited	8.88% 8.84%
NCD (MD 16/04/2023)	6.50% 4.06%
8.22% NABARD GOI NCD Pmayg-Pb-2 (MD 13/12/2028) 8.30% IRFC NCD (MD 25/03/2029) 8.70% Power Finance Corporation Ltd.	4.06%
NCD (MD 14/05/2025)	4.00%
10.70% IRFC NCD (MD 11/09/2023) 7.68% Power Finance Corporation Ltd	2.66%
(MD 15/07/2030) Sr 201	2.63%
7.44% Power Finance Corpn. Ltd. NCD (MD 11/06/2027) 8.49% NTPC Ltd Bonus NCD Part Redemption	2.59%
MD (25/03/2025) (FV)	0.01%
EQUITY	9.81%
Reliance Industries Limited	0.94%



Debt

6.95 (90%)





Maturity (in years)	9.37
Yield to Maturity	7.28%
Modified Duration	5.29



#### Fund Update:

Exposure to equities has slightly increased to 9.81% from 9.77% and MMI has increased to 7.74% from 3.60% on a M0M basis.

Pension nourish fund continues to be predominantly invested in highest rated fixed income instruments.

**HDFC Bank Limited** 

ICICI Bank Limited Infosys Limited

ITC Limited

Housing Development Finance Corporation

Tata Consultancy Services Limited

Kotak Mahindra Bank Limited

Larsen And Toubro Limited

Hindustan Unilever Limited

0.79%

0.74%

0.72%

0.48%

0.36%

0.30%

0.30%

0.27%

0.25%

#### About The Fund Date of Inception: 18-Mar-03

**OBJECTIVE:** This Investment Fund Option helps you grow your capital through enhanced returns over a medium to long term period through investments in equity and debt instruments, thereby providing a good balance between risk and return. This Investment Fund Option is suitable for those who want to earn a higher return on investment through balanced exposure to equity and debt securities.

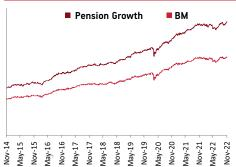
**STRATEGY:** To earn capital appreciation by maintaining diversified equity portfolio and seek to earn regular return on the fixed income portfolio by active management resulting in wealth creation for policyholders.

NAV as on 30th November 2022: ₹ 64.2274

BENCHMARK: BSE 100, Crisil Composite Bond Fund Index & Crisil Liquid Fund Index

#### Asset held as on 30th November 2022: ₹ 21.62 Cr

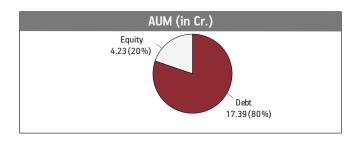
FUND MANAGER: Mr. Bhaumik Bhatia (Equity), Ms. Richa Sharma (Debt)

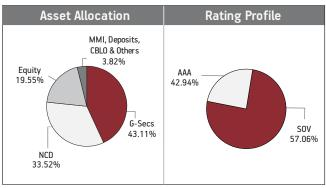


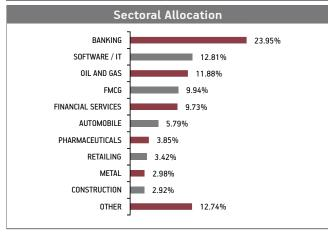
SECURITIES	Holding
GOVERNMENT SECURITIES	43.11%
7.18% State Developement Loan-Maharashtra2022 (MD 28/06/2029) 7.59% GOI 2029 (MD 20/03/2029) 7.54% GOI 2036 (MD 23/05/2036) 6.99% GOI 2031 (MD 15/12/2051) 7.26% GOI 2032 (MD 22/08/2032) 7.40% GOI 2062 (MD 19/09/2062) 6.54% GOI 2032 (MD 17/01/2032) 8.17% GOI 2042 (MD 01/12/2044) 6.01% GOI 2028 (MD 25/03/2028)	11.34% 8.22% 6.56% 6.15% 4.62% 2.31% 1.75% 0.90%
CORPORATE DEBT	33.52%
8.00% HDFC Ltd. NCD Aa-009 MD (27/07/2032) 8.375% Exim Bank MD 24/07/2025 (Sr. S 02-2025) 5.27% NABARD NCD Sr 22B (MD 23/07/2024) 7.52% NHPC Ltd NCD Sr-V2 Strrp A (MD 06/06/2023) 8.23% Rural Electrification Corpn. Ltd.	8.57% 8.03% 5.37% 4.16%
NCD (MD 23/01/2025)	2.82%
8.70% Power Finance Corporation Ltd. NCD (MD 14/05/2025) 8.51% NABARD NCD (MD 19/12/2033) Series LTIF 3C 9.70% L And T Infra Debt Fund Ltd	1.90% 1.48%

EQUITY	19.55%
Reliance Industries Limited	1.97%
HDFC Bank Limited	1.57%
ICICI Bank Limited	1.38%
Infosys Limited	1.31%
Housing Development Finance Corporation	0.98%
Tata Consultancy Services Limited	0.70%
Kotak Mahindra Bank Limited	0.59%
ITC Limited	0.59%
Hindustan Unilever Limited	0.55%
Larsen And Toubro Limited	0.51%
Other Equity	9.39%
MML Deposits, CBL 0 & Others	3 82%

NCD (MD 10/06/2024) Option







Maturity (in years)	9.26
Yield to Maturity	7.39%
Modified Duration	5.32



### Fund Update:

Exposure to equities has slightly increased to 19.55% from 19.39% and MMI has decreased to 3.82% from 7.10% on a MOM basis.

Pension growth fund continues to be predominantly invested in highest rated fixed income instruments.

Refer annexure for complete portfolio details.

1.19%

#### **About The Fund** Date of Inception: 12-Mar-03

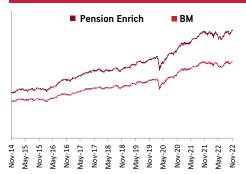
OBJECTIVE: This Investment Fund Option helps build your capital and generate better returns at moderate level of risk, over a medium or long-term period through a proper balance of investment in equity and debt.

STRATEGY: To generate better return with moderate level of risk through active management of fixed income portfolio and focus on creating a longterm equity portfolio, which will enhance yield of the composite portfolio with low level of risk.

NAV as on 30th November 2022: ₹ 78.9319

BENCHMARK: BSE 100, Crisil Composite Bond Fund Index & Crisil Liquid Fund Index

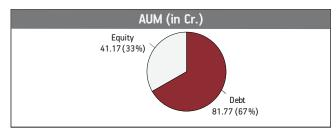
FUND MANAGER: Mr. Bhaumik Bhatia (Equity), Ms. Richa Sharma (Debt) Asset held as on 30th November 2022: ₹ 122.95 Cr



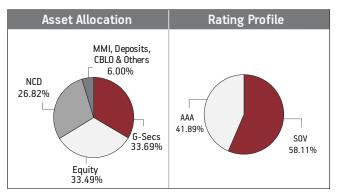
SECURITIES	Holding
GOVERNMENT SECURITIES	33.69%
7.26% GOI 2032 (MD 22/08/2032) 7.54% GOI 2036 (MD 23/05/2036) 6.54% GOI 2032 (MD 17/01/2032) 7.40% GOI 2062 (MD 19/09/2062) 8.28% GOI 2027 (MD 21/09/2027) 6.99% GOI 2051 (MD 15/12/2051) 8.60% GOI 2028 (MD 02/06/2028) 9.15% GOI 2024 (MD 14/11/2024)	9.17% 5.77% 5.40% 4.07% 3.39% 2.47% 1.73%

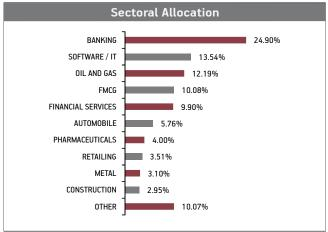
CORPORATE DEBT	26.82%
9.25% Power Grid Corporation Ltd NCD (MD 09/03/2027)	8.65%
5.27% NABARD NCD Sr 22B (MD 23/07/2024)	5.51%
8.12% Export Import Bank Of India	
NCD (MD 25/04/2031) Sr-T02	4.06%
8.51% NABARD NCD (MD 19/12/2033) Series LTIF 3C	1.74%
9.37% Power Finance Corporation Ltd NCD (MD 19/08/2024)	1.67%
8.05% NTPC Ltd NCD (MD 05/05/2026)-Series 60	1.65%
8.55% HDFC Ltd NCD (MD 27/03/2029)	0.86%
8.49% L And T Infra Debt Fund Ltd NCD (MD 28/01/2025)	0.83%
8.02% BPCL Ltd NCD (MD 11/03/2024)	0.82%
9.70% L And T Infra Debt Fund Ltd	
NCD (MD 10/06/2024) Option	0.63%
Other Corporate Debt	0.41%
FOLITY	22 / 00/

EQUITY	33.49%
Reliance Industries Limited	3.50%
HDFC Bank Limited	2.83%
ICICI Bank Limited	2.49%
Infosys Limited	2.37%
Housing Development Finance Corporation	1.73%
Tata Consultancy Services Limited	1.30%
ITC Limited	1.10%
Kotak Mahindra Bank Limited	1.05%
Hindustan Unilever Limited	0.92%
Axis Bank Limited	0.91%
Other Equity	15.29%
MMI, Deposits, CBLO & Others	6.00%



Refer annexure for complete portfolio details.





Maturity (in years)	9.33
Yield to Maturity	7.28%
<b>Modified Duration</b>	5.24



#### **Fund Update:**

Exposure to equities has slightly increased to 33.49% from 33.27% and MMI has increased to 6.00% from 5.24% on a MOM basis.

Pension enrich fund continues to be predominantly invested in large cap stocks and highest rated fixed income instruments.

# Linked Discontinued Policy Fund SFIN No.ULIF03205/07/13BSLILDIS109

#### About The Fund Date of Inception: 01-Jan-14

**OBJECTIVE:** The objective of the fund is to invest in a portfolio of money market instruments and Government Securities in order to generate superior returns within the prudent guidelines prescribed by IRDA from time to time.

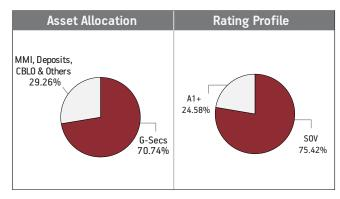
**STRATEGY:** To keep the returns less volatile, the fund will invest in shorter tenor instruments with minimal credit and interest rate risk. The fund will invest in high quality money market instruments and Government securities.

#### NAV as on 30th November 2022: ₹ 15.9161

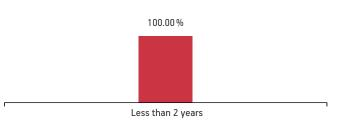
#### Asset held as on 30th November 2022: ₹ 1339.69 Cr

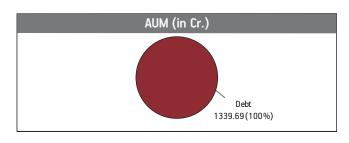
SECURITIES	Holding
GOVERNMENT SECURITIES	70.74%
6.84% GOI 2022 (MD 19/12/2022)	9.16%
7.37% GOI 2023 (MD 16/04/2023)	5.61%
364 Days TBill (MD 15/06/2023)	4.34%
364 Days TBill (MD 09/11/2023)	4.21%
7.16% GOI 2023 (MD 20/05/2023)	3.96%
4.26% GOI 2023 (MD 17/05/2023)	3.69%
364 Days TBill (MD 17/08/2023)	3.21%
364 Days TBill (MD 19/01/2023)	2.97%
364 Days TBill (MD 06/07/2023)	2.88%
364 Days TBill (MD 05/01/2023)	2.60%
Other Government Securities	28.10%
MMI, Deposits, CBLO & Others	29.26%

#### FUND MANAGER: Ms. Richa Sharma



Maturity (in years)	0.36
Yield to Maturity	5.69%
Modified Duration	0.02
Maturity Profile	





# Pension Discontinued Policy Fund SFIN No.ULIF03305/07/13BSLIPNDIS109

### About The Fund Date of Inception: 01-Jan-14

**OBJECTIVE:** The objective of the fund is to invest in a portfolio of money market instruments and Government Securities in order to generate superior returns within the prudent guidelines prescribed by IRDA from time to time.

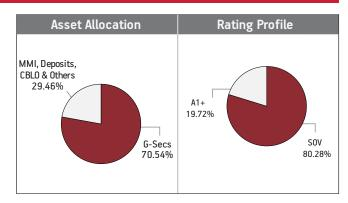
**STRATEGY:** To keep the returns less volatile, the fund will invest in shorter tenor instruments with minimal credit and interest rate risk. The fund will invest in high quality money market instruments and Government securities.

#### NAV as on 30th November 2022: ₹ 15.8928

#### Asset held as on 30th November 2022: ₹ 93.73 Cr

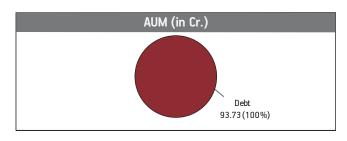
SECURITIES	Holding
GOVERNMENT SECURITIES	70.54%
6.84% GOI 2022 (MD 19/12/2022)	28.81%
7.16% GOI 2023 (MD 20/05/2023)	7.48%
364 Days TBill (MD 05/01/2023)	5.31%
364 Days TBill (MD 19/01/2023)	5.30%
364 Days TBill (MD 01/06/2023)	5.18%
364 Days TBill (MD 15/06/2023)	5.16%
364 Days TBill (MD 06/07/2023)	5.15%
364 Days TBill (MD 09/11/2023)	5.01%
364 Days TBill (MD 11/05/2023)	3.12%
MMI, Deposits, CBLO & Others	29.46%

#### FUND MANAGER: Ms. Richa Sharma



Maturity (in years)	0.25
Yield to Maturity	5.67%
Modified Duration	0.00





Liquid Plus Fund	
Government Securities	36.65
364 Days TBill (MD 10/08/2023)	9.55
364 Days TBill (MD 20/07/2023)	7.67
364 Days TBill (MD 15/06/2023)	5.78
364 Days TBill (MD 29/06/2023)	3.85
364 Days TBill (MD 31/08/2023) 364 Days TBill (MD 14/09/2023)	3.81 2.85
364 Days TBill (MD 22/06/2023)	1.93
9.52% State Developement-Andhra Pradesh (MD 18/12/2023)	1.22
Corporate Debt	27.60
5.04% IRFC NCD (MD 05/05/2023)	6.71
5.69% Rec Limited NCD (MD 30/09/2023)	5.89
7.25% Larsen & Toubro Ltd NCD (MD 24/04/2023) 6.98% Power Finance Corpn. Ltd. NCD PFC-Bs-198	3.98
(MD 20/04/2023)	3.97
8.13% Power Grid Corporation NCD (MD 25/04/2023) [D] 7.45% LIC Housing Finance Ltd NCD (MD 10/02/2023)	2.99
8.82% Rural Electrification Corpn. Ltd. NCD	
(MD 12/04/2023)	0.80
7.6351% Kotak Mahindra Prime Ltd NCD (MD 23/02/2023)	0.80
Power Finance Corporation Ltd Tx SR-19 ZCB (MD 30/12/2022)	0.79
9.00% LIC Housing Finance Ltd NCD (MD 09/04/2023)	0.04
8.89% LIC Housing Finance Ltd NCD (MD 25/04/2023)	0.04
MMI, Deposits, CBLO & Others	35.75
HDFC Ltd CP (MD 25/07/2023)  Ketak Mahindra Inventments Ltd CP (MD 21/11/2023)	7.63
Kotak Mahindra Investments Ltd CP (MD 21/11/2023) Federal Bank Ltd CD (MD 13/11/2023)	6.66 4.63
NABARD CD (MD 08/02/2023)	3.94
TREP-01 Dec 2022	3.77
ICICI Bank Cd (MD 25/07/2023)	3.44
8.12% Ujjivan Small Finance Bank FD QTR Comp (MD 27/10/2023)	1.99
6.70% Dcb FD QTR Comp (MD 30/06/2023) (F.V. 5Cr)	1.99
Sidbi Bank CD (MD 30/05/2023)	0.77
Cash & Cash Equivalent	0.92
Assure Fund	
Government Securities	35.86
7.38% GOI 2027 (MD 20/06/2027)	23.39
364 Days TBill (MD 02/03/2023)	8.51
364 Days TBill (MD 16/03/2023)	2.94
8.20% Oil Mkt Co GOI Bond 2024 (MD 15/09/2024)	1.01
Corporate Debt	57.38
7.70% Axis Finance Limited (MD 08/09/27) 6.43% Godrej Industries Ltd. NCD	8.35
MD (26/04/24) (Step Up)	6.49
6.59% Rashtriya Chem. & Fertilizers Ltd. NCD	5.15
(MD 31/01/2025) 7.80% Can Fin Homes Ltd. NCD Md (24/11/2025)	4.97
5.08% HDB Financial Services Ltd NCD	4.86
(MD 28/11/2023)Sr-160	
E 700/ I/ I Makin do D : 1 - I MOD // 15 - 10 /05 /05 : "	4.84 3.68
5.70% Kotak Mahindra Prime Ltd NCD (MD 19/07/2024)	
5.70% Kotak Mahindra Prime Ltd NCD (MD 19/07/2024) 7.77% HDFC Ltd. NCD Aa-008 Md (28/06/2027) 7.90% Mahindra And Mahindra Fin Serv Ltd NCD	
7.77% HDFC Ltd. NCD Aa-008 Md (28/06/2027) 7.90% Mahindra And Mahindra Fin Serv Ltd NCD (MD 30/08/2027)	3.37
7.77% HDFC Ltd. NCD Aa-008 Md (28/06/2027) 7.90% Mahindra And Mahindra Fin Serv Ltd NCD (MD 30/08/2027) 5.70% Bajaj Housing Finance Ltd NCD (MD 10/06/2024)	3.23
7.77% HDFC Ltd. NCD Aa-008 Md (28/06/2027) 7.90% Mahindra And Mahindra Fin Serv Ltd NCD (MD 30/08/2027) 5.70% Bajaj Housing Finance Ltd NCD (MD 10/06/2024) 7.95% Mindspace-Reit NCD MD (27/07/2027)	3.23 2.89
7.77% HDFC Ltd. NCD Aa-008 Md (28/06/2027) 7.90% Mahindra And Mahindra Fin Serv Ltd NCD (MD 30/08/2027) 5.70% Bajaj Housing Finance Ltd NCD (MD 10/06/2024)	3.23
7.77% HDFC Ltd. NCD Aa-008 Md (28/06/2027) 7.90% Mahindra And Mahindra Fin Serv Ltd NCD (MD 30/08/2027) 5.70% Bajaj Housing Finance Ltd NCD (MD 10/06/2024) 7.95% Mindspace-Reit NCD MD (27/07/2027) 8.02% BPCL Ltd NCD (MD 11/03/2024)	3.23 2.89 1.83
7.77% HDFC Ltd. NCD Aa-008 Md (28/06/2027) 7.90% Mahindra And Mahindra Fin Serv Ltd NCD (MD 30/08/2027) 5.70% Bajaj Housing Finance Ltd NCD (MD 10/06/2024) 7.95% Mindspace-Reit NCD MD (27/07/2027) 8.02% BPCL Ltd NCD (MD 11/03/2024) 8.85% Axis Bank NCD (MD 05/12/2024) 8.50% NHPC Ltd NCD SR-T STRRP E (MD 14/07/2023) 8.25% Indian Railway Fin Corp NCD (MD 28/02/2024)	3.23 2.89 1.83 1.70 1.66 1.50
7.77% HDFC Ltd. NCD Aa-008 Md (28/06/2027) 7.90% Mahindra And Mahindra Fin Serv Ltd NCD (MD 30/08/2027) 5.70% Bajaj Housing Finance Ltd NCD (MD 10/06/2024) 7.95% Mindspace-Reit NCD MD (27/07/2027) 8.02% BPCL Ltd NCD (MD 11/03/2024) 8.85% Axis Bank NCD (MD 05/12/2024) 8.50% NHPC Ltd NCD SR-T STRRP E (MD 14/07/2023) 8.25% Indian Railway Fin Corp NCD (MD 28/02/2024) 7.69% BPCL Ltd NCD (MD 16/01/2023)-2018—Series I	3.23 2.89 1.83 1.70 1.66 1.50
7.77% HDFC Ltd. NCD Aa-008 Md (28/06/2027) 7.90% Mahindra And Mahindra Fin Serv Ltd NCD (MD 30/08/2027) 5.70% Bajaj Housing Finance Ltd NCD (MD 10/06/2024) 7.95% Mindspace-Reit NCD MD (27/07/2027) 8.02% BPCL Ltd NCD (MD 11/03/2024) 8.85% Axis Bank NCD (MD 05/12/2024) 8.50% NHPC Ltd NCD SR-T STRRP E (MD 14/07/2023) 8.25% Indian Railway Fin Corp NCD (MD 28/02/2024) 7.69% BPCL Ltd NCD (MD 16/01/2023)-2018-Series I 7.79% LIC Housing Finance Ltd NCD (MD 18/10/2024)	3.23 2.89 1.83 1.70 1.66 1.50
7.77% HDFC Ltd. NCD Aa-008 Md (28/06/2027) 7.90% Mahindra And Mahindra Fin Serv Ltd NCD (MD 30/08/2027) 7.90% Majaj Housing Finance Ltd NCD (MD 10/06/2024) 7.95% Mindspace-Reit NCD MD (27/07/2027) 8.02% BPCL Ltd NCD (MD 11/03/2024) 8.85% Axis Bank NCD (MD 05/12/2024) 8.50% NHPC Ltd NCD SR-T STRRP E (MD 14/07/2023) 8.25% Indian Railway Fin Corp NCD (MD 28/02/2024) 7.69% BPCL Ltd NCD (MD 16/01/2023)-2018—Series I 7.79% LIC Housing Finance Ltd NCD (MD 18/10/2024) 10.70% IRFC NCD (MD 11/09/2023)	3.23 2.89 1.83 1.70 1.66 1.50 1.33 1.00 0.51
7.77% HDFC Ltd. NCD Aa-008 Md (28/06/2027) 7.90% Mahindra And Mahindra Fin Serv Ltd NCD (MD 30/08/2027) 7.90% Majaj Housing Finance Ltd NCD (MD 10/06/2024) 7.95% Mindspace-Reit NCD MD (27/07/2027) 8.02% BPCL Ltd NCD (MD 11/03/2024) 8.85% Axis Bank NCD (MD 05/12/2024) 8.50% NHPC Ltd NCD SR-T STRRP E (MD 14/07/2023) 8.25% Indian Railway Fin Corp NCD (MD 28/02/2024) 7.69% BPCL Ltd NCD (MD 16/01/2023)-2018—Series I 7.79% LIC Housing Finance Ltd NCD (MD 18/10/2024) 10.70% IRFC NCD (MD 11/09/2023)	3.23 2.89 1.83 1.70 1.66 1.50 1.33 1.00 0.51
7.77% HDFC Ltd. NCD Aa-008 Md (28/06/2027) 7.90% Mahindra And Mahindra Fin Serv Ltd NCD (MD 30/08/2027) 5.70% Bajaj Housing Finance Ltd NCD (MD 10/06/2024) 7.95% Mindspace-Reit NCD MD (27/07/2027) 8.02% BPCL Ltd NCD (MD 11/03/2024) 8.85% Axis Bank NCD (MD 05/12/2024) 8.50% NHPC Ltd NCD SR-T STRRP E (MD 14/07/2023) 8.25% Indian Railway Fin Corp NCD (MD 28/02/2024) 7.69% BPCL Ltd NCD (MD 16/01/2023)-2018-Series I 7.79% LIC Housing Finance Ltd NCD (MD 18/10/2024) 10.70% IRFC NCD (MD 11/09/2023)  MMI, Deposits, CBLO & Others TREP-01 Dec 2022	3.23 2.89 1.83 1.70 1.66 1.50 1.33 1.00 0.51 6.77
7.77% HDFC Ltd. NCD Aa-008 Md (28/06/2027) 7.90% Mahindra And Mahindra Fin Serv Ltd NCD (MD 30/08/2027) 7.90% Majaj Housing Finance Ltd NCD (MD 10/06/2024) 7.95% Mindspace-Reit NCD MD (27/07/2027) 8.02% BPCL Ltd NCD (MD 11/03/2024) 8.85% Axis Bank NCD (MD 05/12/2024) 8.50% NHPC Ltd NCD SR-T STRRP E (MD 14/07/2023) 8.25% Indian Railway Fin Corp NCD (MD 28/02/2024) 7.69% BPCL Ltd NCD (MD 16/01/2023)-2018—Series I 7.79% LIC Housing Finance Ltd NCD (MD 18/10/2024) 10.70% IRFC NCD (MD 11/09/2023)	3.23 2.89 1.83 1.70 1.66 1.50 1.33 1.00 0.51
7.77% HDFC Ltd. NCD Aa-008 Md (28/06/2027) 7.90% Mahindra And Mahindra Fin Serv Ltd NCD (MD 30/08/2027) 5.70% Bajaj Housing Finance Ltd NCD (MD 10/06/2024) 7.95% Mindspace-Reit NCD MD (27/07/2027) 8.02% BPCL Ltd NCD (MD 11/03/2024) 8.85% Axis Bank NCD (MD 05/12/2024) 8.50% NHPC Ltd NCD SR-T STRRP E (MD 14/07/2023) 8.25% Indian Railway Fin Corp NCD (MD 28/02/2024) 7.69% BPCL Ltd NCD (MD 16/01/2023)-2018—Series I 7.79% LIC Housing Finance Ltd NCD (MD 18/10/2024) 10.70% IRFC NCD (MD 11/09/2023)  MMI, Deposits, CBL0 & Others TREP-01 Dec 2022 5.50% Karur Vysya Bank FD QTR Comp (MD 31/03/2023)	3.23 2.89 1.83 1.70 1.66 1.50 1.33 1.00 0.51 6.77 2.84
7.77% HDFC Ltd. NCD Aa-008 Md (28/06/2027) 7.90% Mahindra And Mahindra Fin Serv Ltd NCD (MD 30/08/2027) 7.90% Majaj Housing Finance Ltd NCD (MD 10/06/2024) 7.95% Mindspace-Reit NCD MD (27/07/2027) 8.02% BPCL Ltd NCD (MD 11/03/2024) 8.85% Axis Bank NCD (MD 05/12/2024) 8.50% NHPC Ltd NCD SR-T STRRP E (MD 14/07/2023) 8.25% Indian Railway Fin Corp NCD (MD 28/02/2024) 7.69% BPCL Ltd NCD (MD 16/01/2023)-2018—Series I 7.79% LIC Housing Finance Ltd NCD (MD 18/10/2024) 10.70% IRFC NCD (MD 11/09/2023)  MMI, Deposits, CBL0 & Others  TREP-01 Dec 2022 5.50% Karur Vysya Bank FD QTR Comp (MD 31/03/2023) Cash & Cash Equivalent	3.23 2.89 1.83 1.70 1.66 1.50 1.33 1.00 0.51 6.77 2.84

7.54% GOI 2036 (MD 23/05/2036)	13.86
6.99% GOI 2051 (MD 15/12/2051)	7.87
7.36% GOI 2052 (MD 12/09/2052)	7.44
7.40% GOI 2062 (MD 19/09/2062)	1.87
8.18% State Developement Loan-Tamilnadu 2028	0.26
(MD 19/12/2028)	
8.19% Karnataka SDL (23/01/2029)	0.18
7.63% GOI 2059 (MD 17/06/2059)	0.12
Corporate Debt	46.48
5.55% Kotak Mahindra Prime Ltd NCD (MD 20/05/2024)	4.85
7.39% SBI Cards & Payment Ltd NCD (MD 15/09/2025)	4.47
7.80% Can Fin Homes Ltd. NCD MD (24/11/2025)	4.36
7.80% HDFC Ltd. NCD AA-010 MD (06/09/2032)	3.16
5.72% Axis Finance Limited (MD 21/06/24)	3.03
5.40% Kotak Mahindra Prime Ltd NCD (MD 20/09/2024)	3.01
6.35% HDB Financial Services Ltd NCD (MD 11/09/2026)	3.00
7.95% Mindspace-Reit NCD Md (27/07/2027)	2.11
8.83% ONGC Petro Additions Limited NCD	
(MD 10/03/2025)	1.92
7.60% Grasim Industries Ltd. NCD (MD 04/06/2024)	1.87
9.25% Reliance Jio Infocomm Limited NCD	1.53
(MD 16/06/2024)	1.55
9.05% Reliance Industries Ltd NCD (MD 17/10/2028)	1.39
7.40% LIC Housing Finance Ltd NCD (MD 06/09/2024)	1.24
7.38% Cholamandalam Invt And Fin Co Ltd NCD	1.24
(MD 31/07/2024)	
7.58% Godrej Industries Ltd. NCD Md (28/09/28) (Step Up	1.22
7.79% LIC Housing Finance Ltd NCD (MD 18/10/2024)	1.13
10.90% AU Small Finance Bank Limited NCD	1.06
(MD 30/05/2025)	
8.00% HDFC Ltd. NCD AA-009 MD (27/07/2032)	1.02
7.85% LIC Housing Finance Ltd NCD (MD 18/08/2032)	1.01
8.44% HDFC Ltd. NCD Md (01/06/2026) Put 01/12/2017	0.64
SR P - 15 8.55% LIC Housing Finance Ltd. NCD (MD 14/08/2025)	0.64
7.05% Power Finance Corpn. Ltd. NCD (MD 09/08/2023)	0.04
SR-205 A	0.61
6.48% Sundaram Finance Ltd. NCD (MD 15/05/2026)	0.60
6.52% India Grid Trust NCD (MD 07/04/2025)	0.34
9.37% Power Finance Corporation Ltd NCD	0.20
(MD 19/08/2024)	0.26
8.85% Axis Bank NCD (MD 05/12/2024)	0.26
8.05% NTPC Ltd NCD (MD 05/05/2026)-Series 60	0.25
8.55% HDFC Ltd NCD (MD 27/03/2029)	0.13
8.25%Rural Electrification Co.Ltd GOI Serviced	0.13
(MD 26/03/2030)	0.13
MMI, Deposits, CBLO & Others	2.97
TREP-01 Dec 2022	1.02
Cash & Cash Equivalent	1.95
Income Advantage Guaranteed	

meome Advantage oddianteed	
Government Securities	45.12
7.26% GOI 2032 (MD 22/08/2032)	17.09
7.36% GOI 2052 (MD 12/09/2052)	16.00
7.54% GOI 2036 (MD 23/05/2036)	5.96
7.57% GOI (MD 17/06/2033)	2.70
8.18% State Developement Loan-Tamilnadu 2028	2.21
(MD 19/12/2028)	Z.Z I
8.30% GOI 2040 (MD 02/07/2040)	1.17
Corporate Debt	51.36
6.59% Rashtriya Chem. & Fertilizers Ltd. NCD	9.37
(MD 31/01/2025)	9.37
8.51% NABARD NCD (MD 19/12/2033) Series LTIF 3C	5.73
10.90% AU Small Finance Bank Limited NCD	5.69
(MD 30/05/2025)	3.03
8.14% Nuclear Power Corpn Of India Ltd	4.38
(MD 25/03/2026) SR-X	
6.67% HDFC Life Insurance Co Ltd Call(29/07/25)	4.08
MD (29/07/30) 7.68% Power Finance Corporation Ltd (MD 15/07/2030)	
Sr 201	3.03
8.50% NHPC Ltd NCD SR-T STRRP L (MD 14/07/2030)	2.83
9.25% Power Grid Corporation Ltd NCD (MD 09/03/2027)	2.28
8.14% Nuclear Power Corpn Of India Ltd (MD 25/03/2027)	
Sr-Xx	1.65
8.70% Power Finance Corporation Ltd. NCD	1.05
(MD 14/05/2025)	1.65
5.27% NABARD NCD SR 22B (MD 23/07/2024)	1.24
8.85% Axis Bank NCD (MD 05/12/2024)	1.10
9.25% Reliance Jio Infocomm Limited NCD	1 10
(MD 16/06/2024)	1.10
35	

8.49% L And T Infra Debt Fund Ltd NCD (MD 28/01/2025)	1.09
8.25% Indian Railway Fin Corp NCD (MD 28/02/2024)	1.08
8.84% Power Finance Corporation Ltd NCD	1.08
(MD 04/03/2023)	1.00
7.34% Power Finance Corpn. Ltd. NCD (MD 29/09/2035)	1.05
9.23% LIC Housing Finance Ltd NCD (MD 13/12/2022)	0.75
8.30% Rural Electrification CrpltdNCD GOI S-VIII	0.56
MD 25/03/202	0.50
10.70% IRFC NCD (MD 11/09/2023)	0.55
7.93% Power Grid Corporation NCD (MD 20/05/2028) [L]	0.55
8.70% Power Grid Corporation NCD (MD 15/07/2023) [B]	0.54
MMI, Deposits, CBLO & Others	3.51
TREP-01 Dec 2022	0.65
Cash & Cash Equivalent	2.86
Protector Fund	
Government Securities	41.29

12.32

7.02

6.25

7.26% GOI 2032 (MD 22/08/2032)

6.54% GOI 2032 (MD 17/01/2032)

7.54% GOI 2036 (MD 23/05/2036)

7.34% 001 2030 (NID 23/03/2030)	0.23
7.36% GOI 2052 (MD 12/09/2052)	6.15
7.88% GOI 2030 (MD 19/03/2030)	4.79
6.99% GOI 2051 (MD 15/12/2051)	2.93
7.63% GOI 2059 (MD 17/06/2059)	1.26
8.32% GOI (MD 02/08/2032)	0.56
Corporate Debt	45.67
7.49% NHAI NCD Md (01/08/2029)	7.72
5.65% Bajaj Finance Limited NCD (MD 10/05/2024)	6.93
7.79% LIC Housing Finance Ltd NCD (MD 18/10/2024)	6.21
6.48% Sundaram Finance Ltd. NCD (MD 15/05/2026)	5.99
8.05% HDFC NCD (MD 22/10/2029)-W003 SR	3.18
5.70% Kotak Mahindra Prime Ltd NCD (MD 19/07/2024)	2.85
8.00% HDFC Ltd. NCD AA-009 Md (27/07/2032)	2.22
9.25% Power Grid Corporation Ltd NCD (MD 09/03/2027)	1.64
8.45% HDFC Ltd. NCD Md (18/05/2026) (Series P - 012)	1.59
8.85% Axis Bank NCD (MD 05/12/2024)	1.58
7.60% Grasim Industries Ltd. NCD (MD 04/06/2024)	1.55
7.58% Godrej Industries Ltd. NCD MD (28/09/28) (Step Up)	0.91
7.20% Power Finance Corpn. Ltd. NCD (MD 10/08/2035)	0.75
9.45% Power Finance Corpn NCD (01/09/2026) Series 77 B	0.49
9.39% Power Finance Corporation Ltd NCD (MD 27/08/2024)	0.48
8.98% Power Finance Corpn Ltd NCD (MD 08/10/24) Put (08/10/1	0.47
8.70% Power Finance Corporation Ltd. NCD (MD 14/05/2025)	0.32
8.02% BPCL Ltd NCD (MD 11/03/2024)	0.31
8.40% Power Grid Corporation NCD (MD 27/05/2030) [L]	0.26
8.95% Power Finance Corporation NCD (MB 27/03/2030) [E]	
(MD 30/03/2025)	0.22
5.50% Britannia Bonus NCD (MD 03/06/2024)	0.00
Fauity	10.07

Equity	10.07
Reliance Industries Limited	0.97
HDFC Bank Limited	0.76
ICICI Bank Limited	0.71
Infosys Limited	0.70
Housing Development Finance Corporation	0.54
Tata Consultancy Services Limited	0.39
ITC Limited	0.30
Kotak Mahindra Bank Limited	0.27
Larsen And Toubro Limited	0.26
Hindustan Unilever Limited	0.26
Axis Bank Limited	0.26
State Bank Of India	0.24
Bharti Airtel Limited	0.21
Uniparts India Limited	0.20
Ultratech Cement Limited	0.20
Electronics Mart India Limited	0.19
Bajaj Finance Limited	0.19
Sun Pharmaceuticals Industries Limited	0.14
Asian Paints Limited	0.14
Maruti Suzuki India Limited	0.13
HCL Technologies Limited	0.13
Mahindra And Mahindra Limited	0.13
Titan Company Limited	0.12
NTPC Limited	0.11
Tata Steel Limited	0.11

Power Grid Corporation Of India Limited	0.11
Bajaj Finserv Limited	0.11
Hindalco Industries Limited	0.09
SBI Life Insurance Company Limited Cipla Limited FV 2	0.09
Nestle India Limited	0.08
Tata Motors Limited	0.08
Adani Ports And Special Economic Zone Limited	0.08
IndusInd Bank Limited	0.08
Tech Mahindra Limited	0.07
Dr Reddy Laboratories	0.07
Tata Consumer Products Ltd	0.06
Indian Oil Corporation Limited	0.06
Britannia Industries Limited	0.06
Bajaj Auto Limited	0.06
Eicher Motors Limited Bharat Electronics Limited	0.06
	0.06
Oil And Natural Gas Corporation Limited  Bharat Petroleum Corporation Limited	0.05
Wipro Limited	0.05
Apollo HosPItals Enterprise Limited	0.05
Dabur India Limited	0.05
SBI Cards And Payments Services Limited	0.05
Ambuja Cements Limited	0.05
UPL Limited	0.04
Trent Ltd	0.04
Tata Power Company Limited	0.04
Divis Laboratories Limited	0.04
SRF Limited	0.04
Info Edge (India) Ltd	0.04
Cholamandalam Investment And Finance Company Limited	0.04
ICICI Lombard General Insurance Company Limited	0.03
Bank Of Baroda	0.03
Larsen And Toubro Infotech Ltd	0.03
DLF Limited	0.03
Zee Entertainment Enterprises Limited	0.03
HDFC Standard Life Insurance Company Limited	0.03
Ashok Leyland Limited FV 1	0.03
NHPC Limited	0.03
Page Industries Limited	0.03
Marico Limited Siemens Limited	0.03
GAIL (India) Limited	0.03
Crompton Greaves Consumer Electricals Limited	0.03
Interglobe Aviation Limited	0.03
Colgate Palmolive India Limited	0.03
Bharat Forge Limited FV 2	0.02
Voltas Limited	0.02
Aurobindo Pharma Limited	0.02
MMI, Deposits, CBLO & Others	2.96
TREP-01 Dec 2022	0.64
Cash & Cash Equivalent	2.32
Builder Fund	
Duituei Tuliu	
Government Securities	39.8
7.36% GOI 2052 (MD 12/09/2052)	11.31
7.54% GOI 2036 (MD 23/05/2036)	8.43
7.26% GOI 2032 (MD 22/08/2032)	7.55
6.54% GOI 2032 (MD 17/01/2032)	7.17
7.88% GOI 2030 (MD 19/03/2030)	3.91
8.30% GOI 2040 (MD 02/07/2040)	1.44
Corporate Debt	34.9
5.70% Kotak Mahindra Prime Ltd NCD (MD 19/07/2024)	7.37
7.10% NABARD GOI Fully Serviced NCD (MD 08/02/2030)	5.60
6.00% HDFC Ltd. NCD Z-001 Md (29/05/2026)	5.43
9.25% Power Grid Corporation Ltd NCD (MD 09/03/2027)	3.43
8.12% Export Import Bank Of India NCD	
(MD 25/04/2031) SR-T02	1.96
8.85% Axis Bank NCD (MD 05/12/2024)	1.94
8.29% Mtnl NCD (MD 28/11/2024) Series IV-D 2014	1.93
8.45% HDFC Ltd. NCD Md (18/05/2026) (Series P - 012)	1.56
7.79% LIC Housing Finance Ltd NCD (MD 18/10/2024)	1.14
9.39% Power Finance Corporation Ltd NCD	1.04
(1.15.05.100.100.00)	
(MD 27/08/2029)	
7.79% REC Limited NCD 2030 (MD 21/05/2030)	0.92
	0.92 0.76 0.72

9.39% Power Finance Corporation Ltd NCD	0.58
(MD 27/08/2024) 9.05% Reliance Industries Ltd NCD (MD 17/10/2028)	0.38
8.49% L And T Infra Debt Fund Ltd NCD (MD 28/01/2025)	0.41
5.50% Britannia Bonus NCD (MD 03/06/2024)	0.00
Equity	20.11
Reliance Industries Limited	1.93
HDFC Bank Limited	1.53
ICICI Bank Limited	1.45
Infosys Limited	1.31
Housing Development Finance Corporation  Tata Consultancy Services Limited	1.05 0.78
ITC Limited	0.60
Axis Bank Limited	0.57
Larsen And Toubro Limited	0.56
Hindustan Unilever Limited  Kotak Mahindra Bank Limited	0.54
State Bank Of India	0.47
Bharti Airtel Limited	0.43
Electronics Mart India Limited	0.38
Archean Chemicals Limited	0.38
Bajaj Finance Limited  Ultratech Cement Limited	0.37
Asian Paints Limited	0.28
Sun Pharmaceuticals Industries Limited	0.27
HCL Technologies Limited	0.27
Maruti Suzuki India Limited  Mahindra And Mahindra Limited	0.26
Syrma Sgs Technology Limited	0.25
Titan Company Limited	0.23
Bajaj Finserv Limited	0.22
Tata Steel Limited	0.21
Hindalco Industries Limited	0.20
Power Grid Corporation Of India Limited  Cipla Limited FV 2	0.19
NTPC Limited	0.18
Tech Mahindra Limited	0.17
SBI Life Insurance Company Limited	0.16
Nestle India Limited Tata Motors Limited	0.16
Indusind Bank Limited	0.15
Dr Reddy Laboratories	0.13
Bajaj Auto Limited	0.12
Tata Consumer Products Ltd	0.12
Adani Ports And Special Economic Zone Limited  Dabur India Limited	0.11
Oil And Natural Gas Corporation Limited	0.11
Britannia Industries Limited	0.11
Bharat Electronics Limited	0.11
Wipro Limited  Bharat Petroleum Corporation Limited	0.10
Glaxosmithkline Pharmaceuticals Limited	0.09
Ambuja Cements Limited	0.09
Honeywell Automation India Ltd	0.09
UPL Limited	0.09
Indian Oil Corporation Limited  Trent Ltd	0.08
Tata Power Company Limited	0.08
SBI Cards And Payments Services Limited	0.08
Divis Laboratories Limited	0.07
Eicher Motors Limited  SRF Limited	0.07
Marico Limited  Marico Limited	0.07
Cholamandalam Investment And Finance Company Ltd	0.07
ICICI Lombard General Insurance Company Limited	0.07
Larsen And Toubro Infotech Ltd	0.06
DLF Limited  Bank Of Baroda	0.06
HDFC Standard Life Insurance Company Limited	0.06
Bharat Forge Limited FV 2	0.06
Zee Entertainment Enterprises Limited	0.06
NHPC Limited	0.06
Siemens Limited GAIL (India) Limited	0.06
	0.05
rage industries Limited	0.(1.1
Page Industries Limited Crompton Greaves Consumer Electricals Limited	0.05
Crompton Greaves Consumer Electricals Limited Interglobe Aviation Limited	0.05 0.05
Crompton Greaves Consumer Electricals Limited Interglobe Aviation Limited Colgate Palmolive India Limited	0.05 0.05 0.05
Crompton Greaves Consumer Electricals Limited Interglobe Aviation Limited	0.05 0.05

Voltas Limited	0.04
MMI, Deposits, CBLO & Others	5.13
TREP-01 Dec 2022	3.31
Cash & Cash Equivalent	1.81
Balancer Fund	
	00.40
Government Securities 7.38% GOI 2027 (MD 20/06/2027)	23.55
7.54% GOI 2036 (MD 23/05/2036)	11.82
7.26% GOI 2032 (MD 22/08/2032)	9.32
6.54% GOI 2032 (MD 17/01/2032)	7.52
7.36% G0I 2052 (MD 12/09/2052) 8.28% G0I (MD 15/02/2032)	6.98 1.24
Corporate Debt	10.94
5.75% Sundaram Finance Ltd. NCD (MD 07/05/2024)	6.39
5.65% Bajaj Finance Limited NCD (MD 10/05/2024)	4.55
5.50% Britannia Bonus NCD (MD 03/06/2024)	0.002
Equity	25.12
Reliance Industries Limited	2.43
HDFC Bank Limited ICICI Bank Limited	1.95 1.79
Infosys Limited	1.73
Housing Development Finance Corporation	1.32
Tata Consultancy Services Limited	1.01
ITC Limited  Kotak Mahindra Bank Limited	0.77
Hindustan Unilever Limited	0.69
Larsen And Toubro Limited	0.66
Archean Chemicals Limited	0.65
Axis Bank Limited State Bank Of India	0.64
Bharti Airtel Limited	0.55
Ultratech Cement Limited	0.50
Electronics Mart India Limited	0.49
Bajaj Finance Limited Asian Paints Limited	0.47
Mahindra And Mahindra Limited	0.33
Sun Pharmaceuticals Industries Limited	0.32
HCL Technologies Limited	0.31
Titan Company Limited  Maruti Suzuki India Limited	0.31
NTPC Limited	0.23
Bajaj Finserv Limited	0.27
Hindalco Industries Limited	0.26
Tata Steel Limited  Nestle India Limited	0.25
Adani Ports And Special Economic Zone Limited	0.22
SBI Life Insurance Company Limited	0.21
Tata Motors Limited	0.20
Power Grid Corporation Of India Limited  Tech Mahindra Limited	0.19
Indusind Bank Limited	0.18
Tata Consumer Products Ltd	0.18
Cipla Limited FV 2	0.18
Indian Oil Corporation Limited	0.17
Dr Reddy Laboratories Eicher Motors Limited	0.17
Wipro Limited	0.15
Oil And Natural Gas Corporation Limited	0.14
Apollo HosPitals Enterprise Limited	0.13
Britannia Industries Limited Ambuja Cements Limited	0.12
Dabur India Limited	0.12
Tata Power Company Limited	0.11
Bajaj Auto Limited	0.11
UPL Limited Trent Ltd	0.10
Bharat Electronics Limited	0.10
SBI Cards And Payments Services Limited	0.10
Divis Laboratories Limited	0.10
Bharat Petroleum Corporation Limited  Larsen And Toubro Infotech Ltd	0.09
Zee Entertainment Enterprises Limited	0.09
ICICI Lombard General Insurance Company Limited	0.08
Bank Of Baroda	0.08
HDFC Standard Life Insurance Company Limited	0.08

Siemens Limited	0.08
Cholamandalam Investment And Finance Company	
Limited	0.08
DLF Limited	0.08
Info Edge (India) Ltd	0.07
Colgate Palmolive India Limited	0.07
Ashok Leyland Limited FV 1	0.07
GAIL (India) Limited	0.07
Crompton Greaves Consumer Electricals Limited	0.07
Page Industries Limited	0.07
Bharat Forge Limited FV 2	0.06
Interglobe Aviation Limited	0.06
Voltas Limited	0.06
Aurobindo Pharma Limited	0.05
Marico Limited	0.04
MMI, Deposits, CBLO & Others	3.52
TREP-01 Dec 2022	1.68
Cash & Cash Equivalent	1.84

Cash & Cash Equivalent	1.84
Enhancer Fund	
Government Securities	30.83
7.26% GOI 2032 (MD 22/08/2032)	5.39
7.36% GOI 2052 (MD 12/09/2052)	3.64
7.54% GOI 2036 (MD 23/05/2036)	2.87
8.60% GOI 2028 (MD 02/06/2028)	2.36
9.23% GOI 2043 (MD 23/12/2043)	1.51
7.88% GOI 2030 (MD 19/03/2030)	1.39
8.33% GOI 2036 (07/06/2036)	1.26
6.99% GOI 2051 (MD 15/12/2051)	1.17
7.17% GOI 2028 (MD 08/01/2028)	1.11
7.59% GOI 2026 (MD 11/01/2026)	0.67
6.79% GOI 2029 (MD 26/12/2029)	0.62
7.50% GOI 2034 (10.08.2034)	0.59
6.22% GOI 2035 (MD 16/03/2035)	0.59
7.57% GOI (MD 17/06/2033)	0.56
7.73% GOI 2034 (MD 19/12/2034)	0.45
8.30% GOI 2042 (MD 31/12/2042)	0.43
8.22% State Developement -Punjab Spl 2026 (MD 30/03/2026)	0.41
7.27% GOI (MD 08/04/2026)	0.40
8.28% GOI 2027 (MD 21/09/2027)	0.34
7.69% GOI 2043 (MD 17/06/2043)	0.32
8.32% GOI (MD 02/08/2032)	0.30
6.54% GOI 2032 (MD 17/01/2032)	0.30
6.19% GOI 2034 (MD 16/09/2034)	0.22
8.97% GOI 2030 (MD 05/12/2030)	0.17
7% Fertilizer Co Spl GOI 2022 (MD 10/12/2022)	0.17
8.43% State Developement Loan-Tn2028(MD 07/03/2028)	0.17
8.35% State Developement -Gujrat 2029 (MD 06/03/2029)	0.16
7.38% GOI 2027 (MD 20/06/2027)	0.16
6.18% GOI (MD 04/11/2024)	0.16
7.40% GOI 2062 (MD 19/09/2062)	0.15
0% STRIPS GOI 2061(MD 22/08/2029)	0.14
0% STRIPS GOI 2061(MD 22/08/2030)	0.14
8.20% GOI Oil Spl Bond 2023 (MD - 10/11/2023)	0.12
9.63% State Developement -Maharashtra 2024 (MD 12/02/2024)	0.12
8.24% GOI 2033 (MD 10/11/2033)	0.12
8.17% GOI 2044 (MD 01/12/2044)	0.11
6.95% GOI 2061 (MD 16/12/2061)	0.11
0% STRIPS GOI 2033(MD 10/11/2025)	0.11
0% STRIPS GOI 2061(MD 22/02/2029)	0.10
0% STRIPS GOI 2033(MD 10/11/2026)	0.10
0% STRIPS GOI 2061(MD 22/02/2031)	0.09
0% STRIPS GOI 2036(MD 07/06/2027)	0.09

0% STRIPS GOI 2061(MD 22/08/2031)	
The state of the s	0.09
0% STRIPS GOI 2061(MD 22/02/2032)	0.08
0% STRIPS GOI 2036(MD 07/06/2028)	0.08
0% STRIPS GOI 2061(MD 22/08/2032)	0.08
0% STRIPS GOI 2061(MD 22/08/2025)	0.07
8.83% GOI 2023 (MD 25/11/2023)	0.07
8.24% GOI (MD 15/02/2027)	0.07
0% STRIPS GOI 2061(MD 22/08/2026)	0.06
10.18% GOI 2026 (M/D. 11.09.2026)	0.06
0% STRIPS GOI 2040(MD 02/07/2027)	0.06
8.30% Fertilizer Co GOI (MD 07/12/2023)	0.05
0% STRIPS GOI 2061(MD 22/02/2030)	0.05
0% STRIPS GOI 2033(MD 10/05/2027)	0.05
0% STRIPS GOI 2033(MD 10/11/2027)	0.05
·	
0% STRIPS GOI 2033(MD 10/05/2028)	0.04
0% STRIPS GOI 2033(MD 10/05/2025)	0.04
6.97% GOI 2026 (MD 06/09/2026)	0.04
6.13% GOI 2028 (MD 04.06.2028)	0.04
0% STRIPS GOI 2036(MD 07/06/2025)	0.03
8.33% GOI 2026 (MD 09/07/2026)	0.03
8.20% GOI 2025 (MD 24/09/2025)	0.03
8.03% FCI Spl Bonds (MD 15/12/2024)	0.03
7.32% GOI 2024 (MD 28/01/2024)	0.03
8.83% GOI 2041 (MD 12/12/2041)	0.03
0% STRIPS GOI 2040(MD 02/01/2027)	0.02
7.06% GOI 2046 (MD 10/10/2046)	0.02
0% STRIPS GOI 2061(MD 22/08/2027)	0.02
7.40% GOI 2035 (MD 09/09/2035)	0.02
7.18% State Developement Loan-Maharashtra2022	0.02
(MD 28/06/2029) 8.26% GOI 2027 (MD - 02/08/2027)	0.02
7.62% GOI 2039 (MD 15/09/2039)	0.01
6.30% GOI 2023 (MD 09/04/2023)	0.01
8.20% GOI Oil (MD 12/02/2024)	0.01
	0.01
8.40% Oil Mkt Co GOI Bond 2026 (MD 29/03/2026)	
7.63% GOI 2059 (MD 17/06/2059)	0.01
7.59% GOI 2029 (MD 20/03/2029)	
7.95% GOI Fertilizers Co Spl Bonds (MD 18/02/2026)	0.002
8.23% FCI GOI Bond 2027 (MD 12/02/2027)	0.002
0% STRIPS GOI 2061(MD 22/02/2028)	0.002
8 00% 0il Mkt Co GOI Bond 2026	0.001
8.00% Oil Mkt Co GOI Bond 2026	
6.90% Oil Mkt Co GOI Bond 2026 (MD 04/02/2026)	0.001
	0.001
6.90% Oil Mkt Co GOI Bond 2026 (MD 04/02/2026) 6.01% GOI 2028 (MD 25/03/2028) Corporate Debt	0.000
6.90% Oil Mkt Co GOI Bond 2026 (MD 04/02/2026) 6.01% GOI 2028 (MD 25/03/2028)  Corporate Debt 7.44% NTPC Ltd NCD (MD 25/08/2032)	0.000 33.85 1.57
6.90% Oil Mkt Co GOI Bond 2026 (MD 04/02/2026) 6.01% GOI 2028 (MD 25/03/2028)  Corporate Debt 7.44% NTPC Ltd NCD (MD 25/08/2032) 6.69% NTPC Ltd NCD (MD 13/09/2031)	0.000 33.85 1.57 1.50
6.90% Oil Mkt Co GOI Bond 2026 (MD 04/02/2026) 6.01% GOI 2028 (MD 25/03/2028)  Corporate Debt 7.44% NTPC Ltd NCD (MD 25/08/2032) 6.69% NTPC Ltd NCD (MD 13/09/2031) 5.27% NABARD NCD SR 22B (MD 23/07/2024) 7.30% Power Grid Corporation NCD (MD 19/06/2027)	0.000 33.85 1.57
6.90% Oil Mkt Co GOI Bond 2026 (MD 04/02/2026) 6.01% GOI 2028 (MD 25/03/2028)  Corporate Debt 7.44% NTPC Ltd NCD (MD 25/08/2032) 6.69% NTPC Ltd NCD (MD 13/09/2031) 5.27% NABARD NCD SR 22B (MD 23/07/2024) 7.30% Power Grid Corporation NCD (MD 19/06/2027) 8.90% SBI 10 Year Basel 3 Compliant Tier 2	0.000 33.85 1.57 1.50 1.39
6.90% 0il Mkt Co GOI Bond 2026 (MD 04/02/2026) 6.01% GOI 2028 (MD 25/03/2028)  Corporate Debt 7.44% NTPC Ltd NCD (MD 25/08/2032) 6.69% NTPC Ltd NCD (MD 13/09/2031) 5.27% NABARD NCD SR 22B (MD 23/07/2024) 7.30% Power Grid Corporation NCD (MD 19/06/2027) 8.90% SBI 10 Year Basel 3 Compliant Tier 2 SR 1(02/11/28)	0.000 33.85 1.57 1.50 1.39 1.18
6.90% 0il Mkt Co GOI Bond 2026 (MD 04/02/2026) 6.01% GOI 2028 (MD 25/03/2028)  Corporate Debt 7.44% NTPC Ltd NCD (MD 25/08/2032) 6.69% NTPC Ltd NCD (MD 13/09/2031) 5.27% NABARD NCD SR 22B (MD 23/07/2024) 7.30% Power Grid Corporation NCD (MD 19/06/2027) 8.90% SBI 10 Year Basel 3 Compliant Tier 2	0.000 33.85 1.57 1.50 1.39 1.18 0.80
6.90% 0il Mkt Co GOI Bond 2026 (MD 04/02/2026) 6.01% GOI 2028 (MD 25/03/2028)  Corporate Debt 7.44% NTPC Ltd NCD (MD 25/08/2032) 6.69% NTPC Ltd NCD (MD 13/09/2031) 5.27% NABARD NCD SR 22B (MD 23/07/2024) 7.30% Power Grid Corporation NCD (MD 19/06/2027) 8.90% SBI 10 Year Basel 3 Compliant Tier 2 SR 1(02/11/28) 5.75% Sundaram Finance Ltd. NCD (MD 07/05/2024) 5.53% NABARD NCD Sr 21H (MD 22/02/2024) 5.23% NABARD NCD Sr 22C (MD 31/01/2025)	0.000  33.85 1.57 1.50 1.39 1.18 0.80 0.78 0.78 0.76
6.90% 0il Mkt Co GOI Bond 2026 (MD 04/02/2026) 6.01% GOI 2028 (MD 25/03/2028)  Corporate Debt 7.44% NTPC Ltd NCD (MD 25/08/2032) 6.69% NTPC Ltd NCD (MD 13/09/2031) 5.27% NABARD NCD SR 22B (MD 23/07/2024) 7.30% Power Grid Corporation NCD (MD 19/06/2027) 8.90% SBI 10 Year Basel 3 Compliant Tier 2 SR 1(02/11/28) 5.75% Sundaram Finance Ltd. NCD (MD 07/05/2024) 5.53% NABARD NCD Sr 21H (MD 22/02/2024) 5.23% NABARD NCD Sr 22C (MD 31/01/2025) 8.30% Rec Limited NCD 2029 (MD 25/06/2029)	0.000  33.85  1.57  1.50  1.39  1.18  0.80  0.78  0.78
6.90% Oil Mkt Co GOI Bond 2026 (MD 04/02/2026) 6.01% GOI 2028 (MD 25/03/2028)  Corporate Debt 7.44% NTPC Ltd NCD (MD 25/08/2032) 6.69% NTPC Ltd NCD (MD 13/09/2031) 5.27% NABARD NCD SR 22B (MD 23/07/2024) 7.30% Power Grid Corporation NCD (MD 19/06/2027) 8.90% SBI 10 Year Basel 3 Compliant Tier 2 SR 1(02/11/28) 5.75% Sundaram Finance Ltd. NCD (MD 07/05/2024) 5.53% NABARD NCD Sr 21H (MD 22/02/2024) 5.23% NABARD NCD Sr 21H (MD 22/02/2024) 5.23% NABARD NCD Sr 22C (MD 31/01/2025) 8.30% Rec Limited NCD 2029 (MD 25/06/2029) 8.30% Rural Electrification CrpItdNCD GOI S-VIII MD 25/03/202	0.000  33.85 1.57 1.50 1.39 1.18 0.80 0.78 0.78 0.76
6.90% Oil Mkt Co GOI Bond 2026 (MD 04/02/2026) 6.01% GOI 2028 (MD 25/03/2028)  Corporate Debt 7.44% NTPC Ltd NCD (MD 25/08/2032) 6.69% NTPC Ltd NCD (MD 13/09/2031) 5.27% NABARD NCD SR 22B (MD 23/07/2024) 7.30% Power Grid Corporation NCD (MD 19/06/2027) 8.90% SBI 10 Year Basel 3 Compliant Tier 2 SR 1 (02/11/28) 5.75% Sundaram Finance Ltd. NCD (MD 07/05/2024) 5.23% NABARD NCD Sr 21H (MD 22/02/2024) 5.23% NABARD NCD Sr 22C (MD 31/01/2025) 8.30% Rec Limited NCD 2029 (MD 25/06/2029) 8.30% Rural Electrification CrpltdNCD GOI S-VIII MD 25/03/202 7.57% HDB Fin.Ser.Ltd NCD Sr2020A/1Fx-148	0.000  33.85  1.57  1.50  1.39  1.18  0.80  0.78  0.78  0.76  0.66
6.90% 0il Mkt Co GOI Bond 2026 (MD 04/02/2026) 6.01% GOI 2028 (MD 25/03/2028)  Corporate Debt 7.44% NTPC Ltd NCD (MD 25/08/2032) 6.69% NTPC Ltd NCD (MD 13/09/2031) 5.27% NABARD NCD SR 22B (MD 23/07/2024) 7.30% Power Grid Corporation NCD (MD 19/06/2027) 8.90% SBI 10 Year Basel 3 Compliant Tier 2 SR 1(02/11/28) 5.75% Sundaram Finance Ltd. NCD (MD 07/05/2024) 5.53% NABARD NCD Sr 21H (MD 22/02/2024) 5.23% NABARD NCD Sr 22C (MD 31/01/2025) 8.30% Rec Limited NCD 2029 (MD 25/06/2029) 8.30% Rural Electrification CrpltdNCD GOI S-VIII MD 25/03/202	0.000  33.85  1.57  1.50  1.39  1.18  0.80  0.78  0.78  0.76  0.66  0.62
6.90% 0il Mkt Co GOI Bond 2026 (MD 04/02/2026) 6.01% GOI 2028 (MD 25/03/2028)  Corporate Debt 7.44% NTPC Ltd NCD (MD 25/08/2032) 6.69% NTPC Ltd NCD (MD 13/09/2031) 5.27% NABARD NCD SR 22B (MD 23/07/2024) 7.30% Power Grid Corporation NCD (MD 19/06/2027) 8.90% SBI 10 Year Basel 3 Compliant Tier 2 SR 1(02/11/28) 5.75% Sundaram Finance Ltd. NCD (MD 07/05/2024) 5.53% NABARD NCD Sr 21H (MD 22/02/2024) 5.53% NABARD NCD Sr 22C (MD 31/01/2025) 8.30% Rec Limited NCD 2029 (MD 25/06/2029) 8.30% Rural Electrification CrpltdNCD GOI S-VIII MD 25/03/202 7.57% HDB Fin.Ser.Ltd NCD Sr2020A/1Fx-148 (MD 16/02/2023)Reis 7.00% India Infradebt Ltd NCD (MD 12/11/2025) 9.05% Reliance Industries Ltd NCD (MD 17/10/2028)	0.000  33.85  1.57  1.50  1.39  1.18  0.80  0.78  0.76  0.66  0.62  0.59
6.90% 0il Mkt Co GOI Bond 2026 (MD 04/02/2026) 6.01% GOI 2028 (MD 25/03/2028)  Corporate Debt 7.44% NTPC Ltd NCD (MD 25/08/2032) 6.69% NTPC Ltd NCD (MD 13/09/2031) 5.27% NABARD NCD SR 22B (MD 23/07/2024) 7.30% Power Grid Corporation NCD (MD 19/06/2027) 8.90% SBI 10 Year Basel 3 Compliant Tier 2 SR 1(02/11/28) 5.75% Sundaram Finance Ltd. NCD (MD 07/05/2024) 5.53% NABARD NCD Sr 21H (MD 22/02/2024) 5.23% NABARD NCD Sr 22C (MD 31/01/2025) 8.30% Rec Limited NCD 2029 (MD 25/06/2029) 8.30% Rural Electrification CrpltdNCD GOI S-VIII MD 25/03/202 7.57% HDB Fin.Ser.Ltd NCD Sr2020A/1Fx-148 (MD 16/02/2023)Reis 7.00% India Infradebt Ltd NCD (MD 12/11/2025) 9.05% Reliance Industries Ltd NCD (MD 17/10/2028) 7.50% Apollo Tyres Limited Maturity 20Th Oct 2023	0.000  33.85  1.57  1.50  1.39  1.18  0.80  0.78  0.78  0.66  0.62  0.59  0.57
6.90% 0il Mkt Co GOI Bond 2026 (MD 04/02/2026) 6.01% GOI 2028 (MD 25/03/2028)  Corporate Debt 7.44% NTPC Ltd NCD (MD 25/08/2032) 6.69% NTPC Ltd NCD (MD 13/09/2031) 5.27% NABARD NCD SR 22B (MD 23/07/2024) 7.30% Power Grid Corporation NCD (MD 19/06/2027) 8.90% SBI 10 Year Basel 3 Compliant Tier 2 SR 1(02/11/28) 5.75% Sundaram Finance Ltd. NCD (MD 07/05/2024) 5.53% NABARD NCD Sr 21H (MD 22/02/2024) 5.23% NABARD NCD Sr 22C (MD 31/01/2025) 8.30% Rec Limited NCD 2029 (MD 25/06/2029) 8.30% Rural Electrification CrpltdNCD GOI S-VIII MD 25/03/202 7.57% HDB Fin.Ser.Ltd NCD Sr2020A/1Fx-148 (MD 16/02/2023)Reis 7.00% India Infradebt Ltd NCD (MD 12/11/2025) 9.05% Reliance Industries Ltd NCD (MD 17/10/2028)	0.000  33.85  1.57  1.50  1.39  1.18  0.80  0.78  0.78  0.76  0.66  0.62  0.59  0.57
6.90% 0il Mkt Co GOI Bond 2026 (MD 04/02/2026) 6.01% GOI 2028 (MD 25/03/2028)  Corporate Debt 7.44% NTPC Ltd NCD (MD 25/08/2032) 6.69% NTPC Ltd NCD (MD 13/09/2031) 5.27% NABARD NCD SR 22B (MD 23/07/2024) 7.30% Power Grid Corporation NCD (MD 19/06/2027) 8.90% SBI 10 Year Basel 3 Compliant Tier 2 SR 1(02/11/28) 5.75% Sundaram Finance Ltd. NCD (MD 07/05/2024) 5.53% NABARD NCD Sr 21H (MD 22/02/2024) 5.53% NABARD NCD Sr 22C (MD 31/01/2025) 8.30% Rec Limited NCD 2029 (MD 25/06/2029) 8.30% Rural Electrification CrpltdNCD GOI S-VIII MD 25/03/202 7.57% HDB Fin.Ser.Ltd NCD Sr2020A/1Fx-148 (MD 16/02/2023)Reis 7.00% India Infradebt Ltd NCD (MD 12/11/2025) 9.05% Reliance Industries Ltd NCD (MD 17/10/2028) 7.50% Apollo Tyres Limited Maturity 20Th Oct 2023 9.39% Power Finance Corporation Ltd NCD (MD 27/08/2029) 9.05 HDFC Ltd. NCD Series U-001 (MD 16/10/2028)	0.000  33.85  1.57  1.50  1.39  1.18  0.80  0.78  0.76  0.66  0.62  0.59  0.57  0.47
6.90% Oil Mkt Co GOI Bond 2026 (MD 04/02/2026) 6.01% GOI 2028 (MD 25/03/2028)  Corporate Debt 7.44% NTPC Ltd NCD (MD 25/08/2032) 6.69% NTPC Ltd NCD (MD 13/09/2031) 5.27% NABARD NCD SR 22B (MD 23/07/2024) 7.30% Power Grid Corporation NCD (MD 19/06/2027) 8.90% SBI 10 Year Basel 3 Compliant Tier 2 SR 1(02/11/28) 5.75% Sundaram Finance Ltd. NCD (MD 07/05/2024) 5.53% NABARD NCD Sr 22H (MD 22/02/2024) 5.23% NABARD NCD Sr 22C (MD 31/01/2025) 8.30% Rec Limited NCD 2029 (MD 25/06/2029) 8.30% Rural Electrification CrpltdNCD GOI S-VIII MD 25/03/202 7.57% HDB Fin.Ser.Ltd NCD Sr2020A/1Fx-148 (MD 16/02/2023)Reis 7.00% India Infradebt Ltd NCD (MD 12/11/2025) 9.05% Reliance Industries Ltd NCD (MD 17/10/2028) 7.50% Apollo Tyres Limited Maturity 20Th Oct 2023 9.39% Power Finance Corporation Ltd NCD (MD 27/08/2029) 9.05 HDFC Ltd. NCD Series U-001 (MD 16/10/2028) 7.5549% HDB Financial Services Ltd NCD	0.000  33.85  1.57  1.50  1.39  1.18  0.80  0.78  0.76  0.66  0.62  0.59  0.57  0.47  0.45
6.90% 0il Mkt Co GOI Bond 2026 (MD 04/02/2026) 6.01% GOI 2028 (MD 25/03/2028)  Corporate Debt 7.44% NTPC Ltd NCD (MD 25/08/2032) 6.69% NTPC Ltd NCD (MD 13/09/2031) 5.27% NABARD NCD SR 22B (MD 23/07/2024) 7.30% Power Grid Corporation NCD (MD 19/06/2027) 8.90% SBI 10 Year Basel 3 Compliant Tier 2 SR 1(02/11/28) 5.75% Sundaram Finance Ltd. NCD (MD 07/05/2024) 5.53% NABARD NCD Sr 21H (MD 22/02/2024) 5.53% NABARD NCD Sr 22C (MD 31/01/2025) 8.30% Rec Limited NCD 2029 (MD 25/06/2029) 8.30% Rural Electrification CrpltdNCD GOI S-VIII MD 25/03/202 7.57% HDB Fin.Ser.Ltd NCD Sr2020A/1Fx-148 (MD 16/02/2023)Reis 7.00% India Infradebt Ltd NCD (MD 12/11/2025) 9.05% Reliance Industries Ltd NCD (MD 17/10/2028) 7.50% Apollo Tyres Limited Maturity 20Th 0ct 2023 9.39% Power Finance Corporation Ltd NCD (MD 27/08/2029) 9.05 HDFC Ltd. NCD Series U-001 (MD 16/10/2028)	0.000  33.85 1.57 1.50 1.39 1.18 0.80 0.78 0.76 0.66 0.62 0.59 0.57 0.47 0.45

8.98% Power Finance Corpn Ltd NCD (MD 08/10/24)	0.41
Put 081016B 7.93% Power Finance Corpn. Ltd. NCD (MD 31/12/2029)	0.41
8.03% Power Finance Corporation Ltd NCD	
(MD 02/05/2026) (Put)	0.40
8.27% Rural Electrification Corpn. Ltd. NCD (MD 06/02/2025)	0.40
8.15% Tata Steel Ltd NCD (MD 01/10/2026)	0.40
6.45% Cholamandalam Invt And Fin Co Ltd NCD (MD 23/02/2024)	0.39
5.44% NABARD NCD SR 21F (MD 05/02/2024)	0.39
5.65% Bajaj Finance Limited NCD (MD 10/05/2024)	0.39
5.14% NABARD NCD Sr 21D (MD 31/01/2024).	0.39
5.67% Balkrishna Industries Limited (MD 27/04/2025)	0.38
6.92% IRFC NCD (MD 31/08/2031)	0.38
6.44% HDFC Bank Ltd. Infra Bond NCD (MD 27/09/2028)	0.38
6.80% SBI 15 Year Basel 3 Tier 2 [Call 21/8/30] (21/08/2035)	0.37
8.63% L And T Infra Debt Fund Ltd NCD (MD 07/01/2026) Series	0.33
8.57% Rural Electrification Corpn. Ltd. NCD	0.32
(MD 21/12/2024) 7.75% LIC Housing Finance Ltd NCD (MD 23/11/2027)	
Tr 353	0.32
10.70% IRFC NCD (MD 11/09/2023)	0.29
8.25% Indian Railway Fin Corp NCD (MD 28/02/2024)	0.26
7.33% LIC Housing Finance Ltd NCD (MD 12/02/2025)	0.25
9.25% LIC Housing Finance Ltd NCD (MD 01/01/2023)	0.24
9.25% Reliance Jio Infocomm Limited NCD	0.24
(MD 16/06/2024) 8.48% Power Finance Corpn. Ltd. NCD (09/12/2024)	0.24
Series 124  8.00% Hindustan Petroleum Corp Ltd NCD	
(MD 25/04/2024)	0.24
8.89% LIC Housing Finance Ltd NCD (MD 25/04/2023) 7.38% Cholamandalam Invt And Fin Co Ltd NCD	0.24
(MD 31/07/2024) 7.05% Embassy-Reit NCD Md (18/10/2026)	0.24
[Call-18/04/26]	0.24
8.25%Rural Electrification Co.Ltd GOI Serviced (MD 26/03/2030)	0.23
6.70% Can Fin Homes Ltd. NCD Md (25/02/2025)	0.23
7.15% Bajaj Finance Limited NCD (MD 02/12/2031) 6.90% The Ramco Cements Ltd NCD Series H	0.23
(MD 24/03/2027)  10.90% AU Small Finance Bank Limited NCD	0.23
(MD 30/05/2025)	0.20
8.93% Power Grid Corporation Of India Ltd NCD (MD 20/10/2025)	0.19
9.15% ICICI Bank Ltd NCD (MD 31/12/2022)	0.19
7.58% Godrej Industries Ltd. NCD Md (28/09/28) (Step Up	0.19
7.09% Rural Electrification Corpn. Ltd. NCD (MD 13/12/2022)	0.18
8.82% Rural Electrification Corpn. Ltd. NCD (MD 12/04/2023)	0.18
8.80% LIC Housing Finance Ltd NCD (MD 25/01/2029)	0.17
8.12% Export Import Bank Of India NCD (MD 25/04/2031) Sr-T02	0.17
8.70% Power Grid Corporation NCD (MD 15/07/2028) [C]	0.17
8.50% NHPC Ltd NCD Sr-T Strrp K (MD 14/07/2029)	0.17
8.50% NHPC Ltd NCD Sr-T Strrp J (MD 14/07/2028)	0.17
8.51% NABARD NCD (MD 19/12/2033) Series LTIF 3C	0.16
8.14% Nuclear Power Corpn Of India Ltd (MD	0.16
25/03/2026) SR-X 8.32% Power Grid Corporation Of India Ltd NCD	
(MD 23/12/2025 8.23% Rural Electrification Corpn. Ltd. NCD	0.16
(MD 23/01/2025)	0.16
7.86% LIC Housing Finance Ltd. NCD (MD 17/05/2027)	0.16
7.20% Power Grid Corporation NCD (MD 09/08/2027) 6.80% Embassy-Reit NCD Md (07/09/2026)	0.16
[Call-07/03/26]	0.16
7.44% Power Finance Corpn. Ltd. NCD (MD 11/06/2027)	
	0.16
8.02% BPCL Ltd NCD (MD 11/03/2024)	
8.02% BPCL Ltd NCD (MD 11/03/2024) 9.23% LIC Housing Finance Ltd NCD (MD 13/12/2022)	0.16 0.15 0.15
8.02% BPCL Ltd NCD (MD 11/03/2024) 9.23% LIC Housing Finance Ltd NCD (MD 13/12/2022) 7.79% Power Finance Corpn. Ltd. NCD (MD 22/07/2030)	0.16 0.15
8.02% BPCL Ltd NCD (MD 11/03/2024) 9.23% LIC Housing Finance Ltd NCD (MD 13/12/2022) 7.79% Power Finance Corpn. Ltd. NCD (MD 22/07/2030) 8.30% Rural Electrification Corpn. Ltd. NCD (MD 10/04/2025)	0.16 0.15 0.15 0.15 0.14
8.02% BPCL Ltd NCD (MD 11/03/2024) 9.23% LIC Housing Finance Ltd NCD (MD 13/12/2022) 7.79% Power Finance Corpn. Ltd. NCD (MD 22/07/2030) 8.30% Rural Electrification Corpn. Ltd. NCD (MD 10/04/2025) 8.55% HDFC Ltd NCD (MD 27/03/2029)	0.16 0.15 0.15 0.15 0.14 0.13
8.02% BPCL Ltd NCD (MD 11/03/2024) 9.23% LIC Housing Finance Ltd NCD (MD 13/12/2022) 7.79% Power Finance Corpn. Ltd. NCD (MD 22/07/2030) 8.30% Rural Electrification Corpn. Ltd. NCD (MD 10/04/2025)	0.16 0.15 0.15 0.15 0.14
8.02% BPCL Ltd NCD (MD 11/03/2024) 9.23% LIC Housing Finance Ltd NCD (MD 13/12/2022) 7.79% Power Finance Corpn. Ltd. NCD (MD 22/07/2030) 8.30% Rural Electrification Corpn. Ltd. NCD (MD 10/04/2025) 8.55% HDFC Ltd NCD (MD 27/03/2029) 8.14% Nuclear Power Corpn Of India Ltd (MD 25/03/2027) SR-XX 8.13% Power Grid Corporation NCD (MD 25/04/2026) [6]	0.16 0.15 0.15 0.15 0.14 0.13
8.02% BPCL Ltd NCD (MD 11/03/2024) 9.23% LIC Housing Finance Ltd NCD (MD 13/12/2022) 7.79% Power Finance Corpn. Ltd. NCD (MD 22/07/2030) 8.30% Rural Electrification Corpn. Ltd. NCD (MD 10/04/2025) 8.55% HDFC Ltd NCD (MD 27/03/2029) 8.14% Nuclear Power Corpn 0f India Ltd (MD 25/03/2027) SR-XX	0.16 0.15 0.15 0.15 0.14 0.13 0.12

8.85% Axis Bank NCD (MD 05/12/2024)	0.11
7.85% LIC Housing Finance Ltd NCD (MD 18/08/2032) 8.83% Export Import Bank Of India NCD (MD 09/01/2023)	0.11
6.90% Rural Electrification Corpn.Ltd.NCD	0.11
(MD 31/01/2031)204A 8.70% LIC Housing Finance NCD (MD 23/03/2029)	0.11
8.49% L And T Infra Debt Fund Ltd NCD (MD 28/01/2025)	0.10
8.46% HDFC Ltd. NCD Md (15/06/2026)Put 15/07/2017	0.10
Sr P - 16 9.75% Cholamandalam Invt And Fin Co Ltd NCD	
(MD 23/08/2028)	0.09
8.85% Power Finance Corpn. Ltd. NCD (MD 25/05/2029) 9.50% GRUH Finance Ltd NCD (MD 30/10/28) F 016	0.08
8.67% Power Finance Corporation Ltd NCD Bs-	
179(MD18/11/2028)	0.08
9.25% Power Grid Corporation Ltd NCD (MD 09/03/2027) 8.54% NHPC Ltd NCD (MD 26/11/2029) (SR S2)	0.08
8.54% NHPC Ltd NCD (MD 26/11/2028) (SR S2)	0.08
8.37% Rural Electrification Corpn. Ltd. NCD	0.08
(MD 07/12/2028) 8.55% Rural Electrification Corpn.Ltd.NCD	
(MD 09/08/2028)	0.08
8.40% IRFC NCD (MD 08/01/2029)	0.08
8.54% NHPC Ltd NCD (MD 26/11/2027) (SR S2) 8.35% IRFC NCD (MD 13/03/2029)	0.08
8.65% India Infradebt Ltd NCD (MD 21/03/2026) Series II	0.08
8.40% Nuclear Power Corp Of India Ltd (B)	0.08
(MD 28/11/2026) SE 8.15% Power Grid Corporation NCD (MD 09/03/2030).	0.08
8.54% NHPC Ltd NCD (MD 26/11/2026) (SRS2)	0.08
8.50% NHPC Ltd NCD Sr-T Strrp H (MD 14/07/2026)	0.08
9.70% HDB Fin.Ser.Ltd NCD T-II S-2014I/1/7Sub (MD 20/06/2024)	0.08
9.34% HDFC Ltd. NCD Md (28/08/2024)	0.08
8.54% NHPC Ltd NCD (MD 26/11/2025) (SR S2)	0.08
9.30% India Infradebt Ltd NCD (MD 19/06/2024) Series I 8.54% NHPC Ltd NCD (MD 26/11/2024) (SR S2)	0.08
8.49% NHPC Ltd NCD (MD 26/11/2024) (SR S1)	0.08
8.60% Power Finance Corporation Ltd NCD	0.08
(MD 07/08/2024) 7.93% Power Grid Corporation NCD (MD 20/05/2027) [K]	0.08
7.93% Power Grid Corporation NCD (MD 20/05/2026) [J]	0.08
8.15% Power Grid Corporation NCD (MD 09/03/2025)	0.08
9.20% Cholamandalam Invt And Fin Co Ltd NCD	0.08
(MD 09/11/2023) 7.68% Power Finance Corporation Ltd (MD 15/07/2030)	0.00
Sr 201	0.08
8.54% NHPC Ltd NCD (MD 26/11/2023) (SR S2) 7.93% Power Grid Corporation NCD (MD 20/05/2025) [I]	0.08
8.49% NHPC Ltd NCD (MD 26/11/2023) (SR S1)	0.08
8.54% Nuclear Power Corporation Of India Limited	0.08
(MD 15/03/2	
7.93% Power Grid Corporation NCD (MD 20/05/2024) [H]	0.08
8.85% NHPC Ltd NCD (MD 11/02/2023) (SR R2) 9.15% Axis Bank NCD (MD 31/12/2022)	0.08
7.75% Sundaram Home Finance Ltd NCD Series	0.08
315 13/02/2023	0.08
7.93% Power Grid Corporation NCD (MD 20/05/2023) [G] 7.60% Axis Bank Ltd NCD (MD 20/10/2023)	0.08
7.60% ICICI Bank Ltd NCD (MD 07/10/2023)	0.08
7.25% Nuclear Power Corpn Of India Ltd	0.08
(MD 15/12/2027) SR-X 7.25% Nuclear Power Corpn Of India Ltd	
(MD 15/12/2028) SR-X	0.08
7.41% Power Finance Corpn. Ltd. NCD (MD 25/02/2030) 7.25% Nuclear Power Corpn Of India Ltd	0.08
(MD 15/12/2029) SR-X	0.08
7.25% Nuclear Power Corpn Of India Ltd	0.08
(MD 15/12/2030) SR-X 7.25% Nuclear Power Corpn Of India Ltd	
(MD 15/12/2031) SR-X	0.08
7.25% HDFC Ltd NCD (MD 17/06/2030)	0.08
7.40% HDFC Ltd NCD (MD 28/02/2030) 8.32% Power Grid Corporation Of India Ltd NCD	0.08
(MD 23/12/2030	0.07
7.93% Power Grid Corporation NCD (MD 20/05/2028) [L] 8.50% LIC Housing Finance Ltd. NCD (MD 24/02/2025)	0.07
Put Optio	0.07
7.53% Ultratech Cement Ltd NCD (MD 21/08/2026)	0.06
8.94% Power Finance Corporation Ltd (MD 25/03/2028) 8.45% Bajaj Finance Limited Sub Tier II NCD	0.05
(MD 29/09/2026)	0.05

7.75% Power Finance Corpn. Ltd. NCD (MD 11/06/2030)	0.05
5.48% Cholamandalam Invt And Fin Co Ltd NCD (MD 30/12/2022)	0.05
7.99% LIC Housing Finance Ltd.NCD (MD 12/07/2029) [Put120721]	0.05
8.40% Nuclear Power Corp Of India Ltd (E) (MD 28/11/2029) SE	0.05
8.50% NHPC Ltd NCD SR-T STRRP L (MD 14/07/2030)	0.04
8.13% Power Grid Corporation NCD (MD 25/04/2031) [L]	0.04
8.13% Power Grid Corporation NCD (MD 25/04/2030) [K]	0.04
8.13% Power Grid Corporation NCD (MD 25/04/2029) [J]	0.04
9.00 HDFC Ltd. NCD (MD 29/11/2028) Series U-005	0.04
8.13% Power Grid Corporation NCD (MD 25/04/2028) [I]	0.04
8.13% Power Grid Corporation NCD (MD 25/04/2027) [H]	0.04
7.52% NHPC Ltd NCD Sr-V2 Strrp E (MD 06/06/2027)	0.04
Power Finance Corporation Ltd Tx SR-19 ZCB (MD 30/12/2022)	0.03
8.55% LIC Housing Finance Ltd. NCD (MD 14/08/2025)	0.03
7.85% Power Finance Corpn. Ltd. NCDpfc-Bs-177	0.03
(MD 03/04/2028) 7.34% Power Finance Corpn. Ltd. NCD (MD 29/09/2035)	0.03
8.93% Power Grid Corporation Of India Ltd NCD	0.03
(MD 20/10/2029) 8.93% Power Grid Corporation Of India Ltd NCD	0.02
(MD 20/10/2028) 8.93% Power Grid Corporation Of India Ltd NCD	0.03
(MD 20/10/2027)	0.03
8.93% Power Grid Corporation Of India Ltd NCD (MD 20/10/2026)	0.02
8.93% Power Grid Corporation Of India Ltd NCD	0.02
(MD 20/10/2024) 8.93% Power Grid Corporation Of India Ltd NCD	0.02
(MD 20/10/2023) 8.84% Power Finance Corporation Ltd NCD	
(MD 04/03/2023)	0.02
7.52% NHPC Ltd NCD SR-V2 STRRP A (MD 06/06/2023) 9.37% Power Finance Corporation Ltd NCD	0.02
(MD 19/08/2024)	0.02
9.24% LIC Housing Finance Ltd NCD (MD 30/09/2024)	0.02
8.98% Power Finance Corpn Ltd NCD (MD 08/10/24) Put (08/10/1	0.02
7.79% Rec Limited NCD 2030 (MD 21/05/2030)	0.02
7.79% Rec Limited NCD 2030 (MD 21/05/2030) 7.20% Power Finance Corpn. Ltd. NCD (MD 10/08/2035)	0.02
7.20% Power Finance Corpn. Ltd. NCD (MD 10/08/2035) 7.13% LIC Housing Finance Ltd NCD (MD 28/11/2031)	
7.20% Power Finance Corpn. Ltd. NCD (MD 10/08/2035) 7.13% LIC Housing Finance Ltd NCD (MD 28/11/2031) 8.70% Power Finance Corporation Ltd. NCD (MD 14/05/2025)	0.02
7.20% Power Finance Corpn. Ltd. NCD (MD 10/08/2035) 7.13% LIC Housing Finance Ltd NCD (MD 28/11/2031) 8.70% Power Finance Corporation Ltd. NCD (MD 14/05/2025) 8.49% NTPC Ltd Bonus NCD Part Redemption MD	0.02 0.01
7.20% Power Finance Corpn. Ltd. NCD (MD 10/08/2035) 7.13% LIC Housing Finance Ltd NCD (MD 28/11/2031) 8.70% Power Finance Corporation Ltd. NCD (MD 14/05/2025)	0.02 0.01 0.005
7.20% Power Finance Corpn. Ltd. NCD (MD 10/08/2035) 7.13% LIC Housing Finance Ltd NCD (MD 28/11/2031) 8.70% Power Finance Corporation Ltd. NCD (MD 14/05/2025) 8.49% NTPC Ltd Bonus NCD Part Redemption MD (25/03/2025) (FV) 8.00% HDFC Ltd. NCD AA-009 MD (27/07/2032) 8.40% Power Grid Corporation NCD (MD 27/05/2023) [E]	0.02 0.01 0.005 0.002 0.002 0.002
7.20% Power Finance Corpn. Ltd. NCD (MD 10/08/2035) 7.13% LIC Housing Finance Ltd NCD (MD 28/11/2031) 8.70% Power Finance Corporation Ltd. NCD (MD 14/05/2025) 8.49% NTPC Ltd Bonus NCD Part Redemption MD (25/03/2025) (FV) 8.00% HDFC Ltd. NCD AA-009 MD (27/07/2032)	0.02 0.01 0.005 0.002
7.20% Power Finance Corpn. Ltd. NCD (MD 10/08/2035) 7.13% LIC Housing Finance Ltd NCD (MD 28/11/2031) 8.70% Power Finance Corporation Ltd. NCD (MD 14/05/2025) 8.49% NTPC Ltd Bonus NCD Part Redemption MD (25/03/2025) (FV) 8.00% HDFC Ltd. NCD AA-009 MD (27/07/2032) 8.40% Power Grid Corporation NCD (MD 27/05/2023) [E]	0.02 0.01 0.005 0.002 0.002 0.002
7.20% Power Finance Corpn. Ltd. NCD (MD 10/08/2035) 7.13% LIC Housing Finance Ltd NCD (MD 28/11/2031) 8.70% Power Finance Corporation Ltd. NCD (MD 14/05/2025) 8.49% NTPC Ltd Bonus NCD Part Redemption MD (25/03/2025) (FV) 8.00% HDFC Ltd. NCD AA-009 MD (27/07/2032) 8.40% Power Grid Corporation NCD (MD 27/05/2023) [E] 5.50% Britannia Bonus NCD (MD 03/06/2024)	0.02 0.01 0.005 0.002 0.002 0.002 0.001
7.20% Power Finance Corpn. Ltd. NCD (MD 10/08/2035) 7.13% LIC Housing Finance Ltd NCD (MD 28/11/2031) 8.70% Power Finance Corporation Ltd. NCD (MD 14/05/2025) 8.49% NTPC Ltd Bonus NCD Part Redemption MD (25/03/2025) (FV) 8.00% HDFC Ltd. NCD AA-009 MD (27/07/2032) 8.40% Power Grid Corporation NCD (MD 27/05/2023) [E] 5.50% Britannia Bonus NCD (MD 03/06/2024)	0.02 0.01 0.005 0.002 0.002 0.002 0.001
7.20% Power Finance Corpn. Ltd. NCD (MD 10/08/2035) 7.13% LIC Housing Finance Ltd NCD (MD 28/11/2031) 8.70% Power Finance Corporation Ltd. NCD (MD 14/05/2025) 8.49% NTPC Ltd Bonus NCD Part Redemption MD (25/03/2025) (FV) 8.00% HDFC Ltd. NCD AA-009 MD (27/07/2032) 8.40% Power Grid Corporation NCD (MD 27/05/2023) [E] 5.50% Britannia Bonus NCD (MD 03/06/2024)  Equity Reliance Industries Limited	0.02 0.01 0.005 0.002 0.002 0.002 0.001 29.79 2.96
7.20% Power Finance Corpn. Ltd. NCD (MD 10/08/2035) 7.13% LIC Housing Finance Ltd NCD (MD 28/11/2031) 8.70% Power Finance Corporation Ltd. NCD (MD 14/05/2025) 8.49% NTPC Ltd Bonus NCD Part Redemption MD (25/03/2025) (FV) 8.00% HDFC Ltd. NCD AA-009 MD (27/07/2032) 8.40% Power Grid Corporation NCD (MD 27/05/2023) [E] 5.50% Britannia Bonus NCD (MD 03/06/2024)  Equity  Reliance Industries Limited HDFC Bank Limited ICICI Bank Limited Infosys Limited	0.02 0.01 0.005 0.002 0.002 0.001 29.79 2.96 2.32 2.20
7.20% Power Finance Corpn. Ltd. NCD (MD 10/08/2035) 7.13% LIC Housing Finance Ltd NCD (MD 28/11/2031) 8.70% Power Finance Corporation Ltd. NCD (MD 14/05/2025) 8.49% NTPC Ltd Bonus NCD Part Redemption MD (25/03/2025) (FV) 8.00% HDFC Ltd. NCD AA-009 MD (27/07/2032) 8.40% Power Grid Corporation NCD (MD 27/05/2023) [E] 5.50% Britannia Bonus NCD (MD 03/06/2024)  Equity  Reliance Industries Limited HDFC Bank Limited ICICI Bank Limited Infosys Limited Housing Development Finance Corporation	0.02 0.01 0.005 0.002 0.002 0.002 0.001 29.79 2.96 2.32 2.20 1.89 1.52
7.20% Power Finance Corpn. Ltd. NCD (MD 10/08/2035) 7.13% LIC Housing Finance Ltd NCD (MD 28/11/2031) 8.70% Power Finance Corporation Ltd. NCD (MD 14/05/2025) 8.49% NTPC Ltd Bonus NCD Part Redemption MD (25/03/2025) (FV) 8.00% HDFC Ltd. NCD AA-009 MD (27/07/2032) 8.40% Power Grid Corporation NCD (MD 27/05/2023) [E] 5.50% Britannia Bonus NCD (MD 03/06/2024)  Equity  Reliance Industries Limited HDFC Bank Limited ICICI Bank Limited ICICI Bank Limited Housing Development Finance Corporation Tata Consultancy Services Limited	0.02 0.01 0.005 0.002 0.002 0.001 29.79 2.96 2.32 2.20 1.89 1.52
7.20% Power Finance Corpn. Ltd. NCD (MD 10/08/2035) 7.13% LIC Housing Finance Ltd NCD (MD 28/11/2031) 8.70% Power Finance Corporation Ltd. NCD (MD 14/05/2025) 8.49% NTPC Ltd Bonus NCD Part Redemption MD (25/03/2025) (FV) 8.00% HDFC Ltd. NCD AA-009 MD (27/07/2032) 8.40% Power Grid Corporation NCD (MD 27/05/2023) [E] 5.50% Britannia Bonus NCD (MD 03/06/2024)  Equity Reliance Industries Limited HDFC Bank Limited ICICI Bank Limited IICI Bank Limited Housing Development Finance Corporation Tata Consultancy Services Limited ITC Limited	0.02 0.01 0.005 0.002 0.002 0.001 29.79 2.96 2.32 2.20 1.89 1.52 1.10 0.95
7.20% Power Finance Corpn. Ltd. NCD (MD 10/08/2035) 7.13% LIC Housing Finance Ltd NCD (MD 28/11/2031) 8.70% Power Finance Corporation Ltd. NCD (MD 14/05/2025) 8.49% NTPC Ltd Bonus NCD Part Redemption MD (25/03/2025) (FV) 8.00% HDFC Ltd. NCD AA-009 MD (27/07/2032) 8.40% Power Grid Corporation NCD (MD 27/05/2023) [E] 5.50% Britannia Bonus NCD (MD 03/06/2024)  Equity  Reliance Industries Limited HDFC Bank Limited ICICI Bank Limited Infosys Limited Housing Development Finance Corporation Tata Consultancy Services Limited ITC Limited Kotak Mahindra Bank Limited	0.02 0.01 0.005 0.002 0.002 0.001 29.79 2.96 2.32 2.20 1.89 1.52 1.10 0.95 0.86
7.20% Power Finance Corpn. Ltd. NCD (MD 10/08/2035) 7.13% LIC Housing Finance Ltd NCD (MD 28/11/2031) 8.70% Power Finance Corporation Ltd. NCD (MD 14/05/2025) 8.49% NTPC Ltd Bonus NCD Part Redemption MD (25/03/2025) (FV) 8.00% HDFC Ltd. NCD AA-009 MD (27/07/2032) 8.40% Power Grid Corporation NCD (MD 27/05/2023) [E] 5.50% Britannia Bonus NCD (MD 03/06/2024)  Equity  Reliance Industries Limited HDFC Bank Limited ICICI Bank Limited Infosys Limited Housing Development Finance Corporation Tata Consultancy Services Limited ITC Limited Kotak Mahindra Bank Limited Larsen And Toubro Limited	0.02 0.01 0.005 0.002 0.002 0.001 29.79 2.96 2.32 2.20 1.89 1.52 1.10 0.95 0.86 0.83
7.20% Power Finance Corpn. Ltd. NCD (MD 10/08/2035) 7.13% LIC Housing Finance Ltd NCD (MD 28/11/2031) 8.70% Power Finance Corporation Ltd. NCD (MD 14/05/2025) 8.49% NTPC Ltd Bonus NCD Part Redemption MD (25/03/2025) (FV) 8.00% HDFC Ltd. NCD AA-009 MD (27/07/2032) 8.40% Power Grid Corporation NCD (MD 27/05/2023) [E] 5.50% Britannia Bonus NCD (MD 03/06/2024)  Equity  Reliance Industries Limited HDFC Bank Limited ICICI Bank Limited Infosys Limited Housing Development Finance Corporation Tata Consultancy Services Limited ITC Limited Kotak Mahindra Bank Limited	0.02 0.01 0.005 0.002 0.002 0.001 29.79 2.96 2.32 2.20 1.89 1.52 1.10 0.95 0.86
7.20% Power Finance Corpn. Ltd. NCD (MD 10/08/2035) 7.13% LIC Housing Finance Ltd NCD (MD 28/11/2031) 8.70% Power Finance Corporation Ltd. NCD (MD 14/05/2025) 8.49% NTPC Ltd Bonus NCD Part Redemption MD (25/03/2025) (FV) 8.00% HDFC Ltd. NCD AA-009 MD (27/07/2032) 8.40% Power Grid Corporation NCD (MD 27/05/2023) [E] 5.50% Britannia Bonus NCD (MD 03/06/2024)  Equity  Reliance Industries Limited HDFC Bank Limited ICICI Bank Limited Infosys Limited Housing Development Finance Corporation Tata Consultancy Services Limited ITC Limited Kotak Mahindra Bank Limited Larsen And Toubro Limited Hindustan Unilever Limited	0.02 0.01 0.005 0.002 0.002 0.001 29.79 2.96 2.32 2.20 1.89 1.52 1.10 0.95 0.86 0.83 0.80
7.20% Power Finance Corpn. Ltd. NCD (MD 10/08/2035) 7.13% LIC Housing Finance Ltd NCD (MD 28/11/2031) 8.70% Power Finance Corporation Ltd. NCD (MD 14/05/2025) 8.49% NTPC Ltd Bonus NCD Part Redemption MD (25/03/2025) (FV) 8.00% HDFC Ltd. NCD AA-009 MD (27/07/2032) 8.40% Power Grid Corporation NCD (MD 27/05/2023) [E] 5.50% Britannia Bonus NCD (MD 03/06/2024)  Equity  Reliance Industries Limited HDFC Bank Limited ICICI Bank Limited ICICI Bank Limited Housing Development Finance Corporation Tata Consultancy Services Limited ITC Limited Kotak Mahindra Bank Limited Larsen And Toubro Limited Hindustan Unilever Limited Hindustan Unilever Limited Axis Bank Limited	0.02 0.01 0.005 0.002 0.002 0.001 29.79 2.96 2.32 2.20 1.89 1.52 1.10 0.95 0.86 0.83 0.80 0.79
7.20% Power Finance Corpn. Ltd. NCD (MD 10/08/2035) 7.13% LIC Housing Finance Ltd NCD (MD 28/11/2031) 8.70% Power Finance Corporation Ltd. NCD (MD 14/05/2025) 8.49% NTPC Ltd Bonus NCD Part Redemption MD (25/03/2025) (FV) 8.00% HDFC Ltd. NCD AA-009 MD (27/07/2032) 8.40% Power Grid Corporation NCD (MD 27/05/2023) [E] 5.50% Britannia Bonus NCD (MD 03/06/2024)  Equity Reliance Industries Limited HDFC Bank Limited ICICI Bank Limited ICICI Bank Limited Housing Development Finance Corporation Tata Consultancy Services Limited HTC Limited Kotak Mahindra Bank Limited Larsen And Toubro Limited Hindustan Unilever Limited Hindustan Unilever Limited State Bank Limited State Bank Limited Bajaj Finance Limited Bajaj Finance Limited	0.02 0.01 0.005 0.002 0.002 0.001 29.79 2.96 2.32 2.20 1.89 1.52 1.10 0.95 0.86 0.83 0.80 0.79 0.74 0.68 0.58
7.20% Power Finance Corpn. Ltd. NCD (MD 10/08/2035) 7.13% LIC Housing Finance Ltd NCD (MD 28/11/2031) 8.70% Power Finance Corporation Ltd. NCD (MD 14/05/2025) 8.49% NTPC Ltd Bonus NCD Part Redemption MD (25/03/2025) (FV) 8.00% HDFC Ltd. NCD AA-009 MD (27/07/2032) 8.40% Power Grid Corporation NCD (MD 27/05/2023) [E] 5.50% Britannia Bonus NCD (MD 03/06/2024)  Equity  Reliance Industries Limited HDFC Bank Limited ICICI Bank Limited ICICI Bank Limited Housing Development Finance Corporation Tata Consultancy Services Limited HTC Limited Kotak Mahindra Bank Limited Larsen And Toubro Limited Hindustan Unileve Limited Hindustan Unileve Limited State Bank Ci India Bharti Airtel Limited Bajaj Finance Limited Bajaj Finance Limited Asian Paints Limited	0.02 0.01 0.005 0.002 0.002 0.001 29.79 2.96 2.32 2.20 1.89 1.52 1.10 0.95 0.86 0.83 0.80 0.79 0.74 0.68 0.58 0.46
7.20% Power Finance Corpn. Ltd. NCD (MD 10/08/2035) 7.13% LIC Housing Finance Ltd NCD (MD 28/11/2031) 8.70% Power Finance Corporation Ltd. NCD (MD 14/05/2025) 8.49% NTPC Ltd Bonus NCD Part Redemption MD (25/03/2025) (FV) 8.00% HDFC Ltd. NCD AA-009 MD (27/07/2032) 8.40% Power Grid Corporation NCD (MD 27/05/2023) [E] 5.50% Britannia Bonus NCD (MD 03/06/2024)  Equity  Reliance Industries Limited HDFC Bank Limited [ICICI Bank Limited Infosys Limited Housing Development Finance Corporation Tata Consultancy Services Limited ITC Limited Kotak Mahindra Bank Limited Larsen And Toubro Limited Hindustan Unilever Limited Axis Bank Limited State Bank Of India Bharti Airtel Limited Bajaj Finance Limited Mahindra And Mahindra Limited Mahindra And Mahindra Limited	0.02 0.01 0.005 0.002 0.002 0.001 29.79 2.96 2.32 2.20 1.89 1.52 1.10 0.95 0.86 0.83 0.80 0.74 0.68 0.58 0.46 0.42
7.20% Power Finance Corpn. Ltd. NCD (MD 10/08/2035) 7.13% LIC Housing Finance Ltd NCD (MD 28/11/2031) 8.70% Power Finance Corporation Ltd. NCD (MD 14/05/2025) 8.40% NTPC Ltd Bonus NCD Part Redemption MD (25/03/2025) (FV) 8.00% HDFC Ltd. NCD AA-009 MD (27/07/2032) 8.40% Power Grid Corporation NCD (MD 27/05/2023) [E] 5.50% Britannia Bonus NCD (MD 03/06/2024)  Equity  Reliance Industries Limited HDFC Bank Limited ICICI Bank Limited ICICI Bank Limited Housing Development Finance Corporation Tata Consultancy Services Limited ITC Limited Kotak Mahindra Bank Limited Larsen And Toubro Limited Hindustan Unilever Limited Axis Bank Limited State Bank Of India Bharti Airtel Limited Bajaj Finance Limited Mahindra And Mahindra Limited Mahindra And Mahindra Limited Mahindra And Mahindra Limited	0.02 0.01 0.005 0.002 0.002 0.001 29.79 2.96 2.32 2.20 1.89 1.52 1.10 0.95 0.86 0.83 0.80 0.79 0.74 0.68 0.58 0.46 0.42 0.39
7.20% Power Finance Corpn. Ltd. NCD (MD 10/08/2035) 7.13% LIC Housing Finance Ltd NCD (MD 28/11/2031) 8.70% Power Finance Corporation Ltd. NCD (MD 14/05/2025) 8.49% NTPC Ltd Bonus NCD Part Redemption MD (25/03/2025) (FV) 8.00% HDFC Ltd. NCD AA-009 MD (27/07/2032) 8.40% Power Grid Corporation NCD (MD 27/05/2023) [E] 5.50% Britannia Bonus NCD (MD 03/06/2024)  Equity  Reliance Industries Limited HDFC Bank Limited ICICI Bank Limited ICICI Bank Limited ICICI Bank Limited ITC Limited Kotak Mahindra Bank Limited ITC Limited Larsen And Toubro Limited Hindustan Unilever Limited Hindustan Unilever Limited State Bank Of India Bharti Airtel Limited Bharti Airtel Limited Maindra And Mahindra Limited Maindra And Mahindra Limited Mahindra And Mahindra Limited HCL Technologies Limited	0.02 0.01 0.005 0.002 0.002 0.001 29.79 2.96 2.32 2.20 1.89 1.52 1.10 0.95 0.83 0.80 0.79 0.74 0.68 0.58 0.46 0.42 0.39 0.39
7.20% Power Finance Corpn. Ltd. NCD (MD 10/08/2035) 7.13% LIC Housing Finance Ltd NCD (MD 28/11/2031) 8.70% Power Finance Corporation Ltd. NCD (MD 14/05/2025) 8.40% NTPC Ltd Bonus NCD Part Redemption MD (25/03/2025) (FV) 8.00% HDFC Ltd. NCD AA-009 MD (27/07/2032) 8.40% Power Grid Corporation NCD (MD 27/05/2023) [E] 5.50% Britannia Bonus NCD (MD 03/06/2024)  Equity  Reliance Industries Limited HDFC Bank Limited ICICI Bank Limited ICICI Bank Limited ICICI Bank Limited ICICI Limited Housing Development Finance Corporation Tata Consultancy Services Limited ITC Limited Kotak Mahindra Bank Limited Larsen And Toubro Limited Hindustan Unilever Limited Axis Bank Limited State Bank Of India Bharti Airtel Limited Bajaj Finance Limited Asian Paints Limited Mahindra And Mahindra Limited HCL Technologies Limited Sun Pharmaceuticals Industries Limited Maruti Suzuki India Limited	0.02 0.001 0.002 0.002 0.002 0.001 29.79 2.96 2.32 2.20 1.89 1.52 1.10 0.95 0.86 0.83 0.79 0.74 0.68 0.58 0.46 0.42 0.39 0.39 0.38
7.20% Power Finance Corpn. Ltd. NCD (MD 10/08/2035) 7.13% LIC Housing Finance Ltd NCD (MD 28/11/2031) 8.70% Power Finance Corporation Ltd. NCD (MD 14/05/2025) 8.40% NTPC Ltd Bonus NCD Part Redemption MD (25/03/2025) (FV) 8.00% HDFC Ltd. NCD AA-009 MD (27/07/2032) 8.40% Power Grid Corporation NCD (MD 27/05/2023) [E] 5.50% Britannia Bonus NCD (MD 03/06/2024)  Equity  Reliance Industries Limited HDFC Bank Limited ICICI Bank Limited ICICI Bank Limited Housing Development Finance Corporation Tata Consultancy Services Limited ITC Limited Kotak Mahindra Bank Limited Larsen And Toubro Limited Hindustan Unilever Limited Axis Bank Limited State Bank Of India Bharti Airtel Limited Bajaj Finance Limited Asian Paints Limited Mahindra And Mahindra Limited HCL Technologies Limited Sun Pharmaceuticals Industries Limited Maruti Suzuki India Limited Ultratech Cement Limited	0.02 0.01 0.005 0.002 0.002 0.001 29.79 2.96 2.32 2.20 1.89 1.52 1.10 0.95 0.86 0.83 0.80 0.79 0.74 0.68 0.58 0.46 0.42 0.39 0
7.20% Power Finance Corpn. Ltd. NCD (MD 10/08/2035) 7.13% LIC Housing Finance Ltd NCD (MD 28/11/2031) 8.70% Power Finance Corporation Ltd. NCD (MD 14/05/2025) 8.49% NTPC Ltd Bonus NCD Part Redemption MD (25/03/2025) (FV) 8.00% HDFC Ltd. NCD AA-009 MD (27/07/2032) 8.40% Power Grid Corporation NCD (MD 27/05/2023) [E] 5.50% Britannia Bonus NCD (MD 03/06/2024)  Equity Reliance Industries Limited HDFC Bank Limited ICICI Bank Limited ICICI Bank Limited Housing Development Finance Corporation Tata Consultancy Services Limited HTC Limited Kotak Mahindra Bank Limited Larsen And Toubro Limited Hindustan Unilever Limited Axis Bank Limited State Bank of India Bharti Airtel Limited Bajaj Finance Limited Asian Paints Limited Mahindra And Mahindra Limited HCL Technologies Limited Sun Pharmaceuticals Industries Limited Maruti Suzuki India Limited Ultratech Cement Limited	0.02 0.001 0.002 0.002 0.002 0.001 29.79 2.96 2.32 2.20 1.89 1.52 1.10 0.95 0.86 0.83 0.79 0.74 0.68 0.58 0.46 0.42 0.39 0.39 0.38
7.20% Power Finance Corpn. Ltd. NCD (MD 10/08/2035) 7.13% LIC Housing Finance Ltd NCD (MD 28/11/2031) 8.70% Power Finance Corporation Ltd. NCD (MD 14/05/2025) 8.49% NTPC Ltd Bonus NCD Part Redemption MD (25/03/2025) (FV) 8.00% HDFC Ltd. NCD AA-009 MD (27/07/2032) 8.40% Power Grid Corporation NCD (MD 27/05/2023) [E] 5.50% Britannia Bonus NCD (MD 03/06/2024)  Equity  Reliance Industries Limited HDFC Bank Limited ICICI Bank Limited Infosys Limited Housing Development Finance Corporation Tata Consultancy Services Limited ITC Limited Kotak Mahindra Bank Limited Larsen And Toubro Limited Hindustan Unilever Limited Axis Bank Limited State Bank Of India Bharti Airtel Limited Bajaj Finance Limited Asian Paints Limited Mahindra And Mahindra Limited HoLT Technologies Limited Sun Pharmaceuticals Industries Limited Maruti Suzuki India Limited Ultratech Cement Limited	0.02 0.001 0.005 0.002 0.002 0.001 29.79 2.96 2.32 2.20 1.89 1.52 1.10 0.95 0.86 0.83 0.80 0.79 0.74 0.68 0.58 0.46 0.42 0.39 0.39 0.38 0.36 0.35
7.20% Power Finance Corpn. Ltd. NCD (MD 10/08/2035) 7.13% LIC Housing Finance Ltd NCD (MD 28/11/2031) 8.70% Power Finance Corporation Ltd. NCD (MD 14/05/2025) 8.49% NTPC Ltd Bonus NCD Part Redemption MD (25/03/2025) (FV) 8.00% HDFC Ltd. NCD AA-009 MD (27/07/2032) 8.40% Power Grid Corporation NCD (MD 27/05/2023) [E] 5.50% Britannia Bonus NCD (MD 03/06/2024)  Equity Reliance Industries Limited HDFC Bank Limited ICICI Bank Limited ICICI Bank Limited IICICI Bank Limited Housing Development Finance Corporation Tata Consultancy Services Limited ITC Limited Kotak Mahindra Bank Limited Larsen And Toubro Limited Hindustan Unilever Limited Axis Bank Limited State Bank Of India Bharti Airtel Limited Bajaj Finance Limited Asian Paints Limited Mahindra And Mahindra Limited HCL Technologies Limited Maruti Suzuki India Limited Ultratech Cement Limited Titan Company Limited	0.02 0.01 0.005 0.002 0.002 0.001 29.79 2.96 2.32 2.20 1.89 1.52 1.10 0.95 0.86 0.83 0.80 0.79 0.74 0.68 0.46 0.42 0.39 0.39 0.38 0.36 0.35 0.35 0.35 0.35 0.35
7.20% Power Finance Corpn. Ltd. NCD (MD 10/08/2035) 7.13% LIC Housing Finance Ltd NCD (MD 28/11/2031) 8.70% Power Finance Corporation Ltd. NCD (MD 14/05/2025) 8.49% NTPC Ltd Bonus NCD Part Redemption MD (25/03/2025) (FV) 8.00% HDFC Ltd. NCD AA-009 MD (27/07/2032) 8.40% Power Grid Corporation NCD (MD 27/05/2023) [E] 5.50% Britannia Bonus NCD (MD 03/06/2024)  Equity  Reliance Industries Limited HDFC Bank Limited ICICI Bank Limited ICICI Bank Limited ICICI Bank Limited ITC Limited Housing Development Finance Corporation Tata Consultancy Services Limited Hindustan Unilever Limited Axis Bank Limited Baja Finance Limited Bajaj Finance Limited Bajaj Finance Limited Mahindra And Mahindra Limited HCL Technologies Limited Maruti Suzuki India Limited Ultratech Cement Limited Ultratech Cement Limited Titan Company Limited Titan Company Limited Titan Company Limited Titan Company Limited	0.02 0.001 0.005 0.002 0.002 0.001 29.79 2.96 2.32 2.20 1.89 1.52 1.10 0.95 0.86 0.83 0.80 0.79 0.74 0.68 0.58 0.46 0.42 0.39 0.39 0.38 0.36 0.35 0.32 0.30
7.20% Power Finance Corpn. Ltd. NCD (MD 10/08/2035) 7.13% LIC Housing Finance Ltd NCD (MD 28/11/2031) 8.70% Power Finance Corporation Ltd. NCD (MD 14/05/2025) 8.49% NTPC Ltd Bonus NCD Part Redemption MD (25/03/2025) (FV) 8.00% HDFC Ltd. NCD AA-009 MD (27/07/2032) 8.40% Power Grid Corporation NCD (MD 27/05/2023) [E] 5.50% Britannia Bonus NCD (MD 03/06/2024)  Equity  Reliance Industries Limited HDFC Bank Limited Infosys Limited Infosys Limited Housing Development Finance Corporation Tata Consultancy Services Limited ITC Limited Kotak Mahindra Bank Limited Larsen And Toubro Limited Hindustan Unilever Limited Axis Bank Limited State Bank Of India Bharti Airtel Limited State Bank Of India Bharti Airtel Limited Sajaj Finance Limited Asian Paints Limited Sun Pharmace Limited Mahindra And Mahindra Limited Ultratech Cement Limited Itta Company Limited Bajaj Finserv Limited Titan Company Limited Tata Steel Limited	0.02 0.001 0.005 0.002 0.002 0.001 29.79 2.96 2.32 2.20 1.89 1.52 1.10 0.95 0.86 0.83 0.79 0.74 0.68 0.58 0.46 0.42 0.39 0.39 0.38 0.36 0.35 0.32 0.30 0.29 0.29
7.20% Power Finance Corpn. Ltd. NCD (MD 10/08/2035) 7.13% LIC Housing Finance Ltd NCD (MD 28/11/2031) 8.70% Power Finance Corporation Ltd. NCD (MD 14/05/2025) 8.49% NTPC Ltd Bonus NCD Part Redemption MD (25/03/2025) (FV) 8.00% HDFC Ltd. NCD AA-009 MD (27/07/2032) 8.40% Power Grid Corporation NCD (MD 27/05/2023) [E] 5.50% Britannia Bonus NCD (MD 03/06/2024)  Equity  Reliance Industries Limited HDFC Bank Limited ICICI Bank Limited ICICI Bank Limited ICICI Bank Limited ITC Limited Housing Development Finance Corporation Tata Consultancy Services Limited ITC Limited Kotak Mahindra Bank Limited Larsen And Toubro Limited Hindustan Unilever Limited Axis Bank Limited Bajaj Finance Limited Bajaj Finance Limited Mahindra And Mahindra Limited HCL Technologies Limited HCL Technologies Limited Ultratech Cement Limited Ultratech Cement Limited Bajaj Finserv Limited NTPC Limited Titan Company Limited Tata Steel Limited	0.02 0.001 0.002 0.002 0.002 0.001 29.79 2.96 2.32 2.20 1.89 1.52 1.10 0.95 0.86 0.83 0.79 0.74 0.68 0.58 0.46 0.42 0.39 0.39 0.38 0.36 0.35 0.32 0.29

Tech Mahindra Limited	0.23
Karur Vysya Bank Limited	0.22
Hindalco Industries Limited	0.22
Wipro Limited	0.21
Cipla Limited FV 2	0.21
Dr Reddy Laboratories	0.20
SBI Life Insurance Company Limited	0.20
Oil And Natural Gas Corporation Limited	0.20
HDFC Standard Life Insurance Company Limited	0.19
Avenue Supermarts Limited	0.19
Adani Ports And Special Economic Zone Limited	0.18
Britannia Industries Limited	0.18
Tata Consumer Products Ltd	0.18
Coal India Limited	0.17
Bajaj Auto Limited	0.17
Eicher Motors Limited	0.16
UPL Limited	0.15
Bharat Electronics Limited	0.15
Aditya Birla Capital Limited	0.14
Apollo HosPItals Enterprise Limited	0.13
Tata Power Company Limited	0.12
Ambuja Cements Limited	0.12
Bharat Petroleum Corporation Limited	0.12
Indian Oil Corporation Limited	0.12
Dabur India Limited	0.12
Divis Laboratories Limited	0.11
Info Edge (India) Ltd	0.11
Page Industries Limited	0.11
Godrej Consumer Products Limited	0.11
PI Industries Limited	0.10
ACC Limited	0.10
ICICI Lombard General Insurance Company Limited	0.10
Shriram Transport Finance Company Limited	0.10
Larsen And Toubro Infotech Ltd	0.10
Colgate Palmolive India Limited	0.09
Marico Limited	0.09
Zee Entertainment Enterprises Limited Cholamandalam Investment And Finance Company	0.09
Limited	0.09
SBI Cards And Payments Services Limited	0.08
Ujjivan Small Finance Bank Ltd	0.08
Shree Cement Limited	0.08
Bharat Forge Limited FV 2	0.08
GAIL (India) Limited	0.08
Ashok Leyland Limited FV 1	0.08
Bharti Infratel Limited	0.08
Siemens Limited	0.08
ICICI Prudential Life Insurance Company Limited	0.07
Jubilant Foodworks Limited	0.07
Lupin Limited	0.07
Voltas Limited	0.07
DLF Limited	0.07
Godrej Properties Limited	0.07
Crompton Greaves Consumer Electricals Limited	0.07
Hindustan Petroleum Corporation Limited Fv10	0.06
Max Financial Services Limited	0.05
Aurobindo Pharma Limited	0.05
MMI Parasita CRI 0 0 04h	F F2
MMI, Deposits, CBLO & Others	5.53
TREP-01 Dec 2022	2.65
HDFC Bank Limited CD (MD 12/09/2023)  8.12% Uijiyan Small Finance Bank FD OTR Comp	0.38
O. 12 /0 Offivari Strick Finance Dalin LD UTA CUITE	

MMI, Deposits, CBLO & Others	5.53
TREP-01 Dec 2022	2.65
HDFC Bank Limited CD (MD 12/09/2023)	0.38
8.12% Ujjivan Small Finance Bank FD QTR Comp (MD 27/10/2023)	0.32
6.70% DCB FD QTR Comp (MD 24/06/2023) (F.V. 5Cr)	0.24
5.50% Karur Vysya Bank FD QTR Comp (MD 31/03/2023)	0.16
Cash & Cash Equivalent	1.79

Creator Fund	
Government Securities	20.13
6.99% GOI 2051 (MD 15/12/2051)	5.02
7.26% GOI 2032 (MD 22/08/2032)	3.77
7.54% GOI 2036 (MD 23/05/2036)	2.87
7.69% GOI 2043 (MD 17/06/2043)	2.04
6.54% GOI 2032 (MD 17/01/2032)	1.97
0% STRIPS GOI 2051(MD 15/06/2029)	1.24
7.88% GOI 2030 (MD 19/03/2030)	0.98
0% STRIPS GOI 2040(MD 02/07/2029)	0.63
0% STRIPS GOI 2040(MD 02/01/2027)	0.48

Corporate Debt	0.48 0.38 0.28 0.03 0.66 0.94 0.92 0.46 0.44 0.15 0.14 0.13 0.09 0.05
S.30% GOI 2040 (MD 02/07/2040)   Corporate Debt   26	0.28 6.00 6.03 2.666 .94 .92 .62 .46 .44 .15 .15 .01 0.95 0.81 0.57 0.52 .001 0.02 .001 6.80 0.30 0.30 0.30 0.30 0.30 0.30 0.30 0
8.05% NTPC Ltd NCD (MD 05/05/2026)-Series 60 4.7.79% LIC Housing Finance Ltd NCD (MD 18/10/2024) 2.8.00% HDFC Ltd. NCD Aa-009 Md (27/07/2032) 7.85% LIC Housing Finance Ltd NCD (MD 18/08/2032) 8.51% NABARD NCD (MD 19/12/2033) Series LTIF 3C 6.90% Rural Electrification Corpn.Ltd.NCD (MD 31/01/2031)204A 5.75% Sundaram Finance Ltd. NCD (MD 07/05/2024) 7.34% Power Finance Corpn. Ltd. NCD (MD 29/09/2035) 7.79% Power Finance Corpn. Ltd. NCD (MD 29/09/2035) 1.7.99% Power Finance Corpn. Ltd. NCD (MD 22/07/2030) 8.0.2% BPCL Ltd NCD (MD 11/03/2024) 7.69% BPCL Ltd NCD (MD 16/01/2023)-2018-Series I 5.70% Kotak Mahindra Prime Ltd NCD (MD 19/07/2024) 8.29% Mtnl NCD (MD 28/11/2024) Series IV-D 2014 7.85% Grasim Industries Ltd. NCD (MD 15/04/2024) 6.67% HDPC Life Insurance Co Ltd Call (29/07/25) MD (29/07/30) 9.39% Power Finance Corporation Ltd NCD (MD 27/08/2024) 8.25% Indian Railway Fin Corp NCD (MD 28/02/2024) 9.39% Power Finance Corporation Ltd NCD (MD 27/08/2029) 7.99% LIC Housing Finance Ltd.NCD (MD 12/07/2029) [Put120721] 5.65% Bajaj Finance Limited NCD (MD 10/05/2024) 7.15% Bajaj Finance Limited NCD (MD 02/12/2031) 7.40% HDPC Ltd NCD (MD 28/02/2030) 9.50% Britannia Bonus NCD (MD 03/06/2024)  8.715% Bajaj Finance Limited NCD (MD 03/06/2024)  7.15% Bajaj Finance Limited NCD (MD 03/06/2024)  8.715% Bajaj Finance Limited NCD (MD 10/05/2024) 7.15% Bajaj Finance Limited NCD (MD 03/06/2024)  8.715% Bajaj Finance Limited NCD (MD 03/06/2024	3.03 2.66 .94 .92 .62 .46 .30 .15 .14 .13 .01 0.95 0.57 0.57 0.52 0.01 0.02 .001 0.02 .001
8.05% NTPC Ltd NCD (MD 05/05/2026)-Series 60 4.7.79% LIC Housing Finance Ltd NCD (MD 18/10/2024) 2.8.00% HDFC Ltd. NCD Aa-009 Md (27/07/2032) 7.85% LIC Housing Finance Ltd NCD (MD 18/08/2032) 8.51% NABARD NCD (MD 19/12/2033) Series LTIF 3C 6.90% Rural Electrification Corpn.Ltd.NCD (MD 31/01/2031)204A 5.75% Sundaram Finance Ltd. NCD (MD 07/05/2024) 7.34% Power Finance Corpn. Ltd. NCD (MD 29/09/2035) 7.79% Power Finance Corpn. Ltd. NCD (MD 29/09/2035) 1.7.99% Power Finance Corpn. Ltd. NCD (MD 22/07/2030) 8.0.2% BPCL Ltd NCD (MD 11/03/2024) 7.69% BPCL Ltd NCD (MD 16/01/2023)-2018-Series I 5.70% Kotak Mahindra Prime Ltd NCD (MD 19/07/2024) 8.29% Mtnl NCD (MD 28/11/2024) Series IV-D 2014 7.85% Grasim Industries Ltd. NCD (MD 15/04/2024) 6.67% HDPC Life Insurance Co Ltd Call (29/07/25) MD (29/07/30) 9.39% Power Finance Corporation Ltd NCD (MD 27/08/2024) 8.25% Indian Railway Fin Corp NCD (MD 28/02/2024) 9.39% Power Finance Corporation Ltd NCD (MD 27/08/2029) 7.99% LIC Housing Finance Ltd.NCD (MD 12/07/2029) [Put120721] 5.65% Bajaj Finance Limited NCD (MD 10/05/2024) 7.15% Bajaj Finance Limited NCD (MD 02/12/2031) 7.40% HDPC Ltd NCD (MD 28/02/2030) 9.50% Britannia Bonus NCD (MD 03/06/2024)  8.715% Bajaj Finance Limited NCD (MD 03/06/2024)  7.15% Bajaj Finance Limited NCD (MD 03/06/2024)  8.715% Bajaj Finance Limited NCD (MD 10/05/2024) 7.15% Bajaj Finance Limited NCD (MD 03/06/2024)  8.715% Bajaj Finance Limited NCD (MD 03/06/2024	3.03 2.66 .94 .92 .62 .46 .30 .15 .14 .13 .01 0.95 0.57 0.57 0.52 0.01 0.02 .001 0.02 .001
7.79% LIC Housing Finance Ltd NCD (MD 18/10/2024)  8.00% HDFC Ltd. NCD Aa-009 Md (27/07/2032)  7.85% LIC Housing Finance Ltd NCD (MD 18/08/2032)  8.51% NABARD NCD (MD 19/12/2033) Series LTIF 3C  6.90% Rural Electrification Corpn.Ltd.NCD (MD 31/01/2031)204A  5.75% Sundaram Finance Ltd. NCD (MD 07/05/2024)  7.34% Power Finance Corpn. Ltd. NCD (MD 29/09/2035)  8.02% BPCL Ltd NCD (MD 11/03/2024)  7.69% BPCL Ltd NCD (MD 11/03/2024)  7.69% BPCL Ltd NCD (MD 16/01/2023)-2018—Series I  5.70% Kotak Mahindra Prime Ltd NCD (MD 19/07/2024)  8.29% Mtnl NCD (MD 28/11/2024) Series IV-D 2014  7.85% Grasim Industries Ltd. NCD (MD 15/04/2024)  6.67% HDFC Life Insurance Corporation Ltd NCD (MD 27/08/2024)  8.25% Indian Railway Fin Corp NCD (MD 28/02/2024)  9.39% Power Finance Corporation Ltd NCD (MD 27/08/2029)  7.99% LIC Housing Finance Limited NCD (MD 12/07/2029)  [Put120721]  5.55% Bajaj Finance Limited NCD (MD 12/07/2029)  [Put120721]  5.55% Bajaj Finance Limited NCD (MD 02/12/2031)  7.40% HDFC Ltd NCD (MD 28/02/2030)  0.550% Britannia Bonus NCD (MD 03/06/2024)  8.29 Britannia Bonus NCD (MD 03/06/2024)  8.10 Britannia Bonus NCD (MD 03/06/2024)  1.15% Bajaj Finance Limited NCD (MD 03/06/2024)	2.666 .944 .922 .623 .464 .300 .155 .144 .130 .057 .0.52 .0.57 .0.52 .0.52 .0.18 .0.
7.85% LIC Housing Finance Ltd NCD (MD 18/08/2032) 8.51% NABARD NCD (MD 19/12/2033) Series LTIF 3C 6.90% Rural Electrification Corpn.Ltd.NCD (MD 31/01/2031)204A 5.75% Sundaram Finance Ltd. NCD (MD 07/05/2024) 7.34% Power Finance Corpn. Ltd. NCD (MD 29/09/2035) 1.7.79% Power Finance Corpn. Ltd. NCD (MD 29/09/2030) 8.02% BPCL Ltd NCD (MD 11/03/2024) 7.69% BPCL Ltd NCD (MD 16/01/2023)-2018—Series 1 5.70% Kotak Mahindra Prime Ltd NCD (MD 19/07/2024) 8.29% Mtnl NCD (MD 28/11/2024) Series IV-D 2014 7.85% Grasim Industries Ltd. NCD (MD 15/04/2024) 6.67% HDFC Life Insurance Co Ltd Call (29/07/25) MD (29/07/30) 9.39% Power Finance Corporation Ltd NCD (MD 27/08/2024) 8.25% Indian Railway Fin Corp NCD (MD 28/02/2024) 9.39% Power Finance Corporation Ltd NCD (MD 27/08/2029) 7.99% LIC Housing Finance Ltd.NCD (MD 12/07/2029) [Put120721] 6.65% Bajaj Finance Limited NCD (MD 10/05/2024) 7.15% Bajaj Finance Limited NCD (MD 10/05/2024) 7.15% Bajaj Finance Limited NCD (MD 02/12/2031) 7.40% HDFC Ltd NCD (MD 28/02/2030) 5.50% Britannia Bonus NCD (MD 03/06/2024)  Equity  Reliance Industries Limited 4 HDFC Bank Limited 3 Infosys Limited 4 HDFC Bank Limited 1 Rosak Limited 1 Rosak Mahindra Bank Limited 1 Axis Bank Limited 1 Rosak Mahindra Bank Limited 1 State Bank Of India 1 Kotak Mahindra Bank Limited 1 Larsen And Toubro Limited 1 Bharti Airtel Limited 0 Ultratech Cement Limited 0 Ultratech Cement Limited 0 Ultratech Cement Limited 0 Mahindra And Mahindra Limited 0 Mahindra And Mahindra Limited 0 Mahindra And Mahindra Limited 0 Mahindra Company Limited 0 Mahindra Company Limited 0 Hindalco Industries Limited	.92 .62 .46 .30 .15 .14 .13 .01 .995 81 
8.51% NABARD NCD (MD 19/12/2033) Series LTIF 3C 6.90% Rural Electrification Corpn.Ltd.NCD (MD 31/01/2031)204A 7.34% Power Finance Ltd. NCD (MD 07/05/2024) 7.34% Power Finance Corpn. Ltd. NCD (MD 29/09/2035) 1.7.79% Power Finance Corpn. Ltd. NCD (MD 22/07/2030) 8.02% BPCL Ltd NCD (MD 11/03/2024) 7.69% BPCL Ltd NCD (MD 16/01/2023)-2018–Series I 5.70% Kotak Mahindra Prime Ltd NCD (MD 19/07/2024) 8.29% Mtnl NCD (MD 28/11/2024) Series IV-D 2014 7.85% Grasim Industries Ltd. NCD (MD 15/04/2024) 6.67% HDPC Life Insurance Co Ltd Call (29/07/25) MD (29/07/30) 9.39% Power Finance Corporation Ltd NCD (MD 27/08/2024) 8.25% Indian Railway Fin Corp NCD (MD 28/02/2024) 9.39% Power Finance Corporation Ltd NCD (MD 27/08/2029) 7.99% LIC Housing Finance Ltd.NCD (MD 12/07/2029) [Put120721] 5.65% Bajaj Finance Limited NCD (MD 10/05/2024) 7.15% Bajaj Finance Limited NCD (MD 02/12/2031) 7.40% HDPC Ltd NCD (MD 28/02/2030) 9.550% Britannia Bonus NCD (MD 03/06/2024)  Equity  Reliance Industries Limited 4 HDFC Bank Limited 1CICI Bank Limited 1CICI Bank Limited 1TC Limited 1TC Limited 11 Axis Bank Limited 11 Axis Bank Limited 11 Axis Bank Limited 11 Larsen And Toubro Limited 11 Bharti Airtel Limited 12 Larsen And Toubro Limited 13 Bharti Airtel Limited 14 Larsen And Toubro Limited 15 Bharti Airtel Limited 16 Larsen And Toubro Limited 17 Limited 18 Apair Finance Limited 29 Apair Finance Limited 30 Apair Finance Limited 31 And Toubro Limited 32 Apair Finance Limited 33 Apair Finance Limited 34 Apair Airtel Limited 35 Apair Finance Limited 46 Apair Airtel Limited 47 Apair And Mahindra Limited 48 Apair Finance Limited 49 Apair Finance Limited 40 Apair Finance Limited 40 Apair Finance Limited 41 Apair And Mahindra Limited 42 Apair Finance Limited 43 Apair Finance Limited 44 Apair Finance Limited 45 Apair Finance Limited 46 Apair Finance Limited 47 Apair Finance Limited 48 Apair Finance Limited 49 Apair Finance Limited 40	.62 .46 .44 .30 .15 .14 .01 .0.96 .0.95 .0.57 .0.52 .0.13 .0.13 .0.10 .0.01 .0
6.90% Rural Electrification Corpn.Ltd.NCD (MD 31/01/2031)204A 5.75% Sundaram Finance Ltd. NCD (MD 07/05/2024) 1.734% Power Finance Corpn. Ltd. NCD (MD 29/09/2035) 1.7.79% Power Finance Corpn. Ltd. NCD (MD 22/07/2030) 1.8.02% BPCL Ltd NCD (MD 11/03/2024) 1.5.70% BPCL Ltd NCD (MD 16/01/2023)-2018—Series I 5.70% Kotak Mahindra Prime Ltd NCD (MD 19/07/2024) 1.8.29% Mtnl NCD (MD 28/11/2024) Series IV-D 2014 1.8.5% Grasim Industries Ltd. NCD (MD 15/04/2024) 1.6.67% HDFC Life Insurance Co Ltd Call (29/07/25) MD (29/07/30) 1.9.39% Power Finance Corporation Ltd NCD (MD 27/08/2024) 1.9.39% Power Finance Corporation Ltd NCD (MD 27/08/2024) 1.9.39% Power Finance Corporation Ltd NCD (MD 27/08/2029) 1.9.39% Power Finance Corporation Ltd NCD (MD 27/08/2029) 1.9.39% Elic Housing Finance Ltd.NCD (MD 12/07/2029) 1.9.39% LIC Housing Finance Limited NCD (MD 12/07/2029) 1.9.39% LIC Housing Finance Limited NCD (MD 10/05/2024) 1.5.65% Bajaj Finance Limited NCD (MD 10/05/2024) 1.5.65% Bajaj Finance Limited NCD (MD 03/06/2024) 1.5.50% Britannia Bonus NCD (MD 03/06/2024) 1.5.50% Britannia Britannia Britannia Britannia Britannia Br	.46 .44 .30 .15 .14 .13 .01 .0,68 .0,57 .0,52 .0,52 .0,41 .0,18 .0,13 .0,02 .0,001 .0,001 .0,001 .0,001
MD 31/01/2031)204A   5.75% Sundaram Finance Ltd. NCD (MD 07/05/2024)   1   7.34% Power Finance Corpn. Ltd. NCD (MD 29/09/2035)   1   7.79% Power Finance Corpn. Ltd. NCD (MD 122/07/2030)   1   8.02% BPCL Ltd NCD (MD 11/03/2024)   1   7.69% BPCL Ltd NCD (MD 16/01/2023)-2018-Series   1   5.70% Kotak Mahindra Prime Ltd NCD (MD 19/07/2024)   1   8.29% Mtnl NCD (MD 28/11/2024)   Series IV-D 2014   0   7.85% Grasim Industries Ltd. NCD (MD 15/04/2024)   0   6.67% HDFC Life Insurance Co Ltd Call (29/07/25) MD (29/07/30)   9.39% Power Finance Corporation Ltd NCD (MD 27/08/2024)   8.25% Indian Railway Fin Corp NCD (MD 28/02/2024)   0   9.39% Power Finance Corporation Ltd NCD (MD 27/08/2024)   0   9.39% Power Finance Corporation Ltd NCD (MD 27/08/2029)   0   0   0   0   0   0   0   0   0	.444 .30 .15 .14 .13 .01 .0.96 .0.95 .0.81 .0.57 .0.52 .0.41 .0.18 .0.13 .0.02 .001 .001 .001 .001 .001 .001 .00
5.75% Sundaram Finance Ltd. NCD (MD 07/05/2024)         1           7.34% Power Finance Corpn. Ltd. NCD (MD 29/09/2035)         1           7.79% Power Finance Corpn. Ltd. NCD (MD 22/07/2030)         1           8.02% BPCL Ltd NCD (MD 11/03/2024)         1           7.69% BPCL Ltd NCD (MD 11/03/2024)         1           5.70% Kotak Mahindra Prime Ltd NCD (MD 19/07/2024)         1           8.29% Mtnl NCD (MD 28/11/2024) Series IV-D 2014         0           7.85% Grasim Industries Ltd. NCD (MD 15/04/2024)         0           6.67% HDFC Life Insurance Co Ltd Call         (29/07/25) MD (29/07/30)           9.39% Power Finance Corporation Ltd NCD         (MD 27/08/2024)           8.25% Indian Railway Fin Corp NCD (MD 28/02/2024)         0           9.39% Power Finance Corporation Ltd NCD         0           (MD 27/08/2029)         0           7.99% LIC Housing Finance Ltd.NCD (MD 12/07/2029)         0           [Put120721]         5.65% Bajaj Finance Limited NCD (MD 10/05/2024)         0           7.15% Bajaj Finance Limited NCD (MD 02/12/2031)         0           7.50% Britannia Bonus NCD (MD 03/06/2024)         0           5.50% Britannia Bonus NCD (MD 03/06/2024)         0           6         Fequity         50           7.15% Bajaj Finance Limited         4           8.10 HUB HUB HUB	.30 .15 .14 .13 .01 0.96 0.95 0.57 0.52 0.41 0.18 0.18 0.00 0.00 0.00 0.00 0.00 0.0
7.34% Power Finance Corpn. Ltd. NCD (MD 29/09/2035) 1.779% Power Finance Corpn. Ltd. NCD (MD 22/07/2030) 1.8.02% BPCL Ltd NCD (MD 11/03/2024) 1.7.69% BPCL Ltd NCD (MD 16/01/2023)-2018—Series I 1.570% Kotak Mahindra Prime Ltd NCD (MD 19/07/2024) 1.8.29% Mtnl NCD (MD 28/11/2024) Series IV-D 2014 1.7.65% Grasim Industries Ltd. NCD (MD 15/04/2024) 1.6.67% HDFC Life Insurance Co Ltd Call 1.29/07/25) MD (29/07/30) 1.9.39% Power Finance Corporation Ltd NCD 1.29/07/25) MD (29/07/30) 1.9.39% Power Finance Corporation Ltd NCD 1.29/08/2024) 1.8.25% Indian Railway Fin Corp NCD (MD 28/02/2024) 1.9.39% Power Finance Corporation Ltd NCD 1.9.39% Power Finance Corporation Ltd NCD 1.9.39% Power Finance Corporation Ltd NCD 1.9.39% Downer Finance Limited NCD (MD 12/07/2029) 1.9.99% LIC Housing Finance Limited NCD (MD 12/07/2029) 1.9.95% Baja Finance Limited NCD (MD 10/05/2024) 1.15% Baja Finance Limited NCD (MD 10/05/2024) 1.15% Baja Finance Limited NCD (MD 02/12/2031) 1.40% HDFC Ltd NCD (MD 28/02/2030) 1.5.05% Britannia Bonus NCD (MD 03/06/2024) 1.15% Baja Finance Limited NCD (MD 03/06/2024) 1.15% Baja Finan	.30 .15 .14 .13 .01 0.96 0.95 0.57 0.52 0.41 0.18 0.18 0.00 0.00 0.00 0.00 0.00 0.0
8.02% BPCL Ltd NCD (MD 11/03/2024)	.14 .13 .01 .0.96 .0.95 .0.81 .0.57 .0.52 .0.41 .0.18 .0.13 .0.02 .001 .0.00 .001 .001 .001 .001 .0
7.69% BPCL Ltd NCD (MD 16/01/2023)-2018—Series I   5.70% Kotak Mahindra Prime Ltd NCD (MD 19/07/2024)   1   8.29% Mtnl NCD (MD 28/11/2024)   Series IV-D 2014   0   7.85% Grasim Industries Ltd. NCD (MD 15/04/2024)   0   6.67% HDFC Life Insurance Co Ltd Call (29/07/25) MD (29/07/30)   0   9.39% Power Finance Corporation Ltd NCD (MD 27/08/2024)   8.25% Indian Railway Fin Corp NCD (MD 28/02/2024)   0   0   0   0   0   0   0   0   0	.13 .01 .096 0.95 0.81 0.57 0.52 0.41 0.18 0.13 0.001 0.001 0.001 0.001 0.001
5.70% Kotak Mahindra Prime Ltd NCD (MD 19/07/2024)         1           8.29% Mthl NCD (MD 28/11/2024) Series IV-D 2014         0           7.85% Grasim Industries Ltd. NCD (MD 15/04/2024)         0           6.67% HDFC Life Insurance Co Ltd Call         0           (29/07/25) MD (29/07/30)         0           9.39% Power Finance Corporation Ltd NCD         0           (MD 27/08/2024)         0           8.25% Indian Railway Fin Corp NCD (MD 28/02/2024)         0           9.39% Power Finance Corporation Ltd NCD         0           (MD 27/08/2029)         0           7.99% LIC Housing Finance Ltd.NCD (MD 12/07/2029)         0           [Put120721]         0           5.65% Bajaj Finance Limited NCD (MD 10/05/2024)         0           7.15% Bajaj Finance Limited NCD (MD 03/06/2024)         0           5.50% Britannia Bonus NCD (MD 03/06/2024)         0           Equity         50           Reliance Industries Limited         4           HDFC Bank Limited         3           ICICI Bank Limited         3           Housing Development Finance Corporation         2           Tata Consultancy Services Limited         1           Housing Development Finance Corporation         2           Axis Bank Limited         1	.01 0.96 0.95 0.68 0.57 0.52 0.18 0.18 0.13 0.02 0.001 0.00 0.00 0.00 0.00 0.00 0.0
8.29% Mtnl NCD (MD 28/11/2024) Series IV-D 2014 7.85% Grasim Industries Ltd. NCD (MD 15/04/2024) 6.67% HDFC Life Insurance Co Ltd Call (29/07/25) MD (29/07/30) 9.39% Power Finance Corporation Ltd NCD (MD 27/08/2024) 8.25% Indian Railway Fin Corp NCD (MD 28/02/2024) 9.39% Power Finance Corporation Ltd NCD (MD 27/08/2029) 7.99% LIC Housing Finance Ltd.NCD (MD 12/07/2029) [Put120721] 5.65% Bajaj Finance Limited NCD (MD 10/05/2024) 7.15% Bajaj Finance Limited NCD (MD 02/12/2031) 7.40% HDFC Ltd NCD (MD 28/02/2030) 5.50% Britannia Bonus NCD (MD 03/06/2024)  Equity  Reliance Industries Limited 4 HDFC Bank Limited 3 ICICI Bank Limited 3 ICICI Bank Limited 4 Housing Development Finance Corporation 2 Tata Consultancy Services Limited 11 Axis Bank Limited 12 Axis Bank Limited 13 Akis Bank Limited 14 Hindustan Unilever Limited 15 State Bank 0f India 16 Kotak Mahindra Bank Limited 17 Limited 18 Hoarti Airtel Limited 19 Barati Airtel Limited 20 Ultratech Cement Limited 30 Ultratech Cement Limited 31 Gajaj Finance Limited 32 Ultratech Cement Limited 33 Ultratech Cement Limited 34 Dajaj Finance Limited 35 Dajaj Finance Limited 46 Dajaj Finance Limited 47 Dajaj Finance Limited 48 Dajaj Finance Limited 49 Dajaj Finance Limited 40 Dajaj Finance Limited 40 Dajaj Finance Limited 41 Darta Airtel Limited 42 Dajaj Finance Limited 43 Dajaj Finance Limited 44 Dajaj Finance Limited 45 Dajaj Finance Limited 46 Dajaj Finance Limited 47 Dajaj Finance Limited 48 Dajaj Finance Limited 49 Dajaj Finance Limited 40 Dajaj Finance Limited 41 Daja Paratana D	0.96 0.95 0.81 0.68 0.57 0.52 0.41 0.18 0.13 0.02 0.01 0.00
7.85% Grasim Industries Ltd. NCD (MD 15/04/2024)         0.667% HDFC Life Insurance Co Ltd Call (29/07/25) MD (29/07/30)         0           9.39% Power Finance Corporation Ltd NCD (MD 27/08/2024)         0           8.25% Indian Railway Fin Corp NCD (MD 28/02/2024)         0           9.39% Power Finance Corporation Ltd NCD (MD 27/08/2029)         0           (MD 27/08/2029)         0           7.99% LIC Housing Finance Ltd NCD (MD 12/07/2029)         0           [Put120721]         0           5.65% Bajaj Finance Limited NCD (MD 10/05/2024)         0           7.15% Bajaj Finance Limited NCD (MD 02/12/2031)         0           7.40% HDFC Ltd NCD (MD 28/02/2030)         0           5.50% Britannia Bonus NCD (MD 03/06/2024)         0           Equity           Reliance Industries Limited         4           HDFC Bank Limited         3           ICICI Bank Limited         3           Infosys Limited         3           Housing Development Finance Corporation         2           Tata Consultancy Services Limited         1           ITC Limited         1           Axis Bank Limited         1           Larsen And Toubro Limited         1           Larsen And Toubro Limited         1           Bajaj Finance Limited	0.95 0.81 0.68 0.57 0.52 0.18 0.18 0.13 0.00
6.67% HDFC Life Insurance Co Ltd Call (29/07/25) MD (29/07/30) 9.39% Power Finance Corporation Ltd NCD (MD 27/08/2024) 8.25% Indian Railway Fin Corp NCD (MD 28/02/2024) 9.39% Power Finance Corporation Ltd NCD (MD 27/08/2029) 7.99% LIC Housing Finance Ltd NCD (MD 12/07/2029) [Put120721] 9.565% Bajaj Finance Limited NCD (MD 10/05/2024) 7.15% Bajaj Finance Limited NCD (MD 02/12/2031) 7.40% HDFC Ltd NCD (MD 28/02/2030) 9.550% Britannia Bonus NCD (MD 03/06/2024)  Equity  Reliance Industries Limited 4 HDFC Bank Limited 3 ICICI Bank Limited 3 ICICI Bank Limited 3 Infosys Limited 4 HDFC Bank Limited 1 ITC Limited 1 Itarsen And Toubro Limited 1 Larsen And Toubro Limited 1 Larsen And Toubro Limited 1 Bharti Airtel Limited 1 Bharti Airtel Limited 0 Ultratech Cement Limited 0 Ultratech Cement Limited 0 Maruti Suzuki India Limited	0.81 0.68 0.57 0.52 0.41 0.18 0.13 0.02 0.01 0.00 0.03 0.03 0.03 0.04 0.04 0.04 0.05 0.05 0.05 0.05 0.05
(29/07/25) MD (29/07/30)   0,33% Power Finance Corporation Ltd NCD   (MD 27/08/2024)   0.8.25% Indian Railway Fin Corp NCD (MD 28/02/2024)   0.9.39% Power Finance Corporation Ltd NCD   (MD 27/08/2029)   0.0.15%   0	0.68 0.57 0.41 0.13 0.02 0001 0.0 0.80 0.80 0.80 0.80
(MD 27/08/2024)         U           8.25% Indian Railway Fin Corp NCD (MD 28/02/2024)         0           9.39% Power Finance Corporation Ltd NCD (MD 27/08/2029)         0           (MD 27/08/2029)         0           7.99% LIC Housing Finance Ltd.NCD (MD 12/07/2029)         0           [Put120721]         0           5.65% Bajaj Finance Limited NCD (MD 10/05/2024)         0           7.15% Bajaj Finance Limited NCD (MD 02/12/2031)         0           7.40% HDFC Ltd NCD (MD 28/02/2030)         0           5.50% Britannia Bonus NCD (MD 03/06/2024)         0           Equity           Reliance Industries Limited         4           HDFC Bank Limited         3           ICICI Bank Limited         3           Infosys Limited         3           Housing Development Finance Corporation         2           Tata Consultancy Services Limited         1           ITC Limited         1           Axis Bank Limited         1           Hindustan Unilever Limited         1           Larsen And Toubro Limited         1           Larsen And Toubro Limited         1           Larsen And Toubro Limited         0           Bajaj Finance Limited         0           Ultratech Cement L	0.57 0.52 0.41 0.18 0.13 0.001 0.001 0.001 0.001 0.001 0.001 0.001
MID 27/08/2024   8.25% Indian Railway Fin Corp NCD (MD 28/02/2024)   0.33% Power Finance Corporation Ltd NCD (MD 27/08/2029)   0.27/08/2029   0.27/08/2029   0.27/08/2029   0.27/08/2029   0.27/08/2029   0.27/08/2029   0.27/08/2029   0.27/08/2029   0.27/08/2029   0.27/08/2024	0.57 0.52 0.41 0.18 0.13 0.001 0.001 0.001 0.001 0.001 0.001 0.001
9.39% Power Finance Corporation Ltd NCD (MD 27/08/2029) 7.99% LIC Housing Finance Ltd.NCD (MD 12/07/2029) [Put120721] 5.65% Bajaj Finance Limited NCD (MD 10/05/2024) 7.15% Bajaj Finance Limited NCD (MD 02/12/2031) 0.5.50% Britannia Bonus NCD (MD 03/06/2024) 0.5.50% Britannia Bonus NCD (MD 03/06/2024) 0.6.50% Britannia Bonus NCD (MD 03/06/2024) 0.7.15% Bajaj Finance Limited Augustria Bonus NCD (MD 03/06/2024) 0.7.15% Bajaj Finance Limited 4.0 4.00 Britannia Bonus NCD (MD 03/06/2024) 0.7.15% Britannia B	0.52 0.41 0.18 0.13 0.02 0.001 0.00 0.001 0.001 0.001
(MD 27/08/2029)         U           7.99% LIC Housing Finance Ltd.NCD (MD 12/07/2029)         [Put120721]           5.65% Bajaj Finance Limited NCD (MD 10/05/2024)         0           7.15% Bajaj Finance Limited NCD (MD 02/12/2031)         0           7.40% HDFC Ltd NCD (MD 28/02/2030)         0           5.50% Britannia Bonus NCD (MD 03/06/2024)         0           Equity           Reliance Industries Limited         4           HDFC Bank Limited         3           ICICI Bank Limited         3           Infosys Limited         3           Housing Development Finance Corporation         2           Tata Consultancy Services Limited         1           ITC Limited         1           Axis Bank Limited         1           Hindustan Unilever Limited         1           State Bank Of India         1           Kotak Mahindra Bank Limited         1           Larsen And Toubro Limited         1           Bharti Airtel Limited         0           Ultratech Cement Limited         0           Sun Pharmaceuticals Industries Limited         0           Waruti Suzuki India Limited         0           Asian Paints Limited         0           Mahindra And Mahindra Limited <td>0.41 0.18 0.13 0.02 001 0.0 0.0 0.0 0.0 0.0 0.0 0.0 0.0 0.0</td>	0.41 0.18 0.13 0.02 001 0.0 0.0 0.0 0.0 0.0 0.0 0.0 0.0 0.0
7.99% LIC Housing Finance Ltd.NCD (MD 12/07/2029)         0           [Put120721]         0           5.65% Bajaj Finance Limited NCD (MD 10/05/2024)         0           7.15% Bajaj Finance Limited NCD (MD 02/12/2031)         0           7.40% HDFC Ltd NCD (MD 28/02/2030)         0           5.50% Britannia Bonus NCD (MD 03/06/2024)         0.           Equity         50           Reliance Industries Limited         4           HDFC Bank Limited         3           ICICI Bank Limited         3           Infosys Limited         3           Housing Development Finance Corporation         2           Tata Consultancy Services Limited         1           ITC Limited         1           Axis Bank Limited         1           Hindustan Unilever Limited         1           State Bank Of India         1           Kotak Mahindra Bank Limited         1           Larsen And Toubro Limited         1           Bharti Airtel Limited         0           Ultratech Cement Limited         0           Sun Pharmaceuticals Industries Limited         0           Maruti Suzuki India Limited         0           Asian Paints Limited         0           Mahindra And Mahindra Limi	0.18 0.13 0.02 0.001 0.0 4.80 3.95 3.65
Put120721   5.65% Bajaj Finance Limited NCD (MD 10/05/2024)	0.18 0.13 0.02 0.001 0.0 4.80 3.95 3.65
7.15% Bajaj Finance Limited NCD (MD 02/12/2031)         0           7.40% HDFC Ltd NCD (MD 28/02/2030)         0           5.50% Britannia Bonus NCD (MD 03/06/2024)         0           Equity           Reliance Industries Limited         4           HDFC Bank Limited         3           ICICI Bank Limited         3           Infosys Limited         3           Housing Development Finance Corporation         2           Tata Consultancy Services Limited         1           ITC Limited         1           Axis Bank Limited         1           Hindustan Unilever Limited         1           State Bank Of India         1           Kotak Mahindra Bank Limited         1           Larsen And Toubro Limited         1           Bharti Airtel Limited         1           Bharti Airtel Limited         0           Bajaj Finance Limited         0           Ultratech Cement Limited         0           Sun Pharmaceuticals Industries Limited         0           Maruti Suzuki India Limited         0	0.13 0.02 .001 0.0 6.80 8.95 8.65
7.40% HDFC Ltd NCD (MD 28/02/2030)         0           5.50% Britannia Bonus NCD (MD 03/06/2024)         0.           Equity           Reliance Industries Limited         4           HDFC Bank Limited         3           ICICI Bank Limited         3           Infosys Limited         3           Housing Development Finance Corporation         2           Tata Consultancy Services Limited         1           ITC Limited         1           Axis Bank Limited         1           Hindustan Unilever Limited         1           State Bank Of India         1           Kotak Mahindra Bank Limited         1           Larsen And Toubro Limited         1           Bharti Airtel Limited         1           Electronics Mart India Limited         0           Bajaji Finance Limited         0           Ultratech Cement Limited         0           Sun Pharmaceuticals Industries Limited         0           Maruti Suzuki India Limited         0           Mahindra And Mahindra Limited         0           Mahindra And Mahindra Limited         0           Bajaj Finserv Limited         0           Maruti Suzuki India Limited         0           Mahind	0.02 .001 0.0 6.80 8.95 8.65 8.41
Equity  Equity  So  Reliance Industries Limited  4  HDFC Bank Limited  3  ICICI Bank Limited  3  Infosys Limited  3  Housing Development Finance Corporation  Tata Consultancy Services Limited  1  ITC Limited  1  Axis Bank Limited  1  Hindustan Unilever Limited  1  State Bank Of India  Kotak Mahindra Bank Limited  1  Bharti Airtel Limited  1  Bharti Airtel Limited  1  Bharti Airtel Limited  0  Ultratech Cement Limited  0  Sun Pharmaceuticals Industries Limited  0  Maruti Suzuki India Limited  0  Maruti Suzuki India Limited  0  Mahindra And Mahindra Limited  0  Bajaj Finserv Limited  0  Mahindra And Mahindra Limited  0  Bajaj Finserv Limited  0  Mahindra And Mahindra Limited  0  Mahindra Company Limited  0  HCL Technologies Limited  0  NTPC Limited  0  NTPC Limited  0  Hindalco Industries Limited	0.0 3.80 3.95 3.65 3.41
Equity     50       Reliance Industries Limited     4       HDFC Bank Limited     3       ICICI Bank Limited     3       Infosys Limited     3       Housing Development Finance Corporation     2       Tata Consultancy Services Limited     1       ITC Limited     1       Axis Bank Limited     1       Hindustan Unilever Limited     1       State Bank Of India     1       Kotak Mahindra Bank Limited     1       Larsen And Toubro Limited     1       Bharti Airtel Limited     1       Electronics Mart India Limited     0       Bajaj Finance Limited     0       Ultratech Cement Limited     0       Sun Pharmaceuticals Industries Limited     0       Maruti Suzuki India Limited     0       Marits Limited     0       Mahindra And Mahindra Limited     0       Majaj Finserv Limited     0       Mahindra Company Limited     0       HCL Technologies Limited     0       NTPC Limited     0       Hindalco Industries Limited     0       Hindalco Industries Limited     0	3.80 3.95 3.65 3.41
Reliance Industries Limited 4 HDFC Bank Limited 3 ICICI Bank Limited 3 Infosys Limited 3 Infosys Limited 3 Housing Development Finance Corporation 2 Tata Consultancy Services Limited 1 ITC Limited 1 Axis Bank Limited 1 Hindustan Unilever Limited 1 State Bank Of India 1 Kotak Mahindra Bank Limited 1 Larsen And Toubro Limited 1 Bharti Airtel Limited 1 Bharti Airtel Limited 1 Electronics Mart India Limited 0 Ultratech Cement Limited 0 Ultratech Cement Limited 0 Sun Pharmaceuticals Industries Limited 0 Maruti Suzuki India Limited 0 Maindra And Mahindra Limited 0 Bajaj Finserv Limited 0 Mahindra And Mahindra Limited 0 Mahindra Company Limited 0 Hold Despis Company Limited 0 Hold Despis Limited 0 Hold	3.80 3.95 3.65 3.41
HDFC Bank Limited 3 ICICI Bank Limited 3 Infosys Limited 3 Infosys Limited 3 Housing Development Finance Corporation 2 Tata Consultancy Services Limited 1 Tata Consultancy Services Limited 1 Axis Bank Limited 1 Hindustan Unilever Limited 1 State Bank Of India 1 Kotak Mahindra Bank Limited 1 Larsen And Toubro Limited 1 Bharti Airtel Limited 1 Electronics Mart India Limited 1 Blati Airtel Limited 0 Ultratech Cement Limited 0 Ultratech Cement Limited 0 Sun Pharmaceuticals Industries Limited 0 Maruti Suzuki India Limited 0 Maindra And Mahindra Limited 0 Bajaj Finserv Limited 0 Mahindra And Mahindra Limited 0 Mahindra Company Limited 0 HCL Technologies Limited 0 NTPC Limited 0 NTPC Limited 0 Hindalco Industries Limited 0 Under Company Limited 0 NTPC Limited 0 Hindalco Industries Limited 0 Under Company Limited 0 UNTPC Limited 0 UNTPC Limited 0 Under Company Limited 0 UNTPC Limited 0 UNTPC Limited 0 Under Company Limited 0 UNTPC Limited 0 UNTPC Limited 0	3.95 3.65 3.41
ICICI Bank Limited 33 Infosys Limited 33 Housing Development Finance Corporation 2 Tata Consultancy Services Limited 1 ITC Limited 1. Axis Bank Limited 1. Hindustan Unilever Limited 1. State Bank Of India 1. Kotak Mahindra Bank Limited 1. Larsen And Toubro Limited 1. Bharti Airtel Limited 1. Bharti Airtel Limited 1. Electronics Mart India Limited 0. Ultratech Cement Limited 0. Sun Pharmaceuticals Industries Limited 0. Maruti Suzuki India Limited 0. Asian Paints Limited 0. Mahindra And Mahindra Limited 0. Bajaj Finance Limited 0. Mahindra Company Limited 0. Mindra Company Limited 0. HCL Technologies Limited 0. NTPC Limited 0. NTPC Limited 0. NTPC Limited 0. Hindalco Industries Limited 0.	3.65 3.41
Infosys Limited  Housing Development Finance Corporation  Tata Consultancy Services Limited  1TC Limited  Axis Bank Limited  1thindustan Unilever Limited  State Bank Of India  Kotak Mahindra Bank Limited  1than Larsen And Toubro Limited  1than Bharti Airtel Limited  1than Bajaj Finance Limited  0than Bajaj Finance Limited  0than Bajaj Finance Limited  0than Bharti Suzuki India Limited  0than Bharti Suzuki India Limited  0than Bharti Suzuki India Limited  0than Bajaj Finance L	3.41
Housing Development Finance Corporation  Tata Consultancy Services Limited  1 ITC Limited  Axis Bank Limited  1 Hindustan Unilever Limited  State Bank Of India  Kotak Mahindra Bank Limited  1 Bharti Airtel Limited  1 Bharti Airtel Limited  1 Blanti Airtel Limited  1 Blanti Airtel Limited  0 Bajaj Finance Limited  0 Ultratech Cement Limited  0 Maruti Suzuki India Limited  0 Maruti Suzuki India Limited  0 Asian Paints Limited  0 Mahindra And Mahindra Limited  0 Mahindra And Mahindra Limited  0 Titan Company Limited  0 HCL Technologies Limited  0 NTPC Limited  0 Hindalco Industries Limited	
Tata Consultancy Services Limited 1 ITC Limited 1 Axis Bank Limited 1 Hindustan Unilever Limited 1 State Bank Of India 1 Kotak Mahindra Bank Limited 1 Larsen And Toubro Limited 1 Larsen And Toubro Limited 1 Electronics Mart India Limited 1 Electronics Mart India Limited 0 Bajaj Finance Limited 0 Ultratech Cement Limited 0 Sun Pharmaceuticals Industries Limited 0 Maruti Suzuki India Limited 0 Asian Paints Limited 0 Asian Paints Limited 0 Mahindra And Mahindra Limited 0 Mahindra And Mahindra Limited 0 Titan Company Limited 0 HCL Technologies Limited 0 NTPC Limited 0 Hindalco Industries Limited 0 Hindalco Industries Limited 0	CE
ITC Limited 1  Axis Bank Limited 1  Hindustan Unilever Limited 1  State Bank Of India 1  Kotak Mahindra Bank Limited 1  Larsen And Toubro Limited 1  Bharti Airtel Limited 1  Electronics Mart India Limited 0  Bajaj Finance Limited 0  Bujaj Finance Limited 0  Ultratech Cement Limited 0  Sun Pharmaceuticals Industries Limited 0  Maruti Suzuki India Limited 0  Asian Paints Limited 0  Mahindra And Mahindra Limited 0  Mahindra And Mahindra Limited 0  Titan Company Limited 0  HCL Technologies Limited 0  NTPC Limited 0  NTPC Limited 0  Hindalco Industries Limited 0  Hindalco Industries Limited 0	.65 .95
Axis Bank Limited         1           Hindustan Unilever Limited         1           State Bank Of India         1           Kotak Mahindra Bank Limited         1           Larsen And Toubro Limited         1           Bharti Airtel Limited         1           Electronics Mart India Limited         0           Bajaj Finance Limited         0           Ultratech Cement Limited         0           Sun Pharmaceuticals Industries Limited         0           Maruti Suzuki India Limited         0           Asian Paints Limited         0           Mahindra And Mahindra Limited         0           Bajaj Finserv Limited         0           Titan Company Limited         0           HCL Technologies Limited         0           NTPC Limited         0           Hindalco Industries Limited         0	.59
Hindustan Unilever Limited 1 State Bank Of India 1 Kotak Mahindra Bank Limited 1 Larsen And Toubro Limited 1 Bharti Airtel Limited 1 Electronics Mart India Limited 0 Ultratech Cement Limited 0 Ultratech Cement Limited 0 Sun Pharmaceuticals Industries Limited 0 Maruti Suzuki India Limited 0 Maruti Suzuki India Limited 0 Asian Paints Limited 0 Mahindra And Mahindra Limited 0 Bajaj Finserv Limited 0 Mahindra Company Limited 0 Hold Company Limited 0 HCL Technologies Limited 0 NTPC Limited 0 Hindalco Industries Limited 0	.36
State Bank Of India 1 Kotak Mahindra Bank Limited 1 Larsen And Toubro Limited 1 Bharti Airtel Limited 1 Electronics Mart India Limited 0 Ultratech Cement Limited 0 Ultratech Cement Limited 0 Sun Pharmaceuticals Industries Limited 0 Maruti Suzuki India Limited 0 Maruti Suzuki India Limited 0 Asian Paints Limited 0 Mahindra And Mahindra Limited 0 Bajaj Finserv Limited 0 Bajaj Finserv Limited 0 HCL Technologies Limited 0 NTPC Limited 0 Hindalco Industries Limited 0 Hindalco Industries Limited 0	.35
Kotak Mahindra Bank Limited 1 Larsen And Toubro Limited 1 Bharti Airtel Limited 1 Electronics Mart India Limited 0 Bajaj Finance Limited 0 Ultratech Cement Limited 0 Sun Pharmaceuticals Industries Limited 0 Maruti Suzuki India Limited 0 Asian Paints Limited 0 Asian Paints Limited 0 Bajaj Finserv Limited 0 Bright Grand Mahindra Limited 0 Bright Gran	.33
Bharti Airtel Limited         1           Electronics Mart India Limited         0           Bajaj Finance Limited         0           Ultratech Cement Limited         0           Sun Pharmaceuticals Industries Limited         0           Maruti Suzuki India Limited         0           Asian Paints Limited         0           Mahindra And Mahindra Limited         0           Bajaj Finserv Limited         0           Titan Company Limited         0           HCL Technologies Limited         0           NTPC Limited         0           Hindalco Industries Limited         0	.31
Electronics Mart India Limited 0 Bajaj Finance Limited 0 Ultratech Cement Limited 0 Sun Pharmaceuticals Industries Limited 0 Maruti Suzuki India Limited 0 Asian Paints Limited 0 Mahindra And Mahindra Limited 0 Bajaj Finserv Limited 0 Titan Company Limited 0 HCL Technologies Limited 0 NTPC Limited 0 Hindalco Industries Limited 0	.29
Bajaj Finance Limited         0           Ultratech Cement Limited         0           Sun Pharmaceuticals Industries Limited         0           Maruti Suzuki India Limited         0           Asian Paints Limited         0           Mahindra And Mahindra Limited         0           Bajaj Finserv Limited         0           Titan Company Limited         0           HCL Technologies Limited         0           NTPC Limited         0           Hindalco Industries Limited         0	.02
Ultratech Cement Limited         0           Sun Pharmaceuticals Industries Limited         0           Maruti Suzuki India Limited         0           Asian Paints Limited         0           Mahindra And Mahindra Limited         0           Bajaj Finserv Limited         0           Titan Company Limited         0           HCL Technologies Limited         0           NTPC Limited         0           Hindalco Industries Limited         0	).95
Sun Pharmaceuticals Industries Limited         0           Maruti Suzuki India Limited         0           Asian Paints Limited         0           Mahindra And Mahindra Limited         0           Bajaj Finserv Limited         0           Titan Company Limited         0           HCL Technologies Limited         0           NTPC Limited         0           Hindalco Industries Limited         0	).92
Maruti Suzuki India Limited         0           Asian Paints Limited         0           Mahindra And Mahindra Limited         0           Bajaj Finserv Limited         0           Titan Company Limited         0           HCL Technologies Limited         0           NTPC Limited         0           Hindalco Industries Limited         0	).75
Asian Paints Limited         0           Mahindra And Mahindra Limited         0           Bajaj Finserv Limited         0           Titan Company Limited         0           HCL Technologies Limited         0           NTPC Limited         0           Hindalco Industries Limited         0	0.70
Mahindra And Mahindra Limited         0           Bajaj Finserv Limited         0           Titan Company Limited         0           HCL Technologies Limited         0           NTPC Limited         0           Hindalco Industries Limited         0	0.63
Bajaj Finserv Limited         0           Titan Company Limited         0           HCL Technologies Limited         0           NTPC Limited         0           Hindalco Industries Limited         0	0.61
Titan Company Limited         0           HCL Technologies Limited         0           NTPC Limited         0           Hindalco Industries Limited         0	0.61
HCL Technologies Limited         0           NTPC Limited         0           Hindalco Industries Limited         0	).59
NTPC Limited 0 Hindalco Industries Limited 0	).58 ).57
Hindalco Industries Limited 0	).57
	).45
Tata Steel Limited 0	).45
	).44
•	).43
	).42
Indusind Bank Limited 0	).41
Power Grid Corporation Of India Limited 0	0.40
	).38
	).38
	0.35
•	
	).35
•	).35 ).34
	).35 ).34 ).32
	).35 ).34 ).32 ).31
	0.35 0.34 0.32 0.31 0.30
* *	0.35 0.34 0.32 0.31 0.30 0.29
Oil And Natural Gas Corporation Limited	0.35 0.34 0.32 0.31 0.30 0.29
Cholamandalam Investment And Finance Company	0.35 0.34 0.32 0.31 0.30 0.29 0.28
Cholamandalam Investment And Finance Company	0.35 0.34 0.32 0.31 0.30 0.29

Trent Ltd	0.25
Dabur India Limited	0.25
Apollo HosPItals Enterprise Limited	0.24
SBI Cards And Payments Services Limited	0.24
Ambuja Cements Limited  UPL Limited	0.24
Glaxosmithkline Pharmaceuticals Limited	0.23
Tata Power Company Limited	0.21
Clean Science Technologies Limited	0.21
Wipro Limited	0.20
Divis Laboratories Limited  Westlife Development Limited	0.19 0.17
Zee Entertainment Enterprises Limited	0.17
Sona BLW Precision Forgings Limited	0.17
Bharat Petroleum Corporation Limited	0.16
ICICI Lombard General Insurance Company Limited	0.16
Larsen And Toubro Infotech Ltd	0.16
Siemens Limited	0.15
HDFC Standard Life Insurance Company Limited DLF Limited	0.15 0.15
NHPC Limited	0.15
Ashok Leyland Limited FV 1	0.14
Crompton Greaves Consumer Electricals Limited	0.13
Colgate Palmolive India Limited	0.13
Aarti Industries Limited	0.13
Coforge Limited Engineers India Limited	0.12
Bharat Forge Limited Fv 2	0.12
Supriya Lifescience Limited	0.11
Voltas Limited	0.11
Bajaj Electricals Limited	0.11
Gujarat Gas Company Limited	0.11
MTAR Technologies GAIL (India) Limited	0.11
Godrej Properties Limited	0.09
Marico Limited	0.07
Aarti Pharmalabs Limited	0.02
MMI, Deposits, CBLO & Others	3.85
TREP-01 Dec 2022	2.25
TREP-01 Dec 2022 Cash & Cash Equivalent	
TREP-01 Dec 2022	2.25
TREP-01 Dec 2022 Cash & Cash Equivalent	2.25
TREP-01 Dec 2022 Cash & Cash Equivalent  Magnifier Fund	2.25 1.60
TREP-01 Dec 2022 Cash & Cash Equivalent  Magnifier Fund  Government Securities	2.25 1.60
TREP-01 Dec 2022 Cash & Cash Equivalent  Magnifier Fund  Government Securities 0% STRIPS G0I 2061 (MD 22/08/2023)	2.25 1.60 3.28 1.22
TREP-01 Dec 2022  Cash & Cash Equivalent  Magnifier Fund  Government Securities  0% STRIPS G0I 2061(MD 22/08/2023)  0% STRIPS G0I 2036(MD 07/12/2022)	2.25 1.60 3.28 1.22 0.63
TREP-01 Dec 2022  Cash & Cash Equivalent  Magnifier Fund  Government Securities  0% STRIPS GOI 2061 (MD 22/08/2023)  0% STRIPS GOI 2061 (MD 22/02/2030)  0% STRIPS GOI 2061 (MD 22/08/2024)	2.25 1.60 3.28 1.22 0.63 0.51
TREP-01 Dec 2022  Cash & Cash Equivalent  Magnifier Fund  Government Securities  0% STRIPS GOI 2061 (MD 22/08/2023)  0% STRIPS GOI 2061 (MD 22/02/2030)  0% STRIPS GOI 2061 (MD 22/08/2024)  0% STRIPS GOI 2061 (MD 22/08/2024)  0% STRIPS GOI 2061 (MD 22/08/2026)	2.25 1.60 3.28 1.22 0.63 0.51 0.38 0.33
TREP-01 Dec 2022  Cash & Cash Equivalent  Magnifier Fund  Government Securities  0% STRIPS GOI 2061 (MD 22/08/2023)  0% STRIPS GOI 2061 (MD 22/02/2030)  0% STRIPS GOI 2061 (MD 22/02/2030)  0% STRIPS GOI 2061 (MD 22/08/2024)  0% STRIPS GOI 2061 (MD 22/08/2026)  8.20% GOI Oil SPL Bond 2023 (MD - 10/11/2023)	2.25 1.60 3.28 1.22 0.63 0.51 0.38 0.33
TREP-01 Dec 2022 Cash & Cash Equivalent  Magnifier Fund  Government Securities  0% STRIPS GOI 2061 (MD 22/08/2023)  0% STRIPS GOI 2036 (MD 07/12/2022)  0% STRIPS GOI 2036 (MD 02/02/2030)  0% STRIPS GOI 2061 (MD 22/02/2030)  0% STRIPS GOI 2061 (MD 22/08/2024)  0% STRIPS GOI 2061 (MD 22/08/2026)  8.20% GOI Oil SPL Bond 2023 (MD - 10/11/2023)  0% STRIPS GOI 2061 (MD 22/02/2025)	2.25 1.60 3.28 1.22 0.63 0.51 0.38 0.33 0.19
TREP-01 Dec 2022  Cash & Cash Equivalent  Magnifier Fund  Government Securities  0% STRIPS GOI 2061 (MD 22/08/2023)  0% STRIPS GOI 2036 (MD 07/12/2022)  0% STRIPS GOI 2036 (MD 22/02/2030)  0% STRIPS GOI 2061 (MD 22/02/2030)  0% STRIPS GOI 2061 (MD 22/08/2024)  0% STRIPS GOI 2061 (MD 22/08/2026)  8.20% GOI 0il SPL Bond 2023 (MD - 10/11/2023)  0% STRIPS GOI 2061 (MD 22/02/2025)  Corporate Debt	2.25 1.60 3.28 1.22 0.63 0.51 0.38 0.33 0.19 0.01
TREP-01 Dec 2022  Cash & Cash Equivalent  Magnifier Fund  Government Securities  0% STRIPS GOI 2061 (MD 22/08/2023)  0% STRIPS GOI 2036 (MD 07/12/2022)  0% STRIPS GOI 2051 (MD 22/02/2030)  0% STRIPS GOI 2051 (MD 22/02/2030)  0% STRIPS GOI 2061 (MD 22/08/2024)  0% STRIPS GOI 2061 (MD 22/08/2026)  8.20% GOI 0il SPL Bond 2023 (MD - 10/11/2023)  0% STRIPS GOI 2061 (MD 22/02/2025)  Corporate Debt  7.00% India Infradebt Ltd NCD (MD 12/11/2025)	2.25 1.60 3.28 1.22 0.63 0.51 0.38 0.33 0.19 0.01 5.40 2.09
TREP-01 Dec 2022  Cash & Cash Equivalent  Magnifier Fund  Government Securities  0% STRIPS GOI 2061 (MD 22/08/2023)  0% STRIPS GOI 2036 (MD 07/12/2022)  0% STRIPS GOI 2036 (MD 22/02/2030)  0% STRIPS GOI 2061 (MD 22/02/2030)  0% STRIPS GOI 2061 (MD 22/08/2024)  0% STRIPS GOI 2061 (MD 22/08/2026)  8.20% GOI 0il SPL Bond 2023 (MD - 10/11/2023)  0% STRIPS GOI 2061 (MD 22/02/2025)  Corporate Debt	2.25 1.60 3.28 1.22 0.63 0.51 0.38 0.33 0.19 0.01
TREP-01 Dec 2022 Cash & Cash Equivalent  Magnifier Fund  Government Securities  0% STRIPS GOI 2061 (MD 22/08/2023)  0% STRIPS GOI 2036 (MD 07/12/2022)  0% STRIPS GOI 2036 (MD 07/12/2022)  0% STRIPS GOI 2036 (MD 22/02/2030)  0% STRIPS GOI 2061 (MD 22/08/2024)  0% STRIPS GOI 2061 (MD 22/08/2024)  0% STRIPS GOI 2061 (MD 22/08/2026)  8.20% GOI 0il SPL Bond 2023 (MD - 10/11/2023)  0% STRIPS GOI 2061 (MD 22/02/2025)  Corporate Debt  7.00% India Infradebt Ltd NCD (MD 12/11/2025)  7.79% LIC Housing Finance Ltd NCD (MD 18/10/2024)  7.45% LIC Housing Finance Ltd NCD (MD 10/02/2023)  9.25% Power Grid Corporation NCD (MD 26/12/2022)	2.25 1.60 3.28 1.22 0.63 0.51 0.38 0.33 0.19 0.01 5.40 2.09 1.02 0.85 0.42
TREP-01 Dec 2022  Cash & Cash Equivalent  Magnifier Fund  Government Securities  0% STRIPS GOI 2061 (MD 22/08/2023)  0% STRIPS GOI 2036 (MD 07/12/2022)  0% STRIPS GOI 2036 (MD 07/12/2022)  0% STRIPS GOI 2036 (MD 22/02/2030)  0% STRIPS GOI 2061 (MD 22/08/2024)  0% STRIPS GOI 2061 (MD 22/08/2024)  0% STRIPS GOI 2061 (MD 22/08/2026)  8.20% GOI 0il SPL Bond 2023 (MD - 10/11/2023)  0% STRIPS GOI 2061 (MD 22/02/2025)  Corporate Debt  7.00% India Infradebt Ltd NCD (MD 12/11/2025)  7.79% LIC Housing Finance Ltd NCD (MD 18/10/2024)  7.45% LIC Housing Finance Ltd NCD (MD 10/2/023)  9.25% Power Grid Corporation NCD (MD 26/12/2022)  6.75% India Infradebt Ltd NCD (MD 14/06/2027)	2.25 1.60 3.28 1.22 0.63 0.51 0.38 0.33 0.19 0.01 5.40 2.09 1.02 0.85
TREP-01 Dec 2022  Cash & Cash Equivalent  Magnifier Fund  Government Securities  0% STRIPS GOI 2061 (MD 22/08/2023)  0% STRIPS GOI 2061 (MD 22/08/2023)  0% STRIPS GOI 2061 (MD 22/02/2030)  0% STRIPS GOI 2061 (MD 22/08/2024)  0% STRIPS GOI 2061 (MD 22/08/2024)  0% STRIPS GOI 2061 (MD 22/08/2024)  0% STRIPS GOI 2061 (MD 22/08/2026)  8.20% GOI 0il SPL Bond 2023 (MD - 10/11/2023)  0% STRIPS GOI 2061 (MD 22/02/2025)  Corporate Debt  7.00% India Infradebt Ltd NCD (MD 12/11/2025)  7.79% LIC Housing Finance Ltd NCD (MD 18/10/2024)  7.45% LIC Housing Finance Ltd NCD (MD 10/02/2023)  9.25% Power Grid Corporation NCD (MD 26/12/2022)  6.75% India Infradebt Ltd NCD (MD 14/06/2027)  6.80% Hindustan Petroleum Corp Ltd NCD (MD 15/12/2022)	2.25 1.60 3.28 1.22 0.63 0.51 0.38 0.33 0.19 0.01 5.40 2.09 1.02 0.85 0.42
### TREP-01 Dec 2022  Cash & Cash Equivalent    Magnifier Fund	2.25 1.60 3.28 1.22 0.63 0.51 0.38 0.33 0.19 0.01 5.40 2.09 1.02 0.85 0.42
TREP-01 Dec 2022  Cash & Cash Equivalent  Magnifier Fund  Government Securities  0% STRIPS GOI 2061 (MD 22/08/2023)  0% STRIPS GOI 2061 (MD 22/08/2023)  0% STRIPS GOI 2061 (MD 22/02/2030)  0% STRIPS GOI 2061 (MD 22/08/2024)  0% STRIPS GOI 2061 (MD 22/08/2024)  0% STRIPS GOI 2061 (MD 22/08/2024)  0% STRIPS GOI 2061 (MD 22/08/2026)  8.20% GOI 0il SPL Bond 2023 (MD - 10/11/2023)  0% STRIPS GOI 2061 (MD 22/02/2025)  Corporate Debt  7.00% India Infradebt Ltd NCD (MD 12/11/2025)  7.79% LIC Housing Finance Ltd NCD (MD 18/10/2024)  7.45% LIC Housing Finance Ltd NCD (MD 10/02/2023)  9.25% Power Grid Corporation NCD (MD 26/12/2022)  6.75% India Infradebt Ltd NCD (MD 14/06/2027)  6.80% Hindustan Petroleum Corp Ltd NCD (MD 15/12/2022)	2.25 1.60 3.28 1.22 0.63 0.51 0.38 0.33 0.19 0.01 5.40 2.09 1.02 0.85 0.42 0.41
TREP-01 Dec 2022  Cash & Cash Equivalent  Magnifier Fund  Government Securities  0% STRIPS GOI 2061 (MD 22/08/2023)  0% STRIPS GOI 2036 (MD 07/12/2022)  0% STRIPS GOI 2036 (MD 07/12/2022)  0% STRIPS GOI 2051 (MD 22/02/2030)  0% STRIPS GOI 2061 (MD 22/08/2024)  0% STRIPS GOI 2061 (MD 22/08/2024)  0% STRIPS GOI 2061 (MD 22/08/2026)  8.20% GOI 0il SPL Bond 2023 (MD - 10/11/2023)  0% STRIPS GOI 2061 (MD 22/02/2025)  Corporate Debt  7.00% India Infradebt Ltd NCD (MD 12/11/2025)  7.79% LIC Housing Finance Ltd NCD (MD 18/10/2024)  7.45% LIC Housing Finance Ltd NCD (MD 10/2/2023)  9.25% Power Grid Corporation NCD (MD 26/12/2022)  6.75% India Infradebt Ltd NCD (MD 14/06/2027)  6.80% Hindustan Petroleum Corp Ltd NCD (MD 15/12/2022)  7.09% Rural Electrification Corpn. Ltd. NCD (MD 13/12/2022)	2.25 1.60 3.28 1.22 0.63 0.51 0.38 0.33 0.19 0.01 5.40 2.09 1.02 0.85 0.42 0.41
TREP-01 Dec 2022  Cash & Cash Equivalent  Magnifier Fund  Government Securities  0% STRIPS GOI 2061 (MD 22/08/2023)  0% STRIPS GOI 2061 (MD 22/08/2023)  0% STRIPS GOI 2061 (MD 22/02/2030)  0% STRIPS GOI 2061 (MD 22/02/2030)  0% STRIPS GOI 2061 (MD 22/08/2024)  0% STRIPS GOI 2061 (MD 22/08/2024)  0% STRIPS GOI 2061 (MD 22/08/2026)  8.20% GOI 0il SPL Bond 2023 (MD - 10/11/2023)  0% STRIPS GOI 2061 (MD 22/02/2025)  Corporate Debt  7.00% India Infradebt Ltd NCD (MD 12/11/2025)  7.79% LIC Housing Finance Ltd NCD (MD 18/10/2024)  7.45% LIC Housing Finance Ltd NCD (MD 18/10/2024)  9.25% Power Grid Corporation NCD (MD 26/12/2022)  6.75% India Infradebt Ltd NCD (MD 14/06/2027)  6.80% Hindustan Petroleum Corp Ltd NCD (MD 15/12/2022)  7.09% Rural Electrification Corpn. Ltd. NCD (MD 13/12/2022)  5.69% Rec Limited NCD (MD 30/09/2023)  Equity  Reliance Industries Limited	2.25 1.60 3.28 1.22 0.63 0.51 0.38 0.33 0.19 0.01 5.40 2.09 1.02 0.85 0.42 0.41 0.23 0.21 0.17 79.06 8.72
TREP-01 Dec 2022  Cash & Cash Equivalent  Magnifier Fund  Government Securities  0% STRIPS GOI 2061 (MD 22/08/2023)  0% STRIPS GOI 2036 (MD 07/12/2022)  0% STRIPS GOI 2036 (MD 07/12/2022)  0% STRIPS GOI 2036 (MD 22/02/2030)  0% STRIPS GOI 2061 (MD 22/08/2024)  0% STRIPS GOI 2061 (MD 22/08/2024)  0% STRIPS GOI 2061 (MD 22/08/2026)  8.20% GOI 0il SPL Bond 2023 (MD - 10/11/2023)  0% STRIPS GOI 2061 (MD 22/02/2025)  Corporate Debt  7.00% India Infradebt Ltd NCD (MD 12/11/2025)  7.79% LIC Housing Finance Ltd NCD (MD 18/10/2024)  7.45% LIC Housing Finance Ltd NCD (MD 18/10/2022)  9.25% Power Grid Corporation NCD (MD 26/12/2022)  6.75% India Infradebt Ltd NCD (MD 14/06/2027)  6.80% Hindustan Petroleum Corp Ltd NCD (MD 15/12/2022)  7.09% Rurat Electrification Corpn. Ltd. NCD (MD 13/12/2022)  5.69% Rec Limited NCD (MD 30/09/2023)  Equity  Reliance Industries Limited  Infosys Limited	2.25 1.60 3.28 1.22 0.63 0.51 0.38 0.33 0.19 0.01 5.40 2.09 1.02 0.85 0.42 0.41 0.23 0.21 0.17 79.06 8.72 6.07
TREP-01 Dec 2022  Cash & Cash Equivalent  Magnifier Fund  Government Securities  0% STRIPS G0I 2061 (MD 22/08/2023)  0% STRIPS G0I 2036 (MD 07/12/2022)  0% STRIPS G0I 2036 (MD 07/12/2022)  0% STRIPS G0I 2051 (MD 22/02/2030)  0% STRIPS G0I 2061 (MD 22/08/2024)  0% STRIPS G0I 2061 (MD 22/08/2024)  0% STRIPS G0I 2061 (MD 22/08/2026)  8.20% G0I 0il SPL Bond 2023 (MD - 10/11/2023)  0% STRIPS G0I 2061 (MD 22/02/2025)  Corporate Debt  7.00% India Infradebt Ltd NCD (MD 12/11/2025)  7.79% LIC Housing Finance Ltd NCD (MD 18/10/2024)  7.45% LIC Housing Finance Ltd NCD (MD 18/10/2024)  7.45% LIC Housing Finance Ltd NCD (MD 18/10/2024)  6.75% India Infradebt Ltd NCD (MD 14/06/2027)  6.80% Hindustan Petroleum Corp Ltd NCD (MD 15/12/2022)  7.09% Rural Electrification Corpn. Ltd. NCD (MD 13/12/2022)  5.69% Rec Limited NCD (MD 30/09/2023)  Equity  Reliance Industries Limited  Infosys Limited  HDFC Bank Limited	2.25 1.60 3.28 1.22 0.63 0.51 0.38 0.33 0.19 0.01 5.40 2.09 1.02 0.85 0.41 0.23 0.21 0.17 79.06 8.72 6.07 5.03
TREP-01 Dec 2022 Cash & Cash Equivalent  Magnifier Fund  Government Securities  0% STRIPS GOI 2061 (MD 22/08/2023)  0% STRIPS GOI 2061 (MD 22/08/2023)  0% STRIPS GOI 2061 (MD 22/02/2030)  0% STRIPS GOI 2061 (MD 22/02/2030)  0% STRIPS GOI 2061 (MD 22/08/2024)  0% STRIPS GOI 2061 (MD 22/08/2024)  0% STRIPS GOI 2061 (MD 22/08/2026)  8.20% GOI 0il SPL Bond 2023 (MD - 10/11/2023)  0% STRIPS GOI 2061 (MD 22/02/2025)  Corporate Debt  7.00% India Infradebt Ltd NCD (MD 12/11/2025)  7.79% LIC Housing Finance Ltd NCD (MD 18/10/2024)  7.45% LIC Housing Finance Ltd NCD (MD 18/10/2024)  7.45% LIC Housing Finance Ltd NCD (MD 10/20/2023)  6.75% India Infradebt Ltd NCD (MD 14/06/2027)  6.80% Hindustan Petroleum Corp Ltd NCD (MD 15/12/2022)  7.09% Rural Electrification Corpn. Ltd. NCD (MD 13/12/2022)  5.69% Rec Limited NCD (MD 30/09/2023)  Equity  Reliance Industries Limited Infosys Limited IDFC Bank Limited ICICI Bank Limited	2.25 1.60 3.28 1.22 0.63 0.51 0.38 0.33 0.19 0.01 5.40 2.09 1.02 0.85 0.42 0.41 0.23 0.21 0.17 79.06 8.72 6.07
TREP-01 Dec 2022  Cash & Cash Equivalent  Magnifier Fund  Government Securities  0% STRIPS G0I 2061 (MD 22/08/2023)  0% STRIPS G0I 2036 (MD 07/12/2022)  0% STRIPS G0I 2036 (MD 07/12/2022)  0% STRIPS G0I 2051 (MD 22/02/2030)  0% STRIPS G0I 2061 (MD 22/08/2024)  0% STRIPS G0I 2061 (MD 22/08/2024)  0% STRIPS G0I 2061 (MD 22/08/2026)  8.20% G0I 0il SPL Bond 2023 (MD - 10/11/2023)  0% STRIPS G0I 2061 (MD 22/02/2025)  Corporate Debt  7.00% India Infradebt Ltd NCD (MD 12/11/2025)  7.79% LIC Housing Finance Ltd NCD (MD 18/10/2024)  7.45% LIC Housing Finance Ltd NCD (MD 18/10/2024)  7.45% LIC Housing Finance Ltd NCD (MD 18/10/2024)  6.75% India Infradebt Ltd NCD (MD 14/06/2027)  6.80% Hindustan Petroleum Corp Ltd NCD (MD 15/12/2022)  7.09% Rural Electrification Corpn. Ltd. NCD (MD 13/12/2022)  5.69% Rec Limited NCD (MD 30/09/2023)  Equity  Reliance Industries Limited  Infosys Limited  HDFC Bank Limited	2.25 1.60 3.28 1.22 0.63 0.51 0.38 0.33 0.19 0.01 5.40 2.09 1.02 0.85 0.42 0.41 0.23 0.21 0.17 79.06 8.72 6.07 5.03 4.69
### TREP-01 Dec 2022    Cash & Cash Equivalent	2.25 1.60 3.28 1.22 0.63 0.51 0.38 0.33 0.19 0.01 5.40 2.09 1.02 0.85 0.42 0.41 0.23 0.21 0.17 79.06 8.72 6.07 5.09 4.43 3.23 2.57
### TREP-01 Dec 2022    Cash & Cash Equivalent	2.25 1.60 3.28 1.22 0.63 0.51 0.38 0.33 0.19 0.01 5.40 2.09 1.02 0.85 0.42 0.41 0.23 0.21 0.17 79.06 8.72 6.07 5.03 4.69 4.43 3.23 2.57 2.33
### TREP-01 Dec 2022    Cash & Cash Equivalent	2.25 1.60  3.28 1.22 0.63 0.51 0.38 0.33 0.19 0.01  5.40 2.09 1.02 0.85 0.42 0.41 0.23 0.21 0.17  79.06 8.72 6.07 5.03 4.69 4.43 3.23 2.57 2.33 2.31
### TREP-01 Dec 2022    Cash & Cash Equivalent	2.25 1.60  3.28 1.22 0.63 0.51 0.38 0.33 0.19 0.01  5.40 2.09 1.02 0.85 0.42 0.41 0.23 0.21 0.17  79.06 8.72 6.07 5.03 4.69 4.43 3.23 2.57 2.33

Bharti Airtel Limited	
Dilaiti Alitet Lilliteu	1.63
Bajaj Finance Limited	1.62
Axis Bank Limited	1.53
Asian Paints Limited	1.28
Maruti Suzuki India Limited	1.21
HCL Technologies Limited	1.11
Mahindra And Mahindra Limited	1.07
NTPC Limited	1.00
Tata Steel Limited	0.96
Sun Pharmaceuticals Industries Limited	0.95
Power Grid Corporation Of India Limited	0.93
Titan Company Limited	0.91
Hindalco Industries Limited	0.82
Ultratech Cement Limited	0.78
Dalmia Bharat Limited	0.77
Tata Motors Limited	0.72
Bajaj Finserv Limited	0.70
Nestle India Limited	0.68
Eicher Motors Limited	0.63
Tech Mahindra Limited	0.60
Cipla Limited FV 2	0.59
HDFC Standard Life Insurance Company Limited	0.59
Wipro Limited	0.57
Apollo Tyres Limited	0.55
Archean Chemicals Limited	0.54
UPL Limited	0.54
SBI Life Insurance Company Limited	0.53
Tata Power Company Limited	0.49
NHPC Limited	0.48
Ambuja Cements Limited	0.48
Glaxosmithkline Pharmaceuticals Limited	0.48
Dr Reddy Laboratories	0.47
Bajaj Auto Limited	0.46
Bharat Electronics Limited	0.43
Tata Consumer Products Ltd	0.43
Max Financial Services Limited	0.42
Ashok Leyland Limited FV 1	0.42
Dabur India Limited	0.41
Apollo HosPItals Enterprise Limited	0.39
	0.33
Crompton Greaves Consumer Electricals Limited	0.39
Crompton Greaves Consumer Electricals Limited	0.39
Crompton Greaves Consumer Electricals Limited Zee Entertainment Enterprises Limited GE Power India Limited	0.39 0.36 0.36
Crompton Greaves Consumer Electricals Limited Zee Entertainment Enterprises Limited GE Power India Limited Honeywell Automation India Ltd	0.39 0.36 0.36 0.35
Crompton Greaves Consumer Electricals Limited Zee Entertainment Enterprises Limited GE Power India Limited Honeywell Automation India Ltd Supriya Lifescience Limited	0.39 0.36 0.36 0.35 0.35
Crompton Greaves Consumer Electricals Limited Zee Entertainment Enterprises Limited GE Power India Limited Honeywell Automation India Ltd Supriya Lifescience Limited Indian Oil Corporation Limited	0.39 0.36 0.36 0.35 0.35 0.35
Crompton Greaves Consumer Electricals Limited Zee Entertainment Enterprises Limited GE Power India Limited Honeywell Automation India Ltd Supriya Lifescience Limited Indian Oil Corporation Limited Divis Laboratories Limited	0.39 0.36 0.36 0.35 0.35 0.33
Crompton Greaves Consumer Electricals Limited Zee Entertainment Enterprises Limited GE Power India Limited Honeywell Automation India Ltd Supriya Lifescience Limited Indian Oil Corporation Limited Divis Laboratories Limited Westlife Development Limited	0.39 0.36 0.36 0.35 0.35 0.33 0.33
Crompton Greaves Consumer Electricals Limited Zee Entertainment Enterprises Limited GE Power India Limited Honeywell Automation India Ltd Supriya Lifescience Limited Indian Oil Corporation Limited Divis Laboratories Limited	0.39 0.36 0.36 0.35 0.35 0.33
Crompton Greaves Consumer Electricals Limited Zee Entertainment Enterprises Limited GE Power India Limited Honeywell Automation India Ltd Supriya Lifescience Limited Indian Oil Corporation Limited Divis Laboratories Limited Westlife Development Limited	0.39 0.36 0.36 0.35 0.35 0.33 0.33
Crompton Greaves Consumer Electricals Limited Zee Entertainment Enterprises Limited GE Power India Limited Honeywell Automation India Ltd Supriya Lifescience Limited Indian Oil Corporation Limited Divis Laboratories Limited Westlife Development Limited Barbeque Nation HosPitality Ltd	0.39 0.36 0.36 0.35 0.35 0.33 0.33 0.31
Crompton Greaves Consumer Electricals Limited Zee Entertainment Enterprises Limited GE Power India Limited Honeywell Automation India Ltd Supriya Lifescience Limited Indian Oil Corporation Limited Divis Laboratories Limited Westlife Development Limited Barbeque Nation HosPltality Ltd Coal India Limited Oil And Natural Gas Corporation Limited	0.39 0.36 0.35 0.35 0.33 0.33 0.31 0.31 0.30 0.29
Crompton Greaves Consumer Electricals Limited Zee Entertainment Enterprises Limited GE Power India Limited Honeywell Automation India Ltd Supriya Lifescience Limited Indian Oil Corporation Limited Divis Laboratories Limited Westlife Development Limited Barbeque Nation HosPltality Ltd Coal India Limited Oil And Natural Gas Corporation Limited Sona BLW Precision Forgings Limited	0.39 0.36 0.36 0.35 0.35 0.33 0.33 0.31 0.31 0.30 0.29
Crompton Greaves Consumer Electricals Limited Zee Entertainment Enterprises Limited GE Power India Limited Honeywell Automation India Ltd Supriya Lifescience Limited Indian Oil Corporation Limited Divis Laboratories Limited Westlife Development Limited Barbeque Nation HosPItality Ltd Coal India Limited Oil And Natural Gas Corporation Limited Sona BLW Precision Forgings Limited Bajaj Electricals Limited	0.39 0.36 0.36 0.35 0.35 0.33 0.31 0.31 0.30 0.29 0.29
Crompton Greaves Consumer Electricals Limited Zee Entertainment Enterprises Limited GE Power India Limited Honeywell Automation India Ltd Supriya Lifescience Limited Indian Oil Corporation Limited Divis Laboratories Limited Westlife Development Limited Barbeque Nation HosPItality Ltd Coal India Limited Oil And Natural Gas Corporation Limited Sona BLW Precision Forgings Limited Bajaj Electricals Limited Syrma Sgs Technology Limited	0.39 0.36 0.35 0.35 0.35 0.33 0.31 0.30 0.29 0.29 0.28
Crompton Greaves Consumer Electricals Limited Zee Entertainment Enterprises Limited GE Power India Limited Honeywell Automation India Ltd Supriya Lifescience Limited Indian Oil Corporation Limited Divis Laboratories Limited Westlife Development Limited Barbeque Nation HosPItality Ltd Coal India Limited Oil And Natural Gas Corporation Limited Sona BLW Precision Forgings Limited Bajaj Electricals Limited Syrma Sgs Technology Limited DLF Limited	0.39 0.36 0.35 0.35 0.35 0.33 0.31 0.30 0.29 0.29 0.28 0.28
Crompton Greaves Consumer Electricals Limited Zee Entertainment Enterprises Limited GE Power India Limited Honeywell Automation India Ltd Supriya Lifescience Limited Indian Oil Corporation Limited Divis Laboratories Limited Westlife Development Limited Barbeque Nation HosPitality Ltd Coal India Limited Oil And Natural Gas Corporation Limited Sona BLW Precision Forgings Limited Bajaj Electricals Limited Syrma Sgs Technology Limited DLF Limited Cholamandalam Investment And Finance Company Ltd	0.39 0.36 0.35 0.35 0.33 0.31 0.30 0.29 0.29 0.28 0.28 0.27 0.25
Crompton Greaves Consumer Electricals Limited Zee Entertainment Enterprises Limited GE Power India Limited Honeywell Automation India Ltd Supriya Lifescience Limited Indian Oil Corporation Limited Divis Laboratories Limited Westlife Development Limited Barbeque Nation HosPItality Ltd Coal India Limited Oil And Natural Gas Corporation Limited Sona BLW Precision Forgings Limited Bajaj Electricals Limited Syrma Sgs Technology Limited DLF Limited	0.39 0.36 0.35 0.35 0.35 0.33 0.31 0.30 0.29 0.29 0.28 0.28
Crompton Greaves Consumer Electricals Limited Zee Entertainment Enterprises Limited GE Power India Limited Honeywell Automation India Ltd Supriya Lifescience Limited Indian Oil Corporation Limited Divis Laboratories Limited Westlife Development Limited Barbeque Nation HosPitality Ltd Coal India Limited Oil And Natural Gas Corporation Limited Sona BLW Precision Forgings Limited Bajaj Electricals Limited Syrma Sgs Technology Limited DLF Limited Cholamandalam Investment And Finance Company Ltd	0.39 0.36 0.35 0.35 0.33 0.31 0.30 0.29 0.29 0.28 0.28 0.27 0.25
Crompton Greaves Consumer Electricals Limited Zee Entertainment Enterprises Limited GE Power India Limited Honeywell Automation India Ltd Supriya Lifescience Limited Indian Oil Corporation Limited Divis Laboratories Limited Westlife Development Limited Barbeque Nation HosPItality Ltd Coal India Limited Oil And Natural Gas Corporation Limited Sona BLW Precision Forgings Limited Bajaj Electricals Limited Syrma Sgs Technology Limited DLF Limited Cholamandalam Investment And Finance Company Ltd Mtar Technologies	0.39 0.36 0.35 0.35 0.33 0.31 0.31 0.30 0.29 0.29 0.29 0.28 0.28 0.27 0.25 0.24
Crompton Greaves Consumer Electricals Limited Zee Entertainment Enterprises Limited GE Power India Limited Honeywell Automation India Ltd Supriya Lifescience Limited Indian Oil Corporation Limited Divis Laboratories Limited Westlife Development Limited Barbeque Nation HosPltality Ltd Coal India Limited Oil And Natural Gas Corporation Limited Sona BLW Precision Forgings Limited Bajaj Electricals Limited Syrma Sgs Technology Limited DLF Limited Cholamandalam Investment And Finance Company Ltd Mtar Technologies Godrej Consumer Products Limited Bharat Forge Limited FV 2	0.39 0.36 0.35 0.35 0.35 0.33 0.31 0.30 0.29 0.29 0.28 0.28 0.27 0.25 0.24 0.24
Crompton Greaves Consumer Electricals Limited Zee Entertainment Enterprises Limited GE Power India Limited Honeywell Automation India Ltd Supriya Lifescience Limited Indian Oil Corporation Limited Divis Laboratories Limited Westlife Development Limited Barbeque Nation HosPItality Ltd Coal India Limited Oil And Natural Gas Corporation Limited Sona BLW Precision Forgings Limited Bajaj Electricals Limited Syrma Sgs Technology Limited DLF Limited Cholamandalam Investment And Finance Company Ltd Mtar Technologies Godrej Consumer Products Limited Bharat Forge Limited FV 2 Shoppers Stop Limited	0.39 0.36 0.35 0.35 0.35 0.33 0.31 0.30 0.29 0.28 0.28 0.27 0.25 0.24 0.24 0.24
Crompton Greaves Consumer Electricals Limited Zee Entertainment Enterprises Limited GE Power India Limited Honeywell Automation India Ltd Supriya Lifescience Limited Indian Oil Corporation Limited Divis Laboratories Limited Westlife Development Limited Barbeque Nation HosPItality Ltd Coal India Limited Oil And Natural Gas Corporation Limited Sona BLW Precision Forgings Limited Bajaj Electricals Limited Syrma Sgs Technology Limited DLF Limited Cholamandalam Investment And Finance Company Ltd Mtar Technologies Godrej Consumer Products Limited Bharat Forge Limited FV 2 Shoppers Stop Limited GAIL (India) Limited	0.39 0.36 0.35 0.35 0.33 0.31 0.31 0.30 0.29 0.28 0.27 0.25 0.24 0.24 0.24 0.23 0.32
Crompton Greaves Consumer Electricals Limited Zee Entertainment Enterprises Limited GE Power India Limited Honeywell Automation India Ltd Supriya Lifescience Limited Indian Oil Corporation Limited Divis Laboratories Limited Westlife Development Limited Barbeque Nation HosPItality Ltd Coal India Limited Oil And Natural Gas Corporation Limited Sona BLW Precision Forgings Limited Bajaj Electricals Limited Syrma Sgs Technology Limited DLF Limited Cholamandalam Investment And Finance Company Ltd Mtar Technologies Godrej Consumer Products Limited Bharat Forge Limited FV 2 Shoppers Stop Limited GAIL (India) Limited Trent Ltd	0.39 0.36 0.36 0.35 0.35 0.33 0.31 0.30 0.29 0.28 0.28 0.27 0.25 0.24 0.24 0.24 0.24 0.23 0.22
Crompton Greaves Consumer Electricals Limited Zee Entertainment Enterprises Limited GE Power India Limited Honeywell Automation India Ltd Supriya Lifescience Limited Indian Oil Corporation Limited Divis Laboratories Limited Westlife Development Limited Barbeque Nation HosPItality Ltd Coal India Limited Oil And Natural Gas Corporation Limited Sona BLW Precision Forgings Limited Syrma Sgs Technology Limited DLF Limited Cholamandalam Investment And Finance Company Ltd Mtar Technologies Godrej Consumer Products Limited Bharat Forge Limited FV 2 Shoppers Stop Limited GALL (India) Limited Trent Ltd Mahindra Logistics Limited	0.39 0.36 0.36 0.35 0.35 0.33 0.31 0.31 0.30 0.29 0.29 0.28 0.27 0.25 0.24 0.24 0.24 0.24 0.23 0.22 0.22
Crompton Greaves Consumer Electricals Limited Zee Entertainment Enterprises Limited GE Power India Limited Honeywell Automation India Ltd Supriya Lifescience Limited Indian Oil Corporation Limited Divis Laboratories Limited Westlife Development Limited Barbeque Nation HosPItality Ltd Coal India Limited Oil And Natural Gas Corporation Limited Sona BLW Precision Forgings Limited Bajaj Electricals Limited Syrma Sgs Technology Limited DLF Limited Cholamandalam Investment And Finance Company Ltd Mtar Technologies Godrej Consumer Products Limited Bharat Forge Limited FV 2 Shoppers Stop Limited GAIL (India) Limited Trent Ltd	0.39 0.36 0.36 0.35 0.35 0.33 0.31 0.30 0.29 0.28 0.28 0.27 0.25 0.24 0.24 0.24 0.24 0.23 0.22
Crompton Greaves Consumer Electricals Limited Zee Entertainment Enterprises Limited GE Power India Limited Honeywell Automation India Ltd Supriya Lifescience Limited Indian Oil Corporation Limited Divis Laboratories Limited Westlife Development Limited Barbeque Nation HosPItality Ltd Coal India Limited Oil And Natural Gas Corporation Limited Sona BLW Precision Forgings Limited Baja Electricals Limited Syrma Sgs Technology Limited DLF Limited Cholamandalam Investment And Finance Company Ltd Mtar Technologies Godrej Consumer Products Limited Bharat Forge Limited FV 2 Shoppers Stop Limited GAIL (India) Limited Trent Ltd Mahindra Logistics Limited Indian Hotels Co. Limited	0.39 0.36 0.36 0.35 0.35 0.33 0.31 0.31 0.30 0.29 0.28 0.28 0.27 0.25 0.24 0.24 0.24 0.24 0.23 0.22 0.21 0.19
Crompton Greaves Consumer Electricals Limited Zee Entertainment Enterprises Limited GE Power India Limited Honeywell Automation India Ltd Supriya Lifescience Limited Indian Oil Corporation Limited Divis Laboratories Limited Divis Laboratories Limited Westlife Development Limited Barbeque Nation HosPItality Ltd Coal India Limited Oil And Natural Gas Corporation Limited Sona BLW Precision Forgings Limited Bajaj Electricals Limited Syrma Sgs Technology Limited DLF Limited Cholamandalam Investment And Finance Company Ltd Mtar Technologies Godrej Consumer Products Limited Bharat Forge Limited FV 2 Shoppers Stop Limited GAIL (India) Limited Trent Ltd Mahindra Logistics Limited Indian Hotels Co. Limited MMI, Deposits, CBLO & Others	0.39 0.36 0.36 0.35 0.35 0.33 0.31 0.31 0.30 0.29 0.28 0.28 0.27 0.25 0.24 0.24 0.23 0.22 0.21 0.19
Crompton Greaves Consumer Electricals Limited Zee Entertainment Enterprises Limited GE Power India Limited Honeywell Automation India Ltd Supriya Lifescience Limited Indian Oil Corporation Limited Divis Laboratories Limited Westlife Development Limited Barbeque Nation HosPItality Ltd Coal India Limited Oil And Natural Gas Corporation Limited Sona BLW Precision Forgings Limited Bajaj Electricals Limited Syrma Sgs Technology Limited DLF Limited Cholamandalam Investment And Finance Company Ltd Mtar Technologies Godrej Consumer Products Limited Bharat Forge Limited FV 2 Shoppers Stop Limited GAIL (India) Limited Trent Ltd Mahindra Logistics Limited Indian Hotels Co. Limited  MMI, Deposits, CBLO & Others ICICI Prudential Bank ETF	0.39 0.36 0.36 0.35 0.35 0.33 0.31 0.30 0.29 0.29 0.28 0.28 0.27 0.25 0.24 0.24 0.24 0.23 0.22 0.21 0.19
Crompton Greaves Consumer Electricals Limited Zee Entertainment Enterprises Limited GE Power India Limited Honeywell Automation India Ltd Supriya Lifescience Limited Indian Oil Corporation Limited Divis Laboratories Limited Westlife Development Limited Barbeque Nation HosPitality Ltd Coal India Limited Oil And Natural Gas Corporation Limited Sona BLW Precision Forgings Limited Syrma Sgs Technology Limited UF Limited Cholamandalam Investment And Finance Company Ltd Mar Technologies Godrej Consumer Products Limited Bharat Forge Limited FV 2 Shoppers Stop Limited GALL (India) Limited Trent Ltd Mahindra Logistics Limited Indian Hotels Co. Limited  MMI, Deposits, CBLO & Others ICICI Prudential Bank ETF TREP-01 Dec 2022	0.39 0.36 0.36 0.35 0.35 0.33 0.31 0.30 0.29 0.29 0.28 0.27 0.25 0.24 0.24 0.24 0.24 0.22 0.21 0.19  12.27 3.49 3.15
Crompton Greaves Consumer Electricals Limited Zee Entertainment Enterprises Limited GE Power India Limited Honeywell Automation India Ltd Supriya Lifescience Limited Indian Oil Corporation Limited Divis Laboratories Limited Westlife Development Limited Barbeque Nation HosPItality Ltd Coal India Limited Oil And Natural Gas Corporation Limited Sona BLW Precision Forgings Limited Bajaj Electricals Limited Syrma Sgs Technology Limited DLF Limited Cholamandalam Investment And Finance Company Ltd Mtar Technologies Godrej Consumer Products Limited Bharat Forge Limited FV 2 Shoppers Stop Limited GAIL (India) Limited Trent Ltd Mahindra Logistics Limited Indian Hotels Co. Limited  MMI, Deposits, CBLO & Others ICICI Prudential Bank ETF	0.39 0.36 0.36 0.35 0.35 0.33 0.31 0.30 0.29 0.29 0.28 0.28 0.27 0.25 0.24 0.24 0.24 0.23 0.22 0.21 0.19
Crompton Greaves Consumer Electricals Limited Zee Entertainment Enterprises Limited GE Power India Limited Honeywell Automation India Ltd Supriya Lifescience Limited Indian Oil Corporation Limited Divis Laboratories Limited Westlife Development Limited Barbeque Nation HosPitality Ltd Coal India Limited Oil And Natural Gas Corporation Limited Sona BLW Precision Forgings Limited Syrma Sgs Technology Limited UF Limited Cholamandalam Investment And Finance Company Ltd Mar Technologies Godrej Consumer Products Limited Bharat Forge Limited FV 2 Shoppers Stop Limited GALL (India) Limited Trent Ltd Mahindra Logistics Limited Indian Hotels Co. Limited  MMI, Deposits, CBLO & Others ICICI Prudential Bank ETF TREP-01 Dec 2022	0.39 0.36 0.36 0.35 0.35 0.33 0.31 0.30 0.29 0.29 0.28 0.27 0.25 0.24 0.24 0.24 0.24 0.22 0.21 0.19  12.27 3.49 3.15
Crompton Greaves Consumer Electricals Limited Zee Entertainment Enterprises Limited GE Power India Limited Honeywell Automation India Ltd Supriya Lifescience Limited Indian Oil Corporation Limited Divis Laboratories Limited Westlife Development Limited Barbeque Nation HosPItality Ltd Coal India Limited Oil And Natural Gas Corporation Limited Sona BLW Precision Forgings Limited Bajaj Electricals Limited Syrma Sgs Technology Limited DLF Limited Cholamandalam Investment And Finance Company Ltd Mtar Technologies Godrej Consumer Products Limited Bharat Forge Limited FV 2 Shoppers Stop Limited GAIL (India) Limited Trent Ltd Mahindra Logistics Limited Indian Hotels Co. Limited  MMI, Deposits, CBLO & Others ICICI Prudential Bank ETF TREP-01 Dec 2022 SBI-ETF Nifty Bank NABARD CD (MD 17/02/2023)	0.39 0.36 0.36 0.35 0.33 0.31 0.31 0.30 0.29 0.29 0.28 0.28 0.27 0.25 0.24 0.24 0.24 0.23 0.22 0.21 0.19  12.27 3.49 3.15 2.86
Crompton Greaves Consumer Electricals Limited Zee Entertainment Enterprises Limited GE Power India Limited Honeywell Automation India Ltd Supriya Lifescience Limited Indian Oil Corporation Limited Divis Laboratories Limited Westlife Development Limited Barbeque Nation HosPItality Ltd Coal India Limited Oil And Natural Gas Corporation Limited Sona BLW Precision Forgings Limited Bajaj Electricals Limited Syrma Sgs Technology Limited DLF Limited Cholamandalam Investment And Finance Company Ltd Mtar Technologies Godrej Consumer Products Limited Bharat Forge Limited FV 2 Shoppers Stop Limited GAIL (India) Limited Trent Ltd Mahindra Logistics Limited Indian Hotels Co. Limited  MMI, Deposits, CBLO & Others ICICI Prudential Bank ETF TREP-01 Dec 2022 SBI-ETF Nifty Bank NABARD CD (MD 17/02/2023) Aditya Birla Sun Life Banking ETF	0.39 0.36 0.36 0.35 0.35 0.33 0.31 0.31 0.30 0.29 0.28 0.27 0.25 0.24 0.24 0.23 0.22 0.21 0.19 12.27 3.49 3.15 2.86 0.42 0.33
Crompton Greaves Consumer Electricals Limited Zee Entertainment Enterprises Limited GE Power India Limited Honeywell Automation India Ltd Supriya Lifescience Limited Indian Oil Corporation Limited Divis Laboratories Limited Westlife Development Limited Barbeque Nation HosPItality Ltd Coal India Limited Oil And Natural Gas Corporation Limited Sona BLW Precision Forgings Limited Bajaj Electricals Limited Syrma Sgs Technology Limited DLF Limited Cholamandalam Investment And Finance Company Ltd Mtar Technologies Godrej Consumer Products Limited Bharat Forge Limited FV 2 Shoppers Stop Limited GAIL (India) Limited Trent Ltd Mahindra Logistics Limited Indian Hotels Co. Limited  MMI, Deposits, CBLO & Others ICICI Prudential Bank ETF TREP-01 Dec 2022 SBI-ETF Nifty Bank NABARD CD (MD 17/02/2023)	0.39 0.36 0.36 0.35 0.35 0.33 0.31 0.31 0.30 0.29 0.28 0.27 0.25 0.24 0.24 0.24 0.23 0.22 0.21 0.19 12.27 3.49 3.15 2.86 0.42
Crompton Greaves Consumer Electricals Limited Zee Entertainment Enterprises Limited GE Power India Limited Honeywell Automation India Ltd Supriya Lifescience Limited Indian Oil Corporation Limited Divis Laboratories Limited Westlife Development Limited Barbeque Nation HosPItality Ltd Coal India Limited Oil And Natural Gas Corporation Limited Sona BLW Precision Forgings Limited Bajaj Electricals Limited Syrma Sgs Technology Limited DLF Limited Cholamandalam Investment And Finance Company Ltd Mtar Technologies Godrej Consumer Products Limited Bharat Forge Limited FV 2 Shoppers Stop Limited GAIL (India) Limited Trent Ltd Mahindra Logistics Limited Indian Hotels Co. Limited  MMI, Deposits, CBLO & Others ICICI Prudential Bank ETF TREP-01 Dec 2022 SBI-ETF Nifty Bank NABARD CD (MD 17/02/2023) Aditya Birla Sun Life Banking ETF	0.39 0.36 0.36 0.35 0.35 0.33 0.31 0.31 0.30 0.29 0.28 0.27 0.25 0.24 0.24 0.23 0.22 0.21 0.19 12.27 3.49 3.15 2.86 0.42 0.33
Crompton Greaves Consumer Electricals Limited Zee Entertainment Enterprises Limited GE Power India Limited Honeywell Automation India Ltd Supriya Lifescience Limited Indian Oil Corporation Limited Divis Laboratories Limited Westlife Development Limited Barbeque Nation HosPItality Ltd Coal India Limited Oil And Natural Gas Corporation Limited Sona BLW Precision Forgings Limited Saja Electricals Limited Syrma Sgs Technology Limited DLF Limited Cholamandalam Investment And Finance Company Ltd Mtar Technologies Godrej Consumer Products Limited Bharat Forge Limited FV 2 Shoppers Stop Limited GAIL (India) Limited Trent Ltd Mahindra Logistics Limited Indian Hotels Co. Limited Indian Hotels Co. Limited MMI, Deposits, CBLO & Others ICICI Prudential Bank ETF TREP-01 Dec 2022 SBI-ETF Nifty Bank NABARD CD (MD 17/02/2023) Aditya Birla Sun Life Banking ETF Cash & Cash Equivalent	0.39 0.36 0.36 0.35 0.35 0.33 0.31 0.30 0.29 0.29 0.28 0.28 0.27 0.25 0.24 0.24 0.24 0.22 0.21 0.19 12.27 3.49 3.15 2.86 0.42 0.33 2.03
Crompton Greaves Consumer Electricals Limited Zee Entertainment Enterprises Limited GE Power India Limited Honeywell Automation India Ltd Supriya Lifescience Limited Indian Oil Corporation Limited Divis Laboratories Limited Westlife Development Limited Barbeque Nation HosPItality Ltd Coal India Limited Oil And Natural Gas Corporation Limited Sona BLW Precision Forgings Limited Saja Electricals Limited Syrma Sgs Technology Limited DLF Limited Cholamandalam Investment And Finance Company Ltd Mtar Technologies Godrej Consumer Products Limited Bharat Forge Limited FV 2 Shoppers Stop Limited GAIL (India) Limited Trent Ltd Mahindra Logistics Limited Indian Hotels Co. Limited Indian Hotels Co. Limited MMI, Deposits, CBLO & Others ICICI Prudential Bank ETF TREP-01 Dec 2022 SBI-ETF Nifty Bank NABARD CD (MD 17/02/2023) Aditya Birla Sun Life Banking ETF Cash & Cash Equivalent	0.39 0.36 0.36 0.35 0.35 0.33 0.31 0.31 0.30 0.29 0.28 0.27 0.25 0.24 0.24 0.23 0.22 0.21 0.19 12.27 3.49 3.15 2.86 0.42 0.33
Crompton Greaves Consumer Electricals Limited Zee Entertainment Enterprises Limited GE Power India Limited Honeywell Automation India Ltd Supriya Lifescience Limited Indian Oil Corporation Limited Divis Laboratories Limited Westlife Development Limited Barbeque Nation HosPItality Ltd Coal India Limited Oil And Natural Gas Corporation Limited Sona BLW Precision Forgings Limited Bajaj Electricals Limited Syrma Sgs Technology Limited DLF Limited Cholamandalam Investment And Finance Company Ltd Mtar Technologies Godrej Consumer Products Limited Bharat Forge Limited FV 2 Shoppers Stop Limited GAIL (India) Limited Trent Ltd Mahindra Logistics Limited Indian Hotels Co. Limited  MMI, Deposits, CBLO & Others ICICI Prudential Bank ETF TREP-01 Dec 2022 SBI-ETF Nifty Bank NABARD CD (MD 17/02/2023) Aditya Birla Sun Life Banking ETF Cash & Cash Equivalent  Maximiser Fund  Government Securities	0.39 0.36 0.36 0.35 0.35 0.33 0.31 0.31 0.30 0.29 0.28 0.27 0.25 0.24 0.24 0.24 0.23 0.22 0.21 0.19 12.27 3.49 3.15 2.86 0.42 0.33 2.03
Crompton Greaves Consumer Electricals Limited Zee Entertainment Enterprises Limited GE Power India Limited Honeywell Automation India Ltd Supriya Lifescience Limited Indian Oil Corporation Limited Divis Laboratories Limited Westlife Development Limited Barbeque Nation HosPItality Ltd Coal India Limited Oil And Natural Gas Corporation Limited Sona BLW Precision Forgings Limited Bajaj Electricals Limited Syrma Sgs Technology Limited DLF Limited Cholamandalam Investment And Finance Company Ltd Mtar Technologies Godrej Consumer Products Limited Bharat Forge Limited FV 2 Shoppers Stop Limited GAIL (India) Limited Trent Ltd Mahindra Logistics Limited Indian Hotels Co. Limited  MMI, Deposits, CBLO & Others ICICI Prudential Bank ETF TREP-01 Dec 2022 SBI-ETF Nifty Bank NABARD CD (MD 17/02/2023) Aditya Birla Sun Life Banking ETF Cash & Cash Equivalent  Maximiser Fund  Government Securities  0% STRIPS GOI 2051 (MD 15/12/2024)	0.39 0.36 0.36 0.35 0.35 0.33 0.31 0.31 0.30 0.29 0.28 0.27 0.25 0.24 0.24 0.24 0.23 0.22 0.21 0.19 12.27 3.49 3.15 2.86 0.42 0.33 2.03
Crompton Greaves Consumer Electricals Limited Zee Entertainment Enterprises Limited GE Power India Limited Honeywell Automation India Ltd Supriya Lifescience Limited Indian Oil Corporation Limited Divis Laboratories Limited Westlife Development Limited Barbeque Nation HosPItality Ltd Coal India Limited Oil And Natural Gas Corporation Limited Sona BLW Precision Forgings Limited Bajaj Electricals Limited Syrma Sgs Technology Limited DLF Limited Cholamandalam Investment And Finance Company Ltd Mtar Technologies Godrej Consumer Products Limited Bharat Forge Limited FV 2 Shoppers Stop Limited GAIL (India) Limited Trent Ltd Mahindra Logistics Limited Indian Hotels Co. Limited  MMI, Deposits, CBLO & Others ICICI Prudential Bank ETF TREP-01 Dec 2022 SBI-ETF Nifty Bank NABARD CD (MD 17/02/2023) Aditya Birla Sun Life Banking ETF Cash & Cash Equivalent  Maximiser Fund  Government Securities	0.39 0.36 0.36 0.35 0.35 0.33 0.31 0.31 0.30 0.29 0.28 0.27 0.25 0.24 0.24 0.24 0.23 0.22 0.21 0.19 12.27 3.49 3.15 2.86 0.42 0.33 2.03

Equity	89.3
Reliance Industries Limited	9.72
Infosys Limited	6.33
HDFC Bank Limited	5.83
ICICI Bank Limited	5.43
Housing Development Finance Corporation	5.0
Tata Consultancy Services Limited	3.63
ITC Limited	3.1
Larsen And Toubro Limited Hindustan Unilever Limited	2.83
Bharti Airtel Limited	2.10
Kotak Mahindra Bank Limited	2.00
State Bank Of India	1.89
Bajaj Finance Limited	1.8
Axis Bank Limited	1.60
Ultratech Cement Limited	1.50
Asian Paints Limited	1.42
Sun Pharmaceuticals Industries Limited	1.32
HCL Technologies Limited	1.30
Mahindra And Mahindra Limited	1.30
Maruti Suzuki India Limited	1.2
Titan Company Limited  Nestle India Limited	1.11
NTPC Limited	1.02
Tata Steel Limited	0.88
Tata Motors Limited	0.88
Power Grid Corporation Of India Limited	0.8
Cipla Limited FV 2	0.7
SBI Life Insurance Company Limited	0.70
Indian Oil Corporation Limited	0.74
Dr Reddy Laboratories	0.74
Hindalco Industries Limited	0.73
Tech Mahindra Limited	0.7
Oil And Natural Gas Corporation Limited	0.62
ACC Limited	0.62
Bajaj Finserv Limited	0.6
Wipro Limited	0.60
HDFC Standard Life Insurance Company Limited Bharat Electronics Limited	0.58
Eicher Motors Limited	0.50
Tata Consumer Products Ltd	0.5
Glaxosmithkline Pharmaceuticals Limited	0.5
Cholamandalam Investment And Finance Company	0.44
Limited	0.4
UPL Limited	0.4
Coal India Limited	0.4
GAIL (India) Limited	0.4
Bajaj Auto Limited Dabur India Limited	0.4
Tata Power Company Limited	0.4
Honeywell Automation India Ltd	0.40
Indusind Bank Limited	0.3
Larsen And Toubro Infotech Ltd	0.3
Ashok Leyland Limited FV 1	0.3
Divis Laboratories Limited	0.3
Trent Ltd	0.3
Kaynes Technology Limited	0.3
Indraprastha Gas Limited	0.3
Supriya Lifescience Limited	0.3
Mahindra Logistics Limited	0.3
Indian Hotels Co. Limited	0.3
Westlife Development Limited	0.3
AIA Engineering Limited	0.3
Shoppers Stop Limited	0.3
Krsnaa Diagnostics GMM Pfaudler Limited	0.3
DLF Limited	0.3
GE Power India Limited	0.2
Zee Entertainment Enterprises Limited	0.2
MTAR Technologies	0.2
Clean Science Technologies Limited	0.2
Bharat Forge Limited FV 2	0.2
Godrej Properties Limited	0.2
Bajaj Electricals Limited	0.2
NHPC Limited	0.2
Barbeque Nation HosPItality Ltd	0.24
	0.23
Sona BLW Precision Forgings Limited	
Sona BLW Precision Forgings Limited EPL Limited	0.23

SBI-ETF Nifty Bank	2.83
TREP-01 Dec 2022	2.18
Nippon India ETF Bank BEES	1.95
Cash & Cash Equivalent	0.08

Cash & Cash Equivalent	0.08
Maximiser Guaranteed Fund	
Maximiser Guaranteed Fund	
Equity	87.66
Reliance Industries Limited	9.64
Infosys Limited HDFC Bank Limited	6.35 5.54
Housing Development Finance Corporation	5.23
ICICI Bank Limited	5.09
Tata Consultancy Services Limited	3.66
ITC Limited	3.11
Larsen And Toubro Limited Hindustan Unilever Limited	2.78
Bajaj Finance Limited	2.22
Bharti Airtel Limited	2.14
Kotak Mahindra Bank Limited	1.95
State Bank Of India	1.91
Ultratech Cement Limited	1.56 1.50
HCL Technologies Limited Asian Paints Limited	1.45
Axis Bank Limited	1.36
Maruti Suzuki India Limited	1.35
Sun Pharmaceuticals Industries Limited	1.32
Mahindra And Mahindra Limited	1.30
Titan Company Limited  NTPC Limited	1.15
Nestle India Limited	1.02
Tata Motors Limited	0.94
Tata Steel Limited	0.91
Bharat Electronics Limited	0.79
Cipla Limited FV 2	0.77
SBI Life Insurance Company Limited Power Grid Corporation Of India Limited	0.76 0.75
Dr Reddy Laboratories	0.75
Tech Mahindra Limited	0.74
Indian Oil Corporation Limited	0.73
Hindalco Industries Limited	0.72
Eicher Motors Limited  ACC Limited	0.63
Oil And Natural Gas Corporation Limited	0.61
Wipro Limited	0.60
UPL Limited	0.57
HDFC Standard Life Insurance Company Limited	0.56
Tata Consumer Products Ltd Glaxosmithkline Pharmaceuticals Limited	0.51
Honeywell Automation India Ltd	0.30
Divis Laboratories Limited	0.47
Tata Power Company Limited	0.44
Cholamandalam Investment And Finance Company	0.43
Limited Bajaj Auto Limited	0.43
GAIL (India) Limited	0.43
Coal India Limited	0.41
Dabur India Limited	0.40
Bharat Petroleum Corporation Limited	0.40
Larsen And Toubro Infotech Ltd Indusind Bank Limited	0.39
Ashok Leyland Limited FV 1	0.39
Trent Ltd	0.37
Indraprastha Gas Limited	0.35
Westlife Development Limited	0.33
GE Power India Limited	0.33
Indian Hotels Co. Limited Shoppers Stop Limited	0.33
AIA Engineering Limited	0.32
GMM Pfaudler Limited	0.30
Zee Entertainment Enterprises Limited	0.28
Mtar Technologies	0.27
Clean Science Technologies Limited	0.27
Bharat Forge Limited FV 2 Barbeque Nation HosPItality Ltd	0.26 0.25
Bajaj Electricals Limited	0.25
NHPC Limited	0.24
Godrej Properties Limited	0.24
Sona BLW Precision Forgings Limited	0.23
MMI, Deposits, CBLO & Others	12.34
<del></del> ,,	

Nippon India ETF Bank BEES	7.36
TREP-01 Dec 2022	2.73
ICICI Prudential Bank ETF	2.21
Cash & Cash Equivalent	0.03

Super 20 Fund	
Government Securities	0.45
0% STRIPS GOI 2051(MD 15/12/2027)	0.45
Equity	83.08
Reliance Industries Limited	9.92
HDFC Bank Limited	8.30
Infosys Limited	8.18
ICICI Bank Limited	7.14
Housing Development Finance Corporation	6.41
Larsen And Toubro Limited	5.14
Tata Consultancy Services Limited	4.61
ITC Limited	4.17
Hindustan Unilever Limited	3.87
Kotak Mahindra Bank Limited	3.30
Bharti Airtel Limited	3.15
NTPC Limited	2.53
Nestle India Limited	2.43
Sun Pharmaceuticals Industries Limited	2.40
State Bank Of India	2.22
Ultratech Cement Limited	2.08
Mahindra And Mahindra Limited	2.02
Titan Company Limited	1.90
Maruti Suzuki India Limited	1.87
Dr Reddy Laboratories	1.45
MMI, Deposits, CBLO & Others	16.47
Nippon India ETF Bank BEES	3.98
ICICI Peudential ETF IT	3.65
TREP-01 Dec 2022	3.28
SBI-ETF Nifty Bank	3.09
ICICI Prudential Bank ETF	2.27
Cash & Cash Equivalent	0.20
Multiplier Fund	

#### 0% STRIPS GOI 2051(MD 15/06/2024) 0.05 7.77% HDFC Ltd. NCD AA-008 Md (28/06/2027) 0.48 92.86 Equity 2.71 Varun Beverages Limited Rural Electrification Corporation Limited 2.45 Trent Ltd 2.34 Fedral Bank Limited 2.19 Tata Power Company Limited 2.01 Ashok Leyland Limited FV 1 1 91 Eicher Motors Limited 1.89 Zee Entertainment Enterprises Limited 1.87 1.86 Indian Hotels Co. Limited 1.82 Max Financial Services Limited Alkem Laboratories Ltd 1.78 AU Small Finance Bank Limited 1.77 1.70 1.58 Shriram Transport Finance Company Limited Glaxosmithkline Pharmaceuticals Limited 1.52 Page Industries Limited 1.49 LIC Housing Finance Limited 1.48 Dalmia Bharat Limited 1.48 Bharat Electronics Limited 1.43 Honeywell Automation India Ltd 1.41

**Government Securities** 

0.33

1.37

1.32

1.32

1.28

1.24

1.22

1.19

1.19

0% STRIPS GOI 2051(MD 15/12/2023)

Tata Elxsi Ltd

Apollo Tyres Limited NHPC Limited

IDFC Bank Limited

Yes Bank Limited

Tata Steel Limited

Persistent Systems Limited

Voltas Limited

Crompton Greaves Consumer Electricals Limited

Apollo HosPItals Enterprise Limited

J.K. Lakshmi Cement Limited	1.13
Bharat Forge Limited FV 2	1.13
Coforge Limited	1.10
Jindal Steel And Power Limited	1.09
State Bank Of India	1.07
Laurus Labs Limited	1.06
Blue Dart Express Ltd	1.06
Abbott India Ltd	1.05
Lupin Limited	1.03
Godrej Properties Limited	1.03
Navin Fluorine International Limited	0.97
TVS Motor Company Limited	0.97
DLF Limited	0.96
Petronet Lng Limited	0.94
Nazara Technologies Ltd	0.90
Craftsman Automation Limited	0.90
Cummins India Limited FV 2	0.89
SJS Enterprises	0.89
Tata Communications Limited	0.88
Astral Ltd	0.86
Dixon Technologies (India) Ltd	0.85
Jubilant Foodworks Limited	0.85
Indian Oil Corporation Limited	0.84
Container Corporation Of India Limited	0.82
ICICI Bank Limited	0.82
Sona BLW Precision Forgings Limited	0.81
Mahindra N Mahindra Financial Services Limited	0.81
IPCA Laboratories Limited	0.80
UPL Limited	0.80
Emami Limited	0.76
Gujarat State Petronet Limited	0.76
ABB India Limited	0.75
Indraprastha Gas Limited	0.72
Barbeque Nation HosPItality Ltd	0.68
Minda Corporation Limited	0.68
Tata Chemicals Limited	0.68
Infosys Limited	0.68
L&T Technology Services Limited	0.66
Krsnaa Diagnostics	0.65
India Glycols Limited	0.64
Bata India Limited	0.63
MTAR Technologies	0.62
Westlife Development Limited	0.59
Bajaj Electricals Limited	0.59
Supriya Lifescience Limited	0.58
Archean Chemicals Limited	0.57
Bharat Heavy Electricals Limited	0.57
Gujarat Gas Company Limited	0.56
Mahindra Logistics Limited	0.56
Hindalco Industries Limited	0.55
Kalpataru Power Transmission Limited	0.54
Shoppers Stop Limited	0.52
Natco Pharma Limited	0.49
Hindustan Aeronautics Ltd	0.39
Vodafone Idea Limited	0.39
GE Power India Limited	0.35
MMI, Deposits, CBLO & Others	6.27
TREP-01 Dec 2022	4.36
Nippon India ETF PSU Bank Bee	1.69
Cash & Cash Equivalent	0.22

11121 01 000 2022	1.00
Nippon India ETF PSU Bank Bee	1.69
Cash & Cash Equivalent	0.22
Pure Equity Fund	
Corporate Debt	0.01
5.50% Britannia Bonus NCD (MD 03/06/2024)	0.01

corporate pent	0.01
5.50% Britannia Bonus NCD (MD 03/06/2024)	0.01
Equity	91.71
Infosys Limited	6.49
Nestle India Limited	4.09
Hindustan Unilever Limited	3.92
Larsen And Toubro Limited	3.59
Tata Consultancy Services Limited	3.53
Glaxosmithkline Pharmaceuticals Limited	3.47
Honeywell Automation India Ltd	3.27
NTPC Limited	3.12
EPL Limited	3.09
GMM Pfaudler Limited	2.83
Ultratech Cement Limited	2.82
Mtar Technologies	2.81

MILL I I COLUMN I	2.65
Mahindra Logistics Limited	2.67
GAIL (India) Limited	2.59
Coal India Limited	2.33
Clean Science Technologies Limited	2.30
Oil And Natural Gas Corporation Limited	2.29
Bharat Electronics Limited	2.17
Maruti Suzuki India Limited	2.12
Barbeque Nation HosPItality Ltd	2.07
Krsnaa Diagnostics	2.05
Sun Pharmaceuticals Industries Limited	1.99
Westlife Development Limited	1.83
Trent Ltd	1.79
Engineers India Limited	1.74
Shoppers Stop Limited	1.71
Dr Reddy Laboratories	1.57
Supriya Lifescience Limited	1.55
Bharti Airtel Limited	1.53
Indraprastha Gas Limited	1.52
Container Corporation Of India Limited	1.47
Sona BLW Precision Forgings Limited	1.46
Bajaj Electricals Limited	1.45
HCL Technologies Limited	1.40
Dabur India Limited	1.28
Titan Company Limited	1.00
Cipla Limited FV 2	0.97
Coromandel International Limited	0.93
Glenmark Pharmaceuticals Limited	0.84
SJS Enterprises	0.68
Tech Mahindra Limited	0.67
Wipro Limited	0.66
MMI Damasita CDI 0 8 Others	0.20
MMI, Deposits, CBLO & Others	8.29

MMI, Deposits, CBLO & Others	8.29
TREP-01 Dec 2022	9.54
Cash & Cash Equivalent	-1.26

# Value & Momentum Fund

Corporate Debt	0.01
5.50% Britannia Bonus NCD (MD 03/06/2024)	0.01
Equity	91.76
Infosys Limited	6.90
ICICI Bank Limited	6.36
HDFC Bank Limited	4.99
Ujjivan Small Finance Bank Ltd	4.36
Tata Consultancy Services Limited	3.60
State Bank Of India	3.51
Housing Development Finance Corporation	3.47
Glaxosmithkline Pharmaceuticals Limited	3.14
ITC Limited	3.04
Hindustan Unilever Limited	2.59
Larsen And Toubro Limited	2.58
NTPC Limited	2.45
Power Grid Corporation Of India Limited	2.05
Supriya Lifescience Limited	1.98
Eicher Motors Limited	1.83
Rural Electrification Corporation Limited	1.70
HCL Technologies Limited	1.61
Bharat Electronics Limited	1.52
NHPC Limited	1.44
Sanofi India Limited	1.34
Ashok Leyland Limited Fv 1	1.33
Apollo Tyres Limited	1.33
Tata Power Company Limited	1.26
India Glycols Limited	1.24
J.K. Lakshmi Cement Limited	1.14
Gujarat State Petronet Limited	1.12
Bajaj Electricals Limited	1.09
UPL Limited	1.07
Bajaj Auto Limited	1.03
LIC Housing Finance Limited	1.03
CRISIL Limited	1.02
Abbott India Ltd	0.96
Zee Entertainment Enterprises Limited	0.96
SJS Enterprises	0.95
Indian Oil Corporation Limited	0.93
Hindalco Industries Limited	0.92
Barbeque Nation HosPItality Ltd	0.91
Tata Steel Limited	0.88

Ambuja Cements Limited	0.85
ACC Limited	0.80
EPL Limited	0.79
Fedral Bank Limited	0.79
Mahindra Logistics Limited	0.77
Petronet Lng Limited	0.76
Nazara Technologies Ltd	0.74
Blue Dart Express Ltd	0.74
Engineers India Limited	0.73
Emami Limited	0.73
Shoppers Stop Limited	0.69
Krsnaa Diagnostics	0.68
Tech Mahindra Limited	0.58
Coal India Limited	0.53
Hindustan Zinc Limited	0.53
Natco Pharma Limited	0.49
Bharat Heavy Electricals Limited	0.43
GAIL (India) Limited	0.25
NMDC Steel Limited	0.17
Archean Chemicals Limited	0.06

MMI, Deposits, CBLO & Others	8.23
Nippon India ETF Bank BEES	3.37
TREP-01 Dec 2022	1.19
Aditya Birla Sun Life Banking ETF	0.85
Cash & Cash Equivalent	2.83

### Capped Nifty Index Fund

Reliance Industries Limited 9.40 Infosys Limited 7.32 HDFC Bank Limited 6.77 ICICI Bank Limited 6.34 Housing Development Finance Corporation 4.67 ITC Limited 4.61 Tata Consultancy Services Limited 4.61 Larsen And Toubro Limited 3.69 Bharti Airtel Limited 3.69 Bharti Airtel Limited 3.20 Kotak Mahindra Bank Limited 2.74 Axis Bank Limited 2.27 State Bank Of India 2.24 Mahindra And Mahindra Limited 1.93 Maruti Suzuki India Limited 1.93 Maruti Suzuki India Limited 1.75 Titan Company Limited 1.69 Adani Enterprises Limited 1.69 Adani Enterprises Limited 1.69 Adani Enterprises Limited 1.41 Tata Steel Limited 1.26 Ultratech Cement Limited 1.26 Ultratech Cement Limited 1.29 Nestels Limited 1.20 Hindalco Industries Limited 1.26 Fata Motors Limited 1.26 Ultratech Cement Limited 1.26 Fata Motors Limited 1.09 Hindalco Industries Limited 1.09 Bajaj Finserv Limited 1.09 Bajaj Finserv Limited 1.09 Bajaj Finserv Limited 0.88 Tech Mahindra Limited 0.88 Trech Mahindra Limited 0.89 Freddy Laboratories 0.84 Tech Mahindra Limited 0.81 Tata Consumer Products Ltd 0.77 Apollo Hospitals Enterprise Limited 0.88 Britannia Industries Limited 0.75 Bajaj Auto Limited 0.75 Bajaj Auto Limited 0.75 Bajaj Auto Limited 0.75 Bajaj Auto Limited 0.75 Bajaj Limited 0.75	E-miles.	00.72
Infosys Limited 7.32 HDFC Bank Limited 6.77 ICICI Bank Limited 6.34 Housing Development Finance Corporation 4.67 ITC Limited 4.61 Tata Consultancy Services Limited 4.21 Larsen And Toubro Limited 3.86 Hindustan Unilever Limited 3.69 Bharti Airtel Limited 3.20 Kotak Mahindra Bank Limited 2.74 Axis Bank Limited 2.27 Axis Bank Limited 2.27 Axis Bank Limited 3.20 Mahindra And Mahindra Limited 1.93 Maruti Suzuki India Limited 1.93 Maruti Suzuki India Limited 1.75 Titan Company Limited 1.75 Titan Company Limited 1.75 Bajaj Finance Limited 1.66 HCL Technologies Limited 1.66 HCL Technologies Limited 1.41 Tata Steel Limited 1.26 Ultratech Cement Limited 1.26 Ultratech Cement Limited 1.26 Ultratech Cement Limited 1.26 Ultratech India Limited 1.26 India Limited 1.26 Fower Grid Corporation Of India Limited 1.09 Hindalco Industries Limited 1.09 Hindalco Industries Limited 1.09 Hindalco Industries Limited 1.09 Bajaj Finserv Limited 1.09 Bajaj Finserv Limited 1.09 Bajaj Finserv Limited 0.88 Tech Mahindra Limited 0.81 Tata Consumer Products Ltd 0.77 Apollo Hospitals Enterprise Limited 0.81 Tata Consumer Products Ltd 0.77 Apollo Hospitals Enterprise Limited 0.81 Tata Consumer Products Ltd 0.77 Apollo Hospitals Enterprise Limited 0.75 Bajaj Auto Limited 0.75 Bajaj Auto Limited 0.75 Bajaj Auto Limited 0.75 Bhaja Hord Limited 0.68 UPL Limited 0.68 UPL Limited 0.68 UPL Limited 0.65 Bharat Petroleum Corporation Limited 0.58 Bharat Petroleum Corporation Limited 0.58 Blaife Insurance Company Limited 0.58 Blaife Insurance Company Limited 0.58	Equity	99.72
HDFC Bank Limited         6.77           ICICI Bank Limited         6.34           Housing Development Finance Corporation         4.67           ITC Limited         4.61           Tata Consultancy Services Limited         4.21           Larsen And Toubro Limited         3.86           Hindustan Unilever Limited         3.69           Bharti Airtel Limited         3.20           Kotak Mahindra Bank Limited         2.74           Axis Bank Limited         2.27           State Bank Of India         2.24           Asian Paints Limited         2.22           Mahindra And Mahindra Limited         1.93           Maruti Suzuki India Limited         1.84           Sun Pharmaceuticals Industries Limited         1.75           Titan Company Limited         1.75           Main Company Limited         1.60           HCL Technologies Limited         1.61           HCL Technologies Limited         1.61           HCL Technologies Limited         1.26           Ultratech Cement Limited         1.26           Ultratech Cement Limited         1.26           Tata Motors Limited         1.26           Ultratech Dement Limited         1.26           Tata Motors Limited <td< td=""><td></td><td></td></td<>		
ICICI Bank Limited 6.34 Housing Development Finance Corporation 4.67 ITC Limited 4.61 Tata Consultancy Services Limited 4.61 Tata Consultancy Services Limited 3.86 Hindustan Unilever Limited 3.69 Bharti Airtel Limited 3.20 Kotak Mahindra Bank Limited 2.74 Axis Bank Limited 2.27 Axis Bank Limited 2.27 State Bank Of India 2.24 Mahindra And Mahindra Limited 1.93 Maruti Suzuki India Limited 1.93 Maruti Suzuki India Limited 1.75 Titan Company Limited 1.75 Titan Company Limited 1.69 Adani Enterprises Limited 1.69 Adani Enterprises Limited 1.69 Adani Enterprises Limited 1.69 Ultratech Cement Limited 1.26 Ultratech Cement Limited 1.26 Westels Limited 1.12 JSW Steels Limited 1.09 Hindalco Industries Limited 1.09 Hindalco Industries Limited 1.09 Hindalco Industries Limited 1.09 Adani Ports And Special Economic Zone Limited 0.98 Cipla Limited 1.09 Bajaj Finserv Limited 0.85 Dr Reddy Laboratories 0.84 Tech Mahindra Limited 0.85 Dr Reddy Laboratories 0.84 Tech Mahindra Limited 0.85 Britannia Industries Limited 0.77 Apollo HospItals Enterprise Limited 0.75 Bajaj Auto Limited 0.75 Bajaj Auto Limited 0.75 Bajaj Auto Limited 0.75 Bibarat Petroleum Corporation Limited 0.68 UPL Limited 0.68 UPL Limited 0.65 Bharat Petroleum Corporation Limited 0.58 Blarat Petroleum Corporation Limited 0.58 Blarat Petroleum Corporation Limited 0.58 Blarat Petroleum Corporation Limited 0.58 Blarien Petroleum Corporation Limited 0.58 Blarien Limited 0.58 Blarien Petroleum Corporation Limited 0.58	,	
Housing Development Finance Corporation ITC Limited 4.61 Tata Consultancy Services Limited 4.21 Larsen And Toubro Limited 3.86 Hindustan Unilever Limited 3.20 Kotak Mahindra Bank Limited 2.74 Axis Bank Limited 2.27 State Bank Of India 2.24 Asian Paints Limited 3.20 Mahindra And Mahindra Limited 3.20 Maruti Suzuki India Limited 3.19 Maruti Suzuki India Limited 3.17 Bajaj Finance Limited 3.16 HCL Technologies Limited 3.16 HCL Technologies Limited 3.26 Tata Motors Limited 3.27 Systeels Limited 3.28 Power Grid Corporation Of India Limited 3.29 Adani Ports And Special Economic Zone Limited 3.10 Adani Ports And Special Economic Zone Limited 3.10 Bajaj Finserv Limited 3.29 Bajaj Finserv Limited 3.20 Britania Industries Limited 3.21 Britania Industries Limited 3.23 Britania Industries Limited 3.24 Britania Industries Limited 3.25 Bajaj Finance Limited 3.26 Britannia Industries Limited 3.27 Bajaj Finance Limited 3.28 Britannia Industries Limited 3.29 Bajaj Finance Limited 3.20 Britannia Industries Limited 3.21 Britannia Industries Limited 3.22 Britannia Industries Limited 3.23 Britannia Industries Limited 3.24 Britannia Industries Limited 3.26 Britannia Industries Limited 3.27 Bajaj Auto Limited 3.28 Britannia Industries Limited 3.29 Bajaj Finserv Limited 3.20 Britannia Industries Limited 3.21 Britannia Industries Limited 3.23 Britannia Industries Limited 3.24 Britannia Industries Limited 3.25 Britannia Industries Limited 3.27 Bajaj Auto Limited 3.28 Britannia Industries Limited 3.29 Britannia Industries Limited 3.20 Britannia Limited 3.20 Britania Limited 3.20 Brita		
ITC Limited         4.61           Tata Consultancy Services Limited         4.21           Larsen And Toubro Limited         3.86           Hindustan Unilever Limited         3.20           Kotak Mahindra Bank Limited         2.74           Axis Bank Limited         2.27           Axis Bank Limited         2.22           Masin Paints Limited         2.22           Mainindra And Mahindra Limited         1.93           Maruti Suzuki India Limited         1.84           Sun Pharmaceuticals Industries Limited         1.75           Titan Company Limited         1.71           Bajaj Finance Limited         1.69           Adani Enterprises Limited         1.69           HCL Technologies Limited         1.41           Tata Steel Limited         1.26           Ultratech Cement Limited         1.26           Ultratech Cement Limited         1.23           Power Grid Corporation Of India Limited         1.18           Nestle India Limited         1.12           JSW Steels Limited         1.09           Hindalco Industries Limited         1.02           Adani Ports And Special Economic Zone Limited         0.98           Bajaj Finserv Limited         0.95           Dr Reddy		
Tata Consultancy Services Limited 3.86 Hindustan Unilever Limited 3.69 Bharti Airtel Limited 3.20 Kotak Mahindra Bank Limited 2.74 Axis Bank Limited 2.27 State Bank Of India 2.24 Asian Paints Limited 2.22 Mahindra And Mahindra Limited 1.93 Maruti Suzuki India Limited 1.75 Sun Pharmaceuticals Industries Limited 1.75 Bajaj Finance Limited 1.69 Adani Enterprises Limited 1.66 HCL Technologies Limited 1.34 NTPC Limited 1.26 Ultratech Cement Limited 1.26 Ultratech Cement Limited 1.28 Power Grid Corporation Of India Limited 1.18 Nestle India Limited 1.19 SW Steels Limited 1.09 Hindalco Industries Limited 1.19 JSW Steels Limited 1.09 Hindalco Industries Limited 1.09 Hindalco Industries Limited 1.09 Hindalco Industries Limited 1.09 Adani Ports And Special Economic Zone Limited 0.98 Di Reddy Laboratories 0.93 Di Reddy Laboratories 0.84 Tech Mahindra Limited 0.85 Dr Reddy Laboratories 0.84 Tech Mahindra Limited 0.87 Jata Consumer Products Ltd 0.77 Apollo HosPItals Enterprise Limited 0.75 Bajaj Auto Limited 0.75 Bajaj Auto Limited 0.75 Bijaj Auto Limited 0.72 Limited 0.73 Indusind Bank Limited 0.75 Bijar Petroleum Corporation Limited 0.68 UPL Limited 0.68 UPL Limited 0.65 Hero Motocorp Limited 0.58 Bharat Petroleum Corporation Limited 0.58 Bharat Petroleum Corporation Limited 0.58 Blariat Petroleum Corporation Limited 0.58		
Larsen And Toubro Limited         3.86           Hindustan Unilever Limited         3.69           Bharti Airtel Limited         3.20           Kotak Mahindra Bank Limited         2.74           Axis Bank Limited         2.27           State Bank Of India         2.24           Asian Paints Limited         1.93           Maruti Suzuki India Limited         1.84           Sun Pharmaceuticals Industries Limited         1.75           Titan Company Limited         1.75           Bajaj Finance Limited         1.69           Adani Enterprises Limited         1.66           HCL Technologies Limited         1.41           Tata Steel Limited         1.26           HUtratech Cement Limited         1.26           Ultratech Cement Limited         1.26           Ultratech Cement Limited         1.23           Power Grid Corporation Of India Limited         1.12           JSW Steels Limited         1.09           Hindalco Industries Limited         1.09           Hindalco Industries Limited         1.02           Adani Ports And Special Economic Zone Limited         0.98           Cipla Limited Fv 2         0.95           Bajaj Finserv Limited         0.85           Dr Reddy La		
Hindustan Unilever Limited   3.69		
Bharti Airtel Limited 3.20 Kotak Mahindra Bank Limited 2.74 Axis Bank Limited 2.27 State Bank Of India 2.24 Asian Paints Limited 2.22 Asian Paints Limited 2.22 Mahindra And Mahindra Limited 1.93 Maruti Suzuki India Limited 1.84 Sun Pharmaceuticals Industries Limited 1.75 Titan Company Limited 1.75 Titan Company Limited 1.69 Adani Enterprises Limited 1.69 Adani Enterprises Limited 1.69 Adani Enterprises Limited 1.34 NTPC Limited 1.26 Ultratech Cement Limited 1.26 Tata Motors Limited 1.26 Tata Motors Limited 1.12 JSW Steels Limited 1.12 JSW Steels Limited 1.09 Hindalco Industries Limited 1.09 Hindalco Industries Limited 1.09 Adani Ports And Special Economic Zone Limited 0.98 Cipla Limited 1.02 Adani Ports And Special Economic Zone Limited 0.98 Dil And Natural Gas Corporation Limited 0.85 Dr Reddy Laboratories 0.84 Tech Mahindra Limited 0.81 Tata Consumer Products Ltd 0.77 Apollo HosPItals Enterprise Limited 0.75 Bajaj Auto Limited 0.75 Bajaj Auto Limited 0.72 Divis Laboratories Limited 0.68 UPL Limited 0.68 UPL Limited 0.68 Hero Motocorp Limited 0.68 Bharat Petroleum Corporation Limited 0.58 Bharat Petroleum Corporation Limited 0.58 Bharat Petroleum Corporation Limited 0.58 Blaif Insurance Company Limited 0.58 Blaif Insurance Company Limited 0.58 SBI Life Insurance Company Limited 0.48		
Kotak Mahindra Bank Limited         2.74           Axis Bank Limited         2.27           State Bank Of India         2.24           Asian Paints Limited         2.22           Mahindra And Mahindra Limited         1.93           Maruti Suzuki India Limited         1.84           Sun Pharmaceuticals Industries Limited         1.75           Titan Company Limited         1.71           Bajaj Finance Limited         1.69           Adani Enterprises Limited         1.66           HCL Technologies Limited         1.41           Tata Steel Limited         1.26           MTPC Limited         1.26           Tata Motors Limited         1.23           Power Grid Corporation Of India Limited         1.12           JSW Steels Limited         1.12           JSW Steels Limited         1.09           Hindalco Industries Limited         1.02           Adani Ports And Special Economic Zone Limited         0.98           Gipla Limited Fv 2         0.95           Bajaj Finserv Limited         0.81           Dr Reddy Laboratories         0.84           Tech Mahindra Limited         0.85           Dr Reddy Laboratories Limited         0.81           Tata Consumer Products Ltd		
Axis Bank Limited         2.27           State Bank Of India         2.24           Asian Paints Limited         2.22           Mahindra And Mahindra Limited         1.93           Maruti Suzuki India Limited         1.84           Sun Pharmaceuticals Industries Limited         1.75           Titan Company Limited         1.71           Bajaj Finance Limited         1.69           Adani Enterprises Limited         1.66           HCL Technologies Limited         1.41           Tata Steel Limited         1.24           NTPC Limited         1.26           Ultratech Cement Limited         1.26           Tata Motors Limited         1.23           Power Grid Corporation Of India Limited         1.18           Nestle India Limited         1.12           JSW Steels Limited         1.09           Hindalco Industries Limited         1.02           Adani Ports And Special Economic Zone Limited         0.98           Gipla Limited Fv 2         0.95           Bajaj Finserv Limited         0.83           Dr Reddy Laboratories         0.84           Tech Mahindra Limited         0.81           Britannia Industries Limited         0.81           Tata Consumer Products Ltd		
State Bank Of India         2.24           Asian Paints Limited         2.22           Mahindra And Mahindra Limited         1.93           Maruti Suzuki India Limited         1.84           Sun Pharmaceuticals Industries Limited         1.75           Titan Company Limited         1.71           Bajaj Finance Limited         1.69           Adani Enterprises Limited         1.66           HCL Technologies Limited         1.41           Tata Steel Limited         1.26           Ultratech Cement Limited         1.26           Ultratech Cement Limited         1.23           Power Grid Corporation Of India Limited         1.18           Nestle India Limited         1.12           JSW Steels Limited         1.09           Hindalco Industries Limited         1.02           Adani Ports And Special Economic Zone Limited         0.93           Gipla Limited Fv 2         0.95           Bajaj Finserv Limited         0.83           Dr Reddy Laboratories         0.84           Tech Mahindra Limited         0.83           Britannia Industries Limited         0.81           Tata Consumer Products Ltd         0.77           Apollo HosPItals Enterprise Limited         0.76 <t< td=""><td></td><td></td></t<>		
Asian Paints Limited         2.22           Mahindra And Mahindra Limited         1.93           Maruti Suzuki India Limited         1.84           Sun Pharmaceuticals Industries Limited         1.75           Titan Company Limited         1.69           Adani Enterprises Limited         1.66           HCL Technologies Limited         1.41           Tata Steel Limited         1.26           HCL Technologies Limited         1.26           Ultratech Cement Limited         1.26           Ultratech Cement Limited         1.23           Power Grid Corporation Of India Limited         1.12           JSW Steels Limited         1.12           JSW Steels Limited         1.09           Hindalco Industries Limited         1.02           Adani Ports And Special Economic Zone Limited         0.98           Cipla Limited Fv 2         0.95           Bajaj Finserv Limited         0.83           Dr Reddy Laboratories         0.84           Tech Mahindra Limited         0.85           Dr Reddy Laboratories         0.84           Tech Mahindra Limited         0.81           Tata Consumer Products Ltd         0.77           Apollo HosPItals Enterprise Limited         0.81           Ta		
Mahindra And Mahindra Limited 1.93 Maruti Suzuki India Limited 1.84 Sun Pharmaceuticals Industries Limited 1.75 Titan Company Limited 1.71 Bajaj Finance Limited 1.66 Adani Enterprises Limited 1.66 HCL Technologies Limited 1.41 Tata Steel Limited 1.26 Ultratech Cement Limited 1.26 Ultratech Cement Limited 1.26 Ultratech India Limited 1.26 Ultratech Limited 1.27 Tata Motors Limited 1.28 Sw Steels Limited 1.19 JSW Steels Limited 1.19 JSW Steels Limited 1.10 Hindalco Industries Limited 1.09 Hindalco Industries Limited 1.02 Adani Ports And Special Economic Zone Limited 0.98 Cipla Limited Fv 2 0.95 Bajaj Finserv Limited 0.85 Dr Reddy Laboratories 0.84 Tech Mahindra Limited 0.85 Trech Mahindra Limited 0.81 Tata Consumer Products Ltd 0.77 Apollo HospItals Enterprise Limited 0.75 Bajaj Auto Limited 0.75 Bajaj Auto Limited 0.72 Divis Laboratories Limited 0.73 Indusind Bank Limited 0.68 UPL Limited 0.68 Wipro Limited 0.68 Hero Motocorp Limited 0.58 Bharat Petroleum Corporation Limited 0.58 Bharat Petroleum Corporation Limited 0.58 Bharat Petroleum Corporation Limited 0.58 Blaif Insurance Company Limited 0.58		
Maruti Suzuki India Limited         1.84           Sun Pharmaceuticals Industries Limited         1.75           Titan Company Limited         1.71           Bajaj Finance Limited         1.66           Adani Enterprises Limited         1.66           HCL Technologies Limited         1.41           Tata Steel Limited         1.26           Ultratech Cement Limited         1.26           Ultratech Cement Limited         1.23           Power Grid Corporation Of India Limited         1.18           Nestle India Limited         1.12           JSW Steels Limited         1.09           Hindalco Industries Limited         1.09           Hindalco Industries Limited         1.02           Adani Ports And Special Economic Zone Limited         0.98           Cipla Limited Fv 2         0.95           Bajaj Finserv Limited         0.83           Dr Reddy Laboratories         0.84           Tech Mahindra Limited         0.85           Dr Reddy Laboratories         0.84           Tata Consumer Products Ltd         0.77           Apollo HosPItals Enterprise Limited         0.81           Tata Consumer Products Ltd         0.75           Bajaj Auto Limited         0.75           Ba		
Sun Pharmaceuticals Industries Limited 1.75 Titan Company Limited 1.71 Bajaj Finance Limited 1.69 Adani Enterprises Limited 1.66 HCL Technologies Limited 1.41 Tata Steel Limited 1.34 NTPC Limited 1.26 Ultratech Cement Limited 1.23 Power Grid Corporation Of India Limited 1.18 Nestle India Limited 1.12 JSW Steels Limited 1.09 Hindalco Industries Limited 1.09 Hindalco Industries Limited 1.09 Eipla Limited 1.09 Sipla Limited 1.09 Gipla Limited 2.98 Bajaj Finserv Limited 0.98 Britannia Industries Limited 0.85 Dr Reddy Laboratories 0.84 Tech Mahindra Limited 0.85 Britannia Industries Limited 0.87 Financia Industries Limited 0.87 Fich Mahindra Limited 0.87 Fich Mahindra Limited 0.87 Industries Limited 0.87 Industries Limited 0.77 Apollo HosPitals Enterprise Limited 0.75 Bajaj Auto Limited 0.75 Bajaj Auto Limited 0.77 Coal India Limited 0.72 Divis Laboratories Limited 0.73 Indusind Bank Limited 0.66 UPL Limited 0.66 Wipro Limited 0.65 Hero Motocorp Limited 0.58 Bharat Petroleum Corporation Limited 0.58 Bharat Petroleum Corporation Limited 0.58 Blarier Insurance Company Limited 0.58 Blarier Insurance Company Limited 0.58 SBI Life Insurance Company Limited 0.48		
Titan Company Limited         1.71           Bajaj Finance Limited         1.69           Adani Enterprises Limited         1.66           HCL Technologies Limited         1.41           Tata Steel Limited         1.34           NTPC Limited         1.26           Ultratech Cement Limited         1.26           Tata Motors Limited         1.23           Power Grid Corporation Of India Limited         1.18           Nestle India Limited         1.12           JSW Steels Limited         1.09           Hindalco Industries Limited         1.09           Hindalco Industries Limited         0.98           Cipla Limited Fv 2         0.95           Bajaj Finserv Limited         0.93           Oil And Natural Gas Corporation Limited         0.85           Dr Reddy Laboratories         0.84           Tech Mahindra Limited         0.83           Britannia Industries Limited         0.81           Tata Consumer Products Ltd         0.77           Apollo HosPitals Enterprise Limited         0.76           Eicher Motors Limited         0.75           Bajaj Auto Limited         0.75           Bajaj Auto Limited         0.74           Coal India Limited         0.75		
Bajaj Finance Limited         1.69           Adani Enterprises Limited         1.66           HCL Technologies Limited         1.41           Tata Steel Limited         1.26           NTPC Limited         1.26           Ultratech Cement Limited         1.23           Power Grid Corporation Of India Limited         1.18           Nestle India Limited         1.12           JSW Steels Limited         1.09           Hindalco Industries Limited         1.02           Adani Ports And Special Economic Zone Limited         0.98           Gipla Limited Fv 2         0.95           Bajaj Finserv Limited         0.81           Dr Reddy Laboratories         0.84           Tech Mahindra Limited         0.85           Dr Reddy Laboratories         0.84           Tech Mahindra Limited         0.83           Britannia Industries Limited         0.81           Tata Consumer Products Ltd         0.77           Apollo HosPItals Enterprise Limited         0.76           Eicher Motors Limited         0.75           Bajaj Auto Limited         0.75           Coal India Limited         0.73           Indusind Bank Limited         0.72           Divis Laboratories Limited		
Adani Enterprises Limited         1.66           HCL Technologies Limited         1.41           Tata Steel Limited         1.34           NTPC Limited         1.26           Ultratech Cement Limited         1.26           Tata Motors Limited         1.23           Power Grid Corporation Of India Limited         1.18           Nestle India Limited         1.12           JSW Steels Limited         1.09           Hindalco Industries Limited         0.94           Adani Ports And Special Economic Zone Limited         0.98           Gipla Limited Fv 2         0.95           Bajaj Finserv Limited         0.83           Dr Reddy Laboratories         0.84           Tech Mahindra Limited         0.83           Britannia Industries Limited         0.81           Tata Consumer Products Ltd         0.77           Apollo HosPItals Enterprise Limited         0.76           Eicher Motors Limited         0.75           Bajaj Auto Limited         0.73           Indusind Bank Limited         0.72           Divis Laboratories Limited         0.68           UPL Limited         0.68           UPL Limited         0.65           Hero Motocorp Limited         0.55		
HCL Technologies Limited         1.41           Tata Steel Limited         1.34           NTPC Limited         1.26           Ultratech Cement Limited         1.26           Tata Motors Limited         1.23           Power Grid Corporation Of India Limited         1.18           Nestle India Limited         1.12           JSW Steels Limited         1.09           Hindalco Industries Limited         1.02           Adani Ports And Special Economic Zone Limited         0.98           Cipla Limited Fv 2         0.95           Bajaj Finserv Limited         0.83           Dr Reddy Laboratories         0.84           Tech Mahindra Limited         0.83           Britannia Industries Limited         0.81           Tata Consumer Products Ltd         0.77           Apollo HosPItals Enterprise Limited         0.76           Eicher Motors Limited         0.75           Bajaj Auto Limited         0.75           Coal India Limited         0.73           Indusind Bank Limited         0.72           Divis Laboratories Limited         0.68           UPL Limited         0.66           Wipro Limited         0.65           Hero Motocorp Limited         0.55		
Tata Steel Limited         1.34           NTPC Limited         1.26           Ultratech Cement Limited         1.26           Tata Motors Limited         1.23           Power Grid Corporation Of India Limited         1.18           Nestle India Limited         1.12           JSW Steels Limited         1.09           Hindalco Industries Limited         1.02           Adani Ports And Special Economic Zone Limited         0.98           Cipla Limited Fv 2         0.95           Bajaj Finserv Limited         0.83           Dr Reddy Laboratories         0.84           Tech Mahindra Limited         0.83           Britannia Industries Limited         0.81           Tata Consumer Products Ltd         0.77           Apollo HosPItals Enterprise Limited         0.76           Eicher Motors Limited         0.75           Bajaj Auto Limited         0.73           Indusind Bank Limited         0.72           Divis Laboratories Limited         0.68           UPL Limited         0.66           Wipro Limited         0.65           Hero Motocorp Limited         0.58           Bharat Petroleum Corporation Limited         0.58           SBI Life Insurance Company Limited		
NTPC Limited         1.26           Ultratech Cement Limited         1.26           Tata Motors Limited         1.23           Power Grid Corporation Of India Limited         1.18           Nestle India Limited         1.12           JSW Steels Limited         1.09           Hindalco Industries Limited         1.02           Adani Ports And Special Economic Zone Limited         0.98           Cipla Limited Fv 2         0.95           Bajaj Finserv Limited         0.93           Oil And Natural Gas Corporation Limited         0.85           Dr Reddy Laboratories         0.84           Tech Mahindra Limited         0.83           Britannia Industries Limited         0.81           Tata Consumer Products Ltd         0.77           Apollo HosPitals Enterprise Limited         0.76           Eicher Motors Limited         0.75           Bajaj Auto Limited         0.74           Coal India Limited         0.73           Indusind Bank Limited         0.72           Divis Laboratories Limited         0.66           Wipro Limited         0.66           Wipro Limited         0.65           Hero Motocorp Limited         0.58           Bharat Petroleum Corporation Limited		
Ultratech Cement Limited         1.26           Tata Motors Limited         1.23           Power Grid Corporation Of India Limited         1.18           Nestle India Limited         1.12           JSW Steels Limited         1.09           Hindalco Industries Limited         0.98           Gipla Limited Fv 2         0.95           Bajaj Finserv Limited         0.93           Oil And Natural Gas Corporation Limited         0.85           Dr Reddy Laboratories         0.84           Tech Mahindra Limited         0.83           Britannia Industries Limited         0.81           Tata Consumer Products Ltd         0.77           Apollo HosPitals Enterprise Limited         0.76           Eicher Motors Limited         0.75           Bajaj Auto Limited         0.74           Coal India Limited         0.73           Indusind Bank Limited         0.72           Divis Laboratories Limited         0.66           UPL Limited         0.66           Wipro Limited         0.65           Hero Motocorp Limited         0.58           Bharat Petroleum Corporation Limited         0.51           SBI Life Insurance Company Limited         0.48		
Tata Motors Limited         1.23           Power Grid Corporation Of India Limited         1.18           Nestle India Limited         1.12           JSW Steels Limited         1.09           Hindalco Industries Limited         0.98           Cipla Limited Fv 2         0.95           Bajaj Finserv Limited         0.93           Oil And Natural Gas Corporation Limited         0.85           Dr Reddy Laboratories         0.84           Tech Mahindra Limited         0.83           Britannia Industries Limited         0.81           Tata Consumer Products Ltd         0.77           Apollo HosPitals Enterprise Limited         0.76           Eicher Motors Limited         0.75           Bajaj Auto Limited         0.74           Coal India Limited         0.73           Indusind Bank Limited         0.72           Divis Laboratories Limited         0.68           UPL Limited         0.66           Wipro Limited         0.65           Hero Motocorp Limited         0.58           Bharat Petroleum Corporation Limited         0.58           SBI Life Insurance Company Limited         0.48		
Power Grid Corporation Of India Limited         1.18           Nestle India Limited         1.12           JSW Steels Limited         1.09           Hindalco Industries Limited         1.02           Adani Ports And Special Economic Zone Limited         0.98           Cipla Limited Fv 2         0.95           Bajaj Finserv Limited         0.83           Dr Reddy Laboratories         0.84           Tech Mahindra Limited         0.83           Britannia Industries Limited         0.81           Tata Consumer Products Ltd         0.77           Apollo HosPItals Enterprise Limited         0.76           Eicher Motors Limited         0.75           Bajaj Auto Limited         0.73           Indusind Bank Limited         0.72           Divis Laboratories Limited         0.68           UPL Limited         0.68           UPL Limited         0.65           Hero Motocorp Limited         0.58           Bharat Petroleum Corporation Limited         0.51           SBI Life Insurance Company Limited         0.48		
Nestle India Limited         1.12           JSW Steels Limited         1.09           Hindalco Industries Limited         1.02           Adani Ports And Special Economic Zone Limited         0.98           Cipla Limited Fv 2         0.95           Bajaj Finserv Limited         0.93           0il And Natural Gas Corporation Limited         0.85           Dr Reddy Laboratories         0.84           Tech Mahindra Limited         0.83           Britannia Industries Limited         0.81           Tata Consumer Products Ltd         0.77           Apollo HosPItals Enterprise Limited         0.76           Eicher Motors Limited         0.75           Bajaj Auto Limited         0.73           Indusind Bank Limited         0.72           Divis Laboratories Limited         0.68           UPL Limited         0.66           Wipro Limited         0.65           Hero Motocorp Limited         0.58           Bharat Petroleum Corporation Limited         0.51           SBI Life Insurance Company Limited         0.48		
JSW Steels Limited		
Hindalco Industries Limited   1.02		
Adani Ports And Special Economic Zone Limited         0.98           Cipla Limited Fv 2         0.95           Bajaj Finserv Limited         0.93           0il And Natural Gas Corporation Limited         0.85           Dr Reddy Laboratories         0.84           Tech Mahindra Limited         0.83           Britannia Industries Limited         0.81           Tata Consumer Products Ltd         0.77           Apollo HosPItals Enterprise Limited         0.76           Eicher Motors Limited         0.75           Bajaj Auto Limited         0.74           Coal India Limited         0.73           Indusind Bank Limited         0.72           Divis Laboratories Limited         0.68           Wipro Limited         0.66           Wipro Limited         0.65           Hero Motocorp Limited         0.58           Bharat Petroleum Corporation Limited         0.51           SBI Life Insurance Company Limited         0.48		
Cipla Limited Fv 2         0.95           Bajaj Finserv Limited         0.93           0il And Natural Gas Corporation Limited         0.85           Dr Reddy Laboratories         0.84           Tech Mahindra Limited         0.83           Britannia Industries Limited         0.81           Tata Consumer Products Ltd         0.77           Apollo HosPItals Enterprise Limited         0.76           Eicher Motors Limited         0.75           Bajaj Auto Limited         0.74           Coal India Limited         0.73           Indusind Bank Limited         0.72           Divis Laboratories Limited         0.68           Wipro Limited         0.66           Wipro Limited         0.65           Hero Motocorp Limited         0.58           Bharat Petroleum Corporation Limited         0.51           SBI Life Insurance Company Limited         0.48		
Bajaj Finserv Limited         0.93           Oil And Natural Gas Corporation Limited         0.85           Dr Reddy Laboratories         0.84           Tech Mahindra Limited         0.83           Britannia Industries Limited         0.81           Tata Consumer Products Ltd         0.77           Apolle HosPitals Enterprise Limited         0.76           Eicher Motors Limited         0.75           Bajaj Auto Limited         0.74           Coal India Limited         0.73           Indusind Bank Limited         0.72           Divis Laboratories Limited         0.68           UPL Limited         0.66           Wipro Limited         0.65           Hero Motocorp Limited         0.58           Bharat Petroleum Corporation Limited         0.51           SBI Life Insurance Company Limited         0.48		
0il And Natural Gas Corporation Limited         0.85           Dr Reddy Laboratories         0.84           Tech Mahindra Limited         0.83           Britannia Industries Limited         0.81           Tata Consumer Products Ltd         0.77           Apollo HosPItals Enterprise Limited         0.76           Eicher Motors Limited         0.75           Bajaj Auto Limited         0.74           Coal India Limited         0.73           Indusind Bank Limited         0.72           Divis Laboratories Limited         0.68           UPL Limited         0.66           Wipro Limited         0.65           Hero Motocorp Limited         0.58           Bharat Petroleum Corporation Limited         0.51           SBI Life Insurance Company Limited         0.48	-	
Dr Reddy Laboratories         0.84           Tech Mahindra Limited         0.83           Britannia Industries Limited         0.81           Tata Consumer Products Ltd         0.77           Apollo HosPItals Enterprise Limited         0.76           Eicher Motors Limited         0.75           Bajaj Auto Limited         0.74           Coal India Limited         0.73           Indusind Bank Limited         0.72           Divis Laboratories Limited         0.68           UPL Limited         0.66           Wipro Limited         0.65           Hero Motocorp Limited         0.58           Bharat Petroleum Corporation Limited         0.51           SBI Life Insurance Company Limited         0.48		
Tech Mahindra Limited         0.83           Britannia Industries Limited         0.81           Tata Consumer Products Ltd         0.77           Apollo HosPItals Enterprise Limited         0.76           Eicher Motors Limited         0.75           Bajaj Auto Limited         0.74           Coal India Limited         0.73           Indusind Bank Limited         0.72           Divis Laboratories Limited         0.68           UPL Limited         0.66           Wipro Limited         0.65           Hero Motocorp Limited         0.58           Bharat Petroleum Corporation Limited         0.51           SBI Life Insurance Company Limited         0.48	-	
Britannia Industries Limited         0.81           Tata Consumer Products Ltd         0.77           Apollo HosPItals Enterprise Limited         0.76           Eicher Motors Limited         0.75           Bajaj Auto Limited         0.74           Coal India Limited         0.73           Indusind Bank Limited         0.73           Divis Laboratories Limited         0.68           UPL Limited         0.66           Wijror Limited         0.65           Hero Motocorp Limited         0.58           Bharat Petroleum Corporation Limited         0.51           SBI Life Insurance Company Limited         0.48	· · · · · · · · · · · · · · · · · · ·	
Tata Consumer Products Ltd         0.77           Apollo HosPItals Enterprise Limited         0.76           Eicher Motors Limited         0.75           Bajaj Auto Limited         0.74           Coal India Limited         0.73           Indusind Bank Limited         0.72           Divis Laboratories Limited         0.68           UPL Limited         0.66           Wipro Limited         0.65           Hero Motocorp Limited         0.58           Bharat Petroleum Corporation Limited         0.51           SBI Life Insurance Company Limited         0.48		
Apollo HosPitals Enterprise Limited         0.76           Eicher Motors Limited         0.75           Bajaj Auto Limited         0.74           Coal India Limited         0.73           Indusind Bank Limited         0.72           Divis Laboratories Limited         0.68           UPL Limited         0.66           Wipro Limited         0.65           Hero Motocorp Limited         0.58           Bharat Petroleum Corporation Limited         0.51           SBI Life Insurance Company Limited         0.48		
Eicher Motors Limited         0.75           Bajaj Auto Limited         0.74           Coal India Limited         0.73           Indusind Bank Limited         0.72           Divis Laboratories Limited         0.68           UPL Limited         0.66           Wipro Limited         0.65           Hero Motocorp Limited         0.58           Bharat Petroleum Corporation Limited         0.51           SBI Life Insurance Company Limited         0.48		
Bajaj Auto Limited         0.74           Coal India Limited         0.73           Indusind Bank Limited         0.72           Divis Laboratories Limited         0.68           UPL Limited         0.66           Wipro Limited         0.65           Hero Motocorp Limited         0.58           Bharat Petroleum Corporation Limited         0.51           SBI Life Insurance Company Limited         0.48		
Coal India Limited         0.73           Indusind Bank Limited         0.72           Divis Laboratories Limited         0.68           UPL Limited         0.66           Wipro Limited         0.65           Hero Motocorp Limited         0.58           Bharat Petroleum Corporation Limited         0.51           SBI Life Insurance Company Limited         0.48		
Indusind Bank Limited         0.72           Divis Laboratories Limited         0.68           UPL Limited         0.66           Wipro Limited         0.65           Hero Motocorp Limited         0.58           Bharat Petroleum Corporation Limited         0.51           SBI Life Insurance Company Limited         0.48	- , ,	
Divis Laboratories Limited         0.68           UPL Limited         0.66           Wipro Limited         0.65           Hero Motocorp Limited         0.58           Bharat Petroleum Corporation Limited         0.51           SBI Life Insurance Company Limited         0.48		
UPL Limited         0.66           Wipro Limited         0.65           Hero Motocorp Limited         0.58           Bharat Petroleum Corporation Limited         0.51           SBI Life Insurance Company Limited         0.48		
Wipro Limited         0.65           Hero Motocorp Limited         0.58           Bharat Petroleum Corporation Limited         0.51           SBI Life Insurance Company Limited         0.48		
Hero Motocorp Limited         0.58           Bharat Petroleum Corporation Limited         0.51           SBI Life Insurance Company Limited         0.48		
Bharat Petroleum Corporation Limited 0.51 SBI Life Insurance Company Limited 0.48		
SBI Life Insurance Company Limited 0.48		
HDFC Standard Life Insurance Company Limited 0.46		
	HDFC Standard Life Insurance Company Limited	0.46

	0.01
MMI, Deposits, CBLO & Others	0.28
TREP-01 Dec 2022	0.08
Cash & Cash Equivalent	0.20
Asset Allocation Fund	
Government Securities	14.78
7.36% GOI 2052 (MD 12/09/2052)	2.62
0% STRIPS GOI 2040(MD 02/01/2028)	1.52
0% STRIPS GOI 2061(MD 22/08/2029)	1.51
0% STRIPS GOI 2040(MD 02/07/2028)	1.47
0% STRIPS GOI 2040(MD 02/01/2029) 0% STRIPS GOI 2061(MD 22/02/2030)	1.41
7.54% GOI 2036 (MD 23/05/2036)	1.10
0% STRIPS GOI 2033(MD 10/05/2029)	1.05
0% STRIPS GOI 2061(MD 22/08/2027)	1.01
0% STRIPS GOI 2033(MD 10/11/2029)	1.01
7.26% GOI 2032 (MD 22/08/2032) 8.28% GOI (MD 15/02/2032)	0.40
7.88% GOI 2030 (MD 19/03/2030)	0.08
Corporate Debt	4.78
7.79% LIC Housing Finance Ltd NCD (MD 18/10/2024)	1.63
Tata Ind Ltd. Zero Coupon (6.69% XIRR) NCD	1.34
(MD 16/01/2026)	
8.40% Power Grid Corporation NCD (MD 27/05/2030) [L] 8.40% Nuclear Power Corp Of India Ltd (B)	0.51
(MD 28/11/2026) SE	0.42
8.45% HDFC Ltd. NCD Md (18/05/2026) (Series P - 012)	0.42
8.49% NTPC Ltd Bonus NCD Part Redemption MD (25/03/2025) (FV)	0.26
8.32% Power Grid Corporation Of India Ltd NCD	0.21
(MD 23/12/2030	0.21
5.50% Britannia Bonus NCD (MD 03/06/2024)	0.01
Equity	75.72
Reliance Industries Limited	7.48
HDFC Bank Limited	6.08
HDFC Bank Limited ICICI Bank Limited Infosys Limited	6.08 6.03 5.14
ICICI Bank Limited	6.03
ICICI Bank Limited Infosys Limited Housing Development Finance Corporation Larsen And Toubro Limited	6.03 5.14 4.19 3.30
ICICI Bank Limited Infosys Limited Housing Development Finance Corporation Larsen And Toubro Limited Tata Consultancy Services Limited	6.03 5.14 4.19 3.30 2.61
ICICI Bank Limited Infosys Limited Housing Development Finance Corporation Larsen And Toubro Limited	6.03 5.14 4.19 3.30
ICICI Bank Limited Infosys Limited Housing Development Finance Corporation Larsen And Toubro Limited Tata Consultancy Services Limited Hindustan Unilever Limited	6.03 5.14 4.19 3.30 2.61 2.59 2.55 1.77
ICICI Bank Limited Infosys Limited Housing Development Finance Corporation Larsen And Toubro Limited Tata Consultancy Services Limited Hindustan Unilever Limited ITC Limited NTPC Limited Bharti Airtel Limited	6.03 5.14 4.19 3.30 2.61 2.59 2.55 1.77
ICICI Bank Limited Infosys Limited Housing Development Finance Corporation Larsen And Toubro Limited Tata Consultancy Services Limited Hindustan Unilever Limited ITC Limited NTPC Limited Bharti Airtel Limited Ultratech Cement Limited	6.03 5.14 4.19 3.30 2.61 2.59 2.55 1.77 1.76
ICICI Bank Limited Infosys Limited Housing Development Finance Corporation Larsen And Toubro Limited Tata Consultancy Services Limited Hindustan Unilever Limited ITC Limited NTPC Limited Bharti Airtel Limited	6.03 5.14 4.19 3.30 2.61 2.59 2.55 1.77
ICICI Bank Limited Infosys Limited Housing Development Finance Corporation Larsen And Toubro Limited Tata Consultancy Services Limited Hindustan Unilever Limited ITC Limited NTPC Limited Bharti Airtel Limited Ultratech Cement Limited State Bank Of India Kotak Mahindra Bank Limited Bajaj Finance Limited	6.03 5.14 4.19 3.30 2.61 2.59 2.55 1.77 1.76 1.59 1.54
ICICI Bank Limited Infosys Limited Housing Development Finance Corporation Larsen And Toubro Limited Tata Consultancy Services Limited Hindustan Unilever Limited ITC Limited NTPC Limited Bharti Airtel Limited Ultratech Cement Limited State Bank Of India Kotak Mahindra Bank Limited Bajaj Finance Limited Mahindra And Mahindra Limited	6.03 5.14 4.19 3.30 2.61 2.59 2.55 1.77 1.76 1.59 1.54 1.51
ICICI Bank Limited Infosys Limited Housing Development Finance Corporation Larsen And Toubro Limited Tata Consultancy Services Limited Hindustan Unilever Limited ITC Limited NTPC Limited Bharti Airtel Limited Ultratech Cement Limited State Bank Of India Kotak Mahindra Bank Limited Bajaj Finance Limited Mahindra And Mahindra Limited Sun Pharmaceuticals Industries Limited	6.03 5.14 4.19 3.30 2.61 2.59 2.55 1.77 1.76 1.59 1.54 1.51 1.42
ICICI Bank Limited Infosys Limited Housing Development Finance Corporation Larsen And Toubro Limited Tata Consultancy Services Limited Hindustan Unilever Limited ITC Limited NTPC Limited Bharti Airtel Limited Ultratech Cement Limited State Bank Of India Kotak Mahindra Bank Limited Bajaj Finance Limited Mahindra And Mahindra Limited	6.03 5.14 4.19 3.30 2.61 2.59 2.55 1.77 1.76 1.59 1.54 1.51
ICICI Bank Limited Infosys Limited Housing Development Finance Corporation Larsen And Toubro Limited Tata Consultancy Services Limited Hindustan Unilever Limited ITC Limited NTPC Limited Bharti Airtel Limited Ultratech Cement Limited State Bank Of India Kotak Mahindra Bank Limited Bajaj Finance Limited Mahindra And Mahindra Limited Sun Pharmaceuticals Industries Limited Dr Reddy Laboratories Axis Bank Limited HCL Technologies Limited	6.03 5.14 4.19 3.30 2.61 2.59 2.55 1.77 1.76 1.59 1.54 1.51 1.42 1.37
ICICI Bank Limited Infosys Limited Housing Development Finance Corporation Larsen And Toubro Limited Tata Consultancy Services Limited Hindustan Unilever Limited ITC Limited NTPC Limited Bharti Airtel Limited Ultratech Cement Limited State Bank Of India Kotak Mahindra Bank Limited Bajaj Finance Limited Mahindra And Mahindra Limited Sun Pharmaceuticals Industries Limited Dr Reddy Laboratories Axis Bank Limited HCL Technologies Limited Maruti Suzuki India Limited	6.03 5.14 4.19 3.30 2.61 2.59 2.55 1.77 1.76 1.54 1.51 1.42 1.37 1.28 1.19 1.14 1.14
ICICI Bank Limited Infosys Limited Housing Development Finance Corporation Larsen And Toubro Limited Tata Consultancy Services Limited Hindustan Unilever Limited ITC Limited NTPC Limited Bharti Airtel Limited Ultratech Cement Limited State Bank Of India Kotak Mahindra Bank Limited Bajaj Finance Limited Mahindra And Mahindra Limited Sun Pharmaceuticals Industries Limited Dr Reddy Laboratories Axis Bank Limited HCL Technologies Limited Maruti Suzuki India Limited Bharat Electronics Limited	6.03 5.14 4.19 3.30 2.61 2.59 2.55 1.77 1.76 1.59 1.51 1.42 1.37 1.28 1.19 1.14 1.14 1.12
ICICI Bank Limited Infosys Limited Housing Development Finance Corporation Larsen And Toubro Limited Tata Consultancy Services Limited Hindustan Unilever Limited ITC Limited NTPC Limited Bharti Airtel Limited Ultratech Cement Limited State Bank Of India Kotak Mahindra Bank Limited Bajaj Finance Limited Mahindra And Mahindra Limited Sun Pharmaceuticals Industries Limited Dr Reddy Laboratories Axis Bank Limited HCL Technologies Limited Maruti Suzuki India Limited Bharat Electronics Limited Bharat Electronics Limited Asian Paints Limited	6.03 5.14 4.19 3.30 2.61 2.59 2.55 1.77 1.76 1.59 1.51 1.42 1.37 1.28 1.19 1.14 1.14 1.12 1.05 1.00
ICICI Bank Limited Infosys Limited Housing Development Finance Corporation Larsen And Toubro Limited Tata Consultancy Services Limited Hindustan Unilever Limited ITC Limited NTPC Limited Bharti Airtel Limited Ultratech Cement Limited State Bank Of India Kotak Mahindra Bank Limited Bajaj Finance Limited Mahindra And Mahindra Limited Sun Pharmaceuticals Industries Limited Dr Reddy Laboratories Axis Bank Limited HCL Technologies Limited Maruti Suzuki India Limited Bharat Electronics Limited	6.03 5.14 4.19 3.30 2.61 2.59 2.55 1.77 1.76 1.59 1.51 1.42 1.37 1.28 1.19 1.14 1.14 1.12
ICICI Bank Limited Infosys Limited Housing Development Finance Corporation Larsen And Toubro Limited Tata Consultancy Services Limited Hindustan Unilever Limited ITC Limited NTPC Limited Bharti Airtel Limited Ultratech Cement Limited State Bank Of India Kotak Mahindra Bank Limited Bajaj Finance Limited Mahindra And Mahindra Limited Sun Pharmaceuticals Industries Limited Dr Reddy Laboratories Axis Bank Limited HCL Technologies Limited Maruti Suzuki India Limited Bharat Electronics Limited Bharat Electronics Limited Asian Paints Limited Cipla Limited FV 2 Mahindra Logistics Limited Power Grid Corporation Of India Limited	6.03 5.14 4.19 3.30 2.61 2.59 2.55 1.77 1.76 1.59 1.54 1.51 1.42 1.37 1.28 1.19 1.14 1.14 1.12 1.05 1.05 1.08 1.08 1.09
ICICI Bank Limited Infosys Limited Housing Development Finance Corporation Larsen And Toubro Limited Tata Consultancy Services Limited Hindustan Unilever Limited ITC Limited NTPC Limited Bharti Airtel Limited Ultratech Cement Limited State Bank Of India Kotak Mahindra Bank Limited Bajaj Finance Limited Mahindra And Mahindra Limited Sun Pharmaceuticals Industries Limited Dr Reddy Laboratories Axis Bank Limited HCL Technologies Limited Maruti Suzuki India Limited Bharat Electronics Limited Asian Paints Limited Cipla Limited FV 2 Mahindra Logistics Limited Power Grid Corporation Of India Limited Dabur India Limited	6.03 5.14 4.19 3.30 2.61 2.59 2.55 1.77 1.76 1.54 1.51 1.42 1.37 1.28 1.19 1.14 1.12 1.05 1.00 0.85 0.81 0.78 0.74
ICICI Bank Limited Infosys Limited Housing Development Finance Corporation Larsen And Toubro Limited Tata Consultancy Services Limited Hindustan Unilever Limited ITC Limited NTPC Limited Bharti Airtel Limited Ultratech Cement Limited State Bank Of India Kotak Mahindra Bank Limited Bajaj Finance Limited Mahindra And Mahindra Limited Sun Pharmaceuticals Industries Limited Dr Reddy Laboratories Axis Bank Limited HCL Technologies Limited Maruti Suzuki India Limited Bharat Electronics Limited Asian Paints Limited Cipla Limited Usual Finited Asian Paints Limited Asian Paints Limited Domer Grid Corporation Of India Limited Dabur India Limited Dabur India Limited Dabur India Limited Dabur India Limited	6.03 5.14 4.19 3.30 2.61 2.59 2.55 1.77 1.76 1.59 1.51 1.42 1.37 1.28 1.19 1.14 1.12 1.05 1.00 0.85 0.81 0.74 0.73
ICICI Bank Limited Infosys Limited Housing Development Finance Corporation Larsen And Toubro Limited Tata Consultancy Services Limited Hindustan Unilever Limited ITC Limited NTPC Limited Bharti Airtel Limited Ultratech Cement Limited State Bank Of India Kotak Mahindra Bank Limited Bajaj Finance Limited Mahindra And Mahindra Limited Sun Pharmaceuticals Industries Limited Dr Reddy Laboratories Axis Bank Limited HCL Technologies Limited Maruti Suzuki India Limited Bharat Electronics Limited Asian Paints Limited Cipla Limited FV 2 Mahindra Logistics Limited Power Grid Corporation Of India Limited Dabur India Limited	6.03 5.14 4.19 3.30 2.61 2.59 2.55 1.77 1.76 1.54 1.51 1.42 1.37 1.28 1.19 1.14 1.12 1.05 1.00 0.85 0.81 0.78 0.74
ICICI Bank Limited Infosys Limited Housing Development Finance Corporation Larsen And Toubro Limited Tata Consultancy Services Limited Hindustan Unilever Limited ITC Limited NTPC Limited Bharti Airtel Limited Ultratech Cement Limited State Bank Of India Kotak Mahindra Bank Limited Bajaj Finance Limited Mahindra And Mahindra Limited Sun Pharmaceuticals Industries Limited Dr Reddy Laboratories Axis Bank Limited HCL Technologies Limited Maruti Suzuki India Limited Bharat Electronics Limited Bharat Electronics Limited Asian Paints Limited Cipla Limited FV 2 Mahindra Logistics Limited Power Grid Corporation Of India Limited Uestlife Development Limited Tata Power Company Limited Tata Motors Limited Tata Motors Limited Honeywell Automation India Ltd	6.03 5.14 4.19 3.30 2.61 2.59 2.55 1.77 1.76 1.59 1.54 1.51 1.42 1.37 1.21 1.14 1.14 1.12 1.05 1.05 1.08 0.85 0.81 0.78 0.74 0.78 0.69 0.69 0.69 0.68
ICICI Bank Limited Infosys Limited Housing Development Finance Corporation Larsen And Toubro Limited Tata Consultancy Services Limited Hindustan Unilever Limited ITC Limited NTPC Limited Bharti Airtel Limited Ultratech Cement Limited State Bank Of India Kotak Mahindra Bank Limited Bajaj Finance Limited Mahindra And Mahindra Limited Sun Pharmaceuticals Industries Limited Dr Reddy Laboratories Axis Bank Limited HCL Technologies Limited Maruti Suzuki India Limited Bharat Electronics Limited Asian Paints Limited Cipla Limited FV 2 Mahindra Logistics Limited Power Grid Corporation Of India Limited Uset India Limited Dabur India Limited Tata Power Company Limited Tata Motors Limited Honeywell Automation India Ltd SBI Life Insurance Company Limited	6.03 5.14 4.19 3.30 2.61 2.59 2.55 1.77 1.76 1.59 1.54 1.51 1.42 1.37 1.28 1.19 1.14 1.14 1.12 1.05 1.05 1.05 1.078 0.74 0.73 0.69 0.68 0.68
ICICI Bank Limited Infosys Limited Housing Development Finance Corporation Larsen And Toubro Limited Tata Consultancy Services Limited Hindustan Unilever Limited ITC Limited NTPC Limited Bharti Airtel Limited Ultratech Cement Limited State Bank Of India Kotak Mahindra Bank Limited Bajaj Finance Limited Mahindra And Mahindra Limited Sun Pharmaceuticals Industries Limited Dr Reddy Laboratories Axis Bank Limited HCL Technologies Limited Maruti Suzuki India Limited Bharat Electronics Limited Asian Paints Limited Cipla Limited FV 2 Mahindra Logistics Limited Power Grid Corporation Of India Limited Dabur India Limited Westlife Development Limited Tata Power Company Limited Tata Motors Limited Tata Steel Limited	6.03 5.14 4.19 3.30 2.61 2.59 2.55 1.77 1.76 1.54 1.51 1.42 1.37 1.28 1.19 1.14 1.12 1.05 1.00 0.85 0.78 0.74 0.73 0.69 0.68 0.68 0.68
ICICI Bank Limited Infosys Limited Housing Development Finance Corporation Larsen And Toubro Limited Tata Consultancy Services Limited Hindustan Unilever Limited ITC Limited NTPC Limited Bharti Airtel Limited Ultratech Cement Limited State Bank Of India Kotak Mahindra Bank Limited Bajaj Finance Limited Mahindra And Mahindra Limited Sun Pharmaceuticals Industries Limited Dr Reddy Laboratories Axis Bank Limited HCL Technologies Limited Maruti Suzuki India Limited Bharat Electronics Limited Asian Paints Limited Cipla Limited FV 2 Mahindra Logistics Limited Power Grid Corporation Of India Limited Uset India Limited Dabur India Limited Tata Power Company Limited Tata Motors Limited Honeywell Automation India Ltd SBI Life Insurance Company Limited	6.03 5.14 4.19 3.30 2.61 2.59 2.55 1.77 1.76 1.59 1.54 1.51 1.42 1.37 1.28 1.19 1.14 1.14 1.12 1.05 1.05 1.05 1.078 0.74 0.73 0.69 0.68 0.68
ICICI Bank Limited Infosys Limited Housing Development Finance Corporation Larsen And Toubro Limited Tata Consultancy Services Limited Hindustan Unilever Limited ITC Limited NTPC Limited Bharti Airtel Limited Ultratech Cement Limited State Bank Of India Kotak Mahindra Bank Limited Bajaj Finance Limited Mahindra And Mahindra Limited Sun Pharmaceuticals Industries Limited Dr Reddy Laboratories Axis Bank Limited HCL Technologies Limited Maruti Suzuki India Limited Bharat Electronics Limited Asian Paints Limited Cipla Limited FV 2 Mahindra Logistics Limited Dabur India Limited Uwestlife Development Limited Tata Power Company Limited Tata Motors Limited Honeywell Automation India Ltd SBI Liffe Insurance Company Limited Tata Steel Limited Tata Steel Limited Tata Chemicals Limited	6.03 5.14 4.19 3.30 2.61 1.77 1.76 1.59 1.51 1.42 1.37 1.28 1.19 1.14 1.12 1.05 1.00 0.85 0.87 0.74 0.73 0.69 0.68 0.68 0.65 0.65
ICICI Bank Limited Infosys Limited Housing Development Finance Corporation Larsen And Toubro Limited Tata Consultancy Services Limited Hindustan Unilever Limited ITC Limited NTPC Limited Bharti Airtel Limited Ultratech Cement Limited State Bank Of India Kotak Mahindra Bank Limited Bajaj Finance Limited Mahindra And Mahindra Limited Sun Pharmaceuticals Industries Limited Dr Reddy Laboratories Axis Bank Limited HCL Technologies Limited Maruti Suzuki India Limited Bharat Electronics Limited Bharat Electronics Limited Cipla Limited FV 2 Mahindra Logistics Limited Power Grid Corporation Of India Limited Dabur India Limited Westlife Development Limited Tata Power Company Limited Tata Steel Limited Tata Chemicals Limited Tata Chamindra Limited Tata Chemicals Limited Tato Limited Tata Chemicals Limited	6.03 5.14 4.19 3.30 2.61 1.77 1.76 1.59 1.54 1.51 1.42 1.37 1.28 1.19 1.14 1.14 1.12 1.05
ICICI Bank Limited Infosys Limited Housing Development Finance Corporation Larsen And Toubro Limited Tata Consultancy Services Limited Hindustan Unilever Limited ITC Limited NTPC Limited Bharti Airtel Limited Ultratech Cement Limited State Bank Of India Kotak Mahindra Bank Limited Bajaj Finance Limited Mahindra And Mahindra Limited Sun Pharmaceuticals Industries Limited Dr Reddy Laboratories Axis Bank Limited HCL Technologies Limited Maruti Suzuki India Limited Bharat Electronics Limited Asian Paints Limited Cipla Limited FV 2 Mahindra Logistics Limited Power Grid Corporation Of India Limited Dabur India Limited Westlife Development Limited Tata Power Company Limited Honeywell Automation India Ltd SBI Life Insurance Company Limited Tata Chemicals Limited Tata Chemicals Limited Tech Mahindra Limited Tech Mahindra Limited Tata Chemicals Limited Ashok Leyland Limited FV 1 Bata India Limited	6.03 5.14 4.19 3.30 2.61 2.59 2.55 1.77 1.76 1.54 1.51 1.42 1.37 1.28 1.19 1.14 1.14 1.12 1.05 1.00 0.85 0.61 0.78 0.74 0.73 0.69 0.68 0.65
ICICI Bank Limited Infosys Limited Housing Development Finance Corporation Larsen And Toubro Limited Tata Consultancy Services Limited Hindustan Unilever Limited ITC Limited NTPC Limited Bharti Airtel Limited Ultratech Cement Limited State Bank Of India Kotak Mahindra Bank Limited Bajaj Finance Limited Mahindra And Mahindra Limited Sun Pharmaceuticals Industries Limited Dr Reddy Laboratories Axis Bank Limited HCL Technologies Limited Maruti Suzuki India Limited Bharat Electronics Limited Asian Paints Limited Cipla Limited FV 2 Mahindra Logistics Limited Power Grid Corporation Of India Limited Dabur India Limited Westlife Development Limited Tata Power Company Limited Tata Motors Limited Tata Steel Limited Tata Steel Limited Tata Chemicals Limited Tata Chemicals Limited Tata Chemicals Limited Tata Chemicals Limited Tata Newla Limited Tata Chemicals Limited Tata Chemicals Limited Tata Chemicals Limited Tata Chemicals Limited Tata Limited Wipro Limited Ashok Leyland Limited FV 1 Bata India Limited Sona BLW Precision Forgings Limited	6.03 5.14 4.19 3.30 2.61 2.59 2.55 1.77 1.76 1.59 1.54 1.51 1.42 1.37 1.28 1.19 1.14 1.12 1.05 1.00 0.85 0.61 0.78 0.74 0.73 0.69 0.68 0.65 0.65 0.65 0.65 0.62 0.55 0.47 0.45
ICICI Bank Limited Infosys Limited Housing Development Finance Corporation Larsen And Toubro Limited Tata Consultancy Services Limited Hindustan Unilever Limited ITC Limited NTPC Limited Bharti Airtel Limited Ultratech Cement Limited State Bank Of India Kotak Mahindra Bank Limited Bajaj Finance Limited Mahindra And Mahindra Limited Sun Pharmaceuticals Industries Limited Dr Reddy Laboratories Axis Bank Limited HCL Technologies Limited Maruti Suzuki India Limited Bharat Electronics Limited Asian Paints Limited Cipla Limited FV 2 Mahindra Logistics Limited Power Grid Corporation Of India Limited Dabur India Limited Westlife Development Limited Tata Power Company Limited Honeywell Automation India Ltd SBI Life Insurance Company Limited Tata Chemicals Limited Tata Chemicals Limited Tech Mahindra Limited Tech Mahindra Limited Tata Chemicals Limited Ashok Leyland Limited FV 1 Bata India Limited	6.03 5.14 4.19 3.30 2.61 2.59 2.55 1.77 1.76 1.54 1.51 1.42 1.37 1.28 1.19 1.14 1.14 1.12 1.05 1.00 0.85 0.61 0.78 0.74 0.73 0.69 0.68 0.65
ICICI Bank Limited Infosys Limited Housing Development Finance Corporation Larsen And Toubro Limited Tata Consultancy Services Limited Hindustan Unilever Limited ITC Limited NTPC Limited Bharti Airtel Limited Ultratech Cement Limited State Bank Of India Kotak Mahindra Bank Limited Bajaj Finance Limited Mahindra And Mahindra Limited Sun Pharmaceuticals Industries Limited Dr Reddy Laboratories Axis Bank Limited HCL Technologies Limited Maruti Suzuki India Limited Bharat Electronics Limited Bharat Electronics Limited Asian Paints Limited Cipla Limited FV 2 Mahindra Logistics Limited Power Grid Corporation Of India Limited Dabur India Limited Westlife Development Limited Tata Power Company Limited Tata Steel Limited Tata Steel Limited Tata Steel Limited Tata Chemicals Limited Tata Chemicals Limited Tata Chemicals Limited Tata Motors Limited Tata Chemicals Limited Tata Chemicals Limited Tata Chemicals Limited Tata Chemicals Limited Tata Dabur Limited Wipro Limited Wipro Limited Nona BLW Precision Forgings Limited HDFC Standard Life Insurance Company Limited Indian Oil Corporation Limited Undian Oil Corporation Limited	6.03 5.14 4.19 3.30 2.61 1.77 1.76 1.59 1.51 1.42 1.37 1.28 1.19 1.14 1.12 1.05 1.00 0.85 0.74 0.73 0.69 0.68 0.65 0.65 0.65 0.65 0.65 0.65 0.47 0.45 0.45
ICICI Bank Limited Infosys Limited Housing Development Finance Corporation Larsen And Toubro Limited Tata Consultancy Services Limited Hindustan Unilever Limited ITC Limited NTPC Limited Bharti Airtel Limited Ultratech Cement Limited State Bank Of India Kotak Mahindra Bank Limited Bajaj Finance Limited Mahindra And Mahindra Limited Sun Pharmaceuticals Industries Limited Dr Reddy Laboratories Axis Bank Limited HCL Technologies Limited Maruti Suzuki India Limited Bhart Electronics Limited Cipla Limited FV 2 Mahindra Logistics Limited Power Grid Corporation Of India Limited Dabur India Limited Hoswer Grid Corporation Of India Limited Tata Power Company Limited Tata Power Company Limited Tata Steel Limited Tata Steel Limited Tata Company Limited Tata Chemicals Limited	6.03 5.14 4.19 3.30 2.61 2.59 2.55 1.77 1.76 1.59 1.54 1.51 1.42 1.37 1.21 1.14 1.14 1.12 1.00 0.85 0.81 0.78 0.73 0.69 0.68 0.68 0.65 0.65 0.62 0.57 0.45 0.44

UPL Limited	0.40
Tata Consumer Products Ltd	0.40
Cholamandalam Investment And Finance Company	0.38
Limited Britannia Industries Limited	0.38
Divis Laboratories Limited	0.36
SBI Cards And Payments Services Limited	0.37
ACC Limited	0.35
Bajaj Auto Limited	0.33
Bharat Forge Limited FV 2	0.26
PI Industries Limited	0.26
Crompton Greaves Consumer Electricals Limited	0.23
Page Industries Limited	0.22
Zee Entertainment Enterprises Limited	0.20
MANUEL CONTROL OF CONT	4.71
MMI, Deposits, CBLO & Others	
Aditya Birla Sun Life Banking ETF	3.38
Nippon India ETF Bank BEES	0.88
TREP-01 Dec 2022	0.13
Cash & Cash Equivalent	0.32
MNC Fund	
Government Securities	2.69
0% STRIPS GOI 2051(MD 15/12/2026)	2.59
0% STRIPS GOI 2061(MD 22/02/2027)	0.07
0% STRIPS GOI 2061(MD 22/02/2028)	0.03
Corporate Debt	0.01
5.50% Britannia Bonus NCD (MD 03/06/2024)	0.01
Equity  Nestle India Limited	93.23
	8.26
Glaxosmithkline Pharmaceuticals Limited	6.69
Oracle Financial Services Software Limited	5.74
Abbott India Ltd	4.83
Hindustan Unilever Limited	4.80
Maruti Suzuki India Limited	4.79
Honeywell Automation India Ltd	3.88
EPL Limited	3.32
GE Power India Limited	3.14
ABB India Limited	3.12
GMM Pfaudler Limited	3.11
Mphasis Limited	2.70
United SPirits Limited	2.64
3M India Ltd	2.51
Whirlpool Of India Limited  ACC Limited	2.47
Siemens Limited	2.30
Bosch Limited	2.17
Bata India Limited	2.10
Data Illula Elitliteu	2.10
Colgate Palmolive India Limited	2.05
Colgate Palmolive India Limited	2.05
Timken India Limited	2.03
Timken India Limited Cummins India Limited FV 2	2.03 1.90
Timken India Limited Cummins India Limited FV 2 CRISIL Limited	2.03 1.90 1.78
Timken India Limited Cummins India Limited FV 2 CRISIL Limited BASF India Limited	2.03 1.90 1.78 1.74
Timken India Limited Cummins India Limited FV 2 CRISIL Limited	2.03 1.90 1.78 1.74 1.73
Timken India Limited Cummins India Limited FV 2 CRISIL Limited BASF India Limited Sanofi India Limited Wabco India Limited	2.03 1.90 1.78 1.74 1.73 1.71
Timken India Limited Cummins India Limited FV 2 CRISIL Limited BASF India Limited Sanofi India Limited Wabco India Limited Bayer Cropscience Limited	2.03 1.90 1.78 1.74 1.73 1.71 1.68
Timken India Limited Cummins India Limited FV 2 CRISIL Limited BASF India Limited Sanofi India Limited Wabco India Limited	2.03 1.90 1.78 1.74 1.73 1.71 1.68 1.59
Timken India Limited Cummins India Limited FV 2 CRISIL Limited BASF India Limited Sanofi India Limited Wabco India Limited Bayer Cropscience Limited Kansai Nerolac Paints Limited	2.03 1.90 1.78 1.74 1.73 1.71 1.68 1.59
Timken India Limited Cummins India Limited FV 2 CRISIL Limited BASF India Limited Sanofi India Limited Wabco India Limited Wabco India Limited Bayer Cropscience Limited Kansai Nerolac Paints Limited Grindwell Norton Limited SKF India Limited	2.03 1.90 1.78 1.74 1.73 1.71 1.68 1.59 1.56
Timken India Limited Cummins India Limited FV 2 CRISIL Limited BASF India Limited Sanofi India Limited Wabco India Limited Bayer Cropscience Limited Kansai Nerolac Paints Limited Grindwell Norton Limited	2.03 1.90 1.78 1.74 1.73 1.71 1.68 1.59
Timken India Limited Cummins India Limited FV 2 CRISIL Limited BASF India Limited Sanofi India Limited Wabco India Limited Wabco India Limited Bayer Cropscience Limited Kansai Nerolac Paints Limited Grindwell Norton Limited SKF India Limited Heidelbergcement India Limited	2.03 1.90 1.78 1.74 1.73 1.71 1.68 1.59 1.56 1.46
Timken India Limited Cummins India Limited FV 2 CRISIL Limited BASF India Limited Sanofi India Limited Wabco India Limited Wabco India Limited Wash Erropscience Limited Kansai Nerolac Paints Limited Grindwell Norton Limited SKF India Limited Heidelbergcement India Limited Pfizer Limited Goodyear India Limited	2.03 1.90 1.78 1.74 1.73 1.71 1.68 1.59 1.56 1.46 1.34 1.27
Timken India Limited Cummins India Limited FV 2 CRISIL Limited BASF India Limited BASF India Limited Sanofi India Limited Wabco India Limited Bayer Cropscience Limited Kansai Nerolac Paints Limited Grindwell Norton Limited SKF India Limited Heidelbergcement India Limited Pfizer Limited Goodyear India Limited MMI, Deposits, CBLO & Others	2.03 1.90 1.78 1.74 1.73 1.71 1.68 1.59 1.56 1.46 1.34 1.27 0.65
Timken India Limited Cummins India Limited FV 2 CRISIL Limited BASF India Limited BASF India Limited Sanofi India Limited Wabco India Limited Bayer Cropscience Limited Kansai Nerolac Paints Limited Grindwell Norton Limited SKF India Limited Heidelbergcement India Limited Pfizer Limited Goodyear India Limited  MMI, Deposits, CBLO & Others TREP-01 Dec 2022	2.03 1.90 1.78 1.74 1.73 1.71 1.68 1.59 1.56 1.46 1.34 1.27 0.65
Timken India Limited Cummins India Limited FV 2 CRISIL Limited BASF India Limited BASF India Limited Sanofi India Limited Wabco India Limited Wabco India Limited Bayer Cropscience Limited Kansai Nerolac Paints Limited Grindwell Norton Limited SKF India Limited Heidelbergcement India Limited Pfizer Limited Goodyear India Limited  MMI, Deposits, CBLO & Others TREP-01 Dec 2022 Cash & Cash Equivalent	2.03 1.90 1.78 1.74 1.73 1.71 1.68 1.59 1.56 1.46 1.34 1.27 0.65
Timken India Limited Cummins India Limited FV 2 CRISIL Limited BASF India Limited BASF India Limited Sanofi India Limited Wabco India Limited Bayer Cropscience Limited Kansai Nerolac Paints Limited Grindwell Norton Limited SKF India Limited Heidelbergcement India Limited Pfizer Limited Goodyear India Limited  MMI, Deposits, CBLO & Others TREP-01 Dec 2022	2.03 1.90 1.78 1.74 1.73 1.71 1.68 1.59 1.56 1.46 1.34 1.27 0.65
Timken India Limited Cummins India Limited FV 2 CRISIL Limited BASF India Limited Sanofi India Limited Wabco India Limited Bayer Cropscience Limited Bayer Cropscience Limited Kansai Nerolac Paints Limited Grindwell Norton Limited SKF India Limited Heidelbergcement India Limited Pfizer Limited Goodyear India Limited  MMI, Deposits, CBLO & Others TREP-01 Dec 2022 Cash & Cash Equivalent	2.03 1.90 1.78 1.74 1.73 1.71 1.68 1.59 1.56 1.46 1.34 1.27 0.65 4.03 0.03
Timken India Limited Cummins India Limited FV 2 CRISIL Limited BASF India Limited BASF India Limited Sanofi India Limited Wabco India Limited Bayer Cropscience Limited Kansai Nerolac Paints Limited Grindwell Norton Limited SKF India Limited Heidelbergcement India Limited Pfizer Limited Goodyear India Limited  MMI, Deposits, CBLO & Others TREP-01 Dec 2022 Cash & Cash Equivalent	2.03 1.90 1.78 1.74 1.73 1.71 1.68 1.59 1.56 1.46 1.34 1.27 0.65 4.03 0.03
Timken India Limited Cummins India Limited FV 2 CRISIL Limited BASF India Limited Sanofi India Limited Wabco India Limited Bayer Cropscience Limited Bayer Cropscience Limited Kansai Nerolac Paints Limited Grindwell Norton Limited SKF India Limited Heidelbergcement India Limited Pfizer Limited Goodyear India Limited  MMI, Deposits, CBLO & Others TREP-01 Dec 2022 Cash & Cash Equivalent  Platinum Premier Fund  MMI, Deposits, CBLO & Others	2.03 1.90 1.78 1.74 1.73 1.71 1.68 1.59 1.56 1.46 1.34 1.27 0.65 4.03 0.03
Timken India Limited Cummins India Limited FV 2 CRISIL Limited BASF India Limited Sanofi India Limited Wabco India Limited Bayer Cropscience Limited Kansai Nerolac Paints Limited Grindwell Norton Limited SKF India Limited Heidelbergcement India Limited Pfizer Limited Goodyear India Limited  MMI, Deposits, CBLO & Others TREP-01 Dec 2022 Cash & Cash Equivalent  MMI, Deposits, CBLO & Others TREP-01 Dec 2022 Cash & Cash Equivalent	2.03 1.90 1.78 1.74 1.73 1.71 1.68 1.59 1.56 1.46 1.34 1.27 0.65 4.03 0.03
Timken India Limited Cummins India Limited FV 2 CRISIL Limited BASF India Limited BASF India Limited Sanofi India Limited Wabco India Limited Bayer Cropscience Limited Kansai Nerolac Paints Limited Grindwell Norton Limited SKF India Limited Heidelbergcement India Limited Pfizer Limited Goodyear India Limited  MMI, Deposits, CBLO & Others TREP-01 Dec 2022 Cash & Cash Equivalent  MMI, Deposits, CBLO & Others TREP-01 Dec 2022 Cash & Cash Equivalent  Platinum Premier Fund  MMI, Deposits, CBLO & Others TREP-01 Dec 2022 Cash & Cash Equivalent	2.03 1.90 1.78 1.74 1.73 1.71 1.68 1.59 1.56 1.46 1.34 1.27 0.65 4.03 0.03
Timken India Limited Cummins India Limited FV 2 CRISIL Limited BASF India Limited BASF India Limited Sanofi India Limited Wabco India Limited Bayer Cropscience Limited Kansai Nerolac Paints Limited Grindwell Norton Limited SKF India Limited Heidelbergcement India Limited Pfizer Limited Goodyear India Limited  MMI, Deposits, CBLO & Others TREP-01 Dec 2022 Cash & Cash Equivalent  MMI, Deposits, CBLO & Others TREP-01 Dec 2022 Cash & Cash Equivalent  Platinum Premier Fund  MMI, Deposits, CBLO & Others TREP-01 Dec 2022 Cash & Cash Equivalent  Platinum Advantage Fund Government Securities	2.03 1.90 1.78 1.74 1.73 1.71 1.68 1.59 1.56 1.46 1.34 1.27 0.65 4.06 4.03 0.03
Timken India Limited Cummins India Limited FV 2 CRISIL Limited BASF India Limited Sanofi India Limited Wabco India Limited Bayer Cropscience Limited Bayer Cropscience Limited Kansai Nerolac Paints Limited Grindwell Norton Limited SKF India Limited Heidelbergcement India Limited Pfizer Limited Goodyear India Limited MMI, Deposits, CBLO & Others TREP-01 Dec 2022 Cash & Cash Equivalent  Platinum Premier Fund MMI, Deposits, CBLO & Others TREP-01 Dec 2022 Cash & Cash Equivalent  Platinum Advantage Fund Government Securities 364 Days TBill (MD 20/04/2023)	2.03 1.90 1.78 1.74 1.73 1.71 1.68 1.59 1.56 1.46 1.34 1.27 0.65 4.03 0.03
Timken India Limited Cummins India Limited FV 2 CRISIL Limited BASF India Limited Sanofi India Limited Wabco India Limited Wabco India Limited Bayer Cropscience Limited Kansai Nerolac Paints Limited Grindwell Norton Limited SKF India Limited Heidelbergcement India Limited Pfizer Limited Goodyear India Limited  MMI, Deposits, CBLO & Others TREP-01 Dec 2022 Cash & Cash Equivalent  Platinum Premier Fund  MMI, Deposits, CBLO & Others TREP-01 Dec 2022 Cash & Cash Equivalent  Platinum Advantage Fund Government Securities 364 Days TBill (MD 20/04/2023) 0% STRIPS GOI 2051 (MD 15/12/2022)	2.03 1.90 1.78 1.74 1.73 1.71 1.68 1.59 1.56 1.46 1.34 1.27 0.65 4.03 0.03 100.00 83.07 16.93
Timken India Limited Cummins India Limited FV 2 CRISIL Limited BASF India Limited BASF India Limited Sanofi India Limited Wabco India Limited Wabco India Limited Bayer Cropscience Limited Kansai Nerolac Paints Limited Grindwell Norton Limited SKF India Limited Heidelbergcement India Limited Pfizer Limited Goodyear India Limited  MMI, Deposits, CBLO & Others TREP-01 Dec 2022 Cash & Cash Equivalent  Platinum Premier Fund  MMI, Deposits, CBLO & Others TREP-01 Dec 2022 Cash & Cash Equivalent  Platinum Advantage Fund Government Securities 364 Days TBill (MD 20/04/2023) 0% STRIPS GOI 2051 (MD 15/12/2022) 0% STRIPS GOI 2051 (MD 15/16/2022)	2.03 1.90 1.78 1.74 1.73 1.71 1.68 1.59 1.56 1.46 1.34 1.27 0.65 4.03 0.03  100.00 83.07 16.93  72.28 39.02 10.07 9.74
Timken India Limited Cummins India Limited FV 2 CRISIL Limited BASF India Limited BASF India Limited Sanofi India Limited Wabco India Limited Bayer Cropscience Limited Bayer Cropscience Limited Kansai Nerolac Paints Limited Grindwell Norton Limited SKF India Limited Heidelbergcement India Limited Pfizer Limited Goodyear India Limited  MMI, Deposits, CBLO & Others TREP-01 Dec 2022 Cash & Cash Equivalent  Platinum Premier Fund  MMI, Deposits, CBLO & Others TREP-01 Dec 2022 Cash & Cash Equivalent  Platinum Advantage Fund  Government Securities 364 Days TBill (MD 20/04/2023) 0% STRIPS GOI 2051 (MD 15/12/2022) 0% STRIPS GOI 2051 (MD 15/06/2023) 364 Days TBill (MD 12/01/2022)	2.03 1.90 1.78 1.74 1.73 1.71 1.68 1.59 1.56 1.46 1.34 1.27 0.65 4.03 0.03  100.00 83.07 16.93  72.28 39.02 10.07 9.74 8.08
Timken India Limited Cummins India Limited FV 2 CRISIL Limited BASF India Limited BASF India Limited Sanofi India Limited Wabco India Limited Wabco India Limited Bayer Cropscience Limited Kansai Nerolac Paints Limited Grindwell Norton Limited SKF India Limited Heidelbergcement India Limited Pfizer Limited Goodyear India Limited  MMI, Deposits, CBLO & Others TREP-01 Dec 2022 Cash & Cash Equivalent  Platinum Premier Fund  MMI, Deposits, CBLO & Others TREP-01 Dec 2022 Cash & Cash Equivalent  Platinum Advantage Fund Government Securities 364 Days TBill (MD 20/04/2023) 0% STRIPS GOI 2051 (MD 15/12/2022) 0% STRIPS GOI 2051 (MD 15/16/2022)	2.03 1.90 1.78 1.74 1.73 1.71 1.68 1.59 1.56 1.46 1.34 1.27 0.65 4.03 0.03  100.00 83.07 16.93  72.28 39.02 10.07 9.74
Timken India Limited Cummins India Limited FV 2 CRISIL Limited BASF India Limited BASF India Limited Sanofi India Limited Wabco India Limited Wabco India Limited Bayer Cropscience Limited Kansai Nerolac Paints Limited Grindwell Norton Limited SKF India Limited Heidelbergcement India Limited Pfizer Limited Goodyear India Limited  MMI, Deposits, CBLO & Others TREP-01 Dec 2022 Cash & Cash Equivalent  Platinum Premier Fund  MMI, Deposits, CBLO & Others TREP-01 Dec 2022 Cash & Cash Equivalent  Platinum Advantage Fund  Government Securities 364 Days TBill (MD 20/04/2023) 0% STRIPS GOI 2051 (MD 15/12/2022) 0% STRIPS GOI 2051 (MD 15/106/2023) 364 Days TBill (MD 12/01/2023)	2.03 1.90 1.78 1.74 1.73 1.71 1.68 1.59 1.56 1.46 1.34 1.27 0.65 4.03 0.03  100.00 83.07 16.93  72.28 39.02 10.07 9.74 8.08

5.48% Cholamandalam Invt And Fin Co Ltd NCD	
(MD 30/12/2022)	9.92
8.49% NTPC Ltd Bonus NCD Part Redemption	1.59
MD (25/03/2025) (FV)	
9.15% ICICI Bank Ltd NCD (MD 31/12/2022)	0.18
MMI, Deposits, CBLO & Others	16.03
TREP-01 Dec 2022	15.42
Cash & Cash Equivalent	0.61
Titanium 1 Fund	
MMI, Deposits, CBLO & Others	100.00
MMI, Deposits, CBLO & Others	100.00
Cash & Cash Equivalent	100.00
Foresight Fund - SP	
i orosigni i ana or	
Government Securities	81.90
364 Days TBill (MD 16/02/2023)	81.90
Corporate Debt	2.93
8.49% NTPC Ltd Bonus NCD Part Redemption MD	2.93
(25/03/2025) (FV)	
MMI, Deposits, CBLO & Others	15.17
TREP-01 Dec 2022	14.88
Cash & Cash Equivalent	0.28
Foresight Fund - FP	
roresignit runu - rr	
Government Securities	44.75
364 Days TBill (MD 16/03/2023)	3.86
0% STRIPS GOI 2051(MD 15/12/2025)	3.77
6.65% Fertiliser GOI Bond 2023 (MD 29/01/2023)	3.77
364 Days TBill (MD 27/04/2023)	3.41
0% STRIPS GOI 2051(MD 15/06/2026)	2.37
0% STRIPS GOI 2033(MD 10/05/2023)	2.32
0% STRIPS GOI 2033(MD 10/11/2023)	2.24
0% STRIPS GOI 2036(MD 07/06/2023)	2.10
0% STRIPS GOI 2036(MD 07/12/2023)	2.03
0% STRIPS GOI 2036(MD 07/06/2024)	1.96
364 Days TBill (MD 16/02/2023) 0% STRIPS GOI 2040(MD 02/01/2023)	1.72 1.56
0% STRIPS GOI 2051(MD 15/12/2023)	1.51
0% STRIPS GOI 2040(MD 02/07/2023)	1.50
0% STRIPS GOI 2061(MD 22/02/2023)	1.45
0% STRIPS GOI 2051(MD 15/12/2024)	1.41
0% STRIPS GOI 2051(MD 15/06/2025)	1.36
0% STRIPS GOI 2040(MD 02/07/2025)	1.31
0% STRIPS GOI 2041Md 12/12/2022	1.28
0% STRIPS GOI 2041 (MD 12/06/2023)	1.24
0% STRIPS GOI 2041 (MD 12/12/2023)	1.19
0% STRIPS GOI 2041 (MD 12/06/2024)	1.15
8.83% GOI 2023 (MD 25/11/2023)	0.12
0% STRIPS G0I 2040(MD 02/01/2024) 7.16% G0I 2023 (MD 20/05/2023)	0.11
7.10% 001 2023 (MD 20/03/2023)	0.003
Company Dalet	39.47
Corporate Debt	
5.48% Cholamandalam Invt And Fin Co Ltd NCD	•
	7.09
5.48% Cholamandalam Invt And Fin Co Ltd NCD	•
5.48% Cholamandalam Invt And Fin Co Ltd NCD (MD 30/12/2022)	7.09 4.06
5.48% Cholamandalam Invt And Fin Co Ltd NCD (MD 30/12/2022) 7.45% LIC Housing Finance Ltd NCD (MD 10/02/2023) 9.30% L And T Infra Debt Fund NCD 0pt:2 (MD 26/06/2024)	7.09
5.48% Cholamandalam Invt And Fin Co Ltd NCD (MD 30/12/2022) 7.45% LIC Housing Finance Ltd NCD (MD 10/02/2023) 9.30% L And T Infra Debt Fund NCD Opt:2 (MD 26/06/2024) 9.15% Axis Bank NCD (MD 31/12/2022)	7.09 4.06
5.48% Cholamandalam Invt And Fin Co Ltd NCD (MD 30/12/2022) 7.45% LIC Housing Finance Ltd NCD (MD 10/02/2023) 9.30% L And T Infra Debt Fund NCD Opt:2 (MD 26/06/2024) 9.15% Axis Bank NCD (MD 31/12/2022) 8.10% Sundaram Home Finance Ltd NCD	7.09 4.06 2.97
5.48% Cholamandalam Invt And Fin Co Ltd NCD (MD 30/12/2022) 7.45% LIC Housing Finance Ltd NCD (MD 10/02/2023) 9.30% L And T Infra Debt Fund NCD 0pt:2 (MD 26/06/2024) 9.15% Axis Bank NCD (MD 31/12/2022) 8.10% Sundaram Home Finance Ltd NCD (MD 05/12/2022)	7.09 4.06 2.97 2.90
5.48% Cholamandalam Invt And Fin Co Ltd NCD (MD 30/12/2022) 7.45% LIC Housing Finance Ltd NCD (MD 10/02/2023) 9.30% L And T Infra Debt Fund NCD Opt:2 (MD 26/06/2024) 9.15% Axis Bank NCD (MD 31/12/2022) 8.10% Sundaram Home Finance Ltd NCD (MD 05/12/2022) 7.57% HDB Fin.Ser.Ltd NCD Sr2020A/1Fx-148	7.09 4.06 2.97 2.90
5.48% Cholamandalam Invt And Fin Co Ltd NCD (MD 30/12/2022) 7.45% LIC Housing Finance Ltd NCD (MD 10/02/2023) 9.30% L And T Infra Debt Fund NCD 0pt:2 (MD 26/06/2024) 9.15% Axis Bank NCD (MD 31/12/2022) 8.10% Sundaram Home Finance Ltd NCD (MD 05/12/2022) 7.57% HDB Fin.Ser.Ltd NCD Sr2020A/1Fx-148 (MD 16/02/2023)Reis	7.09 4.06 2.97 2.90 2.90
5.48% Cholamandalam Invt And Fin Co Ltd NCD (MD 30/12/2022) 7.45% LIC Housing Finance Ltd NCD (MD 10/02/2023) 9.30% L And T Infra Debt Fund NCD Opt:2 (MD 26/06/2024) 9.15% Axis Bank NCD (MD 31/12/2022) 8.10% Sundaram Home Finance Ltd NCD (MD 05/12/2022) 7.57% HDB Fin.Ser.Ltd NCD Sr2020A/1Fx-148 (MD 16/02/2023)Reis 7.09% Rural Electrification Corpn. Ltd. NCD	7.09 4.06 2.97 2.90 2.90
5.48% Cholamandalam Invt And Fin Co Ltd NCD (MD 30/12/2022) 7.45% LIC Housing Finance Ltd NCD (MD 10/02/2023) 9.30% L And T Infra Debt Fund NCD Opt:2 (MD 26/06/2024) 9.15% Axis Bank NCD (MD 31/12/2022) 8.10% Sundaram Home Finance Ltd NCD (MD 05/12/2022) 7.57% HDB Fin.Ser.Ltd NCD Sr2020A/1Fx-148 (MD 16/02/2023)Reis 7.09% Rural Electrification Corpn. Ltd. NCD (MD 13/12/2022)	7.09 4.06 2.97 2.90 2.90 2.76
5.48% Cholamandalam Invt And Fin Co Ltd NCD (MD 30/12/2022) 7.45% LIC Housing Finance Ltd NCD (MD 10/02/2023) 9.30% L And T Infra Debt Fund NCD Opt:2 (MD 26/06/2024) 9.15% Axis Bank NCD (MD 31/12/2022) 8.10% Sundaram Home Finance Ltd NCD (MD 05/12/2022) 7.57% HDB Fin.Ser.Ltd NCD Sr2020A/1Fx-148 (MD 16/02/2023) Reis 7.09% Rural Electrification Corpn. Ltd. NCD (MD 13/12/2022) 5.45% NTPC Ltd NCD (MD 15/10/2025)	7.09 4.06 2.97 2.90 2.90 2.76
5.48% Cholamandalam Invt And Fin Co Ltd NCD (MD 30/12/2022) 7.45% LIC Housing Finance Ltd NCD (MD 10/02/2023) 9.30% L And T Infra Debt Fund NCD Opt-2 (MD 26/06/2024) 9.15% Axis Bank NCD (MD 31/12/2022) 8.10% Sundaram Home Finance Ltd NCD (MD 05/12/2022) 7.57% HDB Fin.Ser.Ltd NCD Sr2020A/1Fx-148 (MD 16/02/2023)Reis 7.09% Rural Electrification Corpn. Ltd. NCD (MD 13/12/2022) 5.45% NTPC Ltd NCD (MD 15/10/2025) 7.38% Cholamandalam Invt And Fin Co Ltd NCD	7.09 4.06 2.97 2.90 2.90 2.76
5.48% Cholamandalam Invt And Fin Co Ltd NCD (MD 30/12/2022) 7.45% LIC Housing Finance Ltd NCD (MD 10/02/2023) 9.30% L And T Infra Debt Fund NCD Opt:2 (MD 26/06/2024) 9.15% Axis Bank NCD (MD 31/12/2022) 8.10% Sundaram Home Finance Ltd NCD (MD 05/12/2022) 7.57% HDB Fin.Ser.Ltd NCD Sr2020A/1Fx-148 (MD 16/02/2023) Reis 7.09% Rural Electrification Corpn. Ltd. NCD (MD 13/12/2022) 5.45% NTPC Ltd NCD (MD 15/10/2025) 7.38% Cholamandalam Invt And Fin Co Ltd NCD (MD 31/07/2024)	7.09 4.06 2.97 2.90 2.90 2.76 2.61 2.20 2.16
5.48% Cholamandalam Invt And Fin Co Ltd NCD (MD 30/12/2022) 7.45% LIC Housing Finance Ltd NCD (MD 10/02/2023) 9.30% L And T Infra Debt Fund NCD Opt:2 (MD 26/06/2024) 9.15% Axis Bank NCD (MD 31/12/2022) 8.10% Sundaram Home Finance Ltd NCD (MD 05/12/2022) 7.57% HDB Fin.Ser.Ltd NCD Sr2020A/1Fx-148 (MD 16/02/2023)Reis 7.09% Rural Electrification Corpn. Ltd. NCD (MD 13/12/2022) 5.45% NTPC Ltd NCD (MD 15/10/2025) 7.38% Cholamandalam Invt And Fin Co Ltd NCD (MD 31/07/2024) 9.24% LIC Housing Finance Ltd NCD (MD 30/09/2024)	7.09 4.06 2.97 2.90 2.90 2.76 2.61 2.20 2.16 1.79
5.48% Cholamandalam Invt And Fin Co Ltd NCD (MD 30/12/2022) 7.45% LIC Housing Finance Ltd NCD (MD 10/02/2023) 9.30% L And T Infra Debt Fund NCD Opt:2 (MD 26/06/2024) 9.15% Axis Bank NCD (MD 31/12/2022) 8.10% Sundaram Home Finance Ltd NCD (MD 05/12/2022) 7.57% HDB Fin.Ser.Ltd NCD Sr2020A/1Fx-148 (MD 16/02/2023)Reis 7.09% Rural Electrification Corpn. Ltd. NCD (MD 13/12/2022) 5.45% NTPC Ltd NCD (MD 15/10/2025) 7.38% Cholamandalam Invt And Fin Co Ltd NCD (MD 31/07/2024) 9.24% LIC Housing Finance Ltd NCD (MD 30/09/2024) 7.4450% LIC Housing Finance Ltd. NCD (MD 13/10/12023)	7.09 4.06 2.97 2.90 2.90 2.76 2.61 2.20 2.16
5.48% Cholamandalam Invt And Fin Co Ltd NCD (MD 30/12/2022) 7.45% LIC Housing Finance Ltd NCD (MD 10/02/2023) 9.30% L And T Infra Debt Fund NCD Opt:2 (MD 26/06/2024) 9.15% Axis Bank NCD (MD 31/12/2022) 8.10% Sundaram Home Finance Ltd NCD (MD 05/12/2022) 7.57% HDB Fin.Ser.Ltd NCD Sr2020A/1Fx-148 (MD 16/02/2023)Reis 7.09% Rural Electrification Corpn. Ltd. NCD (MD 13/12/2022) 5.45% NTPC Ltd NCD (MD 15/10/2025) 7.38% Cholamandalam Invt And Fin Co Ltd NCD (MD 31/07/2024) 9.24% LIC Housing Finance Ltd NCD (MD 30/09/2024) 7.4450% LIC Housing Finance Ltd. NCD (MD 13/01/2023) 9.18% Nuclear Power Corporation Of India Limited	7.09 4.06 2.97 2.90 2.90 2.76 2.61 2.20 2.16 1.79
5.48% Cholamandalam Invt And Fin Co Ltd NCD (MD 30/12/2022) 7.45% LIC Housing Finance Ltd NCD (MD 10/02/2023) 9.30% L And T Infra Debt Fund NCD Opt:2 (MD 26/06/2024) 9.15% Axis Bank NCD (MD 31/12/2022) 8.10% Sundaram Home Finance Ltd NCD (MD 05/12/2022) 7.57% HDB Fin.Ser.Ltd NCD Sr2020A/1Fx-148 (MD 16/02/2023)Reis 7.09% Rural Electrification Corpn. Ltd. NCD (MD 13/12/2022) 5.45% NTPC Ltd NCD (MD 15/10/2025) 7.38% Cholamandalam Invt And Fin Co Ltd NCD (MD 31/07/2024) 9.24% LIC Housing Finance Ltd NCD (MD 30/09/2024) 7.4450% LIC Housing Finance Ltd. NCD (MD 13/10/12023) 9.18% Nuclear Power Corporation Of India Limited (A) (MD 23/	7.09 4.06 2.97 2.90 2.76 2.61 2.20 2.16 1.79 1.45
5.48% Cholamandalam Invt And Fin Co Ltd NCD (MD 30/12/2022) 7.45% LIC Housing Finance Ltd NCD (MD 10/02/2023) 9.30% L And T Infra Debt Fund NCD Opt-2 (MD 26/06/2024) 9.15% Axis Bank NCD (MD 31/12/2022) 8.10% Sundaram Home Finance Ltd NCD (MD 05/12/2022) 7.57% HDB Fin.Ser.Ltd NCD Sr2020A/1Fx-148 (MD 16/02/2023)Reis 7.09% Rural Electrification Corpn. Ltd. NCD (MD 13/12/2022) 5.45% NTPC Ltd NCD (MD 15/10/2025) 7.38% Cholamandalam Invt And Fin Co Ltd NCD (MD 31/07/2024) 9.24% LIC Housing Finance Ltd NCD (MD 30/09/2024) 7.4450% LIC Housing Finance Ltd. NCD (MD 13/01/2023) 9.18% Nuclear Power Corporation Of India Limited (A) (MD 23/	7.09 4.06 2.97 2.90 2.76 2.61 2.20 2.16 1.79 1.45
5.48% Cholamandalam Invt And Fin Co Ltd NCD (MD 30/12/2022) 7.45% LIC Housing Finance Ltd NCD (MD 10/02/2023) 9.30% L And T Infra Debt Fund NCD Opt:2 (MD 26/06/2024) 9.15% Axis Bank NCD (MD 31/12/2022) 8.10% Sundaram Home Finance Ltd NCD (MD 05/12/2022) 7.57% HDB Fin.Ser.Ltd NCD Sr2020A/1Fx-148 (MD 16/02/2023)Reis 7.09% Rural Electrification Corpn. Ltd. NCD (MD 13/12/2022) 5.45% NTPC Ltd NCD (MD 15/10/2025) 7.38% Cholamandalam Invt And Fin Co Ltd NCD (MD 31/07/2024) 9.24% LIC Housing Finance Ltd NCD (MD 30/09/2024) 7.4450% LIC Housing Finance Ltd. NCD (MD 13/01/2023) 9.18% Nuclear Power Corporation Of India Limited (A) (MD 23/	7.09 4.06 2.97 2.90 2.76 2.61 2.20 2.16 1.79 1.45

Tata Ind Ltd. Zero Coupon (6.69% XIRR) NCD (MD 16/01/2026) 0.64  7.00% India Infradebt Ltd NCD (MD 12/11/2025) 0.54  9.37% Power Finance Corporation Ltd NCD ( 0.42  8.83% Export Import Bank 0f India NCD (MD 09/01/2023) 0.29  7.33% LIC Housing Finance Ltd NCD (MD 12/02/2025) 0.29  8.49% NTPC Ltd Bonus NCD Part Redemption Md (25/03/2025) (FV)  8.49% L And T Infra Debt Fund Ltd NCD (MD 28/01/2025) 0.22  MMI, Deposits, CBLO & Others 15.79  TREP-01 Dec 2022 6.97  TSEP-01 Cer (MD 03/03/2023) 2.90  NABARD CD (MD 18/01/2023) 1.73  Cash & Cash Equivalent 2.19		
9.37% Power Finance Corporation Ltd NCD (MD 19/08/2024)     0.42       8.83% Export Import Bank Of India NCD (MD 09/01/2023)     0.29       7.33% LIC Housing Finance Ltd NCD (MD 12/02/2025)     0.29       8.49% NTPC Ltd Bonus NCD Part Redemption Md (25/03/2025) (FV)     0.23       8.49% L And T Infra Debt Fund Ltd NCD (MD 28/01/2025)     0.22       MMI, Deposits, CBLO & Others     15.79       TREP-01 Dec 2022     6.97       5.50% Karur Vysya Bank FD QTR Comp (MD 31/03/2023)     2.90       NABARD CD (MD 18/01/2023)     1.73	' ' '	0.64
MD 19/08/2024)  8.83% Export Import Bank Of India NCD (MD 09/01/2023)  7.33% LIC Housing Finance Ltd NCD (MD 12/02/2025)  8.49% NTPC Ltd Bonus NCD Part Redemption Md (25/03/2025) (FV)  8.49% L And T Infra Debt Fund Ltd NCD (MD 28/01/2025)  MMI, Deposits, CBLO & Others  TREP-01 Dec 2022  5.50% Karur Vysya Bank FD QTR Comp (MD 31/03/2023)  HDFC Ltd CP (MD 03/03/2023)  NABARD CD (MD 18/01/2023)  1.73	7.00% India Infradebt Ltd NCD (MD 12/11/2025)	0.54
7.33% LIC Housing Finance Ltd NCD (MD 12/02/2025)       0.29         8.49% NTPC Ltd Bonus NCD Part Redemption Md (25/03/2025) (FV)       0.23         8.49% L And T Infra Debt Fund Ltd NCD (MD 28/01/2025)       0.22         MMI, Deposits, CBLO & Others       15.79         TREP-01 Dec 2022       6.97         5.50% Karur Vysya Bank FD QTR Comp (MD 31/03/2023)       2.90         HDFC Ltd CP (MD 03/03/2023)       2.00         NABARD CD (MD 18/01/2023)       1.73	, ,	0.42
8.49% NTPC Ltd Bonus NCD Part Redemption Md (25/03/2025) (FV)  8.49% L And T Infra Debt Fund Ltd NCD (MD 28/01/2025)  0.22  MMI, Deposits, CBLO & Others  TREP-01 Dec 2022 6.97  5.50% Karur Vysya Bank FD QTR Comp (MD 31/03/2023) 2.90  HDFC Ltd CP (MD 03/03/2023) 2.00  NABARD CD (MD 18/01/2023) 1.73	8.83% Export Import Bank Of India NCD (MD 09/01/2023)	0.29
Md (25/03/2025) (FV)     0.23       8.49% L And T Infra Debt Fund Ltd NCD (MD 28/01/2025)     0.22       MMI, Deposits, CBL0 & Others     15.79       TREP-01 Dec 2022     6.97       5.50% Karur Vysya Bank FD QTR Comp (MD 31/03/2023)     2.90       HDFC Ltd CP (MD 03/03/2023)     2.00       NABARD CD (MD 18/01/2023)     1.73	7.33% LIC Housing Finance Ltd NCD (MD 12/02/2025)	0.29
MMI, Deposits, CBLO & Others         15.79           TREP-01 Dec 2022         6.97           5.50% Karur Vysya Bank FD QTR Comp (MD 31/03/2023)         2.90           HDFC Ltd CP (MD 03/03/2023)         2.00           NABARD CD (MD 18/01/2023)         1.73	·	0.23
TREP-01 Dec 2022     6.97       5.50% Karur Vysya Bank FD QTR Comp (MD 31/03/2023)     2.90       HDFC Ltd CP (MD 03/03/2023)     2.00       NABARD CD (MD 18/01/2023)     1.73	8.49% L And T Infra Debt Fund Ltd NCD (MD 28/01/2025)	0.22
5.50% Karur Vysya Bank FD QTR Comp (MD 31/03/2023)     2.90       HDFC Ltd CP (MD 03/03/2023)     2.00       NABARD CD (MD 18/01/2023)     1.73	MMI, Deposits, CBLO & Others	15.79
HDFC Ltd CP (MD 03/03/2023)         2.00           NABARD CD (MD 18/01/2023)         1.73	TREP-01 Dec 2022	6.97
NABARD CD (MD 18/01/2023) 1.73	5.50% Karur Vysya Bank FD QTR Comp (MD 31/03/2023)	2.90
	HDFC Ltd CP (MD 03/03/2023)	2.00
Cash & Cash Equivalent 2.19	NABARD CD (MD 18/01/2023)	1.73
	Cash & Cash Equivalent	2.19

	rension Nourish Fund	
	Government Securities	38.22
7.26%	GOI 2032 (MD 22/08/2032)	11.66
6.99%	GOI 2051 (MD 15/12/2051)	9.87
6.54%	GOI 2032 (MD 17/01/2032)	8.62
7.54%	GOI 2036 (MD 23/05/2036)	3.94
8.30%	GOI 2040 (MD 02/07/2040)	2.83
7.40%	GOI 2062 (MD 19/09/2062)	1.30

Corporate Debt	44.23
5.75% Sundaram Finance Ltd. NCD (MD 07/05/2024)	8.88
7.13% LIC Housing Finance Ltd NCD (MD 28/11/2031)	8.84
8.00% Reliance Jio Infocomm Limited NCD (MD 16/04/2023)	6.50
8.22% NABARD GOI NCD Pmayg-Pb-2 (MD 13/12/2028)	4.06
8.30% IRFC NCD (MD 25/03/2029)	4.06
8.70% Power Finance Corporation Ltd. NCD (MD 14/05/2025)	4.00
10.70% IRFC NCD (MD 11/09/2023)	2.66
7.68% Power Finance Corporation Ltd (MD 15/07/2030) Sr 201	2.63
7.44% Power Finance Corpn. Ltd. NCD (MD 11/06/2027)	2.59
8.49% NTPC Ltd Bonus NCD Part Redemption MD (25/03/2025) (FV)	0.01
Equity	9.81

7.44% Fower Finance Corpn. Ltd. NCD (ND 11/00/2027)	2.39
8.49% NTPC Ltd Bonus NCD Part Redemption	0.01
MD (25/03/2025) (FV)	0.01
Equity	9.81
Reliance Industries Limited	0.94
HDFC Bank Limited	0.79
ICICI Bank Limited	0.74
Infosys Limited	0.72
Housing Development Finance Corporation	0.48
Tata Consultancy Services Limited	0.36
Kotak Mahindra Bank Limited	0.30
ITC Limited	0.30
Larsen And Toubro Limited	0.27
Hindustan Unilever Limited	0.25
Archean Chemicals Limited	0.25
State Bank Of India	0.24
Axis Bank Limited	0.23
Bharti Airtel Limited	0.21
Electronics Mart India Limited	0.19
Bajaj Finance Limited	0.17
Asian Paints Limited	0.15
Maruti Suzuki India Limited	0.14
Sun Pharmaceuticals Industries Limited	0.12
Mahindra And Mahindra Limited	0.12
Power Grid Corporation Of India Limited	0.11
NTPC Limited	0.11
Tata Steel Limited	0.10
HCL Technologies Limited	0.10
Titan Company Limited	0.10
Bajaj Finserv Limited	0.08
Ultratech Cement Limited	0.08
Tata Motors Limited	0.08
Nestle India Limited	0.08
Indusind Bank Limited	0.08
Dalmia Bharat Limited	0.07
Hindalco Industries Limited	0.07
Tech Mahindra Limited	0.07
Adani Ports And Special Economic Zone Limited	0.07
SBI Life Insurance Company Limited	0.07
Bajaj Auto Limited	0.06
Apollo HosPItals Enterprise Limited	0.06
	0.00

HDFC Standard Life Insurance Company Limited	0.06
Ambuja Cements Limited	0.06
Cipla Limited FV 2	0.06
Eicher Motors Limited	0.06
Oil And Natural Gas Corporation Limited	0.06
JSW Steels Limited	0.06
Tata Consumer Products Ltd	0.05
Wipro Limited	0.05
Dr Reddy Laboratories	0.05
Glaxosmithkline Pharmaceuticals Limited	0.05
UPL Limited	0.05
Ashok Leyland Limited FV 1	0.05
PI Industries Limited	0.05
Britannia Industries Limited	0.05
Indian Oil Corporation Limited	0.04
Coal India Limited	0.04
Divis Laboratories Limited	0.04
Tata Power Company Limited	0.04
Bajaj Electricals Limited	0.04
Bharat Petroleum Corporation Limited	0.04
Trent Ltd	0.04
Dabur India Limited	0.04
Zee Entertainment Enterprises Limited	0.04
Shriram Transport Finance Company Limited	0.04
Godrej Consumer Products Limited	0.03
Crompton Greaves Consumer Electricals Limited	0.03
DLF Limited	0.03
Apollo Tyres Limited	0.03
GAIL (India) Limited	0.03
Cholamandalam Investment And Finance	0.03
Company Limited	
Bharat Forge Limited FV 2	0.02
Voltas Limited	0.02
Colgate Palmolive India Limited	0.02
Max Financial Services Limited	0.02
MMI, Deposits, CBLO & Others	7.74
TDED 01 D 2022	F 22

Government Securities	43.11
7.18% State Developement Loan-Maharashtra2022	11.34
(MD 28/06/2029)	11.34
7.59% GOI 2029 (MD 20/03/2029)	8.22
7.54% GOI 2036 (MD 23/05/2036)	6.56
6.99% GOI 2051 (MD 15/12/2051)	6.15
7.26% GOI 2032 (MD 22/08/2032)	4.62
7.40% GOI 2062 (MD 19/09/2062)	2.31
6.54% GOI 2032 (MD 17/01/2032)	1.75
8.17% GOI 2044 (MD 01/12/2044)	1.25
6.01% GOI 2028 (MD 25/03/2028)	0.90
Corporate Debt	33.52

Pension Growth Fund

5.32 2.42

TREP-01 Dec 2022

Cash & Cash Equivalent

corporate best	33.32
8.00% HDFC Ltd. NCD Aa-009 MD (27/07/2032)	8.57
8.375% Exim Bank Md 24/07/2025 (SR. S 02-2025)	8.03
5.27% NABARD NCD SR 22B (MD 23/07/2024)	5.37
7.52% NHPC Ltd NCD SR-V2 STRRP A (MD 06/06/2023)	4.16
8.23% Rural Electrification Corpn. Ltd. NCD	2.82
(MD 23/01/2025)	2.62
8.70% Power Finance Corporation Ltd. NCD	1.90
(MD 14/05/2025)	1.50
8.51% NABARD NCD (MD 19/12/2033) Series LTIF 3C	1.48
9.70% L&T Infra Debt Fund Ltd NCD	1.19
(MD 10/06/2024) Option	1.13
Equity	19.55

Equity	19.55
Reliance Industries Limited	1.97
HDFC Bank Limited	1.57
ICICI Bank Limited	1.38
Infosys Limited	1.31
Housing Development Finance Corporation	0.98
Tata Consultancy Services Limited	0.70
Kotak Mahindra Bank Limited	0.59
ITC Limited	0.59
Hindustan Unilever Limited	0.55
Larsen And Toubro Limited	0.51
Axis Bank Limited	0.50
Archean Chemicals Limited	0.50
State Bank Of India	0.49
Bharti Airtel Limited	0.44
Electronics Mart India Limited	0.38
4.7	

Bajaj Finance Limited	0.36
Asian Paints Limited	0.31
Maruti Suzuki India Limited	0.27
Mahindra And Mahindra Limited	0.26
HCL Technologies Limited	0.24
Sun Pharmaceuticals Industries Limited	0.24
Tata Steel Limited	0.23
NTPC Limited	0.22
Power Grid Corporation Of India Limited	0.22
Titan Company Limited	0.21
Tata Motors Limited	0.16
Dalmia Bharat Limited	0.15
Bajaj Finserv Limited	0.15
Tech Mahindra Limited	0.15
Indusind Bank Limited	0.15
Hindalco Industries Limited	0.14
Nestle India Limited	0.14
Cipla Limited FV 2	0.13
Ultratech Cement Limited	0.13
Adani Ports And Special Economic Zone Limited	0.13
Eicher Motors Limited	0.13
HDFC Standard Life Insurance Company Limited	0.13
SBI Life Insurance Company Limited	0.12
JSW Steels Limited	0.12
Britannia Industries Limited	0.12
Oil And Natural Gas Corporation Limited	0.12
UPL Limited	0.12
Apollo HosPItals Enterprise Limited	0.11
Ambuja Cements Limited	0.11
Wipro Limited	0.11
Bajaj Auto Limited	0.10
Dr Reddy Laboratories	0.10
Ashok Leyland Limited FV 1	0.10
Tata Consumer Products Ltd	0.10
Glaxosmithkline Pharmaceuticals Limited	0.09
Indian Oil Corporation Limited	0.09
Tata Power Company Limited	0.09
Coal India Limited	0.09
Trent Ltd	0.08
Zee Entertainment Enterprises Limited	0.08
Bharat Petroleum Corporation Limited	0.08
Divis Laboratories Limited	0.08
Bajaj Electricals Limited	0.08
Dabur India Limited	0.08
Godrej Consumer Products Limited	0.07
PI Industries Limited	0.06
Apollo Tyres Limited	0.06
DLF Limited	0.06
Colgate Palmolive India Limited	0.06
Cholamandalam Investment And Finance Company	0.06
Limited	
GAIL (India) Limited	0.06
Shriram Transport Finance Company Limited	0.06
Bharat Forge Limited FV 2	0.05
Crompton Greaves Consumer Electricals Limited	0.05
Voltas Limited	0.05
Max Financial Services Limited	0.04
MMI, Deposits, CBLO & Others	3.82
TDED 01 D. 2022	1 (2

 ,,	
TREP-01 Dec 2022	1.43
Cash & Cash Equivalent	2.39
Pension Enrich Fund	

Pension Enrich Fund	
Government Securities	33.69
7.26% GOI 2032 (MD 22/08/2032)	9.17
7.54% GOI 2036 (MD 23/05/2036)	5.77
6.54% GOI 2032 (MD 17/01/2032)	5.40
7.40% GOI 2062 (MD 19/09/2062)	4.07
8.28% GOI 2027 (MD 21/09/2027)	3.39
6.99% GOI 2051 (MD 15/12/2051)	2.47
8.60% GOI 2028 (MD 02/06/2028)	1.73
9.15% GOI 2024 (MD 14/11/2024)	1.69
Corporate Debt	26.82

Corporate Debt	26.82
9.25% Power Grid Corporation Ltd NCD (MD 09/03/2027)	8.65
5.27% NABARD NCD SR 22B (MD 23/07/2024)	5.51
8.12% Export Import Bank Of India NCD (MD 25/04/2031) SR-T02	4.06
8.51% NABARD NCD (MD 19/12/2033) Series LTIF 3C	1.74
9.37% Power Finance Corporation Ltd NCD (MD 19/08/2024)	1.67
8.05% NTPC Ltd NCD (MD 05/05/2026)-Series 60	1.65
8.55% HDFC Ltd NCD (MD 27/03/2029)	0.86

9.70% L And T Infra Debt Fund Ltd NCD (MD 10/06/2024) Option  Equity  33 Reliance Industries Limited 3.1 HDFC Bank Limited 3.2 LIGIC Bank Limited 4.2 Linfosys Limited 4.2 Linfosys Limited 5.2 Linfosys Limited 6.2 Linfosys Limited 6.3 Lintided 7.1 Lint Limited 7.1 Lint Company Limited 7.1 Lint Limited 7.1 Lint Company Limited 7.1 Lint Limited 7.1 Lint Company Limited 7.1 Lint Limi	8.49% L And T Infra Debt Fund Ltd NCD (MD 28/01/2025) 8.02% BPCL Ltd NCD (MD 11/03/2024)	3.0 3.0
Segment Segmen		
Reliance Industries Limited 3.  IDFC Bank Limited 4.  Infosys Limited 5.  Infosys Limited 5.  Infosys Limited 7.  Into Limited 8.  Into Limited 9.  In		0.6
Reliance Industries Limited         3.3           HDFC Bank Limited         2.2           ICICI Bank Limited         2.2           ICICI Bank Limited         2.2           ICICI Bank Limited         1.7           Tata Consultancy Services Limited         1.7           Tata Consultancy Services Limited         1.1           Kotak Mahindra Bank Limited         1.1           Hindustan Unilever Limited         0.2           Axis Bank Limited         0.1           Larsen And Toubro Limited         0.2           State Bank Of India         0.3           Bharti Airtel Limited         0.1           Bajaj Finance Limited         0.0           Asian Paints Limited         0.0           Mariuf Suzuki India Limited         0.0           Mariuf Suzuki India Limited         0.0           Maruti Suzuki India Limited         0.0           MEChonicompary Limited         0.0	8.25% Indian Railway Fin Corp NCD (MD 28/02/2024)	0.4
HDFC Bank Limited	Equity	33.
ICICI Bank Limited 2. Infosys Limited 2. Infosys Limited 3. ITC Limited 1. Tata Consultancy Services Limited 1. ITC Limited 1. Incompany Limited 1. Axis Bank Limited 1. Axis Bank Limited 1. Larsen And Toubro Limited 1. State Bank Of India 1. Bharti Airtel Limited 1. Bharti Airtel Limited 1. Bajaj Finance Company Limited 1. Bajaj Finance Company Limited 1. Bajaj Finance Company Limited 1. Bajaj Finance Limited 1. Bajaj Finance Company Limited 1. Bajaj Finance Limited 1. Bajaj Electricals Limited 1. Bajaj Electricals Limited 1. Baja		3.5
Infosys Limited		2.8
Housing Development Finance Corporation 1. Tata Consultancy Services Limited 1. ITC Limited 1. Kotak Mahindra Bank Limited 1. Hindustan Unilever Limited 2. Axis Bank Limited 2. Lisren And Toubro Limited 3. State Bank Of India 3. State Bank Of India 4. Biharti Airtel Limited 3. Electronics Mart India Limited 3. Bajaj Finance Limited 3. Bajaj Finance Limited 4. Bajaj Finance Limited 4. Bajaj Finance Limited 5. Bajaj Finance Limited 6. Bajaj Finance Limited 7. Bajaj Finance Limited 8. Bajaj Finance Limited 9. Bajaj Finance Finance Limited 9. Bajaj Finance Finance Finance Limited 9. Bajaj Finance Finance Finance Compa		
Tata Consultancy Services Limited 1. ITC Limited 1. ITC Limited 1. ITC Limited 1. Kotak Mahindra Bank Limited 1. Hindustan Unilever Limited 0. Axis Bank Limited 0. Larsen And Toubro Limited 0. Larsen And Toubro Limited 0. State Bank Of India 0. Bharti Airtel Limited 0. Bharti Airtel Limited 0. Bajaj Finance Limited 0. Bajaj Finance Limited 0. Bajaj Finance Limited 0. Bajaj Finance Limited 0. Mahindra And Mahindra Limited 0. Maruti Suzuki India Limited 0. Maruti Suzuki India Limited 0. Maruti Suzuki India Limited 0. HCL Technologies Limited 0. Sun Pharmaceuticals Industries Limited 0. Tata Steel Limited 0. Sun Pharmaceuticals Industries Limited 0. Itan Company Limited 0. Itan Company Limited 0. India Bharat Limited 0. India India Limited 0. Bajaj Finserv Limited 0. Hindalco Industries Limited 0. Bajaj Finserv Limited 0. Limite	· · · · · · · · · · · · · · · · · · ·	
ITC Limited		1.3
Hindustan Unilever Limited 0.1 Axis Bank Limited 0.1 Larsen And Toubro Limited 0.1 State Bank Of India 0.1 Bharti Airtel Limited 0.1 Blectronics Mart India Limited 0.1 Bajaj Finance Limited 0.1 Asian Paints Limited 0.1 Mahindra And Mahindra Limited 0.1 Mahindra And Mahindra Limited 0.1 Maruti Suzuki India Limited 0.1 Tata Steel Limited 0.1 Tata Steel Limited 0.1 Tata Steel Limited 0.1 Titan Company Limited 0.1 Titan Company Limited 0.1 Titan Company Limited 0.1 Titan Lompany Limited 0.1 Tata Motors Limited 0.1 Mastel India Limited 0.1 Mastel India Limited 0.1 Mastel India Limited 0.1 Majaj Finserv Limited 0.1 Majaj Finserv Limited 0.1 Majaj Finserv Limited 0.1 Majaj Finserv Limited 0.1 Mahindra Limited 0.1 Makindra Limited 0.1 Makindra Limited 0.1 Mahindra Matural Gas Corporation Limited 0.1 Mahindra Matural Mahindra Limi		1.1
Axis Bank Limited 0.1  Larsen And Toubro Limited 0.1  State Bank Of India 0.1  Bharti Airtel Limited 0.1  Blectronics Mart India Limited 0.1  Bajaj Finance Limited 0.1  Asian Paints Limited 0.1  Mahindra And Mahindra Limited 0.1  Maruti Suzuki India Limited 0.1  McL Technologies Limited 0.1  McL Technologies Limited 0.2  Mrestel Limited 0.2  Sun Pharmaceuticals Industries Limited 0.2  Tata Steel Limited 0.2  Power Grid Corporation Of India Limited 0.2  Titan Company Limited 0.2  Titan Company Limited 0.3  NTPC Limited 0.3  Tata Motors Limited 0.3  Nestle India Limited 0.3  Nestle India Limited 0.3  Nestle India Limited 0.3  Hindalco Industries Limited 0.3  Bajaj Finserv Limited 0.3  India Bank Limited 0.3  India Bank Limited 0.3  India Bank Limited 0.3  Ultratech Cement Limited 0.3  Glipla Limited FV 2 0.3  Eicher Motors Limited 0.3  Adani Ports And Special Economic Zone Limited 0.3  MBPC Standard Life Insurance Company Limited 0.3  JSW Steels Limited 0.3  JSW Steels Limited 0.3  JSW Steels Limited 0.3  JSW Steels Limited 0.3  Ambuja Cements Limited 0.3  Ambuja Cements Limited 0.3  Bajaj Ansura Gorporation Limited 0.3  Mapollo HosPItals Enterprise Limited 0.3  Glaxosmithkline Pharmaceuticals Limited 0.3  Britannia Industries Industries 0.3  Britan	Kotak Mahindra Bank Limited	1.0
Larsen And Toubro Limited  State Bank Of India  Bharti Airtel Limited  Dietertonics Mart India Limited  Bajaj Finance Limited  Asian Paints Limited  Dalajaj Finance Limited  Asian Paints Limited  Dalajaj Finance Limited  Asian Paints Limited  Dalajaj Finance Limited  Ambridra And Mahindra Limited  Mahindra And Mahindra Limited  Determined	Hindustan Unilever Limited	0.9
State Bank Of India Bharti Airtel Limited Dishart Airtel Limited Dishari Airtel Limited Dishari Finance Limited Dajaj Finance Limited Dasian Paints Limited Dishari Suzuki India Limited Dosum Pharmaceuticals Industries Limited Dosum Pharmaceuticals Limited Dosum Phar		0.9
Bharti Airtel Limited 0.1 Electronics Mart India Limited 0.1 Bajaj Finance Limited 0.1 Mahindra And Mahindra Limited 0.1 Mahindra And Mahindra Limited 0.1 Maruti Suzuki India Limited 0.2 MICL Technologies Limited 0.2 Sun Pharmaceuticals Industries Limited 0.2 Tata Steel Limited 0.2 Power Grid Corporation Of India Limited 0.2 Titan Company Limited 0.2 Titan Company Limited 0.2 Tata Motors Limited 0.2 Dalmia Bharat Limited 0.2 Dalmia Bharat Limited 0.2 Hindalco Industries Limited 0.2 Bajaj Finserv Limited 0.3 Bajaj Auto Limited 0.3 Barar Perdoucts Ltd 0.3 Barar Perdoucts Ltd 0.3 Barar Perdoucts Ltd 0.4 Bajaj Electricals Limited 0.4 Bajaj Electricals Limited 0.5 Bajaj Electricals Limited 0.5 Bajaj Electricals Limited 0.5 Barar Perdoucts Limited 0.5 Bajaj Electricals Limited 0.5 Bajaj Electricals Limited 0.5 Barar Perdoucts Limited 0		
Electronics Mart India Limited  Bajaj Finance Limited  Asian Paints Limited  O. Maruti Suzuki India Limited  O. Sun Pharmaceuticals Industries Limited  O. Tata Steel Limited  O. Tata Steel Limited  O. Tata Steel Limited  O. Tata Steel Limited  O. Titan Company Limited  O. Titan Company Limited  O. Total Motors Limited  O. Total Motors Limited  O. Dalmia Bharat Limited  O. Balmia Bharat Limited  O. Balmia Bharat Limited  O. Bajaj Finserv Limited  O. Hindalco Industries Limited  O. Ultratech Cement Limited  O. Ultratech Cement Limited  O. Limited  O. Journal Salmia Balmia Limited  O. Journal Salmia Balmia Limited  O. Journal Salmia Balmia Limited  O. Journal Salmia Salm		
Bajaj Finance Limited		0.6
Mahindra And Mahindra Limited  Maruti Suzuki India Limited  D. HCL Technologies Limited  O. Sun Pharmaceuticals Industries Limited  D. Tata Steel Limited  O. Tata Steel Limited  O. Tata Steel Limited  D. Titan Company Limited  O. Titan Company Limited  O. Tata Motors Limited  O. Tata Motors Limited  O. Dalmia Bharat Limited  O. Dalmia Bharat Limited  O. Sestle India Limited  D. Hindalco Industries Limited  O. Hindalco Industries Limited  O. Bajaj Finserv Limited  D. Bajaj Finserv Limited  O. Ultratech Cement Limited  O. Ultratech Cement Limited  O. John Special Economic Zone Limited  D. Reddy Laboratories  O. Reddy Laboratories  O. SBI Life Insurance Company Limited  O. J. Sw Steels Limited  O. Id And Natural Gas Corporation Limited  O. UPL Limited  O. Whollo HosPitals Enterprise Limited  O. Apollo HosPitals Enterprise Limited  O. Bajaj Auto Limited  O. Apollo HosPitals Enterprise Limited  O. Britannia Industries Limited  O. Divis Laboratories Limited  O. Galde Palmolive India Limited  O. Divis Laboratories Limited  O. Divis Laboratori		0.6
Maruti Suzuki India Limited  DLC Technologies Limited  OL Sun Pharmaceuticals Industries Limited  Dewer Grid Corporation Of India Limited  Dewer Grid Corporation Of India Limited  DLC Titan Company Limited  DLC Limited Limited  DLC Limited FV 2  DLC Standard Life Insurance Company Limited  DLC Standard Life Insurance Company Limited  DLC Standard Life Insurance Company Limited  DLC Limited  DL	Asian Paints Limited	0.5
HCL Technologies Limited 0.  Sun Pharmaceuticals Industries Limited 0.  Tata Steel Limited 0.  Power Grid Corporation Of India Limited 0.  Titan Company Limited 0.  NTPC Limited 0.  Tata Motors Limited 0.  Balmia Bharat Limited 0.  Nestle India Limited 0.  Indusind Bank Limited 0.  Indusind Bank Limited 0.  Indusind Bank Limited 0.  Indusind Bank Limited 0.  Illitratech Cement Limited 0.  Cipla Limited FV 2 0.  Eicher Motors Limited 0.  Adani Ports And Special Economic Zone Limited 0.  HDFC Standard Life Insurance Company Limited 0.  Breddy Laboratories 0.  SBI Life Insurance Company Limited 0.  Industries Limited 0.  Industries Limited 0.  Industries Limited 0.  Ambuja Cements Limited 0.  Apollo HosPItals Enterprise Limited 0.  Apollo HosPItals Enterprise Limited 0.  Wipro Limited 0.  Ashok Leyland Limited 1.  Coal India Limited 1.  Ashok Leyland Limited 1.  Indian Oil Corporation Limite		0.4
Sun Pharmaceuticals Industries Limited 0. Tata Steel Limited 0. Tata Steel Limited 0. Power Grid Corporation Of India Limited 0. Titan Company Limited 0. NTPC Limited 0. NTPC Limited 0. Dalmia Bharat Limited 0. Nestle India Limited 0. Hindalco Industries Limited 0. Bajaj Finserv Limited 0. Bajaj Finserv Limited 0. Indusind Bank Limited 0. Bajaj Finserv Limited 0. Indusind Bank Limited 0. Indus		0.4
Tata Steel Limited Power Grid Corporation Of India Limited Ditan Company Limited D. Titan Company Limited D. Tata Motors Limited D. Tata Motors Limited D. Nestle India D. Nes	<u> </u>	
Power Grid Corporation Of India Limited  Ditan Company Limited  O. NTPC Limited  O. Dalmia Bharat Limited  O. Nestle India Limited  O. Nestle India Limited  O. Nestle India Limited  O. Dalmia Bharat Limited  O. Dalmia Bharat Limited  O. Dech Mahindra Limited  O. Dalmia Bharat Limited  O. Dalmia Limit		
Titan Company Limited 0.  NTPC Limited 0.  Tata Motors Limited 0.  Dalmia Bharat Limited 0.  Hindalco Industries Limited 0.  Bajaj Finserv Limited 0.  Bajaj Finserv Limited 0.  Bajaj Finserv Limited 0.  Bajaj Finserv Limited 0.  Bultratech Cement Limited 0.  JUltratech Cement Limited 0.  Bajaj Finserv Limited 0.  Jultratech Cement Limited 0.  Bajaj Finserv Limited 0.  Josepha Limited 1.  Josepha Limited		0.3
Tata Motors Limited 0. Dalmia Bharat Limited 0. Nestle India Limited 0. Hindalco Industries Limited 0. Bajaj Finserv Limited 0. Bajaj Finserv Limited 0. Indusind Bank Limited 0. Indusind Bank Limited 0. Indusind Bank Limited 0. Ultratech Cement Limited 0. Cipla Limited FV 2 0. Eicher Motors Limited 0. Adani Ports And Special Economic Zone Limited 0. HDFC Standard Life Insurance Company Limited 0. Dr Reddy Laboratories 0. SBI Life Insurance Company Limited 0. JSW Steels Limited 0. JSW Steels Limited 0. UPL Limited 0. UPL Limited 0. UPL Limited 0. Ambuja Cements Limited 0. Bajaj Auto Limited 0. Apollo HosPitals Enterprise Limited 0. Wipro Limited 0. Wipro Limited 0. Coal India Limited 0. Ashok Leyland Limited FV 1 0. Tata Consumer Products Ltd 0. Glaxosmithkline Pharmaceuticals Limited 0. Indian Oil Corporation Limited 0. Indian Oil Corporation Limited 0. Indian Oil Corporation Limited 0. Drivis Laboratories Limited 0. Indian Oil Corporation Limited 0. Trent Ltd 0. Tata Power Company Limited 0. Bajaj Electricals Limited 0. Dabur India Limited		0.3
Dalmia Bharat Limited  Destel India Destel I		0.3
Nestle India Limited Dirindalco Industries Limited Diaja Finserv Limited Diaja Finserv Limited Didustries Limited Didustries Limited Dilutratech Cement Limited Dilutratech Cement Limited Dirindal Ports And Special Economic Zone Limited Dir Reddy Laboratories SBI Life Insurance Company Limited Dir Reddy Laboratories Dirindal Ports And Special Economic Zone Limited Dir Reddy Laboratories Dirindal Roman Limited Dirindal Natural Gas Corporation Limited Dirindal Roman Limited Dirindal Roman Limited Dirindal Cements Limited Dirindal Cements Limited Dirindal Cements Limited Dirindal Cements Limited Dirindal Limited Dirindal Limited Dirindal Consumer Products Ltd Dirindal Consumer Products Ltd Dirindal Dirindal Consumer Products Limited Dirindal D		0.2
Hindalco Industries Limited  Dech Mahindra M		0.2
Tech Mahindra Limited		
Bajaj Finserv Limited		
Indusind Bank Limited  Ultratech Cement Limited  O. Cipla Limited FV 2  Cicher Motors Limited  Adani Ports And Special Economic Zone Limited  D. Reddy Laboratories  SBI Life Insurance Company Limited  O. SBI Life Insurance Company Limited  O. JSW Steels Limited  O. JSW Steels Limited  O. JOI And Natural Gas Corporation Limited  O. Ambuja Cements Limited  O. Bajaj Auto Limited  O. Apollo HosPitals Enterprise Limited  O. Wipro Limited  O. Coal India Limited  O. Ashok Leyland Limited FV 1  Tata Consumer Products Ltd  Glaxosmithkline Pharmaceuticals Limited  O. Indian Oil Corporation Limited  O. Indian Oil Corporation Limited  O. Trent Ltd  Tata Power Company Limited  O. Bajaj Electricals Limited  O. Codel India Limited  O. Codel India Limited  O. Divis Laboratories Limited  O. Divis Laboratories Limited  O. Trent Ltd  Tata Power Company Limited  O. Trent Ltd  Tata Power Company Limited  O. Codel Consumer Products Limited  O. Dabur India Limited  O. Colgate Palmolive India Limited  O. Dabur India Limited  O. Dabur India Limited  O. Dabur India Limited  O. Dabur India Limited  O. Colgate Palmolive India Limited  O. Dabur India Limited  O. Dabur India Limited  O. Colgate Palmolive India Limited  O. Colgate Palmolive India Limited  O. Dabur India Limited  O. Colgate Palmolive India Limited  O. Colgat		0.2
Cipla Limited FV 2  Eicher Motors Limited  Adani Ports And Special Economic Zone Limited  DIF C Standard Life Insurance Company Limited  DIF Reddy Laboratories  SBI Life Insurance Company Limited  DISW Steels Limited  Oil And Natural Gas Corporation Limited  DIPL Limited  Ambuja Cements Limited  Bajaj Auto Limited  DIF Limited  Apollo HosPitals Enterprise Limited  DIF Limited  Oil And Natural Gas Corporation Limited  DIF Limited  Apollo HosPitals Enterprise Limited  DIF Limited  Oil And Natural Gas Corporation Limited  DIF Limited		0.2
Eicher Motors Limited  Adani Ports And Special Economic Zone Limited  D. Adani Ports And Special Economic Zone Limited  D. Reddy Laboratories  SBI Life Insurance Company Limited  D. SW Steels Limited  Oil And Natural Gas Corporation Limited  UPL Limited  D. Ambuja Cements Limited  D. Ambuja Cements Limited  D. Apollo HosPitals Enterprise Limited  D. Britannia Industries Limited  D. Wipro Limited  O. Alandia Limited  D. Ashok Leyland Limited PV 1  Tata Consumer Products Ltd  Glaxosmithkline Pharmaceuticals Limited  Divis Laboratories Limited  D. Code Consumer Products Limited  D. Divis Laboratories Limited  D. Divis Laboratories Limited  D. Code Parlower Company Limited  D. Divis Limited  D. Dabur India Limited  D. Colgate Palmolive India Limited  D. Colgate Palmolive India Limited  D. Apollo Tyres Limited  D. Cholamandalam Investment And Finance Company  Limited  DLF Limited  D. GAll (India) Limited  D. Sharat Forge Limited FV 2  Shriram Transport Finance Company Limited  Crompton Greaves Consumer Electricals Limited  D. Max Financial Services Limited  D. Max Financial Services Limited	Ultratech Cement Limited	0.2
Adani Ports And Special Economic Zone Limited  DIFC Standard Life Insurance Company Limited  Dr Reddy Laboratories  SIL Life Insurance Company Limited  D. SSIL Life Insurance Company Limited  D. SSIL Life Insurance Company Limited  D. JSW Steels Limited  Oil And Natural Gas Corporation Limited  D. JEW Limited  O. Ambuja Cements Limited  D. Bajaj Auto Limited  D. Bajaj Auto Limited  D. Britannia Industries Limited  D. Britannia Industries Limited  D. Goal India Limited  O. Coal India Limited  D. Josh Leyland Limited FV 1  Tata Consumer Products Ltd  Glaxosmithkline Pharmaceuticals Limited  Divis Laboratories Limited  D. Indian Oil Corporation Limited  D. Indian Oil Corporation Limited  D. Godrej Consumer Products Limited  D. Godrej Consumer Products Limited  D. Bajaj Electricals Limited  D. Bajaj Electricals Limited  D. Bajaj Electricals Limited  D. Bajaj Electricals Limited  D. Dabur India Limited  D. Colgate Palmolive India Limited  D. Apollo Tyres Limited  D. Colgate Palmolive India Limited  D. Apollo Tyres Limited  D. Cholamandalam Investment And Finance Company  Limited  D. Li Limited  D. GAll (India) Limited  D. GAll (India) Limited  D. Sharram Transport Finance Company Limited  D. Sharram		0.2
HDFC Standard Life Insurance Company Limited Dr Reddy Laboratories O. SBI Life Insurance Company Limited D. SIB Life Insurance Limited D. SIB Life Insurance Limited D. Saja Jauto Limited D. Saja Jauto Limited D. Sapia Jauto Limited D. Splich Insurance Limited D. Splich Insurance Limited D. Siriannia Industries Limited D. Surjor Limited D. Sala Leyland Limited FV 1 D. Sala Consumer Products Ltd D. Sala Consumer Products Ltd D. Sala Consumer Products Limited D. Sivis Laboratories Limited D. Sivis Laboratories Limited D. Siriannia Industries D. Siriannia Industries D. Sala Sela Sela Sela Sela Sela Sela Sela		
Dr Reddy Laboratories  SBI Life Insurance Company Limited  OLISW Steels Limited  OLIGHAND Natural Gas Corporation Limited  UPL Limited  OLIGHAND Again Limited  OLIGHAND HOSPITALS Enterprise Limited  Dajaja Auto Limited  Apollo HosPitals Enterprise Limited  OLIGHAND LIMITED  OLIGHAN		
SBI Life Insurance Company Limited  JSW Steels Limited  Oil And Natural Gas Corporation Limited  UPL Limited  Ambuja Cements Limited  Dajaj Auto Limited  Apollo HosPitals Enterprise Limited  Oil And Industries Limited  Diritannia Industries Limited  Oil Anoli Limited  Oil Anoli Limited  Oil Anoli Limited  Oil Ashok Leyland Limited FV 1  Tata Consumer Products Ltd  Glaxosmithkline Pharmaceuticals Limited  Oil Corporation Limited  Divis Laboratories Limited  Oil Corporation Limited  Oil Dabur India Limited  Oil Dabur India Limited  Oil Dabur India Limited  Oil Colgate Palmolive India Limited  Oil Colgate P		0.2
Oil And Natural Gas Corporation Limited       0.         UPL Limited       0.         Ambuja Cements Limited       0.         Bajaj Auto Limited       0.         Apollo HosPitals Enterprise Limited       0.         Britannia Industries Limited       0.         Wipro Limited       0.         Coal India Limited       0.         Ashok Leyland Limited FV 1       0.         Tata Consumer Products Ltd       0.         Glaxosmithkline Pharmaceuticals Limited       0.         Divis Laboratories Limited       0.         Indian Oil Corporation Limited       0.         Trent Ltd       0.         Tata Power Company Limited       0.         Godrej Consumer Products Limited       0.         Bajaj Electricals Limited       0.         Bajaj Electricals Limited       0.         Bajaj Electricals Limited       0.         Dabur India Limited       0.         PI Industries Limited       0.         Colgate Palmolive India Limited       0.         Apollo Tyres Limited       0.         Cholamandalam Investment And Finance Company       0.         Limited       0.         GAll (India) Limited       0.         GA	SBI Life Insurance Company Limited	0.2
UPL Limited 0. Ambuja Cements Limited 0. Bajaj Auto Limited 0. Apollo HosPitals Enterprise Limited 0. Apollo HosPitals Enterprise Limited 0. Britannia Industries Limited 0. Wipro Limited 0. Coal India Limited 0. Ashok Leyland Limited FV 1 0. Tata Consumer Products Ltd 0. Glaxosmithkline Pharmaceuticals Limited 0. Divis Laboratories Limited 0. Indian Oil Corporation Limited 0. Indian Oil Corporation Limited 0. Trent Ltd 0. Tata Power Company Limited 0. Bajaj Electricals Limited 0. Bajaj Electricals Limited 0. Bajaj Electricals Limited 0. Bajaj Electricals Limited 0. Colgate Palmolive India Limited 0. PI Industries Limited 0. Colgate Palmolive India Limited 0. Apollo Tyres Limited 0. Apollo Tyres Limited 0. Cholamandalam Investment And Finance Company Limited 0. Biritand 0. Bharat Forge Limited 0. Bharat Forge Limited 0. Bharat Forge Limited 0. Crompton Greaves Consumer Electricals Limited 0. Max Financial Services Limited 0. Max Financial Services Limited 0. Boll Max Financia Ser	•	0.2
Ambuja Cements Limited 0. Bajaj Auto Limited 0. Apollo HosPitals Enterprise Limited 0. Britannia Industries Limited 0. Britannia Industries Limited 0. Britannia Industries Limited 0. Coal India Limited 0. Ashok Leyland Limited FV 1 0. Tata Consumer Products Ltd 0. Glaxosmithkline Pharmaceuticals Limited 0. Indian Oil Corporation Limited 0. Indian Oil Corporation Limited 0. Irent Ltd 0. Trent Ltd 0. Tata Power Company Limited 0. Bharat Petroleum Corporation Limited 0. Bharat Petroleum Corporation Limited 0. Bharat Petroleum Corporation Limited 0. Dabur India Limited 0. PI Industries Limited 0. Colgate Palmolive India Limited 0. Colgate Pal	•	
Bajaj Åuto Limited 0. Apollo HosPitals Enterprise Limited 0. Britannia Industries Limited 0. Wipro Limited 0. Ashok Leyland Limited FV 1 0. Tata Consumer Products Ltd 0. Glaxosmithkline Pharmaceuticals Limited 0. Divis Laboratories Limited 0. Divis Laboratories Limited 0. Divis Corporation Limited 0. Trent Ltd 0. Tata Power Company Limited 0. Trent Ltd 0. Bayar Products Limited 0. Godrej Consumer Products Limited 0. Bharat Petroleum Corporation Limited 0. Bharat Petroleum Corporation Limited 0. Bajaj Electricals Limited 0. Dabur India Limited 0. PI Industries Limited 0. Zee Entertainment Enterprises Limited 0. Colgate Palmolive India Limited 0. Apollo Tyres Limited 0. Colgate Palmolive India Number 1. Colgate Pa		
Apollo HosPItals Enterprise Limited 0. Britannia Industries Limited 0. Wipro Limited 0. Coal India Limited 0. Tata Consumer Products Ltd 0. Glaxosmithkline Pharmaceuticals Limited 0. Divis Laboratories Limited 0. Divis Laboratories Limited 0. Indian Oil Corporation Limited 0. Trent Ltd 0. Godrej Consumer Products Limited 0. Bharat Petroleum Corporation Limited 0. Bharat Petroleum Corporation Limited 0. Bajaj Electricals Limited 0. Bajaj Electricals Limited 0. Codrej Consumer Products Limited 0. Bobur India Limited 0. Dabur India Limited 0. Colgate Palmolive India Limited 0. Colgate Palmolive India Limited 0. Colgate Palmolive India Limited 0. Apollo Tyres Limited 0. Colgate Palmolive India Limited 0. Colgate Talmited 0. Colgate Talmited 0. Colgate Talmited 0. Specification 0. Colgate Talmited 0.	•	
Wipro Limited 0. Coal India Limited 0. Coal India Limited FV 1 0. Ashok Leyland Limited FV 1 0. Tata Consumer Products Ltd 0. Glaxosmithkline Pharmaceuticals Limited 0. Divis Laboratories Limited 0. Indian Oil Corporation Limited 0. Trent Ltd 0. Tata Power Company Limited 0. Godrej Consumer Products Limited 0. Baja Electricals Limited 0. Baja Electricals Limited 0. Baja Electricals Limited 0. Baja Electricals Limited 0. Dabur India Limited 0. Pl Industries Limited 0. Zee Entertainment Enterprises Limited 0. Apollo Tyres Limited 0. Apollo Tyres Limited 0. Cholamandalam Investment And Finance Company Limited 0. BLF Limited 0. GAIL (India) Limited 0. SealL (India) Limited 0. Shariam Transport Finance Company Limited 0. Crompton Greaves Consumer Electricals Limited 0. Max Financial Services Limited 0.		0.1
Coal India Limited 0. Ashok Leyland Limited FV 1 0. Tata Consumer Products Ltd 0. Glaxosmithkline Pharmaceuticals Limited 0. Indian Oil Corporation Limited 0. Indian Oil Corporation Limited 0. Trent Ltd 0. Tata Power Company Limited 0. Godrej Consumer Products Limited 0. Baja Flectricals Limited 0. Baja Electricals Limited 0. Baja Electricals Limited 0. Baja Electricals Limited 0. PI Industries Limited 0. PI Industries Limited 0. Colgate Palmolive India Limited 0. Colgate Palmolive India Limited 0. Colgate Palmolive India Limited 0. Cholamandalam Investment And Finance Company Limited 0. DLF Limited 0. GAIL (India) Limited 0. Shariam Transport Finance Company Limited 0. Crompton Greaves Consumer Electricals Limited 0. Crompton Greaves Consumer Electricals Limited 0. Max Financial Services Limited 0.	Britannia Industries Limited	0.1
Ashok Leyland Limited FV 1 Tata Consumer Products Ltd Glaxosmithkline Pharmaceuticals Limited Divis Laboratories Limited Divis Laboratories Limited Divis Corporation Limited Divis Colgate Palmolive India Limited Divis Colgate Palmolive India Limited Divis Corporation Limited Di	· ·	0.
Tata Consumer Products Ltd  Glaxosmithkline Pharmaceuticals Limited  Divis Laboratories Limited  O. Indian Oil Corporation Limited  Trent Ltd  Tata Power Company Limited  O. Godrej Consumer Products Limited  D. Bharat Petroleum Corporation Limited  Dabur India Limited  O. Bajaj Electricals Limited  Dabur India Limited  O. Pl Industries Limited  O. Colgate Palmolive India Limited  O. Olgate Palmolive India Limited  O. Apollo Tyres Limited  O. Apollo Tyres Limited  O. Cholamandalam Investment And Finance Company  Limited  DLF Limited  O. GALL (India) Limited  O. GALL (India) Limited  O. Sharat Forge Limited FV 2  Shriram Transport Finance Company Limited  O. Compton Greaves Consumer Electricals Limited  O. Max Financial Services Limited  O. Max Financial Services Limited		0.
Glaxosmithkline Pharmaceuticals Limited  Divis Laboratories Limited  O. Indian Oil Corporation Limited  Trent Ltd  O. Trent Ltd  O. Trent Ltd  O. Godrej Consumer Products Limited  Dabur India Limited  Dabur India Limited  Dabur India Limited  Dabur India Limited  O. Colgate Palmolive India Limited  O. Godrej Consumer Products Limited  Dabur India Limited  O. Dabur India Limited  O. Dabur India Limited  O. Dabur India Limited  O. Colgate Palmolive India Limited  O. Colgate Palmolive India Limited  O. Dabur India Limited  O. Godlate Palmolive India Limited  O. Godlate Tyres Limited  O. Godlate Tyres Limited  O. Godlate Tyres Limited  O. Gall (India) Limited  O. GAll (India) Limited  D. Shriram Transport Finance Company Limited  O. Gall Compton Greaves Consumer Electricals Limited  O. Woltas Limited  O. Max Financial Services Limited		
Divis Laboratories Limited 0. Indian Oil Corporation Limited 0. Trent Ltd 0. Tata Power Company Limited 0. Godrej Consumer Products Limited 0. Bajaj Electricals Limited 0. Bajaj Electricals Limited 0. Bajaj Electricals Limited 0. Dabur India Limited 0. Pl Industries Limited 0. Zee Entertainment Enterprises Limited 0. Apollo Tyres Limited 0. Apollo Tyres Limited 0. Cholamandalam Investment And Finance Company Limited 0. BLF Limited 0. GALL (India) Limited 0. Bharat Forge Limited 0. Shiriam Transport Finance Company Limited 0. Crompton Greaves Consumer Electricals Limited 0. Max Financial Services Limited 0.		
Indian Oil Corporation Limited 0.  Trent Ltd 0.  Tata Power Company Limited 0.  Godrej Consumer Products Limited 0.  Bajaj Electricals Limited 0.  Bajaj Electricals Limited 0.  Dabur India Limited 0.  PI Industries Limited 0.  Zee Entertainment Enterprises Limited 0.  Apollo Tyres Limited 0.  Apollo Tyres Limited 0.  Cholamandalam Investment And Finance Company Limited 0.  BLF Limited 0.  GAIL (India) Limited 0.  Shariar Transport Finance Company Limited 0.  Crompton Greaves Consumer Electricals Limited 0.  Max Financial Services Limited 0.		0.1
Tata Power Company Limited 0. Godrej Consumer Products Limited 0. Bharat Petroleum Corporation Limited 0. Bajaj Electricals Limited 0. Dabur India Limited 0. Zee Entertainment Enterprises Limited 0. Colgate Palmolive India Limited 0. Apollo Tyres Limited 0. Apollo Tyres Limited 0. Cholamandalam Investment And Finance Company Limited 0. DLF Limited 0. GAIL (India) Limited 0. Bharat Forge Limited FV 2 0. Shriram Transport Finance Company Limited 0. Crompton Greaves Consumer Electricals Limited 0. Max Financial Services Limited 0.		0.
Godrej Consumer Products Limited 0. Bharat Petroleum Corporation Limited 0. Bajaj Electricals Limited 0. Dabur India Limited 0. Zee Entertainment Enterprises Limited 0. Colgate Palmolive India Limited 0. Apollo Tyres Limited 0. Apollo Tyres Limited 0. Cholamandalam Investment And Finance Company Limited 0. DLF Limited 0. GAIL (India) Limited 0. Bharat Forge Limited FV 2 0. Shriram Transport Finance Company Limited 0. Crompton Greaves Consumer Electricals Limited 0. Max Financial Services Limited 0.	Trent Ltd	0.
Bharat Petroleum Corporation Limited 0. Bajaj Electricals Limited 0. Dabur India Limited 0. PI Industries Limited 0. Zee Entertainment Enterprises Limited 0. Colgate Palmolive India Limited 0. Apollo Tyres Limited 0. Apollo Tyres Limited 0. Cholamandalam Investment And Finance Company Limited 0. DLF Limited 0. GAIL (India) Limited 0. Bharat Forge Limited FV 2 0. Shriram Transport Finance Company Limited 0. Crompton Greaves Consumer Electricals Limited 0. Woltas Limited 0. Max Financial Services Limited 0.		0.
Bajaj Electricals Limited 0. Dabur India Limited 0. Pl Industries Limited 0. Zee Entertainment Enterprises Limited 0. Colgate Palmolive India Limited 0. Apollo Tyres Limited 0. Apollo Tyres Limited 0. Cholamandalam Investment And Finance Company Limited 0. DLF Limited 0. GALL (India) Limited 0. Bharat Forge Limited FV 2 0. Shriram Transport Finance Company Limited 0. Crompton Greaves Consumer Electricals Limited 0. Max Financial Services Limited 0.		
Dabur India Limited 0. PI Industries Limited 0. Zee Entertainment Enterprises Limited 0. Colgate Palmolive India Limited 0. Apollo Tyres Limited 0. Cholamandalam Investment And Finance Company Limited 0. BLF Limited 0. GABL (India) Limited 0. Bharat Forge Limited FV 2 0. Shriram Transport Finance Company Limited 0. Crompton Greaves Consumer Electricals Limited 0. Max Financial Services Limited 0.	•	
PI Industries Limited 0.  Zee Entertainment Enterprises Limited 0.  Colgate Palmolive India Limited 0.  Apollo Tyres Limited 0.  Cholamandalam Investment And Finance Company Limited 0.  BLF Limited 0.  GAIL (India) Limited 0.  Bharat Forge Limited FV 2 0.  Shriram Transport Finance Company Limited 0.  Crompton Greaves Consumer Electricals Limited 0.  Max Financial Services Limited 0.		
Colgate Palmolive India Limited 0.  Apollo Tyres Limited 0. Cholamandalam Investment And Finance Company Limited 0. DLF Limited 0. GAIL (India) Limited 0. Bharat Forge Limited FV 2 0. Shriram Transport Finance Company Limited 0. Crompton Greaves Consumer Electricals Limited 0. Max Financial Services Limited 0.		0.
Apollo Tyres Limited 0. Cholamandalam Investment And Finance Company Limited 0. DLF Limited 0. GAIL (India) Limited 0. Bharat Forge Limited FV 2 0. Shriram Transport Finance Company Limited 0. Crompton Greaves Consumer Electricals Limited 0. Woltas Limited 0. Max Financial Services Limited 0.	Zee Entertainment Enterprises Limited	0.
Cholamandalam Investment And Finance Company Limited  DLF Limited  O. GAIL (India) Limited  D. Bharat Forge Limited FV 2  Shriram Transport Finance Company Limited  O. Crompton Greaves Consumer Electricals Limited  O. Wottas Limited  O. Max Financial Services Limited  O.	Colgate Palmolive India Limited	0.1
Limited  DLF Limited  O. GAIL (India) Limited  D. Bharat Forge Limited FV 2  Shriram Transport Finance Company Limited  Crompton Greaves Consumer Electricals Limited  Voltas Limited  Max Financial Services Limited  O.  O.		0.1
DLF Limited 0. GAIL (India) Limited 0. Bharat Forge Limited FV 2 0. Shriram Transport Finance Company Limited 0. Crompton Greaves Consumer Electricals Limited 0. Voltas Limited 0. Max Financial Services Limited 0.		0.1
GAIL (India) Limited 0.1 Bharat Forge Limited FV 2 0.1 Shriram Transport Finance Company Limited 0.1 Crompton Greaves Consumer Electricals Limited 0.1 Voltas Limited 0.1 Max Financial Services Limited 0.1		0.
Bharat Forge Limited FV 2 0.1 Shriram Transport Finance Company Limited 0.1 Crompton Greaves Consumer Electricals Limited 0.1 Voltas Limited 0.1 Max Financial Services Limited 0.1		0.0
Crompton Greaves Consumer Electricals Limited 0.1 Voltas Limited 0.1 Max Financial Services Limited 0.1	Bharat Forge Limited FV 2	0.0
Voltas Limited 0.1 Max Financial Services Limited 0.1		0.0
Max Financial Services Limited 0.		0.0
MMI, Deposits, CBLO & Others 6.1		6.0
	TREP-01 Dec 2022	3.

Cash & Cash Equivalent	2.48
Linked Discontinued Policy Fund	
Government Securities	70.74
6.84% GOI 2022 (MD 19/12/2022)	9.16
7.37% GOI 2023 (MD 16/04/2023)	5.61
364 Days TBill (MD 15/06/2023) 364 Days TBill (MD 09/11/2023)	4.34
7.16% GOI 2023 (MD 20/05/2023)	3.96
4.26% GOI 2023 (MD 17/05/2023)	3.69
364 Days TBill (MD 17/08/2023)	3.21
364 Days TBill (MD 19/01/2023)	2.97
364 Days TBill (MD 06/07/2023) 364 Days TBill (MD 05/01/2023)	2.88
364 Days TBill (MD 03/01/2023)	2.60
364 Days TBill (MD 20/04/2023)	2.05
364 Days TBill (MD 27/04/2023)	1.90
364 Days TBill (MD 18/05/2023)	1.82
364 Days TBill (MD 07/09/2023)	1.78
364 Days TBill (MD 05/10/2023) 364 Days TBill (MD 11/05/2023)	1.77
364 Days TBill (MD 17/03/2023)	1.60
6.17% GOI 2023 (MD 12/06/2023)	1.49
364 Days TBill (MD 16/03/2023)	1.47
364 Days TBill (MD 31/08/2023)	1.43
0% STRIPS GOI 2051 (MD 15/12/2022)	1.20
0% STRIPS GOI 2051(MD 15/06/2023)	1.16
0% STRIPS GOI 2061 (MD 22/02/2023) 6.30% GOI 2023 (MD 09/04/2023)	1.12
364 Days TBill (MD 16/02/2023)	1.04
364 Days TBill (MD 20/07/2023)	0.72
364 Days TBill (MD 26/01/2023)	0.61
0% STRIPS GOI 2051(MD 15/12/2023)	0.39
364 Days TBill (MD 09/02/2023)	0.37
364 Days TBill (MD 22/06/2023) 0% STRIPS GOI 2061(MD 22/08/2023)	0.36
364 Days TBill (MD 14/09/2023)	0.36
MMI, Deposits, CBLO & Others	29.26
NABARD CD (MD 18/01/2023)	4.75
TREP-01 Dec 2022	4.75 4.38
TREP-01 Dec 2022 Bank Of Baroda CD (MD 12/01/2023)	4.75 4.38 3.04
TREP-01 Dec 2022	4.75 4.38
TREP-01 Dec 2022  Bank Of Baroda CD (MD 12/01/2023)  Sidbi Bank CD (MD 30/05/2023)  Kotak Mahindra Investments Ltd CP (MD 18/01/2023)  NABARD CD (MD 08/02/2023)	4.75 4.38 3.04 2.53
TREP-01 Dec 2022  Bank Of Baroda CD (MD 12/01/2023)  Sidbi Bank CD (MD 30/05/2023)  Kotak Mahindra Investments Ltd CP (MD 18/01/2023)  NABARD CD (MD 08/02/2023)  Axis Bank Ltd CD (MD 09/12/2022)	4.75 4.38 3.04 2.53 2.22 2.22 1.86
TREP-01 Dec 2022  Bank Of Baroda CD (MD 12/01/2023)  Sidbi Bank CD (MD 30/05/2023)  Kotak Mahindra Investments Ltd CP (MD 18/01/2023)  NABARD CD (MD 08/02/2023)  Axis Bank Ltd CD (MD 09/12/2022)  Axis Bank Ltd CD (MD 03/03/2023)	4.75 4.38 3.04 2.53 2.22 2.22 1.86 1.84
TREP-01 Dec 2022  Bank Of Baroda CD (MD 12/01/2023)  Sidbi Bank CD (MD 30/05/2023)  Kotak Mahindra Investments Ltd CP (MD 18/01/2023)  NABARD CD (MD 08/02/2023)  Axis Bank Ltd CD (MD 09/12/2022)  Axis Bank Ltd CD (MD 03/03/2023)  State Bank Of India Cd (MD 12/09/2023)	4.75 4.38 3.04 2.53 2.22 2.22 1.86 1.84 1.42
TREP-01 Dec 2022  Bank Of Baroda CD (MD 12/01/2023)  Sidbi Bank CD (MD 30/05/2023)  Kotak Mahindra Investments Ltd CP (MD 18/01/2023)  NABARD CD (MD 08/02/2023)  Axis Bank Ltd CD (MD 09/12/2022)  Axis Bank Ltd CD (MD 03/03/2023)  State Bank Of India Cd (MD 12/09/2023)  Sundaram Finance Ltd CP (MD 23/06/2023)	4.75 4.38 3.04 2.53 2.22 2.22 1.86 1.84 1.42
TREP-01 Dec 2022  Bank Of Baroda CD (MD 12/01/2023)  Sidbi Bank CD (MD 30/05/2023)  Kotak Mahindra Investments Ltd CP (MD 18/01/2023)  NABARD CD (MD 08/02/2023)  Axis Bank Ltd CD (MD 09/12/2022)  Axis Bank Ltd CD (MD 03/03/2023)  State Bank Of India Cd (MD 12/09/2023)	4.75 4.38 3.04 2.53 2.22 2.22 1.86 1.84 1.42
TREP-01 Dec 2022  Bank Of Baroda CD (MD 12/01/2023)  Sidbi Bank CD (MD 30/05/2023)  Kotak Mahindra Investments Ltd CP (MD 18/01/2023)  NABARD CD (MD 08/02/2023)  Axis Bank Ltd CD (MD 09/12/2022)  Axis Bank Ltd CD (MD 03/03/2023)  State Bank Of India Cd (MD 12/09/2023)  Sundaram Finance Ltd CP (MD 23/06/2023)  ICICI Bank CD (MD 25/07/2023)	4.75 4.38 3.04 2.53 2.22 2.22 1.86 1.84 1.42 1.37
TREP-01 Dec 2022  Bank 0f Baroda CD (MD 12/01/2023)  Sidbi Bank CD (MD 30/05/2023)  Kotak Mahindra Investments Ltd CP (MD 18/01/2023)  Axis Bank Ltd CD (MD 08/02/2023)  Axis Bank Ltd CD (MD 09/12/2022)  Axis Bank Ltd CD (MD 03/03/2023)  State Bank 0f India Cd (MD 12/09/2023)  Sundaram Finance Ltd CP (MD 23/06/2023)  ICICI Bank CD (MD 25/07/2023)  HDFC Ltd CP (MD 03/03/2023)  Larsen & Toubro Ltd CP (MD 30/12/2022)  NABARD CD (MD 17/02/2023)	4.75 4.38 3.04 2.53 2.22 2.22 1.86 1.84 1.42 1.37 1.08 0.96 0.74
TREP-01 Dec 2022  Bank 0f Baroda CD (MD 12/01/2023)  Sidbi Bank CD (MD 30/05/2023)  Kotak Mahindra Investments Ltd CP (MD 18/01/2023)  Axis Bank Ltd CD (MD 08/02/2023)  Axis Bank Ltd CD (MD 03/12/2022)  Axis Bank Ltd CD (MD 03/03/2023)  State Bank 0f India Cd (MD 12/09/2023)  Sundaram Finance Ltd CP (MD 23/06/2023)  ICICI Bank CD (MD 25/07/2023)  HDFC Ltd CP (MD 03/03/2023)  Larsen & Toubro Ltd CP (MD 30/12/2022)  NABARD CD (MD 17/02/2023)  HDFC Bank Limited Cd (MD 12/09/2023)	4.75 4.38 3.04 2.53 2.22 2.22 1.86 1.84 1.42 1.37 1.08 0.96 0.74 0.30
TREP-01 Dec 2022  Bank 0f Baroda CD (MD 12/01/2023)  Sidbi Bank CD (MD 30/05/2023)  Kotak Mahindra Investments Ltd CP (MD 18/01/2023)  Axis Bank Ltd CD (MD 08/02/2022)  Axis Bank Ltd CD (MD 03/12/2022)  Axis Bank Ltd CD (MD 03/03/2023)  State Bank 0f India Cd (MD 12/09/2023)  Sundaram Finance Ltd CP (MD 23/06/2023)  ICICI Bank CD (MD 25/07/2023)  HDFC Ltd CP (MD 03/03/2023)  Larsen & Toubro Ltd CP (MD 30/12/2022)  NABARD CD (MD 17/02/2023)  HDFC Bank Limited Cd (MD 12/09/2023)  Cash & Cash Equivalent	4.75 4.38 3.04 2.53 2.22 2.22 1.86 1.84 1.42 1.37 1.08 0.96 0.74
TREP-01 Dec 2022  Bank Of Baroda CD (MD 12/01/2023)  Sidbi Bank CD (MD 30/05/2023)  Kotak Mahindra Investments Ltd CP (MD 18/01/2023)  Axis Bank Ltd CD (MD 08/02/2023)  Axis Bank Ltd CD (MD 09/12/2022)  Axis Bank Ltd CD (MD 03/03/2023)  State Bank Of India Cd (MD 12/09/2023)  Sundaram Finance Ltd CP (MD 03/06/2023)  ICICI Bank CD (MD 25/07/2023)  HDFC Ltd CP (MD 03/03/2023)  Larsen & Toubro Ltd CP (MD 30/12/2022)  NABARD CD (MD 17/02/2023)  HDFC Bank Limited Cd (MD 12/09/2023)  Cash & Cash Equivalent	4.75 4.38 3.04 2.53 2.22 2.22 1.86 1.84 1.42 1.37 1.08 0.96 0.74 0.30 0.14
TREP-01 Dec 2022  Bank 0f Baroda CD (MD 12/01/2023)  Sidbi Bank CD (MD 30/05/2023)  Kotak Mahindra Investments Ltd CP (MD 18/01/2023)  Axis Bank Ltd CD (MD 08/02/2023)  Axis Bank Ltd CD (MD 09/12/2022)  Axis Bank Ltd CD (MD 03/03/2023)  State Bank 0f India Cd (MD 12/09/2023)  Sundaram Finance Ltd CP (MD 23/06/2023)  ICICI Bank CD (MD 25/07/2023)  HDFC Ltd CP (MD 03/03/2023)  Larsen & Toubro Ltd CP (MD 30/12/2022)  NABARD CD (MD 17/02/2023)  HDFC Bank Limited Cd (MD 12/09/2023)  Cash & Cash Equivalent  Pension Discontinued Policy Fund  Government Securities	4.75 4.38 3.04 2.53 2.22 2.22 1.86 1.84 1.42 1.37 1.08 0.96 0.74 0.30 0.14 0.40
TREP-01 Dec 2022  Bank 0f Baroda CD (MD 12/01/2023)  Sidbi Bank CD (MD 30/05/2023)  Kotak Mahindra Investments Ltd CP (MD 18/01/2023)  NABARD CD (MD 08/02/2023)  Axis Bank Ltd CD (MD 09/12/2022)  Axis Bank Ltd CD (MD 03/03/2023)  State Bank 0f India Cd (MD 12/09/2023)  Sundaram Finance Ltd CP (MD 23/06/2023)  ICICI Bank CD (MD 25/07/2023)  HDFC Ltd CP (MD 03/03/2023)  Larsen & Toubro Ltd CP (MD 30/12/2022)  NABARD CD (MD 17/02/2023)  HDFC Bank Limited Cd (MD 12/09/2023)  Cash & Cash Equivalent  Pension Discontinued Policy Fund  Government Securities  6.84% G0I 2022 (MD 19/12/2022)	4.75 4.38 3.04 2.53 2.22 2.22 1.86 1.84 1.42 1.37 1.08 0.96 0.74 0.30 0.14 0.40
TREP-01 Dec 2022  Bank 0f Baroda CD (MD 12/01/2023)  Sidbi Bank CD (MD 30/05/2023)  Kotak Mahindra Investments Ltd CP (MD 18/01/2023)  NABARD CD (MD 08/02/2023)  Axis Bank Ltd CD (MD 09/12/2022)  Axis Bank Ltd CD (MD 03/03/2023)  State Bank 0f India Cd (MD 12/09/2023)  Sundaram Finance Ltd CP (MD 23/06/2023)  ICICI Bank CD (MD 25/07/2023)  HDFC Ltd CP (MD 03/03/2023)  Larsen & Toubro Ltd CP (MD 30/12/2022)  NABARD CD (MD 17/02/2023)  HDFC Bank Limited Cd (MD 12/09/2023)  Cash & Cash Equivalent  Pension Discontinued Policy Fund  Government Securities  6.84% G01 2022 (MD 19/12/2022)  7.16% G01 2023 (MD 20/05/2023)	4.75 4.38 3.04 2.53 2.22 2.22 1.86 1.84 1.42 1.37 1.08 0.96 0.74 0.30 0.14 0.40  70.54 28.81 7.48
TREP-01 Dec 2022  Bank 0f Baroda CD (MD 12/01/2023)  Sidbi Bank CD (MD 30/05/2023)  Kotak Mahindra Investments Ltd CP (MD 18/01/2023)  NABARD CD (MD 08/02/2023)  Axis Bank Ltd CD (MD 09/12/2022)  Axis Bank Ltd CD (MD 03/03/2023)  State Bank 0f India Cd (MD 12/09/2023)  Sundaram Finance Ltd CP (MD 23/06/2023)  ICICI Bank CD (MD 25/07/2023)  HDFC Ltd CP (MD 03/03/2023)  Larsen & Toubro Ltd CP (MD 30/12/2022)  NABARD CD (MD 17/02/2023)  HDFC Bank Limited Cd (MD 12/09/2023)  Cash & Cash Equivalent  Pension Discontinued Policy Fund  Government Securities  6.84% G0I 2022 (MD 19/12/2022)  7.16% G0I 2023 (MD 20/05/2023)  364 Days TBill (MD 05/01/2023)	4.75 4.38 3.04 2.53 2.22 2.22 1.86 1.84 1.42 1.37 1.08 0.96 0.74 0.30 0.14 0.40
TREP-01 Dec 2022  Bank 0f Baroda CD (MD 12/01/2023)  Sidbi Bank CD (MD 30/05/2023)  Kotak Mahindra Investments Ltd CP (MD 18/01/2023)  NABARD CD (MD 08/02/2023)  Axis Bank Ltd CD (MD 09/12/2022)  Axis Bank Ltd CD (MD 03/03/2023)  State Bank 0f India Cd (MD 12/09/2023)  Sundaram Finance Ltd CP (MD 23/06/2023)  ICICI Bank CD (MD 25/07/2023)  HDFC Ltd CP (MD 03/03/2023)  Larsen & Toubro Ltd CP (MD 30/12/2022)  NABARD CD (MD 17/02/2023)  HDFC Bank Limited Cd (MD 12/09/2023)  Cash & Cash Equivalent  Pension Discontinued Policy Fund  Government Securities  6.84% G01 2022 (MD 19/12/2022)  7.16% G01 2023 (MD 20/05/2023)	4.75 4.38 3.04 2.53 2.22 2.22 1.86 1.84 1.42 1.37 1.08 0.96 0.74 0.30 0.14 0.40  70.54 28.81 7.48
TREP-01 Dec 2022 Bank Of Baroda CD (MD 12/01/2023) Sidbi Bank CD (MD 30/05/2023) Kotak Mahindra Investments Ltd CP (MD 18/01/2023) NABARD CD (MD 08/02/2023) Axis Bank Ltd CD (MD 09/12/2022) Axis Bank Ltd CD (MD 03/03/2023) State Bank Of India Cd (MD 12/09/2023) Sundaram Finance Ltd CP (MD 03/06/2023) ICICI Bank CD (MD 25/07/2023) HDFC Ltd CP (MD 03/03/2023) Larsen & Toubro Ltd CP (MD 30/12/2022) NABARD CD (MD 17/02/2023) HDFC Bank Limited Cd (MD 12/09/2023) Cash & Cash Equivalent  Pension Discontinued Policy Fund  Government Securities 6.84% GOI 2023 (MD 19/12/2022) 7.16% GOI 2023 (MD 20/05/2023) 364 Days TBill (MD 05/01/2023) 364 Days TBill (MD 19/01/2023)	4.75 4.38 3.04 2.53 2.22 2.22 1.86 1.84 1.42 1.37 1.08 0.96 0.74 0.30 0.14 0.40 70.54 28.81 7.48 5.31
TREP-01 Dec 2022  Bank 0f Baroda CD (MD 12/01/2023)  Sidbi Bank CD (MD 30/05/2023)  Kotak Mahindra Investments Ltd CP (MD 18/01/2023)  Axis Bank Ltd CD (MD 08/02/2023)  Axis Bank Ltd CD (MD 09/12/2022)  Axis Bank Ltd CD (MD 03/03/2023)  State Bank 0f India Cd (MD 12/09/2023)  Sundaram Finance Ltd CP (MD 23/06/2023)  ICICI Bank CD (MD 25/07/2023)  HDFC Ltd CP (MD 03/03/2023)  Larsen & Toubro Ltd CP (MD 30/12/2022)  NABARD CD (MD 17/02/2023)  HDFC Bank Limited Cd (MD 12/09/2023)  Cash & Cash Equivalent  Pension Discontinued Policy Fund  Government Securities  6.84% G0I 2022 (MD 19/12/2022)  7.16% G0I 2023 (MD 20/05/2023)  364 Days TBill (MD 19/01/2023)  364 Days TBill (MD 19/01/2023)  364 Days TBill (MD 11/06/2023)  364 Days TBill (MD 11/06/2023)  364 Days TBill (MD 15/06/2023)	4.75 4.38 3.04 2.53 2.22 1.86 1.84 1.42 1.37 1.08 0.96 0.74 0.30 0.14 0.40  70.54 28.81 7.48 5.31 5.30 5.18 5.16 5.15
TREP-01 Dec 2022  Bank 0f Baroda CD (MD 12/01/2023)  Sidbi Bank CD (MD 30/05/2023)  Kotak Mahindra Investments Ltd CP (MD 18/01/2023)  NABARD CD (MD 08/02/2023)  Axis Bank Ltd CD (MD 09/12/2022)  Axis Bank Ltd CD (MD 03/03/2023)  State Bank 0f India Cd (MD 12/09/2023)  Sundaram Finance Ltd CP (MD 23/06/2023)  ICICI Bank CD (MD 25/07/2023)  HDFC Ltd CP (MD 03/03/2023)  Larsen & Toubro Ltd CP (MD 30/12/2022)  NABARD CD (MD 17/02/2023)  HDFC Bank Limited Cd (MD 12/09/2023)  Cash & Cash Equivalent  Pension Discontinued Policy Fund  Government Securities  6.84% G01 2022 (MD 19/12/2022)  7.16% G01 2023 (MD 20/05/2023)  364 Days TBill (MD 05/01/2023)  364 Days TBill (MD 19/01/2023)  364 Days TBill (MD 19/01/2023)  364 Days TBill (MD 01/06/2023)  364 Days TBill (MD 06/07/2023)  364 Days TBill (MD 06/07/2023)	4.75 4.38 3.04 2.53 2.22 2.22 1.86 1.84 1.42 1.37 1.08 0.96 0.74 0.30 0.14 0.40 70.54 28.81 7.48 5.31 5.30 5.18 5.15
TREP-01 Dec 2022  Bank 0f Baroda CD (MD 12/01/2023)  Sidbi Bank CD (MD 30/05/2023)  Kotak Mahindra Investments Ltd CP (MD 18/01/2023)  Axis Bank Ltd CD (MD 08/02/2023)  Axis Bank Ltd CD (MD 09/12/2022)  Axis Bank Ltd CD (MD 03/03/2023)  State Bank 0f India Cd (MD 12/09/2023)  Sundaram Finance Ltd CP (MD 23/06/2023)  ICICI Bank CD (MD 25/07/2023)  HDFC Ltd CP (MD 03/03/2023)  Larsen & Toubro Ltd CP (MD 30/12/2022)  NABARD CD (MD 17/02/2023)  HDFC Bank Limited Cd (MD 12/09/2023)  Cash & Cash Equivalent  Pension Discontinued Policy Fund  Government Securities  6.84% G01 2022 (MD 19/12/2022)  7.16% G01 2023 (MD 20/05/2023)  364 Days TBill (MD 19/01/2023)  364 Days TBill (MD 15/06/2023)  364 Days TBill (MD 06/07/2023)  364 Days TBill (MD 09/11/2023)  364 Days TBill (MD 09/11/2023)	4.75 4.38 3.04 2.53 2.22 2.22 1.86 1.84 1.42 1.37 1.08 0.96 0.74 0.30 0.14 0.40  70.54 5.31 5.30 5.18 5.16 5.15 5.01 3.12
TREP-01 Dec 2022  Bank 0f Baroda CD (MD 12/01/2023)  Sidbi Bank CD (MD 30/05/2023)  Kotak Mahindra Investments Ltd CP (MD 18/01/2023)  NABARD CD (MD 08/02/2023)  Axis Bank Ltd CD (MD 09/12/2022)  Axis Bank Ltd CD (MD 03/03/2023)  State Bank 0f India Cd (MD 12/09/2023)  Sundaram Finance Ltd CP (MD 23/06/2023)  ICICI Bank CD (MD 25/07/2023)  HDFC Ltd CP (MD 03/03/2023)  Larsen & Toubro Ltd CP (MD 30/12/2022)  NABARD CD (MD 17/02/2023)  HDFC Bank Limited Cd (MD 12/09/2023)  Cash & Cash Equivalent  Pension Discontinued Policy Fund  Government Securities  6.84% G01 2022 (MD 19/12/2022)  7.16% G01 2023 (MD 20/05/2023)  364 Days TBill (MD 05/01/2023)  364 Days TBill (MD 19/01/2023)  364 Days TBill (MD 19/01/2023)  364 Days TBill (MD 19/01/2023)  364 Days TBill (MD 01/06/2023)  364 Days TBill (MD 06/07/2023)  364 Days TBill (MD 09/01/2023)	4.75 4.38 3.04 2.53 2.22 2.22 1.86 1.84 1.42 1.37 1.08 0.96 0.74 0.30 0.14 0.40  70.54 5.31 5.30 5.18 5.16 5.15 5.01 3.12
TREP-01 Dec 2022 Bank Of Baroda CD (MD 12/01/2023) Sidbi Bank CD (MD 30/05/2023) Kotak Mahindra Investments Ltd CP (MD 18/01/2023) NABARD CD (MD 08/02/2023) Axis Bank Ltd CD (MD 09/12/2022) Axis Bank Ltd CD (MD 03/03/2023) State Bank Of India Cd (MD 12/09/2023) Sundaram Finance Ltd CP (MD 03/06/2023) ICICI Bank CD (MD 25/07/2023) HDFC Ltd CP (MD 03/03/2023) Larsen & Toubro Ltd CP (MD 30/12/2022) NABARD CD (MD 17/02/2023) HDFC Bank Limited Cd (MD 12/09/2023) Cash & Cash Equivalent  Pension Discontinued Policy Fund  Government Securities 6.84% GOI 2023 (MD 19/12/2022) 7.16% GOI 2023 (MD 19/12/2022) 7.16% GOI 2023 (MD 20/05/2023) 364 Days TBill (MD 05/01/2023) 364 Days TBill (MD 01/06/2023) 364 Days TBill (MD 09/07/2023) 364 Days TBill (MD 09/11/2023) 364 Days TBill (MD 09/11/2023) 364 Days TBill (MD 09/11/2023)	4.75 4.38 3.04 2.53 2.22 2.22 1.86 1.84 1.42 1.37 1.08 0.96 0.74 0.30 0.14 0.40  70.54 5.31 5.30 5.18 5.16 5.15 5.01 3.12
TREP-01 Dec 2022  Bank Of Baroda CD (MD 12/01/2023)  Sidbi Bank CD (MD 30/05/2023)  Kotak Mahindra Investments Ltd CP (MD 18/01/2023)  Axis Bank CD (MD 08/02/2023)  Axis Bank Ltd CD (MD 09/12/2022)  Axis Bank Ltd CD (MD 03/03/2023)  State Bank Of India Cd (MD 12/09/2023)  Sundaram Finance Ltd CP (MD 23/06/2023)  ICICI Bank CD (MD 25/07/2023)  HDFC Ltd CP (MD 30/3/2023)  Larsen & Toubro Ltd CP (MD 30/12/2022)  NABARD CD (MD 17/02/2023)  HDFC Bank Limited Cd (MD 12/09/2023)  Cash & Cash Equivalent  Pension Discontinued Policy Fund  Government Securities  6.84% G01 2022 (MD 19/12/2022)  7.16% G01 2023 (MD 20/05/2023)  364 Days TBill (MD 05/01/2023)  364 Days TBill (MD 05/01/2023)  364 Days TBill (MD 01/06/2023)  364 Days TBill (MD 01/06/2023)  364 Days TBill (MD 09/01/2023)  364 Days TBill (MD 09/07/2023)  364 Days TBill (MD 09/07/2023)  364 Days TBill (MD 09/11/2023)  MMI, Deposits, CBLO & Others  TREP-01 Dec 2022  NABARD CD (MD 18/01/2023)	4.75 4.38 3.04 2.53 2.22 2.22 1.86 1.84 1.42 1.37 1.08 0.96 0.74 0.30 0.14 0.40  70.54 28.81 7.48 5.31 5.30 5.18 5.16 5.15 5.01 3.12 29.46 9.02 5.30
TREP-01 Dec 2022  Bank 0f Baroda CD (MD 12/01/2023)  Sidbi Bank CD (MD 30/05/2023)  Kotak Mahindra Investments Ltd CP (MD 18/01/2023)  Axis Bank Ltd CD (MD 08/02/2023)  Axis Bank Ltd CD (MD 09/12/2022)  Axis Bank Ltd CD (MD 03/03/2023)  State Bank Of India Cd (MD 12/09/2023)  Sundaram Finance Ltd CP (MD 23/06/2023)  ICICI Bank CD (MD 25/07/2023)  HDFC Ltd CP (MD 30/03/2023)  Larsen & Toubro Ltd CP (MD 30/12/2022)  NABARD CD (MD 17/02/2023)  HDFC Bank Limited Cd (MD 12/09/2023)  Cash & Cash Equivalent  Pension Discontinued Policy Fund  Government Securities  6.84% G0I 2022 (MD 19/12/2022)  7.16% G0I 2023 (MD 20/05/2023)  364 Days TBill (MD 05/01/2023)  364 Days TBill (MD 05/01/2023)  364 Days TBill (MD 05/07/2023)  364 Days TBill (MD 07/06/2023)  364 Days TBill (MD 07/06/2023)  364 Days TBill (MD 06/07/2023)  364 Days TBill (MD 07/07/2023)  364 Days TBill (MD 09/11/2023)  364 Days TBill (MD 09/11/2023)  364 Days TBill (MD 09/11/2023)  364 Days TBill (MD 11/05/2023)  MMI, Deposits, CBLO & Others  TREP-01 Dec 2022  NABARD CD (MD 18/01/2023)	4.75 4.38 3.04 2.53 2.22 2.22 1.86 1.84 1.42 1.37 1.08 0.96 0.74 0.30 0.14 0.40  70.54 28.81 7.48 5.31 5.30 5.18 5.16 5.15 5.01 3.12 29.46 9.02 5.30 5.30
TREP-01 Dec 2022  Bank Of Baroda CD (MD 12/01/2023)  Sidbi Bank CD (MD 30/05/2023)  Kotak Mahindra Investments Ltd CP (MD 18/01/2023)  Axis Bank CD (MD 08/02/2023)  Axis Bank Ltd CD (MD 09/12/2022)  Axis Bank Ltd CD (MD 03/03/2023)  State Bank Of India Cd (MD 12/09/2023)  Sundaram Finance Ltd CP (MD 23/06/2023)  ICICI Bank CD (MD 25/07/2023)  HDFC Ltd CP (MD 30/3/2023)  Larsen & Toubro Ltd CP (MD 30/12/2022)  NABARD CD (MD 17/02/2023)  HDFC Bank Limited Cd (MD 12/09/2023)  Cash & Cash Equivalent  Pension Discontinued Policy Fund  Government Securities  6.84% G01 2022 (MD 19/12/2022)  7.16% G01 2023 (MD 20/05/2023)  364 Days TBill (MD 05/01/2023)  364 Days TBill (MD 05/01/2023)  364 Days TBill (MD 01/06/2023)  364 Days TBill (MD 01/06/2023)  364 Days TBill (MD 09/01/2023)  364 Days TBill (MD 09/07/2023)  364 Days TBill (MD 09/07/2023)  364 Days TBill (MD 09/11/2023)  MMI, Deposits, CBLO & Others  TREP-01 Dec 2022  NABARD CD (MD 18/01/2023)	4.75 4.38 3.04 2.53 2.22 2.22 1.86 1.84 1.42 1.37 1.08 0.96 0.74 0.30 0.14 0.40  70.54 28.81 7.48 5.31 5.30 5.18 5.16 5.15 5.01 3.12 29.46 9.02 5.30
TREP-01 Dec 2022  Bank 0f Baroda CD (MD 12/01/2023)  Sidbi Bank CD (MD 30/05/2023)  Kotak Mahindra Investments Ltd CP (MD 18/01/2023)  Axis Bank Ltd CD (MD 08/02/2023)  Axis Bank Ltd CD (MD 09/12/2022)  Axis Bank Ltd CD (MD 03/03/2023)  State Bank 0f India Cd (MD 12/09/2023)  Sundaram Finance Ltd CP (MD 23/06/2023)  ICICI Bank CD (MD 25/07/2023)  HDFC Ltd CP (MD 03/03/2023)  Larsen & Toubro Ltd CP (MD 30/12/2022)  NABARD CD (MD 17/02/2023)  HDFC Bank Limited Cd (MD 12/09/2023)  Cash & Cash Equivalent  Pension Discontinued Policy Fund  Government Securities  6.84% G0I 2022 (MD 19/12/2022)  7.16% G0I 2022 (MD 19/12/2023)  364 Days TBill (MD 05/01/2023)  364 Days TBill (MD 05/01/2023)  364 Days TBill (MD 05/01/2023)  364 Days TBill (MD 01/06/2023)  364 Days TBill (MD 09/11/2023)  MMI, Deposits, CBLO & Others  TREP-01 Dec 2022  NABARD CD (MD 18/01/2023)  Kotak Mahindra Investments Ltd CP (MD 18/01/2023)  Bank 0f Baroda CD (MD 12/01/2023)	4.75 4.38 3.04 2.53 2.22 2.22 1.86 1.84 1.42 1.37 1.08 0.96 0.74 0.30 0.14 0.40  70.54 28.81 7.48 5.31 5.30 5.18 5.16 5.15 5.01 3.112 29.46 9.02 5.30 5.30 4.25

For any service related queries, please contact us:





care.lifeinsurance@adityabirlacapital.com



adityabirlasunlifeinsurance.com

Aditya Birla Sun Life Insurance Company Limited (Formerly known as Birla Sun Life Insurance Company Limited) Write to us at: Customer Service, Aditya Birla Sun Life Insurance Company Limited, G Corp Tech Park, 6th Floor, Kasar Wadavali, Ghodbunder Road, Thane - 400601. Registered office: Aditya Birla Sun Life Insurance Company Limited, One Indiabulls Centre, Tower 1, 16th Floor, Jupiter Mill Compound, 841, Senapati Bapat Marg, Elphinstone Road, Mumbai - 400 013 Tel. No. +91 22 6723 9100 | CIN: U99999MH2000PLC128110 | Reg. No. 109



adityabirlacapital.com

All Rights Reserved. No part of this publication may be reproduced or transmitted in any form or by any means, electronic or mechanical, including photocopy, recording or any information storage and retrieval system, without permission in writing from Aditya Birla Sun Life Insurance Company Limited.