

LIFE INSURANCE





PROTECTING INVESTING FINANCING ADVISING

Index	Page No.
Market Outlook	1
Fund Management Details	3
Investment Performance	4
Liquid Plus	6
Assure Fund	7
Income Advantage Fund	8
Income Advantage Guaranteed Fund	9
Protector Fund	10
Builder Fund	11
Balancer Fund	12
Enhancer Fund	13
Creator Fund	14
Magnifier Fund	15
Maximiser Fund	16
Maximiser Guaranteed Fund	17
Super 20 Fund	18
Multiplier Fund	19
Pure Equity Fund	20
Value & Momentum Fund	21
Capped Nifty Index Fund	22
Asset Allocation Fund	23
MNC Fund	24
Platinum Premier Fund	25
Platinum Advantage Fund	26
Foresight Single Pay Fund	27
Foresight 5 Pay Fund	28
Titanium I Fund	29
Pension Nourish Fund	30
Pension Growth Fund	31
Pension Enrich Fund	32
Discontinued Policy Fund	33
Linked Discontinued Policy Fund	34
Pension Discountinued Fund	35
Annexure	36

Market Update

Economy Review

The key events in the month were -

Domestic Factors

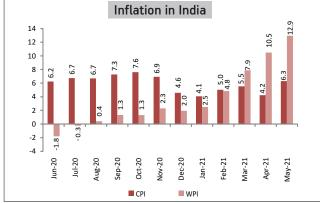
- a) Manufacturing PMI- India's manufacturing PMI moderated to 48.1 in June'21 from 50.8 in May'21 due to restrictions imposed by different states.
- b) **Trade Deficit-** India's trade deficit rose to \$9.4 bn in June'21 from \$6.3 bn in May'21. Exports in June'21 rose by 47% yoy to \$32.5 bn while imports rose by 96% yoy led by higher oil and non-oil-non-gold imports.
- c) **CAD-** The current account deficit widened further to \$8.1bn (1.0% of GDP) in Q4FY21, from \$2.2bn (0.3% of GDP) in Q3FY21 led by widening of trade deficit while services surplus remained largely steady sequentially.
- d) **Second-wave of COVID-19-** India reported steady decline in COVID cases which led to easing of the restriction. Vaccination drive also picked up pace.

Global Factors

- a) FED- The US Federal Reserve kept interest rates unchanged but signaled they expect two increases by the end of 2023.
- b) **US Job Data-** US job growth accelerated in June'21 as non-farm payrolls increased by 850,000 jobs after rising by 583,000 in May'21, signally a broad recovery.
- c) ECB- ECB avoids 'taper talk' and says inflation will remain lower than its target. It also left its policy rates unchanged
- d) Eurozone Manufacturing PMI- Eurozone Manufacturing PMI came in at 63.4 in June'21 Vs 63.1 in May'21.

Domestic Macro Economic Data

Inflation- CPI inflation inched up to a 6-month high of 6.3% in May'21. WPI inflation rose to 12.9% in May'21 compared to 10.5% in April'21 owing to higher fuel and power inflation and manufactured products inflation.



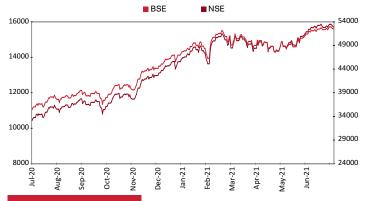
Source: Tradingeconomics.com

Market Update

Outlook for Equities

Indian equity markets remained range bound in the month of June'21 with Nifty up 0.9% during the month. Indian markets are buoyed by the continuous decline in Covid cases leading to ease of lockdown like restrictions but the Delta plus variant of the novel coronavirus weighed on investor sentiment. The Indian government announced free vaccination for all adults from 21st June and the vaccination drive picked up pace. The government announced relief measures to support the economy including Rs1.1 tn worth of loan guarantee scheme for Covid-affected sectors, increase in outlay for the ECLGS scheme to Rs4.5 tn (from Rs3 tn). The MPC kept repo rate unchanged at 4% and continued with its accommodative stance. FIIs bought \$1.6 bn worth of equities and DIIs bought \$943 mn worth of equities during the month of June.

Nifty is currently trading at ~19x FY23 P/E, overall valuations are not cheap but next year is going to be about stock specific movements rather than the whole market moving upwards together. With government's focus on spending heavily on the economy to continue, strong GDP growth revival and corporate earnings momentum hopefully will keep the markets buoyant. We expect Nifty earnings to grow at 22-23% CAGR from FY21-23. Investors can continue to invest in equities from a long term perspective as corporate earnings are expected to bounce back.



INDEX	30-Jun-21	31-May-21	% Change	
Nifty	15721.50	15582.80	0.89%	
Sensex	52482.71	51937.44	1.05%	
BSE 100	E 100 16009.72		1.18%	
Dow Jones	34502.51	34529.45	-0.08%	
Nikkei	28791.53	28860.08	-0.24%	
Hang Seng	28827.95	29151.80	-1.11%	
Nasdaq	14503.95	13748.74	5.49%	

Outlook for Debt

RBI MPC minutes released in June'21 were not as dovish as anticipated. MPC members continued with accommodative stance in light of growth concerns and reiterated policy support but at the same time few concerns on inflationary pressures were also raised. Members highlighted that scope for accommodation existed as CPI inflation remained within the tolerance band. Supply side pressures on inflation were recognized, also members thought economic activity could recover from second quarter onwards and gain momentum in the second half of the fiscal year as containment efforts were more localized during the second wave.

Government announced another round of support measures for key sectors such as health, MFI, tourism while reiterating higher fertilizer subsidy and food grain distribution. Government pegs the financial outlay for all the schemes at Rs6.3 tn. While schemes in the form of guarantee do not have an immediate fiscal impact, spending related schemes would entail an additional outflow of Rs1.2 tn or 0.50% of GDP. Additional borrowing proposed by center of Rs1.58 tn as back-to-back loans to the states are likely to be for tenor of 7 years or lower, as these will be funded by cess.

The fiscal deficit for April-May'21 stood at 8.2% of budgeted estimate for FY22 compared to 58.6% a year ago. This was mainly supported by higher tax collections and a bumper RBI dividend. On the expenditure side, revenue expenditure was down 9.1% yoy while capex was up 14% yoy.

The Balance of Payments (BoP) surplus stood at \$3.8 bn in 4QFY21 and \$87.6 bn in FY21. The BoP surplus in FY21 was supported by record FPI flows of \$36.1 bn mainly into equities. Net FDI flows stood at \$44 bn in FY21 as against \$43 bn in FY20.

May'21 CPI inflation rose to 6.3% against 4.2% in April'21, rising above RBI's tolerance band. Core CPI inflation also rose to 6.4% (vs 5.1% in April'21). May'21 WPI inflation rose to 12.9% (Vs 10.5% in April'21), owing to higher fuel and power inflation and manufactured products. Amid favorable base effects, April'21 IIP registered an uptick of 134% (Vs 24.1% March'21) despite a sequential fall.

On the global side, Federal Reserve kept the interest rates unchanged and maintained asset purchases at the pace of \$80 bn per month. Fed acknowledged that it now expects a faster return to pre-pandemic levels of economic activity and employment, with Fed officials now expecting two rate hikes in 2023. Yields in global markets however remained range bound with US 10-year hovering near 1.50%. Brent crude prices however broke above \$75/bbl and have reacted to demand side pressures overtaking supply.

In the near term, RBI details on G-SAP 2.0 for Rs1.20 tn are keenly awaited by the market, even as inflationary expectations have risen. From 5.00% average expected for FY22 now market is pencilling in a number closer to 5.50% for average CPI in FY22. Rising crude oil prices will also have a bearing on trade deficit and currency movement in addition to inflation. Growth indicators have shown improvement along with mobility and power consumption post May'21 trough. 10-year Gsec closed at 6.05% on 30th June'21; 3 bps higher than previous month. Announcement of new 10-year is likely soon. In the near term we expect 10-year yield to be in a range of 6.00% - 6.25%. Corporate bond spread over Gsec is 75 bps and likely to be between 75-85 bps.



Key Indices	30-Jun-21	31-May-21	% Change		
10 Year G-Sec	6.05	6.02	0.48%		
5 Year G-Sec 5.72		5.59	2.25%		
91 Day T Bill	3.43	3.38	1.48%		
364 Day T-Bill	3.88	3.72	4.30%		
Call Rates	3.16	3.18	-0.63%		

Fund Management Details

Debt Funds	SFIN No	Fund Manager
Liquid Plus	ULIF02807/10/11BSLLIQPLUS109	Ms. Richa Sharma
Assure Fund	ULIF01008/07/05BSLIASSURE109	Ms. Richa Sharma
Income Advantage Fund	ULIF01507/08/08BSLIINCADV109	Ms. Richa Sharma
Income Advantage Guaranteed Fund	ULIF03127/08/13BSLIINADGT109	Ms. Richa Sharma

Balanced Funds	SFIN No	Fund Manager			
Dutaneca i unas	SI III NO	Equity	Debt		
Protector Fund	ULIF00313/03/01BSLPROTECT109	Mr. Sandeep Jain	Ms. Richa Sharma		
Builder Fund	ULIF00113/03/01BSLBUILDER109	Mr. Sandeep Jain	Ms. Richa Sharma		
Balancer Fund	ULIF00931/05/05BSLBALANCE109	Mr. Sandeep Jain Ms. Richa Sharn			
Enhancer Fund	ULIF00213/03/01BSLENHANCE109	Mr. Sameer Mistry	Ms. Richa Sharma		
Creator Fund	ULIF00704/02/04BSLCREATOR109	Mr. Sandeep Jain	Ms. Richa Sharma		

Equity Funds	SFIN No	Fund Manager			
	5	Equity	Debt		
Magnifier Fund	ULIF00826/06/04BSLIIMAGNI109	Mr. Trilok Agarwal	Ms. Richa Sharma		
Maximiser Fund	ULIF01101/06/07BSLIINMAXI109	Mr. Sameer Mistry	-		
Maximiser Guaranteed Fund	ULIF03027/08/13BSLIMAXGT109	Mr. Sameer Mistry	-		
Super 20 Fund	ULIF01723/06/09BSLSUPER20109	Mr. Sameer Mistry	-		
Multiplier Fund	ULIF01217/10/07BSLINMULTI109	Mr. Bhaumik Bhatia	-		
Pure Equity Fund	ULIF02707/10/11BSLIPUREEQ109	Mr. Trilok Agarwal	-		
Value & Momentum Fund	ULIF02907/10/11BSLIVALUEM109	Mr. Sandeep Jain	-		
Capped Nifty Index Fund	ULIF03530/10/14BSLICNFIDX109	Mr. Bhaumik Bhatia	-		
MNC Fund	ULIF03722/06/18ABSLIMUMNC109	Mr. Trilok Agarwal	Ms. Richa Sharma		

Asset allocation Fund	SFIN No	Fund Manager		
710000 attobactors i arra	5 1.5	Equity	Debt	
Asset Allocation Fund	ULIF03430/10/14BSLIASTALC109	Mr. Trilok Agarwal	Ms. Richa Sharma	

Pension Funds	SFIN No	Fund Manager			
		Equity	Debt		
Pension Nourish Fund	ULIF00604/03/03BSLNOURISH109	Mr. Bhaumik Bhatia	Ms. Richa Sharma		
Pension Growth Fund	ULIF00504/03/03BSLIGROWTH109	Mr. Bhaumik Bhatia	Ms. Richa Sharma		
Pension Enrich Fund	ULIF00404/03/03BSLIENRICH109	Mr. Bhaumik Bhatia	Ms. Richa Sharma		

Guaranteed NAV Funds	SFIN No	Fund Manager			
	S 113	Equity	Debt		
Platinum Premier Fund	ULIF02203/02/10BSLPLATPR1109	Mr. Sameer Mistry	Ms. Richa Sharma		
Platinum Advantage Fund	ULIF02408/09/10BSLPLATADV109	Mr. Sameer Mistry	Ms. Richa Sharma		
Foresight Single Pay Fund	ULIF02610/02/11BSLFSITSP1109	Mr. Sameer Mistry	Ms. Richa Sharma		
Foresight 5 Pay Fund	ULIF02510/02/11BSLFSIT5P1109	Mr. Sameer Mistry	Ms. Richa Sharma		
Titanium I Fund	ULIF01911/12/09BSLITITAN1109	Mr. Sameer Mistry Ms. Richa Sharn			

Discontinued Policy Funds	SFIN No	Fund Manager
Discontinued Policy Fund	ULIF02301/07/10BSLIDISCPF109	Ms. Richa Sharma
Linked Discontinued Policy Fund	ULIF03205/07/13BSLILDIS109	Ms. Richa Sharma
Pension Discontinued Policy Fund	ULIF03305/07/13BSLIPNDIS109	Ms. Richa Sharma

Fund Manager	No. of Funds Managed								
i unu managei	Debt Fund	Balanced Fund	Equity Fund	Asset allocation Fund	Guaranteed NAV Fund	Pension Fund	Discontinued Policy Fund		
Mr. Sameer Mistry	-	-	3	-	5	-	-		
Mr. Trilok Agarwal	-	1	3	1	-	-	-		
Mr. Sandeep Jain	-	5	1	-	-	-	-		
Mr. Bhaumik Bhatia	-	-	2	-	-	3	-		
Ms. Richa Sharma	4	5	2	1	5	3	3		

Performance at a glance as on 30th June 2021

Individual Funds

Figures in percentage (%)

Returns	Period	Liquid Plus	ВМ	Assure	ВМ	Income Advantage	ВМ	Income Advantage Guarantee	вм	Protector	ВМ
	1 month	0.25	0.20	0.24	-0.10	-0.09	-0.06	-0.18	-0.09	0.16	0.03
Absolute	3 months	0.73	0.61	1.35	1.17	1.15	1.01	1.08	0.92	1.83	1.69
, 10001410	6 months	1.48	1.20	1.25	1.22	0.53	0.49	0.54	0.31	1.71	1.64
	1 Year	3.69	2.56	4.78	4.49	4.16	3.50	3.85	3.14	7.24	7.81
	2 Years	4.86	3.59	7.65	7.32	8.41	6.89	7.78	6.51	7.88	8.38
04.00	3 Years	5.60	4.52	8.04	7.49	9.89	7.77	9.20	7.40	9.15	8.83
CAGR	4 Years	5.80	4.84	7.37	6.48	7.69	6.12	7.21	5.75	7.36	7.02
	5 Years	6.04	5.01	7.48	6.71	8.29	6.75	7.71	6.37	8.15	7.68
	Since Inception	6.91	6.21	8.62	6.98	9.64	7.33	8.48	7.26	8.47	7.56

Returns	Period	Builder	ВМ	Balancer	вм	Enhancer	ВМ	Creator	ВМ	Magnifier	ВМ
	1 month	0.25	0.15	0.41	0.19	0.44	0.25	0.80	0.49	1.90	0.92
Absolute	3 months	2.47	2.32	2.77	2.57	3.12	2.88	4.35	4.14	7.72	6.29
	6 months	2.83	2.89	4.58	3.37	4.49	4.00	6.86	6.51	12.43	10.92
	1 Year	11.27	12.14	15.64	14.03	17.05	16.28	23.98	25.59	45.48	43.05
	2 Years	9.06	9.39	10.49	9.55	9.66	10.00	12.15	11.58	14.50	13.08
04.00	3 Years	9.86	9.42	11.16	9.38	9.67	9.63	11.62	10.48	11.61	10.94
CAGR	4 Years	8.28	7.72	9.29	7.75	8.13	8.07	10.24	9.23	11.48	10.51
	5 Years	9.27	8.36	9.85	8.38	9.09	8.69	11.23	9.83	12.84	11.14
	Since Inception	10.08	8.41	10.08	8.15	10.79	9.22	11.98	9.52	12.95	12.06

Returns	Period	Maximiser	вм	Maximiser Guarantee		вм	Multiplier	ВМ	Pure Equity	Value Momentum	ВМ	Capped Nifty Index	Asset Allocation	MNC
	1 month	2.15	0.97	1.85	1.25	0.85	5.02	4.07	4.98	6.25	0.97	1.26	0.26	4.54
Absolute	3 months	8.35	6.63	7.61	5.98	5.11	12.42	12.07	12.52	11.65	6.62	7.69	2.10	7.25
	6 months	13.75	11.51	12.52	10.24	8.29	21.33	25.48	20.52	21.00	11.50	13.32	2.15	12.32
	1 Year	50.15	45.81	46.97	43.83	42.86	67.99	71.01	52.95	55.10	45.81	50.60	11.61	31.96
	2 Years	16.13	13.47	14.97	16.87	13.02	18.92	20.42	21.97	14.39	13.47	15.89	10.81	14.72
CAGR	3 Years	13.54	11.20	12.85	14.60	11.76	12.24	11.98	15.54	7.37	11.19	12.99	11.25	-
CAGR	4 Years	12.76	10.76	12.13	14.15	11.85	12.15	9.28	14.13	5.17	10.75	12.72	10.05	-
	5 Years	13.90	11.43	12.65	14.46	11.90	15.25	12.12	15.16	9.51	11.42	12.94	11.42	-
	Since Inception	10.58	8.35	12.85	12.56	9.69	12.42	8.28	16.89	11.58	10.44	12.20	11.38	12.51

Ford Name			OF IN				
Fund Name	Weightage	Index	Weightage	Index	Weightage	Index	SFIN
Liquid Plus	-	-	-	-	100%	Crisil Liquid Fund Index	ULIF02807/10/11BSLLIQPLUS109
Assure	-	-	100%	Crisil Short Term Bond Fund Index	-	-	ULIF01008/07/05BSLIASSURE109
Income Advantage	-	-	80%	Crisil Composite Bond Fund Index	20%	Crisil Liquid Fund Index	ULIF01507/08/08BSLIINCADV109
Income Advantage Guaranteed	-	-	80%	Crisil Composite Bond Fund Index	20%	Crisil Liquid Fund Index	ULIF03127/08/13BSLIINADGT109
Protector	10%	BSE 100	80%	Crisil Composite Bond Fund Index	10%	Crisil Liquid Fund Index	ULIF00313/03/01BSLPROTECT109
Builder	20%	BSE 100	70%	Crisil Composite Bond Fund Index	10%	Crisil Liquid Fund Index	ULIF00113/03/01BSLBUILDER109
Balancer	25%	BSE 100	65%	Crisil Composite Bond Fund Index	10%	Crisil Liquid Fund Index	ULIF00931/05/05BSLBALANCE109
Enhancer	30%	BSE 100	60%	Crisil Composite Bond Fund Index	10%	Crisil Liquid Fund Index	ULIF00213/03/01BSLENHANCE109
Creator	50%	BSE 100	40%	Crisil Composite Bond Fund Index	10%	Crisil Liquid Fund Index	ULIF00704/02/04BSLCREATOR109
Magnifier	85%	BSE 100	-	-	15%	Crisil Liquid Fund Index	ULIF00826/06/04BSLIIMAGNI109
Maximiser	90%	BSE 100	-	-	10%	Crisil Liquid Fund Index	ULIF01101/06/07BSLIINMAXI109
Maximiser Guaranteed	-	-	-	-	-	-	ULIF03027/08/13BSLIMAXGT109
Super 20	90%	BSE Sensex	-	-	10%	Crisil Liquid Fund Index	ULIF01723/06/09BSLSUPER20109
Multiplier	90%	Nifty Midcap 100	-	-	10%	Crisil Liquid Fund Index	ULIF01217/10/07BSLINMULTI109
Pure Equity	-	-	-	-	-	-	ULIF02707/10/11BSLIPUREEQ109
Value & Momentum	90%	BSE 100	-	-	10%	Crisil Liquid Fund Index	ULIF02907/10/11BSLIVALUEM109
Asset Allocation	-	-	-	-	-	-	ULIF03430/10/14BSLIASTALC109
MNC	-	-	-	-	-	-	ULIF03722/06/18ABSLIMUMNC109
Capped Nifty Index	-	-	-	-	-	-	ULIF03530/10/14BSLICNFIDX109

This document is issued by ABSL. While all reasonable care has been taken in preparing this document, no responsibility or liability is accepted for errors of fact or for any opinion expressed herein. This document is for information purposes only. It does not constitute any offer, recommendation or solicitation to any person to enter into any transaction or adopt any investment strategy, nor does it constitute any prediction of likely future movements in NAVs. Past performance is not necessarily indicative of future performance. We have reviewed the report, and in so far as it includes current or historical information, it is believed to be reliable though its accuracy or completeness cannot be guaranteed. Neither Aditya Birla Sun Life Insurance Company Limited, nor any person connected with it, accepts any liability arising from the use of this document. You are advised to make your own independent judgment with respect to any matter contained herein. The investment risk in investment portfolio is borne by the policyholder. The name of the funds do not in any way indicate their quality, future prospects or returns. The premium paid in unit linked life insurance policies are subject to investment risk associated with capital markets and the unit price of the units may go up or down based on the performance of investment fund and factors influencing the capital market and the policyholder is responsible for his/her decisions Insurance is the subject matter of solicitation.

BEWARE OF SPURIOUS PHONE CALLS AND FICTITIOUS/FRAUDULENT OFFERS: IRDA clarifies to public that IRDA or its officials do not involve inactivities like sale of any kind of insurance or financial products nor invest premiums. IRDA does not announce any bonus. Public receiving such phone calls are requested to lodge a police complaint along with details of phone call, number

Performance at a glance as on 30th June 2021

Guaranteed NAV Funds

Figures in percentage (%)

Returns	Period	Platinum Premier	Platinum Advantage	Foresight - Single Pay	Foresight - 5 Pay	Titanium I
	1 month	0.08	0.12	0.14	0.08	-0.15
Absolute	3 months	0.24	0.44	0.43	0.53	-0.44
	6 months	0.46	0.75	0.79	0.72	-0.87
	1 Year	1.11	1.80	2.25	2.16	-1.75
	2 Years	2.07	1.82	4.71	2.79	0.32
04.00	3 Years	2.89	3.44	5.69	4.32	1.62
CAGR	4 Years	3.81	4.06	5.72	4.52	3.17
	5 Years	5.12	5.42	6.99	5.84	4.71
	Since Inception	6.97	6.30	7.85	6.51	6.87

Pension Funds

Figures in percentage (%)

Returns	Period	Pension - Nourish	вм	Pension - Growth	вм	Pension - Enrich	вм
	1 month	-0.16	0.03	0.18	0.15	0.48	0.28
Absolute	3 months	1.83	1.69	2.52	2.32	3.84	2.96
	6 months	1.97	1.64	4.51	2.89	5.58	4.22
	1 Year	8.55	7.81	14.28	12.14	19.60	17.78
	2 Years	9.58	8.38	10.99	9.39	11.74	10.07
0400	3 Years	10.20	8.83	11.11	9.42	11.33	9.63
CAGR	4 Years	8.21	7.02	9.45	7.72	9.61	8.20
	5 Years	8.78	7.68	10.23	8.36	10.83	8.85
	Since Inception	8.51	7.53	10.26	8.54	11.41	9.74

Returns	Period	Discontinued Policy Fund	Linked Discontinued Policy Fund	Pension Discontinued Policy Fund
	1 month	0.24	0.23	0.22
Absolute	3 months	0.98	0.79	0.81
	6 months	1.58	1.54	1.52
	1 Year	3.03	3.37	3.54
	2 Years	3.43	4.18	4.14
0400	3 Years	4.25	4.91	4.83
CAGR	4 Years	4.62	5.14	5.07
	5 Years	5.01	5.33	5.28
	Since Inception	6.68	5.69	5.64

Found Name			CEIN				
Fund Name	Weightage	Index Weightage		Index	Weightage	Index	SFIN
Platinum Premier	-	-	-	-	-	-	ULIF02203/02/10BSLPLATPR1109
Platinum Advantage	-	-	-	-	-	-	ULIF02408/09/10BSLPLATADV109
Foresight - Single Pay	-	-	-	-	-	-	ULIF02610/02/11BSLFSITSP1109
Foresight - 5 Pay	-	-	-	-	-	-	ULIF02510/02/11BSLFSIT5P1109
Titanium I	-	-	-	-	-	-	ULIF01911/12/09BSLITITAN1109
Pension Nourish	10%	BSE 100	80%	Crisil Composite Bond Fund Index	10%	Crisil Liquid Fund Index	ULIF00604/03/03BSLNOURISH109
Pension Growth	20%	BSE 100	70%	Crisil Composite Bond Fund Index	10%	Crisil Liquid Fund Index	ULIF00504/03/03BSLIGROWTH109
Pension Enrich	35%	BSE 100	55%	Crisil Composite Bond Fund Index	10%	Crisil Liquid Fund Index	ULIF00404/03/03BSLIENRICH109
Discontinued Policy Fund	-	-	-	-	-	-	ULIF02301/07/10BSLIDISCPF109
Linked Discontinued Policy Fund	-	-	-	-	-	-	ULIF03205/07/13BSLILDIS109
Pension Discontinued Policy Fund	-	-	-	-	-	-	ULIF03305/07/13BSLIPNDIS109

Disclaimer:

This document is issued by ABSLI. While all reasonable care has been taken in preparing this document, no responsibility or liability is accepted for errors of fact or for any opinion expressed herein. This document is for information purposes only. It does not constitute any offer, recommendation or solicitation to any transaction or adopt any investment strategy, nor does it constitute any prediction of likely future movements in NAVs. Past performance is not necessarily indicative of future performance. We have reviewed the report, and in so far as it includes current or historical information, it is believed to be reliable though its accuracy or completeness cannot be guaranteed. Neither Aditya Birla Sun Life Insurance Company Limited, nor any person connected with it, accepts any liability arising from the use of this document. You are advised to make your own independent judgment with respect to any matter contained herein. The investment risk in investment portfolio is borne by the policyholder. The name of the funds do not in any way indicate their quality, future prospects or returns. The premium paid in unit linked life insurance policies are subject to investment risk associated with capital markets and the unit price of the units may go up or down based on the performance of investment fund and factors influencing the capital market and the policyholder is responsible for his/her decisions Insurance is the subject matter of solicitation.

BEWARE OF SPURIOUS PHONE CALLS AND FICTITIOUS/FRAUDILENT OFFERS: IRDA clarifies to public that IRDA or its officials do not involve inactivities like sale of any kind of insurance or financial products nor invest premiums. IRDA does not announce any bonus. Public receiving such phone calls are requested to lodge a police complaint along with details of phone call, number.

About The Fund

Date of Inception: 09-Mar-12

OBJECTIVE: To provide superior risk-adjusted returns with low volatility at a high level of safety and liquidity through investments in high quality short term fixed income instruments – upto one year maturity.

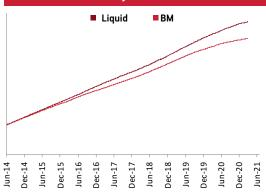
STRATEGY: Fund will invest in high quality short-term fixed income instruments – upto one year maturity. The endeavour will be to optimize returns while providing liquidity and safety with very low risk profile.

NAV as on 30th June 2021: ₹18.6361

BENCHMARK: Crisil Liquid Fund Index

Asset held as on 30th June 2021: ₹ 259.03 Cr

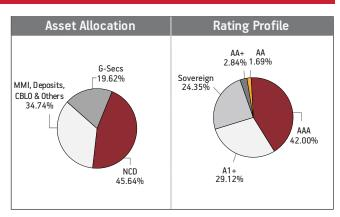


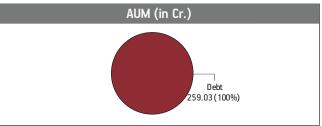


	Jun-14	Dec-14 -	Jun-15 -	Dec-15 -	Jun-16	Dec-16 -	Jun-17	Dec-17 -	Jun-18	Dec-18	Jun-19	Dec-19	Jun-20 -	Dec-20 -	Jun-21	
	SECURITIES											Holding				
				GC	VE	RNI	MEI	NT S	SEC	UR	ITIE	S				19.62%
	6.	17%	GOI	(ME	15/	/07/2	2021	1)								5.80%
	8.79% GOI 2021 (MD 08/11/2021)									3.93%						
6.10% State Developement -Karnataka																
	2021 (MD 11/12/2021)										3.90%					
	8.62% Gujarat SDL 2021 (MD 07/09/2021)															
	8.	62%	Guj	arat	SDL	202	1 (M	1D 07	7/09	/202	21)					3.90%

0.10 % State Developerhent Harriatana	
2021 (MD 11/12/2021)	3.90%
8.62% Gujarat SDL 2021 (MD 07/09/2021)	3.90%
9.03% State Developement -Kerala 2021 (MD 07/12/2021)	1.05%
8.60% State Developement -Maharashtra	
2021 (MD 24/08/2021)	0.78%
8.60% State Developement -Kerala	
2021 (MD 24/08/2021)	0.27%

2021 (MD 24/08/2021)	0.27%
CORPORATE DEBT	45.64%
8.02% Larsen & Toubro Ltd NCD (MD 22/05/2022)	7.57%
8.18% Power Finance Corpn. Ltd. NCD (MD 19/03/2022)	6.94%
7.17% NHAI NCD MD (23/12/2021)	5.09%
8.05% HDFC Ltd NCD (MD 20/06/2022)	4.60%
6.99% HDFC Ltd NCD (MD 25/11/2021)	4.49%
9.25% Power Grid Corporation NCD (MD 26/12/2021)	3.96%
7.49% HDB Financial Services Ltd NCD (MD 18/11/2021)	2.85%
8.90 Bharti Telecom Limited MD(17/02/2022)	2.78%
7.35% BPCL Ltd NCD (MD 10/03/2022)	2.56%
8.85% Power Grid Corpn. Of India Ltd. NCD (MD 19/10/2021)	1.96%
Other Corporate Debt	2.84%
MMI, Deposits, CBLO & Others	34.74%





Maturity (in years)	0.53
Yield to Maturity	4.09%
Modified Duration	0.21
Maturity Profile	
100.00 %	

Less than 2 years

Fund Update:

The average maturity of the fund has slightly decreased to $0.53~{\rm years}$ from $0.56~{\rm years}$ on a MOM basis.

Liquid plus fund continues to be predominantly invested in highest rated fixed income instruments.

About The Fund Date of Inception: 12-Sep-05

OBJECTIVE: To provide capital conservation at a high level of safety and liquidity through judicious investments in high quality short-term debt.

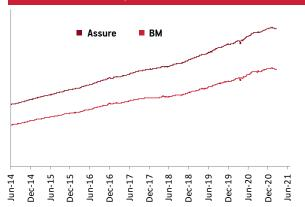
STRATEGY: To generate better return with low level of risk through investment into fixed interest securities having short-term maturity profile.

NAV as on 30th June 2021: ₹ 36.9550

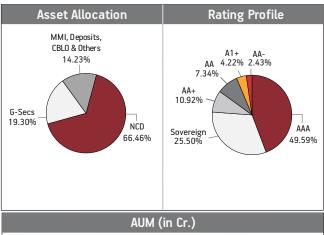
BENCHMARK: Crisil Short Term Bond Fund Index

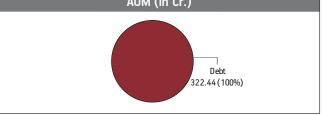
FUND MANAGER: Ms. Richa Sharma

Asset held as on 30th June 2021: ₹ 322.44 Cr



SECURITIES	Holding
GOVERNMENT SECURITIES	19.30%
6.18% GOI (MD 04/11/2024)	11.16%
6.17% GOI (MD 15/07/2021)	3.10%
5.22% GOI (MD 15/06/2025)	3.06%
8.20% Oil Mkt Co GOI Bond 2024 (MD 15/09/2024)	1.00%
9.23% State Developement -Gujrat 2022 (MD 30/03/2022)	0.60%
9.14% State Developement -Andhra Pradesh 2022	
(MD 25/04/2022	0.38%
CORPORATE DEBT	66.46%
6.43% Godrej Industries Ltd. NCD MD (26/04/24) (Step Up	6.29%
5.40% HDFC Ltd. NCD MD (11/08/2023)	6.28%
8.89% LIC Housing Finance Ltd NCD (MD 25/04/2023)	4.98%
8.50% NABARD NCD SR 19F (MD 31/01/2023)	4.91%
7.38% Cholamandalam Invt And Fin Co Ltd NCD	
(MD 31/07/2024)	4.89%
5.08% HDB Financial Services Ltd NCD	
(MD 28/11/2023)SR-160	4.63%
8.90 Bharti Telecom Limited MD(17/02/2022)	4.47%
8.98% Power Finance Corpn Ltd NCD	
(MD 08/10/24) Put (08/10/1	3.43%
6.40% NABARD NCD (MD 31/07/2023)	3.20%
5.70% Bajaj Housing Finance Ltd NCD (MD 10/06/2024)	3.13%
Other Corporate Debt	20.27%
MMI, Deposits, CBLO & Others	14.23%





Maturity (in years)	2.01
Yield to Maturity	5.02%
Modified Duration	1.75



Fund Update:

The average maturity of the fund has increased to 2.01 years from 1.71 years on a MOM basis.

Assure fund continues to be predominantly invested in highest rated fixed income instruments.

About The Fund Date of Inception: 22-Aug-08

OBJECTIVE: To provide capital preservation and regular income, at a high level of safety over a medium term horizon by investing in high quality debt instruments

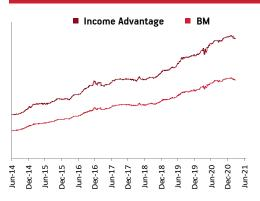
STRATEGY: To actively manage the fund by building a portfolio of fixed income instruments with medium term duration. The fund will invest in government securities, high rated corporate bonds, high quality money market instruments and other fixed income securities. The quality of the assets purchased would aim to minimize the credit risk and liquidity risk of the portfolio. The fund will maintain reasonable level of liquidity.

NAV as on 30th June 2021: ₹ 32.6515

BENCHMARK: Crisil Composite Bond Fund Index & Crisil Liquid Fund Index

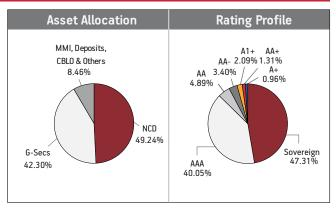
Asset held as on 30th June 2021: ₹ 826.90 Cr

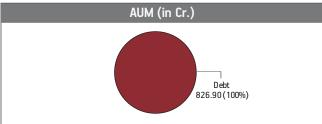




SECURITIES	Holding
GOVERNMENT SECURITIES	42.30%
5.15% GOI 2025 (MD 09/11/2025)	11.87%
8.79% GOI 2021 (MD 08/11/2021)	6.15%
6.19% GOI 2034 (MD 16/09/2034)	5.56%
5.22% GOI (MD 15/06/2025)	4.77%
8.24% GOI 2033 (MD 10/11/2033)	4.36%
7.27% GOI (MD 08/04/2026)	3.19%
5.63% GOI 2026 (MD 12/04/2026)	3.01%
6.22% GOI 2035 (MD 16/03/2035)	1.73%
8.18% State Developement Loan-Tamilnadu 2028	
(MD 19/12/2028)	0.93%
7.32% GOI 2024 (MD 28/01/2024)	0.24%
Other Government Securities	0.50%

CORPORATE DEBT	49.24%
5.55% Kotak Mahindra Prime Ltd NCD (MD 20/05/2024)	4.86%
8.05% NTPC Ltd NCD (MD 05/05/2026)-Series 60	4.82%
2% Tata Steel Ltd NCD (MD 23/04/2022)	4.11%
9.05 HDFC Ltd. NCD Series U-001 (MD 16/10/2028)	3.41%
8.30% NTPC Ltd NCD (MD 15/01/2029) Series 67	3.29%
7.75% Power Finance Corpn. Ltd. NCD (MD 11/06/2030)	3.27%
8.65% Power Finance Corpn. Ltd. NCD (MD 28/12/2024)	2.67%
10.90% AU Small Finance Bank Limited	
NCD (MD 30/05/2025)	2.07%
8.83% ONGC Petro Additions Limited	
NCD (MD 10/03/2025)	2.00%
7.65% Axis Bank NCD (MD 30/01/2027)	1.91%
Other Corporate Debt	16.83%
MMI, Deposits, CBLO & Others	8.46%







Fund Update:

Exposure to G-secs has increased to 42.30% from 39.44% and MMI has decreased to 8.46% from 17.28% on a M0M basis.

Income Advantage fund continues to be predominantly invested in highest rated fixed income instruments.

About The Fund Date of Inception: 01-Jan-14

OBJECTIVE: To provide capital preservation and regular income, at a high level of safety over a medium term horizon by investing in high quality debt instruments

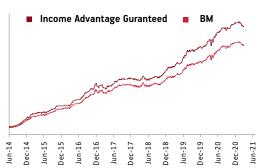
STRATEGY: To actively manage the fund by building a portfolio of fixed income instruments with medium term duration. The fund will invest in government securities, high rated corporate bonds, high quality money market instruments and other fixed income securities. The quality of the assets purchased would aim to minimize the credit risk and liquidity risk of the portfolio. The fund will maintain reasonable level of liquidity.

NAV as on 30th June 2021: ₹ 18.4142

BENCHMARK: Crisil Composite Bond Fund Index & Crisil Liquid Fund Index

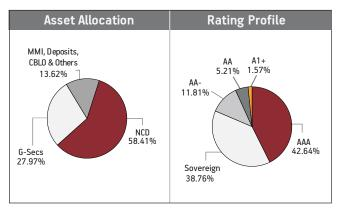
Asset held as on 30th June 2021: ₹128.99 Cr

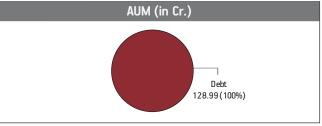
FUND MANAGER: Ms. Richa Sharma



SECURITIES	Holding
GOVERNMENT SECURITIES	27.97%
7.40% GOI 2035 (MD 09/09/2035)	8.19%
7.59% GOI 2029 (MD 20/03/2029)	7.88%
7.57% GOI (MD 17/06/2033)	4.16%
5.15% GOI 2025 (MD 09/11/2025)	3.04%
8.60% GOI 2028 (MD 02/06/2028)	1.74%
8.18% State Developement Loan-Tamilnadu 2028	
(MD 19/12/2028)	1.68%
8.30% GOI 2040 (MD 02/07/2040)	0.88%

8.79% GOI 2021 (MD 08/11/2021)	0.39%
CORPORATE DEBT	58.41%
8.30% Rural Electrification CrpltdNCD GOI	
S-VIIIMD 25/03/202	8.51%
7.50% Tata Motors Ltd NCD (MD 22/06/2022)	7.15%
8.51% NABARD NCD (MD 19/12/2033) Series LTIF 3C	5.27%
10.90% AU Small Finance Bank Limited	
NCD (MD 30/05/2025)	4.42%
8.14% Nuclear Power Corpn Of India Ltd	
(MD 25/03/2026) SR-X	3.38%
6.67% HDFC Life Insurance Co Ltd Call	
(29/07/25) MD(29/07/30)	3.06%
2% Tata Steel Ltd NCD (MD 23/04/2022)	2.79%
8.72% Kotak Mahindra Bank Ltd NCD (MD 14/01/2022)	2.38%
Aditya Birla Fashion & Retail Ltd ZCB S-6	
(MD 11/11/2022)	2.31%
7.68% Power Finance Corporation Ltd	
(MD 15/07/2030) SR 201	2.29%
Other Corporate Debt	16.85%
MMI, Deposits, CBLO & Others	13.62%





maturity (in years)	6.21
Yield to Maturity	5.86%
Modified Duration	4.27



Fund Update:

Exposure to G-secs has decreased to 27.97% from 30.11% and MMI has slightly increased to 13.62% from 13.40% on a MOM basis.

Income Advantage Guaranteed fund continues to be predominantly invested in highest rated fixed income instruments.

Date of Inception: 22-Mar-01 **About The Fund**

OBJECTIVE: To generate consistent returns through active management of a fixed income portfolio and focus on creating a long-term equity portfolio, which will enhance the yield of the composite portfolio with minimum risk appetite.

STRATEGY: To invest in fixed income securities with marginal exposure to equity up to 10% at low level of risk. This investment fund is suitable for those who want to preserve their capital and earn steady return on investment through higher exposure to debt securities.

Holding

NAV as on 30th June 2021: ₹ 52.0500


BENCHMARK: BSE 100, Crisil Composite Bond Fund Index & Crisil Liquid Fund Index

Asset held as on 30th June 2021: ₹367.91 Cr



SECURITIES

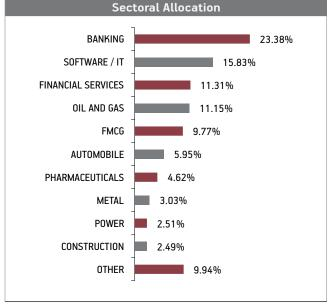


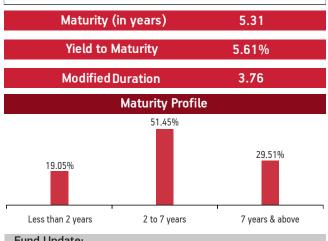


GOVERNMENT SECURITIES	34.03%
5.22% GOI (MD 15/06/2025)	17.43%
7.88% GOI 2030 (MD 19/03/2030)	4.45%
6.45% GOI 2029 (MD 07/10/2029)	4.10%
7.50% GOI 2034 (10.08.2034)	3.29%
8.30% GOI 2042 (MD 31/12/2042)	1.55%
8.60% GOI 2028 (MD 02/06/2028)	1.53%
7.63% GOI 2059 (MD 17/06/2059)	1.16%
8.32% GOI (MD 02/08/2032)	0.52%

CORPORATE DEBT	48.90%
7.49% NHAI NCD MD (01/08/2029)	7.09%
7.40% Rural Electrification Corpn. Ltd. NCD	
(MD 26/11/2024)	6.35%
5.65% Bajaj Finance Limited NCD (MD 10/05/2024)	6.30%
5.75% Sundaram Finance Ltd. NCD (MD 07/05/2024)	5.99%
2% Tata Steel Ltd NCD (MD 23/04/2022)	4.89%
8.05% HDFC NCD (MD 22/10/2029)-W003 SR	2.93%
9.55% Hindalco Industries Ltd. NCD (MD 25/04/2022)	2.82%
9.25% Power Grid Corporation Ltd NCD (MD 09/03/2027)	1.53%
8.85% Axis Bank NCD (MD 05/12/2024)	1.50%
8.45% HDFC Ltd. NCD MD (18/05/2026) (Series P - 012)	1.49%
Other Corporate Debt	8.00%
FOULTV	0.000/

Other Corporate Debt	8.00%
EQUITY	9.86%
Reliance Industries Limited	0.89%
HDFC Bank Limited	0.83%
Infosys Limited	0.79%
Housing Development Finance Corporation	0.59%
ICICI Bank Limited	0.58%
Tata Consultancy Services Limited	0.44%
Kotak Mahindra Bank Limited	0.31%
Hindustan Unilever Limited	0.31%
Axis Bank Limited	0.27%
Larsen And Toubro Limited	0.25%
Other Equity	4.59%
MMI, Deposits, CBLO & Others	7.21 %





Fund Update:

Exposure to G-secs has decreased to 34.03% from 42.70% and MMI has decreased to 7.21% from 17.83% on a MOM basis.

Protector fund continues to be predominantly invested in highest rated fixed income instruments.

Refer annexure for complete portfolio details.

About The Fund Date of Inception: 22-Mar-01

OBJECTIVE: To build your capital and generate better returns at moderate level of risk, over a medium or long-term period through a balance of investment in equity and debt.

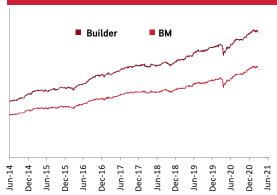
STRATEGY: To generate better return with moderate level of risk through active management of fixed income portfolio and focus on creating long term equity portfolio, which will enhance yield of composite portfolio with low level of risk appetite.

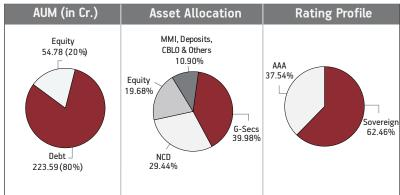
NAV as on 30th June 2021: ₹ 70.1122

BENCHMARK: BSE 100, Crisil Composite Bond Fund Index & Crisil Liquid Fund Index

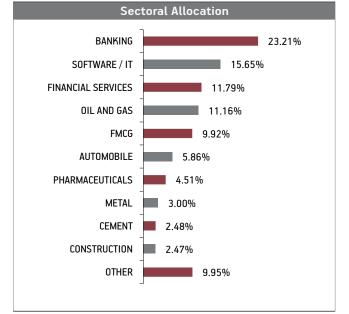
Asset held as on 30th June 2021: ₹ 278.38 Cr

FUND MANAGER: Mr. Sandeep Jain (Equity), Ms. Richa Sharma (Debt)





SECURITIES	Holding
GOVERNMENT SECURITIES	39.98%
5.22% GOI (MD 15/06/2025)	7.09%
8.28% GOI 2027 (MD 21/09/2027)	6.45%
6.97% GOI 2026 (MD 06/09/2026)	5.24%
6.19% GOI 2034 (MD 16/09/2034)	5.13%
7.88% GOI 2030 (MD 19/03/2030) 6.45% GOI 2029 (MD 07/10/2029)	3.92% 3.61%
8.24% GOI (MD 15/02/2027)	3.16%
7.50% GOI 2034 (10.08.2034)	2.87%
8.30% GOI 2040 (MD 02/07/2040)	1.42%
8.08% GOI (MD 02/08/2022)	1.09%
CORPORATE DEBT	29.44%
7.10% NABARD GOI Fully Serviced NCD (MD 08/02/2030)	5.51%
9.25% Power Grid Corporation Ltd NCD (MD 09/03/2027)	3.25%
9.475% Aditya Birla Finance Ltd NCD G-8 (MD 18/03/2022)	2.98%
8.85% Axis Bank NCD (MD 05/12/2024)	1.99%
8.29% MTNL NCD (MD 28/11/2024) Series Iv-D 2014 8.12% Export Import Bank Of India	1.95%
NCD (MD 25/04/2031) SR-T02	1.95%
8.50% NHPC Ltd NCD SR-T Strrp D (MD 14/07/2022)	1.87%
7.49% HDB Financial Services Ltd NCD (MD 18/11/2021)	1.82%
8.45% HDFC Ltd. NCD MD (18/05/2026) (Series P - 012) 9.39% Power Finance Corporation Ltd	1.57%
NCD (MD 27/08/2029)	1.04%
Other Corporate Debt	5.51%
EQUITY	19.68%
Reliance Industries Limited	1.79%
HDFC Bank Limited	1.63%
Infosys Limited	1.56%
Housing Development Finance Corporation	1.19%
ICICI Bank Limited	1.16%
Tata Consultancy Services Limited	0.87%
Hindustan Unilever Limited Kotak Mahindra Bank Limited	0.63% 0.62%
Axis Bank Limited	0.62%
Larsen And Toubro Limited	0.49%
Other Equity	9.19%
MMI, Deposits, CBLO & Others	10.90%





Exposure to NCD has slightly decreased to 29.44% from 29.50% and MMI has slightly increased to 10.90% from 10.30% on a M0M basis.

Builder fund continues to be predominantly invested in highest rated fixed income instruments.

Refer annexure for complete portfolio details.

Date of Inception: 18-Jul-05 **About The Fund**

OBJECTIVE: The objective of this investment fund is to achieve value creation of the policyholder at an average risk level over medium to long-term

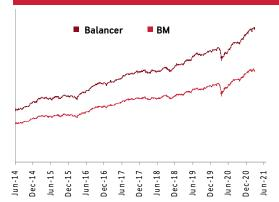
STRATEGY: The strategy is to invest predominantly in debt securities with an additional exposure to equity, maintaining medium term duration profile of the portfolio.


NAV as on 30th June 2021: ₹ 46.3477

BENCHMARK: BSE 100, Crisil Composite Bond Fund Index & Crisil Liquid Fund Index

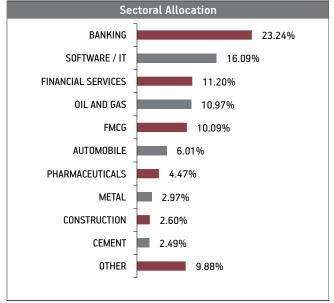
Asset held as on 30th June 2021: ₹ 35.59 Cr

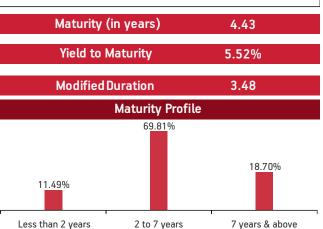
FUND MANAGER: Mr. Sandeep Jain (Equity), Ms. Richa Sharma (Debt)





SECURITIES	Holding
GOVERNMENT SECURITIES	25.60%
5.15% GOI 2025 (MD 09/11/2025)	24.81%
8.28% GOI (MD 15/02/2032)	0.79%
CORPORATE DEBT	42.03%
5.75% Sundaram Finance Ltd. NCD (MD 07/05/2024) 7.40% Rural Electrification Corpn. Ltd.	9.09%
NCD (MD 26/11/2024)	8.96%
5.65% Bajaj Finance Limited NCD (MD 10/05/2024)	5.66%
7.40% HDFC Ltd NCD (MD 28/02/2030)	4.94%
8.51% NABARD NCD (MD 19/12/2033) Series LTIF 3C 7.99% LIC Housing Finance Ltd.	4.46%
NCD (MD 12/07/2029)[Put120721]	3.62%
8.25% Indian Railway Fin Corp NCD (MD 28/02/2024)	3.01%
7.85% Indian Hotels Co Ltd (MD 15/04/2022) S-1	2.30%
EQUITY	24.60%
Reliance Industries Limited	2.25%
HDFC Bank Limited	2.05%
Infosys Limited	1.92% 1.46%
Housing Development Finance Corporation ICICI Bank Limited	1.45%
Tata Consultancy Services Limited	1.17%
Hindustan Unilever Limited	0.77%
Kotak Mahindra Bank Limited	0.75%
Axis Bank Limited	0.70%
Larsen And Toubro Limited	0.64%
Other Equity	11.44%





Fund Update:

Exposure to equities has decreased to 24.60% from 25.21% and MMI has increased to 7.77% from 5.19% on a MOM basis.

Balancer fund continues to be predominantly invested in highest rated fixed income instruments.

Refer annexure for complete portfolio details.

MMI, Deposits, CBLO & Others

7.77%

About The Fund

Date of Inception: 23-Feb-04

OBJECTIVE: To achieve optimum balance between growth and stability to provide long-term capital appreciation with balanced level of risk by investing in fixed income securities and high quality equity security. This fund option is for those who are willing to take average to high level of risk to earn attractive returns over a long period of time.

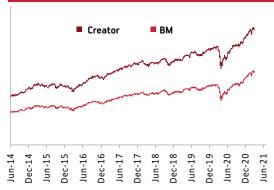
STRATEGY: To invest into fixed income securities & maintaining diversified equity portfolio along with active fund management of the policyholder's wealth in long run.

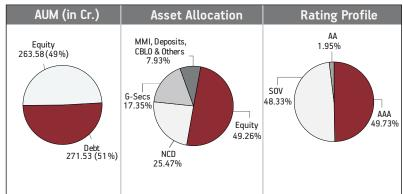
NAV as on 30th June 2021: ₹ 71.2819

BENCHMARK: BSE 100, Crisil Composite Bond Fund Index & Crisil Liquid Fund Index

Asset held as on 30th June 2021: ₹ 535.12 Cr



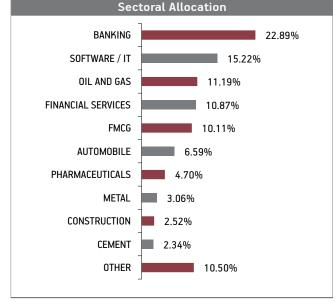




SECURITIES	Holding
GOVERNMENT SECURITIES	17.35%
5.15% GOI 2025 (MD 09/11/2025) 7.69% GOI 2043 (MD 17/06/2043)	6.60% 2.11%
6.97% GOI 2026 (MD 06/09/2026) 7.88% GOI 2030 (MD 19/03/2030) 7.57% GOI (MD 17/06/2033)	1.95% 1.02% 1.00%
0% Strips GOI 2040(MD 02/01/2026) 0% Strips GOI 2040(MD 02/07/2026)	0.78% 0.76%
8.13% GOI (MD 21/09/2022) 0% Strips GOI 2040(MD 02/07/2029)	0.63% 0.60%
0% Strips GOI 2040(MD 02/01/2027) Other Government Securities	0.46% 1.44%
CORPORATE DEBT	25.47%
5.50% Indian Oil Corpn. Ltd. NCD (MD 20/10/2025)	5.16%
8.05% NTPC Ltd NCD (MD 05/05/2026)-Series 60 6.90% Rural Electrification Corpn.Ltd.	4.23%
NCD(MD 31/01/2031)204A	1.50%
8.51% NABARD NCD (MD 19/12/2033) Series LTIF 3C	1.40%
7.34% Power Finance Corpn. Ltd. NCD (MD 29/09/2035) 9.475% Aditya Birla Finance Ltd	1.35%
NCD G-8 (MD 18/03/2022)	1.26%
9 0.2% RPCL L+4 NCD (MD 11/03/2024)	1 100%

8.02% BPCL Ltd NCD (MD 11/03/2024) 7.79% Power Finance Corpn. Ltd. NCD (MD 22/07/2030) 7.69% BPCL Ltd NCD (MD 16/01/2023)-2018—Series I	1.19% 1.19% 1.17%
8.29% MTNL NCD (MD 28/11/2024) Series Iv-D 2014 Other Corporate Debt	1.02% 6.01%
EQUITY	49.26%
Reliance Industries Limited HDFC Bank Limited Infosys Limited Housing Development Finance Corporation ICICI Bank Limited Tata Consultancy Services Limited Hindustan Unilever Limited Kotak Mahindra Bank Limited Axis Bank Limited Larsen And Toubro Limited Other Equity	4.42% 4.10% 3.90% 2.92% 2.90% 2.04% 1.57% 1.49% 1.32% 1.24% 23.35%
MMI. Deposits. CBLO & Others	7.93%

Refer annexure for complete portfolio details.



Maturity (in years)	5.47
Yield to Maturity	5.57%
Modified Duration	3.89



Fund Update:

Exposure to equities has slightly decreased to 49.26% from 49.91% and MMI has decreased to 7.93% from 8.41% on a MOM basis.

Creator fund continues to be predominantly invested in large cap stocks and maintains a well diversified portfolio with investments made across various 14 sectors

About The Fund

Date of Inception: 22-Mar-01

OBJECTIVE: To grow capital through enhanced returns over a medium to long-term period through investments in equity and debt instruments, thereby providing a good balance between risk and return. This investment fund is suitable for those who want to earn higher return on investment through balanced exposure to equity and debt securities.

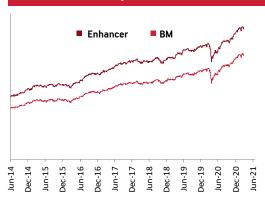
STRATEGY: To earn capital appreciation by maintaining a diversified equity portfolio and seek to earn regular returns on the fixed income portfolio by active management resulting in wealth creation for policy owners.


NAV as on 30th June 2021: ₹ 80.0123

BENCHMARK: BSE 100, Crisil Composite Bond Fund Index & Crisil Liquid Fund Index

Asset held as on 30th June 2021: ₹ 6704.46 Cr





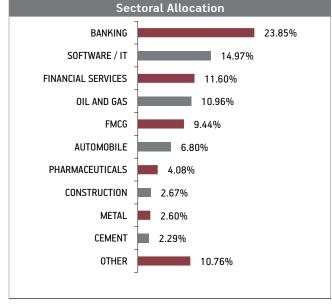


SECURITIES	Holding
GOVERNMENT SECURITIES	28.97%
8.60% GOI 2028 (MD 02/06/2028)	2.40%
5.15% GOI 2025 (MD 09/11/2025)	2.20%
8.24% GOI (MD 15/02/2027)	1.82%
7.32% GOI 2024 (MD 28/01/2024)	1.58%
9.23% GOI 2043 (MD 23/12/2043)	1.57%
7.88% GOI 2030 (MD 19/03/2030)	1.38%
7.40% GOI 2035 (MD 09/09/2035)	1.36%
6.97% GOI 2026 (MD 06/09/2026)	1.29%
8.33% GOI 2036 (07/06/2036)	1.27%
7.17% GOI 2028 (MD 08/01/2028)	1.09%
Other Government Securities	13.01%

CORPORATE DEBT	35.17%
2% Tata Steel Ltd NCD (MD 23/04/2022)	1.64%
8.90% SBI 10 Year Basel 3 Compliant Tier 2	
SR 1(02/11/28)	0.81%
9.55% Hindalco Industries Ltd. NCD (MD 25/04/2022)	0.79%
6.40% NABARD NCD (MD 31/07/2023)	0.77%
5.53% NABARD NCD SR 21H (MD 22/02/2024)	0.75%
5.75% Sundaram Finance Ltd. NCD (MD 07/05/2024)	0.74%
6.80% SBI 15 Year Basel 3 Tier 2	
[Call 21/8/30](21/08/2035)	0.70%
8.30% REC Limited NCD 2029 (MD 25/06/2029)	0.65%
7.23% Power Finance Corpn. Ltd.	
NCD (MD 05/01/2027) (SR:155	0.62%
7.75% Power Finance Corpn. Ltd. NCD (MD 11/06/2030)	0.59%
Other Corporate Debt	27.12%
EOUITY	31.62%

EQUITY	31.62%
Reliance Industries Limited	2.63%
HDFC Bank Limited	2.57%
Infosys Limited	2.25%
ICICI Bank Limited	1.82%
Housing Development Finance Corporation	1.73%
Tata Consultancy Services Limited	1.31%
Hindustan Unilever Limited	0.87%
Kotak Mahindra Bank Limited	0.86%
Axis Bank Limited	0.82%
Larsen And Toubro Limited	0.77%
Other Equity	16.00%
MMI, Deposits, CBLO & Others	4.24%

Refer annexure for complete portfolio details.







Fund Update:

Exposure to equities has slightly increased to 31.62% from 31.46% and MMI has slightly decreased to 4.24% from 4.69% on a M0M basis.

 $\label{thm:eq:continues} Enhancer fund continues to be predominantly invested in highest rated fixed income instruments.$

About The Fund Date of Inception: 12-Aug-04

OBJECTIVE: To maximize wealth by actively managing a diversified equity portfolio.

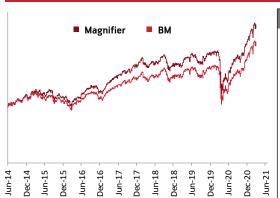
STRATEGY: To invest in high quality equity security to provide long-term capital appreciation with high level of risk. This fund is suitable for those who want to have wealth maximization over long-term period with equity market dynamics.

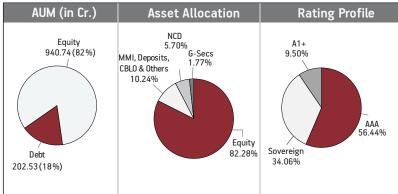
NAV as on 30th June 2021: ₹ 78.2363

BENCHMARK: BSE 100 & Crisil Liquid Fund Index

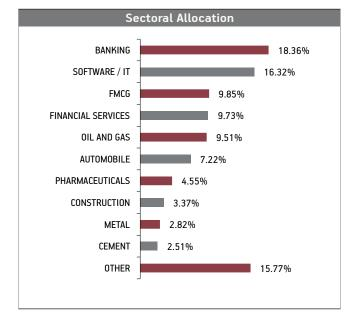
Asset held as on 30th June 2021: ₹1143.27 Cr

FUND MANAGER: Mr. Trilok Agarwal (Equity), Ms. Richa Sharma (Debt)





SECURITIES	Holding
GOVERNMENT SECURITIES	1.77%
0% Strips G0I 2036(MD 07/12/2022) 364 Days TBill (MD 06/01/2022) 6.10% State Developement -Karnataka 2021	0.62% 0.60%
(MD 11/12/2021) 8.20% GOI (MD 15/02/2022)	0.44% 0.11%
CORPORATE DEBT	5.70%
7.00% India Infradebt Ltd NCD (MD 12/11/2025) 8.60% NABARD NCD (MD 31/01/2022) 8.55% Power Finance Corpn. Ltd. NCD	2.26% 2.24%
(09/12/2021) Series 124 6.99% HDFC Ltd NCD (MD 25/11/2021)	0.62% 0.58%
EQUITY	82.28%
Infosys Limited Reliance Industries Limited HDFC Bank Limited Housing Development Finance Corporation ICICI Bank Limited Tata Consultancy Services Limited Hindustan Unilever Limited Larsen And Toubro Limited State Bank Of India ITC Limited Other Equity	7.07% 6.67% 5.08% 4.88% 4.37% 3.69% 2.82% 2.35% 1.96% 1.82% 41.57%
MMI. Deposits, CBLO & Others	10 24%





Fund Update:

Exposure to equities has slightly decreased to 82.28% from 82.44% and MMI has increased to 10.24% from 9.98% on a MOM basis.

Magnifier fund continues to be predominantly invested in large cap stocks and maintains a well diversified portfolio with investments made across various sectors.

Modified Duration of the Fund is 1.01.

About The Fund Date of Inception: 12-Jun-07

OBJECTIVE: To provide long term capital appreciation by actively managing a well-diversified equity portfolio of fundamentally strong blue chip companies. Further, the fund seeks to provide a cushion against the sudden volatility in the equities through some investments in short term money market instruments

STRATEGY: To build and actively manage a well-diversified equity portfolio of value and growth driven stocks by following a research focused investment approach. While appreciating the high risk associated with equities, the fund would attempt to maximize the risk-return pay off for the longterm advantage of the policyholders. The fund will also explore the option of having exposure to quality mid cap stocks. The non-equity portion of the fund will be invested in good rated (P1/A1 & above) money market instruments and fixed deposits. The fund will also maintain a reasonable level of

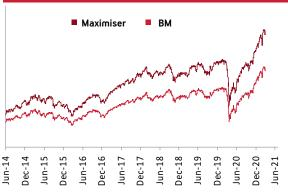
NAV as on 30th June 2021: ₹41.1289

BENCHMARK: BSE 100 & Crisil Liquid Fund Index

Asset held as on 30th June 2021: ₹ 2187.18 Cr



AUM (in Cr.)



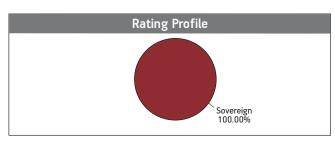
المالي مريد	~~	44,m	hang.	سمهم سم	~~~	A PARANTA	AMA.	areas,	Jan.	/^^\ /^^\	all control	W.		\	
Jun-14	Dec-14	Jun-15	Dec-15	Jun-16	Dec-16	Jun-17	Dec-17	Jun-18	Dec-18	Jun-19	Dec-19	Jun-20	Dec-20	Jun-21	
					SE	CUI	RITI	ES						Но	lc
	1:					ΕQι	JITY	,						89).

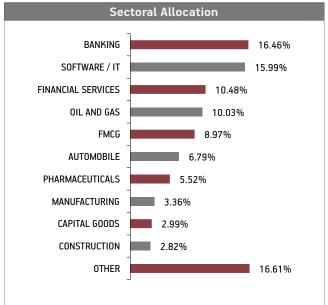
MMI, Deposits, CBLO & Others 10.33% Equity 89.67%	Equity 1961.23 (90%) Debt 225.95 (10%)
Sectoral A	Allocation

Asset Allocation

SECURITIES	Holding
EQUITY	89.67%
Reliance Industries Limited	7.31%
Infosys Limited	7.30%
Housing Development Finance Corporation	5.58%
HDFC Bank Limited	5.40%
ICICI Bank Limited	4.10%
Tata Consultancy Services Limited	4.02%
Hindustan Unilever Limited	2.85%
Larsen And Toubro Limited	2.53%
ITC Limited	2.03%
Bajaj Finance Limited	2.00%
Other Equity	46.55%







Fund Update:

Exposure to equities has decreased to 89.67% from 90.01% and MMI has increased to 10.33% from 9.99% on a MOM basis.

Maximiser fund is predominantly invested in large cap stocks and maintains a well diversified portfolio with investments made across various sectors.

About The Fund Date of Inception: 01-Jan-14

OBJECTIVE: To provide long term capital appreciation by actively managing a well-diversified equity portfolio of fundamentally strong bluechip companies. Further, the fund seeks to provide a cushion against the sudden volatility in the equities through some investments in short-term money market instruments

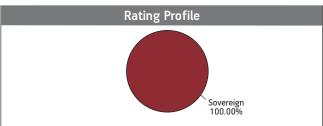
STRATEGY: To build and actively manage a well-diversified equity portfolio of value and growth driven stocks by following a research focused investment approach. While appreciating the high risk associated with equities, the fund would attempt to maximise the risk-return pay off for the longterm advantage of the policyholders. The fund will also explore the option of having exposure to quality mid-cap stocks. The non-equity portion of the fund will be invested in good rated (P1/A1 & above) money market instruments and fixed deposits. The fund will also maintain a reasonable level of

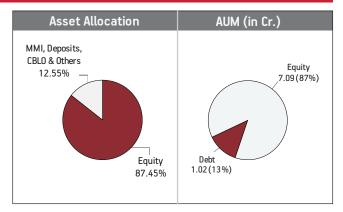
NAV as on 30th June 2021: ₹24.7640

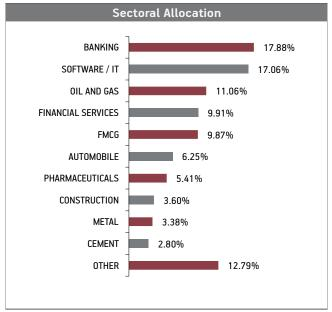
Asset held as on 30th June 2021: ₹8.11 Cr

SECURITIES	Holding
EQUITY	87.45%
Infosys Limited	8.49%
Reliance Industries Limited	7.42%
Housing Development Finance Corporation	5.69%
HDFC Bank Limited	5.52%
Tata Consultancy Services Limited	4.42%
ICICI Bank Limited	4.27%
Larsen And Toubro Limited	3.15%
Hindustan Unilever Limited	3.03%
Bajaj Finance Limited	2.37%
State Bank Of India	2.17%
Other Equity	40.91%
MMI, Deposits, CBLO & Others	12.55%









Fund Update:

Exposure to equities has slightly increased to 87.45% from 87.21% and MMI has slightly decreased to 12.55% from 12.79% on a MOM basis.

Maximiser Guaranteed fund is predominantly invested in large cap stocks and maintains a well diversified portfolio with investments made across various sectors.

About The Fund Date of Inception: 06-Jul-09

OBJECTIVE: To generate long-term capital appreciation for policy holders by making investments in fundamentally strong and liquid large cap companies.

STRATEGY: To build and actively manage an equity portfolio of 20 fundamentally strong large cap stocks in terms of market capitalization by following an in-depth research-focused investment approach. The fund will attempt to adequately diversify across sectors. The fund will invest in companies having financial strength, robust, efficient & visionary management, enjoying competitive advantage along with good growth prospects & adequate market liquidity. The fund will adopt a disciplined yet flexible long-term approach towards investing with a focus on generating long-term capital appreciation. The non-equity portion of the fund will be invested in high rated money market instruments and fixed deposits. The fund will also maintain reasonable level of liquidity.

NAV as on 30th June 2021: ₹41.3294

BENCHMARK: BSE Sensex & Crisil Liquid Fund Index


Asset held as on 30th June 2021: ₹1287.11 Cr

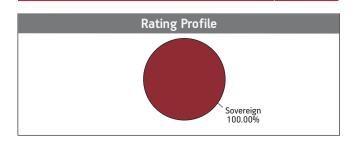
FUND MANAGER: Mr. Sameer Mistry (Head - Equity)

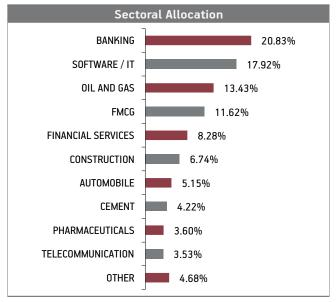


Asset Allocation	
MMI, Deposits,	
CBLO & Others	
16.00% Equity 84.00%	

SECURITIES	Holding
EQUITY	84.00%
Infosys Limited	9.75%
Reliance Industries Limited	9.35%
HDFC Bank Limited	7.63%
Housing Development Finance Corporation	6.95%
Larsen And Toubro Limited	5.66%
ICICI Bank Limited	5.52%
Tata Consultancy Services Limited	5.30%
Hindustan Unilever Limited	5.03%
Ultratech Cement Limited	3.54%
ITC Limited	3.22%
Other Equity	22.03%
MMI, Deposits, CBLO & Others	16.00%







Fund Update:

Exposure to equities has increased to 84.00% from 83.50% and MMI has slightly decreased to 16.00% from 16.50% on a MOM basis.

Super 20 fund is predominantly invested in large cap stocks and maintains a concentrated portfolio.

Refer annexure for complete portfolio details.

About The Fund Date of Inception: 30-0ct-07

OBJECTIVE: To provide long-term wealth maximization by actively managing a well-diversified equity portfolio, predominantly comprising of companies whose market capitalisation is close to Rs. 1000 crores and above.

STRATEGY: To build and actively manage a well-diversified equity portfolio of value and growth driven stocks by following a research driven investment approach. The investments would be predominantly made in mid-cap stocks, with an option to invest 30% in large-cap stocks as well. While appreciating the high risk associated with equities, the fund would attempt to maximize the risk-return pay-off for the long-term advantage of the policyholders. The fund will also maintain reasonable level of liquidity.

NAV as on 30th June 2021: ₹49.5632

BENCHMARK: Nifty Midcap 100 & Crisil Liquid Fund Index

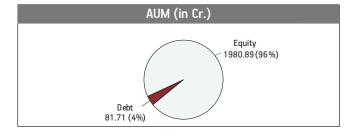
Asset held as on 30th June 2021: ₹2062.59 Cr

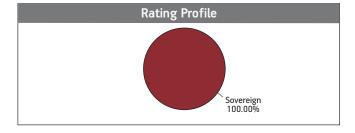


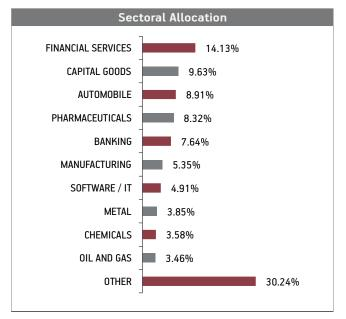


Asset Allocation	
MMI, Deposits, CBLO & Others 3.96% Equity 96.04%	

SECURITIES	Holding
EQUITY	96.04%
Shriram Transport Finance Company Limited	2.70%
Fedral Bank Limited	2.26%
Mtar Technologies	2.17%
Bharat Forge Limited Fv 2	2.10%
Zee Entertainment Enterprises Limited	2.00%
Ashok Leyland Limited Fv 1	1.99%
Cholamandalam Investment And Finance Company Limited	1.97%
PI Industries Limited	1.93%
AU Small Finance Bank Limited	1.87%
Laurus Labs Limited	1.85%
Other Equity	75.19%
MMI, Deposits, CBLO & Others	3.96%







Fund Update:

Exposure to equities has increased to 96.04% from 94.89% and MMI has decreased to 3.96% from 5.11% on MOM basis.

Multiplier fund is predominantly invested in high quality mid cap stocks and maintains a well diversified portfolio with investments made across various sectors.

Refer annexure for complete portfolio details.

About The Fund Date of Inception: 09-Mar-12

OBJECTIVE: To provide long-term wealth creation by actively managing portfolio through investment in selective businesses. Fund will not invest in businesses that provide goods or services in gambling, lottery /contests, animal produce, liquor, tobacco, entertainment like films or hotels, banks and financial institutions.

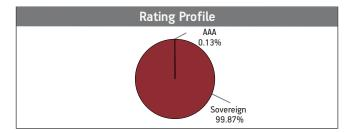
STRATEGY: To build and actively manage a well-diversified equity portfolio of value and growth driven fundamentally strong companies by following a research-focused investment approach. Equity investments in companies will be made in strict compliance with the objective of the fund. The fund will not invest in banks and financial institutions and companies whose interest income exceeds 3% of total revenues. Investment in leveraged-firms is restrained on the provision that heavily indebted companies ought to serve a considerable amount of their revenue in interest payments.

9.63%

NAV as on 30th June 2021: ₹42.7756

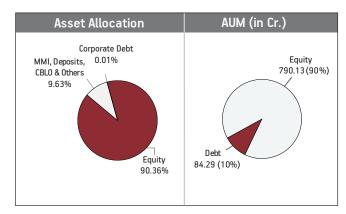
Asset held as on 30th June 2021: ₹874.42 Cr

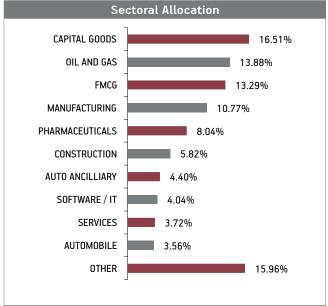
SECURITIES	Holding
Corporate Debt	0.01%
5.50% Britannia Bonus NCD (MD 03/06/2024)	0.01%
EQUITY	90.36%
Reliance Industries Limited Larsen And Toubro Limited Mtar Technologies Crompton Greaves Consumer Electricals Limited EPL Limited Dixon Technologies (India) Ltd Hindustan Unilever Limited Rallis India Limited GMM Pfaudler Limited Railtel Corporation Of India Other Equity	9.03% 3.71% 3.53% 3.32% 3.08% 2.63% 2.62% 2.47% 2.04% 2.00% 55.93%



MMI, Deposits, CBLO & Others

FUND MANAGER: Mr. Trilok Agarwal





Fund Update:

Exposure to equities has slightly increased to 90.36% from 90.07% and MMI has slightly decreased to 9.63% from 9.93% on a MOM basis.

Pure Equity fund maintains a diversified portfolio across various sectors excluding Media, Financial and Liquor sector.

About The Fund Date of Inception: 09-Mar-12

OBJECTIVE: To provide long-term wealth maximization by managing a well-diversified equity portfolio predominantly comprising of deep value stocks with strong price and earnings momentum.

STRATEGY: To build and manage a well-diversified equity portfolio of value and momentum driven stocks by following a prudent mix of qualitative and quantitative investment factors. This strategy has outperformed the broader market indices over long-term. The fund would seek to identify companies, which have attractive business fundamentals, competent management and prospects of robust future growth and are yet available at a discount to their intrinsic value and display good momentum. The fund will also maintain reasonable levels of liquidity.

NAV as on 30th June 2021: ₹ 27.7495

BENCHMARK: BSE 100 & Crisil Liquid Fund Index

Asset held as on 30th June 2021: ₹ 579.31 Cr

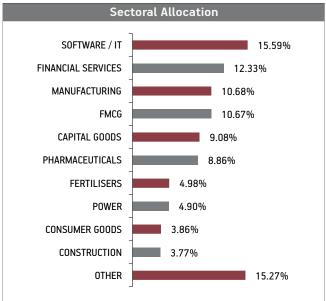


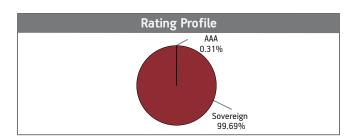


- Value & Monientum - BM															
Jun-14	Dec-14 -	Jun-15 - Jun-15 -	Dec-15 -	Jun-16	Dec-16 -	Jun-17 -	Dec-17 -	Jun-18 -	Dec-18 -	Jun-19 -	Dec-19 -	Jun-20 -	Dec-20 -	Jun-21	

ASSEL ALLUCATION	AOW (III CI.)
MMI, Deposits, Corporate Debt CBLO & Others 3.17% Equity 96.82%	Equity 560.91 (97%) Debt 18.41 (3%)

SECURITIES	Hotaling
Corporate Debt	0.01%
5.50% Britannia Bonus NCD (MD 03/06/2024)	0.01%
EQUITY	96.82%
Infosys Limited	8.16%
EPL Limited	5.90%
AIA Engineering Limited	5.06%
Tata Consultancy Services Limited	4.75%
Sanofi India Limited	4.41%
Suryoday Small Finance Bank	4.14%
Hindustan Unilever Limited	2.98%
Chambal Fertilisers N Chemicals Limited	2.65%
ITC Limited	2.62%
Fedral Bank Limited	2.42%
Other Equity	53.72%
MMI, Deposits, CBLO & Others	3.17%





Fund Update:

Exposure to equities has decreased to 96.82% from 98.16% and MMI has increased to 3.17% from 1.84% on a MOM basis.

Value & Momentum fund is predominantly invested in quality midcap stocks complying with value criteria.

About The Fund Date of Inception: 24-Sep-15

OBJECTIVE: To provide capital appreciation by investing in a portfolio of equity shares that form part of a capped nifty Index.

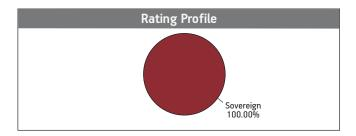
STRATEGY: To invest in all the equity shares that form part of the Capped Nifty in the same proportion as the Capped Nifty. The Capped Nifty Index will have all 50 companies that form part of Nifty index and will be rebalanced on a quarterly basis. The index composition will change with every change in the price of Nifty constituents. Rebalancing to meet the capping requirements will be done on a quarterly basis.

NAV as on 30th June 2021: ₹19.4256

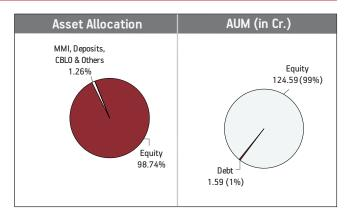
Asset held as on 30th June 2021: ₹126.18 Cr

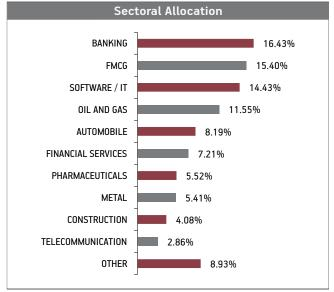
SECURITIES	Holding
EQUITY	98.74%
Reliance Industries Limited	8.92%
Infosys Limited	7.03%
HDFC Bank Limited	6.23%
Hindustan Unilever Limited	4.90%
Housing Development Finance Corporation	4.14%
Tata Consultancy Services Limited	4.12%
ICICI Bank Limited	4.05%
Larsen And Toubro Limited	4.03%
ITC Limited	3.93%
Asian Paints Limited	3.00%
Other Equity	48.37%

MMI, Deposits, CBLO & Others	1.26%



FUND MANAGER: Mr. Bhaumik Bhatia





Fund Update:

Exposure to equities has decreased to 98.74% from 99.45% and MMI has increased to 1.26% from 0.55% on a MOM basis.

Capped Nifty Index fund continues to be invested in all equity shares forming part of the nifty index.

About The Fund Date of Inception: 24-Sep-15

OBJECTIVE: To provide capital appreciation by investing in a suitable mix of cash, debt and equities. The investment strategy will involve a flexible policy for allocating assets among equities, bonds and cash.

STRATEGY: To appropriately allocate money between equity, debt and money market instruments, to take advantage of the movement of asset prices resulting from changing financial and economic conditions.

NAV as on 30th June 2021: ₹18.6258

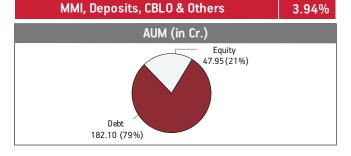
Asset held as on 30th June 2021: ₹230.05 Cr

FUND MANAGER: Mr. Trilok Agarwal (Equity), Ms. Richa Sharma (Debt)

SECURITIES	Holding
GOVERNMENT SECURITIES	37.41%
364 Days TBill (MD 03/02/2022)	10.64%
364 Days TBill (MD 10/02/2022)	6.38%
5.15% GOI 2025 (MD 09/11/2025)	4.27%
9.16% State Developement -Rajasthan	
2028 SPL SDL (MD 18/10/2	2.44%
6.18% GOI (MD 04/11/2024)	2.24%
0% Strips GOI 2040(MD 02/07/2027)	1.62%
0% Strips GOI 2040(MD 02/01/2028)	1.56%
0% Strips GOI 2040(MD 02/07/2028)	1.51%
0% Strips GOI 2040(MD 02/01/2029)	1.45%
0% Strips GOI 2033(MD 10/11/2028)	1.12%
Other Government Securities	4.19%
CORPORATE DEBT	37.81%

Other Government Securities	4.19%
CORPORATE DEBT	37.81%
8.51% NABARD NCD (MD 19/12/2033) Series LTIF 3C	6.65%
8.20% Power Grid Corporation NCD	
(MD 23/01/2025) SR-Xlviii S	4.70%
7.89% Can Fin Homes Ltd. NCD MD (18/05/2022) Series 6	4.46%
7.03% NHAI NCD MD (15/12/2040) SR-Viii	4.24%
6.90% Rural Electrification Corpn.Ltd.	
NCD(MD 31/01/2031)204A	3.05%
8.70% Power Grid Corporation NCD (MD 15/07/2028) [C]	2.42%
7.14% NHAI NCD MD (10/09/2040)	2.15%
7.69% BPCL Ltd NCD (MD 16/01/2023)-2018-Series I	1.81%
Tata Ind Ltd. Zero Coupon (6.69% Xirr)	
NCD (MD 16/01/2026)	1.36%
9.475% Aditya Birla Finance Ltd NCD G-8 (MD 18/03/2022)	1.35%
Other Corporate Debt	5.62%
FULLTY	20 8/0/2

EQUITY	20.84%
HDFC Bank Limited	2.08%
Infosys Limited	2.06%
Reliance Industries Limited	1.83%
ICICI Bank Limited	1.66%
Housing Development Finance Corporation	1.25%
Tata Consultancy Services Limited	1.12%
Kotak Mahindra Bank Limited	0.83%
Hindustan Unilever Limited	0.78%
Larsen And Toubro Limited	0.67%
Axis Bank Limited	0.61%
Other Equity	7.94%



Asset Allocation

MMI, Deposits,
CBLO & Others
3.94%

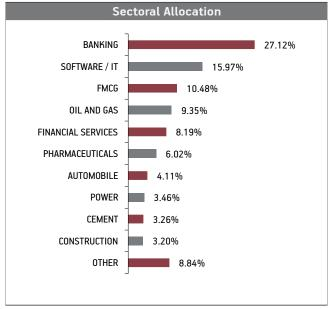
Equity
20.84%

G-Secs
37.41%

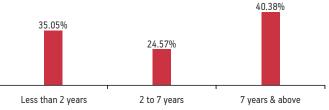
Rating Profile

AA
5.74%

Sovereign
51.36%







Fund Update:

Exposure to equities has increased to 20.84% from 19.97% and MMI has decreased to 3.94% from 9.48% on a MOM basis.

Asset Allocation fund continues to be predominantly invested in large cap stocks and highest rated fixed income instruments.

Refer annexure for complete portfolio details.

About The Fund Date of Inception: 15-Feb-19

OBJECTIVE: To provide capital appreciation by investing in equity and equity related instruments of multi-national companies.

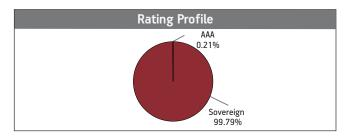
STRATEGY: The fund will predominantly invest in companies where FII / FDI and MNC parent combined holding is more than 50%. This theme has outperformed the broader market indices over long-term. The companies chosen are likely to have above average growth, enjoy distinct competitive advantages, and have superior financial strengths. The fund will also invest in high quality money market instruments and maintain adequate liquidity.


NAV as on 30th June 2021: ₹13.2279


Asset held as on 30th June 2021: ₹ 222.11 Cr

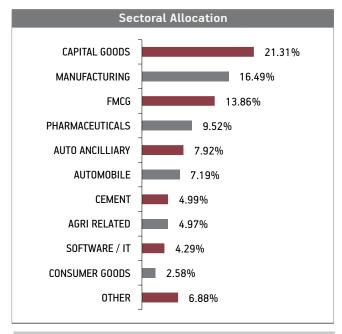
EIIND MANNACED. M.	Tribale Assertal (Equitor). Ms. Richa Sharma (Debt)
FUND MANAGER: MI.	. ITILUK ASATWAL LEUUILV	7. MS. RICHA SHAHHA (DEDL)

SECURITIES	Holding
Corporate Debt	0.02%
5.50% Britannia Bonus NCD (MD 03/06/2024)	0.02%
EQUITY	91.69%
GE Power India Limited Honeywell Automation India Ltd GMM Pfaudler Limited 3M India Ltd Maruti Suzuki India Limited ABB India Limited EPL Limited Colgate Palmolive India Limited Hindustan Unilever Limited Glaxosmithkline Pharmaceuticals Limited Other Equity	6.58% 5.07% 4.77% 4.64% 4.45% 3.68% 3.55% 3.58% 3.57% 3.40% 48.30%
MMI, Deposits, CBLO & Others	8.29%









Fund Update:

Exposure to equities has increased to 91.69% from 88.21% and MMI has decreased to 8.29% from 11.79% on a MOM basis.

MNC Fund predominantly invests in companies where FII/FDI and MNC parent combined holding is above 50%.

About The Fund Date of Inception: 15-Feb-10


OBJECTIVE: To optimise the participation in an actively managed well-diversified equity portfolio of fundamentally strong blue chip companies while using debt instruments and derivatives to lock-in capital appreciations. The use of derivatives will be for hedging purposes only and as approved by the IRDA.

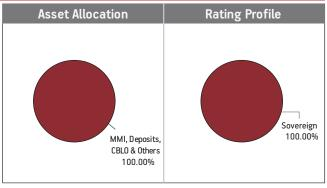
STRATEGY: To dynamically manage the allocation between equities and fixed income instruments, while using derivatives when necessary and for hedging purposes only. The equity investment strategy will revolve around building and actively managing a well-diversified equity portfolio of value & growth driven fundamentally strong blue chip companies by following a research-focused investment approach. On the fixed income side, investments will be made in government securities, high rated corporate bonds and money market instruments.

NAV as on 30th June 2021: ₹21.5268

Asset held as on 30th June 2021: ₹ 0.03 Cr FUND MANAGER: Mr. Sameer Mistry (Head - Equity), Ms. Richa Sharma (Debt)

SECURITIES	Holding
MMI, Deposits, CBLO & Others	100.00%









Fund Update:

Exposure to MMI has remains constant to 100.00% on a MOM basis.

Platinum Premier fund continues to be predominantly invested in large cap stocks and highest rated fixed income instruments.

About The Fund

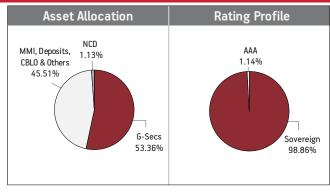
Date of Inception: 20-Sep-10

OBJECTIVE: To optimize the participation in an actively managed well-diversified equity portfolio of fundamentally strong blue chip companies while using debt instruments and derivatives to lock-in capital appreciations. The use of derivatives will be for hedgingpurposes only and as approved by the IRDA.

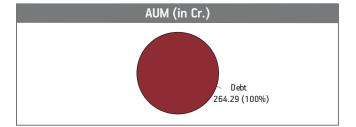
STRATEGY: To dynamically manage the allocation between equities and fixed income instruments, while using derivatives when necessary and for hedging purposes only. The equity investment strategy will revolve around building and actively managing awell-diversified equity portfolio of value & growth driven fundamentally strong blue-chipcompanies by following a research-focused investment approach. On the fixed income side, investments will be made in government securities, high rated corporate bonds and money market instruments.

NAV as on 30th June 2021: ₹ 19.3178

Holding 53.36% 37.23%
37.23%
9.86%
5.89%
0.38%
1.13%
0.78%
0.35%
45.51%



Maturity (in years)	0.37	
Yield to Maturity	3.43%	
Modified Duration	0.17	
Maturity Profile		





Fund Update:

Exposure to G-secs has increased to 53.36% from 50.23%, NCD has slightly decreased to 1.13% from 1.32% and MMI has decreased to 45.51% from 48.44% on a MOM basis.

Platinum advantage fund continues to be predominantly invested in large cap stocks and highest rated fixed income instruments.

About The Fund Date of Inception: 22-Feb-11

OBJECTIVE: To optimise the participation in an actively managed well-diversified equity portfolio of fundamentally strong blue chip companies while using debt instruments and derivatives to lock-in capital appreciations. The use of derivatives will be for hedging purposes only and as approved by the IPDA

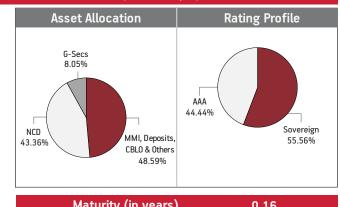
STRATEGY: To dynamically manage the allocation between equities and fixed income instruments, while using derivatives when necessary and for hedging purposes only. The equity investment strategy will revolve around building and actively managing a well-diversified equity portfolio of value & growth driven fundamentally strong blue-chip companies by following a research-focused investment approach. On the fixed income side, investments will be made in government securities, high rated corporate bonds and money market instruments.

NAV as on 30th June 2021: ₹21.8858

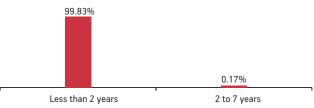
Asset held as on 30th June 2021: ₹45.74 Cr

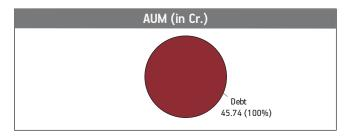
FUND MANAGER: Mr. Sameer Mistry (Head - Equity), Ms. Richa Sharma (Debt)

SECURITIES	Holding
GOVERNMENT SECURITIES	8.05%
8.79% GOI 2021 (MD 08/11/2021)	3.67%
6.17% GOI (MD 15/07/2021)	2.19%
8.66% State Developement -Andhra Pradesh 2021	
(MD 06/07/2021	2.19%
CORPORATE DEBT	43.36%
8.93% Power Grid Corporation Of India Ltd	
NCD (MD 20/10/2021	9.98%
8.54% NHPC Ltd NCD (MD 26/11/2021) (SR S2)	8.90%
8.44% Rural Electrification Corpn. Ltd.	
NCD (MD 04/12/2021)	7.79%
9.36% Power Finance Corpn. Ltd. NCD (MD 01/08/2021)	5.49%
7.17% NHAI NCD MD (23/12/2021)	4.44%
8.39% NABARD NCD (MD 19/07/2021) Series 19D	4.38%
6.70% IRFC NCD (MD 24/11/2021)	2.21%
8.49% NTPC Ltd Bonus NCD Part Redemption	
MD (25/03/2025) (FV)	0.17%
MMI, Deposits, CBLO & Others	48.59%



Maturity (III years)	0.10
Yield to Maturity	3.60%
Modified Duration	0.01
Maturity Profile	
99.83%	





Fund Update:

Exposure to G-secs has increased to 8.05% from 5.57% and MMI has decreased to 48.59% from 51.08% on a MOM basis.

Foresight single pay fund continues to be predominantly invested in large cap stocks and highest rated fixed income instruments.

About The Fund

Date of Inception: 22-Feb-11

OBJECTIVE: To optimise the participation in an actively managed well-diversified equity portfolio of fundamentally strong blue chip companies while using debt instruments and derivatives to lock-in capital appreciations. The use of derivatives will be for hedging purposes only and as approved by the IPDA

STRATEGY: To dynamically manage the allocation between equities and fixed income instruments, while using derivatives when necessary and for hedging purposes only. The equity investment strategy will revolve around building and actively managing a well-diversified equity portfolio of value & growth driven fundamentally strong blue-chip companies by following a research-focused investment approach. On the fixed income side, investments will be made in government securities, high rated corporate bonds and money market instruments.

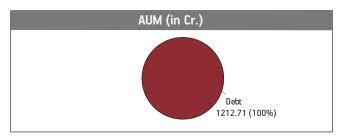
NAV as on 30th June 2021: ₹19.2277

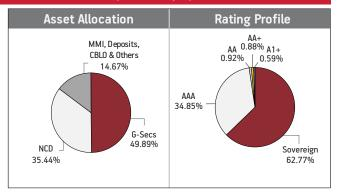
Asset held as on 30th June 2021: ₹ 1212.71 Cr

FUND MANAGER: Mr. Sameer Mistry (Head - Equity), Ms. Richa Sharma (Debt)

SECURITIES	Holding
GOVERNMENT SECURITIES	49.89%
8.79% GOI 2021 (MD 08/11/2021)	10.98%
8.15% GOI 2022 (MD 11/06/2022)	4.96%
8.35% GOI 2022 (M/D. 14.05.2022)	4.36%
182 Days Tbl (MD 08-07-2021)	3.30%
8.51% State Developement -Maharashtra	
2026 (MD 09/03/2026)	2.26%
8.20% GOI (MD 15/02/2022)	2.09%
6.17% GOI (MD 15/07/2021)	2.06%
8.66% State Developement -Andhra Pradesh 2021	
(MD 06/07/2021	1.98%
6.65% Fertiliser GOI Bond 2023 (MD 29/01/2023)	1.11%
8.56% State Developement -Andhra Pradesh 2021	
(MD 10/08/2021	0.83%
Other Government Securities	15.96%
CORROBATE REPT	25 / / 0/

Other dovernment securities	13.3070
CORPORATE DEBT	35.44%
8.44% Rural Electrification Corpn. Ltd. NCD (MD 04/12/2021)	3.40%
8.54% NHPC Ltd NCD (MD 26/11/2021) (SR S2)	2.94%
9.75% Larsen & Toubro Ltd	2.54/0
NCD (MD 11/04/2022) Stepup Forrati	2.15%
7.17% NHAI NCD MD (23/12/2021)	1.97%
8.39% NABARD NCD (MD 19/07/2021) Series 19D	1.90%
8.49% NHPC Ltd NCD (MD 26/11/2021) (SR S1)	1.68%
9.36% Power Finance Corpn. Ltd. NCD (MD 01/08/2021)	1.33%
9.90% HDFC Ltd. (MD 11/11/2021)	1.26%
9.02% Rural Electrification Corpn. Ltd.	
NCD (MD 19/11/2022)	1.04%
6.99% HDFC Ltd NCD (MD 25/11/2021)	0.96%
Other Corporate Debt	16.81%
MMI, Deposits, CBLO & Others	14.67%





Maturity (in years)	0.90
Yield to Maturity	4.06%
Modified Duration	0.70
Maturity Profile	
87.08%	12.92%
Less than 2 years	2 to 7 years

Fund Update:

Exposure to G-secs has increased to 49.89% from 48.20% and MMI has decreased to 14.67% from 16.18% on a MOM basis.

Foresight 5 pay fund continues to be predominantly invested in large cap stocks and highest rated fixed income instruments.

About The Fund Date of Inception: 16-Dec-09

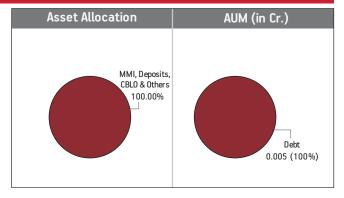
OBJECTIVE: To optimize the participation in an actively managed well-diversified equity portfolio of fundamentally strong blue chip companies which using debt instruments and derivatives to ensure capital protection after five years. The use of derivatives will be for hedging purposes only and as approved by the IRDA.

STRATEGY: To dynamically manage the allocation between equities and fixed income instruments, while using derivatives when necessary and for hedging purposes only. The equity investment strategy will revolve around building and actively managing a well-diversified equity portfolio of value & growth driven fundamentally strong blue-chip companies by following a research-focused investment approach. On the fixed income side, investments will be made in government securities, high rated corporate bonds and money market instruments.

NAV as on 30th June 2021: ₹ 21.5459

Asset held as on 30th June 2021: ₹ 0.00 Cr FUND MANAGER: Mr. Sameer Mistry (Head - Equity), Ms. Richa Sharma (Debt)

SECURITIES	Holding
MMI, Deposits, CBLO & Others	100.00%



Fund Update:

Exposure to MMI has remains constant to 100.00% on a MOM basis.

Titanium I fund continues to be predominantly invested in large cap stocks

and highest rated fixed income instruments.

About The Fund Date of Inception: 12-Mar-03

OBJECTIVE: The objective of this Investment Fund Option is to generate consistent returns through active management of fixed income portfolio and focus on creating long-term equity portfolio, which will enhance yield of composite portfolio with minimum risk.

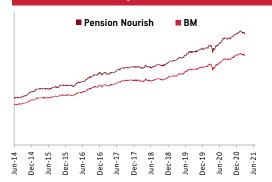
STRATEGY: To invest in fixed income securities with marginal exposure to equity up to 10% at low level of risk. This product is suitable for those who want to preserve their capital and earn steady return on investment through higher exposure to debt securities.

NAV as on 30th June 2021: ₹ 44.6680


BENCHMARK: BSE 100, Crisil Composite Bond Fund Index & Crisil Liquid Fund Index

Asset held as on 30th June 2021: ₹8.35 Cr

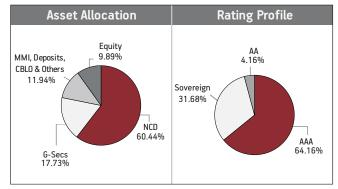
FUND MANAGER: Mr. Bhaumik Bhatia (Equity), Ms. Richa Sharma (Debt)

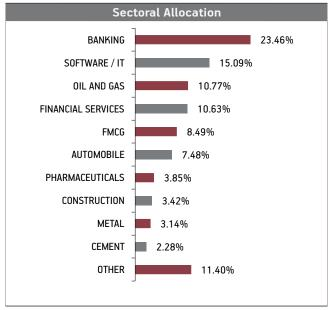


SECURITIES	Holding
GOVERNMENT SECURITIES	17.73%
8.28% GOI 2027 (MD 21/09/2027) 6.19% GOI 2034 (MD 16/09/2034) 8.30% GOI 2040 (MD 02/07/2040) 7.59% GOI 2026 (MD 11/01/2026)	7.95% 4.57% 2.72% 2.49%
CORPORATE DEBT	60.44%
8.40% Nuclear Power Corp Of India Ltd (D) (MD 28/11/2028) Se 8.30% Rural Electrification CrpltdNCD GOI S-Viiimd 25/03/202	9.23% 9.21%
5.75% Sundaram Finance Ltd. NCD (MD 07/05/2024) 8.55% HDFC Ltd NCD (MD 27/03/2029)	9.21% 8.48% 7.94%
8.00% Reliance Jio Infocomm Limited NCD (MD 16/04/2023) 10.70% IRFC NCD (MD 11/09/2023) 8.70% LIC Housing Finance NCD (MD 23/03/2029) 7.85% Indian Hotels Co Ltd (MD 15/04/2022) S-1	6.31% 4.03% 4.00% 3.68%
7.68% Power Finance Corporation Ltd (MD 15/07/2030) SR 201 9.15% Export Import Bank Of India NCD (MD 05/09/2022) Other Corporate Debt	2.52% 2.52% 2.52%
EQUITY	9.89%
Reliance Industries Limited HDFC Bank Limited Infosys Limited ICICI Bank Limited Housing Development Finance Corporation	0.82% 0.79% 0.76% 0.62% 0.58%



MMI, Deposits, CBLO & Others





Maturity	(in years)	5.57
Yield to	Maturity	5.74%
Modified	Duration	4.02
Maturity Profile		
25.79%	28.78%	45.43%
Less than 2 years	2 to 7 years	7 years & above

Fund Update:

Exposure to equities has slightly decreased to 9.89% from 9.94% and MMI has decreased to 11.94% from 20.25% on a MOM basis.

Pension nourish fund continues to be predominantly invested in highest rated fixed income instruments.

Tata Consultancy Services Limited

Larsen And Toubro Limited

Hindustan Unilever Limited

Kotak Mahindra Bank Limited

State Bank Of India

Other Equity

0.48%

0.28%

0.28%

0.27%

0.27% 4.75%

11.94%

About The Fund

Date of Inception: 18-Mar-03

OBJECTIVE: This Investment Fund Option helps you grow your capital through enhanced returns over a medium to long term period through investments in equity and debt instruments, thereby providing a good balance between risk and return. This Investment Fund Option is suitable for those who want to earn a higher return on investment through balanced exposure to equity and debt securities.

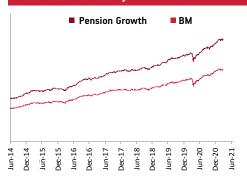
STRATEGY: To earn capital appreciation by maintaining diversified equity portfolio and seek to earn regular return on the fixed income portfolio by active management resulting in wealth creation for policyholders.

NAV as on 30th June 2021: ₹59.6839

BENCHMARK: BSE 100, Crisil Composite Bond Fund Index & Crisil Liquid Fund Index

Asset held as on 30th June 2021: ₹ 24.02 Cr






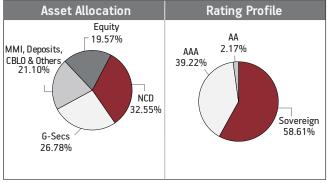
SECURITIES	Holding
GOVERNMENT SECURITIES	26.78%
7.18% State Developement Loan-Maharashtra2022	
(MD 28/06/2029)	10.67%
7.59% GOI 2029 (MD 20/03/2029)	10.02%
5.15% GOI 2025 (MD 09/11/2025)	4.08%
8.17% GOI 2044 (MD 01/12/2044)	1.17%
6.01% GOI 2028 (MD 25/03/2028)	0.84%

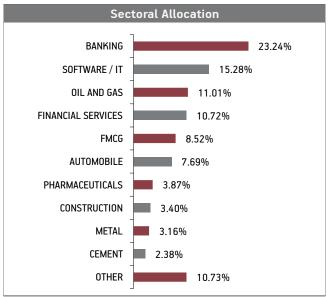
0.01 /0 001 2020 (MB 23/03/2020)	0.0+70
CORPORATE DEBT	32.55%
7.99% LIC Housing Finance Ltd.NCD (MD 12/07/2029) [Put120721]	8.05%
8.375% Exim Bank MD 24/07/2025 (SR. S 02-2025)	7.65%
7.40% HDFC Ltd NCD (MD 28/02/2030)	6.45%
7.52% NHPC Ltd NCD SR-V2 Strrp A (MD 06/06/2023)	6.12%
7.85% Indian Hotels Co Ltd (MD 15/04/2022) S-1	1.71%
8.51% NABARD NCD (MD 19/12/2033) Series LTIF 3C	1.42%
9.70% L And T Infra Debt Fund Ltd NCD (MD 10/06/2024) Option	1.16%

EQUITY	19.57%
Reliance Industries Limited	1.66%
Infosys Limited	1.53%
HDFC Bank Limited	1.50%
ICICI Bank Limited	1.24%
Housing Development Finance Corporation	1.14%
Tata Consultancy Services Limited	0.95%
State Bank Of India	0.56%
Larsen And Toubro Limited	0.56%
Hindustan Unilever Limited	0.54%
Kotak Mahindra Bank Limited	0.52%
Other Equity	9.37%
MMI, Deposits, CBLO & Others	21.10%

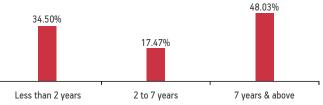


Refer annexure for complete portfolio details.





Maturity (in years)	5.08	
Yield to Maturity	5.51%	
Modified Duration	3.68	
Maturity Profile		



Fund Update:

Exposure to equities has slightly decreased to 19.57% from 19.77% and MMI has increased to 21.10% from 20.88% on a MOM basis.

Pension growth fund continues to be predominantly invested in highest rated fixed income instruments.

About The Fund Date of Inception: 12-Mar-03

OBJECTIVE: This Investment Fund Option helps build your capital and generate better returns at moderate level of risk, over a medium or long-term period through a proper balance of investment in equity and debt.

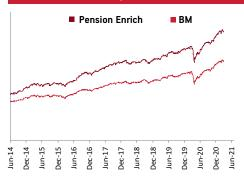
STRATEGY: To generate better return with moderate level of risk through active management of fixed income portfolio and focus on creating a long-term equity portfolio, which will enhance yield of the composite portfolio with low level of risk.

NAV as on 30th June 2021: ₹ 72.4016

BENCHMARK: BSE 100, Crisil Composite Bond Fund Index & Crisil Liquid Fund Index

Asset held as on 30th June 2021: ₹ 131.85 Cr

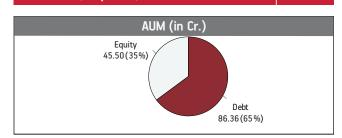
FUND MANAGER: Mr. Bhaumik Bhatia (Equity), Ms. Richa Sharma (Debt)



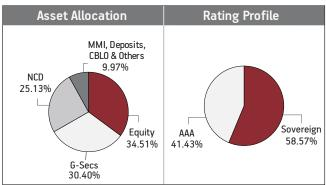
SECURITIES	Holding
GOVERNMENT SECURITIES	30.40%
8.28% GOI 2027 (MD 21/09/2027)	10.48%
7.59% GOI 2026 (MD 11/01/2026)	4.85%
8.30% GOI 2042 (MD 31/12/2042)	4.32%
6.17% GOI (MD 15/07/2021)	3.04%
6.19% GOI 2034 (MD 16/09/2034)	2.89%
8.60% GOI 2028 (MD 02/06/2028)	1.70%
9.15% GOI 2024 (MD 14/11/2024)	1.69%
9.95% Food Corporation Of India NCD (MD 07/03/2022)	1.42%

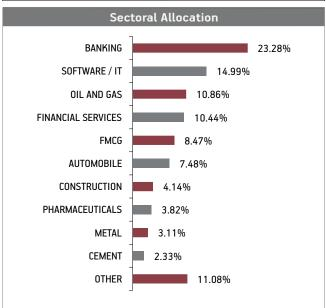
CORPORATE DEBT	25.13%
9.25% Power Grid Corporation Ltd NCD (MD 09/03/2027)	8.56%
8.12% Export Import Bank Of India	
NCD (MD 25/04/2031) SR-T02	3.96%
8.51% NABARD NCD (MD 19/12/2033) Series LTIF 3C	1.72%
9.37% Power Finance Corporation Ltd NCD (MD 19/08/2024)	1.69%
8.05% NTPC Ltd NCD (MD 05/05/2026)-Series 60	1.63%
10.70% IRFC NCD (MD 11/09/2023)	1.28%
9.02% Rural Electrification Corpn. Ltd. NCD (MD 19/11/2022)	0.96%
8.55% HDFC Ltd NCD (MD 27/03/2029)	0.84%
8.49% L And T Infra Debt Fund Ltd NCD (MD 28/01/2025)	0.83%
8.25% Indian Railway Fin Corp NCD (MD 28/02/2024)	0.81%
Other Corporate Debt	2.86%
FOLLITY	34 51%

EŲUIIY	34.51%
Reliance Industries Limited	2.90%
HDFC Bank Limited	2.76%
Infosys Limited	2.65%
ICICI Bank Limited	2.14%
Housing Development Finance Corporation	1.99%
Tata Consultancy Services Limited	1.62%
State Bank Of India	0.97%
Larsen And Toubro Limited	0.96%
Hindustan Unilever Limited	0.94%
Kotak Mahindra Bank Limited	0.90%
Other Equity	16.69%
MMI, Deposits, CBLO & Others	9 9 7 %



Refer annexure for complete portfolio details.





Maturity	(in years)	5.94
Yield to	Maturity	5.62%
Modified	Duration	4.04
	Maturity Profile	
24.00%	54.58%	21.42%
Less than 2 years	2 to 7 years	7 years & above

Fund Update:

Exposure to equities has decreased to 34.51% from 35.13% and MMI has increased to 9.97% from 8.03% on a MOM basis.

Pension enrich fund continues to be predominantly invested in large cap stocks and highest rated fixed income instruments.

Discontinued Policy Fund SFIN No.ULIF02301/07/10BSLIDISCPF109

About The Fund Date of Inception: 24-Jan-11

OBJECTIVE: The objective of the fund is to invest in a portfolio of money market instruments and Government Securities in order to generate superior returns within the prudent guidelines prescribed by IRDA from time to time.

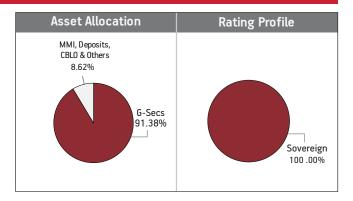
STRATEGY: To keep the returns less volatile, the fund will invest in shorter tenor instruments with minimal credit and interest rate risk. The fund will invest in high quality money market instruments and Government securities.

NAV as on 30th June 2021: ₹ 19.6350

Asset held as on 30th June 2021: ₹ 0.00 Cr

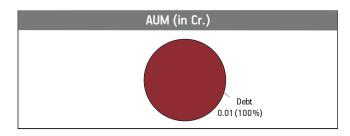
SECURITIES	Holding
GOVERNMENT SECURITIES	91.38%
364 Days TBill (MD 10/02/2022)	91.38%
MMI, Deposits, CBLO & Others	8.62%

FUND MANAGER: Ms. Richa Sharma



Maturity (in years)	0.62
Yield to Maturity	3.64%





Linked Discontinued Policy Fund SFIN No.ULIF03205/07/13BSLILDIS109

About The Fund Date of Inception: 01-Jan-14

OBJECTIVE: The objective of the fund is to invest in a portfolio of money market instruments and Government Securities in order to generate superior returns within the prudent guidelines prescribed by IRDA from time to time.

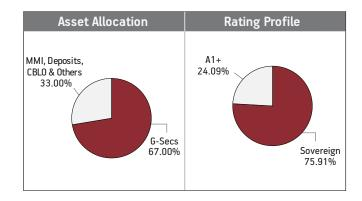
STRATEGY: To keep the returns less volatile, the fund will invest in shorter tenor instruments with minimal credit and interest rate risk. The fund will invest in high quality money market instruments and Government securities.

NAV as on 30th June 2021: ₹ 15.1411

Asset held as on 30th June 2021: ₹ 952.25 Cr


SECURITIES	Holding
GOVERNMENT SECURITIES	67.00%
6.84% GOI 2022 (MD 19/12/2022)	10.68%
8.13% GOI (MD 21/09/2022)	8.24%
364 Days TBill (MD 09/12/2021)	5.17%
364 Days TBill (MD 20/01/2022)	5.15%
364 Days TBill (MD 15/07/2021)	4.72%
364 Days TBill(MD 19/08/2021)	4.70%
364 Days TBill (MD 12/08/2021)	3.66%
364 Days TBill (MD 11/11/2021)	3.11%
364 Days TBill (MD 06/01/2022)	3.10%
8.08% GOI (MD 02/08/2022)	2.74%
Other Government Securities	15.73%
MMI, Deposits, CBLO & Others	33.00%

FUND MANAGER: Ms. Richa Sharma



Maturity (in years)	0.62	
Yield to Maturity	3.73%	
Modified Duration	0.33	
Maturity Profile		





Pension Discontinued Policy Fund SFIN No.ULIF03305/07/13BSLIPNDIS109

About The Fund Date of Inception: 01-Jan-14

OBJECTIVE: The objective of the fund is to invest in a portfolio of money market instruments and Government Securities in order to generate superior returns within the prudent guidelines prescribed by IRDA from time to time.

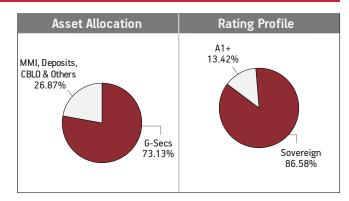
STRATEGY: To keep the returns less volatile, the fund will invest in shorter tenor instruments with minimal credit and interest rate risk. The fund will invest in high quality money market instruments and Government securities.

NAV as on 30th June 2021: ₹ 15.0911

Asset held as on 30th June 2021: ₹83.16 Cr


SECURITIES	Holding
GOVERNMENT SECURITIES	73.13%
6.84% GOI 2022 (MD 19/12/2022)	33.68%
8.35% GOI 2022 (M/D. 14.05.2022)	6.23%
5.09% GOI (MD 13/04/2022)	6.07%
364 Days TBill(MD 19/08/2021)	5.98%
364 Days TBill (MD 11/03/2022)	5.86%
364 Days TBill (MD 13/05/2022)	5.83%
364 Days TBill (MD 11/11/2021)	4.75%
364 Days TBill (MD 06/01/2022)	4.73%
MMI, Deposits, CBLO & Others	26.87%

FUND MANAGER: Ms. Richa Sharma



Maturity (in years)	0.85
Yield to Maturity	3.83%
Modified Duration	0.57





6.18% GOI (MD 04/11/2024) 11.16 6.17% GOI (MD 15/07/2021) 3.10 5.22% GOI (MD 15/06/2025) 3.06 8.20% Oil Mkt Co GOI Bond 2024 (MD 15/09/2024) 1.00 9.23% State Developement - Gujrat 2022 0.60 (MD 30/03/2022) 9.14% State Developement - Andhra Pradesh 2022 (MD 25/04/2022) 0.38	Liquid Plus Fund	
6.17% 601 (MD 15/07/2021) 5.80 8.79% 601 2021 (MD 08/11/2021) 3.93 6.10% State Developement - Karnataka 2021 (MD 11/12/2021) 3.90 8.62% Gujarat SDL 2021 (MD 07/09/2021) 3.90 8.62% Gujarat SDL 2021 (MD 07/09/2021) 1.05 8.62% Gujarat SDL 2021 (MD 07/09/2021) 1.05 8.60% State Developement - Kerala 2021 (MD 24/08/2021) 0.78 8.60% State Developement - Kerala 2021 (MD 24/08/2021) 0.27 (MD 24/08/2021) 0.27 **Corporate Debt*** 8.02% Larsen & Toubro Ltd NED (MD 22/05/2022) 7.57 8.18% Power Finance Corpn. Ltd. NED (MD 19/03/2022) 6.94 7.17% NHAIN CDD MD (23/12/2021) 5.09 8.05% HDFC Ltd NED (MD 22/05/2022) 4.60 6.99% HDFC Ltd NED (MD 25/01/2021) 3.96 6.99% HDFC Ltd NED (MD 25/01/2021) 3.96 7.49% HDB Financial Services Ltd NED (MD 18/11/2021) 2.85 8.90 Bharti Telecom Limited MD(17/02/2022) 2.76 8.85% Power Grid Corpn. Of India Ltd. NED (MD 19/10/2021) 1.96 (MD 19/10/2022) 2.56 (MD 19/10/2022) 2.56 (MD 19/10/2022) 2.56 (MD 19/10/2022) 2.56 (MD 19/10/2022) 3.75 (MD 19/10/2023) 3.96 (MD 19/10/2022) 3.75 (MD 19/10/2023) 3.96 (MD 19/10/2022) 3.97 (MD 19/10/2022) 3.98 (MD 19/10/20	Government Securities	19.62
8.79% GOI 2021 (MD 08/11/2021) 3.93 6.10% State Development - Karnataka 2021 3.90 (MD 11/12/2021) 3.90 9.03% State Development - Kerala 2021 1.05 (MD 07/12/2021) 0.78 8.60% State Development - Maharashtra 2021 (MD 07/12/2021) 0.78 (MD 24/08/2021) 0.27 (MD 24/08/2021) 0.29 (MD 24/08/2021) 0.39 (MD 24/08		
MD 11/12/2021) 3.90	· · · · · · · · · · · · · · · · · · ·	
Month Mont	6.10% State Developement -Karnataka 2021	3 90
9.03% State Developement - Kerala 2021		
MD 07/12/2021 0.78		
MD 24/08/2021 0.27	•	1.05
(MD 24/08/2021) **Corporate Debt** **8.60% State Bevelopement - Kerala 2021 (MD 24/08/2021) **Corporate Debt** **8.02% Larsen & Toubro Ltd NCD (MD 22/05/2022) 7.57 **8.18% Power Finance Corpn. Ltd. NCD (MD 19/03/2022) 6.94 **7.17% NHAIN NCD MD (23/12/2021) 5.09 **8.05% HDFC Ltd NCD (MD 23/12/2021) 4.60 **6.99% HDFC Ltd NCD (MD 25/01/2021) 3.96 **6.99% HDFC Ltd NCD (MD 25/01/2021) 3.96 **7.49% HDB Financial Services Ltd NCD (MD 18/11/2021) 2.85 **8.90 Bharti Telecom Limited MD(17/02/2022) 2.56 **8.5% Power Grid Corpn. Df India Ltd. NCD (MD 19/10/2021) 1.96 **8.5% Power Grid Corpn. Df India Ltd. NCD (MD 19/10/2021) 1.96 **8.5% NahlPC Ltd NCD (MD 10/03/2022) 5.1 **8.4% Rural Electrification Corpn. Ltd. NCD (MD 0.4/12/2021) 0.39 **MIN Deposits, CBLO & Others	•	N 78
Corporate Debt		
Corporate Debt		0.27
8.02% Larsen & Toubro Ltd NCD (MD 22/05/2022) 7.57 8.18% Power Finance Corpn. Ltd. NCD (MD 19/03/2022) 6.94 7.17% NHAI NCD MD (23/12/2021) 5.09 8.05% HDFC Ltd NCD (MD 25/11/2021) 4.49 9.25% Power Grid Corporation NCD (MD 26/12/2021) 3.96 7.49% HDBF Cltd NCD (MD 25/11/2021) 2.85 8.90 Bharti Telecom Limited MD(17/02/2022) 2.78 7.35% BPCL Ltd NCD (MD 10/03/2022) 2.56 8.85% Power Grid Corporation NCD (MD 26/12/2021) 1.96 (MD 19/10/2021) 1.96 8.85% Power Grid Corpo. Of India Ltd. NCD (MD 19/10/2021) 1.96 (MD 19/10/2021) 1.96 8.44% Rural Electrification Corpn. Ltd. NCD (MD 04/12/2021) 1.96 8.44% Rural Electrification Corpn. Ltd. NCD (MD 04/12/2021) 0.39 MMI, Deposits, CBLO & Others 34.74 NABARD CD (MD 24/11/2021) 0.39 MMI, Deposits, CBLO & Others 34.74 NABARD CD (MD 08/02/2022) 7.54 Federal Bank Ltd Cd (MD 13/05/2022) 5.59 Bajaj Housing Finance Ltd CP (MD 22/02/2022). 5.44 TREP - 01 July 2021 4.27 Kotak Mahindra Investments Ltd CP (MD 20/01/2022) 3.77 Cholamandalam Invst And Finance CP (MD 14/03/2022) 3.75 Pilani Investment & Industries Corp Ltd CP (MD 17/08/2021) 2.48 Cash & Cash Equivalent 1.91 Assure Fund Government Securities 1.91 6.18% GOI (MD 04/11/2024) 1.10 5.22% GOI (MD 15/06/2025) 3.06 8.20% Oil Mkt Co GOI Bond 2024 (MD 15/09/2024) 1.00 9.23% State Developement -Gujrat 2022 (MD 25/04/2022) 9.14% State Developement -Andhra Pradesh 2022 (MD 25/04/2022) 9.14% State Developement -Andhra Pradesh 2022 (MD 25/04/2022) 9.38 8.89% LC Housing Finance Ltd NCD (MD 26/04/203) 4.98 8.50% NABARD NCD SR 19F (MD 31/01/2023) 4.91 7.38% Cholamandalam Invt And Fin Co Ltd NCD (MD 31/07/2023) 4.91 7.38% Cholamandalam Invt And Fin Co Ltd NCD (MD 31/07/2023) 4.91 7.38% Cholamandalam Invt And Fin Co Ltd NCD (MD 28/04/203) 4.93 8.50% NABARD NCD SR 19F (MD 31/07/2023) 4.91 7.38% Cholamandalam Invt And Fin Co Ltd NCD (MD 28/05/2023) 3.11 8.02% BPCL Ltd NCD (MD 11/03/2024) 4.89 8.50% NABARD NCD SR 19F (MD 31/07/2023) 4.91 7.38% Cholamandalam Invt And Fin Co Ltd NCD (MD 28/05/2023) 3.11 8.02% BPCL Ltd NCD (MD 17/05/2022) 4.72 8.80%		/E C/
8.18% Power Finance Corpn. Ltd. NCD (MD 19/03/2022) 6.94 7.17% NHAI NCD MD (23/12/2021) 5.09 8.05% HDPC Ltd NCD (MD 20/06/2022) 4.60 6.99% HDPC Ltd NCD (MD 25/11/2021) 3.96 7.49% HDBF Ltd NCD (MD 25/11/2021) 3.96 7.49% HDBF Ltd NCD (MD 25/11/2021) 2.85 8.90 Bharti Telecom Limited MD(17/02/2022) 2.78 7.35% BPCL Ltd NCD (MD 10/03/2022) 2.56 8.85% Power Grid Corpn. of India Ltd. NCD (MD 10/10/2021) 1.96 (MD 19/10/2021) 1.96 (MD 19/10/2021) 1.96 8.44% Rural Electrification Corpn. Ltd. NCD (MD 04/12/2021) 1.96 8.44% Rural Electrification Corpn. Ltd. NCD (MD 04/12/2021) 0.39 MMI, Deposits, CBLO & Others 34.74 NABARD CD (MD 08/02/2022) 7.54 Federal Bank Ltd Cd (MD 13/05/2022) 5.59 Bajaj Housing Finance Ltd CP (MD 22/02/2022) 5.59 Bajaj Housing Finance Ltd CP (MD 22/02/2022) 7.74 Kotak Mahindra Investments Ltd CP (MD 20/01/2022) 7.75 Kotak Mahindra Investments Ltd CP (MD 20/01/2022) 7.77 Kotak Mahindra Investments Ltd CP (MD 20/01/2022) 7.77 Kotak Mahindra Investments Corp Ltd CP (MD 14/03/2022) 3.77 Cholamandalam Invst And Finance CP (MD 14/03/2022) 3.75 Pilani Investment & Industries Corp Ltd CP 2.48 Cash & Cash Equivalent 1.91 Assure Fund Government Securities 1.91 6.18% GOI (MD 15/06/2025) 3.06 8.20% Oil Mkt Co GOI Bond 2024 (MD 15/09/2024) 1.00 9.23% State Developement -Andhra Pradesh 2022 (MD 25/04/2022) Corporate Debt 6.43% Godrej Industries Ltd. NCD MD (26/04/24) (Step Up 6.29 5.40% HDBF Ltd. NCD MD (11/08/2023) 6.28 8.89% LIC Housing Finance Ltd NCD (MD 25/04/2023) 4.91 7.39% Cholamandalam Invt And Fin Co Ltd NCD (MD 31/07/2023) 4.91 7.39% Cholamandalam Invt And Fin Co Ltd NCD (MD 28/11/2023) 4.93 8.50% NABARD NCD SR 19F (MD 31/07/2023) 3.11 8.02% BPCL Ltd NCD (MD	•	
7.17% NHAI NCD MD (23/12/2021) 5.09 8.05% HDFC Ltd NCD (MD 20/06/2022) 4.60 6.99% HDFC Ltd NCD (MD 25/11/2021) 4.49 9.25% Power Grid Corporation NCD (MD 18/11/2021) 2.85 8.90 Bharti Telecom Limited MD(17/02/2022) 2.78 7.35% BPCL Ltd NCD (MD 10/03/2022) 2.56 8.85% Power Grid Corpone Of India Ltd. NCD (MD 19/10/2021) 1.96 7.85% Indian Hotels Co Ltd (MD 15/04/2022) 5.1 8.64% Rural Electrification Corpn. Ltd. NCD (MD 04/12/2021) 1.96 8.76% NHPC Ltd NCD (MD 26/11/2021) (SR S2) 0.39 8.54% NHPC Ltd NCD (MD 26/11/2021) (SR S2) 0.39 8.54% NHPC Ltd NCD (MD 26/11/2021) (SR S2) 0.39 8.54% NHPC Ltd NCD (MD 26/11/2021) (SR S2) 0.39 8.54% NHPC Ltd NCD (MD 26/11/2021) (SR S2) 0.39 8.54% NHPC Ltd NCD (MD 26/11/2021) (SR S2) 0.39 8.54% NHPC Ltd NCD (MD 26/11/2021) (SR S2) 0.39 8.54% NHPC Ltd NCD (MD 26/11/2021) (SR S2) 0.39 8.54% NHPC Ltd NCD (MD 26/11/2021) (SR S2) 0.39 8.54% NHPC Ltd NCD (MD 26/11/2021) (SR S2) 0.39 8.54% NHPC Ltd NCD (MD 26/11/2021) (SR S2) 0.39 8.54% NHPC Ltd NCD (MD 26/11/2021) 0.39 MMI, Deposits, CBLO & Others NABARD CD (MD 08/02/2022) 7.54 Federal Bank Ltd Cd (MD 13/05/2022) 5.59 Bajaj Housing Finance Ltd CP (MD 22/02/2022) 3.75 Foliani Investment & Industries Corp Ltd CP (MD 14/03/2022) 3.75 Pilani Investment & Industries Corp Ltd CP (MD 14/03/2022) 3.75 Pilani Investment & Industries Corp Ltd CP (MD 16/03/2022) 3.06 8.20% 0il Mkt Co Goll Bond 2024 (MD 15/09/2024) 1.00 9.23% State Developement -Gujrat 2022 (MD 30/03/2022) 9.14% State Developement -Gujrat 2022 (MD 30/03/2022) 9.14% State Developement -Andhra Pradesh 2022 (MD 31/07/2024) 6.28 8.89% LIC Housing Finance Ltd NCD (MD 26/04/24) (Step Up 6.29 5.40% HDFC Ltd .NCD MD 11/08/2023) 4.91 7.39% State Developement -Indived MD 11/08/2023) 4.91 7.39% Cholamandalam Invt And Fin Co Ltd NCD (MD 31/07/2023) 4.91 7.39% Cholamandalam Invt And Fin Co Ltd NCD (MD 31/07/2023) 4.91 7.39% State Developement -Indived MD 11/08/2023) 4.93 8.50% NABARD NCD SR 19F (MD 31/07/2023) 4.93 8.50% NABARD NCD SR 19F (MD 31/07/2023)		
8.05% HDFC Ltd NCD (MD 26/06/2022) 4.60 6.99% HDFC Ltd NCD (MD 25/11/2021) 4.49 9.25% Power Grid Corporation NCD (MD 26/12/2021) 3.96 7.49% HDB Financial Services Ltd NCD (MD 18/11/2021) 2.85 8.90 Bharti Telecom Limited MD(17/02/2022) 2.56 8.85% Power Grid Corpn. of India Ltd. NCD (MD 19/10/2021) 1.96 (MD 19/10/2021) 1.96 8.44% Rural Electrification Corpn. Ltd. NCD (MD 19/10/2021) 0.39 8.44% Rural Electrification Corpn. Ltd. NCD (MD 04/12/2021) 0.39 6.70% IRFC NCD (MD 26/11/2021) (SR S2) 0.39 6.70% IRFC NCD (MD 24/11/2021) 0.39 MMI, Deposits, CBLO & Others NABARD CD (MD 08/02/2022) 5.59 Bajaj Housing Finance Ltd CP (MD 22/02/2022). 5.44 TREP - 01 July 2021 4.27 Kotak Mahindra Investments Ltd CP (MD 20/01/2022) 5.59 Bajai Housing Finance Ltd CP (MD 22/02/2022). 5.44 TREP - 01 July 2021 4.27 Kotak Mahindra Investments Ltd CP (MD 14/03/2022) 3.75 Pilani Investment & Industries Corp Ltd CP (MD 14/03/2022) 3.75 Pilani Investment & Industries Corp Ltd CP (MD 14/03/2022) 3.75 Pilani Investment & Industries Corp Ltd CP (MD 14/03/2022) 3.75 Pilani Investment & Industries Corp Ltd CP (MD 14/03/2022) 3.75 Pilani Investment & Industries Corp Ltd CP (MD 14/03/2022) 3.75 Pilani Investment & Industries Corp Ltd CP (MD 14/03/2022) 3.75 Pilani Investment & Industries Corp Ltd CP (MD 14/03/2022) 3.76 6.18% GOI (MD 15/06/2025) 3.06 8.20% Oil Mkt Co GOI Bond 2024 (MD 15/09/2024) 1.00 9.23% State Developement -Gujrat 2022 (MD 25/04/2022) 0.60 (MD 25/04/2022) 0.38 Corporate Debt 6.43% Godrej Industries Ltd. NCD MD (26/04/24) (Step Up 6.29 9.14% State Developement -Gujrat 2022 (MD 25/04/2023) 4.98 8.50% NABARD NCD SR 19F (MD 31/01/2023) 4.91 7.38% Cholamandalam Invt And Fin Co Ltd NCD (MD 28/04/2023) 4.98 8.50% NABARD NCD SR 19F (MD 31/01/2023) 4.91 7.38% Cholamandalam Invt And Fin Co Ltd NCD (MD 28/04/2023) 4.93 8.50% NaBARD NCD SR 19F (MD 31/01/2022) 4.47 8.98% Power Finance Corpn Ltd NCD (MD 22/05/2023) 3.11 8.02% BPCL Ltd NCD (MD 11/03/2024) 1.62 8.60% ONG NABARD NCD (MD 31/07/2023) 3.20 5.70% Bajaj Housing Finance Ltd NCD (MD		
9.25% Power Grid Corporation NCD (MD 26/12/2021) 3.96 7.49% HDB Financial Services Ltd NCD (MD 18/11/2021) 2.85 8.90 Bharti Telecom Limited MD(17/02/2022) 2.78 7.35% BPCL Ltd NCD (MD 10/03/2022) 2.56 8.85% Power Grid Corpn. Of India Ltd. NCD (MD 19/10/2021) 1.96 7.85% Indian Hotels Co Ltd (MD 15/04/2022) S-1 1.66 8.44% Rural Electrification Corpn. Ltd. NCD (MD 04/12/2021) 0.39 8.54% NHPC Ltd NCD (MD 26/11/2021) (SR S2) 0.39 6.70% IRFC NCD (MD 24/11/2021) 0.39 MMI, Deposits, CBLO & Others 34.74 NABARD CD (MD 08/02/2022) 7.54 Federal Bank Ltd Cd (MD 13/05/2022) 5.59 Bajaj Housing Finance Ltd CP (MD 22/02/2022). 5.44 TREP - 01 July 2021 4.27 Kotak Mahindra Investments Ltd CP (MD 20/01/2022) 3.75 Cholamandalam Invst And Finance CP (MD 14/03/2022) 3.75 Pilani Investment & Industries Corp Ltd CP (MD 17/08/2021) 2.48 Cash & Cash Equivalent 1.91 Assure Fund Government Securities 1.91 6.18% GOI (MD 15/06/2025) 3.06 8.20% Oil Mkt Co GOI Bond 2024 (MD 15/09/2024) 1.00 9.23% State Developement -Gujrat 2022 (MD 30/03/2022) 9.14% State Developement -Gujrat 2022 (MD 30/03/2022) 9.14% State Developement -Gujrat 2022 (MD 30/03/2022) 9.14% State Developement -Gujrat 2022 (MD 25/04/2022) 4.99 8.89% LIC Housing Finance Ltd NCD (MD 25/04/2023) 4.98 8.99% HDFC Ltd. NCD MD (11/08/2023) 4.91 7.38% Cholamandalam Invt And Fin Co Ltd NCD (MD 38/11/2023) 4.91 7.38% Cholamandalam Invt And Fin Co Ltd NCD (MD 38/11/2023) 5.08% HDB Financial Services Ltd NCD (MD 28/11/2023) 4.93 8.90% NaBARD NCD SR 19F (MD 31/01/2023) 4.93 8.90% NaBARD NCD SR 19F (MD 31/01/2023) 4.93 8.90% HDFC Ltd. NCD MD (11/03/2024) 4.89 8.90% HDFC Ltd. NCD MD (10/06/2024) 3.13 5.01% Sandaram Finance Ltd. NCD (MD 25/05/2023) 3.11 8.02% Darbar Telecom Limited MDC (MD 25/05/2023) 3.11 8.09% Power Finance Corpn Ltd NCD (MD 10/06/2024) 3.13 5.01% Sandaram Finance Ltd. NCD (MD 26/05/2023) 3.11 8.09% Power Finance Corpn Ltd. NCD (MD 10/06/2024) 1.72 8.50% NHPC Ltd NCD (MD 51/12/2024) 1.59 9.30% Steel Authority Of India (MD 25/05/2022) 1.62 8.60% ONGC Cetro Additions Limited N		
7.49% HDB Financial Services Ltd NCD (MD 18/11/2021) 2.85 8.90 Bharti Telecom Limited MD(17/02/2022) 2.78 7.35% BPCL Ltd NCD (MD 10/03/2022) 2.56 8.85% Power Grid Corpn. Of India Ltd. NCD (MD 19/10/2021) 1.96 7.85% Indian Hotels Co Ltd (MD 15/04/2022) S-1 1.66 8.44% Rural Electrification Corpn. Ltd. NCD (MD 04/12/2021) 0.39 8.54% NHPC Ltd NCD (MD 26/11/2021) 0.39 6.70% IRFC NCD (MD 24/11/2021) 0.39 MMI, Deposits, CBLO & Others 34.74 NABARD CD (MD 08/02/022) 5.59 Federal Bank Ltd Cd (MD 13/05/2022) 5.59 Bajaj Housing Finance Ltd CP (MD 22/02/2022). 5.44 TREP - 01 July 2021 4.27 Kotak Mahindra Investments Ltd CP (MD 20/01/2022) 3.75 Pilani Investment & Industries Corp Ltd CP (MD 14/03/2022) 3.75 Pilani Investment & Industries Corp Ltd CP (MD 14/03/2022) 2.48 6.18% GOI (MD 04/11/2024) 11.16 6.18% GOI (MD 15/06/2025) 3.06 8.20% Oil Mkt Co GOI Bond 2024 (MD 15/09/2024) 1.00 9.23% State Developement -Gujrat 2022 (MD 25/04/2022) 0.60 6.43% Godrej Industri	6.99% HDFC Ltd NCD (MD 25/11/2021)	4.49
8.90 Bharti Telecom Limited MD(17/02/2022) 2.78 7.35% BPCL Ltd NCD (MD 10/03/2022) 2.56 8.85% Power Grid Corpn. Of India Ltd. NCD (MD 19/10/2021) 1.96 (MD 19/10/2021) 1.66 8.44% Rural Electrification Corpn. Ltd. NCD (MD 04/12/2021) 1.03 8.54% Indian Hotels Co Ltd (MD 15/04/2022) S-1 1.66 8.44% Rural Electrification Corpn. Ltd. NCD (MD 04/12/2021) 0.39 6.70% IRFC NCD (MD 26/11/2021) (SR S2) 0.39 6.70% IRFC NCD (MD 24/11/2021) 0.39 MMI, Deposits, CBLO & Others 34.74 NABARD CD (MD 08/02/2022) 7.54 Federal Bank Ltd Cd (MD 13/05/2022) 5.59 Bajaj Housing Finance Ltd CP (MD 22/02/2022). 5.44 TREP - 01 July 2021 4.27 Kotak Mahindra Investments Ltd CP (MD 20/01/2022) 3.75 Cholamandalam Invst And Finance CP (MD 14/03/2022) 3.75 Pilani Investment & Industries Corp Ltd CP (MD 16/03/2022) 2.48 (MD 17/08/2021) 2.48 Cash Equivalent 1.91 Assure Fund Government Securities 1.16 6.17% GOI (MD 05/11/2024) 1.10 6.17% GOI (MD 15/06/2025) 3.06 8.20% Oil Mkt Co GOI Bond 2024 (MD 15/09/2024) 1.00 9.23% State Developement -Gujrat 2022 (MD 30/03/2022) 9.14% State Developement -Gujrat 2022 (MD 30/03/2022) 9.14% State Developement -Gujrat 2022 (MD 25/04/2022) 0.38 8.50% NABARD NCD SR 19F (MD 31/01/2023) 4.91 7.38% Cholamandalam Invt And Fin Co Ltd NCD (MD 31/07/2024) 4.98 8.50% NABARD NCD SR 19F (MD 31/01/2023) 4.91 7.38% Cholamandalam Invt And Fin Co Ltd NCD (MD 31/07/2024) 5.08% HDB Financial Services Ltd NCD (MD 28/11/2023) 4.93 8.50% NABARD NCD SR 19F (MD 31/01/2023) 3.20 5.70% Bajaj Housing Finance Ltd NCD (MD 28/11/2023) 3.31 5.01% Sundaram Finance Corpn Ltd NCD (MD 28/11/2023) 3.20 5.70% Bajaj Housing Finance Ltd NCD (MD 28/10/24) Put (08/10/1 1.03/2024) 1.02 8.85% Axis Bank NCD (MD 31/07/2023) 3.20 5.70% Bajaj Housing Finance Ltd NCD (MD 27/05/2023) 3.11 8.02% BPCL Ltd NCD (MD 31/07/2024) 1.62 8.85% Axis Bank NCD (MD 31/07/2023) 3.20 5.70% Bajaj Housing Finance Ltd NCD (MD 27/05/2023) 3.11 8.02% BPCL Ltd NCD (MD 31/07/2023) 1.62 8.00% ONGC Petro Additions Limited NCD (MD 10/06/2024) 1.59 9.30% Gall (India) Ltd. NCD 2015-Series-1	9.25% Power Grid Corporation NCD (MD 26/12/2021)	
7.35% BPCL Ltd NCD (MD 10/03/2022) 2.56 8.85% Power Grid Corpn. Of India Ltd. NCD (MD 19/10/2021) 1.96 (MD 19/10/2021) 7.85% Indian Hotels Co Ltd (MD 15/04/2022) S-1 1.66 8.44% Rural Electrification Corpn. Ltd. NCD (MD 04/12/2021) 0.39 6.70% IRFC NCD (MD 26/11/2021) (SR S2) 0.39 6.70% IRFC NCD (MD 24/11/2021) 0.39 MMI, Deposits, CBLO & Others 34.74 NABARD CD (MD 08/02/2022) 7.54 Federal Bank Ltd Cd (MD 13/05/2022) 5.59 Bajaj Housing Finance Ltd CP (MD 22/02/2022). 5.44 TREP - 01 July 2021 4.27 Kotak Mahindra Investments Ltd CP (MD 20/01/2022) 3.75 Cholamandalam Invst And Finance CP (MD 14/03/2022) 3.75 Pilani Investment & Industries Corp Ltd CP (MD 17/08/2021) 2.48 (MD 17/08/2021) 2.48 Cash & Cash Equivalent 1.91 Assure Fund Government Securities 1.91 6.18% GOI (MD 04/11/2024) 11.16 6.17% GOI (MD 15/07/2021) 3.10 5.22% GOI (MD 15/06/2025) 3.06 8.20% Oil Mkt Co GOI Bond 2024 (MD 15/09/2024) 1.00 9.23% State Developement -Gujrat 2022 (MD 30/03/2022) 9.14% State Developement -Gujrat 2022 (MD 25/04/2022) 0.38 Corporate Debt 6.43% Godrej Industries Ltd. NCD MD (26/04/24) (Step Up 6.29 5.40% HDFC Ltd. NCD MD (11/08/2023) 6.28 8.89% LIC Housing Finance Ltd NCD (MD 25/04/2023) 4.91 7.38% Cholamandalam Invt And Fin Co Ltd NCD (MD 31/07/2024) 5.08% HDB Financial Services Ltd NCD (MD 25/04/2023) 4.93 7.38% Cholamandalam Invt And Fin Co Ltd NCD (MD 31/07/2024) 5.08% HDB Financial Services Ltd NCD (MD 25/04/2023) 4.93 8.99% Power Finance Corpn Ltd NCD (MD 25/05/2023) 3.20 5.70% Bajaj Housing Finance Ltd NCD (MD 25/05/2023) 3.11 6.29% BPCL Ltd NCD (MD 31/07/2023) 3.20 5.70% Bajaj Housing Finance Ltd NCD (MD 25/05/2023) 3.11 6.09% NABARD NCD (SR 19F (MD 31/01/2023) 3.20 5.70% Bajaj Housing Finance Ltd NCD (MD 25/05/2023) 3.11 6.09% POWER Financial Services Ltd NCD (MD 25/05/2023) 3.11 6.09% POWER Financial Services Ltd NCD (MD 25/05/2023) 3.11 6.09% NABARD NCD (MD 05/12/2024) 1.72 8.50% NHPC Ltd NCD (MD 05/12/2024) 1.82 8.85% Axis Bank NCD (MD 05/12/2024) 1.59 9.30% Catel Authority Of India (MD 25/05/2022) 1.62 8.60% ONG		
8.85% Power Grid Corpn. Of India Ltd. NCD (MD 19/10/2021) 7.85% Indian Hotels Co Ltd (MD 15/04/2022) S-1 8.44% Rural Electrification Corpn. Ltd. NCD (MD 04/12/2021) 8.54% NHPC Ltd NCD (MD 26/11/2021) (SR S2) 6.70% IRFC NCD (MD 24/11/2021) MMI, Deposits, CBLO & Others MABARD CD (MD 08/02/2022) 7.54 Federal Bank Ltd Cd (MD 13/05/2022) 5.59 Bajaj Housing Finance Ltd CP (MD 22/02/2022). 5.44 TREP - 01 July 2021 4.27 Kotak Mahindra Investments Ltd CP (MD 20/01/2022) 3.75 Pilani Investment & Industries Corp Ltd CP (MD 14/03/2022) 7.76 Massure Fund Government Securities 6.18% GOI (MD 04/11/2024) 6.18% GOI (MD 04/11/2024) 11.16 6.17% GOI (MD 15/07/2021) 3.10 5.22% GOI (MD 15/06/2025) 3.06 8.20% Oil Mkt Co GOI Bond 2024 (MD 15/09/2024) 9.23% State Developement -Gujrat 2022 (MD 25/04/2022) 9.14% State Developement -Andhra Pradesh 2022 (MD 25/04/2022) Corporate Debt 6.43% Godrej Industries Ltd. NCD MD (26/04/24) (Step Up 6.29 5.40% HDFC Ltd. NCD MD (11/08/2023) 8.89% LUC Housing Finance Ltd NCD (MD 25/04/2023) 4.98 8.50% NABARD NCD SR 19F (MD 31/01/2023) 7.38% Cholamandalam Invt And Fin Co Ltd NCD (MD 31/07/2024) 5.08% HDB Financial Services Ltd NCD (MD 28/11/2023) 5.70% Bajaj Housing Finance Ltd NCD (MD 28/11/2023) 5.70% Bajaj Housing Finance Ltd NCD (MD 20/05/2024) 1.80 8.99% Power Finance Corpn Ltd NCD (MD 10/06/2024) 1.80 8.99% Power Finance Corpn Ltd NCD (MD 10/06/2024) 1.80 8.90% HDB Financial Services Ltd NCD (MD 22/05/2023) 3.11 8.02% BPCL Ltd NCD (MD 05/12/2024) 1.80 8.85% Axis Bank NCD (MD 05/12/2024) 1.80 8.85% Axis Bank NCD (MD 05/12/2024) 1.80 8.85% Axis Bank NCD (MD 05/12/20		
(MD 19/10/2021) 1.96 7.85% Indian Hotels Co Ltd (MD 15/04/2022) S-1 1.66 8.44% Rural Electrification Corpn. Ltd. NCD (MD 04/12/2021) 0.39 6.70% IRFC NCD (MD 26/11/2021) 0.39 6.70% IRFC NCD (MD 24/11/2021) 0.39 MMI, Deposits, CBLO & Others NABARD CD (MD 08/02/2022) 7.54 Federal Bank Ltd Cd (MD 13/05/2022) 5.59 Bajaj Housing Finance Ltd CP (MD 22/02/2022). 5.44 TREP - 01 July 2021 4.27 Kotak Mahindra Investments Ltd CP (MD 20/01/2022) 3.75 Cholamandalam Invst And Finance CP (MD 14/03/2022) 3.75 Pilani Investment & Industries Corp Ltd CP (MD 17/08/2021) 2.48 (MD 17/08/2021) 2.48 6.18% GOI (MD 04/11/2024) 11.16 6.17% GOI (MD 15/07/2021) 3.10 5.22% GOI (MD 15/07/2021) 3.10 5.22% GOI (MD 15/07/2021) 3.10 5.22% GOI (MD 15/06/2025) 3.06 8.20% Oil Mkt Co GOI Bond 2024 (MD 15/09/2024) 1.00 9.23% State Developement -Gujrat 2022 (MD 30/03/2022) 9.14% State Developement -Andhra Pradesh 2022 (MD 30/03/2022) 0.38 Corporate Debt 6.43% Godrej Industries Ltd. NCD MD (26/04/24) (Step Up 6.29 5.40% HDFC Ltd. NCD MD (11/08/2023) 6.28 8.89% LIC Housing Finance Ltd NCD (MD 25/04/2023) 4.98 8.89% LIC Housing Finance Ltd NCD (MD 28/11/2023) 4.91 7.38% Cholamandalam Invt And Fin Co Ltd NCD (MD 31/07/2024) 5.08% HDB Financial Services Ltd NCD (MD 28/11/2023) 4.91 7.38% Cholamandalam Invt And Fin Co Ltd NCD (MD 31/07/2024) 5.09% Bajaj Housing Finance Ltd NCD (MD 28/11/2023) 3.49 7.38% Prower Finance Corpn Ltd NCD (MD 08/10/24) Put (08/10/1 6.40% NABARD NCD (MD 31/07/2022) 4.47 8.98% Prower Finance Corpn Ltd NCD (MD 10/06/2024) 3.13 5.01% Sundaram Finance Ltd. NCD (MD 22/05/2023) 3.11 6.40% NABARD NCD (MD 31/07/2023) 3.20 5.70% Bajaj Housing Finance Ltd. NCD (MD 22/05/2023) 3.11 6.40% NABARD NCD (MD 31/07/2023) 3.20 5.70% Bajaj Housing Finance Ltd. NCD (MD 22/05/2023) 3.11 6.60% NDGC Petro Additions Limited NCD (MD 23/02/202) 1.62 8.60% ONGC Petro Additions Limited NCD (MD 23/02/20		2.56
7.85% Indian Hotels Co Ltd (MD 15/04/2022) S-1 8.44% Rural Electrification Corpn. Ltd. NCD (MD 04/12/2021) 8.54% NHPC Ltd NCD (MD 26/11/2021) (SR S2) 6.70% IRFC NCD (MD 24/11/2021) MMI, Deposits, CBLO & Others NABARD CD (MD 08/02/2022) 7.54 Federal Bank Ltd Cd (MD 13/05/2022) 5.59 Bajaj Housing Finance Ltd CP (MD 22/02/2022). 5.44 TREP - 01 July 2021 4.27 Kotak Mahindra Investments Ltd CP (MD 20/01/2022) 3.75 Pilani Investment & Industries Corp Ltd CP (MD 14/03/2022) 3.75 Pilani Investment & Industries Corp Ltd CP (MD 17/08/2021) Cash & Cash Equivalent 1.91 Assure Fund Government Securities 1.91 4.27 6.18% GOI (MD 15/06/2025) 3.06 8.20% 0il Mkt Co GOI Bond 2024 (MD 15/09/2024) 1.00 9.23% State Developement -Gujrat 2022 (MD 30/03/2022) 9.14% State Developement -Andhra Pradesh 2022 (MD 25/04/2022) Corporate Debt 6.43% Godrej Industries Ltd. NCD MD (26/04/24) (Step Up 6.29 5.40% HDFC Ltd. NCD MD (11/08/2023) 8.89% LIC Housing Finance Ltd NCD (MD 25/04/2023) 4.98 8.50% NABARD NCD SR 19F (MD 31/01/2023) 4.91 7.38% Cholamandalam Invt And Fin Co Ltd NCD (MD 31/07/2024) 5.08% HDB Financial Services Ltd NCD (MD 28/11/2023) 4.87 8.89% DBharti Telecom Limited MD(17/02/2022) 4.47 8.98% Power Finance Corpn Ltd NCD (MD 08/10/24) Put (08/10/1 6.40% NABARD NCD (MD 31/07/2023) 3.20 5.70% Bajaj Housing Finance Ltd NCD (MD 28/04/2023) 3.20 5.70% Bajaj Housing Finance Ltd NCD (MD 28/04/2023) 3.20 5.70% Bajaj Housing Finance Ltd NCD (MD 20/05/2024) 3.13 8.02% BPCL Ltd NCD (MD 31/07/2023) 3.20 5.70% Bajaj Housing Finance Ltd NCD (MD 22/05/2023) 3.20 5.70% Bajaj Housing Finance Ltd NCD (MD 22/05/2023) 3.11 8.02% BPCL Ltd NCD SR-T STRRP E (MD 14/07/2023) 5.01% Sundaram Finance Ltd NCD (MD 22/05/2023) 3.11 8.02% BPCL Ltd NCD SR-T STRRP E (MD 14/07/2023) 5.06% NGC Petro Additions Limited NCD (MD 11/03/2022) 8.30% GALL (India) Ltd. NCD O15-Series-1(A) (MD 23/02/20) 7.50% Tata Motors Ltd NCD (MD 22/06/2022)	•	1.96
04/12/2021) 8.54% NHPC Ltd NCD (MD 26/11/2021) (SR S2) 6.70% IRFC NCD (MD 24/11/2021) MMI, Deposits, CBLO & Others NABARD CD (MD 08/02/2022) 7.54 Federal Bank Ltd Cd (MD 13/05/2022) 5.59 Bajaj Housing Finance Ltd CP (MD 22/02/2022). 5.44 TREP - 01 July 2021 4.27 Kotak Mahindra Investments Ltd CP (MD 20/01/2022) 3.75 Cholamandalam Invst And Finance CP (MD 14/03/2022) 7.59 Pilani Investment & Industries Corp Ltd CP (MD 14/03/2024) 2.48 Cash & Cash Equivalent 1.91 Assure Fund Government Securities 19.30 6.18% GOI (MD 04/11/2024) 11.16 6.17% GOI (MD 15/07/2021) 3.10 5.22% GOI (MD 15/06/2025) 3.06 8.20% Oil Mkt Co GOI Bond 2024 (MD 15/09/2024) 9.23% State Developement -Gujrat 2022 (MD 30/03/2022) 9.14% State Developement -Andhra Pradesh 2022 (MD 25/04/2022) 0.38 Corporate Debt 6.43% Godrej Industries Ltd. NCD MD (26/04/24) (Step Up 6.29 5.40% HDFC Ltd. NCD MD (11/08/2023) 8.89% LIC Housing Finance Ltd NCD (MD 25/04/2023) 8.89% LIC Housing Finance Ltd NCD (MD 25/04/2023) 9.38% Cholamandalam Invt And Fin Co Ltd NCD (MD 31/07/2024) 5.08% HDB Financial Services Ltd NCD (MD 28/11/2023) 5.08% BJ HDB Financial Services Ltd NCD (MD 28/11/2023) 5.08% BJ HDB Financial Services Ltd NCD (MD 08/10/24) Put (08/10/1 6.40% NABARD NCD (MD 31/07/2023) 3.20 5.70% Bajaj Housing Finance Ltd NCD (MD 08/10/24) Put (08/10/1 6.40% NABARD NCD (MD 31/07/2023) 3.20 5.70% Bajaj Housing Finance Ltd NCD (MD 10/06/2024) 3.13 8.02% BPCL Ltd NCD (MD 31/07/2023) 3.20 5.70% Bajaj Housing Finance Ltd NCD (MD 10/06/2024) 3.13 8.02% BPCL Ltd NCD (MD 31/07/2023) 3.20 5.70% Rajaj Housing Finance Ltd NCD (MD 11/08/2023) 8.85% Axis Bank NCD (MD 31/07/2023) 8.85% Axis Bank NCD (MD 05/12/2024) 8.80% ONGC Petro Additions Limited NCD (MD 23/02/20) 7.50% Tata Motors Ltd NCD (MD 22/06/2022) 7.50% Tata Motors Ltd NCD (MD 22/06/2022) 7.50% Tata Motors Ltd NCD (MD 22/06/2022) 9.10% Fullerton India Credit Co.Ltd.NCD(15/12/2021)		1.66
8.54% NHPC Ltd NCD (MD 26/11/2021) (SR S2) 0.39 6.70% IRFC NCD (MD 24/11/2021) 0.39 MMI, Deposits, CBLO & Others MABARD CD (MD 08/02/2022) 7.54 Federal Bank Ltd Cd (MD 13/05/2022) 5.59 Bajaj Housing Finance Ltd CP (MD 22/02/2022). 5.44 TREP - 01 July 2021 4.27 Kotak Mahindra Investments Ltd CP (MD 20/01/2022) 3.75 Cholamandalam Invst And Finance CP (MD 14/03/2022) 3.75 Pilani Investment & Industries Corp Ltd CP (MD 14/03/2022) 3.75 Pilani Investment & Industries Corp Ltd CP (MD 17/08/2021) 2.48 Cash & Cash Equivalent 1.91 Assure Fund Government Securities 1.91 6.18% GOI (MD 04/11/2024) 11.16 6.17% GOI (MD 15/07/2021) 3.10 5.22% GOI (MD 15/06/2025) 3.06 8.20% Oil Mkt Co GOI Bond 2024 (MD 15/09/2024) 1.00 9.23% State Developement -Gujrat 2022 (MD 30/03/2022) 9.14% State Developement -Andhra Pradesh 2022 (MD 25/04/2022) 0.38 Corporate Debt 6.43% Godrej Industries Ltd. NCD MD (26/04/24) (Step Up 6.29 5.40% HDFC Ltd. NCD MD (11/08/2023) 6.28 8.89% LIC Housing Finance Ltd NCD (MD 25/04/2023) 4.98 8.50% NABARD NCD SR 19F (MD 31/07/2023) 4.91 7.38% Cholamandalam Invt And Fin Co Ltd NCD (MD 31/07/2024) 5.08% HDB Financial Services Ltd NCD (MD 28/11/2023) 4.63 8.90 Bharti Telecom Limited MD(17/02/2022) 4.47 8.98% Power Finance Corpn Ltd NCD (MD 28/11/2023) 3.20 5.70% Bajaj Housing Finance Ltd NCD (MD 28/11/2023) 3.20 5.70% Bajaj Housing Finance Ltd NCD (MD 08/10/24) Put (08/10/1 5.40% NABARD NCD (MD 31/07/2023) 3.21 5.01% Sundaram Finance Ltd NCD (MD 10/06/2024) 3.13 5.01% Sundaram Finance Ltd NCD (MD 10/06/2024) 3.13 5.01% Sundaram Finance Ltd NCD (MD 10/06/2024) 3.13 5.01% Sundaram Finance Ltd NCD (MD 28/05/2023) 3.11 8.02% BPCL Ltd NCD (MD 57/12/2024) 1.62 8.50% NABARD NCD (MD 31/07/2023) 1.66 9.30% Steel Authority Of India (MD 25/05/2022) 1.62 8.30% GALL (India) Ltd. NCD 2015-Series-1(A) (MD 23/02/202) 1.59 9.10% Fullerton India Credit Co.Ltd.NCD(15/12/2021) 1.59 9.10% Fullerton India Credit Co.Ltd.NCD(15/12/2021) 1.59	· · · · · · · · · · · · · · · · · · ·	N 39
MMI, Deposits, CBLO & Others 34.74		
MMI, Deposits, CBLO & Others NABARD CD (MD 08/02/2022) 7.54 Federal Bank Ltd Cd (MD 13/05/2022) 5.59 Bajaj Housing Finance Ltd CP (MD 22/02/2022). 5.44 TREP - 01 July 2021 4.27 Kotak Mahindra Investments Ltd CP (MD 20/01/2022) 3.75 Cholamandalam Invst And Finance CP (MD 14/03/2022) 3.75 Pilani Investment & Industries Corp Ltd CP (MD 17/08/2021) 2.48 Cash & Cash Equivalent 1.91 Assure Fund Assure Fund Government Securities 19.30 6.18% GOI (MD 04/11/2024) 11.16 6.17% GOI (MD 15/07/2021) 3.10 5.22% GOI (MD 15/06/2025) 3.06 8.20% Oil Mkt Co GOI Bond 2024 (MD 15/09/2024) 1.00 9.23% State Developement -Gujrat 2022 (MD 30/03/2022) 0.60 9.14% State Developement -Andhra Pradesh 2022 (MD 25/04/2022) 0.38 Corporate Debt 66.46 6.43% Godrej Industries Ltd. NCD MD (26/04/24) (Step Up 6.29 5.40% HDFC Ltd. NCD MD (11/08/2023) 4.98 8.59% NABARD NCD SR 19F (MD 31/07/2023) 4.91 <td></td> <td></td>		
NABARD CD (MD 08/02/2022) 7.54		
Federal Bank Ltd Cd (MD 13/05/2022) 5.59		ı
Bajaj Housing Finance Ltd CP (MD 22/02/2022). 5.44 TREP - 01 July 2021	· · · · · · · · · · · · · · · · · · ·	
TREP - 01 July 2021	<u> </u>	
Rotak Mahindra Investments Ltd CP (MD 20/01/2022) 3.77		
Cholamandalam Invst And Finance CP (MD 14/03/2022) 3.75 Pilani Investment & Industries Corp Ltd CP (MD 17/08/2021) 2.48 Cash & Cash Equivalent 1.91 Assure Fund Government Securities 19.30 6.18% GOI (MD 04/11/2024) 11.16 6.17% GOI (MD 15/07/2021) 3.10 5.22% GOI (MD 15/06/2025) 3.06 8.20% Oil Mkt Co GOI Bond 2024 (MD 15/09/2024) 1.00 9.23% State Developement -Gujrat 2022 (MD 30/03/2022) 9.14% State Developement -Gujrat 2022 (MD 30/03/2022) 9.14% State Developement -Andhra Pradesh 2022 (MD 25/04/2022) 6.43% Godrej Industries Ltd. NCD MD (26/04/24) (Step Up 6.29 5.40% HDFC Ltd. NCD MD (11/08/2023) 6.28 8.59% NABARD NCD SR 19F (MD 31/01/2023) 4.91 7.38% Cholamandalam Invt And Fin Co Ltd NCD (MD 31/07/2024) 5.08% HDB Financial Services Ltd NCD (MD 28/11/2023) SR-160 8.90 Bharti Telecom Limited MD(17/02/2022) 4.47 8.98% Power Finance Corpn Ltd NCD (MD 08/10/24) Put (08/10/1 6.40% NABARD NCD (MD 31/07/2023) 3.20 5.70% Bajaj Housing Finance Ltd NCD (MD 10/06/2024) 3.13 6.40% NABARD NCD (MD 31/07/2023) 3.20 5.70% Bajaj Housing Finance Ltd NCD (MD 10/06/2024) 3.13 8.02% BPCL Ltd NCD (MD 11/03/2024) 1.62 8.85% Axis Bank NCD (MD 05/12/2024) 1.72 8.50% NHPC Ltd NCD (MD 10/06/2024) 3.13 8.02% BPCL Ltd NCD (MD 11/03/2024) 1.62 8.05% Steel Authority Of India (MD 25/05/2022) 1.62 8.05% ONGC Petro Additions Limited NCD (MD 11/03/2022) 1.62 8.05% ONGC Petro Additions Limited NCD (MD 11/03/2022) 1.62 8.05% ONGC Petro Additions Limited NCD (MD 23/02/202) 1.59 9.10% Fullerton India Credit Co.Ltd.NCD(15/12/2021) 1.59 9.10% Fullerton India Credit Co.Ltd		
Pilani Investment & Industries Corp Ltd CP		
Cash & Cash Equivalent 1.91		
Corporate Debt Corp		2.40
Government Securities 19.30		
6.18% GOI (MD 04/11/2024) 11.16 6.17% GOI (MD 15/07/2021) 3.10 5.22% GOI (MD 15/06/2025) 3.06 8.20% Oil Mkt Co GOI Bond 2024 (MD 15/09/2024) 1.00 9.23% State Developement - Gujrat 2022 (MD 30/03/2022) 9.14% State Developement - Andhra Pradesh 2022 (MD 25/04/2022) 0.38 **Corporate Debt** 6.43% Godrej Industries Ltd. NCD MD (26/04/24) (Step Up 6.29 5.40% HDFC Ltd. NCD MD (11/08/2023) 6.28 8.99% LIC Housing Finance Ltd NCD (MD 25/04/2023) 4.98 9.59% NABARD NCD SR 19F (MD 31/01/2023) 4.91 7.38% Cholamandalam Invt And Fin Co Ltd NCD (MD 31/07/2024) 5.08% HDB Financial Services Ltd NCD (MD 28/11/2023) 4.63 8.90 Bharti Telecom Limited MD(17/02/2022) 4.47 8.98% Power Finance Corpn Ltd NCD (MD 08/10/24) Put (08/10/1) 3.43 6.40% NABARD NCD (MD 31/07/2023) 3.20 5.70% Bajaj Housing Finance Ltd NCD (MD 10/06/2024) 3.13 5.01% Sundaram Finance Ltd. NCD (MD 10/06/2024) 3.13 8.02% BPCL Ltd NCD (MD 11/03/2024) 1.82 8.85% Axis Bank NCD (MD 05/12/2024) 1.72 8.50% NHPC Ltd NCD (MD 10/03/2024) 1.62 8.60% ONGC Petro Additions Limited NCD (MD 11/03/2023) 1.60 8.60% ONGC Petro Additions Limited NCD (MD 11/03/2022) 1.62 8.60% ONGC Petro Additions Limited NCD (MD 23/02/20) 1.59 9.10% Fullerton India Credit Co.Ltd.NCD(15/12/2021) 1.59 9.10% Fullerton India Credit Co.Ltd.NCD(15/12/2021) 1.59	Lasn & Lash Equivalent	1.91
6.18% GOI (MD 04/11/2024) 11.16 6.17% GOI (MD 15/07/2021) 3.10 5.22% GOI (MD 15/06/2025) 3.06 8.20% Oil Mkt Co GOI Bond 2024 (MD 15/09/2024) 1.00 9.23% State Developement - Gujrat 2022 (MD 30/03/2022) 9.14% State Developement - Andhra Pradesh 2022 (MD 25/04/2022) 0.38 **Corporate Debt** 6.43% Godrej Industries Ltd. NCD MD (26/04/24) (Step Up 6.29 5.40% HDFC Ltd. NCD MD (11/08/2023) 6.28 8.99% LIC Housing Finance Ltd NCD (MD 25/04/2023) 4.98 9.59% NABARD NCD SR 19F (MD 31/01/2023) 4.91 7.38% Cholamandalam Invt And Fin Co Ltd NCD (MD 31/07/2024) 5.08% HDB Financial Services Ltd NCD (MD 28/11/2023) 4.63 8.90 Bharti Telecom Limited MD(17/02/2022) 4.47 8.98% Power Finance Corpn Ltd NCD (MD 08/10/24) Put (08/10/1) 3.43 6.40% NABARD NCD (MD 31/07/2023) 3.20 5.70% Bajaj Housing Finance Ltd NCD (MD 10/06/2024) 3.13 5.01% Sundaram Finance Ltd. NCD (MD 10/06/2024) 3.13 8.02% BPCL Ltd NCD (MD 11/03/2024) 1.82 8.85% Axis Bank NCD (MD 05/12/2024) 1.72 8.50% NHPC Ltd NCD (MD 10/03/2024) 1.62 8.60% ONGC Petro Additions Limited NCD (MD 11/03/2023) 1.60 8.60% ONGC Petro Additions Limited NCD (MD 11/03/2022) 1.62 8.60% ONGC Petro Additions Limited NCD (MD 23/02/20) 1.59 9.10% Fullerton India Credit Co.Ltd.NCD(15/12/2021) 1.59 9.10% Fullerton India Credit Co.Ltd.NCD(15/12/2021) 1.59		1.91
6.17% GOI (MD 15/07/2021) 5.22% GOI (MD 15/06/2025) 3.06 8.20% Oil Mkt Co GOI Bond 2024 (MD 15/09/2024) 9.23% State Developement - Gujrat 2022 (MD 30/03/2022) 9.14% State Developement - Andhra Pradesh 2022 (MD 25/04/2022) Corporate Debt 6.43% Godrej Industries Ltd. NCD MD (26/04/24) (Step Up 5.40% HDFC Ltd. NCD MD (11/08/2023) 8.89% LIC Housing Finance Ltd NCD (MD 25/04/2023) 8.99% LIC Housing Finance Ltd NCD (MD 25/04/2023) 7.38% Cholamandalam Invt And Fin Co Ltd NCD (MD 31/07/2024) 5.08% HDB Financial Services Ltd NCD (MD 28/11/2023) SR-160 8.90 Bharti Telecom Limited MD(17/02/2022) 4.47 8.98% Power Finance Corpn Ltd NCD (MD 08/10/24) Put (08/10/1 6.40% NABARD NCD (MD 31/07/2023) 5.70% Bajaj Housing Finance Ltd NCD (MD 10/06/2024) 5.01% Sundaram Finance Ltd. NCD (MD 10/06/2024) 3.13 8.02% BPCL Ltd NCD (MD 11/03/2024) 8.85% Axis Bank NCD (MD 11/03/2024) 8.85% Axis Bank NCD (MD 05/12/2024) 1.72 8.50% NHPC Ltd NCD SR TSTRRP E (MD 14/07/2023) 8.60% Steel Authority Of India (MD 25/05/2022) 8.30% Steel Authority Of India (MD 25/05/2022) 8.30% GALL (India) Ltd. NCD 2015-Series-1(A) (MD 23/02/20) 7.50% Tata Motors Ltd NCD (MD 22/06/2022) 1.59 9.10% Fullerton India Credit Co.Ltd.NCD(15/12/2021)	Assure Fund	
5.22% GOI (MD 15/06/2025) 3.06 8.20% Oil Mkt Co GOI Bond 2024 (MD 15/09/2024) 1.00 9.23% State Developement - Gujrat 2022 (MD 30/03/2022) 0.60 9.14% State Developement - Andhra Pradesh 2022 (MD 25/04/2022) 0.38 Corporate Debt 66.46 6.43% Godrej Industries Ltd. NCD MD (26/04/24) (Step Up 5.40% HDFC Ltd. NCD MD (11/08/2023) 6.28 8.89% LIC Housing Finance Ltd NCD (MD 25/04/2023) 4.98 8.50% NABARD NCD SR 19F (MD 31/01/2023) 4.91 7.38% Cholamandalam Invt And Fin Co Ltd NCD (MD 28/11/2023) 4.63 SR-160 4.63 8.90 Bharti Telecom Limited MD(17/02/2022) 4.47 8.98% Power Finance Corpn Ltd NCD (MD 08/10/24) Put (08/10/1 3.43 6.40% NABARD NCD (MD 31/07/2023) 3.20 5.70% Bajaj Housing Finance Ltd NCD (MD 10/06/2024) 3.13 5.01% Sundaram Finance Ltd. NCD (MD 22/05/2023) 3.11 8.02% BPCL Ltd NCD (MD 11/03/2024) 1.82 8.85% Axis Bank NCD (MD 05/12/2024) 1.72 8.50% NHPC Ltd NCD SR TSTRRP E (MD 14/07/2023) 1.60 9.30% Steel Authority Of India (MD 25/05/2022) 1.62 8.60% ONGC Petro Additions Limited NCD (MD 11/03/2022) 1.60 8.60% ONG	Assure Fund Government Securities	19.30
8.20% Oil Mkt Co GOI Bond 2024 (MD 15/09/2024) 1.00 9.23% State Developement -Gujrat 2022 (MD 30/03/2022) 9.14% State Developement -Andhra Pradesh 2022 (MD 25/04/2022) 0.38 Corporate Debt 66.46 6.43% Godrej Industries Ltd. NCD MD (26/04/24) (Step Up 6.29 5.40% HDFC Ltd. NCD MD (11/08/2023) 6.28 8.89% LIC Housing Finance Ltd NCD (MD 25/04/2023) 4.98 8.50% NABARD NCD SR 19F (MD 31/01/2023) 4.91 7.38% Cholamandalam Invt And Fin Co Ltd NCD (MD 31/07/2024) 5.08% HDB Financial Services Ltd NCD (MD 28/11/2023) 4.63 SR-160 8.90 Bharti Telecom Limited MD(17/02/2022) 4.47 8.98% Power Finance Corpn Ltd NCD (MD 08/10/24) Put (08/10/1) 6.40% NABARD NCD (MD 31/07/2023) 3.20 5.70% Bajaj Housing Finance Ltd NCD (MD 10/06/2024) 3.13 5.01% Sundaram Finance Ltd. NCD (MD 10/06/2024) 3.13 8.02% BPCL Ltd NCD (MD 11/03/2024) 1.82 8.85% Axis Bank NCD (MD 05/12/2024) 1.72 8.50% NHPC Ltd NCD SR TSTRRP E (MD 14/07/2023) 1.66 8.60% ONGC Petro Additions Limited NCD (MD 11/03/2022) 1.62 8.60% ONGC Petro Additions Limited NCD (MD 11/03/2022) 1.59 9.30% Steel Authority Of India (MD 25/05/2022) 1.59 9.10% Fullerton India Credit Co.Ltd.NCD(15/12/2021) 1.59	Assure Fund Government Securities 6.18% GOI (MD 04/11/2024)	19.30 11.16
9.23% State Developement -Gujrat 2022 (MD 30/03/2022) 9.14% State Developement -Andhra Pradesh 2022 (MD 25/04/2022) 8.25/04/2022) 8.64.36 Godrej Industries Ltd. NCD MD (26/04/24) (Step Up 6.29 8.49% HDFC Ltd. NCD MD (11/08/2023) 6.28 8.89% LIC Housing Finance Ltd NCD (MD 25/04/2023) 4.98 8.50% NABARD NCD SR 19F (MD 31/01/2023) 4.91 7.38% Cholamandalam Invt And Fin Co Ltd NCD (MD 31/07/2024) 4.89 8.90 Bharti Telecom Limited MD(17/02/2022) 4.47 8.98% Power Finance Corpn Ltd NCD (MD 08/11/2023) 3.49 8.98% Power Finance Corpn Ltd NCD (MD 08/10/24) Put (08/10/1 6.40% NABARD NCD (MD 31/07/2023) 3.20 5.70% Bajaj Housing Finance Ltd NCD (MD 10/06/2024) 3.13 5.01% Sundaram Finance Ltd. NCD (MD 10/06/2024) 3.13 8.02% BPCL Ltd NCD (MD 11/03/2024) 1.82 8.85% Axis Bank NCD (MD 05/12/2024) 1.72 8.50% NHPC Ltd NCD SR TSTRRP E (MD 14/07/2023) 1.66 8.60% ONGC Petro Additions Limited NCD (MD 11/03/2022) 1.62 8.60% ONGC Petro Additions Limited NCD (MD 11/03/2022) 1.59 9.10% Fullerton India Credit Co.Ltd.NCD(15/12/2021) 1.59	Assure Fund Government Securities 6.18% GOI (MD 04/11/2024) 6.17% GOI (MD 15/07/2021)	19.30 11.16 3.10
(MD 30/03/2022) 9.14% State Developement -Andhra Pradesh 2022 (MD 25/04/2022) Corporate Debt 6.43% Godrej Industries Ltd. NCD MD (26/04/24) (Step Up 5.40% HDFC Ltd. NCD MD (11/08/2023) 8.89% LIC Housing Finance Ltd NCD (MD 25/04/2023) 4.98 8.50% NABARD NCD SR 19F (MD 31/01/2023) 4.99 7.38% Cholamandalam Invt And Fin Co Ltd NCD (MD 31/07/2024) 5.08% HDB Financial Services Ltd NCD (MD 28/11/2023) 5.08% HDB Financial Services Ltd NCD (MD 28/11/2023) 8.98 Baya Power Finance Corpn Ltd NCD (MD 08/10/24) Put (08/10/1 6.40% NABARD NCD (MD 31/07/2023) 3.20 5.70% Bajaj Housing Finance Ltd NCD (MD 10/06/2024) 3.13 5.01% Sundaram Finance Ltd. NCD (MD 10/06/2024) 3.13 8.02% BPCL Ltd NCD (MD 11/03/2024) 8.85% Axis Bank NCD (MD 05/12/2024) 1.72 8.50% NHPC Ltd NCD SR 1 STRRP E (MD 14/07/2023) 1.60 9.30% Steel Authority Of India (MD 25/05/2022) 1.62 8.60% ONGC Petro Additions Limited NCD (MD 11/03/2022) 8.30% GALL (India) Ltd. NCD 2015-Series-1(A) (MD 23/02/20) 7.50% Tata Motors Ltd NCD (MD 22/06/2022) 1.59 9.10% Fullerton India Credit Co.Ltd.NCD(15/12/2021)	Assure Fund Government Securities 6.18% GOI (MD 04/11/2024) 6.17% GOI (MD 15/07/2021)	19.30 11.16 3.10
MD 30/03/2022 9.14% State Developement - Andhra Pradesh 2022 (MD 25/04/2022) 0.38 (MD 25/04/2023) 0.28 (MD 31/07/2023) 0.28 (MD 31/07/2023) 0.28 (MD 31/07/2024) 0.38 (MD 31/07/2023) 0.39 (MD 31/07/2022) 0.30 (MD 31/07/2023) 0.30 (M	Assure Fund Government Securities 6.18% GOI (MD 04/11/2024) 6.17% GOI (MD 15/07/2021) 5.22% GOI (MD 15/06/2025)	19.30 11.16 3.10 3.06
Corporate Debt 66.46	Assure Fund Government Securities 6.18% GOI (MD 04/11/2024) 6.17% GOI (MD 15/07/2021) 5.22% GOI (MD 15/06/2025) 8.20% Oil Mkt Co GOI Bond 2024 (MD 15/09/2024)	19.30 11.16 3.10 3.06 1.00
Corporate Debt 66.46 6.43% Godrej Industries Ltd. NCD MD (26/04/24) (Step Up 6.29 5.40% HDFC Ltd. NCD MD (11/08/2023) 6.28 8.89% LIC Housing Finance Ltd NCD (MD 25/04/2023) 4.98 8.50% NABARD NCD SR 19F (MD 31/01/2023) 4.91 7.38% Cholamandalam Invt And Fin Co Ltd NCD (MD 31/07/2024) 4.89 5.08% HDB Financial Services Ltd NCD (MD 28/11/2023) 4.63 SR-160 8.90 Bharti Telecom Limited MD(17/02/2022) 4.47 8.98% Power Finance Corpn Ltd NCD (MD 08/10/24) Put (08/10/1 3.43 6.40% NABARD NCD (MD 31/07/2023) 3.20 5.70% Bajaj Housing Finance Ltd. NCD (MD 10/06/2024) 3.13 5.01% Sundaram Finance Ltd. NCD (MD 22/05/2023) 3.11 8.02% BPCL Ltd NCD (MD 11/03/2024) 1.82 8.50% NHPC Ltd NCD SR-T STRRP E (MD 14/07/2023) 1.66 9.30% Steel Authority Of India (MD 25/05/2022) 1.60 8.60% ONGC Petro Additions Limited NCD (MD 11/03/2022) 1.60 8.60% ONGC Petro Additions Limited NCD (MD 23/02/20) 1.59 7.50% Tata Motors Ltd NCD (MD 22/06/2022) 1.59 9.10% Fullerton India Credit Co.Ltd.NCD(15/12/2021) 1.59	Assure Fund Government Securities 6.18% GOI (MD 04/11/2024) 6.17% GOI (MD 15/07/2021) 5.22% GOI (MD 15/06/2025) 8.20% Oil Mkt Co GOI Bond 2024 (MD 15/09/2024) 9.23% State Developement -Gujrat 2022 (MD 30/03/2022)	19.30 11.16 3.10 3.06 1.00
6.43% Godrej Industries Ltd. NCD MD (26/04/24) (Step Up 6.29 5.40% HDFC Ltd. NCD MD (11/08/2023) 6.28 8.89% LIC Housing Finance Ltd NCD (MD 25/04/2023) 4.98 8.50% NABARD NCD SR 19F (MD 31/01/2023) 4.91 7.38% Cholamandalam Invt And Fin Co Ltd NCD (MD 31/07/2024) 4.89 5.08% HDB Financial Services Ltd NCD (MD 28/11/2023) 4.63 SR-160 8.90 Bharti Telecom Limited MD(17/02/2022) 4.47 8.98% Power Finance Corpn Ltd NCD (MD 08/10/24) Put (08/10/1 3.43 5.70% Bajaj Housing Finance Ltd NCD (MD 10/06/2024) 3.20 5.00% Sundaram Finance Ltd. NCD (MD 22/05/2023) 3.11 8.02% BPCL Ltd NCD (MD 11/03/2024) 1.82 8.85% Axis Bank NCD (MD 05/12/2024) 1.82 8.50% NHPC Ltd NCD SR-T STRRP E (MD 14/07/2023) 1.66 9.30% Steel Authority Of India (MD 25/05/2022) 1.62 8.60% ONGC Petro Additions Limited NCD (MD 11/03/2022) 1.60 (MD 11/03/2022) 1.60 8.30% GAlL (India) Ltd. NCD 2015-Series-1(A) (MD 23/02/20) 1.59 7.50% Tata Motors Ltd NCD (MD 22/06/2022) 1.59 9.10% Fullerton India Credit Co.Ltd.NCD(15/12/2021) 1.59	Assure Fund Government Securities 6.18% GOI (MD 04/11/2024) 6.17% GOI (MD 15/07/2021) 5.22% GOI (MD 15/06/2025) 8.20% Oil Mkt Co GOI Bond 2024 (MD 15/09/2024) 9.23% State Developement - Gujrat 2022 (MD 30/03/2022) 9.14% State Developement - Andhra Pradesh 2022	19.30 11.16 3.10 3.06 1.00 0.60
5.40% HDFC Ltd. NCD MD (11/08/2023) 6.28 8.89% LIC Housing Finance Ltd NCD (MD 25/04/2023) 4.98 8.50% NABARD NCD SR 19F (MD 31/01/2023) 4.91 7.38% Cholamandalam Invt And Fin Co Ltd NCD (MD 31/07/2024) 4.89 5.08% HDB Financial Services Ltd NCD (MD 28/11/2023) 4.63 SR-160 3.43 8.90 Bharti Telecom Limited MD(17/02/2022) 4.47 8.98% Power Finance Corpn Ltd NCD (MD 08/10/24) Put (08/10/1 3.43 5.70% Bajaj Housing Finance Ltd NCD (MD 10/06/2024) 3.13 5.01% Sundaram Finance Ltd. NCD (MD 10/06/2024) 3.11 8.02% BPCL Ltd NCD (MD 11/03/2024) 1.82 8.85% Axis Bank NCD (MD 05/12/2024) 1.72 8.50% NHPC Ltd NCD SR-T STRRP E (MD 14/07/2023) 1.66 9.30% Steel Authority Of India (MD 25/05/2022) 1.62 8.60% ONGC Petro Additions Limited NCD 1.60 (MD 11/03/2022) 1.60 8.30% GAlL (India) Ltd. NCD 2015-Series-1(A) (MD 23/02/20) 1.59 7.50% Tata Motors Ltd NCD (MD 22/06/2022) 1.59 9.10% Fullerton India Credit Co.Ltd.NCD(15/12/2021) 1.59	Assure Fund Government Securities 6.18% GOI (MD 04/11/2024) 6.17% GOI (MD 15/07/2021) 5.22% GOI (MD 15/06/2025) 8.20% Oil Mkt Co GOI Bond 2024 (MD 15/09/2024) 9.23% State Developement -Gujrat 2022 (MD 30/03/2022) 9.14% State Developement -Andhra Pradesh 2022 (MD 25/04/2022)	19.30 11.16 3.10 3.06 1.00 0.60 0.38
8.89% LIC Housing Finance Ltd NCD (MD 25/04/2023) 4.98 8.50% NABARD NCD SR 19F (MD 31/01/2023) 4.91 7.38% Cholamandalam Invt And Fin Co Ltd NCD (MD 31/07/2024) 4.89 (MD 31/07/2024) 4.63 SR-160 8.90 Bharti Telecom Limited MD(17/02/2022) 4.47 8.98% Power Finance Corpn Ltd NCD (MD 08/10/24) Put (08/10/1 6.40% NABARD NCD (MD 31/07/2023) 3.20 5.70% Bajaj Housing Finance Ltd NCD (MD 10/06/2024) 3.13 5.01% Sundaram Finance Ltd. NCD (MD 22/05/2023) 3.11 8.02% BPCL Ltd NCD (MD 11/03/2024) 1.82 8.85% Axis Bank NCD (MD 05/12/2024) 1.72 8.50% NHPC Ltd NCD SR-T STRRP E (MD 14/07/2023) 1.66 9.30% Steel Authority Of India (MD 25/05/2022) 1.62 8.60% ONGC Petro Additions Limited NCD (MD 11/03/2022) 8.30% GAIL (India) Ltd. NCD 2015-Series-1(A) (MD 23/02/20) 7.50% Tata Motors Ltd NCD (MD 22/06/2022) 1.59 9.10% Fullerton India Credit Co.Ltd.NCD(15/12/2021) 1.59	Assure Fund Government Securities 6.18% GOI (MD 04/11/2024) 6.17% GOI (MD 15/07/2021) 5.22% GOI (MD 15/06/2025) 8.20% Oil Mkt Co GOI Bond 2024 (MD 15/09/2024) 9.23% State Developement -Gujrat 2022 (MD 30/03/2022) 9.14% State Developement -Andhra Pradesh 2022 (MD 25/04/2022) Corporate Debt	19.30 11.16 3.10 3.06 1.00 0.60 0.38
8.50% NABARD NCD SR 19F (MD 31/01/2023) 4.91 7.38% Cholamandalam Invt And Fin Co Ltd NCD (MD 31/07/2024) 4.89 (MD 31/07/2024) 4.63 SR-160 4.63 8.90 Bharti Telecom Limited MD(17/02/2022) 4.47 8.98% Power Finance Corpn Ltd NCD (MD 08/10/24) Put (08/10/1 6.40% NABARD NCD (MD 31/07/2023) 3.20 5.70% Bajaj Housing Finance Ltd NCD (MD 10/06/2024) 3.13 5.01% Sundaram Finance Ltd. NCD (MD 22/05/2023) 3.11 8.02% BPCL Ltd NCD (MD 11/03/2024) 1.82 8.85% Axis Bank NCD (MD 05/12/2024) 1.72 8.50% NHPC Ltd NCD SR-T STRR PE (MD 14/07/2023) 1.66 9.30% Steel Authority Of India (MD 25/05/2022) 1.62 8.60% ONGC Petro Additions Limited NCD (MD 11/03/2022) 8.30% GAIL (India) Ltd. NCD 2015-Series-1(A) (MD 23/02/20) 7.50% Tata Motors Ltd NCD (MD 22/06/2022) 1.59 9.10% Fullerton India Credit Co.Ltd.NCD(15/12/2021) 1.59	Assure Fund Government Securities 6.18% GOI (MD 04/11/2024) 6.17% GOI (MD 15/07/2021) 5.22% GOI (MD 15/06/2025) 8.20% Oil Mkt Co GOI Bond 2024 (MD 15/09/2024) 9.23% State Developement -Gujrat 2022 (MD 30/03/2022) 9.14% State Developement -Andhra Pradesh 2022 (MD 25/04/2022) Corporate Debt 6.43% Godrej Industries Ltd. NCD MD (26/04/24) (Step Up	19.30 11.16 3.10 3.06 1.00 0.60 0.38 66.46 6.29
7.38% Cholamandalam Invt Änd Fin Co Ltd NCD (MD 31/07/2024) 5.08% HDB Financial Services Ltd NCD (MD 28/11/2023) SR-160 8.90 Bharti Telecom Limited MD(17/02/2022) 4.47 8.98% Power Finance Corpn Ltd NCD (MD 08/10/24) Put (08/10/1 6.40% NABARD NCD (MD 31/07/2023) 5.70% Bajaj Housing Finance Ltd NCD (MD 10/06/2024) 3.13 5.01% Sundaram Finance Ltd. NCD (MD 22/05/2023) 3.11 8.02% BPCL Ltd NCD (MD 11/03/2024) 1.82 8.85% Axis Bank NCD (MD 05/12/2024) 1.72 8.50% NHPC Ltd NCD SR-T STRRP E (MD 14/07/2023) 1.66 8.60% ONGC Petro Additions Limited NCD (MD 11/03/2022) 8.30% GALL (India) Ltd. NCD 2015-Series-1(A) (MD 23/02/20) 7.50% Tata Motors Ltd NCD (MD 22/06/2022) 1.59 9.10% Fullerton India Credit Co.Ltd.NCD(15/12/2021)	Assure Fund Government Securities 6.18% GOI (MD 04/11/2024) 6.17% GOI (MD 15/07/2021) 5.22% GOI (MD 15/06/2025) 8.20% Oil Mkt Co GOI Bond 2024 (MD 15/09/2024) 9.23% State Developement -Gujrat 2022 (MD 30/03/2022) 9.14% State Developement -Andhra Pradesh 2022 (MD 25/04/2022) Corporate Debt 6.43% Godrej Industries Ltd. NCD MD (26/04/24) (Step Up 5.40% HDFC Ltd. NCD MD (11/08/2023)	19.30 11.16 3.10 3.06 1.00 0.60 0.38 66.46 6.29 6.28
(MD 31/07/2024) 5.08% HDB Financial Services Ltd NCD (MD 28/11/2023) \$R-160 8.90 Bharti Telecom Limited MD(17/02/2022) 4.47 8.98% Power Finance Corpn Ltd NCD (MD 08/10/24) Put (08/10/1 5.70% Bajaj Housing Finance Ltd NCD (MD 10/06/2024) 5.70% Bajaj Housing Finance Ltd NCD (MD 10/06/2024) 5.01% Sundaram Finance Ltd. NCD (MD 22/05/2023) 8.11 8.02% BPCL Ltd NCD (MD 11/03/2024) 1.82 8.85% Axis Bank NCD (MD 05/12/2024) 1.72 8.50% NHPC Ltd NCD SRT STRRP E (MD 14/07/2023) 1.60 9.30% Steel Authority Of India (MD 25/05/2022) 8.60% ONGC Petro Additions Limited NCD (MD 11/03/2022) 8.30% GAIL (India) Ltd. NCD 2015-Series-1(A) (MD 23/02/20) 7.50% Tata Motors Ltd NCD (MD 22/06/2022) 9.10% Fullerton India Credit Co.Ltd.NCD(15/12/2021)	Assure Fund Government Securities 6.18% GOI (MD 04/11/2024) 6.17% GOI (MD 15/07/2021) 5.22% GOI (MD 15/06/2025) 8.20% Oil Mkt Co GOI Bond 2024 (MD 15/09/2024) 9.23% State Developement -Gujrat 2022 (MD 30/03/2022) 9.14% State Developement -Andhra Pradesh 2022 (MD 25/04/2022) Corporate Debt 6.43% Godrej Industries Ltd. NCD MD (26/04/24) (Step Up 5.40% HDFC Ltd. NCD MD (11/08/2023) 8.89% LIC Housing Finance Ltd NCD (MD 25/04/2023)	19.30 11.16 3.10 3.06 1.00 0.60 0.38 66.46 6.29 6.28 4.98
SR-160 4.63 8.90 Bharti Telecom Limited MD(17/02/2022) 4.47 8.98% Power Finance Corpn Ltd NCD (MD 08/10/24) Put (08/10/1 3.43 6.40% NABARD NCD (MD 31/07/2023) 3.20 5.70% Bajaj Housing Finance Ltd NCD (MD 10/06/2024) 3.13 5.01% Sundaram Finance Ltd. NCD (MD 22/05/2023) 3.11 8.02% BPCL Ltd NCD (MD 11/03/2024) 1.82 8.85% Axis Bank NCD (MD 05/12/2024) 1.72 8.50% NHPC Ltd NCD SR-T STRRP E (MD 14/07/2023) 1.62 9.30% Steel Authority Of India (MD 25/05/2022) 1.62 8.60% ONGC Petro Additions Limited NCD (MD 11/03/2022) 1.60 8.30% GALL (India) Ltd. NCD 2015-Series-1(A) (MD 23/02/20) 1.59 7.50% Tata Motors Ltd NCD (MD 22/06/2022) 1.59 9.10% Fullerton India Credit Co.Ltd.NCD(15/12/2021) 1.59	Assure Fund Government Securities 6.18% GOI (MD 04/11/2024) 6.17% GOI (MD 15/07/2021) 5.22% GOI (MD 15/06/2025) 8.20% Oil Mkt Co GOI Bond 2024 (MD 15/09/2024) 9.23% State Developement -Gujrat 2022 (MD 30/03/2022) 9.14% State Developement -Andhra Pradesh 2022 (MD 25/04/2022) Corporate Debt 6.43% Godrej Industries Ltd. NCD MD (26/04/24) (Step Up 5.40% HDFC Ltd. NCD MD (11/08/2023) 8.89% LIC Housing Finance Ltd NCD (MD 25/04/2023) 8.50% NABARD NCD SR 19F (MD 31/01/2023)	19.30 11.16 3.10 3.06 1.00 0.60 0.38 66.46 6.29 6.28 4.98 4.91
8.90 Bharti Telecom Limited MD(17/02/2022) 4.47 8.98% Power Finance Corpn Ltd NCD (MD 08/10/24) Put (08/10/1 3.43 6.40% NABARD NCD (MD 31/07/2023) 3.20 5.70% Bajaj Housing Finance Ltd NCD (MD 10/06/2024) 3.13 5.01% Sundaram Finance Ltd. NCD (MD 22/05/2023) 3.11 8.02% BPCL Ltd NCD (MD 11/03/2024) 1.82 8.85% Axis Bank NCD (MD 05/12/2024) 1.72 8.50% NHPC Ltd NCD SRT STRRP E (MD 14/07/2023) 1.62 8.60% ONGC Petro Additions Limited NCD (MD 11/03/2022) 1.62 8.60% ONGC Petro Additions Limited NCD (MD 11/03/2022) 1.60 (MD 11/03/2022) 8.30% GAIL (India) Ltd. NCD 2015-Series-1(A) (MD 23/02/20) 1.59 7.50% Tata Motors Ltd NCD (MD 22/06/2022) 1.59 9.10% Fullerton India Credit Co.Ltd.NCD(15/12/2021) 1.59	Assure Fund Government Securities 6.18% GOI (MD 04/11/2024) 6.17% GOI (MD 15/07/2021) 5.22% GOI (MD 15/06/2025) 8.20% Oil Mkt Co GOI Bond 2024 (MD 15/09/2024) 9.23% State Developement -Gujrat 2022 (MD 30/03/2022) 9.14% State Developement -Andhra Pradesh 2022 (MD 25/04/2022) Corporate Debt 6.43% Godrej Industries Ltd. NCD MD (26/04/24) (Step Up 5.40% HDFC Ltd. NCD MD (11/08/2023) 8.89% LIC Housing Finance Ltd NCD (MD 25/04/2023) 8.50% NABARD NCD SR 19F (MD 31/01/2023) 7.38% Cholamandalam Invt And Fin Co Ltd NCD (MD 31/07/2024)	19.30 11.16 3.10 3.06 1.00 0.60 0.38 66.46 6.29 6.28 4.98 4.91
8.98% Power Finance Corpn Ltd NCD (MD 08/10/24) Put (08/10/1 3.43 (08/10/1 5.40% NABARD NCD (MD 31/07/2023) 3.20 5.70% Bajaj Housing Finance Ltd NCD (MD 10/06/2024) 3.13 5.01% Sundaram Finance Ltd. NCD (MD 22/05/2023) 3.11 8.02% BPCL Ltd NCD (MD 11/03/2024) 1.82 8.85% Axis Bank NCD (MD 05/12/2024) 1.72 8.50% NHPC Ltd NCD SR-T STRPP E (MD 14/07/2023) 1.66 9.30% Steel Authority Of India (MD 25/05/2022) 1.62 8.60% ONGC Petro Additions Limited NCD (MD 11/03/2022) 8.30% GAIL (India) Ltd. NCD 2015-Series-1(A) (MD 23/02/20) 7.50% Tata Motors Ltd NCD (MD 22/06/2022) 1.59 9.10% Fullerton India Credit Co.Ltd.NCD(15/12/2021) 1.59	Assure Fund Government Securities 6.18% GOI (MD 04/11/2024) 6.17% GOI (MD 15/07/2021) 5.22% GOI (MD 15/06/2025) 8.20% Oil Mkt Co GOI Bond 2024 (MD 15/09/2024) 9.23% State Developement -Gujrat 2022 (MD 30/03/2022) 9.14% State Developement -Andhra Pradesh 2022 (MD 25/04/2022) Corporate Debt 6.43% Godrej Industries Ltd. NCD MD (26/04/24) (Step Up 5.40% HDFC Ltd. NCD MD (11/08/2023) 8.89% LIC Housing Finance Ltd NCD (MD 25/04/2023) 8.50% NABARD NCD SR 19F (MD 31/01/2023) 7.38% Cholamandalam Invt And Fin Co Ltd NCD (MD 31/07/2024) 5.08% HDB Financial Services Ltd NCD (MD 28/11/2023)	19.30 11.16 3.10 3.06 1.00 0.60 0.38 66.46 6.29 6.28 4.98 4.91
(08/10/1 3.43 6.40% NABARD NCD (MD 31/07/2023) 3.20 5.70% Bajaj Housing Finance Ltd NCD (MD 10/06/2024) 3.13 5.01% Sundaram Finance Ltd. NCD (MD 22/05/2023) 3.11 8.02% BPCL Ltd NCD (MD 11/03/2024) 1.82 8.85% Axis Bank NCD (MD 05/12/2024) 1.72 8.50% NHPC Ltd NCD SR-T STRRP E (MD 14/07/2023) 1.66 9.30% Steel Authority 0f India (MD 25/05/2022) 1.62 8.60% 0NGC Petro Additions Limited NCD (MD 11/03/2022) 1.60 8.30% GAIL (India) Ltd. NCD 2015-Series-1(A) (MD 23/02/20) 1.59 9.10% Fullerton India Credit Co.Ltd.NCD(15/12/2021) 1.59	Assure Fund Government Securities 6.18% GOI (MD 04/11/2024) 6.17% GOI (MD 15/07/2021) 5.22% GOI (MD 15/06/2025) 8.20% Oil Mkt Co GOI Bond 2024 (MD 15/09/2024) 9.23% State Developement -Gujrat 2022 (MD 30/03/2022) 9.14% State Developement -Andhra Pradesh 2022 (MD 25/04/2022) Corporate Debt 6.43% Godrej Industries Ltd. NCD MD (26/04/24) (Step Up 5.40% HDFC Ltd. NCD MD (11/08/2023) 8.89% LIC Housing Finance Ltd NCD (MD 25/04/2023) 8.50% NABARD NCD SR 19F (MD 31/01/2023) 7.38% Cholamandalam Invt And Fin Co Ltd NCD (MD 31/07/2024) 5.08% HDB Financial Services Ltd NCD (MD 28/11/2023) SR-160	19.30 11.16 3.10 3.06 1.00 0.60 0.38 66.46 6.29 6.28 4.98 4.91 4.89
5.70% Bajaj Housing Finance Ltd NCD (MD 10/06/2024) 3.13 5.01% Sundaram Finance Ltd. NCD (MD 22/05/2023) 3.11 8.02% BPCL Ltd NCD (MD 11/03/2024) 1.82 8.85% Axis Bank NCD (MD 05/12/2024) 1.72 8.50% NHPC Ltd NCD SR-T STRRP E (MD 14/07/2023) 1.66 9.30% Steel Authority Of India (MD 25/05/2022) 1.62 8.60% 0NGC Petro Additions Limited NCD (MD 11/03/2022) 1.60 8.30% GALL (India) Ltd. NCD 2015-Series-1(A) (MD 23/02/20) 1.59 7.50% Tata Motors Ltd NCD (MD 22/06/2022) 1.59 9.10% Fullerton India Credit Co.Ltd.NCD(15/12/2021) 1.59	Assure Fund Government Securities 6.18% GOI (MD 04/11/2024) 6.17% GOI (MD 15/07/2021) 5.22% GOI (MD 15/06/2025) 8.20% Oil Mkt Co GOI Bond 2024 (MD 15/09/2024) 9.23% State Developement -Gujrat 2022 (MD 30/03/2022) 9.14% State Developement -Andhra Pradesh 2022 (MD 25/04/2022) Corporate Debt 6.43% Godrej Industries Ltd. NCD MD (26/04/24) (Step Up 5.40% HDFC Ltd. NCD MD (11/08/2023) 8.89% LIC Housing Finance Ltd NCD (MD 25/04/2023) 8.50% NABARD NCD SR 19F (MD 31/01/2023) 7.38% Cholamandalam Invt And Fin Co Ltd NCD (MD 31/07/2024) 5.08% HDB Financial Services Ltd NCD (MD 28/11/2023) SR-160 8.90 Bharti Telecom Limited MD(17/02/2022)	19.30 11.16 3.10 3.06 1.00 0.60 0.38 66.46 6.29 6.28 4.98 4.91 4.89 4.63
5.01% Sundaram Finance Ltd. NCD (MD 22/05/2023) 3.11 8.02% BPCL Ltd NCD (MD 11/03/2024) 1.82 8.85% Axis Bank NCD (MD 05/12/2024) 1.72 8.50% NHPC Ltd NCD SR-T STRRP E (MD 14/07/2023) 1.66 9.30% Steel Authority Of India (MD 25/05/2022) 1.62 8.60% ONGC Petro Additions Limited NCD (MD 11/03/2022) 1.60 8.30% GAIL (India) Ltd. NCD 2015-Series-1(A) (MD 23/02/20) 1.59 7.50% Tata Motors Ltd NCD (MD 22/06/2022) 1.59 9.10% Fullerton India Credit Co.Ltd.NCD(15/12/2021) 1.59	Assure Fund Government Securities 6.18% GOI (MD 04/11/2024) 6.17% GOI (MD 15/07/2021) 5.22% GOI (MD 15/06/2025) 8.20% Oil Mkt Co GOI Bond 2024 (MD 15/09/2024) 9.23% State Developement -Gujrat 2022 (MD 30/03/2022) 9.14% State Developement -Andhra Pradesh 2022 (MD 25/04/2022) Corporate Debt 6.43% Godrej Industries Ltd. NCD MD (26/04/24) (Step Up 5.40% HDPC Ltd. NCD MD (11/08/2023) 8.89% LIC Housing Finance Ltd NCD (MD 25/04/2023) 8.50% NABARD NCD SR 19F (MD 31/01/2023) 7.38% Cholamandalam Invt And Fin Co Ltd NCD (MD 31/07/2024) 5.08% HDB Financial Services Ltd NCD (MD 28/11/2023) 8.90 Bharti Telecom Limited MD(17/02/2022) 8.98% Power Finance Corpn Ltd NCD (MD 08/10/24) Put	19.30 11.16 3.10 3.06 1.00 0.60 0.38 66.46 6.29 6.28 4.98 4.91 4.89 4.63
8.02% BPCL Ltd NCD (MD 11/03/2024) 1.82 8.85% Axis Bank NCD (MD 05/12/2024) 1.72 8.50% NHPC Ltd NCD SR-T STRRP E (MD 14/07/2023) 1.66 9.30% Steel Authority Of India (MD 25/05/2022) 1.62 8.60% ONGC Petro Additions Limited NCD (MD 11/03/2022) 1.60 (MD 11/03/2022) 1.60 8.30% GAIL (India) Ltd. NCD 2015-Series-1(A) (MD 23/02/20) 1.59 (MD 23/02/20) 1.59 9.10% Fullerton India Credit Co.Ltd.NCD(15/12/2021) 1.59	Assure Fund Government Securities 6.18% GOI (MD 04/11/2024) 6.17% GOI (MD 15/07/2021) 5.22% GOI (MD 15/06/2025) 8.20% Oil Mkt Co GOI Bond 2024 (MD 15/09/2024) 9.23% State Developement -Gujrat 2022 (MD 30/03/2022) 9.14% State Developement -Andhra Pradesh 2022 (MD 25/04/2022) Corporate Debt 6.43% Godrej Industries Ltd. NCD MD (26/04/24) (Step Up 5.40% HDFC Ltd. NCD MD (11/08/2023) 8.89% LIC Housing Finance Ltd NCD (MD 25/04/2023) 8.50% NABARD NCD SR 19F (MD 31/01/2023) 7.38% Cholamandalam Invt And Fin Co Ltd NCD (MD 31/07/2024) 5.08% HDB Financial Services Ltd NCD (MD 28/11/2023) SR-160 8.90 Bharti Telecom Limited MD(17/02/2022) 8.98% Power Finance Corpn Ltd NCD (MD 08/10/24) Put (08/10/1 6.40% NABARD NCD (MD 31/07/2023)	19.30 11.16 3.10 3.06 1.00 0.60 0.38 66.46 6.29 6.28 4.98 4.91 4.89 4.63 4.47 3.43
8.85% Axis Bank NCD (MD 05/12/2024) 1.72 8.50% NHPC Ltd NCD SR-T STRRP E (MD 14/07/2023) 1.66 9.30% Steel Authority Of India (MD 25/05/2022) 1.62 8.60% 0NGC Petro Additions Limited NCD (MD 11/03/2022) 1.60 8.30% GAIL (India) Ltd. NCD 2015-Series-1(A) 1.59 (MD 23/02/20) 1.59 9.10% Fullerton India Credit Co.Ltd.NCD(15/12/2021) 1.59	Assure Fund Government Securities 6.18% GOI (MD 04/11/2024) 6.17% GOI (MD 15/07/2021) 5.22% GOI (MD 15/06/2025) 8.20% Oil Mkt Co GOI Bond 2024 (MD 15/09/2024) 9.23% State Developement -Gujrat 2022 (MD 30/03/2022) 9.14% State Developement -Andhra Pradesh 2022 (MD 25/04/2022) Corporate Debt 6.43% Godrej Industries Ltd. NCD MD (26/04/24) (Step Up 5.40% HDFC Ltd. NCD MD (11/08/2023) 8.89% LIC Housing Finance Ltd NCD (MD 25/04/2023) 8.50% NABARD NCD SR 19F (MD 31/01/2023) 7.38% Cholamandalam Invt And Fin Co Ltd NCD (MD 31/07/2024) 5.08% HDB Financial Services Ltd NCD (MD 28/11/2023) SR-160 8.90 Bharti Telecom Limited MD(17/02/2022) 8.98% Power Finance Corpn Ltd NCD (MD 08/10/24) Put (08/10/1) 6.40% NABARD NCD (MD 31/07/2023) 5.70% Bajaj Housing Finance Ltd NCD (MD 10/06/2024)	19.30 11.16 3.10 3.06 1.00 0.60 0.38 66.46 6.29 6.28 4.98 4.91 4.63 4.47 3.43 3.20 3.13
8.50% NHPC Ltd NCD SR-T STRRP E (MD 14/07/2023) 1.66 9.30% Steel Authority Of India (MD 25/05/2022) 1.62 8.60% ONGC Petro Additions Limited NCD (MD 11/03/2022) 1.60 8.30% GAIL (India) Ltd. NCD 2015-Series-1(A) 1.59 (MD 23/02/20) 1.59 9.10% Fullerton India Credit Co.Ltd.NCD(15/12/2021) 1.59	Assure Fund Government Securities 6.18% GOI (MD 04/11/2024) 6.17% GOI (MD 15/07/2021) 5.22% GOI (MD 15/06/2025) 8.20% Oil Mkt Co GOI Bond 2024 (MD 15/09/2024) 9.23% State Developement -Gujrat 2022 (MD 30/03/2022) 9.14% State Developement -Andhra Pradesh 2022 (MD 25/04/2022) Corporate Debt 6.43% Godrej Industries Ltd. NCD MD (26/04/24) (Step Up 5.40% HDFC Ltd. NCD MD (11/08/2023) 8.89% LIC Housing Finance Ltd NCD (MD 25/04/2023) 8.50% NABARD NCD SR 19F (MD 31/01/2023) 7.38% Cholamandalam Invt And Fin Co Ltd NCD (MD 31/07/2024) 5.08% HDB Financial Services Ltd NCD (MD 28/11/2023) SR-160 8.90 Bharti Telecom Limited MD(17/02/2022) 8.98% Power Finance Corpn Ltd NCD (MD 08/10/24) Put (08/10/1 6.40% NABARD NCD (MD 31/07/2023) 5.70% Bajaj Housing Finance Ltd NCD (MD 10/06/2024) 5.01% Sundaram Finance Ltd. NCD (MD 22/05/2023)	19.30 11.16 3.10 3.06 1.00 0.60 0.38 66.46 6.29 6.28 4.91 4.89 4.63 4.47 3.43 3.20 3.13 3.11
9.30% Steel Authority Of India (MD 25/05/2022) 1.62 8.60% ONGC Petro Additions Limited NCD 1.60 (MD 11/03/2022) 1.60 8.30% GAIL (India) Ltd. NCD 2015-Series-1(A) 1.59 (MD 23/02/20) 1.59 7.50% Tata Motors Ltd NCD (MD 22/06/2022) 1.59 9.10% Fullerton India Credit Co.Ltd.NCD(15/12/2021) 1.59	Assure Fund Government Securities 6.18% GOI (MD 04/11/2024) 6.17% GOI (MD 15/07/2021) 5.22% GOI (MD 15/06/2025) 8.20% Oil Mkt Co GOI Bond 2024 (MD 15/09/2024) 9.23% State Developement -Gujrat 2022 (MD 30/03/2022) 9.14% State Developement -Andhra Pradesh 2022 (MD 25/04/2022) Corporate Debt 6.43% Godrej Industries Ltd. NCD MD (26/04/24) (Step Up 5.40% HDPC Ltd. NCD MD (11/08/2023) 8.89% LIC Housing Finance Ltd NCD (MD 25/04/2023) 8.50% NABARD NCD SR 19F (MD 31/01/2023) 7.38% Cholamandalam Invt And Fin Co Ltd NCD (MD 31/07/2024) 5.08% HDB Financial Services Ltd NCD (MD 28/11/2023) 8.90 Bharti Telecom Limited MD(17/02/2022) 8.98% Power Finance Corpn Ltd NCD (MD 08/10/24) Put (08/10/1 6.40% NABARD NCD (MD 31/07/2023) 5.70% Bajaj Housing Finance Ltd NCD (MD 10/06/2024) 5.01% Sundaram Finance Ltd. NCD (MD 22/05/2023) 8.02% BPCL Ltd NCD (MD 11/03/2024)	19.30 11.16 3.10 3.06 1.00 0.60 0.38 66.46 6.29 6.28 4.91 4.89 4.63 4.47 3.43 3.20 3.13 3.11 1.82
8.60% 0NGC Petro Additions Limited NCD (MD 11/03/2022) 1.60 8.30% GAIL (India) Ltd. NCD 2015-Series-1(A) (MD 23/02/20) 1.59 7.50% Tata Motors Ltd NCD (MD 22/06/2022) 1.59 9.10% Fullerton India Credit Co.Ltd.NCD(15/12/2021) 1.59	Assure Fund Government Securities 6.18% GOI (MD 04/11/2024) 6.17% GOI (MD 15/07/2021) 5.22% GOI (MD 15/06/2025) 8.20% Oil Mkt Co GOI Bond 2024 (MD 15/09/2024) 9.23% State Developement -Gujrat 2022 (MD 30/03/2022) 9.14% State Developement -Andhra Pradesh 2022 (MD 25/04/2022) Corporate Debt 6.43% Godrej Industries Ltd. NCD MD (26/04/24) (Step Up 5.40% HDFC Ltd. NCD MD (11/08/2023) 8.89% LIC Housing Finance Ltd NCD (MD 25/04/2023) 8.50% NABARD NCD SR 19F (MD 31/01/2023) 7.38% Cholamandalam Invt And Fin Co Ltd NCD (MD 31/07/2024) 5.08% HDB Financial Services Ltd NCD (MD 28/11/2023) 8.90 Bharti Telecom Limited MD(17/02/2022) 8.98% Power Finance Corpn Ltd NCD (MD 08/10/24) Put (08/10/1 6.40% NABARD NCD (MD 31/07/2023) 5.70% Bajaj Housing Finance Ltd NCD (MD 10/06/2024) 5.01% Sundaram Finance Ltd NCD (MD 22/05/2023) 8.02% BPCL Ltd NCD (MD 11/03/2024) 8.85% Axis Bank NCD (MD 05/12/2024)	19.30 11.16 3.10 3.06 1.00 0.60 0.38 66.46 6.29 6.28 4.91 4.89 4.63 4.47 3.43 3.20 3.13 3.11 1.82 1.72
(MD 11/03/2022) 8.30% GAIL (India) Ltd. NCD 2015-Series-1(A) (MD 23/02/20) 7.50% Tata Motors Ltd NCD (MD 22/06/2022) 1.59 9.10% Fullerton India Credit Co.Ltd.NCD(15/12/2021) 1.59	Assure Fund Government Securities 6.18% GOI (MD 04/11/2024) 6.17% GOI (MD 15/07/2021) 5.22% GOI (MD 15/06/2025) 8.20% Oil Mkt Co GOI Bond 2024 (MD 15/09/2024) 9.23% State Developement -Gujrat 2022 (MD 30/03/2022) 9.14% State Developement -Andhra Pradesh 2022 (MD 25/04/2022) Corporate Debt 6.43% Godrej Industries Ltd. NCD MD (26/04/24) (Step Up 5.40% HDFC Ltd. NCD MD (11/08/2023) 8.89% LIC Housing Finance Ltd NCD (MD 25/04/2023) 8.50% NABARD NCD SR 19F (MD 31/01/2023) 7.38% Cholamandalam Invt And Fin Co Ltd NCD (MD 31/07/2024) 5.08% HDB Financial Services Ltd NCD (MD 28/11/2023) SR-160 8.90 Bharti Telecom Limited MD(17/02/2022) 8.98% Power Finance Corpn Ltd NCD (MD 08/10/24) Put (08/10/1 6.40% NABARD NCD (MD 31/07/2023) 5.70% Bajaj Housing Finance Ltd NCD (MD 10/06/2024) 5.01% Sundaram Finance Ltd NCD (MD 22/05/2023) 8.02% BPCL Ltd NCD (MD 11/03/2024) 8.85% Axis Bank NCD (MD 05/12/2024) 8.85% Axis Bank NCD (MD 05/12/2024)	19.30 11.16 3.10 3.06 1.00 0.60 0.38 66.46 6.29 6.28 4.91 4.89 4.63 4.47 3.43 3.20 3.13 3.11 1.82 1.72 1.66
(MD 23/02/20) 7.50% Tata Motors Ltd NCD (MD 22/06/2022) 1.59 9.10% Fullerton India Credit Co.Ltd.NCD(15/12/2021) 1.59	Assure Fund Government Securities 6.18% GOI (MD 04/11/2024) 6.17% GOI (MD 15/07/2021) 5.22% GOI (MD 15/06/2025) 8.20% Oil Mkt Co GOI Bond 2024 (MD 15/09/2024) 9.23% State Developement -Gujrat 2022 (MD 30/03/2022) 9.14% State Developement -Andhra Pradesh 2022 (MD 25/04/2022) Corporate Debt 6.43% Godrej Industries Ltd. NCD MD (26/04/24) (Step Up 5.40% HDFC Ltd. NCD MD (11/08/2023) 8.89% LIC Housing Finance Ltd NCD (MD 25/04/2023) 8.50% NABARD NCD SR 19F (MD 31/01/2023) 7.38% Cholamandalam Invt And Fin Co Ltd NCD (MD 31/07/2024) 5.08% HDB Financial Services Ltd NCD (MD 28/11/2023) SR-160 8.90 Bharti Telecom Limited MD(17/02/2022) 8.98% Power Finance Corpn Ltd NCD (MD 08/10/24) Put (08/10/1 6.40% NABARD NCD (MD 31/07/2023) 5.70% Bajaj Housing Finance Ltd NCD (MD 10/06/2024) 5.01% Sundaram Finance Ltd NCD (MD 22/05/2023) 8.02% BPCL Ltd NCD (MD 11/03/2024) 8.85% Axis Bank NCD (MD 05/12/2024) 8.85% Axis Bank NCD (MD 05/12/2024) 8.50% NHPC Ltd NCD (SR-T STRRP E (MD 14/07/2023) 9.30% Steel Authority Of India (MD 25/05/2022)	19.30 11.16 3.10 3.06 1.00 0.60 0.38 66.46 6.29 6.28 4.91 4.89 4.63 4.47 3.43 3.20 3.13 3.11 1.82 1.72 1.66 1.62
7.50% Tata Motors Ltd NCD (MD 22/06/2022) 1.59 9.10% Fullerton India Credit Co.Ltd.NCD(15/12/2021) 1.59	Assure Fund Government Securities 6.18% GOI (MD 04/11/2024) 6.17% GOI (MD 15/07/2021) 5.22% GOI (MD 15/06/2025) 8.20% Oil Mkt Co GOI Bond 2024 (MD 15/09/2024) 9.23% State Developement -Gujrat 2022 (MD 30/03/2022) 9.14% State Developement -Andhra Pradesh 2022 (MD 25/04/2022) Corporate Debt 6.43% Godrej Industries Ltd. NCD MD (26/04/24) (Step Up 5.40% HDFC Ltd. NCD MD (11/08/2023) 8.89% LIC Housing Finance Ltd NCD (MD 25/04/2023) 8.50% NABARD NCD SR 19F (MD 31/01/2023) 7.38% Cholamandalam Invt And Fin Co Ltd NCD (MD 31/07/2024) 5.08% HDB Financial Services Ltd NCD (MD 28/11/2023) SR-160 8.90 Bharti Telecom Limited MD(17/02/2022) 8.98% Power Finance Corpn Ltd NCD (MD 08/10/24) Put (08/10/1 6.40% NABARD NCD (MD 31/07/2023) 5.70% Bajaj Housing Finance Ltd NCD (MD 10/06/2024) 5.01% Sundaram Finance Ltd. NCD (MD 22/05/2023) 8.02% BPCL Ltd NCD (MD 11/03/2024) 8.85% Axis Bank NCD (MD 05/12/2024) 8.85% Axis Bank NCD (MD 05/12/2024) 8.80% ONGC Petro Additions Limited NCD (MD 11/03/2022)	19.30 11.16 3.10 3.06 1.00 0.60 0.38 66.46 6.29 6.28 4.91 4.89 4.63 4.47 3.43 3.20 3.13 3.11 1.82 1.72 1.66 1.62
9.10% Fullerton India Credit Co.Ltd.NCD(15/12/2021)	## Assure Fund Government Securities	19.30 11.16 3.10 3.06 1.00 0.60 0.38 66.46 6.29 6.28 4.91 4.89 4.63 4.47 3.43 3.20 3.13 3.11 1.82 1.72 1.66 1.62
1 1 1 1 1 1 1 1 1 1 1 1 1 1 1 1 1 1 1 1	Assure Fund Government Securities 6.18% GOI (MD 04/11/2024) 6.17% GOI (MD 15/07/2021) 5.22% GOI (MD 15/06/2025) 8.20% Oil Mkt Co GOI Bond 2024 (MD 15/09/2024) 9.23% State Developement -Gujrat 2022 (MD 30/03/2022) 9.14% State Developement -Andhra Pradesh 2022 (MD 25/04/2022) Corporate Debt 6.43% Godrej Industries Ltd. NCD MD (26/04/24) (Step Up 5.40% HDFC Ltd. NCD MD (11/08/2023) 8.89% LIC Housing Finance Ltd NCD (MD 25/04/2023) 8.50% NABARD NCD SR 19F (MD 31/01/2023) 7.38% Cholamandalam Invt And Fin Co Ltd NCD (MD 31/07/2024) 5.08% HDB Financial Services Ltd NCD (MD 28/11/2023) SR-160 8.90 Bharti Telecom Limited MD(17/02/2022) 8.98% Power Finance Corpn Ltd NCD (MD 08/10/24) Put (08/10/1) 6.40% NABARD NCD (MD 31/07/2023) 5.70% Bajaj Housing Finance Ltd NCD (MD 10/06/2024) 5.01% Sundaram Finance Ltd NCD (MD 22/05/2023) 8.02% BPCL Ltd NCD (MD 11/03/2024) 8.85% Axis Bank NCD (MD 05/12/2024) 8.55% NHPC Ltd NCD SR-T STRRP E (MD 14/07/2023) 9.30% Steel Authority Of India (MD 25/05/2022) 8.60% ONGC Petro Additions Limited NCD (MD 11/03/2022) 8.30% GALI (India) Ltd. NCD 2015-Series-1(A) (MD 23/02/20)	19.30 11.16 3.10 3.06 1.00 0.60 0.38 66.46 6.29 6.28 4.98 4.91 4.63 4.47 3.43 3.20 3.13 3.11 1.82 1.72 1.66 1.62
	## Assure Fund Government Securities	19.30 11.16 3.10 3.06 1.00 0.60 0.38 66.46 6.29 6.28 4.98 4.91 4.89 4.63 4.47 3.43 3.20 3.13 3.11 1.82 1.72 1.66 1.62 1.59

(MD 30/05/2025)	0.71
9.60% Hindalco Industries Ltd. NCD (MD 02/08/2022) 8.85% Power Grid Corpn. Of India Ltd. NCD	0.65
(MD 19/10/2022)	0.33
8.00% Britannia Bonus NCD (MD 28/08/2022)	0.002
MMI, Deposits, CBLO & Others	14.23
TREP - 01 July 2021 Pilani Investment & Industries Corp Ltd CP	4.82
(MD 17/08/2021)	3.38
6.35% DCB FD QTR Comp (MD 25/04/2022) (F.V. 2.5Cr) Pilani Investment & Industries Corp Ltd CP	2.33 0.61
(MD 31/08/2021) Cash & Cash Equivalent	3.10
	3.10
Income Advantage Fund	
Government Securities	42.30
5.15% GOI 2025 (MD 09/11/2025) 8.79% GOI 2021 (MD 08/11/2021)	11.87 6.15
6.19% GOI 2034 (MD 16/09/2034)	5.56
5.22% GOI (MD 15/06/2025)	4.77
8.24% GOI 2033 (MD 10/11/2033)	4.36
7.27% GOI (MD 08/04/2026) 5.63% GOI 2026 (MD 12/04/2026)	3.19
6.22% GOI 2035 (MD 16/03/2035)	1.73
8.18% State Developement Loan-Tamilnadu 2028	0.93
(MD 19/12/2028) 7.32% GOI 2024 (MD 28/01/2024)	0.24
8.28% GOI 2027 (MD 21/09/2027)	0.20
8.19% Karnataka SDL (23/01/2029)	0.18
7.63% GOI 2059 (MD 17/06/2059)	0.12
Corporate Debt	49.24
5.55% Kotak Mahindra Prime Ltd NCD (MD 20/05/2024)	4.86
8.05% NTPC Ltd NCD (MD 05/05/2026)-Series 60 2% Tata Steel Ltd NCD (MD 23/04/2022)	4.82
9.05 HDFC Ltd. NCD Series U-001 (MD 16/10/2028)	3.41
8.30% NTPC Ltd NCD (MD 15/01/2029) Series 67	3.29
7.75% Power Finance Corpn. Ltd. NCD (MD 11/06/2030)	3.27
8.65% Power Finance Corpn. Ltd. NCD (MD 28/12/2024) 10.90% AU Small Finance Bank Limited NCD	2.67
(MD 30/05/2025)	2.07
8.83% ONGC Petro Additions Limited NCD (MD 10/03/2025)	2.00
7.65% Axis Bank NCD (MD 30/01/2027)	1.91
9.25% Reliance Jio Infocomm Limited NCD	1.60
(MD 16/06/2024) 7.93% Power Finance Corpn. Ltd. NCD (MD 31/12/2029)	1.42
9.05% Reliance Industries Ltd NCD (MD 17/10/2028)	1.42
7.38% Cholamandalam Invt And Fin Co Ltd NCD (MD 31/07/2024)	1.27
7.50% Tata Motors Ltd NCD (MD 22/06/2022)	1.24
6.90% Rural Electrification Corpn.Ltd.NCD	1.21
(MD 31/01/2031) 20 4A 7.79% Power Finance Corpn. Ltd. NCD (MD 22/07/2030)	1.15
8.40% IRFC NCD (MD 08/01/2029)	0.66
	0.66
8.35% IRFC NCD (MD 13/03/2029)	0.66
8.44% HDFC Ltd. NCD MD (01/06/2026)Put 01/12/2017	0.66
8.44% HDFC Ltd. NCD MD (01/06/2026)Put 01/12/2017 SR P - 15 8.55% LIC Housing Finance Ltd. NCD (MD 14/08/2025)	0.66
8.44% HDFC Ltd. NCD MD (01/06/2026)Put 01/12/2017 SR P - 15 8.55% LIC Housing Finance Ltd. NCD (MD 14/08/2025) 8.12% Export Import Bank 0f India NCD (MD 25/04/2031)	
8.44% HDFC Ltd. NCD MD (01/06/2026)Put 01/12/2017 SR P - 15 8.55% LIC Housing Finance Ltd. NCD (MD 14/08/2025) 8.12% Export Import Bank Of India NCD (MD 25/04/2031) Sr-T02 Aditya Birla Fashion & Retail Ltd ZCB S-6	0.65
8.44% HDFC Ltd. NCD MD (01/06/2026)Put 01/12/2017 SR P - 15 8.55% LIC Housing Finance Ltd. NCD (MD 14/08/2025) 8.12% Export Import Bank 0f India NCD (MD 25/04/2031) Sr-T02 Aditya Birla Fashion & Retail Ltd ZCB S-6 (MD 11/11/2022)	0.65
8.44% HDFC Ltd. NCD MD (01/06/2026)Put 01/12/2017 SR P - 15 8.55% LIC Housing Finance Ltd. NCD (MD 14/08/2025) 8.12% Export Import Bank Of India NCD (MD 25/04/2031) Sr-T02 Aditya Birla Fashion & Retail Ltd ZCB S-6 (MD 11/11/2022) 8.50% NABARD NCD SR 19F (MD 31/01/2023)	0.64
8.44% HDFC Ltd. NCD MD (01/06/2026)Put 01/12/2017 SR P - 15 8.55% LIC Housing Finance Ltd. NCD (MD 14/08/2025) 8.12% Export Import Bank 0f India NCD (MD 25/04/2031) Sr-T02 Aditya Birla Fashion & Retail Ltd ZCB S-6 (MD 11/11/2022)	0.64 0.63
8.44% HDFC Ltd. NCD MD (01/06/2026)Put 01/12/2017 SR P - 15 8.55% LIC Housing Finance Ltd. NCD (MD 14/08/2025) 8.12% Export Import Bank 0F India NCD (MD 25/04/2031) Sr-T02 Aditya Birla Fashion & Retail Ltd ZCB S-6 (MD 11/11/2022) 8.50% NABARD NCD SR 19F (MD 31/01/2023) 9.75% U.P.Power Corp Series D (MD 20/10/22) 7.05% Power Finance Corpn. Ltd. NCD (MD 09/08/2030) SR-205 A	0.64 0.63 0.61
8.44% HDFC Ltd. NCD MD (01/06/2026)Put 01/12/2017 SR P - 15 8.55% LIC Housing Finance Ltd. NCD (MD 14/08/2025) 8.12% Export Import Bank 0F India NCD (MD 25/04/2031) Sr-T02 Aditya Birla Fashion & Retail Ltd ZCB S-6 (MD 11/11/2022) 8.50% NABARD NCD SR 19F (MD 31/01/2023) 9.75% U.P.Power Corp Series D (MD 20/10/22) 7.05% Power Finance Corpn. Ltd. NCD (MD 09/08/2030) SR-205 A 8.20% Power Finance Corpn. Ltd. NCD (MD 10/03/2025)	0.64 0.63 0.61 0.39
8.44% HDFC Ltd. NCD MD (01/06/2026)Put 01/12/2017 SR P - 15 8.55% LIC Housing Finance Ltd. NCD (MD 14/08/2025) 8.12% Export Import Bank Of India NCD (MD 25/04/2031) Sr-T02 Aditya Birla Fashion & Retail Ltd ZCB S-6 (MD 11/11/2022) 8.50% NABARD NCD SR 19F (MD 31/01/2023) 9.75% U.P.Power Corp Series D (MD 20/10/22) 7.05% Power Finance Corpn. Ltd. NCD (MD 09/08/2030) SR-205 A 8.20% Power Finance Corpn. Ltd. NCD (MD 10/03/2025) 9.75% U.P.Power Corp Series C (MD 20/10/21)	0.64 0.63 0.61 0.39 0.31
8.44% HDFC Ltd. NCD MD (01/06/2026)Put 01/12/2017 SR P - 15 8.55% LIC Housing Finance Ltd. NCD (MD 14/08/2025) 8.12% Export Import Bank Of India NCD (MD 25/04/2031) Sr-T02 Aditya Birla Fashion & Retail Ltd ZCB S-6 (MD 11/11/2022) 8.50% NABARD NCD SR 19F (MD 31/01/2023) 9.75% U.P.Power Corp Series D (MD 20/10/22) 7.05% Power Finance Corpn. Ltd. NCD (MD 09/08/2030) SR-205 A 8.20% Power Finance Corpn. Ltd. NCD (MD 10/03/2025) 9.75% U.P.Power Corp Series C (MD 20/10/21) 9.37% Power Finance Corpn. Ltd. NCD (MD 10/03/2025) 9.75% U.P.Power Corp Series C (MD 20/10/21) 9.37% Power Finance Corpn. Ltd. NCD (MD 19/08/2024)	0.64 0.63 0.61 0.39 0.31
8.44% HDFC Ltd. NCD MD (01/06/2026)Put 01/12/2017 SR P - 15 8.55% LIC Housing Finance Ltd. NCD (MD 14/08/2025) 8.12% Export Import Bank Of India NCD (MD 25/04/2031) Sr-T02 Aditya Birla Fashion & Retail Ltd ZCB S-6 (MD 11/11/2022) 8.50% NABARD NCD SR 19F (MD 31/01/2023) 9.75% U.P.Power Corp Series D (MD 20/10/22) 7.05% Power Finance Corpn. Ltd. NCD (MD 09/08/2030) SR-205 A 8.20% Power Finance Corpn. Ltd. NCD (MD 10/03/2025) 9.75% U.P.Power Corp Series C (MD 20/10/21)	0.64 0.63 0.61 0.39 0.31
8.44% HDFC Ltd. NCD MD (01/06/2026)Put 01/12/2017 SR P - 15 8.55% LIC Housing Finance Ltd. NCD (MD 14/08/2025) 8.12% Export Import Bank Of India NCD (MD 25/04/2031) Sr-T02 Aditya Birla Fashion & Retail Ltd ZCB S-6 (MD 11/11/2022) 8.50% NABARD NCD SR 19F (MD 31/01/2023) 9.75% U.P.Power Corp Series D (MD 20/10/22) 7.05% Power Finance Corpn. Ltd. NCD (MD 09/08/2030) SR-205 A 8.20% Power Finance Corpn. Ltd. NCD (MD 10/03/2025) 9.75% U.P.Power Corp Series C (MD 20/10/21) 9.37% Power Finance Corpn. Ltd NCD (MD 19/08/2024) 8.85% Axis Bank NCD (MD 05/12/2024) 9.25% LIC Housing Finance Ltd NCD (MD 12/11/2022) 8.25% Rural Electrification Co.Ltd GOI Serviced	0.64 0.63 0.61 0.39 0.31 0.27 0.27
8.44% HDFC Ltd. NCD MD (01/06/2026)Put 01/12/2017 SR P - 15 8.55% LIC Housing Finance Ltd. NCD (MD 14/08/2025) 8.12% Export Import Bank Of India NCD (MD 25/04/2031) Sr-T02 Aditya Birla Fashion & Retail Ltd ZCB S-6 (MD 11/11/2022) 8.50% NABARD NCD SR 19F (MD 31/01/2023) 9.75% U.P.Power Corp Series D (MD 20/10/22) 7.05% Power Finance Corpn. Ltd. NCD (MD 09/08/2030) SR-205 A 8.20% Power Finance Corpn. Ltd. NCD (MD 10/03/2025) 9.75% U.P.Power Corp Series C (MD 20/10/21) 9.37% Power Finance Corpn. Ltd. NCD (MD 19/08/2024) 8.85% Axis Bank NCD (MD 05/12/2024) 9.25% LIC Housing Finance Ltd NCD (MD 12/11/2022)	0.64 0.63 0.61 0.39 0.31 0.27

3.73
1 19
1.19
0.91
0.84
0.04
1.80

Income Advantage Guaranteed	
Government Securities	27.97
7.40% GOI 2035 (MD 09/09/2035)	8.19
7.59% GOI 2029 (MD 20/03/2029)	7.88
7.57% GOI (MD 17/06/2033)	4.16
5.15% GOI 2025 (MD 09/11/2025)	3.04
8.60% GOI 2028 (MD 02/06/2028)	1.74
8.18% State Developement Loan-Tamilnadu 2028	1.68
(MD 19/12/2028)	0.00
8.30% GOI 2040 (MD 02/07/2040) 8.79% GOI 2021 (MD 08/11/2021)	0.88
Corporate Debt	58.41
8.30% Rural Electrification CrpltdNCD GOI S-VIIImd	
25/03/202	8.51
7.50% Tata Motors Ltd NCD (MD 22/06/2022)	7.15
8.51% NABARD NCD (MD 19/12/2033) Series LTIF 3C	5.27
10.90% AU Small Finance Bank Limited NCD	
(MD 30/05/2025)	4.42
8.14% Nuclear Power Corpn Of India Ltd	3.38
(MD 25/03/2026) SR-X	0.00
6.67% HDFC Life Insurance Co Ltd Call(29/07/25) MD (29/07/30)	3.06
2% Tata Steel Ltd NCD (MD 23/04/2022)	2.79
8.72% Kotak Mahindra Bank Ltd NCD (MD 14/01/2022)	2.38
Aditya Birla Fashion & Retail Ltd ZCB S-6	
(MD 11/11/2022)	2.31
7.68% Power Finance Corporation Ltd	2.29
(MD 15/07/2030) SR 201	
8.50% NHPC Ltd NCD SR-T STRRP L (MD 14/07/2030)	2.15
6.80% SBI 15 Year Basel 3 Tier 2 [Call 21/8/30]	1.90
(21/08/2035) 9.25% Power Grid Corporation Ltd NCD (MD 09/03/2027)	1.75
8.20% Power Finance Corpn. Ltd. NCD (MD 10/03/2025)	1.66
8.14% Nuclear Power Corpn Of India Ltd (MD 25/03/2027)	
SR-XX	1.26
8.85% Axis Bank NCD (MD 05/12/2024)	0.86
9.25% Reliance Jio Infocomm Limited NCD	0.86
(MD 16/06/2024)	0.00
8.49% L & T Infra Debt Fund Ltd NCD (MD 28/01/2025)	0.85
8.84% Power Finance Corporation Ltd NCD	0.82
(MD 04/03/2023) 9.475% Aditya Birla Finance Ltd NCD G-8	
(MD 18/03/2022)	0.80
7.34% Power Finance Corpn. Ltd. NCD (MD 29/09/2035)	0.80
9.23% LIC Housing Finance Ltd NCD (MD 13/12/2022)	0.58
10.10% Power Grid Corporation NCD (12/06/2022)	0.51
10.70% IRFC NCD (MD 11/09/2023)	0.43
8.70% Power Grid Corporation NCD (MD 15/07/2023) [B]	0.43
7.93% Power Grid Corporation NCD (MD 20/05/2028) [L]	0.41
7.50% Axis Bank Ltd NCD (MD 20/10/2023)	0.41
9.48% REC Ltd. NCD (MD 10/08/2021)	0.39
MMI, Deposits, CBLO & Others	13.62
TREP - 01 July 2021	9.98
Pilani Investment & Industries Corp Ltd CP	
(MD 17/08/2021)	1.53
Cash & Cash Equivalent	2.11
Protector Fund	

Protector Fund	
Government Securities	34.03
5.22% GOI (MD 15/06/2025)	17.43
7.88% GOI 2030 (MD 19/03/2030)	4.45
6.45% GOI 2029 (MD 07/10/2029)	4.10
7.50% GOI 2034 (10.08.2034)	3.29
8.30% GOI 2042 (MD 31/12/2042)	1.55
8.60% GOI 2028 (MD 02/06/2028)	1.53
7.63% GOI 2059 (MD 17/06/2059)	1.16
8.32% GOI (MD 02/08/2032)	0.52
Corporate Debt	48.90
7.49% NHAI NCD MD (01/08/2029)	7.09
7.40% REC Ltd. NCD (MD 26/11/2024)	6.35

7.20% Power Finance Corpn. Ltd. NCD (MD 10/08/2035) 9.25% LIC Housing Finance Ltd NCD (MD 12/11/2022) 8.85% Power Grid Corpn. Of India Ltd. NCD (MD 19/10/2022) 8.72% Kotak Mahindra Bank Ltd NCD (MD 14/01/2022) 8.30% Rural Electrification Corpn. Ltd. NCD (MD 10/04/2025) 8.02% BPCL Ltd NCD (MD 11/03/2024)	0.57 0.57 0.56 0.29 0.29
7.20% Power Finance Corpn. Ltd. NCD (MD 10/08/2035) 9.25% LIC Housing Finance Ltd NCD (MD 12/11/2022) 8.85% Power Grid Corpn. Of India Ltd. NCD (MD 19/10/2022) 8.72% Kotak Mahindra Bank Ltd NCD (MD 14/01/2022) 8.30% Rural Electrification Corpn. Ltd. NCD (MD 10/04/2025)	0.57 0.57 0.56 0.29
7.20% Power Finance Corpn. Ltd. NCD (MD 10/08/2035) 9.25% LIC Housing Finance Ltd NCD (MD 12/11/2022) 8.85% Power Grid Corpn. Of India Ltd. NCD (MD 19/10/2022) 8.72% Kotak Mahindra Bank Ltd NCD (MD 14/01/2022) 8.30% Rural Electrification Corpn. Ltd. NCD	0.57 0.57 0.56
7.20% Power Finance Corpn. Ltd. NCD (MD 10/08/2035) 9.25% LIC Housing Finance Ltd NCD (MD 12/11/2022) 8.85% Power Grid Corpn. Of India Ltd. NCD (MD 19/10/2022) 8.72% Kotak Mahindra Bank Ltd NCD (MD 14/01/2022) 8.31% Rural Flectification Corpn. Ltd. NCD	0.57 0.57 0.56
7.20% Power Finance Corpn. Ltd. NCD (MD 10/08/2035) 9.25% LIC Housing Finance Ltd NCD (MD 12/11/2022) 8.85% Power Grid Corpn. Of India Ltd. NCD (MD 19/10/2022)	0.57 0.57
7.20% Power Finance Corpn. Ltd. NCD (MD 10/08/2035) 9.25% LIC Housing Finance Ltd NCD (MD 12/11/2022) 8.85% Power Grid Corpn. Of India Ltd. NCD	0.57
7.20% Power Finance Corpn. Ltd. NCD (MD 10/08/2035) 9.25% LIC Housing Finance Ltd NCD (MD 12/11/2022) 8.85% Power Grid Corpn. Of India Ltd. NCD	0.57
7.20% Power Finance Corpn. Ltd. NCD (MD 10/08/2035)	
	0.69
	0.70
	1.29
5.40% HDFC Ltd. NCD MD (11/08/2023)	1.38
8.88% Export Import Bank Of India NCD (MD 18/10/2022)	1.43
8.45% HDFC Ltd. NCD MD (18/05/2026) (Series P - 012)	1.49
8.85% Axis Bank NCD (MD 05/12/2024)	1.50
9.25% Power Grid Corporation Ltd NCD (MD 09/03/2027)	1.53
9.55% Hindalco Industries Ltd. NCD (MD 25/04/2022)	2.82
8.05% HDFC NCD (MD 22/10/2029)-W003 SR	2.93
2% Tata Steel Ltd NCD (MD 23/04/2022)	4.89
5.75% Sundaram Finance Ltd. NCD (MD 07/05/2024)	5.99
5.65% Bajaj Finance Limited NCD (MD 10/05/2024)	6.30

Equity	9.86
Reliance Industries Limited	0.89
HDFC Bank Limited	0.83
Infosys Limited	0.79
Housing Development Finance Corporation	0.59
ICICI Bank Limited	0.58
Tata Consultancy Services Limited	0.44
Kotak Mahindra Bank Limited	0.31
Hindustan Unilever Limited	0.31
Axis Bank Limited	0.27
Larsen And Toubro Limited	0.25
State Bank Of India	0.23
TC Limited	0.23
Bajaj Finance Limited	0.22
Bharti Airtel Limited	0.19
Asian Paints Limited	0.18
HCL Technologies Limited	0.17
Tata Steel Limited	0.17
Jltratech Cement Limited	0.15
Maruti Suzuki India Limited	0.13
「ata Motors Limited	0.12
Sun Pharmaceuticals Industries Limited	0.11
Mahindra And Mahindra Limited	0.11
Or Reddy Laboratories	0.11
Bajaj Finserv Limited	0.10
Power Grid Corporation Of India Limited	0.10
Divis Laboratories Limited	0.10
Cipla Limited FV 2	0.09
NTPC Limited	0.09
Bajaj Auto Limited	0.08
ndusInd Bank Limited	0.08
HDFC Standard Life Insurance Company Limited	0.08
Nestle India Limited	0.08
Adani Ports And Special Economic Zone Limited	0.07
Hindalco Industries Limited	0.07
itan Company Limited	0.07
Bharat Petroleum Corporation Limited	0.07
Bharat Forge Limited FV 2	0.06
UPL Limited	0.06
Steel Authority Of India Limited	0.06
Fata Consumer Products Ltd	0.06
_&T Technology Services Limited	0.06
Tata Power Company Limited MTAR Technologies	0.06
EPL Limited	0.06
Avenue Supermarts Limited	0.05
Shree Cement Limited	0.05
Britannia Industries Limited	0.05
Eicher Motors Limited	0.05
Fech Mahindra Limited	0.05
SBI Life Insurance Company Limited	0.05
Wipro Limited	0.05
Aurobindo Pharma Limited	0.05
Shriram Transport Finance Company Limited	0.05
GAIL (India) Limited	0.05
Container Corporation Of India Limited	0.05
Marico Limited	0.05
Ambuja Cements Limited	0.03
Bharat Electronics Limited	0.04
Crompton Greaves Consumer Electricals Limited	0.04
CLOTHDOOL OLEGAES COLISALITEL ELECTICALS FILLINGA	0.03
Jubilant Foodworks Limited	0.03

Ashok Leyland Limited FV 1	0.03
Indraprastha Gas Limited	0.03
ICICI Prudential Life Insurance Company Limited	0.03
Dabur India Limited	0.03
Indian Oil Corporation Limited	0.02
Oil And Natural Gas Corporation Limited	0.02
MRF Limited	0.02
Gujarat Gas Company Limited	0.02
MMI, Deposits, CBLO & Others	7.21
TREP - 01 July 2021	5.26
Cash & Cash Equivalent	1.95

Builder Fund	
Government Securities	39.98
5.22% GOI (MD 15/06/2025)	7.09
8.28% GOI 2027 (MD 21/09/2027)	6.45
6.97% GOI 2026 (MD 06/09/2026)	5.24
6.19% GOI 2034 (MD 16/09/2034)	5.13
7.88% GOI 2030 (MD 19/03/2030)	3.92
6.45% GOI 2029 (MD 07/10/2029)	3.61
8.24% GOI (MD 15/02/2027)	3.16
7.50% GOI 2034 (10.08.2034)	2.87
8.30% GOI 2040 (MD 02/07/2040)	1.42
8.08% GOI (MD 02/08/2022)	1.09
Corporate Debt	29.44
7.10% NABARD GOI Fully Serviced NCD (MD 08/02/2030)	5.51
9.25% Power Grid Corporation Ltd NCD (MD 09/03/2027)	3.25
9.475% Aditya Birla Finance Ltd NCD G-8	2.98

8.85% Axis Bank NCD (MD 05/12/2024)	1.99
8.29% MTNL NCD (MD 28/11/2024) Series IV-D 2014	1.95
8.12% Export Import Bank Of India NCD (MD 25/04/2031)	1.95
Sr-T02 8.50% NHPC Ltd NCD SR-T STRRP D (MD 14/07/2022)	1.87
7.49% HDB Financial Services Ltd NCD (MD 18/11/2021)	1.82
8.45% HDFC Ltd. NCD MD (18/05/2026) (Series P - 012)	1.57
9.39% Power Finance Corporation Ltd NCD	1.04
(MD 27/08/2029) 7.79% Rec Limited NCD 2030 (MD 21/05/2030)	0.91
8.30% Rural Electrification Corpn. Ltd. NCD (MD 10/04/2025)	0.77
8.02% BPCL Ltd NCD (MD 11/03/2024)	0.77
8.72% Kotak Mahindra Bank Ltd NCD (MD 14/01/2022)	0.74
9.39% Power Finance Corporation Ltd NCD (MD 27/08/2024)	0.60
7.17% NHAI NCD MD (23/12/2021)	0.55
9.05% Reliance Industries Ltd NCD (MD 17/10/2028)	0.41
8.49% L & T Infra Debt Fund Ltd NCD (MD 28/01/2025)	0.39
8.85% Power Grid Corpn. Of India Ltd. NCD (MD 19/10/2022)	0.38
5.50% Britannia Bonus NCD (MD 03/06/2024)	0.001
Equity	19.68
Reliance Industries Limited	1.79

HDFC Bank Limited	1.63
Infosys Limited	1.56
Housing Development Finance Corporation	1.19
ICICI Bank Limited	1.16
Tata Consultancy Services Limited	0.87
Hindustan Unilever Limited	0.63
Kotak Mahindra Bank Limited	0.62
Axis Bank Limited	0.56
Larsen And Toubro Limited	0.49
State Bank Of India	0.45
ITC Limited	0.44
Bajaj Finance Limited	0.43
Bharti Airtel Limited	0.37
Asian Paints Limited	0.35
HCL Technologies Limited	0.34
Tata Steel Limited	0.33
Ultratech Cement Limited	0.30
Maruti Suzuki India Limited	0.26
Tata Motors Limited	0.24
Sun Pharmaceuticals Industries Limited	0.22
Mahindra And Mahindra Limited	0.21
Bajaj Finserv Limited	0.20
Dr Reddy Laboratories	0.20
Power Grid Corporation Of India Limited	0.19
Divis Laboratories Limited	0.19

	Cipla Limited FV 2	0.18
	NTPC Limited	0.18
	Bajaj Auto Limited	0.16
	HDFC Standard Life Insurance Company Limited	0.15
	IndusInd Bank Limited	0.15
	Nestle India Limited	0.15
	Adani Ports And Special Economic Zone Limited	0.14
	Hindalco Industries Limited	0.13
	Titan Company Limited	0.13
	Bharat Forge Limited FV 2	0.13
	Bharat Petroleum Corporation Limited	0.13
	UPL Limited	0.12
	Steel Authority Of India Limited	0.12
	Tata Consumer Products Ltd	0.12
	L&T Technology Services Limited	0.11
	Mtar Technologies	0.11
	EPL Limited	0.11
	Avenue Supermarts Limited	0.11
	Tata Power Company Limited	0.11
	Britannia Industries Limited	0.10
	Tech Mahindra Limited	0.10
	SBI Cards And Payments Services Limited	0.10
	Dabur India Limited	0.10
	Eicher Motors Limited	0.10
	Aurobindo Pharma Limited	0.10
	Shree Cement Limited	0.10
	Wipro Limited	0.10
	Shriram Transport Finance Company Limited	0.10
	SBI Life Insurance Company Limited	0.09
	GAIL (India) Limited	0.09
	Ambuja Cements Limited	0.09
	Container Corporation Of India Limited	0.09
	Marico Limited	0.09
	Bharat Electronics Limited	0.07
	Crompton Greaves Consumer Electricals Limited	0.07
	Jubilant Foodworks Limited	0.06
	Ashok Leyland Limited FV 1	0.06
	MRF Limited	0.06
	Indraprastha Gas Limited	0.05
	ICICI Prudential Life Insurance Company Limited	0.05
	Indian Oil Corporation Limited	0.05
	Oil And Natural Gas Corporation Limited	0.05
	Gujarat Gas Company Limited	0.04
	MMI, Deposits, CBLO & Others	10.90
1	MIMI, Deposits, CBLO & Others	10.50

Balancer Fund	
Government Securities	25.60
5.15% GOI 2025 (MD 09/11/2025)	24.81
8.28% GOI (MD 15/02/2032)	0.79
Corporate Debt	42.03
5.75% Sundaram Finance Ltd. NCD (MD 07/05/2024)	9.09
7.40% Rural Electrification Corpn. Ltd. NCD (MD 26/11/2024)	8.96
5.65% Bajaj Finance Limited NCD (MD 10/05/2024)	5.66
7.40% HDFC Ltd NCD (MD 28/02/2030)	4.94
8.51% NABARD NCD (MD 19/12/2033) Series LTIF 3C	4.46
7.99% LIC Housing Finance Ltd.NCD (MD 12/07/2029) [Put120721]	3.62
8.25% Indian Railway Fin Corp NCD (MD 28/02/2024)	3.01
7.85% Indian Hotels Co Ltd (MD 15/04/2022) S-1	2.30
E E00/ Dritannia Danua NCD (MD 02/00/2027)	0.001

9.00

1.90

0.45

TREP - 01 July 2021

Bharti Airtel Limited

Cash & Cash Equivalent

5.50% Britannia Bonus NCD (MD 03/06/2024)	0.001
Equity	24.60
Reliance Industries Limited	2.25
HDFC Bank Limited	2.05
Infosys Limited	1.92
Housing Development Finance Corporation	1.46
ICICI Bank Limited	1.45
Tata Consultancy Services Limited	1.17
Hindustan Unilever Limited	0.77
Kotak Mahindra Bank Limited	0.75
Axis Bank Limited	0.70
Larsen And Toubro Limited	0.64
State Bank Of India	0.58
ITC Limited	0.56
Bajaj Finance Limited	0.54

Asian Paints Limited	0.43
Tata Steel Limited	0.41
HCL Technologies Limited	0.41
Ultratech Cement Limited	0.36
Maruti Suzuki India Limited	0.36
Mahindra And Mahindra Limited	0.29
Tata Motors Limited	0.29
Bajaj Finserv Limited	0.27
Sun Pharmaceuticals Industries Limited	0.27
Dr Reddy Laboratories	0.26
Cipla Limited FV 2	0.23
Power Grid Corporation Of India Limited	0.23
Divis Laboratories Limited	0.22
NTPC Limited	0.21
Tech Mahindra Limited	0.20
Nestle India Limited	0.20
Bajaj Auto Limited	0.20
HDFC Standard Life Insurance Company Limited	0.19
Adani Ports And Special Economic Zone Limited	0.18
Indusind Bank Limited	0.18
Ambuja Cements Limited	0.17
UPL Limited	0.17
Hindalco Industries Limited	0.16
Titan Company Limited	0.16
Tata Power Company Limited	0.16
Steel Authority Of India Limited	0.15
Bharat Forge Limited FV 2	0.15
Tata Consumer Products Ltd	0.15
Bharat Petroleum Corporation Limited	0.14
MTAR Technologies	0.14
L&T Technology Services Limited	0.14
Avenue Supermarts Limited	0.13
EPL Limited	0.13
Jubilant Foodworks Limited	0.13
Dabur India Limited	0.13
Marico Limited	0.13
Britannia Industries Limited	0.12
Eicher Motors Limited	0.12
Wipro Limited	0.12
Aurobindo Pharma Limited	0.12
Shriram Transport Finance Company Limited	0.12
GAIL (India) Limited	0.12
Container Corporation Of India Limited	0.11
SBI Life Insurance Company Limited	0.11
Bharat Electronics Limited	0.08
Crompton Greaves Consumer Electricals Limited	0.08
Shree Cement Limited	0.08
Ashok Leyland Limited FV 1	0.07
Indraprastha Gas Limited	0.07
MRF Limited	0.07
ICICI Prudential Life Insurance Company Limited	0.07
Indian Oil Corporation Limited	0.06
Oil And Natural Gas Corporation Limited	0.06
Gujarat Gas Company Limited	0.01
MMI, Deposits, CBLO & Others	7.77
TREP - 01 July 2021	6.18
Cash & Cash Equivalent	1.58
Enhancer Fund	

Enhancer Fund

Government Securities	28.97
8.60% GOI 2028 (MD 02/06/2028)	2.40
5.15% GOI 2025 (MD 09/11/2025)	2.20
8.24% GOI (MD 15/02/2027)	1.82
7.32% GOI 2024 (MD 28/01/2024)	1.58
9.23% GOI 2043 (MD 23/12/2043)	1.57
7.88% GOI 2030 (MD 19/03/2030)	1.38
7.40% GOI 2035 (MD 09/09/2035)	1.36
6.97% GOI 2026 (MD 06/09/2026)	1.29
8.33% GOI 2036 (07/06/2036)	1.27
7.17% GOI 2028 (MD 08/01/2028)	1.09
6.84% GOI 2022 (MD 19/12/2022)	1.08
6.22% GOI 2035 (MD 16/03/2035)	1.08
7.50% GOI 2034 (10.08.2034)	1.00

5.22% GOI (MD 15/06/2025)	0.74
7.59% GOI 2026 (MD 11/01/2026)	0.72
8.33% GOI 2026 (MD 09/07/2026)	0.66
8.28% GOI 2027 (MD 21/09/2027)	0.64
6.79% GOI 2029 (MD 26/12/2029)	0.61
7.57% GOI (MD 17/06/2033)	0.56
7.06% GOI 2046 (MD 10/10/2046)	0.43
8.20% GOI 2025 (MD 24/09/2025)	0.41
8.22% State Developement -Punjab SPL 2026	0.40
(MD 30/03/2026) 7.27% GOI (MD 08/04/2026)	0.39
	0.39
5.63% GOI 2026 (MD 12/04/2026)	
7.69% GOI 2043 (MD 17/06/2043)	0.31
8.32% GOI (MD 02/08/2032)	0.30
6.19% GOI 2034 (MD 16/09/2034)	
8.97% GOI 2030 (MD 05/12/2030)	0.17
8.24% GOI 2033 (MD 10/11/2033) 8.35% State Developement -Gujrat 2029	0.17
(MD 06/03/2029)	0.16
8.43% State Developement Loan-Tn2028 (MD 07/03/2028)	0.16
7% Fertilizer Co SPL GOI 2022 (MD 10/12/2022)	0.16
7.73% GOI 2034 (MD 19/12/2034)	0.16
6.18% GOI (MD 04/11/2024)	0.15
9.63% State Developement -Maharashtra 2024	0.12
(MD 12/02/2024)	
8.20% GOI Oil SPL Bond 2023 (MD - 10/11/2023)	0.12
8.17% GOI 2044 (MD 01/12/2044)	0.11
0% STRIPS GOI 2033(MD 10/05/2025)	0.10
0% STRIPS GOI 2033(MD 10/11/2025)	0.10
0% STRIPS GOI 2033(MD 10/05/2026)	0.09
0% STRIPS GOI 2036(MD 07/06/2025)	0.09
0% STRIPS GOI 2033(MD 10/11/2026)	0.09
0% STRIPS GOI 2036(MD 07/06/2026)	0.08
8.91% State Developement -Andhra Pradesh 2022 (MD 21/11/2022)	0.08
8.85% State Developement Loan-Maharashtra2022	0.08
(MD 03/10/2022) 0% STRIPS G0I 2036(MD 07/06/2027)	0.08
0% STRIPS GOI 2036(MD 07/06/2028)	0.07
0% STRIPS GOI 2036(MD 07/12/2028)	0.07
0% STRIPS GOI 2036(MD 07/06/2029)	0.07
8.83% GOI 2023 (MD 25/11/2023)	0.07
10.18% GOI 2026 (M/D. 11.09.2026)	0.06
8.30% Fertilizer Co GOI (MD 07/12/2023)	0.05
0% STRIPS GOI 2033(MD 10/05/2027)	0.04
0% STRIPS GOI 2033(MD 10/11/2027)	0.04
0% STRIPS GOI 2033(MD 10/05/2028)	0.04
8.35% GOI 2022 (M/D. 14.05.2022)	0.03
6.13% GOI 2028 (MD 04.06.2028)	0.03
8.03% FCI Spl Bonds (MD 15/12/2024)	0.03
7.18% State Developement Loan-Maharashtra 2022	
(MD 28/06/2029)	0.02
8.26% GOI 2027 (MD - 02/08/2027)	0.02
6.17% GOI (MD 15/07/2021)	0.01
8.83% GOI 2041 (MD 12/12/2041)	0.01
7.62% GOI 2039 (MD 15/09/2039)	0.01
8.15% GOI FCI SB Bonds (MD 16/10/2022)	0.01
6.30% GOI 2023 (MD 09/04/2023)	0.01
8.20% GOI Oil (MD 12/02/2024)	0.01
8.40% Oil Mkt Co GOI Bond 2026 (MD 29/03/2026)	0.01
7.59% GOI 2029 (MD 20/03/2029)	0.01
8.20% GOI (MD 15/02/2022)	0.005
7.95% GOI Fertilizers Co SPL Bonds (MD 18/02/2026)	0.002
8.23% FCI GOI Bond 2027 (MD 12/02/2027)	0.002

7.95% GOI 2032 (28.08.2032)	0.002
8.13% GOI (MD 21/09/2022)	0.002
8.00% Oil Mkt Co GOI Bond 2026	0.001
6.90% Oil Mkt Co GOI Bond 2026 (MD 04/02/2026)	0.001
6.01% GOI 2028 (MD 25/03/2028)	0.000
Corporate Debt	35.17
2% Tata Steel Ltd NCD (MD 23/04/2022)	1.64
8.90% SBI 10 Year Basel 3 Compliant Tier 2	0.81
SR1(02/11/28) 9.55% Hindalco Industries Ltd. NCD (MD 25/04/2022)	0.79
6.40% NABARD NCD (MD 31/07/2023)	0.77
5.53% NABARD NCD Sr 21H (MD 22/02/2024)	0.75
5.75% Sundaram Finance Ltd. NCD (MD 07/05/2024) 6.80% SBI 15 Year Basel 3 Tier 2 [Call 21/8/30]	0.74
(21/08/2035)	0.70
8.30% Rec Limited NCD 2029 (MD 25/06/2029) 7.23% Power Finance Corpn. Ltd. NCD (MD 05/01/2027)	0.65
(SR:155)	0.62
7.75% Power Finance Corpn. Ltd. NCD (MD 11/06/2030)	0.59
9.05% Reliance Industries Ltd NCD (MD 17/10/2028) 7.00% India Infradebt Ltd NCD (MD 12/11/2025)	0.57
9.475% Aditya Birla Finance Ltd NCD G-8	0.57
(MD 18/03/2022)	0.56
7.34% Power Finance Corpn. Ltd. NCD (MD 29/09/2035) Aditya Birla Fashion & Retail Ltd ZCB (MD 14/08/2021)	0.49
7.50% Apollo Tyres Limited Maturity 20Th Oct 2023	0.47
8.30% Rural Electrification CrpltdNCD GOI S-VIII	0.45
MD 25/03/202 9.39% Power Finance Corporation Ltd NCD	
(MD 27/08/2029)	0.44
8.98% Power Finance Corpn Ltd NCD (MD 08/10/24) Put 081016B	0.41
7.14% NHAI NCD MD (10/09/2040)	0.41
7.5549% HDB Financial Services Ltd NCD (MD 20/01/2023)	0.41
8.45% IRFC NCD (MD 04/12/2028)	0.41
8.03% Power Finance Corporation Ltd NCD (MD 02/05/2026) (Put)	0.40
8.27% Rural Electrification Corpn. Ltd. NCD (MD 06/02/2025)	0.40
7.40% Rural Electrification Corpn. Ltd. NCD (MD 26/11/2024)	0.40
8.50% NABARD NCD Sr 19F (MD 31/01/2023)	0.39
7.60% Axis Bank Ltd NCD (MD 20/10/2023)	0.39
8.15% Tata Steel Ltd NCD (MD 01/10/2026) 7.57% HDB Fin.Ser.Ltd NCD Sr2020A/1Fx-148	0.39
(MD 16/02/2023) Reis	0.39
7.30% Power Grid Corporation NCD (MD 19/06/2027) 7.41% Power Finance Corpn. Ltd. NCD (MD 15/05/2030)	0.39
9.60% Hindalco Industries Ltd. NCD (MD 02/08/2022)	0.38
6.45% Cholamandalam Invt And Fin Co Ltd NCD	0.38
(MD 23/02/2024) 9.02% Tata Motors Ltd NCD (MD 10/12/2021)	0.38
5.65% Bajaj Finance Limited NCD (MD 10/05/2024)	0.38
5.44% NABARD NCD Sr 21F (MD 05/02/2024)	0.37
5.14% NABARD NCD Sr 21D (MD 31/01/2024). 8.72% Kotak Mahindra Bank Ltd NCD (MD 14/01/2022)	0.37
8.63% L & T Infra Debt Fund Ltd NCD (MD 07/01/2026)	0.34
Series 8.57% Rural Electrification Corpn. Ltd. NCD	0.33
(MD 21/12/2024) 7.75% LIC Housing Finance Ltd NCD (MD 23/11/2027)	
Tr 353	0.32
7.95% LIC Housing Finance Ltd. NCD (MD 24/03/2022) 10.70% IRFC NCD (MD 11/09/2023)	0.31
8.39% NABARD NCD (MD 19/07/2021) Series 19D	0.27
8.25% Indian Railway Fin Corp NCD (MD 28/02/2024)	0.26
7.33% LIC Housing Finance Ltd NCD (MD 12/02/2025) 9.25% Reliance Jio Infocomm Limited NCD	0.25
(MD 16/06/2024) 8.48% Power Finance Corpn. Ltd. NCD (09/12/2024)	0.25
Series 124	0.25
9.25% LIC Housing Finance Ltd NCD (MD 01/01/2023) 8.00% Hindustan Petroleum Corp Ltd NCD	0.24
(MD 25/04/2024)	0.24
7.60% ICICI Bank Ltd NCD (MD 07/10/2023) 7.55% Rural Electrification Corpn. Ltd. NCD	0.24
(MD 11/05/2030)	0.23
8.25%Rural Electrification Co.Ltd GOI Serviced (MD 26/03/2030)	0.23
7.93% Power Finance Corpn. Ltd. NCD (MD 31/12/2029)	0.22

8.93% Power Grid Corporation Of India Ltd NCD	0.19
(MD 20/10/2025)	
9.15% ICICI Bank Ltd NCD (MD 31/12/2022)	0.19
8.82% Rural Electrification Corpn. Ltd. NCD	0.18
(MD 12/04/2023) 8.30% Rural Electrification Corpn. Ltd. NCD	
(MD 10/04/2025)	0.17
8.80% LIC Housing Finance Ltd NCD (MD 25/01/2029)	0.17
8.70% Power Grid Corporation NCD (MD 15/07/2028) [C]	0.17
8.50% NHPC Ltd NCD SR-T STRRP K (MD 14/07/2029)	0.16
8.65% Power Finance Corpn. Ltd. NCD (MD 28/12/2024)	0.16
8.50% NHPC Ltd NCD SR-T STRRP J (MD 14/07/2028)	0.16
8.51% NABARD NCD (MD 19/12/2033) Series LTIF 3C	0.16
8.14% Nuclear Power Corpn Of India Ltd	0.16
(MD 25/03/2026) SR-X	0.10
7.89% Can Fin Homes Ltd. NCD MD (18/05/2022) Series 6	0.16
8.32% Power Grid Corporation Of India Ltd NCD	0.16
(MD 23/12/2025 8.23% Rural Electrification Corpn. Ltd. NCD	
(MD 23/01/2025)	0.16
7.86% LIC Housing Finance Ltd. NCD (MD 17/05/2027)	0.16
9.35% Power Grid Corporation NCD (MD 29/08/2021)	0.16
7.20% Power Grid Corporation NCD (MD 09/08/2027)	0.15
7.44% Power Finance Corpn. Ltd. NCD (MD 11/06/2027)	0.15
8.30% GAIL (India) Ltd.lb NCD (MD 23/02/2023)	
Call - 23/0	0.15
8.02% BPCL Ltd NCD (MD 11/03/2024)	0.15
8.07% Energy Efficiency Services Ltd NCD STRPP B	0.15
(MD 20/09/2	
9.23% LIC Housing Finance Ltd NCD (MD 13/12/2022)	0.15
9.45% LIC Housing Finance Ltd NCD (MD 30/01/2022)	0.12
9.75% Rural Electrification Corpn. Ltd. NCD	0.12
(MD 11/11/2021) 8.14% Nuclear Power Corpn Of India Ltd	
(MD 25/03/2027) SR-XX	0.12
8.13% Power Grid Corporation NCD (MD 25/04/2026) [G]	0.12
8.13% Power Grid Corporation NCD (MD 25/04/2024) [E]	0.12
8.13% Power Grid Corporation NCD (MD 25/04/2025) [F]	0.12
8.13% Power Grid Corporation NCD (MD 25/04/2023) [D]	0.12
8.85% Axis Bank NCD (MD 05/12/2024)	0.12
8.83% Export Import Bank Of India NCD (MD 09/01/2023)	0.11
7.41% Power Finance Corpn. Ltd. NCD (MD 25/02/2030)	0.11
8.49% L & T Infra Debt Fund Ltd NCD (MD 28/01/2025)	0.10
8.70% LIC Housing Finance NCD (MD 23/03/2029)	0.10
Aditya Birla Fashion & Retail Ltd ZCB S-6	0.10
(MD 11/11/2022)	0.10
8.46% HDFC Ltd. NCD MD (15/06/2026)Put 15/07/2017	0.10
Sr P - 16	
9.15% Export Import Bank Of India NCD (MD 05/09/2022)	0.09
9.75% Cholamandalam Invt And Fin Co Ltd NCD (MD 23/08/2028)	0.09
8.12% Export Import Bank Of India NCD (MD 25/04/2031)	
SR-T02	0.08
9.25% Power Grid Corporation Ltd NCD (MD 09/03/2027)	0.08
8.85% Power Finance Corpn. Ltd. NCD (MD 25/05/2029)	0.08
9.70% HDB Fin.Ser.Ltd NCD T-II S-2014I/1/7 Sub	0.08
(MD 20/06/2024)	0.06
8.67% Power Finance Corporation Ltd NCD Bs-	0.08
179(MD18/11/2028)	
9.34% HDFC Ltd. NCD MD (28/08/2024)	0.08
9.50% GRUH Finance Ltd NCD (MD 30/10/28) F 016	0.08
8.54% NHPC Ltd NCD (MD 26/11/2029) (SR S2)	0.08
8.65% India Infradebt Ltd NCD (MD 21/03/2026) Series II	0.08
9.30% India Infradebt Ltd NCD (MD 19/06/2024) Series I	0.08
8.54% NHPC Ltd NCD (MD 26/11/2027) (SR S2)	0.08
8.50% NHPC Ltd NCD Sr-T Strrp H (MD 14/07/2026) 8.55% Rural Electrification Corpn.Ltd.NCD	0.08
(MD 09/08/2028)	0.08
8.54% NHPC Ltd NCD (MD 26/11/2028) (SR S2)	0.08
8.37% Rural Electrification Corpn. Ltd. NCD	
(MD 07/12/2028)	0.08
	0.00
8.54% NHPC Ltd NCD (MD 26/11/2024) (SR S2)	0.08
8.49% NHPC Ltd NCD (MD 26/11/2024) (SR S1)	0.08
8.54% NHPC Ltd NCD (MD 26/11/2025) (SR S2)	0.08
8.40% Nuclear Power Corp Of India Ltd (B)	0.08
(MD 28/11/2026) SE	
8.54% NHPC Ltd NCD (MD 26/11/2026) (SR S2) 8.60% Power Finance Corporation Ltd NCD	0.08
(MD 07/08/2024)	0.08
9.20% Cholamandalam Invt And Fin Co Ltd NCD	
(MD 09/11/2023)	0.08
(MD 03/11/2023)	

8.15% Power Grid Corporation NCD (MD 09/03/2030).	0.08
8.54% NHPC Ltd NCD (MD 26/11/2023) (Sr S2)	0.08
8.49% NHPC Ltd NCD (MD 26/11/2023) (Sr S1)	0.08
7.93% Power Grid Corporation NCD (MD 20/05/2027) [K]	0.08
7.93% Power Grid Corporation NCD (MD 20/05/2026) [J]	0.08
8.15% Power Grid Corporation NCD (MD 09/03/2025)	0.08
7.93% Power Grid Corporation NCD (MD 20/05/2024) [H]	0.08
8.80% Power Grid Corporation Of India Ltd NCD	0.00
(MD 13/03/2023)	0.08
7.93% Power Grid Corporation NCD (MD 20/05/2025) [I]	0.08
8.54% Nuclear Power Corporation Of India Limited	0.08
(MD 15/03/2	
8.85% NHPC Ltd NCD (MD 11/02/2023) (Sr R2)	0.08
9.15% Axis Bank NCD (MD 31/12/2022)	0.08
7.93% Power Grid Corporation NCD (MD 20/05/2023) [G]	0.08
7.68% Power Finance Corporation Ltd	0.08
(MD 15/07/2030) SR 201 8.54% NHPC Ltd NCD (MD 26/11/2022) (SR S2)	0.08
8.49% NHPC Ltd NCD (MD 26/11/2022) (SR S1)	0.08
9.30% Power Grid Corpn. Of India Ltd. NCD	0.00
(MD 28/06/2022)	0.08
9.55% Hindalco Industries Ltd. NCD (MD 27/06/2022)	0.08
7.25% Nuclear Power Corpn Of India Ltd	
(MD 15/12/2031) SR-X	0.08
7.25% Nuclear Power Corpn Of India Ltd	0.08
(MD 15/12/2028) SR-X	0.00
7.25% Nuclear Power Corpn Of India Ltd	0.08
(MD 15/12/2030) SR-X	
7.25% Nuclear Power Corpn Of India Ltd	0.08
(MD 15/12/2029) SR-X 7.25% Nuclear Power Corpn Of India Ltd	
(MD 15/12/2027) SR-X	0.08
8.30% GAIL (India) Ltd.Ic NCD (MD 23/02/2024)	0.00
Call - 23/0	0.08
8.30% GAIL (India) Ltd.Id NCD (MD 23/02/2025)	0.08
Call - 23/0	
7.25% HDFC Ltd NCD (MD 17/06/2030)	0.08
7.85% Indian Hotels Co Ltd (MD 15/04/2022) S-1	0.08
8.54% NHPC Ltd NCD (MD 26/11/2021) (SR S2)	0.08
8.32% Power Grid Corporation Of India Ltd NCD	0.07
(MD 23/12/2030) 7.93% Power Grid Corporation NCD (MD 20/05/2028) [L]	0.07
8.50% LIC Housing Finance Ltd. NCD (MD 24/02/2025)	
Put Option	0.07
8.40% Nuclear Power Corp Of India Ltd (D)	0.07
(MD 28/11/2028) SE	
9.25% LIC Housing Finance Ltd NCD (MD 12/11/2022)	0.06
7.53% Ultratech Cement Ltd NCD (MD 21/08/2026)	0.06
9.50 HDFC Ltd. NCD (MD 04/07/2022)	0.06
8.94% Power Finance Corporation Ltd (MD 25/03/2028)	0.05
10.90% AU Small Finance Bank Limited NCD	0.05
(MD 30/05/2025) 8.45% Bajaj Finance Limited Sub Tier II NCD	
(MD 29/09/2026)	0.05
9.48% Rec Ltd. NCD (MD 10/08/2021)	0.05
9.35% Rural Electrification Corpn. Ltd. NCD	
(MD 15/06/2022)	0.05
9.47% Power Grid Corporation Ltd NCD (MD 31/03/2022)	0.05
8.40% Nuclear Power Corp Of India Ltd (E)	UUE
8.40% Nuclear Power Corp Of India Ltd (E) (MD 28/11/2029) SE	0.05
8.40% Nuclear Power Corp Of India Ltd (E) (MD 28/11/2029) SE 8.55% Power Finance Corpn. Ltd. NCD (09/12/2021)	0.05
8.40% Nuclear Power Corp Of India Ltd (E) (MD 28/11/2029) SE 8.55% Power Finance Corpn. Ltd. NCD (09/12/2021) Series 124	0.05
8.40% Nuclear Power Corp 0f India Ltd (E) (MD 28/11/2029) SE 8.55% Power Finance Corpn. Ltd. NCD (09/12/2021) Series 124 8.50% NHPC Ltd NCD SR-T STRRP L (MD 14/07/2030)	0.05
8.40% Nuclear Power Corp Of India Ltd (E) (MD 28/11/2029) SE 8.55% Power Finance Corpn. Ltd. NCD (09/12/2021) Series 124 8.50% NHPC Ltd NCD SR-T STRRP L (MD 14/07/2030) 8.13% Power Grid Corporation NCD (MD 25/04/2031) [L]	0.05 0.04 0.04
8.40% Nuclear Power Corp 0f India Ltd (E) (MD 28/11/2029) SE 8.55% Power Finance Corpn. Ltd. NCD (09/12/2021) Series 124 8.50% NHPC Ltd NCD SR-T STRRP L (MD 14/07/2030) 8.13% Power Grid Corporation NCD (MD 25/04/2031) [L] 9.00 HDFC Ltd. NCD (MD 29/11/2028) Series U-005	0.05 0.04 0.04 0.04
8.40% Nuclear Power Corp Of India Ltd (E) (MD 28/11/2029) SE 8.55% Power Finance Corpn. Ltd. NCD (09/12/2021) Series 124 8.50% NHPC Ltd NCD SR-T STRRP L (MD 14/07/2030) 8.13% Power Grid Corporation NCD (MD 25/04/2031) [L] 9.00 HDFC Ltd. NCD (MD 29/11/2028) Series U-005 8.13% Power Grid Corporation NCD (MD 25/04/2030) [K]	0.05 0.04 0.04 0.04 0.04
8.40% Nuclear Power Corp Of India Ltd (E) (MD 28/11/2029) SE 8.55% Power Finance Corpn. Ltd. NCD (09/12/2021) Series 124 8.50% NHPC Ltd NCD SR-T STRRP L (MD 14/07/2030) 8.13% Power Grid Corporation NCD (MD 25/04/2031) [L] 9.00 HDFC Ltd. NCD (MD 29/11/2028) Series U-005 8.13% Power Grid Corporation NCD (MD 25/04/2030) [K] 8.13% Power Grid Corporation NCD (MD 25/04/2029) [J]	0.05 0.04 0.04 0.04 0.04 0.04
8.40% Nuclear Power Corp Of India Ltd (E) (MD 28/11/2029) SE 8.55% Power Finance Corpn. Ltd. NCD (09/12/2021) Series 124 8.50% NHPC Ltd NCD SR-T STRRP L (MD 14/07/2030) 8.13% Power Grid Corporation NCD (MD 25/04/2031) [L] 9.00 HDFC Ltd. NCD (MD 29/11/2028) Series U-005 8.13% Power Grid Corporation NCD (MD 25/04/2030) [K] 8.13% Power Grid Corporation NCD (MD 25/04/2029) [J] 8.13% Power Grid Corporation NCD (MD 25/04/2027) [H]	0.05 0.04 0.04 0.04 0.04 0.04 0.04
8.40% Nuclear Power Corp Of India Ltd (E) (MD 28/11/2029) SE 8.55% Power Finance Corpn. Ltd. NCD (09/12/2021) Series 124 8.50% NHPC Ltd NCD SR-T STRRP L (MD 14/07/2030) 8.13% Power Grid Corporation NCD (MD 25/04/2031) [L] 9.00 HDFC Ltd. NCD (MD 29/11/2028) Series U-005 8.13% Power Grid Corporation NCD (MD 25/04/2030) [K] 8.13% Power Grid Corporation NCD (MD 25/04/2029) [J] 8.13% Power Grid Corporation NCD (MD 25/04/2027) [H] 8.13% Power Grid Corporation NCD (MD 25/04/2028) [I]	0.05 0.04 0.04 0.04 0.04 0.04
8.40% Nuclear Power Corp Of India Ltd (E) (MD 28/11/2029) SE 8.55% Power Finance Corpn. Ltd. NCD (09/12/2021) Series 124 8.50% NHPC Ltd NCD SR-T STRRP L (MD 14/07/2030) 8.13% Power Grid Corporation NCD (MD 25/04/2031) [L] 9.00 HDFC Ltd. NCD (MD 29/11/2028) Series U-005 8.13% Power Grid Corporation NCD (MD 25/04/2030) [K] 8.13% Power Grid Corporation NCD (MD 25/04/2029) [J] 8.13% Power Grid Corporation NCD (MD 25/04/2027) [H] 8.13% Power Grid Corporation NCD (MD 25/04/2028) [I] 7.52% NHPC Ltd NCD SR-V2 STRRP E (MD 06/06/2027)	0.05 0.04 0.04 0.04 0.04 0.04 0.04
8.40% Nuclear Power Corp Of India Ltd (E) (MD 28/11/2029) SE 8.55% Power Finance Corpn. Ltd. NCD (09/12/2021) Series 124 8.50% NHPC Ltd NCD SR-T STRRP L (MD 14/07/2030) 8.13% Power Grid Corporation NCD (MD 25/04/2031) [L] 9.00 HDFC Ltd. NCD (MD 29/11/2028) Series U-005 8.13% Power Grid Corporation NCD (MD 25/04/2030) [K] 8.13% Power Grid Corporation NCD (MD 25/04/2030) [K] 8.13% Power Grid Corporation NCD (MD 25/04/2029) [J] 8.13% Power Grid Corporation NCD (MD 25/04/2027) [H] 8.13% Power Grid Corporation NCD (MD 25/04/2028) [I] 7.52% NHPC Ltd NCD SR-V2 STRRP E (MD 06/06/2027) 7.85% Power Finance Corpn. Ltd. NCDpfc-Bs-177	0.05 0.04 0.04 0.04 0.04 0.04 0.04 0.04
8.40% Nuclear Power Corp Of India Ltd (E) (MD 28/11/2029) SE 8.55% Power Finance Corpn. Ltd. NCD (09/12/2021) Series 124 8.50% NHPC Ltd NCD SR-T STRRP L (MD 14/07/2030) 8.13% Power Grid Corporation NCD (MD 25/04/2031) [L] 9.00 HDFC Ltd. NCD (MD 29/11/2028) Series U-005 8.13% Power Grid Corporation NCD (MD 25/04/2030) [K] 8.13% Power Grid Corporation NCD (MD 25/04/2030) [K] 8.13% Power Grid Corporation NCD (MD 25/04/2029) [J] 8.13% Power Grid Corporation NCD (MD 25/04/2027) [H] 8.13% Power Grid Corporation NCD (MD 25/04/2028) [I] 7.52% NHPC Ltd NCD SR-V2 STRRP E (MD 06/06/2027) 7.85% Power Finance Corpn. Ltd. NCDpfc-Bs-177 (MD 03/04/2028)	0.05 0.04 0.04 0.04 0.04 0.04 0.04 0.04 0.04
8.40% Nuclear Power Corp Of India Ltd (E) (MD 28/11/2029) SE 8.55% Power Finance Corpn. Ltd. NCD (09/12/2021) Series 124 8.50% NHPC Ltd NCD SR-T STRRP L (MD 14/07/2030) 8.13% Power Grid Corporation NCD (MD 25/04/2031) [L] 9.00 HDFC Ltd. NCD (MD 29/11/2028) Series U-005 8.13% Power Grid Corporation NCD (MD 25/04/2030) [K] 8.13% Power Grid Corporation NCD (MD 25/04/2030) [K] 8.13% Power Grid Corporation NCD (MD 25/04/2029) [J] 8.13% Power Grid Corporation NCD (MD 25/04/2027) [H] 8.13% Power Grid Corporation NCD (MD 25/04/2028) [I] 7.52% NHPC Ltd NCD SR-V2 STRRP E (MD 06/06/2027) 7.85% Power Finance Corpn. Ltd. NCDpfc-Bs-177 (MD 03/04/2028) 7.75% Sundaram Home Finance Ltd NCD Series 315	0.05 0.04 0.04 0.04 0.04 0.04 0.04 0.04 0.04
8.40% Nuclear Power Corp Of India Ltd (E) (MD 28/11/2029) SE 8.55% Power Finance Corpn. Ltd. NCD (09/12/2021) Series 124 8.50% NHPC Ltd NCD SR-T STRRP L (MD 14/07/2030) 8.13% Power Grid Corporation NCD (MD 25/04/2031) [L] 9.00 HDPC Ltd. NCD (MD 29/11/2028) Series U-005 8.13% Power Grid Corporation NCD (MD 25/04/2030) [K] 8.13% Power Grid Corporation NCD (MD 25/04/2029) [J] 8.13% Power Grid Corporation NCD (MD 25/04/2029) [J] 8.13% Power Grid Corporation NCD (MD 25/04/2029) [J] 7.52% NHPC Ltd NCD SR-V2 STRRP E (MD 06/06/2027) 7.85% Power Finance Corpn. Ltd. NCDpfc-Bs-177 (MD 03/04/2028) 7.75% Sundaram Home Finance Ltd NCD Series 315 13/02/2023	0.05 0.04 0.04 0.04 0.04 0.04 0.04 0.04 0.04 0.03
8.40% Nuclear Power Corp Of India Ltd (E) (MD 28/11/2029) SE 8.55% Power Finance Corpn. Ltd. NCD (09/12/2021) Series 124 8.50% NHPC Ltd NCD SR-T STRRP L (MD 14/07/2030) 8.13% Power Grid Corporation NCD (MD 25/04/2031) [L] 9.00 HDPC Ltd. NCD (MD 29/11/2028) Series U-005 8.13% Power Grid Corporation NCD (MD 25/04/2030) [K] 8.13% Power Grid Corporation NCD (MD 25/04/2029) [J] 8.13% Power Grid Corporation NCD (MD 25/04/2029) [J] 8.13% Power Grid Corporation NCD (MD 25/04/2029) [J] 7.52% NHPC Ltd NCD SR-V2 STRRP E (MD 06/06/2027) 7.85% Power Finance Corpn. Ltd. NCDpfc-Bs-177 (MD 03/04/2028) 7.75% Sundaram Home Finance Ltd NCD Series 315 13/02/2023 9.00% Export Import Bank 0f India NCD (MD 07/02/2022)	0.05 0.04 0.04 0.04 0.04 0.04 0.04 0.04 0.04 0.04
8.40% Nuclear Power Corp Of India Ltd (E) (MD 28/11/2029) SE 8.55% Power Finance Corpn. Ltd. NCD (09/12/2021) Series 124 8.50% NHPC Ltd NCD SR-T STRRP L (MD 14/07/2030) 8.13% Power Grid Corporation NCD (MD 25/04/2031) [L] 9.00 HDFC Ltd. NCD (MD 29/11/2028) Series U-005 8.13% Power Grid Corporation NCD (MD 25/04/2030) [K] 8.13% Power Grid Corporation NCD (MD 25/04/2029) [J] 8.13% Power Grid Corporation NCD (MD 25/04/2029) [J] 8.13% Power Grid Corporation NCD (MD 25/04/2028) [I] 7.52% NHPC Ltd NCD SR-V2 STRRP E (MD 06/06/2027) 7.85% Power Finance Corpn. Ltd. NCDpfc-Bs-177 (MD 03/04/2028) 7.75% Sundaram Home Finance Ltd NCD Series 315 13/02/2023 9.00% Export Import Bank 0f India NCD (MD 07/02/2022) Power Finance Corporation Ltd Tx SR-19 ZCB	0.05 0.04 0.04 0.04 0.04 0.04 0.04 0.04 0.04 0.03
8.40% Nuclear Power Corp Of India Ltd (E) (MD 28/11/2029) SE 8.55% Power Finance Corpn. Ltd. NCD (09/12/2021) Series 124 8.50% NHPC Ltd NCD SR-T STRRP L (MD 14/07/2030) 8.13% Power Grid Corporation NCD (MD 25/04/2031) [L] 9.00 HDFC Ltd. NCD (MD 29/11/2028) Series U-005 8.13% Power Grid Corporation NCD (MD 25/04/2030) [K] 8.13% Power Grid Corporation NCD (MD 25/04/2029) [J] 8.13% Power Grid Corporation NCD (MD 25/04/2029) [J] 8.13% Power Grid Corporation NCD (MD 25/04/2029) [J] 7.52% NHPC Ltd NCD SR-V2 STRRP E (MD 06/06/2027) 7.85% Power Finance Corpn. Ltd. NCDpfc-Bs-177 (MD 03/04/2028) 7.75% Sundaram Home Finance Ltd NCD Series 315 13/02/2023 9.00% Export Import Bank 0f India NCD (MD 07/02/2022) Power Finance Corporation Ltd Tx SR-19 ZCB (MD 30/12/2022)	0.05 0.04 0.04 0.04 0.04 0.04 0.04 0.04 0.03 0.03 0.03
8.40% Nuclear Power Corp Of India Ltd (E) (MD 28/11/2029) SE 8.55% Power Finance Corpn. Ltd. NCD (09/12/2021) Series 124 8.50% NHPC Ltd NCD SR-T STRRP L (MD 14/07/2030) 8.13% Power Grid Corporation NCD (MD 25/04/2031) [L] 9.00 HDFC Ltd. NCD (MD 29/11/2028) Series U-005 8.13% Power Grid Corporation NCD (MD 25/04/2030) [K] 8.13% Power Grid Corporation NCD (MD 25/04/2029) [J] 8.13% Power Grid Corporation NCD (MD 25/04/2029) [J] 8.13% Power Grid Corporation NCD (MD 25/04/2029) [H] 8.13% Power Grid Corporation NCD (MD 25/04/2028) [I] 7.52% NHPC Ltd NCD SR-V2 STRRP E (MD 06/06/2027) 7.85% Power Finance Corpn. Ltd. NCDpfc-Bs-177 (MD 03/04/2028) 7.75% Sundaram Home Finance Ltd NCD Series 315 13/02/2023 9.00% Export Import Bank 0f India NCD (MD 07/02/2022) Power Finance Corporation Ltd Tx SR-19 ZCB (MD 30/12/2022) 7.40% HDFC Ltd NCD (MD 28/02/2030)	0.05 0.04 0.04 0.04 0.04 0.04 0.04 0.04 0.03 0.03 0.03
8.40% Nuclear Power Corp Of India Ltd (E) (MD 28/11/2029) SE 8.55% Power Finance Corpn. Ltd. NCD (09/12/2021) Series 124 8.50% NHPC Ltd NCD SR-T STRRP L (MD 14/07/2030) 8.13% Power Grid Corporation NCD (MD 25/04/2031) [L] 9.00 HDFC Ltd. NCD (MD 29/11/2028) Series U-005 8.13% Power Grid Corporation NCD (MD 25/04/2030) [K] 8.13% Power Grid Corporation NCD (MD 25/04/2029) [J] 8.13% Power Grid Corporation NCD (MD 25/04/2029) [J] 8.13% Power Grid Corporation NCD (MD 25/04/2029) [I] 7.52% NHPC Ltd NCD SR-V2 STRRP E (MD 06/06/2027) 7.85% Power Finance Corpn. Ltd. NCDpfc-Bs-177 (MD 03/04/2028) 7.75% Sundaram Home Finance Ltd NCD Series 315 13/02/2023 9.00% Export Import Bank 0f India NCD (MD 07/02/2022) Power Finance Corporation Ltd Tx SR-19 ZCB (MD 30/12/2022) 7.40% HDFC Ltd NCD (MD 28/02/2030) 8.93% Power Grid Corporation Of India Ltd NCD	0.05 0.04 0.04 0.04 0.04 0.04 0.04 0.04 0.03 0.03 0.03
8.40% Nuclear Power Corp Of India Ltd (E) (MD 28/11/2029) SE 8.55% Power Finance Corpn. Ltd. NCD (09/12/2021) Series 124 8.50% NHPC Ltd NCD SR-T STRRP L (MD 14/07/2030) 8.13% Power Grid Corporation NCD (MD 25/04/2031) [L] 9.00 HDFC Ltd. NCD (MD 29/11/2028) Series U-005 8.13% Power Grid Corporation NCD (MD 25/04/2030) [K] 8.13% Power Grid Corporation NCD (MD 25/04/2029) [J] 8.13% Power Grid Corporation NCD (MD 25/04/2029) [J] 8.13% Power Grid Corporation NCD (MD 25/04/2029) [I] 7.52% NHPC Ltd NCD SR-V2 STRRP E (MD 06/06/2027) 7.85% Power Finance Corpn. Ltd. NCDpfc-Bs-177 (MD 03/04/2028) 7.75% Sundaram Home Finance Ltd NCD Series 315 13/02/2023 9.00% Export Import Bank 0f India NCD (MD 07/02/2022) Power Finance Corporation Ltd Tx SR-19 ZCB (MD 30/12/2022) 7.40% HDFC Ltd NCD (MD 28/02/2030)	0.05 0.04 0.04 0.04 0.04 0.04 0.04 0.04 0.03 0.03 0.03 0.03
8.40% Nuclear Power Corp Of India Ltd (E) (MD 28/11/2029) SE 8.55% Power Finance Corpn. Ltd. NCD (09/12/2021) Series 124 8.50% NHPC Ltd NCD SR-T STRRP L (MD 14/07/2030) 8.13% Power Grid Corporation NCD (MD 25/04/2031) [L] 9.00 HDFC Ltd. NCD (MD 29/11/2028) Series U-005 8.13% Power Grid Corporation NCD (MD 25/04/2030) [K] 8.13% Power Grid Corporation NCD (MD 25/04/2029) [J] 8.13% Power Grid Corporation NCD (MD 25/04/2029) [J] 8.13% Power Grid Corporation NCD (MD 25/04/2028) [I] 7.52% NHPC Ltd NCD SR-V2 STRRP E (MD 06/06/2027) 7.85% Power Finance Corpn. Ltd. NCDpfc-Bs-177 (MD 03/04/2028) 7.75% Sundaram Home Finance Ltd NCD Series 315 13/02/2023 9.00% Export Import Bank Of India NCD (MD 07/02/2022) Power Finance Corporation Ltd Tx SR-19 ZCB (MD 30/12/2022) 7.40% HDFC Ltd NCD (MD 28/02/2030) 8.93% Power Grid Corporation Of India Ltd NCD (MD 20/10/2029)	0.05 0.04 0.04 0.04 0.04 0.04 0.04 0.04 0.03 0.03 0.03

8.93% Power Grid Corporation Of India Ltd NCD (MD 20/10/2028)	0.03
8.93% Power Grid Corporation Of India Ltd NCD	0.02
(MD 20/10/2026) 8.93% Power Grid Corporation Of India Ltd NCD	
(MD 20/10/2024)	0.02
8.93% Power Grid Corporation Of India Ltd NCD (MD 20/10/2023)	0.02
8.84% Power Finance Corporation Ltd NCD (MD 04/03/2023)	0.02
8.93% Power Grid Corporation Of India Ltd NCD	0.02
(MD 20/10/2022) 8.05% HDFC Ltd NCD (MD 20/06/2022)	0.02
8.93% Power Grid Corporation Of India Ltd NCD (MD 20/10/2021)	0.02
9.37% Power Finance Corporation Ltd NCD	0.02
(MD 19/08/2024) 9.24% LIC Housing Finance Ltd NCD (MD 30/09/2024)	0.02
8.98% Power Finance Corpn Ltd NCD (MD 08/10/24)	0.02
Put (08/10/1)	
7.79% REC Limited NCD 2030 (MD 21/05/2030)	0.02
7.52% NHPC Ltd NCD SR-V2 STRRP A (MD 06/06/2023)	0.02
7.50% Tata Motors Ltd NCD (MD 22/06/2022)	0.02
7.20% Power Finance Corpn. Ltd. NCD (MD 10/08/2035)	0.02
9.36% Power Finance Corpn. Ltd. NCD (MD 01/08/2021) 9.90% HDFC Ltd. (MD 11/11/2021)	0.01
8.70% Power Finance Corporation Ltd. NCD	0.01
(MD 14/05/2025)	0.005
8.49% NTPC Ltd Bonus NCD Part Redemption MD (25/03/2025) (FV)	0.002
8.55% HDFC Ltd NCD (MD 27/03/2029)	0.002
8.40% Power Grid Corporation NCD (MD 27/05/2023) [E] 5.50% Britannia Bonus NCD (MD 03/06/2024)	0.002
Equity	31.62
Reliance Industries Limited	2.63
HDFC Bank Limited	2.57
Infosys Limited	2.25
ICICI Bank Limited	1.82
Housing Development Finance Corporation	1.73
	1./ J
Tata Consultancy Services Limited	1.31
Tata Consultancy Services Limited	1.31
Tata Consultancy Services Limited Hindustan Unilever Limited	1.31 0.87
Tata Consultancy Services Limited Hindustan Unilever Limited Kotak Mahindra Bank Limited Axis Bank Limited Larsen And Toubro Limited	1.31 0.87 0.86 0.82 0.77
Tata Consultancy Services Limited Hindustan Unilever Limited Kotak Mahindra Bank Limited Axis Bank Limited Larsen And Toubro Limited State Bank Of India	1.31 0.87 0.86 0.82
Tata Consultancy Services Limited Hindustan Unilever Limited Kotak Mahindra Bank Limited Axis Bank Limited Larsen And Toubro Limited State Bank Of India ITC Limited	1.31 0.87 0.86 0.82 0.77 0.74 0.68
Tata Consultancy Services Limited Hindustan Unilever Limited Kotak Mahindra Bank Limited Axis Bank Limited Larsen And Toubro Limited State Bank Of India ITC Limited Bajaj Finance Limited	1.31 0.87 0.86 0.82 0.77 0.74 0.68 0.61
Tata Consultancy Services Limited Hindustan Unilever Limited Kotak Mahindra Bank Limited Axis Bank Limited Larsen And Toubro Limited State Bank Of India ITC Limited Bajaj Finance Limited Asian Paints Limited	1.31 0.87 0.86 0.82 0.77 0.74 0.68 0.61 0.53
Tata Consultancy Services Limited Hindustan Unilever Limited Kotak Mahindra Bank Limited Axis Bank Limited Larsen And Toubro Limited State Bank Of India ITC Limited Bajaj Finance Limited Asian Paints Limited HCL Technologies Limited	1.31 0.87 0.86 0.82 0.77 0.74 0.68 0.61 0.53
Tata Consultancy Services Limited Hindustan Unilever Limited Kotak Mahindra Bank Limited Axis Bank Limited Larsen And Toubro Limited State Bank Of India ITC Limited Bajaj Finance Limited Asian Paints Limited HCL Technologies Limited Bharti Airtel Limited	1.31 0.87 0.86 0.82 0.77 0.74 0.68 0.61 0.53 0.49
Tata Consultancy Services Limited Hindustan Unilever Limited Kotak Mahindra Bank Limited Axis Bank Limited Larsen And Toubro Limited State Bank Of India ITC Limited Bajaj Finance Limited HCL Technologies Limited HCL Technologies Limited Bharti Airtel Limited Ultratech Cement Limited	1.31 0.87 0.86 0.82 0.77 0.74 0.68 0.61 0.53 0.49 0.49
Tata Consultancy Services Limited Hindustan Unilever Limited Kotak Mahindra Bank Limited Axis Bank Limited Larsen And Toubro Limited State Bank Of India ITC Limited Bajaj Finance Limited HCL Technologies Limited HCL Technologies Limited Bharti Airtel Limited Ultratech Cement Limited Maruti Suzuki India Limited	1.31 0.87 0.86 0.82 0.77 0.74 0.68 0.61 0.53 0.49 0.49 0.40
Tata Consultancy Services Limited Hindustan Unilever Limited Kotak Mahindra Bank Limited Axis Bank Limited Larsen And Toubro Limited State Bank Of India ITC Limited Bajaj Finance Limited Asian Paints Limited HCL Technologies Limited HCL Technologies Limited Bharti Airtel Limited Ultratech Cement Limited Maruti Suzuki India Limited Tata Steel Limited	1.31 0.87 0.86 0.82 0.77 0.74 0.68 0.61 0.53 0.49 0.49 0.40 0.37
Tata Consultancy Services Limited Hindustan Unilever Limited Kotak Mahindra Bank Limited Axis Bank Limited Larsen And Toubro Limited State Bank Of India ITC Limited Bajaj Finance Limited HCL Technologies Limited HCL Technologies Limited Bharti Airtel Limited Ultratech Cement Limited Maruti Suzuki India Limited	1.31 0.87 0.86 0.82 0.77 0.74 0.68 0.61 0.53 0.49 0.49 0.40
Tata Consultancy Services Limited Hindustan Unilever Limited Kotak Mahindra Bank Limited Axis Bank Limited Larsen And Toubro Limited State Bank Of India ITC Limited Bajaj Finance Limited Bajaj Finance Limited HCL Technologies Limited HCL Technologies Limited Ultratech Cement Limited Maruti Suzuki India Limited Tata Steel Limited Tata Motors Limited	1.31 0.87 0.86 0.82 0.77 0.74 0.68 0.61 0.53 0.49 0.49 0.40 0.37 0.36
Tata Consultancy Services Limited Hindustan Unilever Limited Kotak Mahindra Bank Limited Axis Bank Limited Larsen And Toubro Limited State Bank Of India ITC Limited Bajaj Finance Limited Bajaj Finance Limited HCL Technologies Limited HCL Technologies Limited Ultratech Cement Limited Maruti Suzuki India Limited Tata Steel Limited Tata Motors Limited Mahindra And Mahindra Limited	1.31 0.87 0.86 0.82 0.77 0.74 0.68 0.61 0.53 0.49 0.40 0.37 0.36 0.36
Tata Consultancy Services Limited Hindustan Unilever Limited Kotak Mahindra Bank Limited Axis Bank Limited Larsen And Toubro Limited State Bank Of India ITC Limited Bajaj Finance Limited Bajaj Finance Limited HCL Technologies Limited HCL Technologies Limited HCL Technologies Limited Bharti Airtel Limited Ultratech Cement Limited Maruti Suzuki India Limited Tata Steel Limited Tata Motors Limited Mahindra And Mahindra Limited Sun Pharmaceuticals Industries Limited	1.31 0.87 0.86 0.82 0.77 0.74 0.68 0.61 0.53 0.49 0.40 0.37 0.36 0.35 0.34
Tata Consultancy Services Limited Hindustan Unilever Limited Kotak Mahindra Bank Limited Axis Bank Limited Larsen And Toubro Limited State Bank Of India ITC Limited Bajaj Finance Limited Asian Paints Limited HCL Technologies Limited HCL Technologies Limited HCL Technologies Limited Bharti Airtel Limited Ultratech Cement Limited Maruti Suzuki India Limited Tata Steel Limited Tata Motors Limited Mahindra And Mahindra Limited Sun Pharmaceuticals Industries Limited Sona BLW Precision Forging	1.31 0.87 0.86 0.82 0.77 0.74 0.68 0.61 0.53 0.49 0.49 0.37 0.36 0.36 0.35
Tata Consultancy Services Limited Hindustan Unilever Limited Kotak Mahindra Bank Limited Axis Bank Limited Larsen And Toubro Limited State Bank Of India ITC Limited Bajaj Finance Limited Asian Paints Limited HCL Technologies Limited HCL Technologies Limited HCL Technologies Limited Bharti Airtel Limited Ultratech Cement Limited Maruti Suzuki India Limited Tata Steel Limited Tata Motors Limited Mahindra And Mahindra Limited Sun Pharmaceuticals Industries Limited Sona BLW Precision Forging Indian Bank	1.31 0.87 0.86 0.82 0.77 0.74 0.68 0.61 0.53 0.49 0.40 0.37 0.36 0.36 0.35 0.34 0.33
Tata Consultancy Services Limited Hindustan Unilever Limited Kotak Mahindra Bank Limited Axis Bank Limited Larsen And Toubro Limited State Bank Of India ITC Limited Bajaj Finance Limited Asian Paints Limited HCL Technologies Limited HCL Technologies Limited HCL Technologies Limited Ultratech Cement Limited Maruti Suzuki India Limited Tata Steel Limited Tata Steel Limited Mahindra And Mahindra Limited Son BLW Precision Forging Indian Bank Wipro Limited	1.31 0.87 0.86 0.82 0.77 0.74 0.68 0.61 0.53 0.49 0.40 0.37 0.36 0.36 0.35 0.34 0.33 0.33
Tata Consultancy Services Limited Hindustan Unilever Limited Kotak Mahindra Bank Limited Axis Bank Limited Larsen And Toubro Limited State Bank Of India ITC Limited Bajaj Finance Limited Asian Paints Limited HCL Technologies Limited HCL Technologies Limited HCL Technologies Limited Ultratech Cement Limited Maruti Suzuki India Limited Tata Steel Limited Tata Motors Limited Mahindra And Mahindra Limited Sun Pharmaceuticals Industries Limited Sona BLW Precision Forging Indian Bank Wipro Limited Bajaj Finserv Limited	1.31 0.87 0.86 0.82 0.77 0.74 0.68 0.61 0.53 0.49 0.49 0.40 0.37 0.36 0.35 0.34 0.33 0.30 0.30 0.30
Tata Consultancy Services Limited Hindustan Unilever Limited Kotak Mahindra Bank Limited Axis Bank Limited Larsen And Toubro Limited State Bank Of India ITC Limited Bajaj Finance Limited Bajaj Finance Limited HCL Technologies Limited HCL Technologies Limited HCL Technologies Limited Harti Airtel Limited Ultratech Cement Limited Maruti Suzuki India Limited Tata Steel Limited Tata Motors Limited Mahindra And Mahindra Limited Sun Pharmaceuticals Industries Limited Sona BLW Precision Forging Indian Bank Wipro Limited Bajaj Finserv Limited Titan Company Limited Tech Mahindra Limited Tech Mahindra Limited	1.31 0.87 0.86 0.82 0.77 0.74 0.68 0.61 0.53 0.49 0.40 0.37 0.36 0.35 0.34 0.33 0.30 0.30 0.28 0.28 0.26
Tata Consultancy Services Limited Hindustan Unilever Limited Kotak Mahindra Bank Limited Axis Bank Limited Larsen And Toubro Limited State Bank Of India ITC Limited Bajaj Finance Limited HCL Technologies Limited HCL Technologies Limited HCL Technologies Limited HCL Technologies Limited Harti Airtel Limited Ultratech Cement Limited Maruti Suzuki India Limited Tata Steel Limited Tata Motors Limited Mahindra And Mahindra Limited Sun Pharmaceuticals Industries Limited Sona BLW Precision Forging Indian Bank Wipro Limited Bajaj Finserv Limited Titan Company Limited Tech Mahindra Limited Tech Mahindra Limited Tech Mahindra Limited	1.31 0.87 0.86 0.82 0.77 0.74 0.68 0.61 0.53 0.49 0.40 0.37 0.36 0.35 0.34 0.33 0.30 0.30 0.28 0.28 0.26 0.26
Tata Consultancy Services Limited Hindustan Unilever Limited Kotak Mahindra Bank Limited Axis Bank Limited Larsen And Toubro Limited State Bank Of India ITC Limited Bajaj Finance Limited Asian Paints Limited HCL Technologies Limited HCL Technologies Limited HCL Technologies Limited Ultratech Cement Limited Maruti Suzuki India Limited Tata Steel Limited Tata Steel Limited Mahindra And Mahindra Limited Sona BLW Precision Forging Indian Bank Wipro Limited Bajaj Finserv Limited Titan Company Limited Power Grid Corporation Of India Limited Dr Reddy Laboratories NTPC Limited	1.31 0.87 0.86 0.82 0.77 0.74 0.68 0.61 0.53 0.49 0.40 0.37 0.36 0.35 0.34 0.33 0.30 0.30 0.28 0.26 0.26
Tata Consultancy Services Limited Hindustan Unilever Limited Kotak Mahindra Bank Limited Axis Bank Limited Larsen And Toubro Limited State Bank Of India ITC Limited Bajaj Finance Limited Asian Paints Limited HCL Technologies Limited HCL Technologies Limited Bharti Airtel Limited Ultratech Cement Limited Ultratech Cement Limited Maruti Suzuki India Limited Tata Motors Limited Tata Motors Limited Sun Pharmaceuticals Industries Limited Sun Pharmaceuticals Industries Limited Sona BLW Precision Forging Indian Bank Wipro Limited Bajaj Finserv Limited Titan Company Limited Tech Mahindra Limited Power Grid Corporation Of India Limited Dr Reddy Laboratories NTPC Limited Nestle India Limited	1.31 0.87 0.86 0.82 0.77 0.74 0.68 0.61 0.53 0.49 0.49 0.37 0.36 0.35 0.34 0.35 0.39 0.28 0.28 0.26 0.26 0.26
Tata Consultancy Services Limited Hindustan Unilever Limited Kotak Mahindra Bank Limited Axis Bank Limited Larsen And Toubro Limited State Bank Of India ITC Limited Bajaj Finance Limited Asian Paints Limited HCL Technologies Limited Bharti Airtel Limited Ultratech Cement Limited Maruti Suzuki India Limited Tata Steel Limited Tata Motors Limited Mahindra And Mahindra Limited Sun Pharmaceuticals Industries Limited Sona BLW Precision Forging Indian Bank Wipro Limited Bajaj Finserv Limited Tech Mahindra Limited	1.31 0.87 0.86 0.82 0.77 0.74 0.68 0.61 0.53 0.49 0.49 0.40 0.37 0.36 0.35 0.34 0.33 0.30 0.28 0.28 0.26 0.26 0.26 0.26 0.25
Tata Consultancy Services Limited Hindustan Unilever Limited Kotak Mahindra Bank Limited Axis Bank Limited Larsen And Toubro Limited State Bank Of India ITC Limited Bajaj Finance Limited Asian Paints Limited HCL Technologies Limited Bharti Airtel Limited Ultratech Cement Limited Maruti Suzuki India Limited Tata Steel Limited Tata Motors Limited Mahindra And Mahindra Limited Sun Pharmaceuticals Industries Limited Sona BLW Precision Forging Indian Bank Wipro Limited Bajaj Finserv Limited Tech Mahindra Limited	1.31 0.87 0.86 0.82 0.77 0.74 0.68 0.61 0.53 0.49 0.49 0.40 0.37 0.36 0.35 0.34 0.33 0.30 0.28 0.26 0.26 0.26 0.26 0.26 0.25 0.23
Tata Consultancy Services Limited Hindustan Unilever Limited Kotak Mahindra Bank Limited Axis Bank Limited Larsen And Toubro Limited State Bank Of India ITC Limited Bajaj Finance Limited Bajaj Finance Limited HCL Technologies Limited HCL Technologies Limited HCL Technologies Limited HCL Technologies Limited Ultratech Cement Limited Ultratech Cement Limited Tata Steel Limited Tata Steel Limited Tata Motors Limited Sun Pharmaceuticals Industries Limited Sona BLW Precision Forging Indian Bank Wipro Limited Bajaj Finserv Limited Titan Company Limited Tech Mahindra Limited Tech Mahindra Limited Power Grid Corporation Of India Limited Dr Reddy Laboratories NTPC Limited Hindalco Industries Limited Indusind Bank Limited	1.31 0.87 0.86 0.82 0.77 0.68 0.61 0.53 0.49 0.49 0.40 0.37 0.36 0.35 0.34 0.33 0.30 0.28 0.28 0.26 0.26 0.26 0.26 0.25 0.25 0.22
Tata Consultancy Services Limited Hindustan Unilever Limited Kotak Mahindra Bank Limited Axis Bank Limited Larsen And Toubro Limited State Bank Of India ITC Limited Bajaj Finance Limited Bajaj Finance Limited HCL Technologies Limited HCL Technologies Limited HCL Technologies Limited Harti Airtel Limited Ultratech Cement Limited Maruti Suzuki India Limited Tata Steel Limited Tata Motors Limited Mahindra And Mahindra Limited Sun Pharmaceuticals Industries Limited Sona BLW Precision Forging Indian Bank Wipro Limited Titan Company Limited Tech Mahindra Limited Tech Mahindra Limited Power Grid Corporation Of India Limited Dr Reddy Laboratories NTPC Limited Indusind Bank Limited Divis Laboratories Limited	1.31 0.87 0.86 0.82 0.77 0.74 0.68 0.61 0.53 0.49 0.40 0.37 0.36 0.35 0.34 0.33 0.30 0.28 0.28 0.26 0.26 0.26 0.26 0.25 0.22
Tata Consultancy Services Limited Hindustan Unilever Limited Kotak Mahindra Bank Limited Axis Bank Limited Larsen And Toubro Limited State Bank Of India ITC Limited Bajaj Finance Limited Bajaj Finance Limited HCL Technologies Limited HCL Technologies Limited HCL Technologies Limited Harti Airtel Limited Ultratech Cement Limited Maruti Suzuki India Limited Tata Steel Limited Tata Motors Limited Mahindra And Mahindra Limited Sun Pharmaceuticals Industries Limited Sona BLW Precision Forging Indian Bank Wipro Limited Titan Company Limited Tech Mahindra Limited Tech Mahindra Limited Power Grid Corporation Of India Limited Dr Reddy Laboratories NTPC Limited Indusind Bank Limited Indusind Bank Limited Unist Limited Indusind Bank Limited Indusind Bank Limited	1.31 0.87 0.86 0.82 0.77 0.68 0.61 0.53 0.49 0.49 0.40 0.37 0.36 0.35 0.34 0.33 0.30 0.28 0.28 0.26 0.26 0.26 0.26 0.25 0.25 0.22
Tata Consultancy Services Limited Hindustan Unilever Limited Kotak Mahindra Bank Limited Axis Bank Limited Larsen And Toubro Limited State Bank Of India ITC Limited Bajaj Finance Limited Bajaj Finance Limited HCL Technologies Limited HCL Technologies Limited HCL Technologies Limited Harti Airtel Limited Ultratech Cement Limited Maruti Suzuki India Limited Tata Steel Limited Tata Motors Limited Mahindra And Mahindra Limited Sun Pharmaceuticals Industries Limited Sona BLW Precision Forging Indian Bank Wipro Limited Titan Company Limited Tech Mahindra Limited Tech Mahindra Limited Power Grid Corporation Of India Limited Dr Reddy Laboratories NTPC Limited Indusind Bank Limited Divis Laboratories Limited	1.31 0.87 0.86 0.82 0.77 0.74 0.68 0.61 0.53 0.49 0.40 0.37 0.36 0.35 0.34 0.33 0.30 0.39 0.28 0.26 0.26 0.26 0.26 0.26 0.25 0.22 0.22 0.22
Tata Consultancy Services Limited Hindustan Unilever Limited Kotak Mahindra Bank Limited Axis Bank Limited Larsen And Toubro Limited State Bank Of India ITC Limited Bajaj Finance Limited Asian Paints Limited HCL Technologies Limited HCL Technologies Limited HCL Technologies Limited Bharti Airtel Limited Ultratech Cement Limited Ultratech Cement Limited Maruti Suzuki India Limited Tata Motors Limited Tata Motors Limited Sun Pharmaceuticals Industries Limited Sun Pharmaceuticals Industries Limited Sun Pharmaceuticals Industries Limited Sona BLW Precision Forging Indian Bank Wipro Limited Bajaj Finserv Limited Titan Company Limited Tech Mahindra Limited Power Grid Corporation Of India Limited Dr Reddy Laboratories NTPC Limited Nestle India Limited Indusind Bank Limited Divis Laboratories Limited Cipla Limited FV 2 Adani Ports And Special Economic Zone Limited Bajaj Auto Limited	1.31 0.87 0.86 0.82 0.77 0.74 0.68 0.61 0.53 0.49 0.49 0.37 0.36 0.35 0.34 0.35 0.32 0.28 0.28 0.26 0.26 0.26 0.26 0.26 0.26 0.25 0.26 0.26 0.26 0.26 0.26 0.27 0.28 0.29 0.29 0.29 0.20 0.20 0.20 0.20 0.20 0.20 0.20 0.20 0.20 0.20 0.20 0.20 0.20 0.20 0.20 0.20 0.20 0.20 0.20 0.20 0.20 0.20 0.20 0.20 0.20 0.20 0.20 0.20 0.20 0.20 0.20 0.20 0.20 0.20 0.20 0.20 0.20 0.20 0.20 0.20 0.20 0.20 0.20 0.20 0.20 0.20 0.20 0.20 0.20 0.20 0.20 0.20 0.20 0.20 0.20 0.20 0.20 0.20 0.20 0.20 0.20 0.20 0.20 0.20 0.20 0.20 0.20 0.20 0.20 0.20 0.20 0.20 0.20 0.20 0.20 0.20 0.20 0.20 0.20 0.20 0.20 0.20 0.20 0.20 0.20 0.20 0.20 0.20 0.20 0.20 0.20 0.20 0.20 0.20 0.20 0.20 0.20 0.20 0.20 0.20 0.20 0.20 0.20 0.20 0.20 0.20 0.20 0.20 0.20 0.20 0.20 0.20 0.20 0.20 0.20 0.20 0.20 0.20 0.20 0.20 0.20 0.20 0.20 0.20 0.20 0.20 0.20 0.20 0.20 0.20 0.20 0.20 0.20 0.20 0.20 0.20 0.20 0.20 0.20 0.20 0.20 0.20 0.20 0.20 0.20 0.20 0.20 0.20 0.20 0.20 0.20 0.20 0.20 0.20 0.20 0.20 0.20 0.20 0.20 0.20 0.20 0.20 0.20 0.20 0.20 0.20 0.20 0.20 0.20 0.20 0.20 0.20 0.20 0.20 0.20 0.20 0.20 0.20 0.20 0.20 0.20 0.20 0.20 0.20 0.20 0.20 0.20 0.20 0.20 0.20 0.20 0.20 0.20 0.20 0.20 0.20 0.20 0.20 0.20 0.20 0.20 0.20 0.20 0.20 0.20 0.20 0.20 0.20 0.20 0.20 0.20 0.20 0.20 0.20 0.20 0.20 0.20 0.20 0.20 0.20 0.20 0.20 0.20 0.20 0.20 0.20 0.20 0.20 0.20 0.20 0.20 0.20 0.20 0.20 0.20 0.20 0.20 0.20 0.20 0.20 0.20 0.20 0.20 0.20 0.20 0.20 0.20 0.20 0.20 0.20 0.20 0.20 0.20 0.20 0.20 0.20 0.20 0.20 0.20 0.20 0.20 0.20 0.20 0.20 0.20 0.20 0.20 0.20 0.20 0.20 0.20 0.20 0.20 0.20 0.20 0.20 0.20 0.20 0.20 0.20 0.20 0.20 0.20 0.20 0.20 0.20 0.20 0.20 0.20 0.20 0.20 0.20 0.20 0.20 0.20 0.20 0.20 0.20 0.20 0.20 0.20 0.20 0.20 0.20 0.20
Tata Consultancy Services Limited Hindustan Unilever Limited Kotak Mahindra Bank Limited Axis Bank Limited Larsen And Toubro Limited State Bank Of India ITC Limited Bajaj Finance Limited Asian Paints Limited HCL Technologies Limited HCL Technologies Limited HCL Technologies Limited HCL Technologies Limited Horati Airtel Limited Ultratech Cement Limited Maruti Suzuki India Limited Tata Steel Limited Tata Motors Limited Mahindra And Mahindra Limited Sun Pharmaceuticals Industries Limited Sona BLW Precision Forging Indian Bank Wipro Limited Bajaj Finserv Limited Titan Company Limited Tech Mahindra Limited Power Grid Corporation Of India Limited Power Grid Corporation Of India Limited Pore Reddy Laboratories NTPC Limited Nestle India Limited Hindalco Industries Limited Indusind Bank Limited Divis Laboratories Limited Indusind Bank Limited Divis Laboratories Limited Bajaj Auto Limited	1.31 0.87 0.86 0.82 0.77 0.74 0.68 0.61 0.53 0.49 0.49 0.40 0.37 0.36 0.35 0.34 0.33 0.30 0.28 0.28 0.26 0.26 0.26 0.26 0.25 0.22 0.22 0.22 0.21 0.21
Tata Consultancy Services Limited Hindustan Unilever Limited Kotak Mahindra Bank Limited Axis Bank Limited Larsen And Toubro Limited State Bank Of India ITC Limited Bajaj Finance Limited Asian Paints Limited HCL Technologies Limited HCL Technologies Limited Bharti Airtel Limited Ultratech Cement Limited Ultratech Cement Limited Asian Maruti Suzuki India Limited Tata Steel Limited Tata Motors Limited Mahindra And Mahindra Limited Sun Pharmaceuticals Industries Limited Sona BLW Precision Forging Indian Bank Wipro Limited Bajaj Finserv Limited Tech Mahindra Limited Power Grid Corporation Of India Limited Dr Reddy Laboratories NTPC Limited Nestle India Limited Indusind Bank Limited Indusind Bank Limited Divis Laboratories Limited Indusind Bank Limited Divis Laboratories Limited Bajaj Ato Limited Divis Laboratories Limited HDFC Standard Life Insurance Company Limited Bajaj Adani Ports And Special Economic Zone Limited Bajaj Auto Limited HDFC Standard Life Insurance Company Limited Tata Consumer Products Ltd	1.31 0.87 0.86 0.82 0.77 0.74 0.68 0.61 0.53 0.49 0.49 0.40 0.37 0.36 0.35 0.34 0.33 0.30 0.28 0.26 0.26 0.26 0.26 0.25 0.22 0.22 0.21 0.21 0.21

Oil And Natural Gas Corporation Limited	0.16
UPL Limited	0.16
EPL Limited	0.15
Bharat Petroleum Corporation Limited	0.15
Bharat Forge Limited FV 2	0.15
Shree Cement Limited	0.15
MTAR Technologies	0.15
Eicher Motors Limited	0.15
Bharat Electronics Limited	0.15
Hero Motocorp Limited	0.15
Britannia Industries Limited	0.14
Crompton Greaves Consumer Electricals Limited	0.14
Aurobindo Pharma Limited	0.14
Shriram Transport Finance Company Limited	0.14
ICICI Lombard General Insurance Company Limited	0.14
Dabur India Limited	0.12
Indraprastha Gas Limited	0.13
Steel Authority Of India Limited	0.13
GAIL (India) Limited	0.13
Info Edge (India) Ltd	0.12
Tata Power Company Limited	0.12
Marico Limited	0.12
Asian Hotels (East) Limited	0.12
Aditya Birla Capital Limited	0.1
Container Corporation Of India Limited	0.1
Karur Vysya Bank Limited	0.1
Piramal Enterprises Limited	0.1
Lupin Limited	0.1
Indian Oil Corporation Limited	0.10
ICICI Prudential Life Insurance Company Limited	0.10
Jubilant Foodworks Limited	0.10
PI Industries Limited	0.0
Voltas Limited	0.09
Ujjivan Small Finance Bank Ltd	0.0
Colgate Palmolive India Limited	0.0
Hindustan Petroleum Corporation Limited FV 10	0.0
Zee Entertainment Enterprises Limited	0.0
Ashok Leyland Limited FV 1	0.0
Bharti Infratel Limited	0.0
JSW Steels Limited	0.0
Page Industries Limited	0.08
DLF Limited	0.0
MRF Limited	0.0
Petronet LNG Limited	0.0
Power Finance Corporation Limited	0.0
6% Zee Entertainment Enterprises Ltd Cum Red Non Con Preferene share	0.0
MMI. Deposits. CBLO & Others	4.2

MMI, Deposits, CBLO & Others	4.24
TREP - 01 July 2021	2.17
Bajaj Housing Finance Ltd CP (MD 22/02/2022).	0.36
Cash & Cash Equivalent	1.71

	Creator Fund	
	Government Securities	17.35
ĺ	5.15% GOI 2025 (MD 09/11/2025)	6.60
	7.69% GOI 2043 (MD 17/06/2043)	2.11
	6.97% GOI 2026 (MD 06/09/2026)	1.95
	7.88% GOI 2030 (MD 19/03/2030)	1.02
	7.57% GOI (MD 17/06/2033)	1.00
	0% Strips GOI 2040(MD 02/01/2026)	0.78
	0% Strips GOI 2040(MD 02/07/2026)	0.76
	8.13% GOI (MD 21/09/2022)	0.63
	0% Strips GOI 2040(MD 02/07/2029)	0.60
	0% Strips GOI 2040(MD 02/01/2027)	0.46
	8.20% GOI 2025 (MD 24/09/2025)	0.41
	8.30% GOI 2040 (MD 02/07/2040)	0.29
	7.95% GOI 2032 (28.08.2032)	0.29
	8.20% GOI (MD 15/02/2022)	0.26
	8.08% GOI (MD 02/08/2022)	0.19
i		
	Corporate Debt	25.47

	Corporate Debt	25.47
	5.50% Indian Oil Corpn. Ltd. NCD (MD 20/10/2025)	5.16
	8.05% NTPC Ltd NCD (MD 05/05/2026)-Series 60	4.23
	6.90% Rural Electrification Corpn.Ltd.NCD	1.50
	(MD 31/01/2031) 204A	1.30
	8.51% NABARD NCD (MD 19/12/2033) Series LTIF 3C	1.40
	7.34% Power Finance Corpn. Ltd. NCD (MD 29/09/2035)	1.35
	9.475% Aditya Birla Finance Ltd NCD G-8	1 26
ı	(MD 18/03/2022)	1.20
	8.02% BPCL Ltd NCD (MD 11/03/2024)	1.19

	7.79% Power Finance Corpn. Ltd. NCD (MD 22/07/2030)	1.19
	7.69% BPCL Ltd NCD (MD 16/01/2023)-2018-Series I	1.17
	8.29% MTNL NCD (MD 28/11/2024) Series IV-D 2014	1.02
	7.85% Grasim Industries Ltd. NCD (MD 15/04/2024)	0.99
	7.89% Can Fin Homes Ltd. NCD MD (18/05/2022) Series 6	0.96
	8.72% Kotak Mahindra Bank Ltd NCD (MD 14/01/2022)	0.96
	6.67% HDFC Life Insurance Co Ltd Call(29/07/25)	0.83
	MD(29/07/30)	0.03
	9.39% Power Finance Corporation Ltd NCD	0.73
ļ	(MD 27/08/2024)	0.73
ļ	8.25% Indian Railway Fin Corp NCD (MD 28/02/2024)	0.60
	9.39% Power Finance Corporation Ltd NCD	N 54
ŀ	(MD 27/08/2029)	0.54
	7.99% LIC Housing Finance Ltd.NCD (MD 12/07/2029)	0.40
ŀ	[Put120721]	
Į	5.50% Britannia Bonus NCD (MD 03/06/2024)	0.001
١	Equity	49.26
l	· '	
ŀ	Reliance Industries Limited	4.42
	HDFC Bank Limited	4.10

[Put120721]	0.40
5.50% Britannia Bonus NCD (MD 03/06/2024)	0.001
Equity	49.26
Reliance Industries Limited	4.42
HDFC Bank Limited	4.10
Infosys Limited	3.90
Housing Development Finance Corporation	2.92
ICICI Bank Limited	2.90
Tata Consultancy Services Limited	2.04
Hindustan Unilever Limited	1.57
Kotak Mahindra Bank Limited	1.49
Axis Bank Limited	1.32
Larsen And Toubro Limited	1.24
ITC Limited State Pank Of India	1.11 1.10
State Bank Of India Bajaj Finance Limited	1.07
Bharti Airtel Limited	0.87
Asian Paints Limited	0.85
HCL Technologies Limited	0.81
Ultratech Cement Limited	0.74
Tata Steel Limited	0.69
Sun Pharmaceuticals Industries Limited	0.65
Maruti Suzuki India Limited	0.60
Tata Motors Limited	0.57
Mahindra And Mahindra Limited	0.55
Dr Reddy Laboratories	0.51
Steel Authority Of India Limited Divis Laboratories Limited	0.49
Cipla Limited FV 2	0.46
Nestle India Limited	0.45
Sona Blw Precision Forging	0.44
Power Grid Corporation Of India Limited	0.43
NTPC Limited	0.42
Bajaj Auto Limited	0.40
Indusind Bank Limited	0.36
Adani Ports And Special Economic Zone Limited	0.35
GE Power India Limited	0.33
Bajaj Finserv Limited	0.33
Hindalco Industries Limited	0.33
Titan Company Limited Bharat Forge Limited FV 2	0.32
Dabur India Limited	0.29
Tata Consumer Products Ltd	0.29
Avenue Supermarts Limited	0.28
Bharat Petroleum Corporation Limited	0.28
L&T Technology Services Limited	0.28
UPL Limited	0.27
MTAR Technologies	0.26
Jubilant Foodworks Limited	0.26
Tech Mahindra Limited	0.25
EPL Limited	0.25
Tata Power Company Limited HDFC Standard Life Insurance Company Limited	0.25 0.25
SBI Cards And Payments Services Limited	0.23
Eicher Motors Limited	0.24
Aurobindo Pharma Limited	0.24
Shriram Transport Finance Company Limited	0.23
GAIL (India) Limited	0.23
Wipro Limited	0.22
Shree Cement Limited	0.22
Gujarat Gas Company Limited	0.22
Container Corporation Of India Limited	0.22
SBI Life Insurance Company Limited	0.19

Ambuja Cements Limited	0.19
Endurance Technologies Limited	0.18
Crompton Greaves Consumer Electricals Limited	0.17
Bharat Electronics Limited	0.17
Bajaj Consumer Care Ltd	0.16
Ashok Leyland Limited FV 1	0.14
Indraprastha Gas Limited	0.13
Indian Hotels Co. Limited	0.13
ICICI Prudential Life Insurance Company Limited	0.13
Indian Railway Catering And Tourism Corporation Lt	0.13
Cummins India Limited FV 2	0.13
Indian Oil Corporation Limited	0.12
Oil And Natural Gas Corporation Limited	0.11
MMI, Deposits, CBLO & Others	7.93
TREP - 01 July 2021	6.47
Cash & Cash Equivalent	1.45

0% STRIPS GOI 2036 (MD 07/12/2022)	0.62
364 Days Tbill (MD 06/01/2022)	0.60
6.10% State Developement -Karnataka 2021 (MD 11/12/2021)	0.44
8.20% GOI (MD 15/02/2022)	0.11
Corporate Debt	5.70
7.00% India Infradebt Ltd NCD (MD 12/11/2025)	2.26
0.000/ NADADD NGD (NAD 24/04/2022)	221

Magnifier Fund

corporate pent	3.70
7.00% India Infradebt Ltd NCD (MD 12/11/2025)	2.26
8.60% NABARD NCD (MD 31/01/2022)	2.24
8.55% Power Finance Corpn. Ltd. NCD	0.62
(09/12/2021) Series 124	0.02
6.99% HDFC Ltd NCD (MD 25/11/2021)	0.58
Equity	82.28

	Equity	82.28
	Infosys Limited	7.07
	Reliance Industries Limited	6.67
	HDFC Bank Limited	5.08
	Housing Development Finance Corporation	4.88
	ICICI Bank Limited	4.37
	Tata Consultancy Services Limited	3.69
	Hindustan Unilever Limited	2.82
	Larsen And Toubro Limited	2.35
	State Bank Of India	1.96
	ITC Limited	1.82
	Bajaj Finance Limited	1.76
	Kotak Mahindra Bank Limited	1.57
	Bharti Airtel Limited	1.53
	HCL Technologies Limited	1.509
	Axis Bank Limited	1.48
	Asian Paints Limited	1.39
	Ultratech Cement Limited	1.36
	Maruti Suzuki India Limited	1.23
	Tata Motors Limited	1.10
	Mahindra And Mahindra Limited	1.05
	Tata Steel Limited	0.98
	Mtar Technologies	0.93
	Bharat Electronics Limited	0.88
	Sun Pharmaceuticals Industries Limited	0.86
	Bharat Forge Limited FV 2	0.80
	Sona Blw Precision Forging	0.80
	Titan Company Limited	0.79
	Dr Reddy Laboratories	0.72
	Power Grid Corporation Of India Limited	0.71
	Wipro Limited	0.70
	Ambuja Cements Limited	0.70
	Divis Laboratories Limited	0.69
	Nestle India Limited	0.69
	Bharat Petroleum Corporation Limited	0.69
	Steel Authority Of India Limited	0.69
	Tata Power Company Limited	0.66
	NTPC Limited	0.66
	Hindalco Industries Limited	0.65
	Indusind Bank Limited	0.65
	Dabur India Limited	0.61
	Indian Railway Catering And Tourism Corporation Lt	0.60
	Cipla Limited FV 2	0.59
	Bajaj Finserv Limited	0.54
	UPL Limited	0.52
Ī		

MMI Denosits CBI O & Others	10.24
Container Corporation Of India Limited	0.24
Jubilant Foodworks Limited	0.37
Tata Consumer Products Ltd	0.40
Aurobindo Pharma Limited	0.40
DLF Limited	0.41
Shriram Transport Finance Company Limited	0.42
GMM Pfaudler Limited	0.42
HDFC Standard Life Insurance Company Limited	0.42
Fine Organics Ltd	0.43
Trent Ltd	0.44
Adani Ports And Special Economic Zone Limited	0.44
EPL Limited	0.45
Tata Chemicals Limited	0.45
Tech Mahindra Limited	0.46
United Breweries Limited	0.46
GAIL (India) Limited	0.46
Bajaj Auto Limited	0.46
Zee Entertainment Enterprises Limited	0.47
Endurance Technologies Limited	0.47
Honeywell Automation India Ltd	0.47
Glenmark Pharmaceuticals Limited	0.47
PI Industries Limited	0.49
Ashok Leyland Limited FV 1	0.50
Crompton Greaves Consumer Electricals Limited	0.50

Container Corporation of India Emilion	0.2 1
MMI, Deposits, CBLO & Others	10.24
ICICI Prudential Bank ETF	2.90
SBI-ETF Nifty Bank	2.62
TREP - 01 July 2021	1.67
NABARD Cd (MD 27/07/2021)	0.96
Nippon India ETF PSU Bank Bee	0.47
Aditya Birla Sun Life Banking ETF	0.42
Cash & Cash Equivalent	1.20

Maximiser Fund

Equity	89.67
Reliance Industries Limited	7.31
Infosys Limited	7.30
Housing Development Finance Corporation	5.58
HDFC Bank Limited	5.40
ICICI Bank Limited	4.10
Tata Consultancy Services Limited	4.02
Hindustan Unilever Limited	2.85
Larsen And Toubro Limited	2.53
ITC Limited	2.03
Bajaj Finance Limited	2.00
State Bank Of India	1.95
Kotak Mahindra Bank Limited	1.61
Bharti Airtel Limited	1.60
HCL Technologies Limited	1.58
Asian Paints Limited	1.52
Ultratech Cement Limited	1.51
Tata Steel Limited	1.25
Tata Motors Limited	1.24
Maruti Suzuki India Limited	1.23
Axis Bank Limited	1.23
Mahindra And Mahindra Limited	1.19
Mtar Technologies	1.05
Sun Pharmaceuticals Industries Limited	1.05
Titan Company Limited	0.92
Tech Mahindra Limited	0.92
Sona Blw Precision Forging	0.88
Ambuja Cements Limited	0.88
Dr Reddy Laboratories	0.88
Cipla Limited FV 2	0.87
Power Grid Corporation Of India Limited	0.85
Nestle India Limited	0.84
NTPC Limited	0.77
Divis Laboratories Limited	0.72
Hindalco Industries Limited	0.70
Bajaj Auto Limited	0.69
Indraprastha Gas Limited	0.65
Cummins India Limited FV 2	0.62
GE Power India Limited	0.61
Fine Organics Ltd	0.61
Bharat Electronics Limited	0.60
UPL Limited	0.57
EPL Limited	0.54
GAIL (India) Limited	0.54

MMI, Deposits, CBLO & Others	10.33
Hindustan Aeronautics Ltd	0.28
Jubilant Foodworks Limited	0.30
Ashok Leyland Limited FV 1	0.35
ICICI Prudential Life Insurance Company Limited	0.35
Steel Authority Of India Limited	0.41
Trent Ltd	0.43
Shriram Transport Finance Company Limited	0.43
Sanofi India Limited	0.44
Container Corporation Of India Limited	0.45
Aurobindo Pharma Limited	0.45
Endurance Technologies Limited	0.46
Indusind Bank Limited	0.47
Mahindra Logistics Limited	0.47
Kalpataru Power Transmission Limited	0.48
Crompton Greaves Consumer Electricals Limited	0.48
Bharat Petroleum Corporation Limited	0.49
Indian Railway Catering And Tourism Corporation Lt	0.49
Zee Entertainment Enterprises Limited	0.49
Tata Power Company Limited	0.50
Bajaj Finsery Limited	0.50
Westlife Development Limited	0.50
Shoppers Stop Limited	0.50
United Breweries Limited	0.51
Honeywell Automation India Ltd	0.51
GMM Pfaudler Limited	0.51
L&T Technology Services Limited	0.51
Bharat Forge Limited FV 2	0.51
SBI Life Insurance Company Limited	0.52
Indian Hotels Co. Limited	0.51
Glenmark Pharmaceuticals Limited	0.54

MMI, Deposits, CBLO & Others	10.33
ICICI Prudential Bank ETF	3.38
SBI-ETF Nifty Bank	2.61
Nippon India ETF Bank Bees	2.55
TREP - 01 July 2021	0.90
Cash & Cash Equivalent	0.89

Maximiser Guaranteed Fund

Infosys Limited 8.49 Reliance Industries Limited 7.42 Housing Development Finance Corporation 5.69 HDFC Bank Limited 5.52 Tata Consultancy Services Limited 4.27 Larsen And Toubro Limited 3.15 Hindustan Unilever Limited 3.03 Bajaj Finance Limited 2.37 State Bank Of India 2.17 HCL Technologies Limited 1.95 ITC Limited 1.95 ITC Limited 1.93 Mahindra And Mahindra Limited 1.79 Ultratech Cement Limited 1.70 Asian Paints Limited 1.70 Asian Paints Limited 1.59 Sun Pharmaceuticals Industries Limited 1.57 Nestle India Limited 1.59 Marui Suzuki India Limited 1.50 Maruti Suzuki India Limited 1.50 Maruti Suzuki India Limited 1.50 Dr Reddy Laboratories 1.47 Cipla Limited 7.2 1.37 Tata Steel Limited 1.34 Tata Motors Limited 1.05 Hindalco Industries Limited 1.05 Hindalco Industries Limited 1.05 Power Groppary Limited 1.02 Power Groppary Limited 1.02 Bharat Forge Limited V.2 0.91 GF Power India Limited 0.63 Ambuja Cements Limited 0.63 Ambuja Cements Limited 0.66 Cummins India Limited V.2 0.63 Indian Hotels Co. Limited 0.65 Shriram Transport Finance Company Limited 0.65 Streel Authority Of India Limited 0.59 Steel Authority Of India Limited 0.59 Steel Authority Of India Limited 0.59 Steel Authority Of India Limited 0.59	Equity	87.45
Housing Development Finance Corporation HDFC Bank Limited 5.52 Tata Consultancy Services Limited 4.42 ICICI Bank Limited 4.27 Larsen And Toubro Limited 3.03 Bajaj Finance Limited 2.37 State Bank Of India 2.17 HCL Technologies Limited 2.00 Bharti Airtel Limited 1.95 ITC Limited 1.93 Mahindra And Mahindra Limited 1.70 Kotak Mahindra Bank Limited 1.70 Asian Paints Limited 1.57 Sun Pharmaceuticals Industries Limited 1.59 Sun Pharmaceuticals Industries Limited 1.57 Maruti Suzuki India Limited 1.57 Axis Bank Limited 1.50 Axis Bank Limited 1.48 Dr Reddy Laboratories 1.47 Cipla Limited FV 2 1.37 Tata Steel Limited 1.05 Tata Power Company Limited 1.05 Tata Power Grid Corporation Of India Limited 1.02 Power Grid Corporation Of India Limited 0.63 Ambuja Cements Limited 0.64 Cummins India Limited 0.67 GMM Pfaudler Limited 0.68 Bharat Electronics Limited 0.69 Titan Company Limited 0.69 Titan Company Limited 0.69 Shiram Transport Finance Company Limited 0.69 Shiram Transport Finance Company Limited 0.69 Steel Authority Of India Limited 0.59 Steel Authority Of India Limited 0.59 Steel Authority Of India Limited 0.59	Infosys Limited	8.49
HDFC Bank Limited	Reliance Industries Limited	7.42
Tata Consultancy Services Limited 4.42 ICICI Bank Limited 4.27 Larsen And Toubro Limited 3.15 Hindustan Unilever Limited 2.37 State Bank Of India 2.17 HCL Technologies Limited 2.00 Bharti Airtel Limited 1.95 ITC Limited 1.95 ITC Limited 1.93 Ultratech Cement Limited 1.76 Kotak Mahindra Bank Limited 1.70 Asian Paints Limited 1.59 Sun Pharmaceuticals Industries Limited 1.59 Sun Pharmaceuticals Industries Limited 1.59 Maruti Suzuki India Limited 1.50 Axis Bank Limited 1.50 Dr Reddy Laboratories 1.47 Cipla Limited 7.2 1.37 Tata Steel Limited 1.26 Hindalco Industries Limited 1.05 Tata Power Company Limited 1.05 Tata Power Grid Corporation Of India Limited 1.02 Bharat Forge Limited 9.08 Ambuja Cements Limited 0.68 Bharat Electronics Limited 0.69 Titan Company Limited 0.69 Iritan Company Limited 0.69 Sharat Flectronics Limited 0.69 Indian Hotels Co. Limited 0.69 Sharat Fetroleum Corporation Limited 0.69 Steel Authority Of India Limited 0.59 Steel Authority Of India Limited 0.59 Steel Authority Of India Limited 0.59	Housing Development Finance Corporation	5.69
ICICI Bank Limited	HDFC Bank Limited	5.52
Larsen And Toubro Limited 3.15 Hindustan Unilever Limited 3.03 Bajaj Finance Limited 2.37 State Bank Of India 2.17 HCL Technologies Limited 2.00 Bharti Airtel Limited 1.95 ITC Limited 1.93 Mahindra And Mahindra Limited 1.79 Ultratech Cement Limited 1.76 Kotak Mahindra Bank Limited 1.70 Asian Paints Limited 1.59 Sun Pharmaceuticals Industries Limited 1.57 Nestle India Limited 1.52 Maruti Suzuki India Limited 1.52 Axis Bank Limited 1.50 Axis Bank Limited 1.48 Dr Reddy Laboratories 1.47 Cipla Limited FV 2 1.37 Tata Steel Limited 1.26 Hindalco Industries Limited 1.26 Hindalco Industries Limited 1.05 Tata Power Company Limited 1.05 Tata Power Grid Corporation Of India Limited 1.02 Power India Limited 0.69 Titan Company Limited 0.	Tata Consultancy Services Limited	4.42
Hindustan Unilever Limited 3.03	ICICI Bank Limited	4.27
Bajaj Finance Limited 2.37 State Bank Of India 2.17 HCL Technologies Limited 2.00 Bharti Airtel Limited 1.95 ITC Limited 1.93 Mahindra And Mahindra Limited 1.79 Ultratech Cement Limited 1.76 Kotak Mahindra Bank Limited 1.70 Asian Paints Limited 1.59 Sun Pharmaceuticals Industries Limited 1.57 Mestle India Limited 1.57 Maruti Suzuki India Limited 1.50 Axis Bank Limited 1.50 Axis Bank Limited 1.48 Dr Reddy Laboratories 1.47 Cipla Limited FV 2 1.37 Tata Steel Limited 1.34 Tata Motors Limited 1.26 Hindalco Industries Limited 1.05 Tata Power Company Limited 1.05 Tata Power Grid Corporation Of India Limited 1.02 Power Grid Corporation Of India Limited 0.63 Ambuja Cements Limited 0.69 Titan Company Limited 0.69 GEP Ower India Limited FV 2	Larsen And Toubro Limited	3.15
State Bank Of India 2.17 HCL Technologies Limited 2.00 Bharti Airtel Limited 1.95 ITC Limited 1.93 Mahindra And Mahindra Limited 1.79 Ultratech Cement Limited 1.76 Kotak Mahindra Bank Limited 1.70 Asian Paints Limited 1.59 Sun Pharmaceuticals Industries Limited 1.59 Nestle India Limited 1.50 Axis Bank Limited 1.48 Dr Reddy Laboratories 1.47 Cipla Limited FV 2 1.37 Tata Steel Limited 1.26 Hindalco Industries Limited 1.26 Hindalco Industries Limited 1.05 Tata Power Company Limited 1.02 Power Grid Corporation Of India Limited 1.02 Bharat Forge Limited FV 2 0.91 GE Power India Limited 0.69 Titan Company Limited 0.69 Bharat Electronics Limited 0.69 GMM Pfaudler Limited 0.64 Curmins India Limited FV 2 0.63 Indian Hotels Co. Limited <t< td=""><td>Hindustan Unilever Limited</td><td>3.03</td></t<>	Hindustan Unilever Limited	3.03
HCL Technologies Limited 2.00	Bajaj Finance Limited	2.37
Bharti Airtel Limited 1.95 ITC Limited 1.93 Mahindra And Mahindra Limited 1.79 Ultratech Cement Limited 1.76 Kotak Mahindra Bank Limited 1.76 Asian Paints Limited 1.59 Sun Pharmaceuticals Industries Limited 1.57 Nestle India Limited 1.57 Nestle India Limited 1.50 Maruti Suzuki India Limited 1.50 Maruti Suzuki India Limited 1.48 Dr Reddy Laboratories 1.47 Cipla Limited FV 2 1.37 Tata Steel Limited 1.26 Hindalco Industries Limited 1.26 Hindalco Industries Limited 1.05 Tata Power Company Limited 1.02 Power Grid Corporation Of India Limited 1.02 Bharat Forge Limited FV 2 0.91 GF Power India Limited 0.63 Ambuja Cements Limited 0.68 Bharat Electronics Limited 0.66 Bharat Electronics Limited 0.67 GMM Pfaudler Limited 0.66 Indian Hotels Co. Limited 0.62 Shriram Transport Finance Company Limited 0.69 Steel Authority Of India Limited 0.59 Steel Authority Of India Limited 0.59 Steel Authority Of India Limited 0.59 Steel Authority Of India Limited 0.58 Steel Authority Of India Limited 0.59 Steel Authority Of India Limited 0.58 Steel Authority Of India Limited 0.58	State Bank Of India	2.17
ITC Limited	HCL Technologies Limited	2.00
Mahindra And Mahindra Limited 1.79 Ultratech Cement Limited 1.76 Kotak Mahindra Bank Limited 1.70 Asian Paints Limited 1.59 Sun Pharmaceuticals Industries Limited 1.57 Nestle India Limited 1.52 Maruti Suzuki India Limited 1.50 Axis Bank Limited 1.48 Dr Reddy Laboratories 1.47 Cipla Limited FV 2 1.37 Tata Steel Limited 1.26 Hindalco Industries Limited 1.05 Tata Power Company Limited 1.02 Power Grid Corporation Of India Limited 1.02 Power Grid Corporation Of India Limited 1.02 Bharat Forge Limited FV 2 0.91 GE Power India Limited 0.69 Titan Company Limited 0.69 Titan Company Limited 0.69 Bharat Electronics Limited 0.67 GMM Pfaudler Limited 0.64 Curmins India Limited FV 2 0.63 Indian Hotels Co. Limited 0.62 Shriram Transport Finance Company Limited 0.60	Bharti Airtel Limited	1.95
Ultratech Cement Limited 1.76 Kotak Mahindra Bank Limited 1.70 Asian Paints Limited 1.59 Sun Pharmaceuticals Industries Limited 1.57 Mestle India Limited 1.52 Maruti Suzuki India Limited 1.50 Axis Bank Limited 1.48 Dr Reddy Laboratories 1.47 Cipla Limited FV 2 1.37 Tata Steel Limited 1.26 Hindalco Industries Limited 1.05 Tata Power Company Limited 1.02 Power Grid Corporation Of India Limited 1.02 Bharat Forge Limited FV 2 0.91 GE Power India Limited 0.83 Ambuja Cements Limited 0.69 Titan Company Limited 0.68 Bharat Electronics Limited 0.67 GMM Pfaudler Limited 0.64 Curmins India Limited FV 2 0.63 Indian Hotels Co. Limited 0.62 Shriram Transport Finance Company Limited 0.60 Bharat Petroleum Corporation Limited 0.59 Steel Authority 0f India Limited 0.58	ITC Limited	1.93
Kotak Mahindra Bank Limited 1.70 Asian Paints Limited 1.59 Sun Pharmaceuticals Industries Limited 1.57 Nestle India Limited 1.52 Maruti Suzuki India Limited 1.48 Dr Reddy Laboratories 1.47 Cipla Limited FV 2 1.37 Tata Steel Limited 1.26 Hindalco Industries Limited 1.26 Hindalco Industries Limited 1.05 Tata Power Company Limited 1.02 Power Grid Corporation Of India Limited 1.02 Bharat Forge Limited FV 2 0.91 GE Power India Limited 0.63 Ambuja Cements Limited 0.69 Titan Company Limited 0.68 Bharat Electronics Limited 0.67 GMM Pfaudler Limited 0.64 Curmins India Limited FV 2 0.63 Indian Hotels Co. Limited 0.62 Shriram Transport Finance Company Limited 0.69 Bharat Petroleum Corporation Limited 0.59 Steel Authority 0f India Limited 0.58	Mahindra And Mahindra Limited	1.79
Asian Paints Limited 1.59 Sun Pharmaceuticals Industries Limited 1.57 Nestle India Limited 1.52 Maruti Suzuki India Limited 1.50 Axis Bank Limited 1.48 Dr Reddy Laboratories 1.47 Cipla Limited FV 2 1.37 Tata Steel Limited 1.34 Tata Motors Limited 1.26 Hindalco Industries Limited 1.05 Tata Power Company Limited 1.02 Power Grid Corporation Of India Limited 1.02 Bharat Forge Limited FV 2 0.91 GF Power India Limited 0.63 Ambuja Cements Limited 0.69 Titan Company Limited 0.68 Bharat Electronics Limited 0.67 GMM Pfaudler Limited 0.64 Curmins India Limited FV 2 0.63 Indian Hotels Co. Limited 0.62 Shriram Transport Finance Company Limited 0.60 Bharat Petroleum Corporation Limited 0.59 Steel Authority 0f India Limited 0.58	Ultratech Cement Limited	1.76
Sun Pharmaceuticals Industries Limited 1.57 Nestle India Limited 1.52 Maruti Suzuki India Limited 1.50 Axis Bank Limited 1.48 Dr Reddy Laboratories 1.47 Cipla Limited FV 2 1.37 Tata Steel Limited 1.34 Tata Motors Limited 1.26 Hindalco Industries Limited 1.05 Tata Power Company Limited 1.02 Power Grid Corporation Of India Limited 1.02 Bharat Forge Limited FV 2 0.91 GE Power India Limited 0.83 Ambuja Cements Limited 0.69 Titan Company Limited 0.68 Bharat Electronics Limited 0.67 GMM Pfaudler Limited 0.66 Cumins India Limited FV 2 0.63 Indian Hotels Co. Limited 0.62 Shriram Transport Finance Company Limited 0.60 Bharat Petroleum Corporation Limited 0.59 Steel Authority 0f India Limited 0.58	Kotak Mahindra Bank Limited	1.70
Nestle India Limited 1.52 Maruti Suzuki India Limited 1.50 Axis Bank Limited 1.48 Dr Reddy Laboratories 1.47 Cipla Limited FV 2 1.37 Tata Steel Limited 1.34 Tata Motors Limited 1.26 Hindalco Industries Limited 1.05 Tata Power Company Limited 1.02 Power Grid Corporation Of India Limited 1.02 Bharat Forge Limited FV 2 0.91 GE Power India Limited 0.83 Ambuja Cements Limited 0.69 Titan Company Limited 0.68 Bharat Electronics Limited 0.67 GMM Pfaudler Limited 0.64 Curmins India Limited FV 2 0.63 Indian Hotels Co. Limited 0.62 Shriram Transport Finance Company Limited 0.60 Bharat Petroleum Corporation Limited 0.59 Steel Authority 0f India Limited 0.58	Asian Paints Limited	1.59
Maruti Suzuki India Limited 1.50 Axis Bank Limited 1.48 Dr Reddy Laboratories 1.47 Cipla Limited FV 2 1.37 Tata Steel Limited 1.34 Tata Motors Limited 1.26 Hindalco Industries Limited 1.05 Tata Power Company Limited 1.02 Power Grid Corporation Of India Limited 1.02 Bharat Forge Limited FV 2 0.91 GE Power India Limited 0.83 Ambuja Cements Limited 0.69 Titan Company Limited 0.68 Bharat Electronics Limited 0.67 GMM Pfaudler Limited 0.64 Curmins India Limited FV 2 0.63 Indian Hotels Co. Limited 0.62 Shriram Transport Finance Company Limited 0.60 Bharat Petroleum Corporation Limited 0.59 Steel Authority Of India Limited 0.58	Sun Pharmaceuticals Industries Limited	1.57
Axis Bank Limited 1.48 Dr Reddy Laboratories 1.47 Cipla Limited FV 2 1.37 Tata Steel Limited 1.26 Hindalco Industries Limited 1.05 Tata Power Company Limited 1.02 Power Grid Corporation Of India Limited 1.02 Bharat Forge Limited FV 2 0.91 GE Power India Limited 0.83 Ambuja Cements Limited 0.69 Titan Company Limited 0.68 Bharat Electronics Limited 0.67 GMM Pfaudler Limited 0.64 Curmins India Limited FV 2 0.63 Indian Hotels Co. Limited 0.62 Shriram Transport Finance Company Limited 0.60 Bharat Petroleum Corporation Limited 0.59 Steel Authority 0f India Limited 0.58	Nestle India Limited	1.52
Dr Reddy Laboratories 1.47 Cipla Limited FV 2 1.37 Tata Steel Limited 1.26 Hindalco Industries Limited 1.05 Tata Power Company Limited 1.02 Power Grid Corporation Of India Limited 1.02 Bharat Forge Limited FV 2 0.91 GE Power India Limited 0.83 Ambuja Cements Limited 0.69 Titan Company Limited 0.68 Bharat Electronics Limited 0.67 GMM Pfaudler Limited 0.64 Curmins India Limited FV 2 0.63 Indian Hotels Co. Limited 0.62 Shriram Transport Finance Company Limited 0.60 Bharat Petroleum Corporation Limited 0.59 Steel Authority 0f India Limited 0.58	Maruti Suzuki India Limited	1.50
Cipla Limited FV 2 1.37 Tata Steel Limited 1.34 Tata Motors Limited 1.26 Hindalco Industries Limited 1.05 Tata Power Company Limited 1.02 Power Grid Corporation Of India Limited 1.02 Bharat Forge Limited FV 2 0.91 GE Power India Limited 0.63 Ambuja Cements Limited 0.69 Titan Company Limited 0.68 Bharat Electronics Limited 0.67 GMM Pfaudler Limited 0.64 Cummins India Limited FV 2 0.63 Indian Hotels Co. Limited 0.62 Shriram Transport Finance Company Limited 0.60 Bharat Petroleum Corporation Limited 0.59 Steel Authority 0f India Limited 0.58	Axis Bank Limited	1.48
Tata Steel Limited 1.34 Tata Motors Limited 1.26 Hindalco Industries Limited 1.05 Tata Power Company Limited 1.02 Power Grid Corporation Of India Limited 1.02 Bharat Forge Limited FV 2 0.91 GE Power India Limited 0.83 Ambuja Cements Limited 0.69 Titan Company Limited 0.68 Bharat Electronics Limited 0.67 GMM Pfaudler Limited 0.64 Cummins India Limited FV 2 0.63 Indian Hotels Co. Limited 0.62 Shriram Transport Finance Company Limited 0.60 Bharat Petroleum Corporation Limited 0.59 Steel Authority 0f India Limited 0.58	Dr Reddy Laboratories	1.47
Tata Motors Limited 1.26 Hindalco Industries Limited 1.05 Tata Power Company Limited 1.02 Power Grid Corporation 0f India Limited 1.02 Bharat Forge Limited FV 2 0.91 GE Power India Limited 0.83 Ambuja Cements Limited 0.69 Titan Company Limited 0.68 Bharat Electronics Limited 0.67 GMM Pfaudler Limited 0.64 Cummins India Limited FV 2 0.63 Indian Hotels Co. Limited 0.62 Shriram Transport Finance Company Limited 0.60 Bharat Petroleum Corporation Limited 0.59 Steel Authority 0f India Limited 0.58	Cipla Limited FV 2	1.37
Hindalco Industries Limited 1.05	Tata Steel Limited	1.34
Tata Power Company Limited 1.02 Power Grid Corporation Of India Limited 1.02 Bharat Forge Limited FV 2 0.91 GE Power India Limited 0.83 Ambuja Cements Limited 0.69 Titan Company Limited 0.68 Bharat Electronics Limited 0.67 GMM Pfaudler Limited 0.64 Curmins India Limited FV 2 0.63 Indian Hotels Co. Limited 0.62 Shriram Transport Finance Company Limited 0.60 Bharat Petroleum Corporation Limited 0.59 Steel Authority 0f India Limited 0.58	Tata Motors Limited	1.26
Power Grid Corporation Of India Limited 1.02 Bharat Forge Limited FV 2 0.91 GE Power India Limited 0.83 Ambuja Cements Limited 0.69 Titan Company Limited 0.68 Bharat Electronics Limited 0.67 GMM Pfaudler Limited 0.64 Curmins India Limited FV 2 0.63 Indian Hotels Co. Limited 0.62 Shriram Transport Finance Company Limited 0.60 Bharat Petroleum Corporation Limited 0.59 Steel Authority 0f India Limited 0.58	Hindalco Industries Limited	1.05
Bharat Forge Limited FV 2 0.91 GE Power India Limited 0.83 Ambuja Cements Limited 0.69 Titan Company Limited 0.68 Bharat Electronics Limited 0.67 GMM Pfaudler Limited 0.64 Cummins India Limited FV 2 0.63 Indian Hotels Co. Limited 0.62 Shriram Transport Finance Company Limited 0.60 Bharat Petroleum Corporation Limited 0.59 Steel Authority 0f India Limited 0.58	Tata Power Company Limited	1.02
GE Power India Limited 0.83 Ambuja Cements Limited 0.69 Titan Company Limited 0.68 Bharat Electronics Limited 0.67 GMM Pfaudler Limited 0.64 Cummins India Limited FV 2 0.63 Indian Hotels Co. Limited 0.62 Shriram Transport Finance Company Limited 0.60 Bharat Petroleum Corporation Limited 0.59 Steel Authority 0f India Limited 0.58	Power Grid Corporation Of India Limited	1.02
Ambuja Cements Limited 0.69 Titan Company Limited 0.68 Bharat Electronics Limited 0.67 GMM Pfaudler Limited 0.64 Cummins India Limited FV 2 0.63 Indian Hotels Co. Limited 0.62 Shriram Transport Finance Company Limited 0.60 Bharat Petroleum Corporation Limited 0.59 Steel Authority 0f India Limited 0.58	Bharat Forge Limited FV 2	0.91
Titan Company Limited 0.68 Bharat Electronics Limited 0.67 GMM Pfaudler Limited 0.64 Curmins India Limited FV 2 0.63 Indian Hotels Co. Limited 0.62 Shriram Transport Finance Company Limited 0.60 Bharat Petroleum Corporation Limited 0.59 Steel Authority 0f India Limited 0.58	GE Power India Limited	0.83
Bharat Electronics Limited 0.67 GMM Pfaudler Limited 0.64 Curmins India Limited FV 2 0.63 Indian Hotels Co. Limited 0.62 Shriram Transport Finance Company Limited 0.60 Bharat Petroleum Corporation Limited 0.59 Steel Authority 0f India Limited 0.58	Ambuja Cements Limited	0.69
GMM Pfaudler Limited 0.64 Cummins India Limited FV 2 0.63 Indian Hotels Co. Limited 0.62 Shriram Transport Finance Company Limited 0.60 Bharat Petroleum Corporation Limited 0.59 Steel Authority Of India Limited 0.58	Titan Company Limited	0.68
Cummins India Limited FV 2 0.63 Indian Hotels Co. Limited 0.62 Shriram Transport Finance Company Limited 0.60 Bharat Petroleum Corporation Limited 0.59 Steel Authority Of India Limited 0.58	Bharat Electronics Limited	0.67
Indian Hotels Co. Limited 0.62 Shriram Transport Finance Company Limited 0.60 Bharat Petroleum Corporation Limited 0.59 Steel Authority Of India Limited 0.58	GMM Pfaudler Limited	0.64
Shriram Transport Finance Company Limited 0.60 Bharat Petroleum Corporation Limited 0.59 Steel Authority Of India Limited 0.58	Cummins India Limited FV 2	0.63
Bharat Petroleum Corporation Limited 0.59 Steel Authority Of India Limited 0.58	Indian Hotels Co. Limited	0.62
Steel Authority Of India Limited 0.58	Shriram Transport Finance Company Limited	0.60
	Bharat Petroleum Corporation Limited	0.59
Westlife Development Limited 0.56	Steel Authority Of India Limited	0.58
	Westlife Development Limited	0.56

Indraprastha Gas Limited	0.53
MTAR Technologies	0.53
Honeywell Automation India Ltd	0.52
Hindustan Aeronautics Ltd	0.51
Zee Entertainment Enterprises Limited	0.49
Indusind Bank Limited	0.49
Petronet LNG Limited	0.39
Mahanagar Gas Limited	0.38
GAIL (India) Limited	0.37
Page Industries Limited	0.36
Divis Laboratories Limited	0.33
PI Industries Limited	0.32
Container Corporation Of India Limited	0.28
NTPC Limited	0.10

MMI, Deposits, CBLO & Others	12.55
Nippon India ETF Bank Bees	8.64
ICICI Prudential Bank ETF	2.14
TREP - 01 July 2021	1.85
Cash & Cash Equivalent	-0.07

Super 20 Fund		
Equity	84.00	
Infosys Limited	9.75	
Reliance Industries Limited	9.35	
HDFC Bank Limited	7.63	
Housing Development Finance Corporation	6.95	
Larsen And Toubro Limited	5.66	
ICICI Bank Limited	5.52	
Tata Consultancy Services Limited	5.30	
Hindustan Unilever Limited	5.03	
Ultratech Cement Limited	3.54	
ITC Limited	3.22	
Sun Pharmaceuticals Industries Limited	3.02	
Bharti Airtel Limited	2.96	
State Bank Of India	2.61	
Tata Motors Limited	2.55	
Power Grid Corporation Of India Limited	2.03	
GAIL (India) Limited	1.93	
Cummins India Limited FV 2	1.89	
Mahindra And Mahindra Limited	1.78	
Kotak Mahindra Bank Limited	1.73	
Nostlo India Limitod	1 51	

MMI, Deposits, CBLO & Others	16.00
Nippon India ETF Bank Bees	5.39
ICICI Prudential Bank ETF	3.68
SBI-ETF Nifty Bank	3.36
ICICI Peudential ETF IT	2.36
TREP - 01 July 2021	1.03
Cash & Cash Equivalent	0.19

Multiplier Fund

Equity	96.04
Shriram Transport Finance Company Limited	2.70
Fedral Bank Limited	2.26
Mtar Technologies	2.17
Bharat Forge Limited FV 2	2.10
Zee Entertainment Enterprises Limited	2.00
Ashok Leyland Limited FV 1	1.99
Cholamandalam Investment And Finance Company	1.97
Limited	
PI Industries Limited	1.93
AU Small Finance Bank Limited	1.87
Laurus Labs Limited	1.85
State Bank Of India	1.85
Tata Power Company Limited	1.82
Bharat Electronics Limited	1.73
Sona BLW Precision Forging	1.73
Max Financial Services Limited	1.64
Container Corporation Of India Limited	1.60
Aarti Industries Limited	1.60
Trent Ltd	1.48
Tata Chemicals Limited	1.46
Steel Authority Of India Limited	1.46
Adani Total Gas Limited	1.39
Voltas Limited	1.37
Dalmia Bharat Limited	1.34

Ī		
	Indian Hotels Co. Limited	1.34
	Mphasis Limited	1.30
	Crompton Greaves Consumer Electricals Limited	1.29
	Craftsman Automation Limited	1.28
	Glenmark Pharmaceuticals Limited	1.25
	Alkem Laboratories Ltd	1.25
	IndusInd Bank Limited	1.25
	SRF Limited	1.22
	Power Finance Corporation Limited	1.20
	Mahindra N Mahindra Financial Services Limited	1.19
	Rural Electrification Corporation Limited	1.17
	Dixon Technologies (India) Ltd	1.14
	Apollo Hospitals Enterprise Limited	1.11
	Gujarat State Petronet Limited HG Infra Engineering Ltd	1.09
	Fine Organics Ltd	1.05
	Honeywell Automation India Ltd	1.03
	Endurance Technologies Limited	1.03
	HDFC Bank Limited	1.02
	Shoppers Stop Limited	1.01
	Westlife Development Limited	1.01
	Cummins India Limited FV 2	1.00
	Bajaj Electricals Limited	1.00
	Aurobindo Pharma Limited	0.99
	Mindtree Limited	0.99
	Godrej Properties Limited	0.97
	Mahindra Logistics Limited	0.96
	Apollo Tyres Limited	0.96
	Indian Railway Catering And Tourism Corporation Lt	0.96
	City Union Bank	0.96
	DLF Limited	0.96
	Tata Motors Limited	0.95
	Indiamart Intermesh Ltd	0.95
	HCL Technologies Limited	0.95
	Tata Steel Limited	0.93
	JM Financial Ltd LIC Housing Finance Limited	0.91
	ABB India Limited	0.88
	Gujarat Gas Company Limited	0.84
	L&T Technology Services Limited	0.83
	Minda Corporation Limited	0.82
	Whirlpool Of India Limited	0.81
	Natco Pharma Limited	0.79
	Navin Fluorine International Limited	0.79
	CESC Limited	0.77
	J.K. Lakshmi Cement Limited	0.74
	Sanofi India Limited	0.73
	The Phoenix Mills Limited.	0.73
	Emami Limited	0.73
	Varun Beverages Limited	0.73
	Hindustan Zinc Limited Hindustan Aeronautics Ltd	0.73
		0.69
	Vodafone Idea Limited Eclerx Services Limited	0.66 0.65
	Shyam Metalics & Energy Limited	0.59
	Coromandel International Limited	0.55
	Bata India Limited	0.51
	Page Industries Limited	0.49
i		
	MMI, Deposits, CBLO & Others	3.96
	TREP - 01 July 2021	1.93
	Nippon India ETF PSU Bank Bee	1.53
	Cash & Cash Equivalent	0.50
	Pure Equity Fund	
	Corporate Debt	0.01
	5.50% Britannia Bonus NCD (MD 03/06/2024)	0.01
	Equity	90.36
	Reliance Industries Limited	9.03
	Larsen And Toubro Limited	3.71
	Mtar Technologies	3 53

Mtar Technologies

Rallis India Limited

GMM Pfaudler Limited

Dixon Technologies (India) Ltd

Hindustan Unilever Limited

EPL Limited

Crompton Greaves Consumer Electricals Limited

Railtel Corporation Of India	2.00
Bajaj Electricals Limited	1.99
Bharat Electronics Limited	1.84
Westlife Development Limited	1.83
Indian Railway Catering And Tourism Corporation Lt	1.79
Endurance Technologies Limited	1.77
Ultratech Cement Limited	1.69
Ease Trip Planners Ltd	1.58
HG Infra Engineering Ltd	1.55
Sun Pharmaceuticals Industries Limited	1.50
Tata Consumer Products Ltd	1.49
Balrampur Chini Mills Limited	1.49
3M India Ltd	1.41
HCL Technologies Limited	1.40
Britannia Industries Limited	1.39
Asian Paints Limited	1.33
Kpit Technologies Limited	1.24
Maruti Suzuki India Limited	1.22
Whirlpool Of India Limited	1.19
Dr Reddy Laboratories	1.19
Sona BLW Precision Forging	1.18
Divis Laboratories Limited	1.10
Marico Limited	1.09
AIA Engineering Limited	1.07
Cipla Limited FV 2	1.06
Hindustan Petroleum Corporation Limited FV 10	1.04
Gujarat State Petronet Limited	1.03
Glaxosmithkline Pharmaceuticals Limited	1.02
Mphasis Limited	1.00
Kalpataru Power Transmission Limited	1.00
Container Corporation Of India Limited	1.00
Coromandel International Limited	0.98
Honeywell Automation India Ltd	0.98
Bata India Limited	0.97
Trent Ltd	0.96
Colgate Palmolive India Limited	0.95
Siemens Limited	0.89
Indraprastha Gas Limited	0.89
Jubilant Foodworks Limited	0.89
Natco Pharma Limited	0.88
Mahindra Logistics Limited	0.86
Hero Motocorp Limited	0.81
Symphony Limited	0.80
MRF Limited	0.79
Nestle India Limited	0.78
Dabur India Limited	0.73
Shree Cement Limited	0.68
Mahanagar Gas Limited	0.56
PI Industries Limited	0.53
Sanofi India Limited	0.52
MMI, Deposits, CBLO & Others	9.63
TREP - 01 July 2021	8.66
Cash & Cash Equivalent	0.96

Corporate Debt	0.01
5.50% Britannia Bonus NCD (MD 03/06/2024)	0.01
Equity	96.82
Infosys Limited	8.16
EPL Limited	5.90
AIA Engineering Limited	5.06
Tata Consultancy Services Limited	4.75
Sanofi India Limited	4.41
Suryoday Small Finance Bank	4.14
Hindustan Unilever Limited	2.98
Chambal Fertilisers N Chemicals Limited	2.65
ITC Limited	2.62
Fedral Bank Limited	2.42
Balrampur Chini Mills Limited	2.34
Larsen And Toubro Limited	2.17
Abbott India Ltd	2.05
Multi Commodity Exchange Of India Limited	1.84
ICICI Securities Limited	1.75
Tata Power Company Limited	1.74
Bajaj Auto Limited	1.72

3.53

3.32

3.08

2.63

2.62

2.47

2.04

Value & Momentum Fund

Engineers India Limited	1.69
Bajaj Consumer Care Ltd	1.64
Cummins India Limited FV 2	1.62
CRISIL Limited	1.51
Ircon International Ltd	1.48
Glaxosmithkline Pharmaceuticals Limited	1.45
Colgate Palmolive India Limited	1.42
Symphony Limited	1.40
Bharat Electronics Limited	1.34
Rallis India Limited	1.30
CESC Limited	1.24
Mishra Dhatu Nigam Limited.	1.23
Tata Chemicals Limited	1.22
Central Depository Services Limited	1.20
Bharat Petroleum Corporation Limited	1.18
JM Financial Ltd	1.12
Marico Limited	1.11
Indian Oil Corporation Limited	1.10
Muthoot Finance Limited	1.03
NTPC Limited	0.97
GAIL (India) Limited	0.95
Coromandel International Limited	0.95
Hindustan Aeronautics Ltd	0.94
Britannia Industries Limited	0.90
BSE Limited	0.87
Tech Mahindra Limited	0.85
Power Grid Corporation Of India Limited	0.79
Mazgaon Dock Limited	0.78
Tata Consumer Products Ltd	0.76
Firstsource Solutions Limited	0.74
Garden Reach Shipbuilders Engineers Ltd	0.70
Cadila Healthcare Limited	0.66
L&T Technology Services Limited	0.59
Torrent Power Ltd	0.57
Hero Motocorp Limited	0.53
Manganese Ore India Limited	0.53
Ambuja Cements Limited	0.50
ACC Limited	0.49
Eicher Motors Limited	0.45
Hindustan Petroleum Corporation Limited FV 10	0.30
MMI, Deposits, CBLO & Others	3.17
TREP - 01 July 2021	2.31
Cash & Cash Equivalent	0.86

TREP - 01 July 2021	2.31
Cash & Cash Equivalent	0.86
Capped Nifty Index Fund	
Equity	98.74
Reliance Industries Limited	8.92
Infosys Limited	7.03
HDFC Bank Limited	6.23

ı	Equity	98.74
ĺ	Reliance Industries Limited	8.92
	Infosys Limited	7.03
Ì	HDFC Bank Limited	6.23
	Hindustan Unilever Limited	4.90
	Housing Development Finance Corporation	4.14
	Tata Consultancy Services Limited	4.12
	ICICI Bank Limited	4.05
	Larsen And Toubro Limited	4.03
l	ITC Limited	3.93
ļ	Asian Paints Limited	3.00
	Bharti Airtel Limited	2.82
ļ	Kotak Mahindra Bank Limited	2.31
	Maruti Suzuki India Limited	2.21
l	Tata Steel Limited	2.03
	Ultratech Cement Limited	1.75
	Axis Bank Limited	1.70
l	Mahindra And Mahindra Limited	1.65
	Sun Pharmaceuticals Industries Limited	1.63
	Titan Company Limited	1.62
	Dr Reddy Laboratories	1.47
	JSW Steels Limited	1.47
	Bajaj Finance Limited	1.44
	Nestle India Limited	1.41
ļ	State Bank Of India	1.40
	Tata Motors Limited	1.36
ļ	Power Grid Corporation Of India Limited	1.32
	HCL Technologies Limited	1.30
	Divis Laboratories Limited	1.25
	NTPC Limited	1.24
	Bajaj Auto Limited	1.20
	Hindalco Industries Limited	1.18

Adani Ports And Special Economic Zone Limited	1.14
Cipla Limited FV 2	1.09
Tata Consumer Products Ltd	1.01
Wipro Limited	0.98
Bharat Petroleum Corporation Limited	0.97
Britannia Industries Limited	0.96
UPL Limited	0.95
Oil And Natural Gas Corporation Limited	0.94
Hero Motocorp Limited	0.85
Tech Mahindra Limited	0.82
Eicher Motors Limited	0.81
Shree Cement Limited	0.81
Bajaj Finserv Limited	0.67
Coal India Limited	0.66
Indian Oil Corporation Limited	0.57
Indusind Bank Limited	0.51
HDFC Standard Life Insurance Company Limited	0.49
SBI Life Insurance Company Limited	0.37
Yes Bank Limited	0.01
MMI, Deposits, CBLO & Others	1.26
TREP - 01 July 2021	1.01
Cash & Cash Equivalent	0.25

Asset Allocation Fund	
Government Securities	37.41
364 Days Tbill (MD 03/02/2022)	10.64
364 Days Tbill (MD 10/02/2022)	6.38
5.15% GOI 2025 (MD 09/11/2025)	4.27
9.16% State Developement -Rajasthan 2028 SPL SDL (MD 18/10/2	2.44
6.18% GOI (MD 04/11/2024)	2.24
0% Strips GOI 2040(MD 02/07/2027)	1.62
0% Strips GOI 2040(MD 02/01/2028)	1.56
0% Strips GOI 2040(MD 02/07/2028)	1.51
0% Strips GOI 2040(MD 02/01/2029)	1.45
0% Strips GOI 2033(MD 10/11/2028)	1.12
0% Strips GOI 2033(MD 10/05/2029)	1.08
0% Strips GOI 2033(MD 10/11/2029)	1.05
8.33% GOI 2026 (MD 09/07/2026)	0.72
0% Strips GOI 2040(MD 02/01/2027)	0.63
8.28% GOI (MD 15/02/2032)	0.41
7.95% GOI 2032 (28.08.2032)	0.21
7.88% GOI 2030 (MD 19/03/2030)	0.09
Corporate Debt	37.81

Corporate Debt	37.81
8.51% NABARD NCD (MD 19/12/2033) Series LTIF 3C	6.65
8.20% Power Grid Corporation NCD (MD 23/01/2025)	4.70
Sr-XIVIII S	4.70
7.89% Can Fin Homes Ltd. NCD MD (18/05/2022) Series 6	4.46
7.03% NHAI NCD MD (15/12/2040) SR-VIII	4.24
6.90% Rural Electrification Corpn.Ltd.NCD	3.05
(MD 31/01/2031)204A	3.03
8.70% Power Grid Corporation NCD (MD 15/07/2028) [C]	2.42
7.14% NHAI NCD MD (10/09/2040)	2.15
7.69% BPCL Ltd NCD (MD 16/01/2023)-2018-Series I	1.81
Tata Ind Ltd. Zero Coupon (6.69% XIRR) NCD	1.36
(MD 16/01/2026)	1.50
9.475% Aditya Birla Finance Ltd NCD G-8	1.35
(MD 18/03/2022)	
7.41% Power Finance Corpn. Ltd. NCD (MD 25/02/2030)	1.35
3.55% HDFC Ltd NCD (MD 27/03/2029)	1.34
5.50% Indian Oil Corpn. Ltd. NCD (MD 20/10/2025)	0.77
8.40% Power Grid Corporation NCD (MD 27/05/2030) [L]	0.57
8.45% HDFC Ltd. NCD MD (18/05/2026) (Series P - 012)	0.48
8.40% Nuclear Power Corp Of India Ltd (B)	0.47
(MD 28/11/2026) SE	0.47
8.49% NTPC Ltd Bonus NCD Part Redemption	0.30
MD (25/03/2025) (FV)	
8.32% Power Grid Corporation Of India Ltd NCD	0.24
(MD 23/12/2030)	
9.15% Export Import Bank Of India NCD (MD 05/09/2022)	0.09
5.50% Britannia Bonus NCD (MD 03/06/2024)	0.01
Equity	20.84
HDFC Bank Limited	2.08
Infosys Limited	2.06
D.P. J. L. J. J. J. J.	4.00

Reliance Industries Limited ICICI Bank Limited

Housing Development Finance Corporation

1.83

1.66

1.25

Tata Consultancy Services Limited	1.12
Kotak Mahindra Bank Limited	0.83
Hindustan Unilever Limited	0.78
Larsen And Toubro Limited	0.67
Axis Bank Limited	0.61
Bharti Airtel Limited	0.57
ITC Limited	0.54
State Bank Of India	0.47
Ultratech Cement Limited	0.46
Bajaj Finance Limited	0.46
Mahindra And Mahindra Limited	0.44
Maruti Suzuki India Limited	0.41
Divis Laboratories Limited	0.39
Tata Power Company Limited	0.37
Chambal Fertilisers N Chemicals Limited	0.33
Sun Pharmaceuticals Industries Limited	0.31
Tata Steel Limited	0.30
Asian Paints Limited	0.28
Crompton Greaves Consumer Electricals Limited	0.24
Power Grid Corporation Of India Limited	0.22
ACC Limited	0.22
Dr Reddy Laboratories	0.21
Tata Consumer Products Ltd	0.20
Cipla Limited FV 2	0.20
EPL Limited	0.20
Siemens Limited	0.19
Dabur India Limited	0.19
Britannia Industries Limited	0.19
HCL Technologies Limited	0.15
Biocon Limited	0.14
NTPC Limited	0.12
Bharat Petroleum Corporation Limited	0.12
MMI, Deposits, CBLO & Others	3.94
TREP - 01 July 2021	2.51
Cash & Cash Equivalent	1.43
<u> </u>	113
MNC Fund	
Comparete Bobt	0.02

MNC Fund	
Corporate Debt	0.02
5.50% Britannia Bonus NCD (MD 03/06/2024)	0.02
Equity	91.69
GE Power India Limited	6.58
Honeywell Automation India Ltd	5.07
GMM Pfaudler Limited	4.77
3M India Ltd	4.64
Maruti Suzuki India Limited	4.45
ABB India Limited	3.68
EPL Limited	3.65
Colgate Palmolive India Limited	3.58
Hindustan Unilever Limited	3.57
Glaxosmithkline Pharmaceuticals Limited	3.40
Basf India Limited	2.94
Mphasis Limited	2.87
Bosch Limited	2.62
Gujarat Pipavav Port Limited	2.32
ACC Limited	2.30
Heidelbergcement India Limited	2.28
Siemens Limited	2.17
Pfizer Limited	2.15
Britannia Industries Limited	2.15
Wabco India Limited	2.14
CRISIL Limited	2.12
Whirlpool Of India Limited	2.04
United Spirits Limited	2.03
Nestle India Limited	2.00
Bata India Limited	1.87
Abbott India Ltd	1.75
Bayer Cropscience Limited	1.62
United Breweries Limited	1.51
Sanofi India Limited	1.42
Kansai Nerolac Paints Limited	1.41
Grindwell Norton Limited	1.38
SKF India Limited	1.14
Goodyear India Limited	1.13
Oracle Financial Services Software Limited	1.06
Cummins India Limited FV 2	1.02
Akzo Nobel India Limited	0.86
MMI, Deposits, CBLO & Others	8.29
TREP - 01 July 2021	8.28
Cash & Cash Equivalent	0.01

Platinum Premier Fund	
MMI, Deposits, CBLO & Others	100.00
TREP - 01 July 2021 Cash & Cash Equivalent	85.05 14.95
Platinum Advantage Fund	
Government Securities	53.36
364 Days Tbill (MD 23/12/2021)	37.23
8.08% GOI (MD 02/08/2022)	9.86
8.15% GOI 2022 (MD 11/06/2022)	5.89
364 Days Tbill (MD 08/07/2021)	0.38
Corporate Debt	1.13
7.17%Reliance Industries Ltd NCD Ppd Series-D	0.78
(MD 08/11/2022) 8.49% NTPC Ltd Bonus NCD Part Redemption	
MD (25/03/2025) (FV)	0.35
MMI, Deposits, CBLO & Others	45.51
TREP - 01 July 2021	45.12
Cash & Cash Equivalent	0.39
Titanium 1 Fund	

MMI, Deposits, CBLU & Others	100.00
Cash & Cash Equivalent	100.00
Foresight Fund - SP	
Government Securities	8.05
8.79% GOI 2021 (MD 08/11/2021)	3.67
6.17% GOI (MD 15/07/2021)	2.19
8.66% State Developement -Andhra Pradesh 2021 (MD 06/07/2021)	2.19
Corporate Debt	43.36

Corporate Debt	43.36
8.93% Power Grid Corporation Of India Ltd NCD	9.98
(MD 20/10/2021)	3.30
8.54% NHPC Ltd NCD (MD 26/11/2021) (SR S2)	8.90
8.44% Rural Electrification Corpn. Ltd. NCD	7.79
(MD 04/12/2021)	7.73
9.36% Power Finance Corpn. Ltd. NCD (MD 01/08/2021)	5.49
7.17% NHAI NCD MD (23/12/2021)	4.44
8.39% NABARD NCD (MD 19/07/2021) Series 19D	4.38
6.70% IRFC NCD (MD 24/11/2021)	2.21
8.49% NTPC Ltd Bonus NCD Part Redemption MD	0.17
(25/03/2025) (FV)	U.17
MMI, Deposits, CBLO & Others	48.59

MMI, Deposits, CBLO & Others	48.59
TREP - 01 July 2021	46.16
Cash & Cash Equivalent	2.44

Foresight Fund - FP	
Government Securities	49.89
8.79% GOI 2021 (MD 08/11/2021)	10.98
8.15% GOI 2022 (MD 11/06/2022)	4.96
8.35% GOI 2022 (M/D. 14.05.2022)	4.36
182 Days Tbl (MD 08-07-2021)	3.30
8.51% State Developement -Maharashtra 2026 (MD 09/03/2026)	2.26
8.20% GOI (MD 15/02/2022)	2.09
6.17% GOI (MD 15/07/2021)	2.06
8.66% State Developement -Andhra Pradesh 2021 (MD 06/07/2021	1.98
6.65% Fertiliser GOI Bond 2023 (MD 29/01/2023)	1.11
8.56% State Developement -Andhra Pradesh 2021 (MD 10/08/2021	0.83
364 Days Tbill (MD 19/08/2021)	0.82
0% STRIPS GOI 2033(MD 10/11/2021)	0.67
0% STRIPS GOI 2033(MD 10/05/2022)	0.66
0% STRIPS GOI 2033(MD 10/11/2022)	0.64
0% STRIPS GOI 2033(MD 10/05/2023)	0.63
0% STRIPS GOI 2036(MD 07/12/2021)	0.61
0% STRIPS GOI 2033(MD 10/11/2023)	0.61
0% STRIPS GOI 2036(MD 07/06/2022)	0.60
0% STRIPS GOI 2033(MD 10/05/2024)	0.59
0% STRIPS GOI 2033(MD 10/11/2024)	0.57
0% STRIPS GOI 2036(MD 07/06/2023)	0.57
0% STRIPS GOI 2036(MD 07/12/2023)	0.55
0% STRIPS GOI 2036(MD 07/06/2024)	0.54
0% STRIPS GOI 2036(MD 07/12/2024)	0.52
0% STRIPS GOI 2040(MD 02/07/2021)	0.44

0% STRIPS GOI 2040(MD 02/01/2022) 9.95% Food Corporation Of India NCD (MD 07/03/2022)	
	0.44
	0.43
0% STRIPS GOI 2040(MD 02/07/2022)	0.43
0% STRIPS GOI 2040(MD 02/01/2023)	0.42
0% STRIPS GOI 2040(MD 02/07/2023)	0.41
364 Days Tbill (MD 06/01/2022)	0.41
0% STRIPS GOI 2040(MD 02/01/2024)	0.40
0% STRIPS GOI 2040(MD 02/07/2024)	0.38
0% STRIPS GOI 2040(MD 02/01/2025)	0.37
0% STRIPS GOI 2041MD 12/12/2021	0.36
0% Strips GOI 2040(MD 02/07/2025)	0.35
0% STRIPS GOI 2041MD 12/06/2022	0.35
0% STRIPS GOI 2041MD 12/12/2022	0.34
0% STRIPS GOI 2041 (MD 12/06/2023)	0.33
0% STRIPS GOI 2041 (MD 12/12/2023)	0.32
0% STRIPS GOI 2041 (MD 12/06/2024)	0.32
0% STRIPS GOI 2041 (MD 12/12/2024)	0.30
364 Days Tbill (MD 08/07/2021)	0.25
3.20% GOI Oil SPL Bond 2023 (MD - 10/11/2023)	0.20
3.13% GOI (MD 21/09/2022)	0.12
3.83% GOI 2023 (MD 25/11/2023)	0.04
7.16% GOI 2023 (MD 20/05/2023)	0.001
Corporate Debt	35.44
	33.44
8.44% Rural Electrification Corpn. Ltd. NCD	3.40
MD 04/12/2021)	201
3.54% NHPC Ltd NCD (MD 26/11/2021) (Sr S2)	2.94
9.75% Larsen & Toubro Ltd NCD (MD 11/04/2022)	2.15
Stepup Forrati	
7.17% NHAI NCD MD (23/12/2021)	1.97
3.39% NABARD NCD (MD 19/07/2021) Series 19D	1.90
8.49% NHPC Ltd NCD (MD 26/11/2021) (SR S1)	1.68
9.36% Power Finance Corpn. Ltd. NCD (MD 01/08/2021)	1.33
9.90% HDFC Ltd. (MD 11/11/2021)	1.26
9.02% Rural Electrification Corpn. Ltd. NCD	1.07
MD 19/11/2022)	1.04
5.99% HDFC Ltd NCD (MD 25/11/2021)	0.96
9.15% Export Import Bank Of India NCD (MD 05/09/2022)	0.93
9.30% L & T Infra Debt Fund NCD Opt:2 (MD 26/06/2024)	0.91
7.89% Can Fin Homes Ltd. NCD MD (18/05/2022) Series 6	0.90
.93% Power Grid Corporation Of India Ltd NCD	0.50
MD 20/10/2021)	0.88
3.15% Axis Bank NCD (MD 31/12/2022)	0.88
9.30% LIC Housing Finance Ltd NCD (MD 14/09/2022)	0.87
8.10% Sundaram Home Finance Ltd NCD	0.86
MD 05/12/2022)	
7.49% HDB Financial Services Ltd NCD (MD 18/11/2021)	0.67
5.45% NTPC Ltd NCD (MD 15/10/2025)	0.64
9.24% LIC Housing Finance Ltd NCD (MD 30/09/2024)	0.55
9.35% Rural Electrification Corpn. Ltd. NCD	0.48
(MD 15/06/2022)	0.46
9.18% Nuclear Power Corporation Of India Limited	0 46
(A) (MD 23/	0.46
9.25% Power Grid Corporation NCD (MD 26/12/2022)	0.44
9.10 L&T Shipbuilding Limited SR I Call 25/10/22	0.43
. 3	
(MD 25/10/2	0.43
(MD 25/10/2 9.04% Export Import Bank Of India NCD (MD 21/09/2022)	0.43
(MD 25/10/2 9.04% Export Import Bank Of India NCD (MD 21/09/2022) 8.85% Power Grid Corpn. Of India Ltd. NCD	0.43
(MD 25/10/2 9.04% Export Import Bank Of India NCD (MD 21/09/2022) 8.85% Power Grid Corpn. Of India Ltd. NCD (MD 19/10/2022)	0.43
(MD 25/10/2 9.04% Export Import Bank Of India NCD (MD 21/09/2022) 8.85% Power Grid Corpn. Of India Ltd. NCD (MD 19/10/2022) 8.50% NHPC Ltd NCD SR-T STRRP D (MD 14/07/2022)	0.43
MD 25/10/2 9.04% Export Import Bank Of India NCD (MD 21/09/2022) 8.85% Power Grid Corpn. Of India Ltd. NCD (MD 19/10/2022) 8.50% NHPC Ltd NCD SR-T STRRP D (MD 14/07/2022) 7.4450% LIC Housing Finance Ltd. NCD (MD 13/01/2023)	0.43 0.43 0.43
(MD 25/10/2 9.04% Export Import Bank Of India NCD (MD 21/09/2022) 8.85% Power Grid Corpn. Of India Ltd. NCD (MD 19/10/2022) 8.50% NHPC Ltd NCD SR-T STRRP D (MD 14/07/2022) 7.4450% LIC Housing Finance Ltd. NCD (MD 13/01/2023) 7.93% Power Grid Corporation NCD (MD 20/05/2022) [F]	0.43
(MD 25/10/2 9.04% Export Import Bank Of India NCD (MD 21/09/2022) 8.85% Power Grid Corpn. Of India Ltd. NCD (MD 19/10/2022) 8.50% NHPC Ltd NCD SR-T STRRP D (MD 14/07/2022) 7.4450% LIC Housing Finance Ltd. NCD (MD 13/01/2023) 7.93% Power Grid Corporation NCD (MD 20/05/2022) [F] 8.85% Power Grid Corpn. Of India Ltd. NCD	0.43 0.43 0.43
(MD 25/10/2 9.04% Export Import Bank Of India NCD (MD 21/09/2022) 8.85% Power Grid Corpn. Of India Ltd. NCD (MD 19/10/2022) 8.50% NHPC Ltd NCD SR-T STRRP D (MD 14/07/2022) 7.4450% LIC Housing Finance Ltd. NCD (MD 13/01/2023) 7.93% Power Grid Corporation NCD (MD 20/05/2022) [F] 8.85% Power Grid Corpn. Of India Ltd. NCD (MD 19/10/2021)	0.43 0.43 0.43
(MD 25/10/2 9.04% Export Import Bank Of India NCD (MD 21/09/2022) 8.85% Power Grid Corpn. Of India Ltd. NCD (MD 19/10/2022) 7.4450% LIC Housing Finance Ltd. NCD (MD 13/01/2023) 7.93% Power Grid Corporation NCD (MD 20/05/2022) [F] 8.85% Power Grid Corporation NCD (MD 20/05/2022) [F] 8.80% Tata Capital Financial Services Ltd NCD	0.43 0.43 0.43
(MD 25/10/2 9.04% Export Import Bank Of India NCD (MD 21/09/2022) 8.85% Power Grid Corpn. Of India Ltd. NCD (MD 19/10/2022) 8.50% NHPC Ltd NCD SR-T STRRP D (MD 14/07/2022) 7.4450% LIC Housing Finance Ltd. NCD (MD 13/01/2023) 7.93% Power Grid Corporation NCD (MD 20/05/2022) [F] 8.85% Power Grid Corpn. Of India Ltd. NCD (MD 19/10/2021) 8.80% Tata Capital Financial Services Ltd NCD MD 27/09/2021	0.43 0.43 0.43 0.43 0.42 0.42
(MD 25/10/2 9.04% Export Import Bank 0f India NCD (MD 21/09/2022) 8.85% Power Grid Corpn. 0f India Ltd. NCD (MD 19/10/2022) 8.50% NHPC Ltd NCD SR-T STRRP D (MD 14/07/2022) 7.4450% LIC Housing Finance Ltd. NCD (MD 13/01/2023) 7.93% Power Grid Corporation NCD (MD 20/05/2022) [F] 8.85% Power Grid Corpn. 0f India Ltd. NCD (MD 19/10/2021) 8.80% Tata Capital Financial Services Ltd NCD MD 27/09/2021 6.93% Ultratech Cement Ltd NCD (MD 25/11/2021)	0.43 0.43 0.43 0.43 0.42 0.42
(MD 25/10/2 9.04% Export Import Bank 0f India NCD (MD 21/09/2022) 8.85% Power Grid Corpn. 0f India Ltd. NCD (MD 19/10/2022) 8.50% NHPC Ltd NCD SR-T STRRP D (MD 14/07/2022) 7.4450% LIC Housing Finance Ltd. NCD (MD 13/01/2023) 7.93% Power Grid Corporation NCD (MD 20/05/2022) [F] 8.85% Power Grid Corpn. 0f India Ltd. NCD (MD 19/10/2021) 8.80% Tata Capital Financial Services Ltd NCD MD 27/09/2021 6.93% Ultratech Cement Ltd NCD (MD 25/11/2021) 9.35% Power Grid Corporation NCD (MD 29/08/2021)	0.43 0.43 0.43 0.43 0.42
(MD 25/10/2 9.04% Export Import Bank 0f India NCD (MD 21/09/2022) 8.85% Power Grid Corpn. 0f India Ltd. NCD (MD 19/10/2022) 8.85% NHPC Ltd NCD SR-T STRRP D (MD 14/07/2022) 7.4450% LIC Housing Finance Ltd. NCD (MD 13/01/2023) 7.93% Power Grid Corporation NCD (MD 20/05/2022) [F] 8.85% Power Grid Corporation NCD (MD 20/05/2022) [F] 8.85% Power Grid Corpn. 0f India Ltd. NCD (MD 19/10/2021) 8.80% Tata Capital Financial Services Ltd NCD MD 27/09/2021 6.93% Ultratech Cement Ltd NCD (MD 25/11/2021) 9.35% Power Grid Corporation NCD (MD 29/08/2021) 7.17%Reliance Industries Ltd NCD PPD Series-D	0.43 0.43 0.43 0.43 0.42 0.42 0.38 0.37
(MD 25/10/2 9.04% Export Import Bank Of India NCD (MD 21/09/2022) 8.85% Power Grid Corpn. Of India Ltd. NCD (MD 19/10/2022) 8.50% NHPC Ltd NCD SR-T STRRP D (MD 14/07/2022) 7.4450% LIC Housing Finance Ltd. NCD (MD 13/01/2023) 7.93% Power Grid Corporation NCD (MD 20/05/2022) [F] 8.85% Power Grid Corpn. Of India Ltd. NCD (MD 19/10/2021) 8.80% Tata Capital Financial Services Ltd NCD MD 27/09/2021 6.93% Ultratech Cement Ltd NCD (MD 25/11/2021) 9.35% Power Grid Corporation NCD (MD 29/08/2021) 7.17%Reliance Industries Ltd NCD PPD Series-D (MD 08/11/2022)	0.43 0.43 0.43 0.43 0.42 0.42
(MD 25/10/2 9.04% Export Import Bank Of India NCD (MD 21/09/2022) 8.85% Power Grid Corpn. Of India Ltd. NCD (MD 19/10/2022) 8.50% NHPC Ltd NCD SR-T STRRP D (MD 14/07/2022) 7.4450% LIC Housing Finance Ltd. NCD (MD 13/01/2023) 7.93% Power Grid Corporation NCD (MD 20/05/2022) [F] 8.85% Power Grid Corpn. Of India Ltd. NCD (MD 19/10/2021) 8.80% Tata Capital Financial Services Ltd NCD MD 27/09/2021 6.93% Ultratech Cement Ltd NCD (MD 25/11/2021) 9.35% Power Grid Corporation NCD (MD 29/08/2021) 7.17%Reliance Industries Ltd NCD PPD Series-D (MD 08/11/2022)	0.43 0.43 0.43 0.42 0.42 0.38 0.37 0.25
(MD 25/10/2 9.04% Export Import Bank Of India NCD (MD 21/09/2022) 8.85% Power Grid Corpn. Of India Ltd. NCD (MD 19/10/2022) 8.50% NHPC Ltd NCD SR-T STRRP D (MD 14/07/2022) 7.4450% LIC Housing Finance Ltd. NCD (MD 13/01/2023) 7.93% Power Grid Corpn of India Ltd. NCD (MD 19/10/2021) 8.85% Power Grid Corpn. Of India Ltd. NCD (MD 19/10/2021) 8.80% Tata Capital Financial Services Ltd NCD MD 27/09/2021 6.93% Ultratech Cement Ltd NCD (MD 25/11/2021) 9.35% Power Grid Corporation NCD (MD 29/08/2021) 7.17%Reliance Industries Ltd NCD PPD Series-D (MD 08/11/2022) 8.60% ONGC Petro Additions Limited NCD	0.43 0.43 0.43 0.43 0.42 0.42 0.38 0.37
(MD 25/10/2 9.04% Export Import Bank 0f India NCD (MD 21/09/2022) 8.85% Power Grid Corpn. 0f India Ltd. NCD (MD 19/10/2022) 8.50% NHPC Ltd NCD SR-T STRRP D (MD 14/07/2022) 7.4450% LIC Housing Finance Ltd. NCD (MD 13/01/2023) 7.93% Power Grid Corporation NCD (MD 20/05/2022) [F] 8.85% Power Grid Corporation NCD (MD 20/05/2022) [F] 8.80% Tata Capital Financial Services Ltd NCD MD 27/09/2021 6.93% Ultratech Cement Ltd NCD (MD 25/11/2021) 9.35% Power Grid Corporation NCD (MD 25/11/2021) 9.35% Power Grid Corporation NCD (MD 29/08/2021) 7.17%Reliance Industries Ltd NCD PPD Series-D (MD 08/11/2022) 8.60% ONGC Petro Additions Limited NCD (MD 11/03/2022)	0.43 0.43 0.43 0.43 0.42 0.42 0.38 0.37 0.25
(MD 25/10/2 9.04% Export Import Bank Of India NCD (MD 21/09/2022) 8.85% Power Grid Corpn. Of India Ltd. NCD (MD 19/10/2022) 8.85% NHPC Ltd NCD SR-T STRRP D (MD 14/07/2022) 7.4450% LIC Housing Finance Ltd. NCD (MD 13/01/2023) 7.93% Power Grid Corporation NCD (MD 20/05/2022) [F] 8.85% Power Grid Corporation NCD (MD 20/05/2022) [F] 8.80% Tata Capital Financial Services Ltd NCD (MD 19/10/2021) 8.80% Tata Capital Financial Services Ltd NCD MD 27/09/2021 6.93% Ultratech Cement Ltd NCD (MD 25/11/2021) 9.35% Power Grid Corporation NCD (MD 29/08/2021) 7.17%Reliance Industries Ltd NCD PPD Series-D (MD 08/11/2022) 8.60% ONGC Petro Additions Limited NCD (MD 11/03/2022) 7.10% Power Finance Corporation Ltd NCD	0.43 0.43 0.43 0.42 0.42 0.38 0.37 0.25
(MD 25/10/2 9.04% Export Import Bank 0f India NCD (MD 21/09/2022) 8.85% Power Grid Corpn. 0f India Ltd. NCD (MD 19/10/2022) 8.50% NHPC Ltd NCD SR-T STRRP D (MD 14/07/2022) 7.4450% LIC Housing Finance Ltd. NCD (MD 13/01/2023) 7.93% Power Grid Corporation NCD (MD 20/05/2022) [F] 8.85% Power Grid Corporation NCD (MD 20/05/2022) [F] 8.80% Tata Capital Financial Services Ltd NCD (MD 19/10/2021) 8.80% Tata Capital Financial Services Ltd NCD MD 27/09/2021 6.93% Ultratech Cement Ltd NCD (MD 25/11/2021) 9.35% Power Grid Corporation NCD (MD 29/08/2021) 7.17%Reliance Industries Ltd NCD PPD Series-D (MD 08/11/2022) 8.60% ONGC Petro Additions Limited NCD (MD 11/03/2022) 7.10% Power Finance Corporation Ltd NCD (MD 08/08/2022)	0.43 0.43 0.43 0.43 0.42 0.42 0.38 0.37 0.25
(MD 25/10/2 9.04% Export Import Bank Of India NCD (MD 21/09/2022) 8.85% Power Grid Corpn. Of India Ltd. NCD (MD 19/10/2022) 8.85% Power Grid Corpn. Of India Ltd. NCD (MD 19/10/2022) 7.4450% LIC Housing Finance Ltd. NCD (MD 13/01/2023) 7.93% Power Grid Corporation NCD (MD 20/05/2022) [F] 8.85% Power Grid Corpn. Of India Ltd. NCD (MD 19/10/2021) 8.80% Tata Capital Financial Services Ltd NCD MD 27/09/2021 6.93% Ultratech Cement Ltd NCD (MD 25/11/2021) 9.35% Power Grid Corporation NCD (MD 29/08/2021) 7.17%Reliance Industries Ltd NCD PPD Series-D (MD 08/11/2022) 8.60% ONGC Petro Additions Limited NCD (MD 11/03/2022) 7.10% Power Finance Corporation Ltd NCD (MD 08/08/2022) 6.70% IRFC NCD (MD 24/11/2021)	0.43 0.43 0.43 0.42 0.42 0.38 0.37 0.25 0.25
9.10 L&T Shipbuilding Limited SR I Call 25/10/22 (MD 25/10/2 9.04% Export Import Bank Of India NCD (MD 21/09/2022) 8.85% Power Grid Corpn. Of India Ltd. NCD (MD 19/10/2022) 8.50% NHPC Ltd NCD SR-T STRRP D (MD 14/07/2022) 7.4450% LIC Housing Finance Ltd. NCD (MD 13/01/2023) 7.93% Power Grid Corpn-ation NCD (MD 20/05/2022) [F] 8.85% Power Grid Corpn. Of India Ltd. NCD (MD 19/10/2021) 8.80% Tata Capital Financial Services Ltd NCD MD 27/09/2021 9.35% Power Grid Corpn-ation NCD (MD 25/11/2021) 9.35% Power Grid Corpn-ation NCD (MD 29/08/2021) 7.17%Reliance Industries Ltd NCD (MD 29/08/2021) 7.17%Reliance Industries Ltd NCD PPD Series-D (MD 08/11/2022) 8.60% ONGC Petro Additions Limited NCD (MD 11/03/2022) 7.10% Power Finance Corporation Ltd NCD (MD 08/08/2022) 6.70% IRFC NCD (MD 24/11/2021) 8.40% Power Grid Corporation NCD (MD 27/05/2023) [E] 9.50 HDFC Ltd. NCD (MD 04/07/2022)	0.43 0.43 0.43 0.42 0.42 0.38 0.37 0.25 0.25

9.75% Rural Electrification Corpn. Ltd. NCD	
(MD 11/11/2021)	0.19
7.33% LIC Housing Finance Ltd NCD (MD 12/02/2025)	0.17
Tata Ind Ltd. Zero Coupon (6.69% XIRR) NCD	0.17
(MD 16/01/2026)	
9.45% LIC Housing Finance Ltd NCD (MD 30/01/2022)	0.17
7.00% India Infradebt Ltd NCD (MD 12/11/2025) 9.29% LIC Housing Finance Ltd NCD (MD 05/07/2024)	0.16 0.14
9.37% Power Finance Corporation Ltd NCD	
(MD 19/08/2024)	0.13
9.25% LIC Housing Finance Ltd NCD (MD 12/11/2022)	0.11
7.35% BPCL Ltd NCD (MD 10/03/2022)	0.10
10.10% Power Grid Corporation NCD (12/06/2022)	0.09
9.00% Export Import Bank Of India NCD (MD 07/02/2022) 8.49% NTPC Ltd Bonus NCD Part Redemption MD	0.08
(25/03/2025) (FV)	0.07
8.49% L&T Infra Debt Fund Ltd NCD (MD 28/01/2025)	0.07
8.88% Export Import Bank Of India NCD (MD 18/10/2022)	0.05
9.48% REC Ltd. NCD (MD 10/08/2021)	0.04
MMI, Deposits, CBLO & Others	14.67
TREP - 01 July 2021	11.97
NABARD CD (MD 27/07/2021)	0.58
Cash & Cash Equivalent	2.12
Pension Nourish Fund	
Government Securities	17.73
8.28% GOI 2027 (MD 21/09/2027)	7.95
6.19% GOI 2034 (MD 16/09/2034)	4.57
8.30% GOI 2040 (MD 02/07/2040)	2.72
7.59% GOI 2026 (MD 11/01/2026)	2.49
Corporate Debt	60.44
8.40% Nuclear Power Corp Of India Ltd (D)	9.23
(MD 28/11/2028) SE	3.23
8.30% Rural Electrification Crp LtdNCD GOI S-VIII	0.21
MD 25/03/202	9.21
MD 25/03/202 5.75% Sundaram Finance Ltd. NCD (MD 07/05/2024)	8.48
MD 25/03/202	8.48 7.94
MD 25/03/202 5.75% Sundaram Finance Ltd. NCD (MD 07/05/2024) 8.55% HDFC Ltd NCD (MD 27/03/2029) 8.00% Reliance Jio Infocomm Limited NCD (MD 16/04/2023)	8.48 7.94 6.31
MD 25/03/202 5.75% Sundaram Finance Ltd. NCD (MD 07/05/2024) 8.55% HDFC Ltd NCD (MD 27/03/2029) 8.00% Reliance Jio Infocomm Limited NCD (MD 16/04/2023) 10.70% IRFC NCD (MD 11/09/2023)	8.48 7.94 6.31 4.03
MD 25/03/202 5.75% Sundaram Finance Ltd. NCD (MD 07/05/2024) 8.55% HDFC Ltd NCD (MD 27/03/2029) 8.00% Reliance Jio Infocomm Limited NCD (MD 16/04/2023) 10.70% IRFC NCD (MD 11/09/2023) 8.70% LIC Housing Finance NCD (MD 23/03/2029)	8.48 7.94 6.31 4.03 4.00
MD 25/03/202 5.75% Sundaram Finance Ltd. NCD (MD 07/05/2024) 8.55% HDFC Ltd NCD (MD 27/03/2029) 8.00% Reliance Jio Infocomm Limited NCD (MD 16/04/2023) 10.70% IRFC NCD (MD 11/09/2023)	8.48 7.94 6.31 4.03 4.00 3.68
MD 25/03/202 5.75% Sundaram Finance Ltd. NCD (MD 07/05/2024) 8.55% HDFC Ltd NCD (MD 27/03/2029) 8.00% Reliance Jio Infocomm Limited NCD (MD 16/04/2023) 10.70% IRFC NCD (MD 11/09/2023) 8.70% LIC Housing Finance NCD (MD 23/03/2029) 7.85% Indian Hotels Co Ltd (MD 15/04/2022) S-1 7.68% Power Finance Corporation Ltd (MD 15/07/2030) Sr 201	8.48 7.94 6.31 4.03 4.00 3.68 2.52
MD 25/03/202 5.75% Sundaram Finance Ltd. NCD (MD 07/05/2024) 8.55% HDFC Ltd NCD (MD 27/03/2029) 8.00% Reliance Jio Infocomm Limited NCD (MD 16/04/2023) 10.70% IRFC NCD (MD 11/09/2023) 8.70% LIC Housing Finance NCD (MD 23/03/2029) 7.85% Indian Hotels Co Ltd (MD 15/04/2022) S-1 7.68% Power Finance Corporation Ltd (MD 15/07/2030) Sr 201 9.15% Export Import Bank 0f India NCD (MD 05/09/2022)	8.48 7.94 6.31 4.03 4.00 3.68 2.52 2.52
MD 25/03/202 5.75% Sundaram Finance Ltd. NCD (MD 07/05/2024) 8.55% HDFC Ltd NCD (MD 27/03/2029) 8.00% Reliance Jio Infocomm Limited NCD (MD 16/04/2023) 10.70% IRFC NCD (MD 11/09/2023) 8.70% LIC Housing Finance NCD (MD 23/03/2029) 7.85% Indian Hotels Co Ltd (MD 15/04/2022) S-1 7.68% Power Finance Corporation Ltd (MD 15/07/2030) Sr 201 9.15% Export Import Bank 0f India NCD (MD 05/09/2022) 7.44% Power Finance Corpn. Ltd. NCD (MD 01/06/2027)	8.48 7.94 6.31 4.03 4.00 3.68 2.52 2.52 2.51
MD 25/03/202 5.75% Sundaram Finance Ltd. NCD (MD 07/05/2024) 8.55% HDFC Ltd NCD (MD 27/03/2029) 8.00% Reliance Jio Infocomm Limited NCD (MD 16/04/2023) 10.70% IRFC NCD (MD 11/09/2023) 8.70% LIC Housing Finance NCD (MD 23/03/2029) 7.85% Indian Hotels Co Ltd (MD 15/04/2022) S-1 7.68% Power Finance Corporation Ltd (MD 15/07/2030) Sr 201 9.15% Export Import Bank 0f India NCD (MD 05/09/2022)	8.48 7.94 6.31 4.03 4.00 3.68 2.52 2.52
MD 25/03/202 5.75% Sundaram Finance Ltd. NCD (MD 07/05/2024) 8.55% HDFC Ltd NCD (MD 27/03/2029) 8.00% Reliance Jio Infocomm Limited NCD (MD 16/04/2023) 10.70% IRFC NCD (MD 11/09/2023) 8.70% LIC Housing Finance NCD (MD 23/03/2029) 7.85% Indian Hotels Co Ltd (MD 15/04/2022) S-1 7.66% Power Finance Corporation Ltd (MD 15/07/2030) Sr 201 9.15% Export Import Bank 0f India NCD (MD 05/09/2022) 7.44% Power Finance Corpn. Ltd. NCD (MD 11/06/2027) 8.49% NTPC Ltd Bonus NCD Part Redemption MD	8.48 7.94 6.31 4.03 4.00 3.68 2.52 2.52 2.51
MD 25/03/202 5.75% Sundaram Finance Ltd. NCD (MD 07/05/2024) 8.55% HDFC Ltd NCD (MD 27/03/2029) 8.00% Reliance Jio Infocomm Limited NCD (MD 16/04/2023) 10.70% IRFC NCD (MD 11/09/2023) 8.70% LIC Housing Finance NCD (MD 23/03/2029) 7.85% Indian Hotels Co Ltd (MD 15/04/2022) S-1 7.66% Power Finance Corporation Ltd (MD 15/07/2030) Sr 201 9.15% Export Import Bank 0f India NCD (MD 05/09/2022) 7.44% Power Finance Corpo. Ltd. NCD (MD 11/06/2027) 8.49% NTPC Ltd Bonus NCD Part Redemption MD (25/03/2025) (FV)	8.48 7.94 6.31 4.03 4.00 3.68 2.52 2.52 2.51 0.01
MD 25/03/202 5.75% Sundaram Finance Ltd. NCD (MD 07/05/2024) 8.55% HDFC Ltd NCD (MD 27/03/2029) 8.00% Reliance Jio Infocomm Limited NCD (MD 16/04/2023) 10.70% IRFC NCD (MD 11/09/2023) 8.70% LIC Housing Finance NCD (MD 23/03/2029) 7.85% Indian Hotels Co Ltd (MD 15/04/2022) S-1 7.68% Power Finance Corporation Ltd (MD 15/07/2030) Sr 201 9.15% Export Import Bank of India NCD (MD 05/09/2022) 7.44% Power Finance Corpn. Ltd. NCD (MD 11/06/2027) 8.49% NTPC Ltd Bonus NCD Part Redemption MD (25/03/2025) (FV) Equity Reliance Industries Limited HDFC Bank Limited	8.48 7.94 6.31 4.03 4.00 3.68 2.52 2.51 0.01 9.89
MD 25/03/202 5.75% Sundaram Finance Ltd. NCD (MD 07/05/2024) 8.55% HDFC Ltd NCD (MD 27/03/2029) 8.00% Reliance Jio Infocomm Limited NCD (MD 16/04/2023) 10.70% IRFC NCD (MD 11/09/2023) 8.70% LIC Housing Finance NCD (MD 23/03/2029) 7.85% Indian Hotels Co Ltd (MD 15/04/2022) S-1 7.68% Power Finance Corporation Ltd (MD 15/07/2030) Sr 201 9.15% Export Import Bank 0f India NCD (MD 05/09/2022) 7.44% Power Finance Corpn. Ltd. NCD (MD 11/06/2027) 8.49% NTPC Ltd Bonus NCD Part Redemption MD (25/03/2025) (FV) Equity Reliance Industries Limited HDFC Bank Limited Infosys Limited	8.48 7.94 6.31 4.00 3.68 2.52 2.52 2.51 0.01 9.89 0.82 0.79
MD 25/03/202 5.75% Sundaram Finance Ltd. NCD (MD 07/05/2024) 8.55% HDFC Ltd NCD (MD 27/03/2029) 8.00% Reliance Jio Infocomm Limited NCD (MD 16/04/2023) 10.70% IRFC NCD (MD 11/09/2023) 8.70% LIC Housing Finance NCD (MD 23/03/2029) 7.85% Indian Hotels Co Ltd (MD 15/04/2022) S-1 7.68% Power Finance Corporation Ltd (MD 15/07/2030) Sr 201 9.15% Export Import Bank 0f India NCD (MD 05/09/2022) 7.44% Power Finance Corpo. Ltd. NCD (MD 11/06/2027) 8.49% NTPC Ltd Bonus NCD Part Redemption MD (25/03/2025) (FV) Equity Reliance Industries Limited Infosys Limited Infosys Limited ICICI Bank Limited	8.48 7.94 6.31 4.03 4.00 3.68 2.52 2.51 0.01 9.89 0.82 0.79 0.76 0.62
MD 25/03/202 5.75% Sundaram Finance Ltd. NCD (MD 07/05/2024) 8.55% HDFC Ltd NCD (MD 27/03/2029) 8.00% Reliance Jio Infocomm Limited NCD (MD 16/04/2023) 10.70% IRFC NCD (MD 11/09/2023) 8.70% LIC Housing Finance NCD (MD 23/03/2029) 7.85% Indian Hotels Co Ltd (MD 15/04/2022) S-1 7.68% Power Finance Corporation Ltd (MD 15/07/2030) Sr 201 9.15% Export Import Bank 0f India NCD (MD 05/09/2022) 7.44% Power Finance Corpo. Ltd. NCD (MD 11/06/2027) 8.49% NTPC Ltd Bonus NCD Part Redemption MD (25/03/2025) (FV) Equity Reliance Industries Limited HDFC Bank Limited Infosys Limited ICICI Bank Limited Housing Development Finance Corporation	8.48 7.94 6.31 4.03 3.68 2.52 2.51 0.01 9.89 0.82 0.79 0.76 0.62 0.58
MD 25/03/202 5.75% Sundaram Finance Ltd. NCD (MD 07/05/2024) 8.55% HDFC Ltd NCD (MD 27/03/2029) 8.00% Reliance Jio Infocomm Limited NCD (MD 16/04/2023) 10.70% IRFC NCD (MD 11/09/2023) 8.70% LIC Housing Finance NCD (MD 23/03/2029) 7.85% Indian Hotels Co Ltd (MD 15/04/2022) S-1 7.68% Power Finance Corporation Ltd (MD 15/07/2030) Sr 201 9.15% Export Import Bank 0f India NCD (MD 05/09/2022) 7.44% Power Finance Corpo. Ltd. NCD (MD 11/06/2027) 8.49% NTPC Ltd Bonus NCD Part Redemption MD (25/03/2025) (FV) Equity Reliance Industries Limited Infosys Limited Infosys Limited ICICI Bank Limited	8.48 7.94 6.31 4.03 4.00 3.68 2.52 2.51 0.01 9.89 0.82 0.79 0.76 0.62
MD 25/03/202 5.75% Sundaram Finance Ltd. NCD (MD 07/05/2024) 8.55% HDFC Ltd NCD (MD 27/03/2029) 8.00% Reliance Jio Infocomm Limited NCD (MD 16/04/2023) 10.70% IRFC NCD (MD 11/09/2023) 8.70% LIC Housing Finance NCD (MD 23/03/2029) 7.85% Indian Hotels Co Ltd (MD 15/04/2022) S-1 7.68% Power Finance Corporation Ltd (MD 15/07/2030) Sr 201 9.15% Export Import Bank Of India NCD (MD 05/09/2022) 7.44% Power Finance Corpon. Ltd. NCD (MD 11/06/2027) 8.49% NTPC Ltd Bonus NCD Part Redemption MD (25/03/2025) (FV) Equity Reliance Industries Limited HDFC Bank Limited ICICI Bank Limited ICICI Bank Limited Housing Development Finance Corporation Tata Consultancy Services Limited	8.48 7.94 6.31 4.03 3.68 2.52 2.51 0.01 9.89 0.82 0.79 0.76 0.62 0.58 0.48
MD 25/03/202 5.75% Sundaram Finance Ltd. NCD (MD 07/05/2024) 8.55% HDFC Ltd NCD (MD 27/03/2029) 8.00% Reliance Jio Infocomm Limited NCD (MD 16/04/2023) 10.70% IRFC NCD (MD 11/09/2023) 8.70% LIC Housing Finance NCD (MD 23/03/2029) 7.85% Indian Hotels Co Ltd (MD 15/04/2022) S-1 7.68% Power Finance Corporation Ltd (MD 15/07/2030) Sr 201 9.15% Export Import Bank 0f India NCD (MD 05/09/2022) 7.44% Power Finance Corpo. Ltd. NCD (MD 11/06/2027) 8.49% NTPC Ltd Bonus NCD Part Redemption MD (25/03/2025) (FV) Equity Reliance Industries Limited HDFC Bank Limited Infosys Limited ICICI Bank Limited Housing Development Finance Corporation Tata Consultancy Services Limited Larsen And Toubro Limited State Bank 0f India Hindustan Unilever Limited	8.48 7.94 6.31 4.00 3.68 2.52 2.51 0.01 9.89 0.82 0.79 0.76 0.62 0.58 0.48 0.28 0.28 0.27
MD 25/03/202 5.75% Sundaram Finance Ltd. NCD (MD 07/05/2024) 8.55% HDFC Ltd NCD (MD 27/03/2029) 8.00% Reliance Jio Infocomm Limited NCD (MD 16/04/2023) 10.70% IRFC NCD (MD 11/09/2023) 8.70% LIC Housing Finance NCD (MD 23/03/2029) 7.85% Indian Hotels Co Ltd (MD 15/04/2022) S-1 7.68% Power Finance Corporation Ltd (MD 15/07/2030) Sr 201 9.15% Export Import Bank Of India NCD (MD 05/09/2022) 7.44% Power Finance Corpo. Ltd. NCD (MD 11/06/2027) 8.49% NTPC Ltd Bonus NCD Part Redemption MD (25/03/2025) (FV) Equity Reliance Industries Limited HDFC Bank Limited Infosys Limited ICICI Bank Limited Housing Development Finance Corporation Tata Consultancy Services Limited Larsen And Toubro Limited State Bank Of India Hindustan Unilever Limited Kotak Mahindra Bank Limited	8.48 7.94 6.31 4.03 3.68 2.52 2.51 0.01 9.89 0.76 0.62 0.58 0.48 0.28 0.27 0.27
MD 25/03/202 5.75% Sundaram Finance Ltd. NCD (MD 07/05/2024) 8.55% HDFC Ltd NCD (MD 27/03/2029) 8.00% Reliance Jio Infocomm Limited NCD (MD 16/04/2023) 10.70% IRFC NCD (MD 11/09/2023) 8.70% LIC Housing Finance NCD (MD 23/03/2029) 7.85% Indian Hotels Co Ltd (MD 15/04/2022) S-1 7.68% Power Finance Corporation Ltd (MD 15/07/2030) Sr 201 9.15% Export Import Bank 0f India NCD (MD 05/09/2022) 7.44% Power Finance Corpo. Ltd. NCD (MD 11/06/2027) 8.49% NTPC Ltd Bonus NCD Part Redemption MD (25/03/2025) (FV) Equity Reliance Industries Limited HDFC Bank Limited Infosys Limited ICICI Bank Limited Housing Development Finance Corporation Tata Consultancy Services Limited Larsen And Toubro Limited State Bank Of India Hindustan Unilever Limited Kotak Mahindra Bank Limited Axis Bank Limited	8.48 7.94 6.31 4.03 3.68 2.52 2.51 0.01 9.89 0.82 0.79 0.76 0.62 0.58 0.48 0.28 0.28 0.27 0.27
MD 25/03/202 5.75% Sundaram Finance Ltd. NCD (MD 07/05/2024) 8.55% HDFC Ltd NCD (MD 27/03/2029) 8.00% Reliance Jio Infocomm Limited NCD (MD 16/04/2023) 10.70% IRFC NCD (MD 11/09/2023) 8.70% LIC Housing Finance NCD (MD 23/03/2029) 7.85% Indian Hotels Co Ltd (MD 15/04/2022) S-1 7.68% Power Finance Corporation Ltd (MD 15/07/2030) Sr 201 9.15% Export Import Bank Of India NCD (MD 05/09/2022) 7.44% Power Finance Corpor. Ltd. NCD (MD 11/06/2027) 8.49% NTPC Ltd Bonus NCD Part Redemption MD (25/03/2025) (FV) Equity Reliance Industries Limited HDFC Bank Limited Infosys Limited ICICI Bank Limited ICICI Bank Limited Housing Development Finance Corporation Tata Consultancy Services Limited Larsen And Toubro Limited State Bank Of India Hindustan Unilever Limited Kotak Mahindra Bank Limited Axis Bank Limited ITC Limited	8.48 7.94 6.31 4.03 3.68 2.52 2.51 0.01 9.89 0.76 0.62 0.58 0.48 0.28 0.27 0.27
MD 25/03/202 5.75% Sundaram Finance Ltd. NCD (MD 07/05/2024) 8.55% HDFC Ltd NCD (MD 27/03/2029) 8.00% Reliance Jio Infocomm Limited NCD (MD 16/04/2023) 10.70% IRFC NCD (MD 11/09/2023) 8.70% LIC Housing Finance NCD (MD 23/03/2029) 7.85% Indian Hotels Co Ltd (MD 15/04/2022) S-1 7.68% Power Finance Corporation Ltd (MD 15/07/2030) Sr 201 9.15% Export Import Bank 0f India NCD (MD 05/09/2022) 7.44% Power Finance Corpo. Ltd. NCD (MD 11/06/2027) 8.49% NTPC Ltd Bonus NCD Part Redemption MD (25/03/2025) (FV) Equity Reliance Industries Limited HDFC Bank Limited Infosys Limited ICICI Bank Limited Housing Development Finance Corporation Tata Consultancy Services Limited Larsen And Toubro Limited State Bank Of India Hindustan Unilever Limited Kotak Mahindra Bank Limited Axis Bank Limited	8.48 7.94 6.31 4.03 3.68 2.52 2.51 0.01 9.89 0.82 0.79 0.76 0.62 0.58 0.48 0.28 0.27 0.27 0.24 0.20
MD 25/03/202 5.75% Sundaram Finance Ltd. NCD (MD 07/05/2024) 8.55% HDFC Ltd NCD (MD 27/03/2029) 8.00% Reliance Jio Infocomm Limited NCD (MD 16/04/2023) 10.70% IRFC NCD (MD 11/09/2023) 8.70% LIC Housing Finance NCD (MD 23/03/2029) 7.85% Indian Hotels Co Ltd (MD 15/04/2022) S-1 7.68% Power Finance Corporation Ltd (MD 15/07/2030) Sr 201 9.15% Export Import Bank 0f India NCD (MD 05/09/2022) 7.44% Power Finance Corpn. Ltd. NCD (MD 11/06/2027) 8.49% NTPC Ltd Bonus NCD Part Redemption MD (25/03/2025) (FV) Equity Reliance Industries Limited HDFC Bank Limited HDFC Bank Limited ICICI Bank Limited HOSys Limited ICICI Bank Limited Housing Development Finance Corporation Tata Consultancy Services Limited Larsen And Toubro Limited State Bank 0f India Hindustan Unilever Limited Kotak Mahindra Bank Limited Axis Bank Limited ITC Limited HCL Technologies Limited Bajaj Finance Limited Bajaj Finance Limited Bharti Airtel Limited	8.48 7.94 6.31 4.03 4.00 3.68 2.52 2.51 0.01 9.89 0.82 0.79 0.76 0.62 0.58 0.48 0.28 0.27 0.27 0.24 0.20 0.19 0.18 0.16
MD 25/03/202 5.75% Sundaram Finance Ltd. NCD (MD 07/05/2024) 8.55% HDFC Ltd NCD (MD 27/03/2029) 8.00% Reliance Jio Infocomm Limited NCD (MD 16/04/2023) 10.70% IRFC NCD (MD 11/09/2023) 8.70% LIC Housing Finance NCD (MD 23/03/2029) 7.85% Indian Hotels Co Ltd (MD 15/04/2022) S-1 7.68% Power Finance Corporation Ltd (MD 15/07/2030) Sr 201 9.15% Export Import Bank Of India NCD (MD 05/09/2022) 7.44% Power Finance Corpn. Ltd. NCD (MD 11/06/2027) 8.49% NTPC Ltd Bonus NCD Part Redemption MD (25/03/2025) (FV) Equity Reliance Industries Limited HDFC Bank Limited Infosys Limited ICICI Bank Limited Housing Development Finance Corporation Tata Consultancy Services Limited Larsen And Toubro Limited State Bank Of India Hindustan Unilever Limited Kotak Mahindra Bank Limited Kotak Mahindra Bank Limited HCL Technologies Limited HCL Technologies Limited Bajaj Finance Limited Bharti Airtel Limited Maruti Suzuki India Limited Maruti Suzuki India Limited Maruti Suzuki India Limited	8.48 7.94 6.31 4.03 3.68 2.52 2.51 0.01 9.89 0.82 0.79 0.76 0.62 0.58 0.48 0.28 0.27 0.27 0.24 0.20 0.19 0.18 0.16 0.15
MD 25/03/202 5.75% Sundaram Finance Ltd. NCD (MD 07/05/2024) 8.55% HDFC Ltd NCD (MD 27/03/2029) 8.00% Reliance Jio Infocomm Limited NCD (MD 16/04/2023) 10.70% IRFC NCD (MD 11/09/2023) 8.70% LIC Housing Finance NCD (MD 23/03/2029) 7.85% Indian Hotels Co Ltd (MD 15/04/2022) S-1 7.68% Power Finance Corporation Ltd (MD 15/07/2030) Sr 201 9.15% Export Import Bank Of India NCD (MD 05/09/2022) 7.44% Power Finance Corpor. Ltd. NCD (MD 11/06/2027) 8.49% NTPC Ltd Bonus NCD Part Redemption MD (25/03/2025) (FV) Equity Reliance Industries Limited HDFC Bank Limited Infosys Limited ICICI Bank Limited ICICI Bank Limited ICICI Bank Limited Housing Development Finance Corporation Tata Consultancy Services Limited Larsen And Toubro Limited State Bank Of India Hindustan Unilever Limited Kotak Mahindra Bank Limited Axis Bank Limited ITC Limited HCL Technologies Limited Bajaj Finance Limited Bajaj Finance Limited Maruti Suzuki India Limited Tata Motors Limited Tata Motors Limited	8.48 7.94 6.31 4.03 3.68 2.52 2.51 0.01 9.89 0.82 0.79 0.76 0.62 0.58 0.48 0.28 0.27 0.27 0.24 0.20 0.19 0.16 0.15 0.15
MD 25/03/202 5.75% Sundaram Finance Ltd. NCD (MD 07/05/2024) 8.55% HDFC Ltd NCD (MD 27/03/2029) 8.00% Reliance Jio Infocomm Limited NCD (MD 16/04/2023) 10.70% IRFC NCD (MD 11/09/2023) 8.70% LIC Housing Finance NCD (MD 23/03/2029) 7.85% Indian Hotels Co Ltd (MD 15/04/2022) S-1 7.68% Power Finance Corporation Ltd (MD 15/07/2030) Sr 201 9.15% Export Import Bank Of India NCD (MD 05/09/2022) 7.44% Power Finance Corpn. Ltd. NCD (MD 11/06/2027) 8.49% NTPC Ltd Bonus NCD Part Redemption MD (25/03/2025) (FV) Equity Reliance Industries Limited HDFC Bank Limited Infosys Limited ICICI Bank Limited Housing Development Finance Corporation Tata Consultancy Services Limited Larsen And Toubro Limited State Bank Of India Hindustan Unilever Limited Kotak Mahindra Bank Limited Kotak Mahindra Bank Limited HCL Technologies Limited HCL Technologies Limited Bajaj Finance Limited Bharti Airtel Limited Maruti Suzuki India Limited Maruti Suzuki India Limited Maruti Suzuki India Limited	8.48 7.94 6.31 4.03 3.68 2.52 2.51 0.01 9.89 0.82 0.79 0.76 0.62 0.58 0.48 0.28 0.27 0.27 0.24 0.20 0.19 0.18 0.16 0.15
MD 25/03/202 5.75% Sundaram Finance Ltd. NCD (MD 07/05/2024) 8.55% HDFC Ltd NCD (MD 27/03/2029) 8.00% Reliance Jio Infocomm Limited NCD (MD 16/04/2023) 10.70% IRFC NCD (MD 11/09/2023) 8.70% LIC Housing Finance NCD (MD 23/03/2029) 7.85% Indian Hotels Co Ltd (MD 15/04/2022) S-1 7.68% Power Finance Corporation Ltd (MD 15/07/2030) Sr 201 9.15% Export Import Bank Of India NCD (MD 05/09/2022) 7.44% Power Finance Corpor. Ltd. NCD (MD 11/06/2027) 8.49% NTPC Ltd Bonus NCD Part Redemption MD (25/03/2025) (FV) Equity Reliance Industries Limited HDFC Bank Limited Infosys Limited ICICI Bank Limited ICICI Bank Limited Housing Development Finance Corporation Tata Consultancy Services Limited Larsen And Toubro Limited State Bank Of India Hindustan Unilever Limited Kotak Mahindra Bank Limited Axis Bank Limited ITC Limited HCL Technologies Limited Bajaj Finance Limited Barti Airtel Limited Maruti Suzuki India Limited Asian Paints Limited Tata Motors Limited Asian Paints Limited Asian Paints Limited	8.48 7.94 6.31 4.03 3.68 2.52 2.51 0.01 9.89 0.82 0.79 0.76 0.62 0.58 0.48 0.28 0.27 0.27 0.24 0.20 0.19 0.18 0.16 0.15 0.15 0.14
MD 25/03/202 5.75% Sundaram Finance Ltd. NCD (MD 07/05/2024) 8.55% HDFC Ltd NCD (MD 27/03/2029) 8.00% Reliance Jio Infocomm Limited NCD (MD 16/04/2023) 10.70% IRFC NCD (MD 11/09/2023) 8.70% LIC Housing Finance NCD (MD 23/03/2029) 7.85% Indian Hotels Co Ltd (MD 15/04/2022) S-1 7.68% Power Finance Corporation Ltd (MD 15/07/2030) Sr 201 9.15% Export Import Bank Of India NCD (MD 05/09/2022) 7.44% Power Finance Corpn. Ltd. NCD (MD 11/06/2027) 8.49% NTPC Ltd Bonus NCD Part Redemption MD (25/03/2025) (FV) Equity Reliance Industries Limited HDFC Bank Limited Infosys Limited ICICI Bank Limited Housing Development Finance Corporation Tata Consultancy Services Limited Larsen And Toubro Limited State Bank Of India Hindustan Unilever Limited Kotak Mahindra Bank Limited HCL Technologies Limited HCL Technologies Limited Bajaj Finance Limited Bajaj Finance Limited Maruti Suzuki India Limited Tata Motors Limited Asian Paints Limited Maruti Suzuki India Limited Asian Paints Limited Mahindra And Mahindra Limited	8.48 7.94 6.31 4.03 3.68 2.52 2.51 0.01 9.89 0.82 0.79 0.76 0.62 0.58 0.48 0.28 0.27 0.27 0.27 0.27 0.19 0.18 0.16 0.15 0.15 0.14 0.13

Divis Laboratories Limited	0.08
Steel Authority Of India Limited	0.08
J.K. Lakshmi Cement Limited	0.08
Adani Ports And Special Economic Zone Limited	0.08
Bajaj Auto Limited	0.07
JSW Steels Limited	0.07
ICICI Prudential Life Insurance Company Limited	0.07
Titan Company Limited	0.07
Power Grid Corporation Of India Limited	0.07
Trent Ltd	0.07
Cipla Limited FV 2	0.07
PI Industries Limited	
Dalmia Bharat Limited	0.07
Tata Power Company Limited Tech Mahindra Limited	0.07
NTPC Limited	0.07
Eicher Motors Limited	0.06
Nestle India Limited	0.06
Tata Consumer Products Ltd	0.06
Godrej Consumer Products Limited	0.06
Hindalco Industries Limited	0.06
Indian Oil Corporation Limited	0.06
Oil And Natural Gas Corporation Limited	0.06
Container Corporation Of India Limited	0.06
Endurance Technologies Limited	0.06
Aurobindo Pharma Limited	0.06
UPL Limited	0.06
Zee Entertainment Enterprises Limited	0.05
DLF Limited	0.05
Dixon Technologies (India) Ltd	0.05
Bajaj Consumer Care Ltd	0.05
Bharat Petroleum Corporation Limited	0.05
GAIL (India) Limited	0.05
HDFC Standard Life Insurance Company Limited	0.05
Bajaj Electricals Limited	0.05
Dabur India Limited	0.05
Indraprastha Gas Limited	0.03
MMI, Deposits, CBLO & Others	11.94
	10 20
TREP - 01 July 2021 Cash & Cash Equivalent	
Cash & Cash Equivalent	10.30 1.63
•	10.30
Cash & Cash Equivalent	
Cash & Cash Equivalent Pension Growth Fund	26.78
Cash & Cash Equivalent Pension Growth Fund Government Securities	1.63
Cash & Cash Equivalent Pension Growth Fund Government Securities 7.18% State Developement Loan-Maharashtra2022	26.78
Cash & Cash Equivalent Pension Growth Fund Government Securities 7.18% State Developement Loan-Maharashtra2022 (MD 28/06/2029) 7.59% GOI 2029 (MD 20/03/2029) 5.15% GOI 2025 (MD 09/11/2025)	1.63 26.78 10.67 10.02 4.08
Cash & Cash Equivalent Pension Growth Fund Government Securities 7.18% State Developement Loan-Maharashtra2022 (MD 28/06/2029) 7.59% GOI 2029 (MD 20/03/2029)	1.63 26.78 10.67
Cash & Cash Equivalent Pension Growth Fund Government Securities 7.18% State Developement Loan-Maharashtra2022 (MD 28/06/2029) 7.59% GOI 2029 (MD 20/03/2029) 5.15% GOI 2025 (MD 09/11/2025)	1.63 26.78 10.67 10.02 4.08
Cash & Cash Equivalent Pension Growth Fund Government Securities 7.18% State Developement Loan-Maharashtra2022 (MD 28/06/2029) 7.59% G0I 2029 (MD 20/03/2029) 5.15% G0I 2025 (MD 09/11/2025) 8.17% G0I 2044 (MD 01/12/2044) 6.01% G0I 2028 (MD 25/03/2028)	1.63 26.78 10.67 10.02 4.08 1.17 0.84
Cash & Cash Equivalent Pension Growth Fund Government Securities 7.18% State Developement Loan-Maharashtra2022 (MD 28/06/2029) 7.59% GOI 2029 (MD 20/03/2029) 5.15% GOI 2025 (MD 09/11/2025) 8.17% GOI 2044 (MD 01/12/2044) 6.01% GOI 2028 (MD 25/03/2028) Corporate Debt	1.63 26.78 10.67 10.02 4.08 1.17 0.84
Cash & Cash Equivalent Pension Growth Fund Government Securities 7.18% State Developement Loan-Maharashtra2022 (MD 28/06/2029) 7.59% GOI 2029 (MD 20/03/2029) 5.15% GOI 2025 (MD 09/11/2025) 8.17% GOI 2044 (MD 01/12/2044) 6.01% GOI 2028 (MD 25/03/2028) Corporate Debt 7.99% LIC Housing Finance Ltd.NCD	1.63 26.78 10.67 10.02 4.08 1.17
Cash & Cash Equivalent Pension Growth Fund Government Securities 7.18% State Developement Loan-Maharashtra2022 (MD 28/06/2029) 5.15% GOI 2029 (MD 20/03/2029) 5.15% GOI 2025 (MD 09/11/2025) 8.17% GOI 2044 (MD 01/12/2044) 6.01% GOI 2028 (MD 25/03/2028) Corporate Debt 7.99% LIC Housing Finance Ltd.NCD (MD 12/07/2029) [Put120721]	1.63 26.78 10.67 10.02 4.08 1.17 0.84
Cash & Cash Equivalent Pension Growth Fund Government Securities 7.18% State Developement Loan-Maharashtra2022 (MD 28/06/2029) 7.59% GOI 2029 (MD 20/03/2029) 5.15% GOI 2025 (MD 09/11/2025) 8.17% GOI 2044 (MD 01/12/2044) 6.01% GOI 2028 (MD 25/03/2028) Corporate Debt 7.99% LIC Housing Finance Ltd.NCD	1.63 26.78 10.67 10.02 4.08 1.17 0.84 32.55 8.05
Cash & Cash Equivalent Pension Growth Fund Government Securities 7.18% State Developement Loan-Maharashtra2022 (MD 28/06/2029) 5.15% GOI 2029 (MD 20/03/2029) 5.15% GOI 2025 (MD 09/11/2025) 8.17% GOI 2044 (MD 01/12/2044) 6.01% GOI 2028 (MD 25/03/2028) Corporate Debt 7.99% LIC Housing Finance Ltd.NCD (MD 12/07/2029) [Put120721] 8.375% Exim Bank MD 24/07/2025 (SR. S 02-2025)	1.63 26.78 10.67 10.02 4.08 1.17 0.84 32.55 8.05 7.65
Cash & Cash Equivalent Pension Growth Fund Government Securities 7.18% State Developement Loan-Maharashtra2022 (MD 28/06/2029) 7.59% G0I 2029 (MD 20/03/2029) 5.15% G0I 2025 (MD 09/11/2025) 8.17% G0I 2044 (MD 01/12/2044) 6.01% G0I 2028 (MD 25/03/2028) Corporate Debt 7.99% LIC Housing Finance Ltd.NCD (MD 12/07/2029) [Put120721] 8.375% Exim Bank MD 24/07/2025 (SR. S 02-2025) 7.40% HDFC Ltd NCD (MD 28/02/2030)	1.63 26.78 10.67 10.02 4.08 1.17 0.84 32.55 8.05 7.65 6.45
Cash & Cash Equivalent Pension Growth Fund Government Securities 7.18% State Developement Loan-Maharashtra2022 (MD 28/06/2029) 7.59% GOI 2029 (MD 20/03/2029) 5.15% GOI 2025 (MD 09/11/2025) 8.17% GOI 2024 (MD 01/12/2044) 6.01% GOI 2028 (MD 25/03/2028) Corporate Debt 7.99% LIC Housing Finance Ltd.NCD (MD 12/07/2029) [Put120721] 8.375% Exim Bank MD 24/07/2025 (SR. S 02-2025) 7.40% HDFC Ltd NCD (MD 28/02/2030) 7.52% NHPC Ltd NCD SR-V2 STRRP A (MD 06/06/2023)	1.63 26.76 10.67 10.02 4.08 1.17 0.84 32.55 8.05 7.65 6.45 6.12
Pension Growth Fund Government Securities 7.18% State Developement Loan-Maharashtra2022 (MD 28/06/2029) 7.59% 601 2029 (MD 20/03/2029) 5.15% 601 2025 (MD 09/11/2025) 8.17% 601 2024 (MD 01/12/2044) 6.01% 601 2028 (MD 25/03/2028) Corporate Debt 7.99% LIC Housing Finance Ltd.NCD (MD 12/07/2029) [Put120721] 8.375% Exim Bank MD 24/07/2025 (SR. S 02-2025) 7.40% HDFC Ltd NCD (MD 28/02/2030) 7.85% Indian Hotels Co Ltd (MD 15/04/2022) S-1 8.51% NABARD NCD (MD 19/12/2033) Series LTIF 3C 9.70% L&T Infra Debt Fund Ltd NCD (MD 10/06/2024)	1.63 26.76 10.67 10.02 4.08 1.17 0.84 32.55 7.65 6.45 6.12 1.71 1.42
Pension Growth Fund Government Securities 7.18% State Developement Loan-Maharashtra2022 (MD 28/06/2029) 7.59% 601 2029 (MD 20/03/2029) 5.15% 601 2025 (MD 09/11/2025) 8.17% 601 2044 (MD 01/12/2044) 6.01% 601 2028 (MD 25/03/2028) Corporate Debt 7.99% LIC Housing Finance Ltd.NCD (MD 12/07/2029) [Put120721] 8.375% Exim Bank MD 24/07/2025 (SR. S 02-2025) 7.40% HDFC Ltd NCD (MD 28/02/2030) 7.52% NHPC Ltd NCD (MD 28/02/2030) 7.52% NHPC Ltd NCD (MD 28/02/2030) 7.85% Indian Hotels Co Ltd (MD 15/04/2022) S-1 8.51% NABARD NCD (MD 19/12/2033) Series LTIF 3C	1.63 26.76 10.67 10.02 4.08 1.17 0.84 32.55 8.05 7.65 6.45 6.12 1.71
Pension Growth Fund Government Securities 7.18% State Developement Loan-Maharashtra2022 (MD 28/06/2029) 7.59% 60I 2029 (MD 20/03/2029) 5.15% 60I 2025 (MD 09/11/2025) 8.17% 60I 2024 (MD 01/12/2044) 6.01% 60I 2028 (MD 25/03/2028) Corporate Debt 7.99% LIC Housing Finance Ltd.NCD (MD 12/07/2029) [Put120721] 8.375% Exim Bank MD 24/07/2025 (SR. S 02-2025) 7.40% HDFC Ltd NCD (MD 28/02/2030) 7.52% NHPC Ltd NCD SR-V2 STRRP A (MD 06/06/2023) 7.85% Indian Hotels Co Ltd (MD 15/04/2022) S-1 8.51% NABARD NCD (MD 19/12/2033) Series LTIF 3C 9.70% L&T Infra Debt Fund Ltd NCD (MD 10/06/2024) Option	1.63 26.78 10.67 10.02 4.08 1.17 0.84 32.55 8.05 7.65 6.45 1.71 1.42 1.16
Pension Growth Fund Government Securities 7.18% State Developement Loan-Maharashtra2022 (MD 28/06/2029) 7.59% 60I 2029 (MD 20/03/2029) 5.15% 60I 2025 (MD 09/11/2025) 8.17% 60I 2044 (MD 01/12/2044) 6.01% 60I 2028 (MD 25/03/2028) Corporate Debt 7.99% LIC Housing Finance Ltd.NCD (MD 12/07/2029) [Put120721] 8.375% Exim Bank MD 24/07/2025 (SR. S 02-2025) 7.40% HDFC Ltd NCD (MD 28/02/2030) 7.52% NHPC Ltd NCD SR-V2 STRRP A (MD 06/06/2023) 7.85% Indian Hotels Co Ltd (MD 15/04/2022) S-1 8.51% NABARD NCD (MD 19/12/2033) Series LTIF 3C 9.70% L&T Infra Debt Fund Ltd NCD (MD 10/06/2024) Option Equity	1.63 26.78 10.67 10.02 4.08 1.17 0.84 32.55 8.05 7.65 6.45 1.71 1.42 1.16
Pension Growth Fund Government Securities 7.18% State Developement Loan-Maharashtra2022 (MD 28/06/2029) 7.59% GOI 2029 (MD 20/03/2029) 5.15% GOI 2025 (MD 09/11/2025) 8.17% GOI 2044 (MD 01/12/2044) 6.01% GOI 2028 (MD 25/03/2028) Corporate Debt 7.99% LIC Housing Finance Ltd.NCD (MD 12/07/2029) [Put120721] 8.375% Exim Bank MD 24/07/2025 (SR. S 02-2025) 7.40% HDFC Ltd NCD (MD 28/02/2030) 7.52% NHPC Ltd NCD SR-V2 STRRP A (MD 06/06/2023) 7.85% Indian Hotels Co Ltd (MD 15/04/2022) S-1 8.51% NABARD NCD (MD 19/12/2033) Series LTIF 3C 9.70% L&T Infra Debt Fund Ltd NCD (MD 10/06/2024) Option Equity Reliance Industries Limited	1.63 26.78 10.67 10.02 4.08 1.17 0.84 32.55 8.05 7.65 6.45 6.12 1.71 1.42 1.16
Pension Growth Fund Government Securities 7.18% State Developement Loan-Maharashtra2022 (MD 28/06/2029) 7.59% 60I 2029 (MD 20/03/2029) 5.15% 60I 2025 (MD 09/11/2025) 8.17% 60I 2044 (MD 01/12/2044) 6.01% 60I 2028 (MD 25/03/2028) Corporate Debt 7.99% LIC Housing Finance Ltd.NCD (MD 12/07/2029) [Put120721] 8.375% Exim Bank MD 24/07/2025 (SR. S 02-2025) 7.40% HDFC Ltd NCD (MD 28/02/2030) 7.52% NHPC Ltd NCD SR-V2 STRRP A (MD 06/06/2023) 7.85% Indian Hotels Co Ltd (MD 15/04/2022) S-1 8.51% NABARD NCD (MD 19/12/2033) Series LTIF 3C 9.70% L&T Infra Debt Fund Ltd NCD (MD 10/06/2024) Option Equity	1.63 26.78 10.67 10.02 4.08 1.17 0.84 32.55 8.05 7.65 6.45 1.71 1.42 1.16
Pension Growth Fund Government Securities 7.18% State Developement Loan-Maharashtra2022 (MD 28/06/2029) 7.59% G0I 2029 (MD 20/03/2029) 5.15% G0I 2025 (MD 09/11/2025) 8.17% G0I 2025 (MD 09/11/2025) 8.17% G0I 2028 (MD 25/03/2028) Corporate Debt 7.99% LIC Housing Finance Ltd.NCD (MD 12/07/2029) [Put120721] 8.375% Exim Bank MD 24/07/2025 (SR. S 02-2025) 7.40% HDFC Ltd NCD (MD 28/02/2030) 7.52% NHPC Ltd NCD SR-V2 STRRP A (MD 06/06/2023) 7.85% Indian Hotels Co Ltd (MD 15/04/2022) S-1 9.70% L&T Infra Debt Fund Ltd NCD (MD 10/06/2024) Option Equity Reliance Industries Limited Infosys Limited	1.63 26.78 10.67 10.02 4.08 1.17 0.84 32.55 7.65 6.45 6.12 1.71 1.42 1.16 19.57 1.666 1.53
Pension Growth Fund Government Securities 7.18% State Developement Loan-Maharashtra2022 (MD 28/06/2029) 7.59% G0I 2029 (MD 20/03/2029) 5.15% G0I 2025 (MD 09/11/2025) 8.17% G0I 2025 (MD 09/11/2025) 8.17% G0I 2028 (MD 25/03/2028) Corporate Debt 7.99% LIC Housing Finance Ltd.NCD (MD 12/07/2029) [Put120721] 8.375% Exim Bank MD 24/07/2025 (SR. S 02-2025) 7.40% HDFC Ltd NCD (MD 28/02/2030) 7.52% NHPC Ltd NCD SR-V2 STRRP A (MD 06/06/2023) 7.85% Indian Hotels Co Ltd (MD 15/04/2022) S-1 8.51% NABARD NCD (MD 19/12/2033) Series LTIF 3C 9.70% L&T Infra Debt Fund Ltd NCD (MD 10/06/2024) Option Equity Reliance Industries Limited Infosys Limited HDFC Bank Limited	1.63 26.76 10.67 10.02 4.08 1.17 0.84 32.55 6.45 6.12 1.71 1.42 1.16 19.57 1.66 1.53 1.50
Pension Growth Fund Government Securities 7.18% State Developement Loan-Maharashtra2022 (MD 28/06/2029) 7.59% 60I 2029 (MD 20/03/2029) 5.15% 60I 2025 (MD 09/11/2025) 8.17% 60I 2024 (MD 01/12/2044) 6.01% 60I 2028 (MD 25/03/2028) Corporate Debt 7.99% LIC Housing Finance Ltd.NCD (MD 12/07/2029) [Put120721] 8.375% Exim Bank MD 24/07/2025 (SR. S 02-2025) 7.40% HDFC Ltd NCD (MD 28/02/2030) 7.52% NHPC Ltd NCD SR-V2 STRRP A (MD 06/06/2023) 7.85% Indian Hotels Co Ltd (MD 15/04/2022) S-1 8.51% NABARD NCD (MD 19/12/2033) Series LTIF 3C 9.70% L&T Infra Debt Fund Ltd NCD (MD 10/06/2024) Option Equity Reliance Industries Limited Infosys Limited Infosys Limited Infosys Limited Infosys Limited ICICI Bank Limited	1.63 26.76 10.67 10.02 4.08 1.17 0.84 32.55 6.45 6.45 1.71 1.42 1.16 19.57 1.63 1.53 1.50 1.24
Pension Growth Fund Government Securities 7.18% State Developement Loan-Maharashtra2022 (MD 28/06/2029) 7.59% 60I 2029 (MD 20/03/2029) 5.15% 60I 2029 (MD 09/11/2025) 8.17% 60I 2024 (MD 01/12/2044) 6.01% 60I 2028 (MD 25/03/2028) Corporate Debt 7.99% LIC Housing Finance Ltd.NCD (MD 12/07/2029) [Put120721] 8.375% Exim Bank MD 24/07/2025 (SR. S 02-2025) 7.40% HDFC Ltd NCD (MD 28/02/2030) 7.52% NHPC Ltd NCD (MD 28/02/2030) 7.52% NHPC Ltd NCD (MD 15/04/2022) S-1 8.51% NABARD NCD (MD 19/12/2033) Series LTIF 3C 9.70% L&T Infra Debt Fund Ltd NCD (MD 10/06/2024) Option Equity Reliance Industries Limited Infosys Limited HDFC Bank Limited HDFC Bank Limited HOLIG Bank Limited HOLIG Bank Limited HOUSING DEVELOPMENT SERVER SE	1.63 26.76 10.67 10.02 4.08 1.17 0.84 32.55 8.05 7.65 6.45 1.71 1.42 1.16 19.57 1.66 1.53 1.50 1.24 1.14
Pension Growth Fund Government Securities 7.18% State Developement Loan-Maharashtra2022 (MD 28/06/2029) 7.59% GOI 2029 (MD 20/03/2029) 5.15% GOI 2025 (MD 09/11/2025) 8.17% GOI 2044 (MD 01/12/2044) 6.01% GOI 2028 (MD 25/03/2028) Corporate Debt 7.99% LIC Housing Finance Ltd.NCD (MD 12/07/2029) [Put120721] 8.375% Exim Bank MD 24/07/2025 (SR. S 02-2025) 7.40% HDFC Ltd NCD (MD 28/02/2030) 7.52% NHPC Ltd NCD SR-V2 STRRP A (MD 06/06/2023) 7.85% Indian Hotels Co Ltd (MD 15/04/2022) S-1 8.51% NABARD NCD (MD 19/12/2033) Series LTIF 3C 9.70% L&T Infra Debt Fund Ltd NCD (MD 10/06/2024) Option Equity Reliance Industries Limited Infosys Limited HDFC Bank Limited ICICI Bank Limited HOUSING Development Finance Corporation Tata Consultancy Services Limited	1.63 26.78 10.67 10.02 4.08 1.17 0.84 32.55 7.65 6.12 1.71 1.42 1.16 19.57 1.66 1.53 1.50 1.14 0.95
Pension Growth Fund Government Securities 7.18% State Developement Loan-Maharashtra2022 (MD 28/06/2029) 7.59% GOI 2029 (MD 20/03/2029) 5.15% GOI 2025 (MD 09/11/2025) 8.17% GOI 2025 (MD 09/11/2025) 8.17% GOI 2028 (MD 25/03/2028) Corporate Debt 7.99% LIC Housing Finance Ltd.NCD (MD 12/07/2029) [Put120721] 8.375% Exim Bank MD 24/07/2025 (SR. S 02-2025) 7.40% HDFC Ltd NCD (MD 28/02/2030) 7.52% NHPC Ltd NCD (MD 28/02/2030) 7.52% NHPC Ltd NCD (MD 19/12/2033) Series LTIF 3C 9.70% L&T Infra Debt Fund Ltd NCD (MD 10/06/2024) Option Equity Reliance Industries Limited Infosys Limited Infosys Limited ICICI Bank Limited ICICI Bank Limited HODFC Bank Limited HOUSING DEVICES Limited State Bank Of India	1.63 26.76 10.67 10.02 4.08 1.17 0.84 32.55 7.65 6.45 6.12 1.71 1.42 1.16 19.57 1.50 1.24 1.95 0.56
Pension Growth Fund Government Securities 7.18% State Developement Loan-Maharashtra2022 (MD 28/06/2029) 7.59% G0I 2029 (MD 20/03/2029) 5.15% G0I 2025 (MD 09/11/2025) 8.17% G0I 2025 (MD 09/11/2025) 8.17% G0I 2028 (MD 25/03/2028) Corporate Debt 7.99% LIC Housing Finance Ltd.NCD (MD 12/07/2029) [Put120721] 8.375% Exim Bank MD 24/07/2025 (SR. S 02-2025) 7.40% HDFC Ltd NCD (MD 28/02/2030) 7.52% NHPC Ltd NCD SR-V2 STRRP A (MD 06/06/2023) 7.85% Indian Hotels Co Ltd (MD 15/04/2022) S-1 8.51% NABARD NCD (MD 19/12/2033) Series LTIF 3C 9.70% L&T Infra Debt Fund Ltd NCD (MD 10/06/2024) Option Equity Reliance Industries Limited Infosys Limited HDFC Bank Limited HDFC Bank Limited HOUSING Development Finance Corporation Tata Consultancy Services Limited State Bank Of India Larsen And Toubro Limited	1.63 26.76 10.67 10.02 4.08 1.17 0.84 32.55 6.45 6.12 1.71 1.42 1.16 19.57 1.50 1.24 1.14 0.95 0.56 0.56
Pension Growth Fund	1.63 26.78 10.67 10.02 4.08 1.17 0.84 32.55 7.65 6.45 6.12 1.71 1.42 1.16 19.57 1.66 1.53 1.50 1.24 1.14 0.95 0.56 0.55 0.54 0.54
Pension Growth Fund Government Securities 7.18% State Developement Loan-Maharashtra2022 (MD 28/06/2029) 7.59% G0I 2029 (MD 20/03/2029) 5.15% G0I 2025 (MD 09/11/2025) 8.17% G0I 2025 (MD 09/11/2025) 8.17% G0I 2028 (MD 25/03/2028) Corporate Debt 7.99% LIC Housing Finance Ltd.NCD (MD 12/07/2029) [Put120721] 8.375% Exim Bank MD 24/07/2025 (SR. S 02-2025) 7.40% HDFC Ltd NCD (MD 28/02/2030) 7.52% NHPC Ltd NCD (MD 28/02/2030) 7.52% NHPC Ltd NCD (MD 19/12/2033) Series LTIF 3C 9.70% L&T Infra Debt Fund Ltd NCD (MD 10/06/2024) Option Equity Reliance Industries Limited Infosys Limited HDFC Bank Limited HDCE Bank Limited HOUSING Development Finance Corporation Tata Consultancy Services Limited State Bank Of India Larsen And Toubro Limited Hindustan Unilever Limited Kotak Mahindra Bank Limited Axis Bank Limited HINDIAN Limited HINDIAN Limited HINDIAN Limited HINDIAN LIMITED	1.63 26.76 10.67 10.02 4.08 1.17 0.84 32.55 7.65 6.45 6.12 1.71 1.42 1.16 19.57 1.66 1.53 1.50 1.24 1.40 1.95 0.56 0.54 0.54 0.42
Pension Growth Fund	1.63 26.76 10.67 10.02 4.08 1.17 0.84 32.55 8.05 7.65 6.45 1.16 19.57 1.50 1.24 1.14 0.95 0.56 0.56 0.54 0.52 0.49 0.42 0.38
Pension Growth Fund	1.63 26.76 10.67 10.02 4.08 1.17 0.84 32.55 6.45 6.12 1.71 1.42 1.16 19.57 1.50 1.24 1.14 0.95 0.56 0.54 0.52 0.49 0.42 0.38 0.37
Pension Growth Fund Government Securities 7.18% State Developement Loan-Maharashtra2022 (MD 28/06/2029) 7.59% GOI 2029 (MD 20/03/2029) 5.15% GOI 2025 (MD 09/11/2025) 8.17% GOI 2044 (MD 01/12/2044) 6.01% GOI 2028 (MD 25/03/2028) Corporate Debt 7.99% LIC Housing Finance Ltd.NCD (MD 12/07/2029) [Put120721] 8.375% Exim Bank MD 24/07/2025 (SR. S 02-2025) 7.40% HDFC Ltd NCD (MD 28/02/2030) 7.52% NHPC Ltd NCD SR-V2 STRRP A (MD 06/06/2023) 7.52% NHPC Ltd NCD (MD 19/12/2033) Series LTIF 3C 9.70% L&T Infra Debt Fund Ltd NCD (MD 10/06/2024) 0ption Equity Reliance Industries Limited Infosys Limited HDFC Bank Limited ICICI Bank Limited HDEC Bank Limited HOUSING Development Finance Corporation Tata Consultancy Services Limited Housing Development Finance Corporation Tata Consultancy Services Limited Hndustan Unilever Limited Kotak Mahindra Bank Limited Kotak Mahindra Bank Limited Kotak Mahindra Bank Limited Kotak Mahindra Bank Limited Maruti Suzuki India Limited Maruti Suzuki India Limited Maruti Suzuki India Limited Maruti Suzuki India Limited	1.63 26.78 10.67 10.02 4.08 1.17 0.84 32.55 8.05 7.65 6.45 1.71 1.42 1.16 19.57 1.66 1.53 1.50 1.24 1.14 0.95 0.56 0.56 0.56 0.56 0.56 0.56 0.54 0.52 0.49 0.42 0.38 0.37 0.34
Pension Growth Fund	1.63 26.76 10.67 10.02 4.08 1.17 0.84 32.55 6.45 6.12 1.71 1.42 1.16 19.57 1.50 1.24 1.14 0.95 0.56 0.54 0.52 0.49 0.42 0.38 0.37

0.09

0.09

0.09

0.09

0.08

0.08

0.08

Bharat Forge Limited FV 2

Bharat Electronics Limited

Ultratech Cement Limited

Ashok Leyland Limited FV 1

Bajaj Finserv Limited

Dr Reddy Laboratories

Sun Pharmaceuticals Industries Limited

Shriram Transport Finance Company Limited

Mahindra And Mahindra Limited	0.25
Indusind Bank Limited	0.24
Bajaj Finserv Limited	0.20
Tata Steel Limited	0.19
Bharat Forge Limited FV 2	0.19
Dr Reddy Laboratories	0.18
Sun Pharmaceuticals Industries Limited	0.17
Ultratech Cement Limited	0.17
Bharat Electronics Limited	0.17
Ashok Leyland Limited FV 1	0.16
Bajaj Auto Limited	0.15
J.K. Lakshmi Cement Limited	0.15
Steel Authority Of India Limited	0.15
Shriram Transport Finance Company Limited	0.15
JSW Steels Limited	0.15
Adani Ports And Special Economic Zone Limited	0.15
Dixon Technologies (India) Ltd	0.15
Divis Laboratories Limited	0.15
Power Grid Corporation Of India Limited	0.15
Titan Company Limited	0.14
Dalmia Bharat Limited	0.14
ICICI Prudential Life Insurance Company Limited	0.14
Cipla Limited FV 2	0.14
Tech Mahindra Limited	0.14
PI Industries Limited	0.13
NTPC Limited	0.13
Tata Power Company Limited	0.13
Hindalco Industries Limited	0.13
Container Corporation Of India Limited	0.12
Aurobindo Pharma Limited	0.12
Oil And Natural Gas Corporation Limited	0.12
Tata Consumer Products Ltd	0.12
Indian Oil Corporation Limited	0.12
UPL Limited	0.12
Endurance Technologies Limited	0.12
Eicher Motors Limited	0.11
DLF Limited	0.11
Zee Entertainment Enterprises Limited	0.11
Dabur India Limited	0.10
Bajaj Consumer Care Ltd	0.10
GAIL (India) Limited	0.10
Bharat Petroleum Corporation Limited	0.10
Bajaj Electricals Limited	0.10
HDFC Standard Life Insurance Company Limited	0.09
Nestle India Limited	0.03
Trent Ltd	0.07
Indraprastha Gas Limited	0.06
MMI, Deposits, CBLO & Others	21.10
TREP - 01 July 2021	19.32
Cash & Cash Equivalent	1.78

Pension Enrich Fund	
Government Securities	30.40
8.28% GOI 2027 (MD 21/09/2027)	10.48
7.59% GOI 2026 (MD 11/01/2026)	4.85
8.30% GOI 2042 (MD 31/12/2042)	4.32
6.17% GOI (MD 15/07/2021)	3.04
6.19% GOI 2034 (MD 16/09/2034)	2.89
8.60% GOI 2028 (MD 02/06/2028)	1.70
9.15% GOI 2024 (MD 14/11/2024)	1.69
9.95% Food Corporation Of India NCD (MD 07/03/2022)	1.42
Corporate Debt	25.13
9.25% Power Grid Corporation Ltd NCD (MD 09/03/2027)	8.56
8.12% Export Import Bank Of India NCD	3.96
(MD 25/04/2031) Sr-T02	3.90
8.51% NABARD NCD (MD 19/12/2033) Series LTIF 3C	1.72
9.37% Power Finance Corporation Ltd NCD	1.69
(MD 19/08/2024)	
8.05% NTPC Ltd NCD (MD 05/05/2026)-Series 60	1.63
10.70% IRFC NCD (MD 11/09/2023)	1.28
9.02% REC. Ltd. NCD (MD 19/11/2022)	0.96
8.55% HDFC Ltd NCD (MD 27/03/2029)	0.84
8.49% L&T Infra Debt Fund Ltd NCD (MD 28/01/2025)	0.83
8.25% Indian Railway Fin Corp NCD (MD 28/02/2024)	0.81
8.02% BPCL Ltd NCD (MD 11/03/2024)	0.81
8.72% Kotak Mahindra Bank Ltd NCD (MD 14/01/2022)	0.78
9.15% Export Import Bank Of India NCD (MD 05/09/2022)	0.64
9.70% L & T Infra Debt Fund Ltd NCD (MD 10/06/2024) Option	0.63

	0
Equity Reliance Industries Limited	34.51 2.90
HDFC Bank Limited	2.76
Infosys Limited	2.65
ICICI Bank Limited	2.14
Housing Development Finance Corporation Tata Consultancy Services Limited	1.99
State Bank Of India	0.97
Larsen And Toubro Limited	0.96
Hindustan Unilever Limited Kotak Mahindra Bank Limited	0.94
Axis Bank Limited	0.85
ITC Limited	0.72
HCL Technologies Limited Bajaj Finance Limited	0.66
Maruti Suzuki India Limited	0.59
Bharti Airtel Limited	0.56
Asian Paints Limited	0.54
Tata Motors Limited Mahindra And Mahindra Limited	0.50
IndusInd Bank Limited	0.41
Tata Steel Limited	0.33
Bharat Forge Limited FV 2	0.32
Bajaj Finserv Limited Dr Reddy Laboratories	0.30
Sun Pharmaceuticals Industries Limited	0.30
Bharat Electronics Limited	0.29
Ultratech Cement Limited HG Infra Engineering Ltd	0.29
Divis Laboratories Limited	0.28
Ashok Leyland Limited FV 1	0.28
J.K. Lakshmi Cement Limited Dixon Technologies (India) Ltd	0.27
Trent Ltd	0.27
Shriram Transport Finance Company Limited	0.26
Steel Authority Of India Limited	0.26
JSW Steels Limited Bajaj Auto Limited	0.26
Adani Ports And Special Economic Zone Limited	0.26
Titan Company Limited	0.25
Power Grid Corporation Of India Limited Dalmia Bharat Limited	0.25
Tech Mahindra Limited	0.24
ICICI Prudential Life Insurance Company Limited	0.24
Cipla Limited FV 2 PI Industries Limited	0.24
Tata Power Company Limited	0.23
NTPC Limited	0.23
Hindalco Industries Limited	0.22
Godrej Consumer Products Limited Container Corporation Of India Limited	0.22
Oil And Natural Gas Corporation Limited	0.21
Aurobindo Pharma Limited	0.21
Tata Consumer Products Ltd	0.21
Indian Oil Corporation Limited UPL Limited	0.20
Endurance Technologies Limited	0.20
DLF Limited	0.19
Eicher Motors Limited Bajaj Consumer Care Ltd	0.19 0.18
GAIL (India) Limited	0.17
Nestle India Limited	0.17
Dabur India Limited Bharat Petroleum Corporation Limited	0.17
Bajaj Electricals Limited	0.17
HDFC Standard Life Insurance Company Limited	0.16
Indraprastha Gas Limited	0.10
MMI, Deposits, CBLO & Others	9.97
TREP - 01 July 2021	8.55
Cash & Cash Equivalent	1.41

Linked Discontinued Policy Fund	
Government Securities	67.00
6.84% GOI 2022 (MD 19/12/2022)	10.68
8.13% GOI (MD 21/09/2022)	8.24
364 Days Tbill (MD 09/12/2021)	5.17
364 Days Tbill (MD 20/01/2022)	5.15
364 Days Tbill (MD 15/07/2021)	4.72

100 D 1: 001 0 0 0 1	00.00
8.20% GOI (MD 15/02/2022)	0.05
364 Days Tbill (MD 08/07/2021)	0.94
8.15% GOI 2022 (MD 11/06/2022)	1.09
364 Days Tbill (MD 11/03/2022)	1.54
6.17% GOI (MD 15/07/2021)	1.58
364 Days Tbill (MD 13/05/2022)	2.54
364 Days Tbill (MD 26/08/2021)	2.61
5.09% GOI (MD 13/04/2022)	2.65
8.35% GOI 2022 (M/D. 14.05.2022)	2.72
8.08% GOI (MD 02/08/2022)	2.74
364 Days Tbill (MD 06/01/2022)	3.10
364 Days Tbill (MD 11/11/2021)	3.11
364 Days Tbill (MD 12/08/2021)	3.66
364 Days Tbill(MD 19/08/2021)	4.70

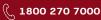
MMI, Deposits, CBLO & Others	33.00
TREP - 01 July 2021	8.60
Power Finance Corpn. Ltd. CP (MD 30/07/2021)	4.19
Can Fin Homes Ltd CP (MD 18/01/2022)	4.11
Kotak Mahindra Bank CD (MD 03/06/2022)	3.54
Kotak Mahindra Prime Ltd CP (MD 15/04/2022)	2.54
Axis Bank Ltd CD (MD 13/05/2022)	2.54
Sidbi Bank CD (MD 25/03/2022)	2.04
NABARD CD (MD 27/07/2021)	1.57
Federal Bank Ltd Cd (MD 13/05/2022)	1.32
Cholamandalam Invst And Finance CP (MD 14/03/2022)	1.12
HDFC Ltd CP (MD 29/11/2021)	1.03
Cash & Cash Equivalent	0.40

Pension Discontinued Policy Fund	
Government Securities	73.13
6.84% GOI 2022 (MD 19/12/2022)	33.68
8.35% GOI 2022 (M/D. 14.05.2022)	6.23
5.09% GOI (MD 13/04/2022)	6.07
364 Days Tbill(MD 19/08/2021)	5.98
364 Days Tbill (MD 11/03/2022)	5.86
364 Days Tbill (MD 13/05/2022)	5.83
364 Days Tbill (MD 11/11/2021)	4.75
364 Days Tbill (MD 06/01/2022)	4.73
MMI, Deposits, CBLO & Others	26.87
TREP - 01 July 2021	13.26

Discontinued Policy Fund	
Cash & Cash Equivalent	0.21
Federal Bank Ltd Cd (MD 13/05/2022)	2.32
Cholamandalam Invst And Finance CP (MD 14/03/2022)	2.33
Can Fin Homes Ltd CP (MD 18/01/2022)	2.94
Kotak Mahindra Bank CD (MD 03/06/2022)	5.80
TREE - 01 July 2021	13.20

91.38
91.38
8.62
8.62

For any service related queries, please contact us:





care.lifeinsurance@adityabirlacapital.com



adityabirlasunlifeinsurance.com

Aditya Birla Sun Life Insurance Company Limited

(Formerly known as Birla Sun Life Insurance Company Limited)

Write to us at: Customer Service, Aditya Birla Sun Life Insurance Company Limited, G Corp Tech Park, 6th Floor, Kasar Wadavali, Ghodbunder Road, Thane - 400601.

Registered office: Aditya Birla Sun Life Insurance Company Limited, One Indiabulls Centre, Tower 1, 16th Floor, Jupiter Mill Compound, 841, Senapati Bapat Marg, Elphinstone Road, Mumbai - 400 013 Tel. No. +91 22 6723 9100 | CIN: U99999MH2000PLC128110 | Reg. No. 109



adityabirlacapital.com

All Rights Reserved. No part of this publication may be reproduced or transmitted in any form or by any means, electronic or mechanical, including photocopy, recording or any information storage and retrieval system, without permission in writing from Aditya Birla Sun Life Insurance Company Limited.