Individual Fund Factsheet October 2020

Life Insurance

Aditya Birla Sun Life Insurance Company Limited



Aditya Birla Sun Life Insurance Company Limited | adityabirlasunlifeinsurance.com

LIFE INSURANCE

Aditya Birla Sun Life Insurance Company Limited



PROTECTING INVESTING FINANCING ADVISING

Index	Page No.
Market Outlook	1
Fund Management Details	3
Investment Performance	4
Liquid Plus	6
Assure Fund	7
Income Advantage Fund	8
Income Advantage Guaranteed Fund	9
Protector Fund	10
Builder Fund	11
Balancer Fund	12
Enhancer Fund	13
Creator Fund	14
Magnifier Fund	15
Maximiser Fund	16
Maximiser Guaranteed Fund	17
Super 20 Fund	18
Multiplier Fund	19
Pure Equity Fund	20
Value & Momentum Fund	21
Capped Nifty Index Fund	22
Asset Allocation Fund	23
MNC Fund	24
Platinum Premier Fund	25
Platinum Advantage Fund	26
Foresight Single Pay Fund	27
Foresight 5 Pay Fund	28
Titanium I Fund	29
Pension Nourish Fund	30
Pension Growth Fund	31
Pension Enrich Fund	32
Annexure	33

Market Update

Economy Review

The key events in the month were -

Domestic Factors

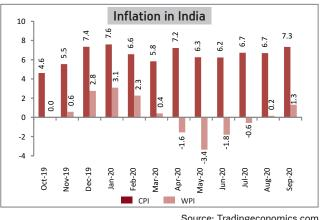
- a) Gradual Unlock in India- The Ministry of Home Affairs has issued no changes in the guidelines issued for November'20. It has extended the guidelines for re-opening issues for October'20 to be extended till November end.
- b) GST- GST collection rose by 10.2% yoy in October'20 to Rs1,052 bn compared to Rs955 bn last month. Gross GST collections up to 7MFY21 were at Rs5.6 tn, contraction of 20% over 7MFY20.
- c) Trade Deficit- Trade deficit widened in October'20 to \$8.8 bn in October'20 against \$2.7 bn in September'20. Exports fell 5.4% yoy to \$24.8 bn and imports contracted by 11.5% yoy to \$33.6 bn.
- d) Manufacturing and Services PMI- India's manufacturing PMI rose to a 13 year high at 58.9 for October'20, while the services PMI also rose above 50 level to 54.1 showing the tailwinds of removing the restrictions gradually.
- e) RBI Bi-monthly Policy- The MPC kept the repo rate unchanged at 4% and retained the 'accommodative' stance. It also announced measures to boost liquidity in the banking sector.

Global Factors

- a) COVID-19- Total number of COVID-19 cases crossed 46mn worldwide as on 1st November'20 with a fatality rate of less than 3.0%, while there are about 8.2mn confirmed cases in India with a recovery rate of over 80%. Second wave of COVID-19 in Europe led to imposition of fresh restrictions in many parts of the continent.
- b) **US GDP-** The US economy expanded by an annualized 33.1% in Q3CY20, beating forecasts of a 31% surge, following a record 31.4% plunge in Q2CY20, as the economy rebounds from the COVID-19 pandemic.
- c) US Manufacturing PMI- US manufacturing PMI rose to a 2 years at 59.3 in Oct'20 from 55.4 in Sep'20. This was led by a sharp uptick in new orders.
- d) **ECB** The ECB kept its interest rates and wider monetary policy unchanged but suggested that additional policy action could come in the Euro Zone as early as December as fresh curbs to contain the second wave of COVID-19 has fueled fears of a new recession.
- e) China Manufacturing PMI- The Manufacturing PMI of China rose to 53.6 in October'20. This was the sixth straight month of expansion in factory activity and the strongest since January'11, as the economy recovered further from the COVID-19 shocks.

Domestic Macro Economic Data

Inflation - CPI inflation rose to 7.3% in September'20 Vs 6.7% in August'20, led by rise in food inflation. The WPI rose to a seven month high of 1.3% in September'20 Vs 0.2% in August'20.



Source: Tradingeconomics.com

Market Update

Outlook for Equities

Nifty gained 3.5% in the month of October'20 as high frequency economic indicators improved in India on the back of pent up demand plus the festive season. The MPC kept the repo rate unchanged at 4% and retained the 'accommodative' stance. MSCI announced that it is going to consider changes in the foreign ownership limits in the MSCI global indices for Indian stocks. On the global front, COVID-19 cases surged in US and Europe due to the second wave of the pandemic, raising concerns on slower recovery. The ECB decided to keep its rates and wider monetary policy unchanged, but suggested that additional policy action in the euro zone could come as soon as December'20. FPIs bought \$2.7 bn worth of equities in the month of October'20 while DII sold \$2.4 bn worth of equities.

Nifty is currently trading at around 19x FY22e earnings. We expect 15% CAGR growth in earnings for next 2 years given that FY21 will see decline due to lockdown impact but FY22 will see strong growth in earnings over a low base. Earnings traction expected from Large Private Banks, FMCG, IT, Telecom and Pharma in FY22. Currently we are seeing a smart recovery in both manufacturing and services PMI due to a combination of pent up and festive demand. We will require to monitor the H2FY21 on whether this demand momentum sustains or not. US election results will create some volatility in global equity markets depending upon the result. While Equity markets have run up sharply in the last 5 months supported by global liquidity and looking fairly valued but Investors can continue to invest from a long term perspective as gradual economic recovery and corporate earnings are expected to bounce back from the current subdued levels.



INDEX	30-Oct-20	30-Sep-20	% Change		
Nifty	11642.40	11247.55	3.51%		
Sensex	39614.07	38067.93	4.06%		
BSE 100	11720.76	11391.75	2.89%		
Dow Jones	26501.60	27781.70	-4.61%		
Nikkei	22977.13	23185.12	-0.90%		
Hang Seng	24107.42	23459.05	2.76%		
Nasdaq	10911.59	11167.51	-2.29%		

Outlook for Debt

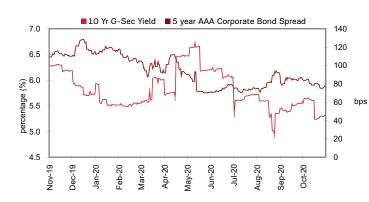
October MPC was rescheduled as new members joined but it did not disappoint markets in its key message of managing the Government borrowing program smoothly. MPC members expressed inflationary pressures as transitory and likely to ebb while placing accommodative stance as important for revival of economic activity. FY21 real GDP growth was guided towards (-)9.5% with risks on downside. State development loans OMO was announced for this fiscal year in Governor's address as also floating rate on tap targeted long-term repo operations (TLTRO). MPC minutes had a dovish bias as members reiterated transient inflation and need to maintain accommodative stance as growth risks remain. However low rates and higher term spreads were highlighted by few members.

During the month much awaited decision of GST council was announced to compensate states for lower GST compensation. Central Government added Rs1.10 th to the dated securities borrowing calendar in 3 and 5 year segments towards this end. Proceeds from additional borrowing will be passed on to state governments to compensate for GST shortfall. RBI also increased OMO amount to Rs200 bn and SDL OMO was conducted for Rs100 bn. These measures assuaged yields and spread on SDL's.

GST collections for September month came at Rs1.05 tn, up 10.2% yoy. Infrastructure output contracted by 0.8% in September'20 against 7.3% fall in August'20 as steel, coal and electricity production rose. September'20 CPI inflation rose to 7.34% due to food prices remaining on a higher clip. IIP in August'20 fell by 8% as mining and manufacturing were weaker while electricity production was nearly at previous year's level. Trade data showed green shoots as exports grew 6.0% yoy while imports fell by 19.6% yoy taking trade deficit to \$2.7 bn for September'20.

Globally stimulus talks amid rising COVID-19 cases is guiding yields. US 10-year inched upwards towards 0.86% as dollar index strengthened in this backdrop. Gold prices however hovered near \$1900/oz mark. Upcoming FED meeting will be watched, ECB meeting committed to action in the December'20 meeting based on economic data at that point of time.

Markets domestically will watch demand and supply dynamics as RBI OMO's soften the supply pressures. Inflation readings will be watched as despite expectation food prices have not shown signs of easing yet. Further announcements on the fiscal front will be anticipated as tax collections are yet to recover. 10-year G-sec yield closed at 5.88% on 29th October'20 lower by 13 bps from previous month. In the near term we expect 10-year yield to be in a range of 5.75% - 6.00%. Corporate bond spread over G-sec is 50 bps and likely to be between 45-60 bps.



Key Indices	30-Oct-20	30-Sep-20	% Change
10 Year G-Sec	5.88	6.01	-2.13%
5 Year G-Sec	5.17	5.39	-4.12%
90 Day T Bill	3.18	3.27	-2.75%
364 Day T-Bill	3.44	3.65	-5.75%
Call Rates	3.20	3.43	-6.71%

Fund Management Details

Debt Funds	SFIN No	Fund Manager
Liquid Plus	ULIF02807/10/11BSLLIQPLUS109	Ms. Richa Sharma
Assure Fund	ULIF01008/07/05BSLIASSURE109	Ms. Richa Sharma
Income Advantage Fund	ULIF01507/08/08BSLIINCADV109	Ms. Richa Sharma
Income Advantage Guaranteed Fund	ULIF03127/08/13BSLIINADGT109	Ms. Richa Sharma

Balanced Funds	SFIN No	Fund Manager			
		Equity	Debt		
Protector Fund	ULIF00313/03/01BSLPROTECT109	Mr. Sandeep Jain	Ms. Richa Sharma		
Builder Fund	ULIF00113/03/01BSLBUILDER109	Mr. Sandeep Jain	Ms. Richa Sharma		
Balancer Fund	ULIF00931/05/05BSLBALANCE109	Mr. Sandeep Jain	Ms. Richa Sharma		
Enhancer Fund	ULIF00213/03/01BSLENHANCE109	Mr. Trilok Agarwal and Mr. Sandeep Jain	Ms. Richa Sharma		
Creator Fund	ULIF00704/02/04BSLCREATOR109	Mr. Sandeep Jain	Ms. Richa Sharma		

Equity Funds	SFIN No	Fund Manager				
		Equity	Debt			
Magnifier Fund	ULIF00826/06/04BSLIIMAGNI109	Mr. Trilok Agarwal	Ms. Richa Sharma			
Maximiser Fund	ULIF01101/06/07BSLIINMAXI109	Mr. Sameer Mistry	-			
Maximiser Guaranteed Fund	ULIF03027/08/13BSLIMAXGT109	Mr. Sameer Mistry	-			
Super 20 Fund	ULIF01723/06/09BSLSUPER20109	Mr. Sameer Mistry	-			
Multiplier Fund	ULIF01217/10/07BSLINMULTI109	Mr. Bhaumik Bhatia	-			
Pure Equity Fund	ULIF02707/10/11BSLIPUREEQ109	Mr. Trilok Agarwal	-			
Value & Momentum Fund	ULIF02907/10/11BSLIVALUEM109	Mr. Sandeep Jain	-			
Capped Nifty Index Fund	ULIF03530/10/14BSLICNFIDX109	Mr. Bhaumik Bhatia	-			
MNC Fund	ULIF03722/06/18ABSLIMUMNC109	Mr. Trilok Agarwal	Ms. Richa Sharma			

Asset allocation Fund	SFIN No	Fund Manager			
		Equity	Debt		
Asset Allocation Fund	ULIF03430/10/14BSLIASTALC109	Mr. Trilok Agarwal	Ms. Richa Sharma		

Pension Funds	SFIN No	Fund Manager				
		Equity	Debt			
Pension Nourish Fund	ULIF00604/03/03BSLNOURISH109	Mr. Bhaumik Bhatia	Ms. Richa Sharma			
Pension Growth Fund	ULIF00504/03/03BSLIGROWTH109	Mr. Bhaumik Bhatia	Ms. Richa Sharma			
Pension Enrich Fund	ULIF00404/03/03BSLIENRICH109	Mr. Bhaumik Bhatia	Ms. Richa Sharma			

Guaranteed NAV Funds	SFIN No	Fund Manager				
		Equity	Debt			
Platinum Premier Fund	ULIF02203/02/10BSLPLATPR1109	Mr. Sameer Mistry	Ms. Richa Sharma			
Platinum Advantage Fund	ULIF02408/09/10BSLPLATADV109	Mr. Sameer Mistry	Ms. Richa Sharma			
Foresight Single Pay Fund	ULIF02610/02/11BSLFSITSP1109	Mr. Sameer Mistry	Ms. Richa Sharma			
Foresight 5 Pay Fund	ULIF02510/02/11BSLFSIT5P1109	Mr. Sameer Mistry	Ms. Richa Sharma			
Titanium I Fund	ULIF01911/12/09BSLITITAN1109	Mr. Sameer Mistry	Ms. Richa Sharma			

Fund Manager	No. of Funds Managed							
	Debt Fund	Debt Fund Balanced Fund Equity Fund Asset allocation fun		Asset allocation fund	Guaranteed NAV Fund	Pension Fund		
Mr. Sameer Mistry	-	-	3	-	5	-		
Mr. Trilok Agarwal	-	1	3	1	-	-		
Mr. Sandeep Jain	-	5	1	-	-	-		
Mr. Bhaumik Bhatia	-	-	2	-	-	3		
Ms. Richa Sharma	4	5	2	1	5	3		

Performance at a glance as on 30th October 2020

Individual Funds

Figures in percentage (%)

Returns	Period	Liquid Plus	ВМ	Assure	ВМ	Income Advantage	ВМ	Income Advantage Guarantee	ВМ	Protector	ВМ
	1 month	0.41	0.23	0.84	1.17	1.57	1.36	1.58	1.33	1.41	1.62
Absolute	3 months	1.07	0.70	1.27	1.28	1.30	1.05	1.24	0.96	1.18	1.45
	6 months	2.51	1.57	4.72	5.18	5.82	4.84	5.26	4.66	5.65	6.39
	1 Year	5.28	3.80	8.65	8.72	11.36	9.35	10.57	8.97	8.33	9.22
	2 Years	6.21	4.92	9.60	9.28	12.75	10.18	12.03	9.79	10.76	10.41
CACD	3 Years	6.33	5.32	8.18	7.32	9.40	7.27	8.70	6.90	7.55	7.16
CAGR	4 Years	6.38	5.37	7.87	7.01	8.32	6.92	7.92	6.55	7.58	7.19
	5 Years	6.60	5.58	7.98	7.24	8.95	7.45	8.39	7.08	8.32	7.71
	Since Inception	7.20	6.51	8.83	7.15	10.04	7.63	9.12	7.82	8.54	7.59

Returns	Period	Builder	ВМ	Balancer	ВМ	Enhancer	ВМ	Creator	вм	Magnifier	ВМ
	1 month	1.66	1.73	1.92	1.77	1.78	1.82	1.29	2.05	2.37	2.37
Absolute	3 months	1.59	1.81	2.26	1.92	1.73	2.10	2.42	2.82	3.82	4.03
	6 months	7.07	7.53	8.23	7.95	8.59	8.52	10.38	10.80	15.56	14.50
	1 Year	7.79	8.25	8.21	7.41	5.90	6.85	5.45	4.28	-1.40	-1.85
	2 Years	10.70	9.90	11.01	9.30	8.94	9.00	9.41	7.60	5.01	3.98
	3 Years	7.48	6.76	7.78	6.23	5.80	6.00	6.23	4.91	2.85	2.21
CAGR	4 Years	7.89	7.21	8.17	6.91	6.97	6.89	7.99	6.70	6.94	5.67
	5 Years	8.83	7.69	9.00	7.37	7.77	7.33	8.81	7.08	7.68	5.98
	Since Inception	10.04	8.30	9.84	7.90	10.57	8.97	11.46	8.86	11.63	10.79

Returns	Period	Maximiser	ВМ	Maximiser Guarantee		вм	Multiplier		Pure Equity	Value Momentum	BM	Capped Nifty Index	Asset Allocation	MNC
	1 month	2.68	2.50	2.80	4.29	3.56	-0.56	0.35	-1.44	1.38	2.50	3.06	1.71	-1.46
Absolute	3 months	4.05	4.23	3.78	4.36	4.51	7.81	8.95	5.02	3.54	4.23	3.89	1.76	1.98
	6 months	18.35	15.29	17.30	17.12	15.05	25.51	22.89	20.80	20.25	15.29	16.30	9.40	10.98
	1 Year	-0.36	-2.46	0.22	2.99	-1.51	-0.12	1.23	6.80	-6.02	-2.46	-2.25	13.22	-1.40
	2 Years	6.56	3.76	5.43	9.30	5.90	2.24	-0.71	8.77	-2.33	3.76	4.61	13.29	-
0400	3 Years	3.30	1.92	3.21	7.01	4.78	-2.41	-4.47	3.62	-8.00	1.92	3.14	9.91	-
CAGR	4 Years	7.62	5.60	6.73	9.42	7.43	4.78	1.15	8.28	-0.37	5.60	6.76	10.82	-
	5 Years	7.92	5.93	7.54	9.04	6.66	8.67	4.09	9.27	3.81	5.93	6.91	11.38	-
	Since Inception	8.73	6.58	9.64	10.83	7.91	9.92	5.39	14.16	8.13	7.82	7.30	11.72	3.71

E and Marca							
Fund Name	Weightage	Index	Weightage	Index	Weightage	Index	SFIN
Liquid Plus	-	-	-	-	100%	Crisil Liquid Fund Index	ULIF02807/10/11BSLLIQPLUS109
Assure	-	-	100%	Crisil Short Term Bond Fund Index	-	-	ULIF01008/07/05BSLIASSURE109
Income Advantage	-	-	80%	Crisil Composite Bond Fund Index	20%	Crisil Liquid Fund Index	ULIF01507/08/08BSLIINCADV109
Income Advantage Guaranteed	-	-	80%	Crisil Composite Bond Fund Index	20%	Crisil Liquid Fund Index	ULIF03127/08/13BSLIINADGT109
Protector	10%	BSE 100	80%	Crisil Composite Bond Fund Index	10%	Crisil Liquid Fund Index	ULIF00313/03/01BSLPROTECT109
Builder	20%	BSE 100	70%	Crisil Composite Bond Fund Index	10%	Crisil Liquid Fund Index	ULIF00113/03/01BSLBUILDER109
Balancer	25%	BSE 100	65%	Crisil Composite Bond Fund Index	10%	Crisil Liquid Fund Index	ULIF00931/05/05BSLBALANCE109
Enhancer	30%	BSE 100	60%	Crisil Composite Bond Fund Index	10%	Crisil Liquid Fund Index	ULIF00213/03/01BSLENHANCE109
Creator	50%	BSE 100	40%	Crisil Composite Bond Fund Index	10%	Crisil Liquid Fund Index	ULIF00704/02/04BSLCREATOR109
Magnifier	85%	BSE 100	-	-	15%	Crisil Liquid Fund Index	ULIF00826/06/04BSLIIMAGNI109
Maximiser	90%	BSE 100	-	-	10%	Crisil Liquid Fund Index	ULIF01101/06/07BSLIINMAXI109
Maximiser Guaranteed	-	-	-	-	-	-	ULIF03027/08/13BSLIMAXGT109
Super 20	90%	BSE Sensex	-	-	10%	Crisil Liquid Fund Index	ULIF01723/06/09BSLSUPER20109
Multiplier	90%	Nifty Midcap 100	-	-	10%	Crisil Liquid Fund Index	ULIF01217/10/07BSLINMULTI109
Pure Equity	-	-	-	-	-	-	ULIF02707/10/11BSLIPUREEQ109
Value & Momentum	90%	BSE 100	-	-	10%	Crisil Liquid Fund Index	ULIF02907/10/11BSLIVALUEM109
Asset Allocation	-	-	-	-	-	-	ULIF03430/10/14BSLIASTALC109
MNC	-	-	-	-	-	-	ULIF03722/06/18ABSLIMUMNC109
Capped Nifty Index	-	-	-	-	-	-	ULIF03530/10/14BSLICNFIDX109

Disclaimer:

This document is issued by ABSLI. While all reasonable care has been taken in preparing this document, no responsibility or liability is accepted for errors of fact or for any opinion expressed herein. This document is for information purposes only. It does not constitute any offer, recommendation or solicitation to any person to enter into any transaction or adopt any investment strategy, nor does it constitute any prediction of likely future movements in AVAs. Past performance is not indicative of future performance. We have reviewed the report, and in so far as it includes current or hisroical information, it is believed to be reliable though its accuracy or completeness cannot be guaranteed. Neither Adity ablind Sun Life Insurance Company Limited, nor any person connected with it, accepts any liability arising from the use of this document. You are advised to make your own independent judgment with respect to any matter contained herein. The investment is a subject to investment the funds do not any way indicate their quality, future prospects or returns. The permiting adid in unit linked life insurance policies are subject to investment their quality. Future prospects or returns. The permiting adid number linker explicits are subject to investment in explicit and the unit price of the units may go up or down based on the performance of investment fund and factors influencing the capital market and the policyholder is responsible for his/her decisions Insurance is the subject matter of solicitation.

solicitation. BEWARE OF SPURIOUS PHONE CALLS AND FICTITIOUS/FRAUDULENT OFFERS: IRDA clarifies to public that IRDA or its officials do not involve inactivities like sale of any kind of insurance or financial products nor invest premiums. IRDA does not announce any bonus. Public receiving such phone calls are requested to lodge a police complaint along with details of phone call, number.

4

Performance at a glance as on 30th October 2020

Guaranteed NAV Funds

Figures in percentage (%)

Returns	Period	Platinum Premier	Platinum Advantage	Foresight - Single Pay	Foresight - 5 Pay	Titanium I
	1 month	0.10	0.15	0.35	0.37	-0.15
Absolute	3 months	0.39	0.57	0.74	0.60	-0.44
	6 months	0.84	1.47	2.70	2.40	-0.88
	1 Year	2.81	1.49	5.60	2.02	0.25
	2 Years	4.48	4.80	7.86	5.97	3.79
04.05	3 Years	3.58	3.73	5.77	4.33	3.07
CAGR	4 Years	5.26	5.50	7.27	5.86	5.19
	5 Years	5.41	5.66	7.28	6.22	5.57
	Since Inception	7.36	6.62	8.28	6.84	7.43

Pension Funds

Figures in percentage (%)

Returns	Period	Pension - Nourish	ВМ	Pension - Growth	BM	Pension - Enrich	ВМ
	1 month	1.49	1.62	1.34	1.73	1.67	1.88
Absolute	3 months	1.24	1.45	1.50	1.81	1.65	2.28
	6 months	6.97	6.39	7.10	7.53	9.86	9.09
	1 Year	10.28	9.22	8.76	8.25	7.80	6.26
	2 Years	11.74	10.41	11.01	9.90	10.34	8.68
04.05	3 Years	8.43	7.16	8.21	6.76	6.81	5.75
CAGR	4 Years	8.24	7.19	8.54	7.21	7.98	6.86
	5 Years	8.80	7.71	9.26	7.69	9.17	7.29
	Since Inception	8.54	7.56	10.08	8.43	11.09	9.44

E. J.N.			05111				
Fund Name	Weightage	Index	Weightage	Index	Weightage	Index	SFIN
Platinum Premier	- 1	-	-	-	-		ULIF02203/02/10BSLPLATPR1109
Platinum Advantage	-	-	-	-	-		ULIF02408/09/10BSLPLATADV109
Foresight - Single Pay	-	-	-	-	-	-	ULIF02610/02/11BSLFSITSP1109
Foresight - 5 Pay	-	-	-	-	-	-	ULIF02510/02/11BSLFSIT5P1109
Titanium I	-	-	-	-	-	-	ULIF01911/12/09BSLITITAN1109
Pension Nourish	10%	BSE 100	80%	Crisil Composite Bond Fund Index	10%	Crisil Liquid Fund Index	ULIF00604/03/03BSLNOURISH109
Pension Growth	20%	BSE 100	70%	Crisil Composite Bond Fund Index	10%	Crisil Liquid Fund Index	ULIF00504/03/03BSLIGROWTH109
Pension Enrich	35%	BSE 100	55%	Crisil Composite Bond Fund Index	10%	Crisil Liquid Fund Index	ULIF00404/03/03BSLIENRICH109

Disclaimer:

This document is issued by ABSLI. While all reasonable care has been taken in preparing this document, no responsibility or liability is accepted for errors of fact or for any opinion expressed herein. This document is for information purposes only. It does not constitute any offer, recommendation or solicitation to any person to enter into any transaction or adopt any investment strategy, nor does it constitute any prediction of likely future movements in NAVs. Past performance is not necessarily indicative of future performance. We have reviewed the report, and in so far as it includes current or historical information, it is believed to be reliable though its accurecy or completeness cannot be guaranteed. Neither Aditya Birla Sun Life Insurance Company Limited, nor any person connected with it, accepts any liability arising from the use of this document. You are advised to make your own independent judgment with respect to any matter contained herein. The investment risk in investment portfolio is borne by the policyholder. The name of the funds do not in any way indicate their quality, future prospects or returns. The premium paid in unit linked life insurance policies are subject to investment risk associated with capital markets and the unit price of the units may go up or down based on the performance of investment fund and factors influencing the capital market and the policyholder is responsible for his/her decisions Insurance is the subject matter of solicitation. BEWARE OF SPURIOUS PHONE CALLS AND FICTITIOUS/FRAUDULENT OFFERS: IRDA clarifies to public that IRDA or its officials do not involve inactivities like sale of any kind of insurance or financial products nor invest premiums. IRDA does not announce any bonus. Public receiving such phone calls are requested to lodge a police complaint along with details of phone call, number.

Liquid Plus SFIN No.ULIF02807/10/11BSLLIQPLUS109

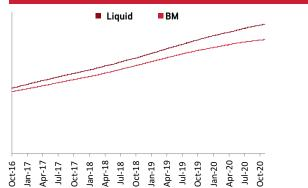
About The Fund

OBJECTIVE: To provide superior risk-adjusted returns with low volatility at a high level of safety and liquidity through investments in high quality short term fixed income instruments – upto one year maturity.

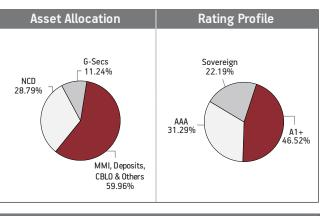
STRATEGY: Fund will invest in high quality short-term fixed income instruments – upto one year maturity. The endeavour will be to optimize returns while providing liquidity and safety with very low risk profile.


NAV as on 30th October 2020: ₹18.2436

Asset held as on 30th October 2020: ₹226.94 Cr



SECURITIES Holding **GOVERNMENT SECURITIES** 11.24% 6.10% State Developement -Karnataka 2021 4.52% (MD 11/12/2021) 8.79% GOI 2021 (MD 08/11/2021) 2.32% 7.94% GOI Bond 24-05-2021 2.26% 9.03% State Developement -Kerala 2021 1.24% (MD 07/12/2021) 8.60% State Developement - Maharashtra 2021 0.92% (MD 24/08/2021) **CORPORATE DEBT** 28.79% 7.17% NHAI NCD MD (23/12/2021) 7.73% 8.15% Rec Ltd NCD (MD 18/06/2021) 4.07% 7.24% IRFC NCD (MD 08/11/2021) 2.73% 6.99% HDFC Ltd NCD (MD 25/11/2021) 2.72% 8.85% Power Grid Corpn. Of India Ltd. NCD 2.30% (MD 19/10/2021) 8.50% NHPC Ltd NCD SR-T STRRP C (MD 14/07/2021) 2.27% 9.30% Steel Authority Of India (MD 25/05/2021) 2.27% 6.77% HDFC Ltd NCD (MD 28/06/2021) 2.02% 8.18% NTPC Ltd NCD (MD 31/12/2020)-Series 58 1.77% 8.80% Tata Capital Financial Services Ltd NCD 0.92% MD 27/09/2021 MMI, Deposits, CBLO & Others 59.96%







Fund Update:

The average maturity of the fund has slightly decreased to 0.54 years from 0.57 years on a MOM basis.

Liquid plus fund continues to be predominantly invested in highest rated fixed income instruments.

Date of Inception: 09-Mar-12

BENCHMARK: Crisil Liquid Fund Index

FUND MANAGER: Ms. Richa Sharma

Date of Inception: 12-Sep-05

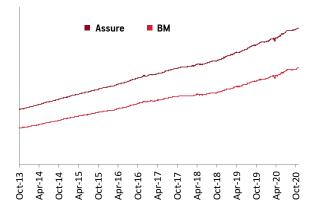
OBJECTIVE: To provide capital conservation at a high level of safety and liquidity through judicious investments in high quality short-term debt.

STRATEGY: To generate better return with low level of risk through investment into fixed interest securities having short-term maturity profile.

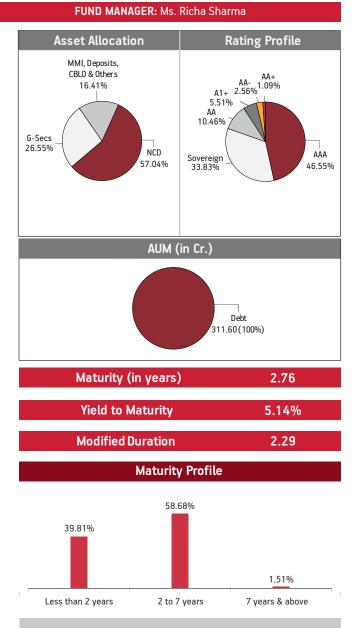
NAV as on 30th October 2020: ₹35.9967

BENCHMARK: Crisil Short Term Bond Fund Index





SECURITIES	Holding
GOVERNMENT SECURITIES	26.55%
5.22% GOI (MD 15/06/2025)	16.08%
6.18% GOI (MD 04/11/2024)	8.38%
8.20% Oil Mkt Co GOI Bond 2024 (MD 15/09/2024)	1.05%
9.23% State Developement -Gujrat 2022 (MD 30/03/2022)	0.64%
9.14% State Developement -Andhra Pradesh 2022	
(MD 25/04/2022)	0.40%
CORPORATE DEBT	57.04 %
6.43% Godrej Industries Ltd. NCD MD (26/04/24) (Step Up	6.51%
7.33% LIC Housing Finance Ltd NCD (MD 12/02/2025)	5.47%
8.50% NABARD NCD SR 19F (MD 31/01/2023)	5.21%
6.40% NABARD NCD (MD 31/07/2023)	3.33%
HDB Financial Services Limited Series 124 ZCB	2.03%
MD 29/10/2021	
8.02% BPCL Ltd NCD (MD 11/03/2024)	1.93%
8.85% Axis Bank NCD (MD 05/12/2024)	1.79%
8.50% NHPC Ltd NCD SR-T STRRP E (MD 14/07/2023)	1.75%
9.30% Steel Authority Of India (MD 25/05/2022)	1.72%
7.35% HDFC Ltd NCD (MD 10/02/2025)	1.71%
Other Corporate Debt	25.59%
MMI, Deposits, CBL0 & Others	16.41%



Fund Update:

The average maturity of the fund has increased to 2.76 years from 1.94 years on a MOM basis.

Assure fund continues to be predominantly invested in highest rated fixed income instruments.

Income Advantage Fund SFIN No.ULIF01507/08/08BSLIINCADV109

About The Fund

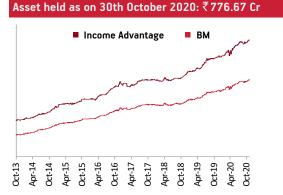
instruments.

OBJECTIVE: To provide capital preservation and regular income, at a high level of safety over a medium term horizon by investing in high quality debt

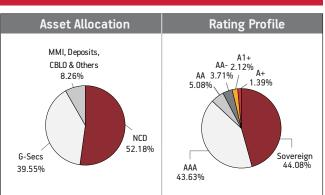
STRATEGY: To actively manage the fund by building a portfolio of fixed income instruments with medium term duration. The fund will invest in government securities, high rated corporate bonds, high quality money market instruments and other fixed income securities. The quality of the assets purchased would aim to minimize the credit risk and liquidity risk of the portfolio. The fund will maintain reasonable level of liquidity.

NAV as on 30th October 2020: ₹32.1153


BENCHMARK: Crisil Composite Bond Fund Index & Crisil Liquid Fund Index

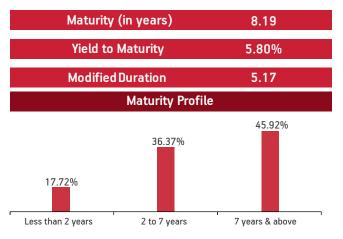


SECURITIES	Holding
GOVERNMENT SECURITIES	39.55%
5.22% GOI (MD 15/06/2025)	11.61%
6.19% GOI 2034 (MD 16/09/2034)	6.41% 6.01%
8.24% GOI 2033 (MD 10/11/2033) 8.15% State Developement Loan-Tamilnadu 2028	0.01% 3.56%
(MD 09/05/2028)	5.5676
7.27% GOI (MD 08/04/2026)	3.49%
6.18% GOI (MD 04/11/2024)	3.36%
6.80% GOI 2060 (MD 15/12/2060) 8.18% State Developement Loan-Tamilnadu 2028	3.28% 1.01%
(MD 19/12/2028)	1.01%
7.32% GOI 2024 (MD 28/01/2024)	0.26%
8.28% GOI 2027 (MD 21/09/2027)	0.22%
Other Government Securities	0.33%
CORPORATE DEBT	52.18%
2% Tata Steel Ltd NCD (MD 23/04/2022)	4.25%
9.05 HDFC Ltd. NCD Series U-001 (MD 16/10/2028)	3.77%
8.30% NTPC Ltd NCD (MD 15/01/2029) Series 67	3.64%
7.75% Power Finance Corpn. Ltd. NCD (MD 11/06/2030)	3.52%
7.65% Axis Bank NCD (MD 30/01/2027)	3.48%
7.14% NHAI NCD MD (10/09/2040)	3.31%
6.80% SBI 15 Year Basel 3 Tier 2 [Call 21/8/30] (21/08/2035)	2.94%
HDFC Ltd. ZCB (MD 10/05/2021)Series P-010	2.84%
10.90% AU Small Finance Bank Limited NCD (MD 30/05/2025)	2.26%
8.83% ONGC Petro Additions Limited NCD (MD 10/03/2025)	2.17%
Other Corporate Debt	20.00%
MMI, Deposits, CBLO & Others	8.26%



Date of Inception: 22-Aug-08





Fund Update:

Exposure to G-secs has increased to 39.55% from 28.92% and MMI has decreased to 8.26% from 18.26% on a MOM basis.

Income Advantage fund continues to be predominantly invested in highest rated fixed income instruments.

FUND MANAGER: Ms. Richa Sharma

Income Advantage Guaranteed Fund SFIN No.ULIF03127/08/13BSLIINADGT109

About The Fund

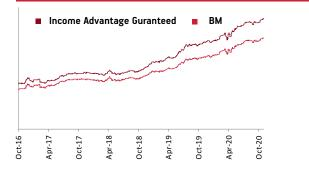
OBJECTIVE: To provide capital preservation and regular income, at a high level of safety over a medium term horizon by investing in high quality debt instruments.

STRATEGY: To actively manage the fund by building a portfolio of fixed income instruments with medium term duration. The fund will invest in government securities, high rated corporate bonds, high quality money market instruments and other fixed income securities. The quality of the assets purchased would aim to minimize the credit risk and liquidity risk of the portfolio. The fund will maintain reasonable level of liquidity.

G-Secs 36.76%

NAV as on 30th October 2020: ₹18.1521

Asset held as on 30th October 2020: ₹143.11 Cr



SECURITIES	Holding
GOVERNMENT SECURITIES	36.76%
7.40% GOI 2035 (MD 09/09/2035)	7.69%
7.27% GOI (MD 08/04/2026) 7.59% GOI 2029 (MD 20/03/2029)	7.59% 7.31%
7.57% GOI (MD 17/06/2033)	3.88%
7.59% GOI 2026 (MD 11/01/2026)	3.83%
8.13% GOI 2045 (MD 22/06/2045)	2.46%
8.60% GOI 2028 (MD 02/06/2028)	1.62%
8.18% State Developement Loan-Tamilnadu 2028 (MD 19/12/2028)	1.56%
8.30% GOI 2040 (MD 02/07/2040)	0.82%
CORPORATE DEBT	53.98%
7.50% Tata Motors Ltd NCD (MD 22/06/2022)	6.51%
8.51% NABARD NCD (MD 19/12/2033) Series LTIF 3C	4.90%
10.90% AU Small Finance Bank Limited NCD (MD 30/05/2025)	4.09%
8.29% MTNL NCD (MD 28/11/2024) Series Iv-D 2014	3.85%
7.14% NHAI NCD MD (10/09/2040)	3.59%
8.14% Nuclear Power Corpn Of India Ltd (MD 25/03/2026) SR-X	3.07%
6.67% HDFC Life Insurance Co Ltd Call(29/07/25) MD(29/07/30)	2.84%
2% Tata Steel Ltd NCD (MD 23/04/2022)	2.44%
8.72% Kotak Mahindra Bank Ltd NCD (MD 14/01/2022)	2.20%
7.68% Power Finance Corporation Ltd (MD 15/07/2030) SR 201	2.13%
Other Corporate Debt	18.36%
MMI, Deposits, CBL0 & Others	9.26%

FUND MANAGER: Ms. Richa Sharma Asset Allocation Rating Profile MMI, Deposits, AA A1+ 9.26% AA 11.29% AA

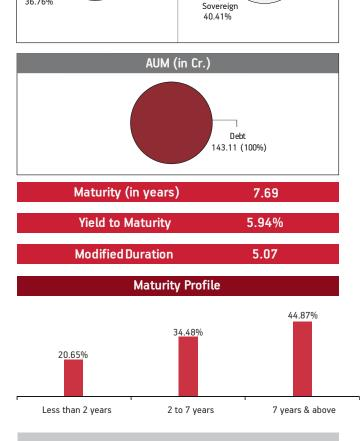
NCD

53.98%

BENCHMARK: Crisil Composite Bond Fund Index & Crisil Liquid Fund Index

Date of Inception: 01-Jan-14

AAA 41.45%



Fund Update:

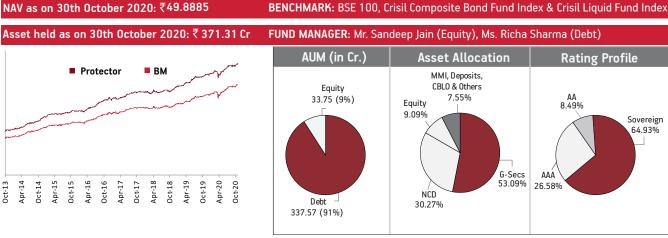
Exposure to G-secs has slightly increased to 36.76% from 36.51% and MMI has slightly decreased to 9.26% from 9.83% on a MOM basis.

Income Advantage Guaranteed fund continues to be predominantly invested in highest rated fixed income instruments.

Date of Inception: 22-Mar-01

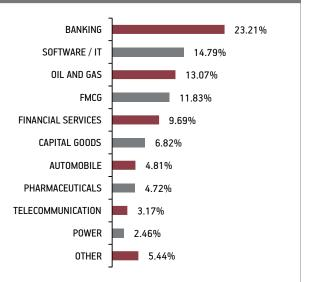
OBJECTIVE: To generate consistent returns through active management of a fixed income portfolio and focus on creating a long-term equity portfolio, which will enhance the yield of the composite portfolio with minimum risk appetite.

STRATEGY: To invest in fixed income securities with marginal exposure to equity up to 10% at low level of risk. This investment fund is suitable for those who want to preserve their capital and earn steady return on investment through higher exposure to debt securities.



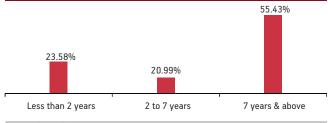
SECURITIES	Holding
GOVERNMENT SECURITIES	53.09%
5.22% GOI (MD 15/06/2025)	10.80%
7.88% GOI 2030 (MD 19/03/2030)	10.62%
7.59% GOI 2029 (MD 20/03/2029)	5.93%
6.19% GOI 2034 (MD 16/09/2034)	5.03%
6.45% GOI 2029 (MD 07/10/2029)	4.17%
7.50% GOI 2034 (10.08.2034)	3.44%
9.23% GOI 2043 (MD 23/12/2043)	3.31%
7.57% GOI (MD 17/06/2033)	2.99%
8.30% GOI 2042 (MD 31/12/2042)	1.60%
8.60% GOI 2028 (MD 02/06/2028)	1.56%
Other Government Securities	3.65%
CORPORATE DEBT	30.27%
7.49% NHAI NCD MD (01/08/2029)	7.20%
2% Tata Steel Ltd NCD (MD 23/04/2022)	4.71%
9.55% Hindalco Industries Ltd. NCD (MD 25/04/2022)	2.86%
8.51% India Infradebt Ltd NCD (MD 10/05/2021) SR I	1.93%
9.25% Power Grid Corporation Ltd NCD (MD 09/03/2027)	1.57%
8.85% Axis Bank NCD (MD 05/12/2024)	1.51%
8.45% HDFC Ltd. NCD MD (18/05/2026) (Series P - 012) 8.88% Export Import Bank Of India NCD (MD 18/10/2022)	1.49% 1.45%
8.042% Bajaj Finance Limited NCD (0ption I)	1.38%
(MD 10/05/2021)	1.30%
7.60% Axis Bank Ltd NCD (MD 20/10/2023)	1.30%
Other Corporate Debt	4.87%
EQUITY	9.09%
HDFC Bank Limited	1.04%
Reliance Industries Limited	0.91%
Infosys Limited	0.76%
Housing Development Finance Corporation	0.55%
ICICI Bank Limited	0.50%
Tata Consultancy Services Limited	0.47%
Hindustan Unilever Limited	0.36%
Kotak Mahindra Bank Limited	0.30%
Bharti Airtel Limited	0.29%
ITC Limited	0.25%
Other Equity	3.66%
MMI, Deposits, CBLO & Others	7.55%

Sectoral Allocation



Maturity (in years)8.03Yield to Maturity5.57%Modified Duration5.26

Maturity Profile



Fund Update:

Exposure to G-secs has increased to 53.09% from 41.17% and MMI has decreased to 7.55% from 19.55% on a MOM basis.

Protector fund continues to be predominantly invested in highest rated fixed income instruments.

Date of Inception: 22-Mar-01

OBJECTIVE: To build your capital and generate better returns at moderate level of risk, over a medium or long-term period through a balance of investment in equity and debt.

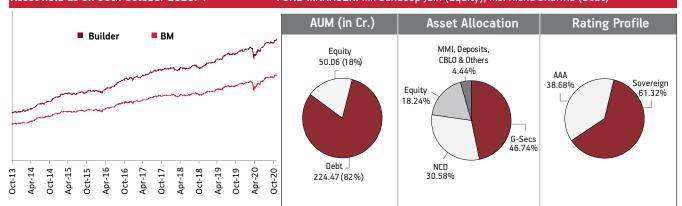
STRATEGY: To generate better return with moderate level of risk through active management of fixed income portfolio and focus on creating long term equity portfolio, which will enhance yield of composite portfolio with low level of risk appetite.

NAV as on 30th October 2020: ₹65.4004

Asset held as on 30th October 2020: ₹274.54 Cr FUND MANAGER: Mr. Sand

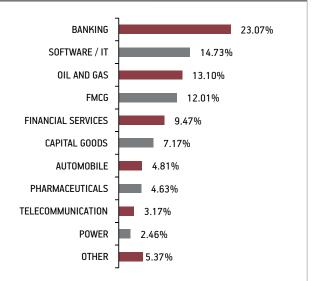


BENCHMARK: BSE 100, Crisil Composite Bond Fund Index & Crisil Liquid Fund Index



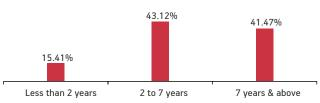
SECURITIES	Holding	
GOVERNMENT SECURITIES	46.74%	
5.22% GOI (MD 15/06/2025)	7.30%	
6.19% GOI 2034 (MD 16/09/2034) 8.28% GOI 2027 (MD 21/09/2027)	7.26% 6.74%	
6.97% GOI 2026 (MD 06/09/2026)	5.46%	
7.88% GOI 2030 (MD 19/03/2030)	4.10%	
6.45% GOI 2029 (MD 07/10/2029)	3.76%	
8.24% GOI (MD 15/02/2027) 8.32% GOI (MD 02/08/2032)	3.29% 3.23%	
7.50% GOI 2034 (10.08.2034)	3.02%	
8.30% GOI 2040 (MD 02/07/2040)	1.50%	
Other Government Securities	1.07%	_
CORPORATE DEBT	30.58%	
7.10% NABARD GOI Fully Serviced NCD (MD 08/02/2030)	5.76%	
9.25% Power Grid Corporation Ltd NCD (MD 09/03/2027)	3.39%	
9.475% Aditya Birla Finance Ltd NCD G-8 (MD 18/03/2022)	3.10%	
8.12% Export Import Bank Of India NCD		
(MD 25/04/2031) SR-T02	2.05%	
8.85% Axis Bank NCD (MD 05/12/2024)	2.04%	
8.29% MTNL NCD (MD 28/11/2024) Series IV-D 2014 8.50% NHPC Ltd NCD SR-T STRRP D (MD 14/07/2022)	2.01% 1.94%	
8.042% Bajaj Finance Limited NCD (Option I)	1.5470	
(MD 10/05/2021)	1.86%	
8.45% HDFC Ltd. NCD MD (18/05/2026) (Series P - 012)	1.62%	
9.39% Power Finance Corporation Ltd NCD	1.09%	
(MD 27/08/2029) Other Corporate Debt	5.73%	
EQUITY	18.24%	
HDFC Bank Limited Reliance Industries Limited	2.05% 1.82%	
Infosys Limited	1.82%	
Housing Development Finance Corporation	1.04%	
ICICI Bank Limited	1.00%	
Tata Consultancy Services Limited	0.92%	
Hindustan Unilever Limited	0.75%	
Kotak Mahindra Bank Limited	0.61%	
Bharti Airtel Limited	0.58%	
ITC Limited Other Equity	0.51% 7.44%	
MMI, Deposits, CBL0 & Others	4.44 %	Ĺ
	4.44%	
efer annexure for complete portfolio details.		





Maturity (in years)7.29Yield to Maturity5.67%Modified Duration5.19

Maturity Profile



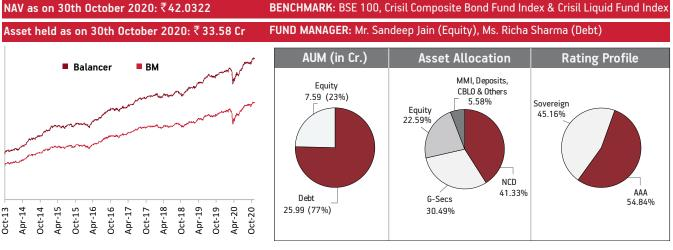
Fund Update:

Exposure to NCD has slightly increased to 30.58% from 30.34% and MMI has decreased to 4.44% from 19.53% on a MOM basis.

Builder fund continues to be predominantly invested in highest rated fixed income instruments.

OBJECTIVE: The objective of this investment fund is to achieve value creation of the policyholder at an average risk level over medium to long-term period.

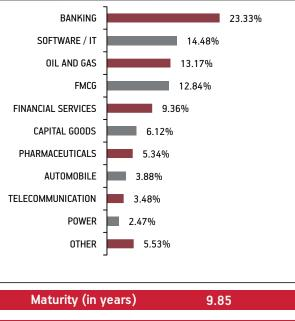
STRATEGY: The strategy is to invest predominantly in debt securities with an additional exposure to equity, maintaining medium term duration profile of the portfolio.



SECURITIES	Holding
GOVERNMENT SECURITIES	30.49%
8.33% GOI 2026 (MD 09/07/2026)	6.73%
9.23% GOI 2043 (MD 23/12/2043)	5.77%
8.60% GOI 2028 (MD 02/06/2028)	5.18%
7.95% GOI 2032 (28.08.2032)	3.05%
8.32% GOI (MD 02/08/2032)	2.08%
8.15% GOI 2022 (MD 11/06/2022)	1.58% 1.57%
8.79% GOI 2021 (MD 08/11/2021) 7% Fertilizer Co Spl GOI 2022 (MD 10/12/2022)	1.57%
8.08% GOI (MD 02/08/2022)	1.27%
8.28% GOI (MD 15/02/2032)	0.86%
Other Government Securities	0.83%
CORPORATE DEBT	41.33%
7.14% NHAI NCD MD (10/09/2040)	9.18%
9.00 HDFC Ltd. NCD (MD 29/11/2028) Series U-005	8.37%
7.34% Power Finance Corpn. Ltd. NCD (MD 29/09/2035)	6.37%
9.05% Reliance Industries Ltd NCD (MD 17/10/2028)	3.49%
8.70% LIC Housing Finance NCD (MD 23/03/2029)	3.44%
8.25% Indian Railway Fin Corp NCD (MD 28/02/2024)	3.28%
7.79% Rec Limited NCD 2030 (MD 21/05/2030)	3.26%
9.47% Power Grid Corporation Ltd NCD (MD 31/03/2022)	2.38%
9.35% Power Grid Corporation NCD (MD 29/08/2021)	1.55%
EQUITY	22.59%
HDFC Bank Limited	2.62%
Reliance Industries Limited	2.27%
Infosys Limited	1.77%
Housing Development Finance Corporation	1.31%
ICICI Bank Limited	1.25%
Tata Consultancy Services Limited	1.20%
Hindustan Unilever Limited	0.93%
Bharti Airtel Limited	0.79%
Kotak Mahindra Bank Limited	0.77%

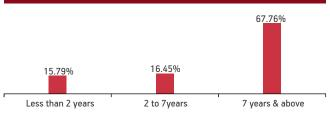
MMI, Deposits, CBLO & Others 5.58%

Sectoral Allocation



Yield to Maturity 5.82% **Modified Duration** 6.01





Fund Update:

Exposure to equities has slightly decreased to 22.59% from 22.71% and MMI has slightly decreased to 5.58% from 5.85% on a MOM basis. Balancer fund continues to be predominantly invested in highest rated fixed

income instruments.

Refer annexure for complete portfolio details.

ITC Limited

Other Equity

12

0.66%

9.02%

Date of Inception: 18-Jul-05

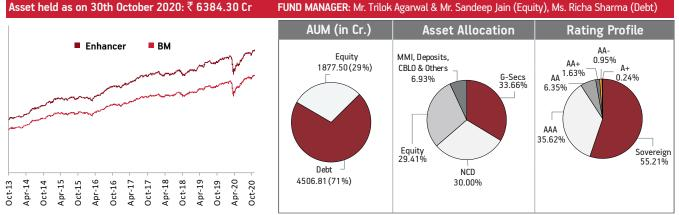
Date of Inception: 22-Mar-01

OBJECTIVE: To grow capital through enhanced returns over a medium to long-term period through investments in equity and debt instruments, thereby providing a good balance between risk and return. This investment fund is suitable for those who want to earn higher return on investment through balanced exposure to equity and debt securities.

STRATEGY: To earn capital appreciation by maintaining a diversified equity portfolio and seek to earn regular returns on the fixed income portfolio by active management resulting in wealth creation for policy owners.

NAV as on 30th October 2020: ₹71.8128

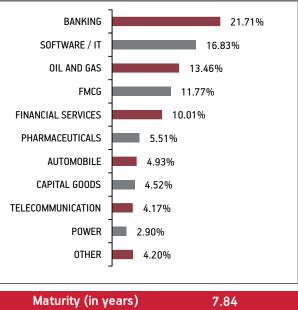
BENCHMARK: BSE 100, Crisil Composite Bond Fund Index & Crisil Liquid Fund Index



SECURITIES	Holding
GOVERNMENT SECURITIES	33.66%
9.23% GOI 2043 (MD 23/12/2043)	3.61%
8.60% GOI 2028 (MD 02/06/2028) 5.22% GOI (MD 15/06/2025)	2.66% 2.35%
8.24% GOI (MD 15/02/2027)	1.96%
8.13% GOI 2045 (MD 22/06/2045)	1.79%
7.32% GOI 2024 (MD 28/01/2024)	1.69%
7.88% GOI 2030 (MD 19/03/2030)	1.50%
7.40% GOI 2035 (MD 09/09/2035) 6.97% GOI 2026 (MD 06/09/2026)	1.49% 1.40%
8.33% GOI 2026 (MD 06/09/2026) 8.33% GOI 2036 (07/06/2036)	1.38%
Other Government Securities	13.83%
CORPORATE DEBT	30.00%
2% Tata Steel Ltd NCD (MD 23/04/2022)	1.67%
8.90% SBI 10 Year Basel 3 Compliant Tier 2 SR 1 (02/11/28)	0.87%
9.55% Hindalco Industries Ltd. NCD (MD 25/04/2022)	0.85%
6.40% NABARD NCD (MD 31/07/2023) 7.23% Power Finance Corpn. Ltd. NCD (MD 05/01/2027)	0.81% 0.66%
(SR:155	0.0070
9.475% Aditya Birla Finance Ltd NCD G-8 (MD 18/03/2022)	0.61%
9.05% Reliance Industries Ltd NCD (MD 17/10/2028)	0.60%
7.34% Power Finance Corpn. Ltd. NCD (MD 29/09/2035) 7.50% Apollo Tyres Limited Maturity 20Th Oct 2023	0.50% 0.50%
Aditya Birla Fashion & Retail Ltd ZCB (MD 14/08/2021)	0.49%
Other Corporate Debt	22.44%
EQUITY	29.41%
Reliance Industries Limited	3.29%
HDFC Bank Limited	2.58%
Infosys Limited	2.47%
Housing Development Finance Corporation Tata Consultancy Services Limited	1.83% 1.68%
ICICI Bank Limited	1.52%
Hindustan Unilever Limited	1.36%
Bharti Airtel Limited	1.23%
Kotak Mahindra Bank Limited	1.01%
ITC Limited	0.79% 11.67%
Other Equity	
MMI, Deposits, CBLO & Others	6.93%

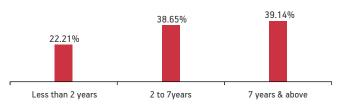
Refer annexure for complete portfolio details.

Sectoral Allocation



Maturity (in years)7.84Yield to Maturity5.56%Modified Duration4.92

Maturity Profile



Fund Update:

Exposure to equities has slightly increased to 29.41% from 29.16% and MMI has decreased to 6.93% from 9.75% on a MOM basis.

Enhancer fund continues to be predominantly invested in highest rated fixed 13 income instruments.

Aditya Birla Sun Life Insurance Company Limited | adityabirlasunlifeinsurance.com

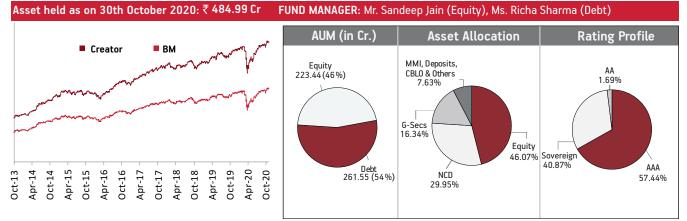
Date of Inception: 23-Feb-04

OBJECTIVE: To achieve optimum balance between growth and stability to provide long-term capital appreciation with balance level of risk by investing in fixed income securities and high quality equity security. This fund option is for those who are willing to take average to high level of risk to earn attractive returns over a long period of time.

STRATEGY: To invest into fixed income securities & maintaining diversified equity portfolio along with active fund management of the policyholder's wealth in long run.

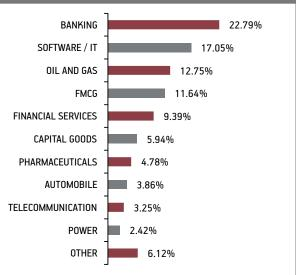
NAV as on 30th October 2020: ₹61.1744

BENCHMARK: BSE 100, Crisil Composite Bond Fund Index & Crisil Liquid Fund Index



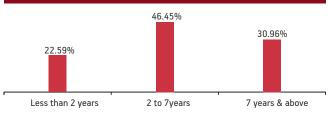
SECURITIES	Holding
GOVERNMENT SECURITIES	16.34%
7.95% GOI 2032 (28.08.2032)	3.17%
7.69% GOI 2043 (MD 17/06/2043)	2.44%
8.33% GOI 2026 (MD 09/07/2026)	2.33%
6.97% GOI 2026 (MD 06/09/2026)	2.21%
8.24% GOI 2033 (MD 10/11/2033)	1.20%
7.88% GOI 2030 (MD 19/03/2030) 7.57% GOI (MD 17/06/2033)	1.16% 1.14%
8.13% GOI (MD 17/06/2033)	0.71%
8.20% GOI 2025 (MD 24/09/2025)	0.46%
8.30% GOI 2040 (MD 02/07/2040)	0.46%
Other Government Securities	1.05%
CORPORATE DEBT	29.95%
5.50% Indian Oil Corpn. Ltd. NCD (MD 20/10/2025)	6.05%
8.05% NTPC Ltd NCD (MD 05/05/2026)-Series 60	5.40%
5.83% SBI Basel 3 Tier 2 SR 3[Call 26/10/25]	4.54%
(MD 26/10/2030)	
8.29% MTNL NCD (MD 28/11/2024) Series Iv-D 2014	2.27%
8.51% India Infradebt Ltd NCD (MD 10/05/2021) SR I	1.48%
9.475% Aditya Birla Finance Ltd NCD G-8 (MD 18/03/2022)	1.43%
8.02% BPCL Ltd NCD (MD 11/03/2024)	1.35%
7.69% BPCL Ltd NCD (MD 16/01/2023)-2018–Series I	1.32%
7.85% Grasim Industries Ltd. NCD (MD 15/04/2024)	1.13%
8.72% Kotak Mahindra Bank Ltd NCD (MD 14/01/2022)	1.08%
Other Corporate Debt	3.91%
EQUITY	46.07%
HDFC Bank Limited	5.14%
Reliance Industries Limited	4.52%
Infosys Limited	3.55%
Housing Development Finance Corporation	2.58%
ICICI Bank Limited	2.52%
Tata Consultancy Services Limited Kotak Mahindra Bank Limited	2.31% 1.59%
Hindustan Unilever Limited	1.59%
Bharti Airtel Limited	1.55%
ITC Limited	1.31%
Other Equity	19.53%
MMI, Deposits, CBL0 & Others	7.63%

Sectoral Allocation



Maturity (in years)	6.47
Yield to Maturity	5.52%
Modified Duration	4.47

Maturity Profile



Fund Update:

Exposure to equities has slightly decreased to 46.07% from 46.58% and MMI has decreased to 7.63% from 16.87% on a MOM basis.

Creator fund continues to be predominantly invested in large cap stocks and maintains a well diversified portfolio with investments made across various sectors.

Refer annexure for complete portfolio details.

Aditya Birla Sun Life Insurance Company Limited | adityabirlasunlifeinsurance.com

Oct-13

Date of Inception: 12-Aug-04

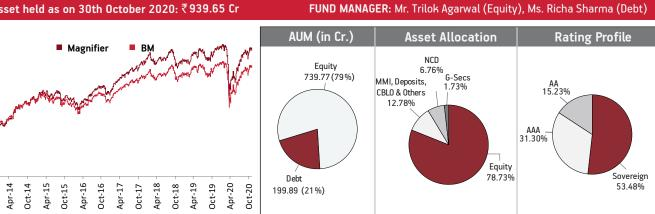
OBJECTIVE: To maximize wealth by actively managing a diversified equity portfolio.

STRATEGY: To invest in high quality equity security to provide long-term capital appreciation with high level of risk. This fund is suitable for those who want to have wealth maximization over long-term period with equity market dynamics.

NAV as on 30th October 2020: ₹59.6380

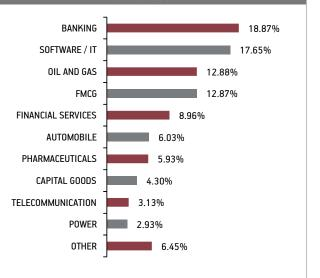
Asset held as on 30th October 2020: ₹939.65 Cr

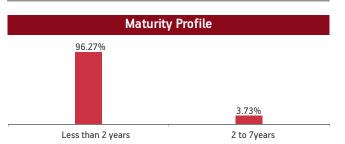
BENCHMARK: BSE 100 & Crisil Liquid Fund Index



SECURITIES	Holding
GOVERNMENT SECURITIES	1.73%
0% STRIPS GOI 2036(MD 07/12/2022) 6.10% State Developement -Karnataka 2021 (MD 11/12/2021)	0.73% 0.55%
8.12% GOI 2020 (MD 10/12/2020) 8.20% GOI (MD 15/02/2022)	0.32% 0.13%
CORPORATE DEBT	6.76%
8.60% NABARD NCD (MD 31/01/2022) 7.89% Can Fin Homes Ltd. NCD MD (18/05/2022) Series 6 8.90% Indiabulls Housing Finance Ltd NCD SR. III B (MD 26/09	2.79% 1.11% 1.11%
8.55% Power Finance Corpn. Ltd. NCD (09/12/2021) Series 124	0.89%
7.17% NHAI NCD MD (23/12/2021) 9.25% Power Grid Corporation NCD (MD 26/12/2020)	0.55% 0.32%
EQUITY	78.73%
Reliance Industries Limited Infosys Limited HDFC Bank Limited Housing Development Finance Corporation ICICI Bank Limited Tata Consultancy Services Limited Hindustan Unilever Limited Kotak Mahindra Bank Limited Bharti Airtel Limited ITC Limited Other Equity	8.61% 6.29% 4.48% 4.04% 4.02% 3.53% 2.74% 2.47% 2.45% 33.46%
MMI, Deposits, CBLO & Others	12.78%

Sectoral Allocation





Fund Update:

Exposure to equities has decreased to 78.73% from 81.06% and MMI has increased to 12.78% from 10.31% on a MOM basis.

Magnifier fund continues to be predominantly invested in large cap stocks and maintains a well diversified portfolio with investments made across various sectors.

Modified Duration of the Fund is 0.64.

Maximiser Fund SFIN No.ULIF01101/06/07BSLIINMAXI109

About The Fund

Date of Inception: 12-Jun-07

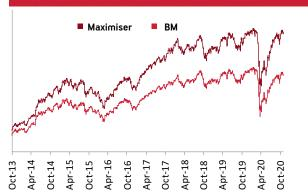
OBJECTIVE: To provide long term capital appreciation by actively managing a well-diversified equity portfolio of fundamentally strong blue chip companies. Further, the fund seeks to provide a cushion against the sudden volatility in the equities through some investments in short term money market instruments

STRATEGY: To build and actively manage a well-diversified equity portfolio of value and growth driven stocks by following a research focused investment approach. While appreciating the high risk associated with equities, the fund would attempt to maximize the risk-return pay off for the longterm advantage of the policyholders. The fund will also explore the option of having exposure to quality mid cap stocks. The non-equity portion of the fund will be invested in good rated (P1/A1 & above) money market instruments and fixed deposits. The fund will also maintain a reasonable level of liquidity.

NAV as on 30th October 2020: ₹ 30.7003

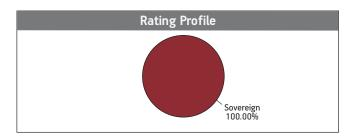
Asset held as on 30th October 2020: ₹ 1789.36 Cr



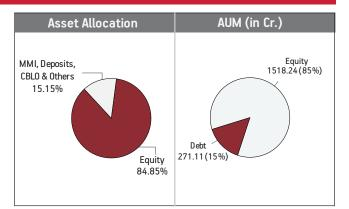


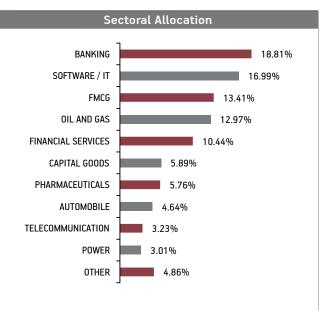
SECURITIES	Holding
EQUITY	84.85%
Reliance Industries Limited	9.16%
Infosys Limited	7.40%
HDFC Bank Limited	6.47%
Housing Development Finance Corporation	4.95%
Tata Consultancy Services Limited	4.38%
ICICI Bank Limited	3.93%
Hindustan Unilever Limited	3.90%
Kotak Mahindra Bank Limited	3.11%
Bharti Airtel Limited	2.74%
Larsen & Toubro Limited,	2.67%
Other Equity	36.14%
MMI, Deposits, CBL0 & Others	15.15%





FUND MANAGER: Mr. Sameer Mistry (Head - Equity)





Fund Update:

Exposure to equities has decreased to 84.85% from 86.05% and MMI has increased to 15.15% from 13.95% on a MOM basis.

Maximiser fund is predominantly invested in large cap stocks and maintains a well diversified portfolio with investments made across various sectors.

Maximiser Guaranteed Fund SFIN No.ULIF03027/08/13BSLIMAXGT109

About The Fund

Date of Inception: 01-Jan-14

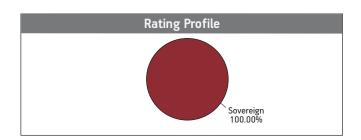
OBJECTIVE: To provide long term capital appreciation by actively managing a well-diversified equity portfolio of fundamentally strong bluechip companies. Further, the fund seeks to provide a cushion against the sudden volatility in the equities through some investments in short-term money market instruments.

STRATEGY: To build and actively manage a well-diversified equity portfolio of value and growth driven stocks by following a research focused investment approach. While appreciating the high risk associated with equities, the fund would attempt to maximise the risk-return pay off for the long-term advantage of the policyholders. The fund will also explore the option of having exposure to quality mid-cap stocks. The non-equity portion of the fund will be invested in good rated (P1/A1 & above) money market instruments and fixed deposits. The fund will also maintain a reasonable level of liquidity.


NAV as on 30th October 2020: ₹18.7551

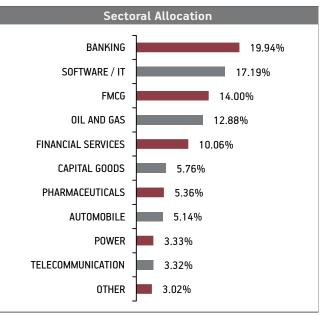
Asset held as on 30th October 2020: ₹7.44 Cr

SECURITIES	Holding
EQUITY	82.27%
Reliance Industries Limited	8.99%
Infosys Limited	7.77%
HDFC Bank Limited	6.89%
Housing Development Finance Corporation	4.82%
Tata Consultancy Services Limited	4.27%
Hindustan Unilever Limited	3.88%
ICICI Bank Limited	3.81%
Kotak Mahindra Bank Limited	3.02%
ITC Limited	2.91%
Bharti Airtel Limited	2.73%
Other Equity	33.16%
MMI, Deposits, CBI 0 & Others	17 73%



FUND MANAGER: Mr. Sameer Mistry (Head - Equity)





Fund Update:

Exposure to equities has decreased to 82.27% from 85.43% and MMI has increased to 17.73% from 14.57% on a MOM basis.

Maximiser Guaranteed fund is predominantly invested in large cap stocks and maintains a well diversified portfolio with investments made across various sectors.

OBJECTIVE: To generate long-term capital appreciation for policy holders by making investments in fundamentally strong and liquid large cap companies.

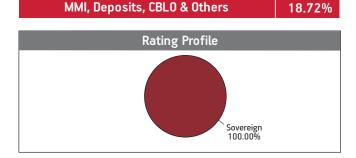
STRATEGY: To build and actively manage an equity portfolio of 20 fundamentally strong large cap stocks in terms of market capitalization by following an in-depth research-focused investment approach. The fund will attempt to adequately diversify across sectors. The fund will invest in companies having financial strength, robust, efficient & visionary management, enjoying competitive advantage along with good growth prospects & adequate market liquidity. The fund will adopt a disciplined yet flexible long-term approach towards investing with a focus on generating long-term capital appreciation. The non-equity portion of the fund will be invested in high rated money market instruments and fixed deposits. The fund will also maintain reasonable level of liquidity.

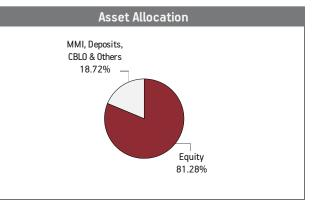
NAV as on 30th October 2020: ₹32.0487

Asset held as on 30th October 2020: ₹1038.47 Cr



SECURITIES	Holding
EQUITY	81.28%
Reliance Industries Limited	9.34%
Infosys Limited	8.50%
HDFC Bank Limited	8.16%
Housing Development Finance Corporation	6.09%
Tata Consultancy Services Limited	5.62%
Hindustan Unilever Limited	5.37%
ICICI Bank Limited	4.90%
Kotak Mahindra Bank Limited	4.16%
Larsen & Toubro Limited,	3.53%
Bharti Airtel Limited	3.52%
Other Equity	22.11%

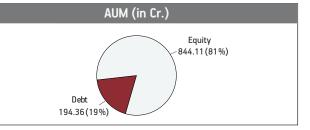


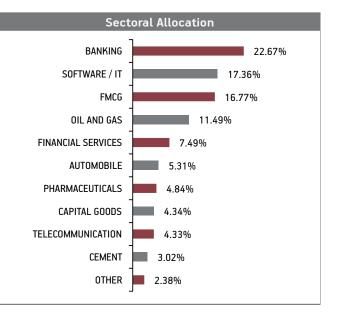


BENCHMARK: BSE Sensex & Crisil Liquid Fund Index

FUND MANAGER: Mr. Sameer Mistry (Head - Equity)

Date of Inception: 06-Jul-09





Fund Update:

Exposure to equities has decreased to 81.28% from 84.68% and MMI has increased to 18.72% from 15.32% on a MOM basis.

Super 20 fund is predominantly invested in large cap stocks and maintains a concentrated portfolio.

Multiplier Fund SFIN No.ULIF01217/10/07BSLINMULT1109

About The Fund

Date of Inception: 30-Oct-07

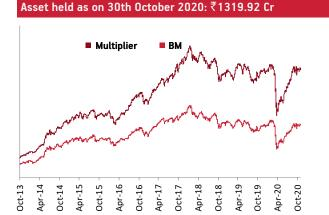
OBJECTIVE: To provide long-term wealth maximization by actively managing a well-diversified equity portfolio, predominantly comprising of companies whose market capitalisation is close to Rs. 1000 crores and above.

STRATEGY: To build and actively manage a well-diversified equity portfolio of value and growth driven stocks by following a research driven investment approach. The investments would be predominantly made in mid-cap stocks, with an option to invest 30% in large-cap stocks as well. While appreciating the high risk associated with equities, the fund would attempt to maximize the risk-return pay-off for the long-term advantage of the policyholders. The fund will also maintain reasonable level of liquidity.

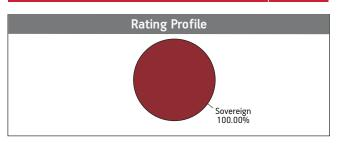
NAV as on 30th October 2020: ₹34.2353


BENCHMARK: Nifty Midcap 100 & Crisil Liquid Fund Index

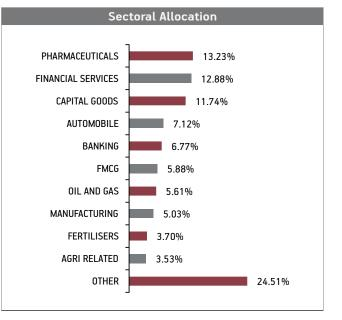
FUND MANAGER: Mr. Bhaumik Bhatia



SECURITIES	Holding
GOVERNMENT SECURITIES	1.84%
364 Days TBill(MD 19/08/2021)	1.84%
EQUITY	90.80%
Tata Power Company Limited	2.88%
PI Industries Limited	2.30%
IPCA Laboratories Limited	2.19%
Apollo Hospitals Enterprise Limited	2.08%
Bharat Electronics Limited	2.04%
Alkem Laboratories Ltd	2.04%
SRF Limited	1.98%
Fedral Bank Limited	1.98%
Dixon Technologies (India) Ltd	1.97%
City Union Bank	1.95%
Other Equity	69.40%
MMI, Deposits, CBL0 & Others	7.35%







Fund Update:

Exposure to equities has decreased to 90.80% from 91.64% and MMI has increased to 7.35% from 4.67% on MOM basis.

Multiplier fund is predominantly invested in high quality mid cap stocks and maintains a well diversified portfolio with investments made across various sectors.

Date of Inception: 09-Mar-12

OBJECTIVE: To provide long-term wealth creation by actively managing portfolio through investment in selective businesses. Fund will not invest in businesses that provide goods or services in gambling, lottery /contests, animal produce, liquor, tobacco, entertainment like films or hotels, banks and financial institutions.

STRATEGY: To build and actively manage a well-diversified equity portfolio of value and growth driven fundamentally strong companies by following a research-focused investment approach. Equity investments in companies will be made in strict compliance with the objective of the fund. The fund will not invest in banks and financial institutions and companies whose interest income exceeds 3% of total revenues. Investment in leveraged-firms is restrained on the provision that heavily indebted companies ought to serve a considerable amount of their revenue in interest payments.

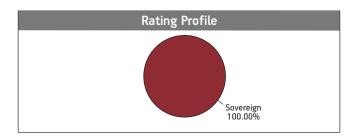
NAV as on 30th October 2020: ₹31.4498

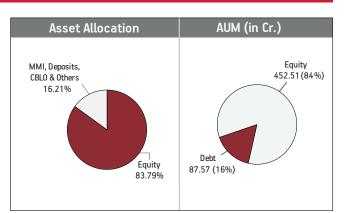
Asset held as on 30th October 2020: ₹540.09 Cr

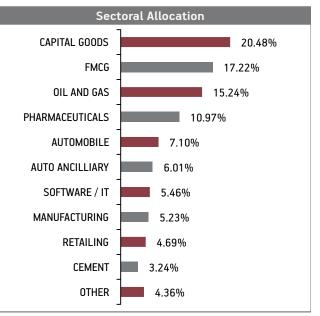
FUND MANAGER: Mr. Trilok Agarwal

SECURITIES	Holding
EQUITY	83.79%
Reliance Industries Limited	8.34%
Dixon Technologies (India) Ltd	3.50%
Hindustan Unilever Limited	3.21%
Larsen & Toubro Limited,	2.66%
Crompton Greaves Consumer Electricals Limited	2.44%
3M India Ltd	2.41%
Britannia Industries Limited	2.14%
Bajaj Electricals Limited	2.14%
Nestle India Limited	1.99%
Procter And Gamble Hygiene And Health Care Limited	1.96%
Other Equity	53.00%
MMI, Deposits, CBL0 & Others	16.21%

MMI, Deposits, CBL0 & Others







Fund Update:

Exposure to equities has decreased to 83.79% from 85.00% and MMI has increased to 16.21% from 15.00% on a MOM basis.

Pure Equity fund maintains a diversified portfolio across various sectors excluding Media, Financial and Liquor sector.

Value & Momentum Fund SFIN No.ULIF02907/10/11BSLIVALUEM109

About The Fund

OBJECTIVE: To provide long-term wealth maximization by managing a well-diversified equity portfolio predominantly comprising of deep value stocks with strong price and earnings momentum.

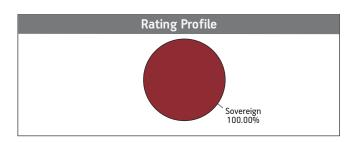
STRATEGY: To build and manage a well-diversified equity portfolio of value and momentum driven stocks by following a prudent mix of qualitative and quantitative investment factors. This strategy has outperformed the broader market indices over long-term. The fund would seek to identify companies, which have attractive business fundamentals, competent management and prospects of robust future growth and are yet available at a discount to their intrinsic value and display good momentum. The fund will also maintain reasonable levels of liquidity.

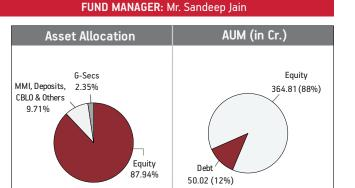
NAV as on 30th October 2020: ₹19.6566

Asset held as on 30th October 2020: ₹414.83 Cr

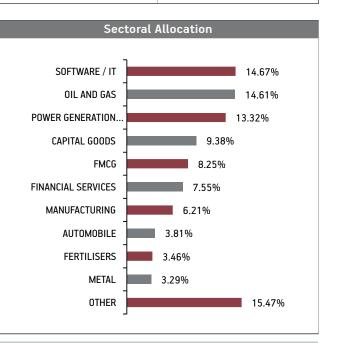
Value & Momentum BM Apr-19 lan-18 Apr-18 Jul-18 0ct-18 Jan-19 Jul-19 Oct-19 Jan-20 Apr-20 0ct-17 0ct-20 lan-17 Apr-17 lul-17 Jul-20

SECURITIES	Holding
GOVERNMENT SECURITIES	2.35%
364 Days TBill(MD 19/08/2021)	2.35%
EQUITY	87.94%
Infosys Limited	7.12%
Power Grid Corporation Of India Limited	5.63%
Tata Consultancy Services Limited	4.75%
Tata Power Company Limited	3.67%
ITC Limited	3.37%
Castrol India Limited	2.83%
Muthoot Finance Limited	2.76%
Hindustan Petroleum Corporation Limited Fv10	2.75%
Sun Tv Network Limited	2.63%
Petronet LNG Limited	2.57%
Other Equity	49.85%
MMI, Deposits, CBLO & Others	9.71%





BENCHMARK: BSE 100 & Crisil Liquid Fund Index



Fund Update:

Exposure to equities has increased to 87.94% from 86.84% and MMI has increased to 9.71% from 7.16% on a MOM basis.

Value & Momentum fund is predominantly invested in quality midcap stocks complying with value criteria.

Date of Inception: 09-Mar-12

Date of Inception: 24-Sep-15

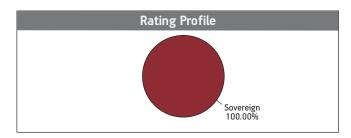
OBJECTIVE: To provide capital appreciation by investing in a portfolio of equity shares that form part of a capped nifty Index.

STRATEGY: To invest in all the equity shares that form part of the Capped Nifty in the same proportion as the Capped Nifty. The Capped Nifty Index will have all 50 companies that form part of Nifty index and will be rebalanced on a quarterly basis. The index composition will change with every change in the price of Nifty constituents. Rebalancing to meet the capping requirements will be done on a quarterly basis.

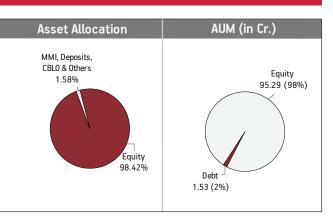
NAV as on 30th October 2020: ₹14.3268

Asset held as on 30th October 2020: ₹96.82 Cr

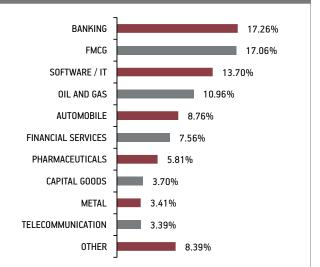
SECURITIES	Holding
EQUITY	98.42%
Reliance Industries Limited	8.36%
HDFC Bank Limited	7.09%
Infosys Limited	6.09%
Hindustan Unilever Limited	5.93%
Housing Development Finance Corporation	4.75%
ITC Limited	4.53%
Tata Consultancy Services Limited	4.39%
ICICI Bank Limited	3.74%
Larsen & Toubro Limited,	3.64%
Bharti Airtel Limited	3.34%
Other Equity	46.55%
MMI, Deposits, CBL0 & Others	1.58%



FUND MANAGER: Mr. Bhaumik Bhatia



Sectoral Allocation



Fund Update:

Exposure to equities has increased to 98.42% from 96.96% and MMI has decreased to 1.58% from 3.04% on a MOM basis.

Capped Nifty Index fund continues to be invested in all equity shares forming part of the nifty index.

Date of Inception: 24-Sep-15

OBJECTIVE: To provide capital appreciation by investing in a suitable mix of cash, debt and equities. The investment strategy will involve a flexible policy for allocating assets among equities, bonds and cash.

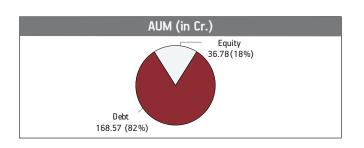
STRATEGY: To appropriately allocate money between equity, debt and money market instruments, to take advantage of the movement of asset prices resulting from changing financial and economic conditions.

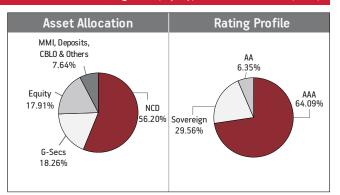
NAV as on 30th October 2020: ₹ 17.6045

Asset held as on 30th October 2020: ₹205.34 Cr

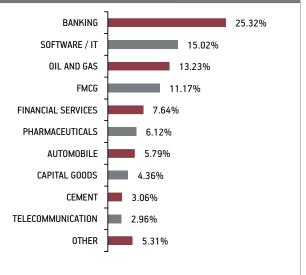
FUND MANAGER: Mr.	Trilok Agarwal	(Equity), Ms.	. Richa Sharma (Debt)
-------------------	----------------	---------------	------------------	-------

SECURITIES	Holding
GOVERNMENT SECURITIES	18.26%
7.50% GOI 2034 (10.08.2034)	6.90%
9.23% GOI 2043 (MD 23/12/2043)	3.15%
9.16% State Developement -Rajasthan 2028 Spl SDL (MD 18/10/2	2.82%
0% STRIPS GOI 2033(MD 10/11/2028)	1.23%
0% STRIPS GOI 2033(MD 10/05/2029)	1.20%
0% STRIPS GOI 2033(MD 10/11/2029)	1.16%
8.33% GOI 2026 (MD 09/07/2026)	0.82%
8.28% GOI (MD 15/02/2032)	0.47%
7.95% GOI 2032 (28.08.2032)	0.24%
8.24% GOI 2033 (MD 10/11/2033)	0.14%
Other Government Securities	0.11%
CORPORATE DEBT	56.20%
5.50% Indian Oil Corpn. Ltd. NCD (MD 20/10/2025)	9.52%
8.05% NTPC Ltd NCD (MD 05/05/2026)-Series 60	8.50%
8.51% NABARD NCD (MD 19/12/2033) Series LTIF 3C	5.69%
5.83% SBI Basel 3 Tier 2 SR 3[Call 26/10/25]	
(MD 26/10/2030)	5.60%
8.18% EXIM Bank MD 07/12/2025 (SR. S 08-2025) 8.20% Power Grid Corporation NCD (MD 23/01/2025)	5.41%
SR-XIVIII S	5.34%
7.89% Can Fin Homes Ltd. NCD MD (18/05/2022) Series 6	5.07%
8.70% Power Grid Corporation NCD (MD 15/07/2028) [C]	2.79%
7.69% BPCL Ltd NCD (MD 16/01/2023)-2018–Series I	2.07% 1.56%
8.55% HDFC Ltd NCD (MD 27/03/2029) Other Corporate Debt	4.64%
•	
EQUITY	17.91%
Reliance Industries Limited	2.24%
HDFC Bank Limited	1.85%
Infosys Limited	1.55%
ICICI Bank Limited Housing Development Finance Corporation	1.16% 1.09%
Tata Consultancy Services Limited	1.09%
Kotak Mahindra Bank Limited	0.85%
Hindustan Unilever Limited	0.74%
Bharti Airtel Limited	0.53%
ITC Limited	0.49%
Other Equity	6.42%
MMI, Deposits, CBL0 & Others	7.64%





Sectoral Allocation



Maturity (in years)7.26Yield to Maturity5.79%Modified Duration5.02Maturity Profile

41.49% 42.64% 15.87% Less than 2 years 2 to 7 years 7 years & above

Fund Update:

Exposure to equities has decreased to 17.91% from 36.50% and MMI has increased to 7.64% from 6.19% on a MOM basis.

Asset Allocation fund continues to be predominantly invested in large cap stocks and highest rated fixed income instruments.

Refer annexure for complete portfolio details.

23

MNC Fund

SFIN No.ULIF03722/06/18ABSLIMUMNC109

About The Fund

Date of Inception: 15-Feb-19

OBJECTIVE: To provide capital appreciation by investing in equity and equity related instruments of multi-national companies.

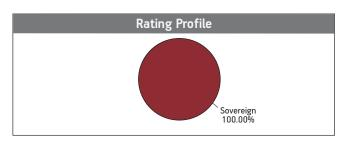
STRATEGY: The fund will predominantly invest in companies where FII / FDI and MNC parent combined holding is more than 50%. This theme has outperformed the broader market indices over long-term. The companies chosen are likely to have above average growth, enjoy distinct competitive advantages, and have superior financial strengths. The fund will also invest in high quality money market instruments and maintain adequate liquidity.

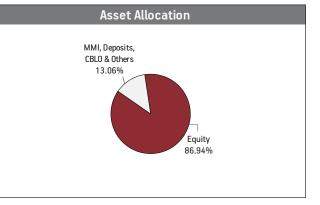
NAV as on 30th October 2020: ₹ 10.6413

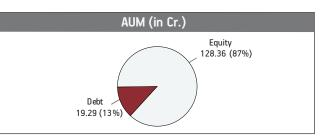
Asset held as on 30th October 2020: ₹147.65 Cr

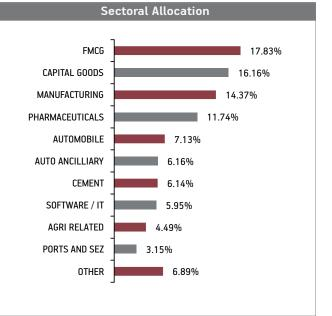
FUND MANAGER: Mr. Trilok Agarwal (Equity), Ms. Richa Sharma (Debt)

SECURITIES	Holding
EQUITY	86.94%
Maruti Suzuki India Limited	6.20%
3M India Ltd	5.36%
Honeywell Automation India Ltd	5.18%
EPL Limited	4.87%
Hindustan Unilever Limited	4.50%
Mphasis Limited	3.79%
Britannia Industries Limited	3.07%
Nestle India Limited	2.93%
Whirlpool Of India Limited	2.91%
Pfizer Limited	2.85%
Other Equity	45.27%
MMI, Deposits, CBL0 & Others	13.06%









Fund Update:

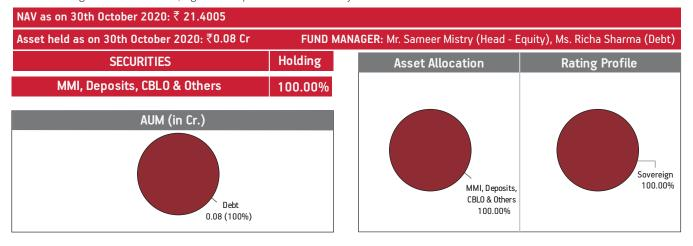
Exposure to equities has decreased to 86.94% from 87.02% and MMI has increased to 13.06% from 12.98% on a MOM basis.

MNC Fund predominantly invests in companies where FII/FDI and MNC parent combined holding is above 50%.

Date of Inception: 15-Feb-10

OBJECTIVE: To optimise the participation in an actively managed well-diversified equity portfolio of fundamentally strong blue chip companies while using debt instruments and derivatives to lock-in capital appreciations. The use of derivatives will be for hedging purposes only and as approved by the IRDA.

STRATEGY: To dynamically manage the allocation between equities and fixed income instruments, while using derivatives when necessary and for hedging purposes only. The equity investment strategy will revolve around building and actively managing a well-diversified equity portfolio of value & growth driven fundamentally strong blue chip companies by following a research-focused investment approach. On the fixed income side, investments will be made in government securities, high rated corporate bonds and money market instruments.



Yield to Maturity	3.08%



Fund Update:

Exposure to MMI has remains constant to 100.00% on a MOM basis.

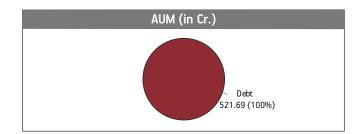
Platinum Premier fund continues to be predominantly invested in large cap stocks and highest rated fixed income instruments.

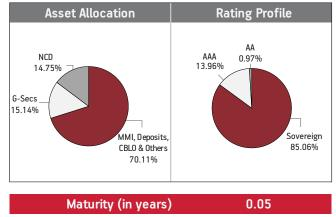
OBJECTIVE: To optimize the participation in an actively managed well-diversified equity portfolio of fundamentally strong blue chip companies while using debt instruments and derivatives to lock-in capital appreciations. The use of derivatives will be for hedgingpurposes only and as approved by the IRDA.

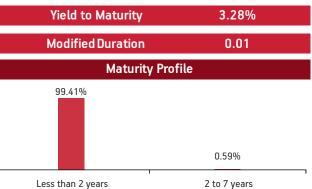
STRATEGY: To dynamically manage the allocation between equities and fixed income instruments, while using derivatives when necessary and for hedging purposes only. The equity investment strategy will revolve around building and actively managing awell-diversified equity portfolio of value & growth driven fundamentally strong blue-chipcompanies by following a research-focused investment approach. On the fixed income side, investments will be made in government securities, high rated corporate bonds and money market instruments.

NAV as on 30th October 2020: ₹19.1279

Asset held as on 30th October 2020: ₹521.69 Cr FUND MANAGER: Mr. Sameer Mistry (Head - Equity), Ms. Richa Sharma (Debt) Holding SECURITIES **Asset Allocation GOVERNMENT SECURITIES** 15.14% AA 0.97% 8.12% GOI 2020 (MD 10/12/2020) 13.39% NCD AAA 13.96% 14.75% 8.43% State Developement -Kerala 2020 (MD 10/11/2020) 0.96% 0% STRIPS GOI 2033(MD 10/11/2020) 0.79% G-Secs **CORPORATE DEBT** 14.75% 15.14% 8.78% Power Finance Corpn. Ltd. NCD (MD 15/11/2020) 4.80% , MMI, Deposits, 8.49% NHPC Ltd NCD (MD 26/11/2020) (SR S1) 2.50% CBLO & Others 70.11% 8.18% NTPC Ltd NCD (MD 31/12/2020)-Series 58 2.12% 6.95% Reliance Industries Ltd NCD (MD 14/12/2020) 1.92% Rural Electrification Corpn Ltd ZCB (MD 15/12/2020) 1.72% Maturity (in years) 7.63% PNB Housing Finance Ltd NCD (MD 15/12/2020) 0.96% **Yield to Maturity** 7.17%Reliance Industries Ltd NCD PPD Series-D 0.40% (MD 08/11/2022) **Modified Duration** 8.49% NTPC Ltd Bonus NCD Part Redemption MD 0.18% (25/03/2025) (Fv **Maturity Profile** 9.90 HDFC Ltd. NCD (MD 10/06/2021) 0.14% 99.41% MMI, Deposits, CBLO & Others 70.11%







Fund Update:

Exposure to G-secs has increased to 15.14% from 14.44%, NCD has decreased to 14.75% from 27.05% and MMI has increased to 70.11% from 58.50% on a MOM basis.

Platinum advantage fund continues to be predominantly invested in large cap stocks and highest rated fixed income instruments.

Date of Inception: 20-Sep-10

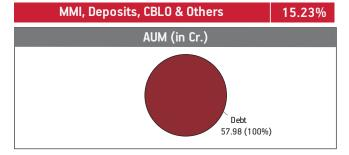
OBJECTIVE: To optimise the participation in an actively managed well-diversified equity portfolio of fundamentally strong blue chip companies while using debt instruments and derivatives to lock-in capital appreciations. The use of derivatives will be for hedging purposes only and as approved by the IRDA.

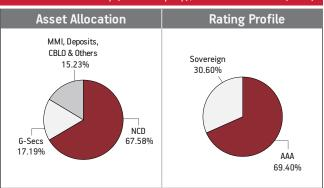
STRATEGY: To dynamically manage the allocation between equities and fixed income instruments, while using derivatives when necessary and for hedging purposes only. The equity investment strategy will revolve around building and actively managing a well-diversified equity portfolio of value & growth driven fundamentally strong blue-chip companies by following a research-focused investment approach. On the fixed income side, investments will be made in government securities, high rated corporate bonds and money market instruments.

NAV as on 30th October 2020: ₹21.6250

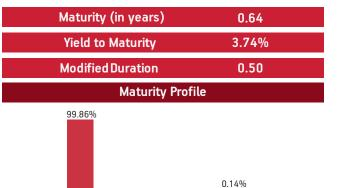
Asset held as on 30th October 2020: ₹57.98 Cr FUND MANAGER: Mr. Sameer Mistry (Head - Equity), Ms. Richa Sharma (Debt)

SECURITIES	Holding
GOVERNMENT SECURITIES	17.19%
0% STRIPS GOI 2033(MD 10/05/2021)	6.99%
7.80% GOI (MD 11/04/2021)	5.43%
8.79% GOI 2021 (MD 08/11/2021)	2.99%
8.66% State Developement -Andhra Pradesh 2021	
(MD 06/07/2021	1.78%
CORPORATE DEBT	67.58%
8.54% NHPC Ltd NCD (MD 26/11/2021) (SR S2)	9.02%
7.48% Benett Coleman & Co Ltd NCD (MD 26/04/2021)	8.77%
8.93% Power Grid Corporation Of India Ltd NCD	
(MD 20/10/2021	8.12%
8.44% REC Ltd. NCD (MD 04/12/2021)	8.10%
8.60% India Infradebt Ltd NCD (MD 08/01/2021) Series I	7.30%
9.36% Power Finance Corpn. Ltd. NCD (MD 01/08/2021)	6.27%
9.57% IRFC NCD (MD 31/05/2021)	5.34%
7.17% NHAI NCD MD (23/12/2021)	3.56%
8.39% NABARD NCD (MD 19/07/2021) Series 19D	3.55%
6.70% IRFC NCD (MD 24/11/2021)	3.54%
Other Corporate Debt	3.99%





Date of Inception: 22-Feb-11



Fund Update:

Less than 2 years

Exposure to G-secs has remain constant to 17.19% from 17.19% and MMI has slightly increased to 15.23% from 15.11% on a MOM basis.

2 to 7 years

Foresight single pay fund continues to be predominantly invested in large cap stocks and highest rated fixed income instruments.

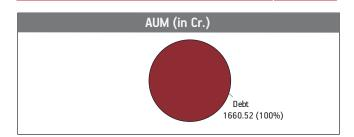
OBJECTIVE: To optimise the participation in an actively managed well-diversified equity portfolio of fundamentally strong blue chip companies while using debt instruments and derivatives to lock-in capital appreciations. The use of derivatives will be for hedging purposes only and as approved by the IRDA.

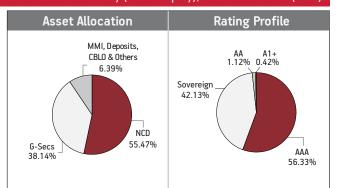
STRATEGY: To dynamically manage the allocation between equities and fixed income instruments, while using derivatives when necessary and for hedging purposes only. The equity investment strategy will revolve around building and actively managing a well-diversified equity portfolio of value & growth driven fundamentally strong blue-chip companies by following a research-focused investment approach. On the fixed income side, investments will be made in government securities, high rated corporate bonds and money market instruments.

NAV as on 30th October 2020: ₹ 18.9944

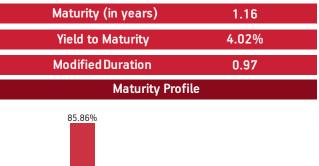
Asset held as on 30th October 2020: ₹1660.52 Cr FUND MANAGER: Mr. Sameer Mistry (Head - Equity), Ms. Richa Sharma (Debt)

SECURITIES	Holding
GOVERNMENT SECURITIES	38.14%
8.79% GOI 2021 (MD 08/11/2021)	8.28%
7.94% GOI Bond 24-05-2021	4.15%
7.80% GOI (MD 11/04/2021)	3.85%
8.12% GOI 2020 (MD 10/12/2020) 8.51% State Developement -Maharashtra 2026	3.33%
(MD 09/03/2026)	1.69%
8.20% GOI (MD 15/02/2022)	1.57%
6.17% GOI (MD 15/07/2021)	1.53%
8.66% State Developement -Andhra Pradesh 2021	
(MD 06/07/2021)	1.49%
6.65% Fertiliser GOI Bond 2023 (MD 29/01/2023)	0.82%
8.15% GOI 2022 (MD 11/06/2022)	0.77%
Other Government Securities	10.64%
CORPORATE DEBT	55.47%
UCRPORATE DEBT 9.57% IRFC NCD (MD 31/05/2021)	55.47% 5.34%
9.57% IRFC NCD (MD 31/05/2021)	5.34%
9.57% IRFC NCD (MD 31/05/2021) 8.33% NTPC Ltd NCD (MD 24/02/2021)-Series 59	5.34% 3.04%
9.57% IRFC NCD (MD 31/05/2021) 8.33% NTPC Ltd NCD (MD 24/02/2021)-Series 59 7.48% Benett Coleman & Co Ltd NCD (MD 26/04/2021)	5.34% 3.04% 2.76%
9.57% IRFC NCD (MD 31/05/2021) 8.33% NTPC Ltd NCD (MD 24/02/2021)-Series 59 7.48% Benett Coleman & Co Ltd NCD (MD 26/04/2021) 8.44% REC Ltd. NCD (MD 04/12/2021)	5.34% 3.04% 2.76%
9.57% IRFC NCD (MD 31/05/2021) 8.33% NTPC Ltd NCD (MD 24/02/2021)-Series 59 7.48% Benett Coleman & Co Ltd NCD (MD 26/04/2021) 8.44% REC Ltd. NCD (MD 04/12/2021) 8.55% Power Finance Corpn. Ltd. NCD (09/12/2021)	5.34% 3.04% 2.76% 2.55%
9.57% IRFC NCD (MD 31/05/2021) 8.33% NTPC Ltd NCD (MD 24/02/2021)-Series 59 7.48% Benett Coleman & Co Ltd NCD (MD 26/04/2021) 8.44% REC Ltd. NCD (MD 04/12/2021) 8.55% Power Finance Corpn. Ltd. NCD (09/12/2021) Series 124	5.34% 3.04% 2.76% 2.55% 2.46%
9.57% IRFC NCD (MD 31/05/2021) 8.33% NTPC Ltd NCD (MD 24/02/2021)-Series 59 7.48% Benett Coleman & Co Ltd NCD (MD 26/04/2021) 8.44% REC Ltd. NCD (MD 04/12/2021) 8.55% Power Finance Corpn. Ltd. NCD (09/12/2021) Series 124 8.54% NHPC Ltd NCD (MD 26/11/2021) (SR S2)	5.34% 3.04% 2.76% 2.55% 2.46% 2.21%
9.57% IRFC NCD (MD 31/05/2021) 8.33% NTPC Ltd NCD (MD 24/02/2021)-Series 59 7.48% Benett Coleman & Co Ltd NCD (MD 26/04/2021) 8.44% REC Ltd. NCD (MD 04/12/2021) 8.55% Power Finance Corpn. Ltd. NCD (09/12/2021) Series 124 8.54% NHPC Ltd NCD (MD 26/11/2021) (SR S2) 7.17% NHAI NCD MD (23/12/2021) 9.75% Larsen & Toubro Ltd NCD (MD 11/04/2022) Stepup Forrati	5.34% 3.04% 2.76% 2.55% 2.46% 2.21%
9.57% IRFC NCD (MD 31/05/2021) 8.33% NTPC Ltd NCD (MD 24/02/2021)-Series 59 7.48% Benett Coleman & Co Ltd NCD (MD 26/04/2021) 8.44% REC Ltd. NCD (MD 04/12/2021) 8.55% Power Finance Corpn. Ltd. NCD (09/12/2021) Series 124 8.54% NHPC Ltd NCD (MD 26/11/2021) (SR S2) 7.17% NHAI NCD MD (23/12/2021) 9.75% Larsen & Toubro Ltd NCD (MD 11/04/2022)	5.34% 3.04% 2.76% 2.55% 2.46% 2.21% 1.93%
9.57% IRFC NCD (MD 31/05/2021) 8.33% NTPC Ltd NCD (MD 24/02/2021)-Series 59 7.48% Benett Coleman & Co Ltd NCD (MD 26/04/2021) 8.44% REC Ltd. NCD (MD 04/12/2021) 8.55% Power Finance Corpn. Ltd. NCD (09/12/2021) Series 124 8.54% NHPC Ltd NCD (MD 26/11/2021) (SR S2) 7.17% NHAI NCD MD (23/12/2021) 9.75% Larsen & Toubro Ltd NCD (MD 11/04/2022) Stepup Forrati	5.34% 3.04% 2.76% 2.55% 2.46% 2.21% 1.93% 1.61%
9.57% IRFC NCD (MD 31/05/2021) 8.33% NTPC Ltd NCD (MD 24/02/2021)-Series 59 7.48% Benett Coleman & Co Ltd NCD (MD 26/04/2021) 8.44% REC Ltd. NCD (MD 04/12/2021) 8.55% Power Finance Corpn. Ltd. NCD (09/12/2021) Series 124 8.54% NHPC Ltd NCD (MD 26/11/2021) (SR S2) 7.17% NHAI NCD MD (23/12/2021) 9.75% Larsen & Toubro Ltd NCD (MD 11/04/2022) Stepup Forrati LIC Housing Finance Ltd. ZCB 0pt-1 (MD 25/03/2021)	5.34% 3.04% 2.76% 2.55% 2.46% 2.21% 1.93% 1.61% 1.58%





Date of Inception: 22-Feb-11





Fund Update:

Exposure to G-secs has increased to 38.14% from 37.78% and MMI has decreased to 6.39% from 8.57% on a MOM basis.

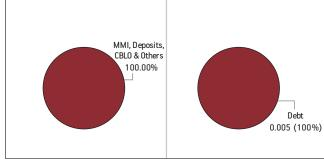
Foresight 5 pay fund continues to be predominantly invested in large cap stocks and highest rated fixed income instruments.

Date of Inception: 16-Dec-09

OBJECTIVE: To optimize the participation in an actively managed well-diversified equity portfolio of fundamentally strong blue chip companies which using debt instruments and derivatives to ensure capital protection after five years. The use of derivatives will be for hedging purposes only and as approved by the IRDA.

STRATEGY: To dynamically manage the allocation between equities and fixed income instruments, while using derivatives when necessary and for hedging purposes only. The equity investment strategy will revolve around building and actively managing a well-diversified equity portfolio of value & growth driven fundamentally strong blue-chip companies by following a research-focused investment approach. On the fixed income side, investments will be made in government securities, high rated corporate bonds and money market instruments.

NAV as on 30th October 2020: ₹21.8011 Asset held as on 30th October 2020: ₹0.005 Cr FUND MANAGER: Mr. Sameer Mistry (Head - Equity), Ms. Richa Sharma (Debt) SECURITIES Holding MMI, Deposits, CBL0 & Others 100.00% MMI, Deposits, CBL0 & Others



Fund Update:

Exposure to MMI has remains constant to 100.00% on a MOM basis. Titanium I fund continues to be predominantly invested in large cap stocks and highest rated fixed income instruments.

Date of Inception: 12-Mar-03

OBJECTIVE: The objective of this Investment Fund Option is to generate consistent returns through active management of fixed income portfolio and focus on creating long-term equity portfolio, which will enhance yield of composite portfolio with minimum risk.

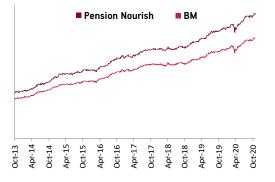
STRATEGY: To invest in fixed income securities with marginal exposure to equity up to 10% at low level of risk. This product is suitable for those who want to preserve their capital and earn steady return on investment through higher exposure to debt securities.

NAV as on 30th October 2020: ₹42.5001


BENCHMARK: BSE 100, Crisil Composite Bond Fund Index & Crisil Liquid Fund Index

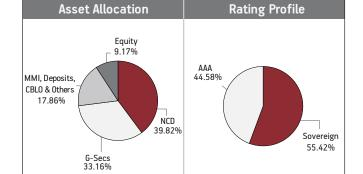
Asset held as on 30th October 2020: ₹8.44 Cr FUNI

FUND MANAGER: Mr. Bhaumik Bhatia (Equity), Ms. Richa Sharma (Debt)

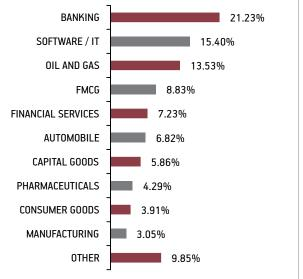


SECURITIES	Holding
GOVERNMENT SECURITIES	33.16%
6.19% GOI 2034 (MD 16/09/2034)	11.80%
8.28% GOI 2027 (MD 21/09/2027)	8.09%
7.50% GOI 2034 (10.08.2034) 8.30% GOI 2040 (MD 02/07/2040)	6.55% 2.80%
7.59% GOI 2026 (MD 11/01/2026)	2.54%
8.24% GOI 2033 (MD 10/11/2033)	1.38%
CORPORATE DEBT	39.82%
8.40% Nuclear Power Corp Of India Ltd (D)	9.47%
(MD 28/11/2028) Se	0.1.4.0/
8.55% HDFC Ltd NCD (MD 27/03/2029) 8.00% Reliance Jio Infocomm Limited NCD (MD 16/04/2023)	8.14% 6.33%
8.70% LIC Housing Finance NCD (MD 23/03/2029)	4.11%
10.70% IRFC NCD (MD 11/09/2023)	4.10%
7.68% Power Finance Corporation Ltd	2.58%
(MD 15/07/2030) SR 201	
9.15% Export Import Bank Of India NCD (MD 05/09/2022)	2.56%
7.44% Power Finance Corpn. Ltd. NCD (MD 11/06/2027)	2.52%
8.49% NTPC Ltd Bonus NCD Part Redemption MD (25/03/2025) (Fv	0.01%
. ,.	
EQUITY	9.17%
Reliance Industries Limited	1.08%
Infosys Limited	0.70%
HDFC Bank Limited	0.69% 0.49%
Housing Development Finance Corporation ICICI Bank Limited	0.49%
Tata Consultancy Services Limited	0.41%
Hindustan Unilever Limited	0.37%
Kotak Mahindra Bank Limited	0.31%
ITC Limited	0.25%
Bharti Airtel Limited	0.23%
Other Equity	4.16%
MMI, Deposits, CBL0 & Others	17.86%

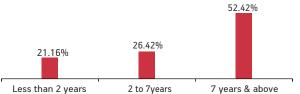












Fund Update:

Exposure to equities has slightly decreased to 9.17% from 9.51% and MMI has decreased to 17.86% from 29.91% on a MOM basis.

Pension nourish fund continues to be predominantly invested in highest rated fixed income instruments.

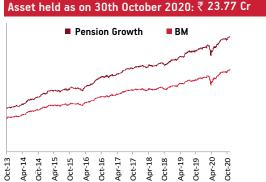
Date of Inception: 18-Mar-03

OBJECTIVE: This Investment Fund Option helps you grow your capital through enhanced returns over a medium to long term period through investments in equity and debt instruments, thereby providing a good balance between risk and return. This Investment Fund Option is suitable for those who want to earn a higher return on investment through balanced exposure to equity and debt securities.

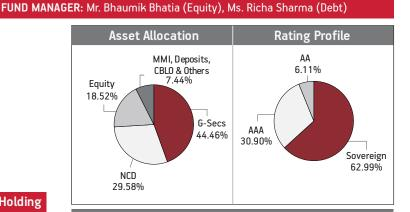
STRATEGY: To earn capital appreciation by maintaining diversified equity portfolio and seek to earn regular return on the fixed income portfolio by active management resulting in wealth creation for policyholders.

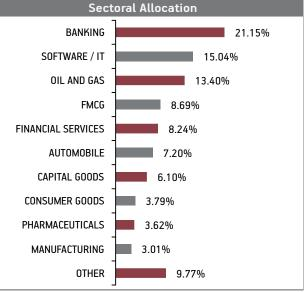
NAV as on 30th October 2020: ₹54.3430

BENCHMARK: BSE 100, Crisil Composite Bond Fund Index & Crisil Liquid Fund Index

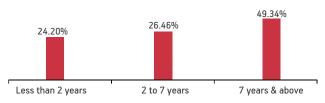


SECURITIES	Holding
GOVERNMENT SECURITIES	44.46%
6.19% GOI 2034 (MD 16/09/2034) 7.59% GOI 2029 (MD 20/03/2029) 6.17% GOI (MD 15/07/2021) 8.24% GOI 2033 (MD 10/11/2033) 8.28% GOI 2027 (MD 21/09/2027) 8.17% GOI 2044 (MD 01/12/2044) 8.83% GOI 2023 (MD 25/11/2023) 6.01% GOI 2028 (MD 25/03/2028)	13.63% 10.42% 8.57% 7.36% 1.28% 1.24% 1.08% 0.87%
CORPORATE DEBT	29.58%
 7.52% NHPC Ltd NCD SR-V2 STRRP A (MD 06/06/2023) 9.24% LIC Housing Finance Ltd NCD (MD 30/09/2024) 7.20% Power Finance Corpn. Ltd. NCD (MD 10/08/2035) 8.30% Rural Electrification Corpn. Ltd. NCD (MD 10/04/2025) 7.89% Can Fin Homes Ltd. NCD MD (18/05/2022) Series 6 9.37% Power Finance Corporation Ltd NCD (MD 19/08/2024) 9.60% Hindalco Industries Ltd. NCD (MD 02/08/2022) 8.51% NABARD NCD (MD 19/12/2033) Series LTIF 3C 8.70% Power Finance Corporation Ltd. NCD (MD 14/05/2025) 9.70% L & T Infra Debt Fund Ltd NCD (MD 10/06/2024) Option 	6.26% 4.74% 4.44% 2.79% 2.63% 2.37% 2.26% 1.48% 1.42% 1.20%
EQUITY	18.52%
Reliance Industries Limited HDFC Bank Limited Infosys Limited Housing Development Finance Corporation ICICI Bank Limited Tata Consultancy Services Limited Hindustan Unilever Limited Kotak Mahindra Bank Limited ITC Limited Bharti Airtel Limited Other Equity	2.16% 1.39% 1.38% 0.99% 0.97% 0.82% 0.72% 0.63% 0.49% 0.45% 8.53%
MMI, Deposits, CBL0 & Others	7.44%
AUM (in Cr.)	
Equity 4.40(19%)	





Maturity (in years)	7.35
Yield to Maturity	5.40%
Modified Duration	4.98
Maturity Profile	3



Fund Update:

Exposure to equities has decreased to 18.52% from 19.19% and MMI has decreased to 7.44% from 20.63% on a MOM basis.

Pension growth fund continues to be predominantly invested in highest rated fixed income instruments.

Debt 19.37 (81%)

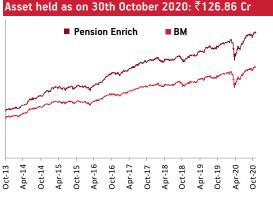
31

OBJECTIVE: This Investment Fund Option helps build your capital and generate better returns at moderate level of risk, over a medium or long-term period through a proper balance of investment in equity and debt.

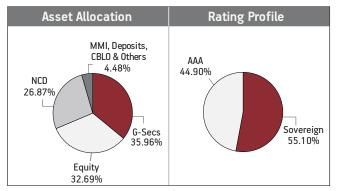
STRATEGY: To generate better return with moderate level of risk through active management of fixed income portfolio and focus on creating a long-term equity portfolio, which will enhance yield of the composite portfolio with low level of risk.

NAV as on 30th October 2020: ₹ 64.0417

BENCHMARK: BSE 100, Crisil Composite Bond Fund Index & Crisil Liquid Fund Index FUND MANAGER: Mr. Bhaumik Bhatia (Equity), Ms. Richa Sharma (Debt)

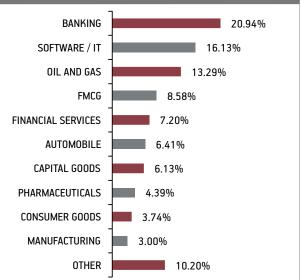


SECURITIES Holding 35.96% **GOVERNMENT SECURITIES** 8.28% GOI 2027 (MD 21/09/2027) 11.22% 6.19% GOI 2034 (MD 16/09/2034) 5.50% 7.59% GOI 2026 (MD 11/01/2026) 5.19% 4.68% 8.30% GOI 2042 (MD 31/12/2042) 6.17% GOI (MD 15/07/2021) 3.21% 9.95% Food Corporation Of India NCD (MD 07/03/2022) 2 5 3 % 8.60% GOI 2028 (MD 02/06/2028) 1.83% 9.15% GOI 2024 (MD 14/11/2024) 1.80% 26.87% CORPORATE DEBT 9.25% Power Grid Corporation Ltd NCD (MD 09/03/2027) 9.18% 8.12% Export Import Bank Of India NCD (MD 25/04/2031) SR-T02 4.26% 8.51% NABARD NCD (MD 19/12/2033) Series LTIF 3C 1.84% 9.37% Power Finance Corporation Ltd NCD (MD 19/08/2024) 1.78% 8.05% NTPC Ltd NCD (MD 05/05/2026)-Series 60 1.72% 10.70% IRFC NCD (MD 11/09/2023) 1.37% 9.02% Rural Electrification Corpn. Ltd. NCD (MD 19/11/2022) 1.03% 8.55% HDFC Ltd NCD (MD 27/03/2029) 0.90% 8.49% L & T Infra Debt Fund Ltd NCD (MD 28/01/2025) 0.87% 8.25% Indian Railway Fin Corp NCD (MD 28/02/2024) 0.87% Other Corporate Debt 3.05% 32.69% EQUITY **Reliance Industries Limited** 3.79% HDFC Bank Limited 2.44% 2.40% Infosys Limited Housing Development Finance Corporation 1.73% ICICI Bank Limited 1.69% Tata Consultancy Services Limited 1.45% Hindustan Unilever Limited 1.26% Kotak Mahindra Bank Limited 1.09% ITC Limited 0.84% Bharti Airtel Limited 0.80% 15.19% Other Equity MMI, Deposits, CBLO & Others 4.48% AUM (in Cr.) Equity 41.47 (33%) Debt



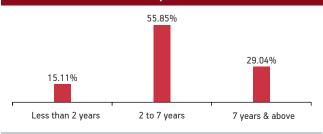
Date of Inception: 12-Mar-03

Sectoral Allocation



Maturity (in years)7.37Yield to Maturity5.58%

Modified Duration 4.97 Maturity Profile



Fund Update:

Exposure to equities has decreased to 32.69% from 33.26% and MMI has decreased to 4.48% from 9.63% on a MOM basis.

Pension enrich fund continues to be predominantly invested in large cap stocks and highest rated fixed income instruments.

85.39(67%)

32

Liquid Plus Fund	
Government Securities	11.24
6.10% State Developement -Karnataka 2021 (MD 11/12/2021)	4.52
8.79% GOI 2021 (MD 08/11/2021)	2.32
7.94% GOI Bond 24-05-2021	2.26
9.03% State Developement -Kerala 2021 (MD 07/12/2021)	1.24
8.60% State Developement -Maharashtra 2021 (MD 24/08/2021)	0.92
Corporate Debt	28.79
7.17% NHAI NCD MD (23/12/2021)	7.73
8.15% Rec Ltd NCD (MD 18/06/2021)	4.07
7.24% IRFC NCD (MD 08/11/2021)	2.73
6.99% HDFC Ltd NCD (MD 25/11/2021)	2.72
8.85% Power Grid Corpn. Of India Ltd. NCD (MD 19/10/2021)	2.30
8.50% NHPC Ltd NCD SR-T STRRP C (MD 14/07/2021)	2.27
9.30% Steel Authority Of India (MD 25/05/2021)	2.27
6.77% HDFC Ltd NCD (MD 28/06/2021)	2.02
8.18% NTPC Ltd NCD (MD 31/12/2020)-Series 58	1.77
8.80% Tata Capital Financial Services Ltd NCD MD 27/09/2021	0.92
MMI, Deposits, CBLO & Others	59.96
TREP - 02 Nov 2020	9.18
Bharat Heavy Electricals Ltd CP (MD 27/11/2020)	6.58
Reliance Industries Ltd CP (MD 02/03/2021)	6.48
NABARD CD (MD 10/06/2021)	6.44
ICICI Bank CD (MD 25/01/2021)	4.33
Kotak Mahindra Investments Ltd CP (MD 04/02/2021)	4.33
AU Small Finance Bank CD (MD 17/11/2020)	3.29
Pilani Investment & Industries Corp Ltd CP (MD 17/08/2021)	2.69
NABARD CD (MD 10/02/2021)	2.39
7.50% DCB Bank (MD 19/03/2021)	2.20
Power Finance Corpn. Ltd. CP (MD 30/07/2021)	2.14
Bank Of Baroda CD (MD 01/06/2021)	1.72
UTI- Liquid Fund-Cash Plan-Inst Growth Direct	1.32
Axis Liquid Fund -Direct Plan - Growth Option	1.32
Larsen & Toubro Ltd CP (MD 15/12/2020)	1.32
7.50% AU Small Finance Bank FD (MD 18/03/2021)	1.10
Axis Bank CD (MD 18/12/2020)	1.09
Cash & Cash Equivalent	2.03

Assure Fund

Government Securities	26.55
5.22% GOI (MD 15/06/2025)	16.08
6.18% GOI (MD 04/11/2024)	8.38
8.20% Oil Mkt Co GOI Bond 2024 (MD 15/09/2024)	1.05
9.23% State Developement -Gujrat 2022 (MD 30/03/2022)	0.64
9.14% State Developement -Andhra Pradesh 2022 (MD 25/04/2022	0.40
Corporate Debt	57.04
6.43% Godrej Industries Ltd. NCD MD (26/04/24) (Step Up)	6.51
7.33% LIC Housing Finance Ltd NCD (MD 12/02/2025)	5.47
8.50% NABARD NCD SR 19F (MD 31/01/2023)	5.21
6.40% NABARD NCD (MD 31/07/2023)	3.33
HDB Financial Services Limited Series 124 ZCB MD 29/10/2021	2.03
8.02% BPCL Ltd NCD (MD 11/03/2024)	1.93
8.85% Axis Bank NCD (MD 05/12/2024)	1.79
8.50% NHPC Ltd NCD SR-T STRRP E (MD 14/07/2023)	1.75
9.30% Steel Authority Of India (MD 25/05/2022)	1.72
7.35% HDFC Ltd NCD (MD 10/02/2025)	1.71
8.20% Power Finance Corporation Ltd NCD (MD 27/05/2022)	1.69
8.05% HDFC Ltd NCD (MD 20/06/2022)	1.69
8.60% ONGC Petro Additions Limited NCD	1.69
(MD 11/03/2022) 9.10% Fullerton India Credit Co.Ltd.NCD(15/12/2021) S-68 Opt-II	1.69
8.30% GAIL (India) Ltd. NCD 2015-Series-1(A) (MD 23/02/20)	1.68
7.10% Power Finance Corporation Ltd NCD (MD 08/08/2022)	1.67

7.89% Can Fin Homes Ltd. NCD MD (18/05/2022) Series 6	1.67
7.50% Tata Motors Ltd NCD (MD 22/06/2022)	1.66
7.24% Rural Electrification Corpn. Ltd. NCD	1.65
(MD 21/10/2021)	1.05
7.5438% Kotak Mahindra Prime Ltd. NCD	1.62
(MD 08/01/2021) 6.67% HDFC Life Insurance Co Ltd Call(29/07/25)	
MD (29/07/30)	1.47
8.25% Indian Railway Fin Corp NCD (MD 28/02/2024)	1.41
7.75% Sundaram Home Finance Ltd NCD Series 315	
13/02/2023	1.02
7.63% PNB Housing Finance Ltd NCD (MD 15/12/2020)	0.97
HDFC Ltd. ZCB (MD 10/05/2021)Series P-010	0.94
10.90% AU Small Finance Bank Limited NCD	
(MD 30/05/2025)	0.75
9.60% Hindalco Industries Ltd. NCD (MD 02/08/2022)	0.69
9.95% State Bank Of India NCD (MD 16/03/2026) Call	0.66
16/03/202	
9.00% LIC Housing Finance Ltd NCD (MD 23/11/2020)	0.64
9.70% Power Finance Corpn. Ltd. NCD (MD 09/06/2021)	0.33
8.00% Britannia Bonus NCD (MD 28/08/2022)	0.003
8.00% Britannia Bonus NCD (MD 28/08/2022) MMI, Deposits, CBLO & Others	0.003
MMI, Deposits, CBLO & Others	16.41
MMI, Deposits, CBLO & Others TREP - 02 Nov 2020	16.41 5.26
MMI, Deposits, CBLO & Others TREP - 02 Nov 2020 Pilani Investment & Industries Corp Ltd CP	16.41
MMI, Deposits, CBLO & Others TREP - 02 Nov 2020	16.41 5.26
MMI, Deposits, CBLO & Others TREP - 02 Nov 2020 Pilani Investment & Industries Corp Ltd CP (MD 17/08/2021)	16.41 5.26 3.01
MMI, Deposits, CBLO & Others TREP - 02 Nov 2020 Pilani Investment & Industries Corp Ltd CP (MD 17/08/2021) 7.50% AU Small Finance Bank FD (MD 18/03/2021)	16.41 5.26 3.01 2.41
MMI, Deposits, CBLO & Others TREP - 02 Nov 2020 Pilani Investment & Industries Corp Ltd CP (MD 17/08/2021) 7.50% AU Small Finance Bank FD (MD 18/03/2021) Kotak Mahindra Prime Ltd CP (MD 26/03/2021)	16.41 5.26 3.01 2.41 1.56 0.80
MMI, Deposits, CBLO & Others TREP - 02 Nov 2020 Pilani Investment & Industries Corp Ltd CP (MD 17/08/2021) 7.50% AU Small Finance Bank FD (MD 18/03/2021) Kotak Mahindra Prime Ltd CP (MD 26/03/2021) 7.50% DCB Bank (MD 19/03/2021)	16.41 5.26 3.01 2.41 1.56
MMI, Deposits, CBLO & Others TREP - 02 Nov 2020 Pilani Investment & Industries Corp Ltd CP (MD 17/08/2021) 7.50% AU Small Finance Bank FD (MD 18/03/2021) Kotak Mahindra Prime Ltd CP (MD 26/03/2021) 7.50% DCB Bank (MD 19/03/2021) Pilani Investment & Industries Corp Ltd CP	16.41 5.26 3.01 2.41 1.56 0.80
MMI, Deposits, CBLO & Others TREP - 02 Nov 2020 Pilani Investment & Industries Corp Ltd CP (MD 17/08/2021) 7.50% AU Small Finance Bank FD (MD 18/03/2021) Kotak Mahindra Prime Ltd CP (MD 26/03/2021) 7.50% DCB Bank (MD 19/03/2021) Pilani Investment & Industries Corp Ltd CP (MD 31/08/2021) Cash & Cash Equivalent	16.41 5.26 3.01 2.41 1.56 0.80 0.60
MMI, Deposits, CBLO & Others TREP - 02 Nov 2020 Pilani Investment & Industries Corp Ltd CP (MD 17/08/2021) 7.50% AU Small Finance Bank FD (MD 18/03/2021) Kotak Mahindra Prime Ltd CP (MD 26/03/2021) 7.50% DCB Bank (MD 19/03/2021) Pilani Investment & Industries Corp Ltd CP (MD 31/08/2021)	16.41 5.26 3.01 2.41 1.56 0.80 0.60 2.76
MMI, Deposits, CBLO & Others TREP - 02 Nov 2020 Pilani Investment & Industries Corp Ltd CP (MD 17/08/2021) 7.50% AU Small Finance Bank FD (MD 18/03/2021) Kotak Mahindra Prime Ltd CP (MD 26/03/2021) 7.50% DCB Bank (MD 19/03/2021) Pilani Investment & Industries Corp Ltd CP (MD 31/08/2021) Cash & Cash Equivalent	16.41 5.26 3.01 2.41 1.56 0.80 0.60
MMI, Deposits, CBLO & Others TREP - 02 Nov 2020 Pilani Investment & Industries Corp Ltd CP (MD 17/08/2021) 7.50% AU Small Finance Bank FD (MD 18/03/2021) Kotak Mahindra Prime Ltd CP (MD 26/03/2021) 7.50% DCB Bank (MD 19/03/2021) Pilani Investment & Industries Corp Ltd CP (MD 31/08/2021) Cash & Cash Equivalent Income Advantage Fund	16.41 5.26 3.01 2.41 1.56 0.80 0.60 2.76
MMI, Deposits, CBLO & Others TREP - 02 Nov 2020 Pilani Investment & Industries Corp Ltd CP (MD 17/08/2021) 7.50% AU Small Finance Bank FD (MD 18/03/2021) Kotak Mahindra Prime Ltd CP (MD 26/03/2021) 7.50% DEB Bank (MD 19/03/2021) Pilani Investment & Industries Corp Ltd CP (MD 31/08/2021) Cash & Cash Equivalent Income Advantage Fund Government Securities	16.41 5.26 3.01 2.41 1.56 0.80 0.60 2.76 39.55
MMI, Deposits, CBLO & Others TREP - 02 Nov 2020 Pilani Investment & Industries Corp Ltd CP (MD 17/08/2021) 7.50% AU Small Finance Bank FD (MD 18/03/2021) Kotak Mahindra Prime Ltd CP (MD 26/03/2021) 7.50% DCB Bank (MD 19/03/2021) Pilani Investment & Industries Corp Ltd CP (MD 31/08/2021) Cash & Cash Equivalent Government Securities 5.22% GOI (MD 15/06/2025)	16.41 5.26 3.01 2.41 1.56 0.80 0.60 2.76 39.55 11.61

(MD 09/05/2028) 7.27% GOI (MD 08/04/2026)

(MD 19/12/2028)

6.18% GOI (MD 04/11/2024)

6.80% GOI 2060 (MD 15/12/2060)

7.32% GOI 2024 (MD 28/01/2024)

8.18% State Developement Loan-Tamilnadu 2028

3.56

3.49

3.36

3.28

1.01

0.26

7.32% GUI 2024 (MD 28/01/2024)	U.26
8.28% GOI 2027 (MD 21/09/2027)	0.22
8.19% Karnataka SDL (23/01/2029)	0.20
7.63% GOI 2059 (MD 17/06/2059)	0.13
Corporate Debt	52.18
2% Tata Steel Ltd NCD (MD 23/04/2022)	4.25
9.05 HDFC Ltd. NCD Series U-001 (MD 16/10/2028)	3.77
8.30% NTPC Ltd NCD (MD 15/01/2029) Series 67	3.64
7.75% Power Finance Corpn. Ltd. NCD (MD 11/06/2030)	3.52
7.65% Axis Bank NCD (MD 30/01/2027)	3.48
7.14% NHAI NCD MD (10/09/2040)	3.31
6.80% SBI 15 Year Basel 3 Tier 2 [Call 21/8/30]	
(21/08/2035)	2.94
HDFC Ltd. ZCB (MD 10/05/2021)Series P-010	2.84
10.90% AU Small Finance Bank Limited NCD	2.26
(MD 30/05/2025)	2.20
8.83% ONGC Petro Additions Limited NCD	2.17
(MD 10/03/2025)	
8.05% NTPC Ltd NCD (MD 05/05/2026)-Series 60	2.11
9.25% Reliance Jio Infocomm Limited NCD	1.74
(MD 16/06/2024)	
HDB Financial Services Limited Series 124 ZCB	1.63
MD 29/10/2021	1 5 7
9.05% Reliance Industries Ltd NCD (MD 17/10/2028)	1.57
7.93% Power Finance Corpn. Ltd. NCD (MD 31/12/2029)	1.56
8.51% NABARD NCD (MD 19/12/2033) Series LTIF 3C	1.35
7.50% Tata Motors Ltd NCD (MD 22/06/2022)	1.33
7.34% Power Finance Corpn. Ltd. NCD (MD 29/09/2035)	0.96
8.12% Export Import Bank Of India NCD (MD 25/04/2031)	0.73
SR-T02	0.72
8.40% IRFC NCD (MD 08/01/2029)	0.72
8.55% LIC Housing Finance Ltd. NCD (MD 14/08/2025) 8.44% HDFC Ltd. NCD MD (01/06/2026)Put 01/12/2017	0.72
	0.71
SR P - 15 8.29% MTNL NCD (MD 28/11/2024) Series IV-D 2014	0.71
8.50% NABARD NCD SR 19F (MD 31/01/2023)	0.71
9.75% U.P.Power Corp Series D (MD 20/10/22)	0.70
3.7 J% U.F.FUWEI CUIP Series D (MD 20/10/22)	0.09

Figures in percentage (%)

Aditya Birla Fashion & Retail Ltd ZCB S-6 (MD 11/11/2022)	0.67
9.75% U.P.Power Corp Series C (MD 20/10/21)	0.66
8.20% Power Finance Corpn. Ltd. NCD (MD 10/03/2025)	0.42
9.37% Power Finance Corporation Ltd NCD (MD 19/08/2024)	0.29
8.85% Axis Bank NCD (MD 05/12/2024)	0.29
9.25% LIC Housing Finance Ltd NCD (MD 12/11/2022)	0.28
8.25% Rural Electrification Co.Ltd GOI Serviced	0.15
(MD 26/03/2030)	0.10
(MD 26/03/2030) MMI, Deposits, CBLO & Others	8.26
MMI, Deposits, CBLO & Others	8.26
MMI, Deposits, CBLO & Others TREP - 02 Nov 2020 Pilani Investment & Industries Corp Ltd CP	8.26
MMI, Deposits, CBLO & Others TREP - 02 Nov 2020 Pilani Investment & Industries Corp Ltd CP (MD 31/08/2021) Pilani Investment & Industries Corp Ltd CP	8.26 3.20 1.21
MMI, Deposits, CBLO & Others TREP - 02 Nov 2020 Pilani Investment & Industries Corp Ltd CP (MD 31/08/2021) Pilani Investment & Industries Corp Ltd CP (MD 17/08/2021)	8.26 3.20 1.21 0.85

Income Advantage Guaranteed

Government Securities	36.76
7.40% GOI 2035 (MD 09/09/2035)	7.69
7.27% GOI (MD 08/04/2026)	7.59
7.59% GOI 2029 (MD 20/03/2029)	7.31
7.57% GOI (MD 17/06/2033)	3.88
7.59% GOI 2026 (MD 11/01/2026) 8.13% GOI 2045 (MD 22/06/2045)	3.83 2.46
8.60% GOI 2028 (MD 02/06/2028)	1.62
8.18% State Developement Loan-Tamilnadu 2028	
(MD 19/12/2028)	1.56
8.30% GOI 2040 (MD 02/07/2040)	0.82
Corporate Debt	53.98
7.50% Tata Motors Ltd NCD (MD 22/06/2022)	6.51
8.51% NABARD NCD (MD 19/12/2033) Series LTIF 3C 10.90% AU Small Finance Bank Limited NCD	4.90
(MD 30/05/2025)	4.09
8.29% MTNL NCD (MD 28/11/2024) Series IV-D 2014	3.85
7.14% NHAI NCD MD (10/09/2040)	3.59
8.14% Nuclear Power Corpn Of India Ltd	3.07
(MD 25/03/2026) SR-X 6.67% HDFC Life Insurance Co Ltd Call(29/07/25)	
MD(29/07/30)	2.84
2% Tata Steel Ltd NCD (MD 23/04/2022)	2.44
8.72% Kotak Mahindra Bank Ltd NCD (MD 14/01/2022)	2.20
7.68% Power Finance Corporation Ltd (MD 15/07/2030) SR 201	2.13
Aditya Birla Fashion & Retail Ltd ZCB S-6	2.02
(MD 11/11/2022) 8.50% NHPC Ltd NCD SR-T STRRP L (MD 14/07/2030)	2.00
6.80% SBI 15 Year Basel 3 Tier 2 [Call 21/8/30]	
(21/08/2035)	1.77
9.25% Power Grid Corporation Ltd NCD (MD 09/03/2027)	1.63
8.20% Power Finance Corpn. Ltd. NCD (MD 10/03/2025)	1.54
8.14% Nuclear Power Corpn Of India Ltd (MD 25/03/2027) SR-XX	1.16
9.25% Reliance Jio Infocomm Limited NCD (MD 16/06/2024)	0.79
8.85% Axis Bank NCD (MD 05/12/2024)	0.78
8.49% L & T Infra Debt Fund Ltd NCD (MD 28/01/2025)	0.77
8.84% Power Finance Corporation Ltd NCD	0.76
(MD 04/03/2023)	
7.34% Power Finance Corpn. Ltd. NCD (MD 29/09/2035) 9.475% Aditya Birla Finance Ltd NCD G-8	0.75
(MD 18/03/2022)	0.74
9.36% Power Finance Corpn. Ltd. NCD (MD 01/08/2021)	0.73
9.23% LIC Housing Finance Ltd NCD (MD 13/12/2022)	0.53
10.10% Power Grid Corporation NCD (12/06/2022)	0.47
10.70% IRFC NCD (MD 11/09/2023)	0.40
7.93% Power Grid Corporation NCD (MD 20/05/2028) [L] 8.70% Power Grid Corporation NCD (MD 15/07/2023) [B]	0.38
7.60% Axis Bank Ltd NCD (MD 20/10/2023)	0.37
9.48% REC Ltd. NCD (MD 10/08/2021)	0.36
MMI, Deposits, CBL0 & Others	9.26
7.50% AU Small Finance Bank FD (MD 18/03/2021)	3.49
Pilani Investment & Industries Corp Ltd CP	1.97
(MD 17/08/2021) TREP - 02 Nov 2020	1.19
TREP - 02 Nov 2020 Cash & Cash Equivalent	2.60
Protector Fund	

Government Securities	53.09
5.22% GOI (MD 15/06/2025)	10.80
7.88% GOI 2030 (MD 19/03/2030)	10.62
7.59% GOI 2029 (MD 20/03/2029)	5.93
6.19% GOI 2034 (MD 16/09/2034)	5.03
6.45% GOI 2029 (MD 07/10/2029)	4.17
7.50% GOI 2034 (10.08.2034) 9.23% GOI 2043 (MD 23/12/2043)	3.31
7.57% GOI (MD 17/06/2033)	2.99
8.30% GOI 2042 (MD 31/12/2042)	1.60
8.60% GOI 2028 (MD 02/06/2028)	1.56
7.63% GOI 2059 (MD 17/06/2059) 8.32% GOI (MD 02/08/2032)	1.22
9.95% Food Corporation Of India NCD (MD 07/03/2022)	1.01
8.13% GOI 2045 (MD 22/06/2045)	0.32
Corporate Debt	30.27
7.49% NHAI NCD MD (01/08/2029)	7.20
2% Tata Steel Ltd NCD (MD 23/04/2022)	4.71
9.55% Hindalco Industries Ltd. NCD (MD 25/04/2022)	2.86
8.51% India Infradebt Ltd NCD (MD 10/05/2021) SR I	1.93
9.25% Power Grid Corporation Ltd NCD (MD 09/03/2027)	1.57
8.85% Axis Bank NCD (MD 05/12/2024)	1.51
8.45% HDFC Ltd. NCD MD (18/05/2026) (Series P - 012)	1.49
8.88% Export Import Bank Of India NCD (MD 18/10/2022) 8.042% Bajaj Finance Limited NCD (Option I)	1.45
(MD 10/05/2021)	1.38
7.60% Axis Bank Ltd NCD (MD 20/10/2023)	1.30
8.05% NTPC Ltd NCD (MD 05/05/2026)-Series 60	0.88
7.20% Power Finance Corpn. Ltd. NCD (MD 10/08/2035)	0.71
9.25% Power Grid Corporation NCD (MD 26/12/2021)	0.71
9.25% LIC Housing Finance Ltd NCD (MD 12/11/2022) 8.85% Power Grid Corpn. Of India Ltd. NCD	0.59
(MD 19/10/2022)	0.58
8.72% Kotak Mahindra Bank Ltd NCD (MD 14/01/2022)	0.56
8.30% Rural Electrification Corpn. Ltd. NCD	0.30
(MD 10/04/2025)	
8.02% BPCL Ltd NCD (MD 11/03/2024) 8.40% Power Grid Corporation NCD (MD 27/05/2030) [L]	0.29
Equity HDFC Bank Limited	9.09
HDFC Bank Limited Reliance Industries Limited	9.09 1.04 0.91
HDFC Bank Limited Reliance Industries Limited Infosys Limited	1.04 0.91 0.76
HDFC Bank Limited Reliance Industries Limited Infosys Limited Housing Development Finance Corporation	1.04 0.91 0.76 0.55
HDFC Bank Limited Reliance Industries Limited Infosys Limited Housing Development Finance Corporation ICICI Bank Limited	1.04 0.91 0.76 0.55 0.50
HDFC Bank Limited Reliance Industries Limited Infosys Limited Housing Development Finance Corporation	1.04 0.91 0.76 0.55
HDFC Bank Limited Reliance Industries Limited Infosys Limited Housing Development Finance Corporation ICICI Bank Limited Tata Consultancy Services Limited	1.04 0.91 0.76 0.55 0.50 0.47
HDFC Bank Limited Reliance Industries Limited Infosys Limited Housing Development Finance Corporation ICICI Bank Limited Tata Consultancy Services Limited Hindustan Unilever Limited Kotak Mahindra Bank Limited Bharti Airtel Limited	1.04 0.91 0.76 0.55 0.50 0.47 0.36 0.30 0.29
HDFC Bank Limited Reliance Industries Limited Infosys Limited Housing Development Finance Corporation ICICI Bank Limited Tata Consultancy Services Limited Hindustan Unilever Limited Kotak Mahindra Bank Limited Bharti Airtel Limited ITC Limited	1.04 0.91 0.76 0.55 0.50 0.47 0.36 0.30 0.29 0.25
HDFC Bank Limited Reliance Industries Limited Infosys Limited Housing Development Finance Corporation ICICI Bank Limited Tata Consultancy Services Limited Hindustan Unilever Limited Kotak Mahindra Bank Limited Bharti Airtel Limited ITC Limited Larsen & Toubro Limited,	1.04 0.91 0.76 0.55 0.50 0.47 0.36 0.30 0.29 0.25 0.20
HDFC Bank Limited Reliance Industries Limited Infosys Limited Housing Development Finance Corporation ICICI Bank Limited Tata Consultancy Services Limited Hindustan Unilever Limited Kotak Mahindra Bank Limited Bharti Airtel Limited ITC Limited	1.04 0.91 0.76 0.55 0.50 0.47 0.36 0.30 0.29 0.25
HDFC Bank Limited Reliance Industries Limited Infosys Limited Housing Development Finance Corporation ICICI Bank Limited Tata Consultancy Services Limited Hindustan Unilever Limited Kotak Mahindra Bank Limited Bharti Airtel Limited ITC Limited Larsen & Toubro Limited, Asian Paints Limited	1.04 0.91 0.76 0.55 0.50 0.47 0.36 0.30 0.29 0.25 0.20 0.19
HDFC Bank Limited Reliance Industries Limited Infosys Limited Housing Development Finance Corporation IICII Bank Limited Tata Consultancy Services Limited Hindustan Unilever Limited Bharti Airtel Limited Bharti Airtel Limited ITC Limited Larsen & Toubro Limited, Asia Paints Limited Maruti Suzuki India Limited Axis Bank Limited Tata Power Company Limited	1.04 0.91 0.76 0.55 0.50 0.47 0.36 0.30 0.29 0.25 0.20 0.19 0.17 0.17
HDFC Bank Limited Reliance Industries Limited Infosys Limited Housing Development Finance Corporation ICICI Bank Limited Tata Consultancy Services Limited Hindustan Unilever Limited Bharti Airtel Limited ITC Limited Larsen & Toubro Limited, Asian Paints Limited Maruti Suzuki India Limited Axis Bank Limited Tata Power Company Limited Nestle India Limited	1.04 0.91 0.76 0.55 0.50 0.47 0.36 0.29 0.29 0.29 0.20 0.20 0.19 0.17 0.17 0.13 0.13
HDFC Bank Limited Reliance Industries Limited Infosys Limited Housing Development Finance Corporation ICICI Bank Limited Tata Consultancy Services Limited Hindustan Unilever Limited Kotak Mahindra Bank Limited Bharti Airtel Limited ITC Limited Larsen & Toubro Limited, Asian Paints Limited Maruti Suzuki India Limited Axis Bank Limited Tata Power Company Limited Nestle India Limited Bajaj Finance Limited	1.04 0.91 0.76 0.55 0.50 0.47 0.36 0.30 0.29 0.25 0.20 0.19 0.17 0.17 0.13 0.13
HDFC Bank Limited Reliance Industries Limited Infosys Limited Housing Development Finance Corporation ICICI Bank Limited Tata Consultancy Services Limited Hindustan Unilever Limited Bharti Airtel Limited ITC Limited Larsen & Toubro Limited, Asian Paints Limited Maruti Suzuki India Limited Axis Bank Limited Tata Power Company Limited Nestle India Limited	1.04 0.91 0.76 0.55 0.50 0.47 0.36 0.29 0.29 0.29 0.20 0.20 0.19 0.17 0.17 0.13 0.13
HDFC Bank Limited Reliance Industries Limited Infosys Limited Housing Development Finance Corporation ICICI Bank Limited Tata Consultancy Services Limited Hindustan Unilever Limited Kotak Mahindra Bank Limited Bharti Airtel Limited ITC Limited Larsen & Toubro Limited, Asian Paints Limited Maruti Suzuki India Limited Axis Bank Limited Tata Power Company Limited Nestle India Limited Bajaj Finance Limited HCL Technologies Limited	1.04 0.91 0.76 0.55 0.50 0.47 0.36 0.29 0.25 0.20 0.19 0.17 0.17 0.13 0.13 0.13
HDFC Bank Limited Reliance Industries Limited Infosys Limited Housing Development Finance Corporation IICIC Bank Limited Tata Consultancy Services Limited Hindustan Unilever Limited Kotak Mahindra Bank Limited Bharti Airtel Limited ITC Limited Larsen & Toubro Limited, Asian Paints Limited Maruti Suzuki India Limited Axis Bank Limited Tata Power Company Limited Nestle India Limited Bajaj Finance Limited Sun Pharmaceuticals Industries Limited Cipla Limited FV 2 Dr Reddy Laboratories	1.04 0.91 0.76 0.55 0.50 0.47 0.36 0.29 0.25 0.20 0.19 0.17 0.17 0.13 0.13 0.13 0.13 0.13 0.12 0.12
HDFC Bank Limited Reliance Industries Limited Infosys Limited Housing Development Finance Corporation ICICI Bank Limited Tata Consultancy Services Limited Hindustan Unilever Limited Kotak Mahindra Bank Limited Bharti Airtel Limited ITC Limited Larsen & Toubro Limited, Asian Paints Limited Maruti Suzuki India Limited Asias Bank Limited Tata Power Company Limited Nestle India Limited Bajaj Finance Limited Bujaj Finance Limited Sun Pharmaceuticals Industries Limited Cipla Limited FV 2 Dr Reddy Laboratories Crompton Greaves Consumer Electricals Limited	1.04 0.91 0.76 0.55 0.50 0.47 0.36 0.29 0.25 0.20 0.19 0.17 0.17 0.17 0.13 0.13 0.13 0.12 0.12 0.12 0.11 0.11
HDFC Bank Limited Reliance Industries Limited Infosys Limited Infosys Limited Housing Development Finance Corporation ICICI Bank Limited Tata Consultancy Services Limited Hindustan Unilever Limited Kotak Mahindra Bank Limited Bharti Airtel Limited ITC Limited Larsen & Toubro Limited, Asian Paints Limited Maruti Suzuki India Limited Maruti Suzuki India Limited Nestle India Limited Bajaj Finance Limited HCL Technologies Limited Sun Pharmaceuticals Industries Limited Cipla Limited FV 2 Dr Reddy Laboratories Crompton Greaves Consumer Electricals Limited Mahindra And Mahindra Limited	1.04 0.91 0.76 0.55 0.50 0.47 0.36 0.29 0.29 0.29 0.20 0.19 0.17 0.17 0.17 0.13 0.13 0.13 0.12 0.12 0.12 0.11 0.11
HDFC Bank Limited Reliance Industries Limited Infosys Limited Housing Development Finance Corporation ICICI Bank Limited Tata Consultancy Services Limited Hindustan Unilever Limited Kotak Mahindra Bank Limited Bharti Airtel Limited ITC Limited Larsen & Toubro Limited, Asian Paints Limited Maruti Suzuki India Limited Asias Bank Limited Tata Power Company Limited Nestle India Limited Bajaj Finance Limited Bujaj Finance Limited Sun Pharmaceuticals Industries Limited Cipla Limited FV 2 Dr Reddy Laboratories Crompton Greaves Consumer Electricals Limited	1.04 0.91 0.76 0.55 0.50 0.47 0.36 0.29 0.25 0.20 0.19 0.17 0.17 0.17 0.13 0.13 0.13 0.12 0.12 0.12 0.11 0.11
HDFC Bank Limited Reliance Industries Limited Infosys Limited Housing Development Finance Corporation ICICI Bank Limited Tata Consultancy Services Limited Hindustan Unilever Limited Kotak Mahindra Bank Limited Bharti Airtel Limited ITC Limited Larsen & Toubro Limited, Asian Paints Limited Maruti Suzuki India Limited Axis Bank Limited Tata Power Company Limited Nestle India Limited Bajaj Finance Limited Bajaj Finance Limited Sun Pharmaceuticals Industries Limited Cipla Limited PV 2 Dr Reddy Laboratories Crompton Greaves Consumer Electricals Limited Wahindra And Mahindra Limited	1.04 0.91 0.76 0.55 0.50 0.47 0.36 0.29 0.25 0.20 0.19 0.17 0.17 0.17 0.13 0.13 0.13 0.12 0.12 0.12 0.12 0.11 0.11
HDFC Bank Limited Reliance Industries Limited Infosys Limited Housing Development Finance Corporation IICICI Bank Limited Tata Consultancy Services Limited Hindustan Unilever Limited Kotak Mahindra Bank Limited Bharti Airtel Limited ITC Limited Larsen & Toubro Limited, Asian Paints Limited Maruti Suzuki India Limited Axis Bank Limited Tata Power Company Limited Nestle India Limited HCL Technologies Limited Sun Pharmaceuticals Industries Limited Cipla Limited FV 2 Dr Reddy Laboratories Crompton Greaves Consumer Electricals Limited Mahindra And Mahindra Limited IICICI Lombard General Insurance Company Limited State Bank Of India GMM Pfaudler Limited	1.04 0.91 0.76 0.55 0.50 0.47 0.36 0.29 0.25 0.20 0.19 0.17 0.17 0.13 0.13 0.13 0.13 0.13 0.12 0.12 0.12 0.12 0.11 0.11 0.11 0.10 0.09
HDFC Bank Limited Reliance Industries Limited Infosys Limited Housing Development Finance Corporation IICICI Bank Limited Tata Consultancy Services Limited Hindustan Unilever Limited Kotak Mahindra Bank Limited Bharti Airtel Limited ITC Limited Larsen & Toubro Limited, Asian Paints Limited Maruti Suzuki India Limited Maruti Suzuki India Limited Bajaj Finance Limited HCL Technologies Limited Sun Pharmaceuticals Industries Limited Cipla Limited FV 2 Dr Reddy Laboratories Crompton Greaves Consumer Electricals Limited Mahindra And Mahindra Limited IUTtratech Cement Limited GIL Lombard General Insurance Company Limited State Bank Of India GMM Pfaudler Limited Power Grid Corporation Of India Limited	1.04 0.91 0.76 0.55 0.50 0.47 0.36 0.29 0.29 0.29 0.29 0.20 0.19 0.17 0.17 0.17 0.13 0.13 0.13 0.13 0.12 0.12 0.12 0.11 0.11 0.11 0.11 0.11
HDFC Bank Limited Reliance Industries Limited Infosys Limited Infosys Limited Housing Development Finance Corporation ICICI Bank Limited Tata Consultancy Services Limited Hindustan Unilever Limited Kotak Mahindra Bank Limited Bharti Airtel Limited ITC Limited Larsen & Toubro Limited, Asian Paints Limited Maruti Suzuki India Limited Maruti Suzuki India Limited Bajaj Finance Limited HCL Technologies Limited Sun Pharmaceuticals Industries Limited Cipta Limited FV 2 Dr Reddy Laboratories Crompton Greaves Consumer Electricals Limited Mahindra And Mahindra Limited ICIC Lombard General Insurance Company Limited State Bank Of India GMM Pfaudler Limited Power Grid Corporation Of India Limited Bhart Petroleum Corporation Limited	1.04 0.91 0.76 0.55 0.50 0.47 0.36 0.29 0.25 0.20 0.19 0.17 0.17 0.17 0.13 0.13 0.13 0.12 0.12 0.12 0.12 0.12 0.11 0.11 0.11
HDFC Bank Limited Reliance Industries Limited Infosys Limited Housing Development Finance Corporation IICICI Bank Limited Tata Consultancy Services Limited Hindustan Unilever Limited Kotak Mahindra Bank Limited Bharti Airtel Limited ITC Limited Larsen & Toubro Limited, Asian Paints Limited Maruti Suzuki India Limited Maruti Suzuki India Limited Bajaj Finance Limited HCL Technologies Limited Sun Pharmaceuticals Industries Limited Cipla Limited FV 2 Dr Reddy Laboratories Crompton Greaves Consumer Electricals Limited Mahindra And Mahindra Limited IUTtratech Cement Limited GIL Lombard General Insurance Company Limited State Bank Of India GMM Pfaudler Limited Power Grid Corporation Of India Limited	1.04 0.91 0.76 0.55 0.50 0.47 0.36 0.29 0.29 0.29 0.29 0.20 0.19 0.17 0.17 0.17 0.13 0.13 0.13 0.13 0.12 0.12 0.12 0.11 0.11 0.11 0.11 0.11
HDFC Bank Limited Reliance Industries Limited Infosys Limited Infosys Limited Housing Development Finance Corporation IICICI Bank Limited Tata Consultancy Services Limited Hindustan Unilever Limited Kotak Mahindra Bank Limited Bharti Airtel Limited ITC Limited Larsen & Toubro Limited, Asian Paints Limited Maruti Suzuki India Limited Nasta Power Company Limited Nestle India Limited HCL Technologies Limited Sun Pharmaceuticals Industries Limited Cipla Limited FV 2 Dr Reddy Laboratories Crompton Greaves Consumer Electricals Limited Mahindra And Mahindra Limited ICICI Lombard General Insurance Company Limited State Bank Of India GMM Pfaudler Limited Prower Grid Corporation Of India Limited Britannia Industries Limited Hero Motocorp Limited Hero Motocorp Limited Biocon Limited Biocon Limited	1.04 0.91 0.76 0.55 0.50 0.47 0.36 0.29 0.25 0.20 0.19 0.17 0.17 0.13 0.13 0.13 0.13 0.13 0.13 0.12 0.12 0.12 0.12 0.11 0.11 0.11 0.11
HDFC Bank Limited Reliance Industries Limited Infosys Limited Infosys Limited Housing Development Finance Corporation IICICI Bank Limited Tata Consultancy Services Limited Hindustan Unilever Limited Kotak Mahindra Bank Limited Bharti Airtel Limited ITC Limited Larsen & Toubro Limited, Asian Paints Limited Maruti Suzuki India Limited Nastle India Limited Bajaj Finance Limited HCL Technologies Limited Sun Pharmaceuticals Industries Limited Ultratech Cement Limited Ultratech Cement Limited ICIC Lombard General Insurance Company Limited State Bank Of India GMM Pfaudler Limited Prevolution Of India Limited Bharat Petroleum Corporation Limited Brinona Limited Hero Motocorp Limited Hero Motocorp Limited	1.04 0.91 0.76 0.55 0.50 0.47 0.36 0.29 0.29 0.29 0.29 0.20 0.19 0.17 0.17 0.17 0.13 0.13 0.13 0.13 0.13 0.12 0.12 0.12 0.12 0.11 0.11 0.11 0.11
HDFC Bank Limited Reliance Industries Limited Infosys Limited Housing Development Finance Corporation IICIC Bank Limited Tata Consultancy Services Limited Hindustan Unilever Limited Bharti Airtel Limited Bharti Airtel Limited ITC Limited Larsen & Toubro Limited, Asia Paints Limited Maruti Suzuki India Limited Axis Bank Limited Bajaj Finance Limited Nestle India Limited Sun Pharmaceuticals Industries Limited Ultratech Cement Limited Ultratech Cement Limited ICICI Lombard General Insurance Company Limited Ultratech Cement Limited ICICI Lombard General Insurance Company Limited Bahart Petroleum Corporation Limited Hahart Petroleum Corporation Limited Hahart Petroleum Corporation Limited Hindustan Petroleum Corporation Limited Hindustan Petroleum Corporation Limited Eicher Motors Limited	1.04 0.91 0.76 0.55 0.50 0.47 0.36 0.29 0.25 0.20 0.19 0.17 0.17 0.13 0.13 0.13 0.13 0.13 0.12 0.12 0.12 0.12 0.12 0.12 0.11 0.11
HDFC Bank Limited Reliance Industries Limited Infosys Limited Infosys Limited Housing Development Finance Corporation IICIC Bank Limited Tata Consultancy Services Limited Hindustan Unilever Limited Kotak Mahindra Bank Limited Bharti Airtel Limited ITC Limited Larsen & Toubro Limited, Asian Paints Limited Maruti Suzuki India Limited Axis Bank Limited Tata Power Company Limited Nestle India Limited Sun Pharmaceuticals Industries Limited Gipla Limited FV 2 Dr Reddy Laboratories Crompton Greaves Consumer Electricals Limited Ultratech Cement Limited IICI Combard General Insurance Company Limited State Bank 0f India GMM Pfaudler Limited Hero Motocorp Limited Hero Motors Limited Bharat Petroleum Corporation Limited FV10 Eicher Motors Limited Dixon Technologies (India) Ltd	1.04 0.91 0.76 0.55 0.50 0.47 0.36 0.29 0.25 0.20 0.19 0.17 0.17 0.17 0.13 0.13 0.13 0.13 0.13 0.13 0.13 0.13
HDFC Bank Limited Reliance Industries Limited Infosys Limited Housing Development Finance Corporation IICIC Bank Limited Tata Consultancy Services Limited Hindustan Unilever Limited Bharti Airtel Limited Bharti Airtel Limited ITC Limited Larsen & Toubro Limited, Asia Paints Limited Maruti Suzuki India Limited Axis Bank Limited Bajaj Finance Limited Nestle India Limited Sun Pharmaceuticals Industries Limited Cipla Limited FV 2 Dr Reddy Laboratories Crompton Greaves Consumer Electricals Limited Ultratech Cement Limited ICICI Lombard General Insurance Company Limited Bahart Petroleum Corporation Limited Bharta Pheroleum Corporation Limited Hahart Petroleum Corporation Limited Hindustan Petroleum Corporation Limited Hindustan Petroleum Corporation Limited FV 10 Eicher Motors Limited	1.04 0.91 0.76 0.55 0.50 0.47 0.36 0.29 0.25 0.20 0.19 0.17 0.17 0.13 0.13 0.13 0.13 0.13 0.12 0.12 0.12 0.12 0.12 0.12 0.11 0.11
HDFC Bank Limited Reliance Industries Limited Infosys Limited Infosys Limited Housing Development Finance Corporation IICICI Bank Limited Tata Consultancy Services Limited Hindustan Unilever Limited Kotak Mahindra Bank Limited Bharti Airtel Limited ITC Limited Larsen & Toubro Limited, Asian Paints Limited Maruti Suzuki India Limited Axis Bank Limited Tata Power Company Limited Nestle India Limited HCL Technologies Limited Sun Pharmaceuticals Industries Limited Uttratech Cement Limited IICIC Limited Uttratech Cement Limited IICIC Lombard General Insurance Company Limited State Bank 0f India GMM Pfaudler Limited Power Grid Corporation 0f India Limited Bharat Petroleum Corporation Limited Biocon Limited Hero Motocorp Limited Dixon Technologies (India) Ltd Petronet LNG Limited	1.04 0.91 0.76 0.55 0.50 0.47 0.36 0.29 0.29 0.29 0.29 0.29 0.29 0.19 0.17 0.17 0.13 0.13 0.13 0.13 0.13 0.13 0.13 0.13
HDFC Bank Limited Reliance Industries Limited Infosys Limited Infosys Limited Housing Development Finance Corporation ICICI Bank Limited Tata Consultancy Services Limited Hindustan Unilever Limited Bharti Airtel Limited ITC Limited ITC Limited Larsen & Toubro Limited, Axia Paints Limited Axis Bank Limited Tata Power Company Limited Nestle India Limited Bajaj Finance Limited Sun Pharmaceuticals Industries Limited Ultratech Cement Limited ICICI Lombard General Insurance Company Limited Ultratech Cement Limited ICICI Lombard General Insurance Company Limited Bharta Petroleum Corporation Limited Bharta Petroleum Corporation Limited Birtannia Industries Limited Birtannia Industri	1.04 0.91 0.76 0.55 0.50 0.47 0.36 0.29 0.25 0.20 0.19 0.17 0.17 0.13 0.13 0.13 0.13 0.13 0.13 0.13 0.13
HDFC Bank Limited Reliance Industries Limited Infosys Limited Infosys Limited Housing Development Finance Corporation IICICI Bank Limited Tata Consultancy Services Limited Hindustan Unilever Limited Kotak Mahindra Bank Limited Bharti Airtel Limited ITC Limited Larsen & Toubro Limited, Asian Paints Limited Maruti Suzuki India Limited Tata Power Company Limited Nestle India Limited HCL Technologies Limited Kotay Laboratories Crompton Greaves Consumer Electricals Limited Ultratech Cement Limited ICICI Lombard General Insurance Company Limited State Bank Of India GMM Pfaudler Limited Fower Grid Corporation Of India Limited Bharta Pertoleum Corporation Limited Britannia Industries Limited Hero Motocorp Limited Hero Motocorp Limited Nators Limited Biocon Limited Bioc	1.04 0.91 0.76 0.55 0.50 0.47 0.36 0.29 0.29 0.29 0.29 0.20 0.19 0.17 0.17 0.17 0.13 0.13 0.13 0.13 0.13 0.13 0.13 0.12 0.12 0.12 0.12 0.11 0.11 0.11 0.11

Dabur India Limited	0.05
The Phoenix Mills Limited.	0.05
Indraprastha Gas Limited	0.05
EPL Limited	0.05
Marico Limited	0.05
Godrej Consumer Products Limited	0.05
Bharat Electronics Limited	0.04
Container Corporation Of India Limited	0.04
Bajaj Electricals Limited	0.03
GE Power India Limited	0.03
MMI, Deposits, CBL0 & Others	7.55
TREP - 02 Nov 2020	5.84
Cash & Cash Equivalent	1.72

Builder Fund

Builder Fulld	
Government Securities	46.74
5.22% GOI (MD 15/06/2025)	7.30
6.19% GOI 2034 (MD 16/09/2034)	7.26
8.28% GOI 2027 (MD 21/09/2027)	6.74
6.97% GOI 2026 (MD 06/09/2026)	5.46
7.88% GOI 2030 (MD 19/03/2030)	4.10
6.45% GOI 2029 (MD 07/10/2029)	3.76
8.24% GOI (MD 15/02/2027)	3.29
8.32% GOI (MD 02/08/2032)	3.23
7.50% GOI 2034 (10.08.2034)	3.02
8.30% GOI 2040 (MD 02/07/2040)	1.50
8.08% GOI (MD 02/08/2022)	0.97
7.80% GOI (MD 11/04/2021)	0.10
Corporate Debt	20 50
Corporate Debt	30.58
7.10% NABARD GOI Fully Serviced NCD (MD 08/02/2030)	5.76
9.25% Power Grid Corporation Ltd NCD (MD 09/03/2027)	3.39
9.475% Aditya Birla Finance Ltd NCD G-8	3.10
(MD 18/03/2022) 8.12% Export Import Bank Of India NCD (MD 25/04/2031)	
SR-T02	2.05
8.85% Axis Bank NCD (MD 05/12/2024)	2.04
8.29% MTNL NCD (MD 28/11/2024) Series IV-D 2014	2.01
8.50% NHPC Ltd NCD SR-T Strrp D (MD 14/07/2022)	1.94
8.042% Bajaj Finance Limited NCD (Option I)	1.86
(MD 10/05/2021)	1.00
8.45% HDFC Ltd. NCD MD (18/05/2026) (Series P - 012)	1.62
9.39% Power Finance Corporation Ltd NCD	1.09
(MD 27/08/2029) 7.79% REC Limited NCD 2030 (MD 21/05/2030)	0.96
8.30% Rural Electrification Corpn. Ltd. NCD	
(MD 10/04/2025)	0.81
8.02% BPCL Ltd NCD (MD 11/03/2024)	0.80
8.72% Kotak Mahindra Bank Ltd NCD (MD 14/01/2022)	0.76
9.39% Power Finance Corporation Ltd NCD	0.62
(MD 27/08/2024)	
7.17% NHAI NCD MD (23/12/2021)	0.56
9.05% Reliance Industries Ltd NCD (MD 17/10/2028)	0.43
8.49% L & T Infra Debt Fund Ltd NCD (MD 28/01/2025) 8.85% Power Grid Corpn. Of India Ltd. NCD	0.40
(MD 19/10/2022)	0.39
· · ·	10.2/
Equity	18.24
HDFC Bank Limited	2.05
Reliance Industries Limited	1.82
Infosys Limited Housing Development Finance Corporation	1.53 1.04
ICICI Bank Limited	1.04
Tata Consultancy Services Limited	0.92
Hindustan Unilever Limited	0.32
Kotak Mahindra Bank Limited	0.61
Bharti Airtel Limited	0.58
ITC Limited	0.51
Larsen & Toubro Limited,	0.41
Asian Paints Limited	0.38
Axis Bank Limited	0.36
Maruti Suzuki India Limited	0.34
Bajaj Finance Limited	0.26
Nestle India Limited	0.26
Tata Power Company Limited	0.26
HCL Technologies Limited	0.24
Sun Pharmaceuticals Industries Limited	0.24
Cipla Limited FV 2	0.23
Crompton Greaves Consumer Electricals Limited	0.23
Illtratech Cement Limited	0.22

Figures in percentage (%)

Mahindra And Mahindra Limited	
	0.22
Dr Reddy Laboratories	0.22
Dixon Technologies (India) Ltd ICICI Lombard General Insurance Company Limited	0.21
State Bank Of India	0.21
Power Grid Corporation Of India Limited	0.19
Bharat Petroleum Corporation Limited	0.18
Britannia Industries Limited	0.18
Hero Motocorp Limited	0.16
GMM Pfaudler Limited	0.16
Biocon Limited	0.16
Hindustan Petroleum Corporation Limited FV 10 Eicher Motors Limited	0.15
Petronet LNG Limited	0.13
Kalpataru Power Transmission Limited	0.13
Siemens Limited	0.12
SBI Life Insurance Company Limited	0.12
Dabur India Limited	0.11
Shree Cement Limited	0.11
Bajaj Finserv Limited	0.10
The Phoenix Mills Limited. Marico Limited	0.10
EPL Limited	0.10
Indraprastha Gas Limited	0.10
Godrej Consumer Products Limited	0.10
Bharat Electronics Limited	0.09
Container Corporation Of India Limited	0.09
Bajaj Electricals Limited	0.07
GE Power India Limited	0.07
HG Infra Engineering Ltd	0.01
MMI, Deposits, CBLO & Others	4.44
TREP - 02 Nov 2020	1.72
7.50% AU Small Finance Bank FD (MD 18/03/2021)	0.91
Cash & Cash Equivalent	1.81
Balancer Fund	
	20 (0
Government Securities	30.49
8.33% GOI 2026 (MD 09/07/2026) 9.23% GOI 2043 (MD 23/12/2043)	6.73 5.77
8.60% GOI 2028 (MD 02/06/2028)	5.18
	J.10
7.95% GOI 2032 (28.08.2032)	3.05
7.95% GOI 2032 (28.08.2032) 8.32% GOI (MD 02/08/2032)	3.05 2.08
7.95% GOI 2032 (28.08.2032) 8.32% GOI (MD 02/08/2032) 8.15% GOI 2022 (MD 11/06/2022)	3.05 2.08 1.58
7.95% GOI 2032 (28.08.2032) 8.32% GOI (MD 02/08/2032) 8.15% GOI 2022 (MD 11/06/2022) 8.79% GOI 2021 (MD 08/11/2021)	3.05 2.08 1.58 1.57
7.95% GOI 2032 (28.08.2032) 8.32% GOI (MD 02/08/2032) 8.15% GOI 2022 (MD 11/06/2022) 8.79% GOI 2021 (MD 08/11/2021) 7% Fertilizer Co SPL GOI 2022 (MD 10/12/2022)	3.05 2.08 1.58 1.57 1.56
7.95% 601 2032 (28.08.2032) 8.32% 601 (MD 02/08/2032) 8.15% 601 2022 (MD 11/06/2022) 8.79% 601 2021 (MD 08/11/2021) 7% Fertilizer Co SPL 601 2022 (MD 10/12/2022) 8.08% 601 (MD 02/08/2022)	3.05 2.08 1.58 1.57 1.56 1.27
7.95% GOI 2032 (28.08.2032) 8.32% GOI (MD 02/08/2032) 8.15% GOI 2022 (MD 11/06/2022) 8.79% GOI 2021 (MD 08/11/2021) 7% Fertilizer Co SPL GOI 2022 (MD 10/12/2022)	3.05 2.08 1.58 1.57 1.56
7.95% G0I 2032 (28.08.2032) 8.32% G0I (MD 02/08/2032) 8.15% G0I 2022 (MD 11/06/2022) 8.79% G0I 2021 (MD 08/11/2021) 7% Fertilizer Co SPL G0I 2022 (MD 10/12/2022) 8.08% G0I (MD 02/08/2022) 8.28% G0I (MD 15/02/2032) 8.33% G0I 2023 (MD 25/11/2023)	3.05 2.08 1.58 1.57 1.56 1.27 0.86 0.83
7.95% 601 2032 (28.08.2032) 8.32% 601 (MD 02/08/2032) 8.15% 601 2022 (MD 11/06/2022) 8.79% 601 2021 (MD 08/11/2021) 7% Fertilizer Co SPL 601 2022 (MD 10/12/2022) 8.08% 601 (MD 02/08/2022) 8.28% 601 (MD 15/02/2032) 8.83% 601 2023 (MD 25/11/2023) Corporate Debt	3.05 2.08 1.58 1.57 1.56 1.27 0.86 0.83 41.33
7.95% 601 2032 (28.08.2032) 8.32% 601 (MD 02/08/2032) 8.15% 601 2022 (MD 11/06/2022) 8.79% 601 2021 (MD 08/11/2021) 7% Fertilizer Co SPL 601 2022 (MD 10/12/2022) 8.08% 601 (MD 02/08/2022) 8.28% 601 (MD 15/02/2032) 8.83% 601 2023 (MD 25/11/2023)	3.05 2.08 1.58 1.57 1.56 1.27 0.86 0.83
7.95% 601 2032 (28.08.2032) 8.32% 601 (MD 02/08/2032) 8.15% 601 2022 (MD 11/06/2022) 8.79% 601 2021 (MD 08/11/2021) 7% Fertilizer Co SPL 601 2022 (MD 10/12/2022) 8.08% 601 (MD 02/08/2022) 8.28% 601 (MD 15/02/2032) 8.83% 601 2023 (MD 25/11/2023) Corporate Debt 7.14% NHAI NCD MD (10/09/2040)	3.05 2.08 1.58 1.57 1.56 1.27 0.86 0.83 41.33 9.18
7.95% 601 2032 (28.08.2032) 8.32% 601 (MD 02/08/2032) 8.15% 601 2022 (MD 11/06/2022) 8.79% 601 2021 (MD 08/11/2021) 7% Fertilizer Co SPL 601 2022 (MD 10/12/2022) 8.08% 601 (MD 02/08/2022) 8.28% 601 (MD 15/02/2032) 8.33% 601 2023 (MD 25/11/2023) Corporate Debt 7.14% NHAI NCD MD (10/09/2040) 9.00 HDFC Ltd. NCD (MD 29/11/2028) Series U-005 7.34% Power Finance Corpn. Ltd. NCD (MD 29/09/2035) 9.05% Reliance Industries Ltd NCD (MD 17/10/2028)	3.05 2.08 1.58 1.57 1.56 1.27 0.86 0.83 41.33 9.18 8.37 6.37 3.49
7.95% 601 2032 (28.08.2032) 8.32% 601 (MD 02/08/2032) 8.15% 601 2022 (MD 11/06/2022) 8.79% 601 2021 (MD 08/11/2021) 7% Fertilizer Co SPL 601 2022 (MD 10/12/2022) 8.08% 601 (MD 02/08/2022) 8.28% 601 (MD 02/08/2022) 8.83% 601 2023 (MD 25/11/2023) Corporate Debt 7.14% NHAI NCD MD (10/09/2040) 9.00 HDFC Ltd. NCD (MD 29/10/2035) 7.34% Power Finance Corpn. Ltd. NCD (MD 29/09/2035) 9.05% Reliance Industries Ltd NCD (MD 17/10/2028) 8.70% LIC Housing Finance NCD (MD 23/03/2029)	3.05 2.08 1.58 1.57 1.56 1.27 0.86 0.83 41.33 9.18 8.37 6.37 3.49 3.44
7.95% 601 2032 (28.08.2032) 8.32% 601 (MD 02/08/2032) 8.15% 601 2022 (MD 11/06/2022) 8.79% 601 2022 (MD 02/02) 8.08% 601 (MD 02/08/2022) 8.08% 601 (MD 02/08/2022) 8.28% 601 (MD 15/02/2032) 8.83% 601 2023 (MD 25/11/2023) Corporate Debt 7.14% NHAI NCD MD (10/09/2040) 9.00 HDFC Ltd. NCD (MD 29/11/2028) Series U-005 7.34% Power Finance Corpn. Ltd. NCD (MD 129/09/2035) 9.05% Reliance Industries Ltd NCD (MD 17/10/2028) 8.70% LIC Housing Finance NCD (MD 23/03/2029) 8.25% Indian Railway Fin Corp NCD (MD 28/02/2024)	3.05 2.08 1.58 1.57 1.56 1.27 0.86 0.83 41.33 9.18 8.37 6.37 3.49 3.44 3.28
7.95% 601 2032 (28.08.2032) 8.32% 601 (MD 02/08/2032) 8.15% 601 2022 (MD 11/06/2022) 8.79% 601 2021 (MD 08/11/2021) 7% Fertilizer Co SPL 601 2022 (MD 10/12/2022) 8.08% 601 (MD 02/08/2022) 8.28% 601 (MD 02/08/2022) 8.83% 601 2023 (MD 25/11/2023) Corporate Debt 7.14% NHAI NCD MD (10/09/2040) 9.00 HDFC Ltd. NCD (MD 29/10/2035) 7.34% Power Finance Corpn. Ltd. NCD (MD 29/09/2035) 9.05% Reliance Industries Ltd NCD (MD 17/10/2028) 8.70% LIC Housing Finance NCD (MD 23/03/2029)	3.05 2.08 1.58 1.57 1.56 1.27 0.86 0.83 41.33 9.18 8.37 6.37 3.49 3.44
7.95% 601 2032 (28.08.2032) 8.32% 601 (MD 02/08/2032) 8.15% 601 2022 (MD 11/06/2022) 8.79% 601 2021 (MD 08/11/2021) 7% Fertilizer Co SPL 601 2022 (MD 10/12/2022) 8.08% 601 (MD 02/08/2022) 8.28% 601 (MD 15/02/2032) 8.83% 601 2023 (MD 25/11/2023) Corporate Debt 7.14% NHAI NCD MD (10/09/2040) 9.00 HDFC Ltd. NCD (MD 29/11/2028) Series U-005 7.34% Power Finance Corpn. Ltd. NCD (MD 29/09/2035) 9.05% Reliance Industries Ltd NCD (MD 17/10/2028) 8.70% LIC Housing Finance NCD (MD 23/03/2029) 8.25% Indian Railway Fin Corp NCD (MD 28/02/2024) 7.79% Rec Limited NCD 2030 (MD 21/05/2030)	3.05 2.08 1.58 1.57 1.56 1.27 0.86 0.83 41.33 9.18 8.37 6.37 3.49 3.44 3.28 3.26
7.95% 601 2032 (28.08.2032) 8.32% 601 (MD 02/08/2032) 8.15% 601 2022 (MD 11/06/2022) 8.79% 601 2021 (MD 08/11/2021) 7% Fertilizer Co SPL 601 2022 (MD 10/12/2022) 8.08% 601 (MD 02/08/2022) 8.28% 601 (MD 02/08/2022) 8.33% 601 2023 (MD 25/11/2023) Corporate Debt 7.14% NHAI NCD MD (10/09/2040) 9.00 HDFC Ltd. NCD (MD 29/11/2028) Series U-005 7.34% Power Finance Corpn. Ltd. NCD (MD 29/09/2035) 9.05% Reliance Industries Ltd NCD (MD 17/10/2028) 8.25% Indian Railway Fin Corp NCD (MD 28/02/2024) 7.79% Rec Limited NCD 2030 (MD 21/05/2030) 9.47% Power Grid Corporation Ltd NCD (MD 31/03/2022) 9.35% Power Grid Corporation NCD (MD 29/08/2021)	3.05 2.08 1.58 1.57 1.56 1.27 0.86 0.83 41.33 9.18 8.37 6.37 3.49 3.44 3.28 3.26 2.38 1.55
7.95% 601 2032 (28.08.2032) 8.32% 601 (MD 02/08/2032) 8.15% 601 2022 (MD 11/06/2022) 8.79% 601 2021 (MD 08/11/2021) 7% Fertilizer Co SPL 601 2022 (MD 10/12/2022) 8.08% 601 (MD 02/08/2022) 8.28% 601 (MD 15/02/2032) 8.83% 601 2023 (MD 25/11/2023) Corporate Debt 7.14% NHAI NCD MD (10/09/2040) 9.00 HDFC Ltd. NCD (MD 29/11/2028) Series U-005 7.34% Power Finance Corpn. Ltd. NCD (MD 29/09/2035) 9.05% Reliance Industries Ltd NCD (MD 17/10/2028) 8.70% LIC Housing Finance NCD (MD 23/03/2029) 8.25% Indian Railway Fin Corp NCD (MD 28/02/2024) 7.79% Rec Limited NCD 2030 (MD 21/05/2030) 9.47% Power Grid Corporation Ltd NCD (MD 31/03/2022) 9.35% Power Grid Corporation NCD (MD 29/08/2021) Equity	3.05 2.08 1.58 1.57 1.56 1.27 0.86 0.83 41.33 9.18 8.37 6.37 3.44 3.28 3.26 2.38 1.55 22.59
7.95% 601 2032 (28.08.2032) 8.32% 601 (MD 02/08/2032) 8.15% 601 2022 (MD 11/06/2022) 8.79% 601 2021 (MD 08/11/2021) 7% Fertilizer Co SPL 601 2022 (MD 10/12/2022) 8.08% 601 (MD 02/08/2022) 8.28% 601 (MD 02/08/2022) 8.33% 601 2023 (MD 25/11/2023) Corporate Debt 7.14% NHAI NCD MD (10/09/2040) 9.00 HDFC Ltd. NCD (MD 29/11/2028) Series U-005 7.34% Power Finance Corpn. Ltd. NCD (MD 29/09/2035) 9.05% Reliance Industries Ltd NCD (MD 17/10/2028) 8.25% Indian Railway Fin Corp NCD (MD 28/02/2024) 7.79% Rec Limited NCD 2030 (MD 21/05/2030) 9.47% Power Grid Corporation Ltd NCD (MD 31/03/2022) 9.35% Power Grid Corporation NCD (MD 29/08/2021)	3.05 2.08 1.58 1.57 1.56 1.27 0.86 0.83 41.33 9.18 8.37 6.37 3.49 3.44 3.28 3.26 2.38 1.55
7.95% G0I 2032 (28.08.2032) 8.32% G0I (MD 02/08/2032) 8.15% G0I 2022 (MD 11/06/2022) 8.79% G0I 2021 (MD 08/11/2021) 7% Fertilizer Co SPL G0I 2022 (MD 10/12/2022) 8.08% G0I (MD 02/08/2022) 8.28% G0I (MD 15/02/2032) 8.33% G0I 2023 (MD 25/11/2023) Corporate Debt 7.14% NHAI NCD MD (10/09/2040) 9.00 HDFC Ltd. NCD (MD 29/11/2028) Series U-005 7.34% Power Finance Corpn. Ltd. NCD (MD 29/09/2035) 9.05% Reliance Industries Ltd NCD (MD 23/03/2029) 8.25% Indian Railway Fin Corp NCD (MD 23/03/2029) 8.25% Indian Railway Fin Corp NCD (MD 23/03/2029) 9.47% Power Grid Corporation Ltd NCD (MD 31/03/2022) 9.35% Power Grid Corporation NCD (MD 29/08/2021) Equity HDFC Bank Limited	3.05 2.08 1.58 1.57 1.56 1.27 0.86 0.83 41.33 9.18 8.37 6.37 3.49 3.44 3.28 3.26 2.38 1.55 22.59 2.62
7.95% G0I 2032 (28.08.2032) 8.32% G0I (MD 02/08/2032) 8.15% G0I 2022 (MD 11/06/2022) 8.79% G0I 2021 (MD 08/11/2021) 7% Fertilizer Co SPL G0I 2022 (MD 10/12/2022) 8.08% G0I (MD 02/08/2022) 8.28% G0I (MD 15/02/2032) 8.33% G0I 2023 (MD 25/11/2023) Corporate Debt 7.14% NHAI NCD MD (10/09/2040) 9.00 HDFC Ltd. NCD (MD 29/11/2028) Series U-005 7.34% Power Finance Corpn. Ltd. NCD (MD 29/09/2035) 9.05% Reliance Industries Ltd NCD (MD 23/03/2029) 8.25% Indian Railway Fin Corp NCD (MD 23/03/2029) 8.25% Indian Railway Fin Corp NCD (MD 23/03/2029) 9.47% Power Grid Corporation Ltd NCD (MD 31/03/2022) 9.35% Power Grid Corporation NCD (MD 29/08/2021) Equity HDFC Bank Limited Reliance Industries Limited	3.05 2.08 1.58 1.57 1.56 1.27 0.86 0.83 41.33 9.18 8.37 6.37 3.49 3.44 3.28 3.26 2.38 1.55 22.59 2.62 2.27
7.95% GOI 2032 (28.08.2032) 8.32% GOI (MD 02/08/2032) 8.15% GOI 2022 (MD 11/06/2022) 8.79% GOI 2021 (MD 08/11/2021) 7% Fertilizer Co SPL GOI 2022 (MD 10/12/2022) 8.08% GOI (MD 02/08/2022) 8.28% GOI (MD 15/02/2032) 8.33% GOI 2023 (MD 25/11/2023) Corporate Debt 7.14% NHAI NCD MD (10/09/2040) 9.00 HDFC Ltd. NCD (MD 29/11/2028) Series U-005 7.34% Power Finance Corpn. Ltd. NCD (MD 29/09/2035) 9.05% Reliance Industries Ltd NCD (MD 29/09/2035) 9.05% Reliance Industries Ltd NCD (MD 23/03/2029) 8.25% Indian Railway Fin Corp NCD (MD 28/02/2024) 7.79% Rec Limited NCD 2030 (MD 21/05/2030) 9.47% Power Grid Corporation Ltd NCD (MD 31/03/2022) 9.35% Power Grid Corporation NCD (MD 29/08/2021) Equity HDFC Bank Limited Reliance Industries Limited Infosys Limited	3.05 2.08 1.58 1.57 1.56 1.27 0.86 0.83 9.18 8.37 6.37 6.37 3.49 3.44 3.28 3.26 2.38 1.55 22.59 2.62 2.27 1.77
7.95% G0I 2032 (28.08.2032) 8.32% G0I (MD 02/08/2032) 8.15% G0I 2022 (MD 11/06/2022) 8.79% G0I 2022 (MD 11/02/2021) 7% Fertilizer Co SPL G0I 2022 (MD 10/12/2022) 8.08% G0I (MD 02/08/2022) 8.28% G0I (MD 15/02/2032) 8.38% G0I 2023 (MD 25/11/2023) Corporate Debt 7.14% NHAI NCD MD (10/09/2040) 9.00 HDFC Ltd. NCD (MD 29/11/2028) Series U-005 7.34% Power Finance Corpn. Ltd. NCD (MD 29/09/2035) 9.05% Reliance Industries Ltd NCD (MD 17/10/2028) 8.70% LLC Housing Finance NCD (MD 23/03/2029) 8.25% Indian Railway Fin Corp NCD (MD 28/02/2024) 7.79% Rec Limited NCD 2030 (MD 21/05/2030) 9.47% Power Grid Corporation NCD (MD 29/08/2021) Equity HDFC Bank Limited Reliance Industries Limited Infosys Limited Housing Development Finance Corporation ICICI Bank Limited Tata Consultancy Services Limited	3.05 2.08 1.58 1.57 1.56 0.83 41.33 9.18 8.37 6.37 3.49 3.44 3.28 3.26 2.38 1.55 22.59 2.62 2.27 1.77 1.31 1.25 1.20
7.95% G01 2032 (28.08.2032) 8.32% G01 (MD 02/08/2032) 8.15% G01 2022 (MD 11/06/2022) 8.79% G01 2021 (MD 08/11/2021) 7% Fertilizer Co SPL G01 2022 (MD 10/12/2022) 8.08% G01 (MD 02/08/2022) 8.28% G01 (MD 15/02/2032) 8.33% G01 2023 (MD 25/11/2023) Corporate Debt 7.14% NHAI NCD MD (10/09/2040) 9.00 HDFC Ltd. NCD (MD 29/11/2028) Series U-005 7.34% Power Finance Corpn. Ltd. NCD (MD 29/09/2035) 9.05% Reliance Industries Ltd NCD (MD 17/10/2028) 8.70% LIC Housing Finance NCD (MD 23/03/2029) 8.25% Indian Railway Fin Corp NCD (MD 23/03/2022) 9.35% Power Grid Corporation Ltd NCD (MD 31/03/2022) 9.35% Power Grid Corporation NCD (MD 29/08/2021) Equity HDFC Bank Limited Reliance Industries Limited Infosys Limited Housing Development Finance Corporation ICICI Bank Limited Tata Consultancy Services Limited Hindustan Unilever Limited	3.05 2.08 1.58 1.57 1.56 1.27 0.86 0.83 41.33 9.18 8.37 3.49 3.44 3.28 3.26 2.38 1.55 2.62 2.27 1.77 1.31 1.25 1.20 0.93
7.95% G0I 2032 (28.08.2032) 8.32% G0I (MD 02/08/2032) 8.15% G0I 2022 (MD 11/06/2022) 8.79% G0I 2021 (MD 08/11/2021) 7% Fertilizer Co SPL G0I 2022 (MD 10/12/2022) 8.08% G0I (MD 02/08/2022) 8.28% G0I (MD 15/02/2032) 8.33% G0I 2023 (MD 25/11/2023) Corporate Debt 7.14% NHAI NCD MD (10/09/2040) 9.00 HDFC Ld. NCD (MD 29/11/2028) Series U-005 7.34% Power Finance Corpn. Ltd. NCD (MD 29/09/2035) 9.05% Reliance Industries Ltd NCD (MD 23/03/2029) 8.25% Indian Railway Fin Corp NCD (MD 28/02/2024) 7.79% Rec Limited NCD 2030 (MD 21/05/2030) 9.47% Power Grid Corporation Ltd NCD (MD 31/03/2022) 9.35% Power Grid Corporation NCD (MD 29/08/2021) Equity HDFC Bank Limited Reliance Industries Limited Infosys Limited Housing Development Finance Corporation ICICI Bank Limited Tata Consultancy Services Limited Hindustan Unilever Limited Bharti Airtel Limited	3.05 2.08 1.58 1.57 1.56 1.27 0.86 0.83 9.18 8.37 3.49 3.44 3.28 3.26 2.38 1.55 2.259 2.62 2.27 1.77 1.31 1.25 1.20 0.93 0.79
7.95% G0I 2032 (28.08.2032) 8.32% G0I (MD 02/08/2032) 8.15% G0I 2022 (MD 11/06/2022) 8.79% G0I 2021 (MD 08/11/2021) 7% Fertilizer Co SPL G0I 2022 (MD 10/12/2022) 8.08% G0I (MD 02/08/2022) 8.28% G0I (MD 15/02/2032) 8.33% G0I 2023 (MD 25/11/2023) Corporate Debt 7.14% NHAI NCD MD (10/09/2040) 9.00 HDFC Ld. NCD (MD 29/11/2028) Series U-005 7.34% Power Finance Corpon. Ltd. NCD (MD 29/09/2035) 9.05% Reliance Industries Ltd NCD (MD 23/03/2029) 8.25% Indian Railway Fin Corp NCD (MD 23/03/2029) 8.25% Indian Railway Fin Corp NCD (MD 28/02/2024) 7.79% Rec Limited NCD 2030 (MD 21/05/2030) 9.47% Power Grid Corporation Ltd NCD (MD 31/03/2022) 9.35% Power Grid Corporation NCD (MD 29/08/2021) Equity HDFC Bank Limited Reliance Industries Limited Infosys Limited Housing Development Finance Corporation ICIC Bank Limited Tata Consultancy Services Limited Hindustan Unilever Limited Bharti Airtel Limited Kotak Mahindra Bank Limited	3.05 2.08 1.58 1.57 1.56 1.27 0.86 0.83 9.18 8.37 6.37 3.49 3.44 3.28 3.26 2.38 1.55 2.259 2.62 2.27 1.77 1.31 1.25 1.20 0.93 0.79 0.77
7.95% G01 2032 (28.08.2032) 8.32% G01 (MD 02/08/2032) 8.15% G01 2022 (MD 11/06/2022) 8.79% G01 2021 (MD 08/11/2021) 7% Fertilizer Co SPL G01 2022 (MD 10/12/2022) 8.08% G01 (MD 02/08/2022) 8.28% G01 (MD 15/02/2032) 8.33% G01 2023 (MD 25/11/2023) Corporate Debt 7.14% NHAI NCD MD (10/09/2040) 9.00 HDFC Ltd. NCD (MD 29/11/2028) Series U-005 7.34% Power Finance Corpn. Ltd. NCD (MD 23/09/2035) 9.05% Reliance Industries Ltd NCD (MD 23/03/2029) 8.25% Indian Railway Fin Corp NCD (MD 28/02/2024) 7.79% Rec Limited NCD 2030 (MD 21/05/2030) 9.47% Power Grid Corporation Ltd NCD (MD 31/03/2022) 9.35% Power Grid Corporation NCD (MD 29/08/2021) Equity HDFC Bank Limited Reliance Industries Limited Infosys Limited Housing Development Finance Corporation ICIC Bank Limited Tata Consultancy Services Limited Hindustan Unilever Limited Bharti Airtel Limited Kotak Mahindra Bank Limited ITCL Limited	3.05 2.08 1.58 1.57 1.56 1.27 0.86 0.83 9.18 8.37 6.37 6.37 3.49 3.44 3.28 3.26 2.38 1.55 2.259 2.62 2.27 1.77 1.31 1.25 1.20 0.93 0.79 0.77 0.66
7.95% 601 2032 (28.08.2032) 8.32% 601 (MD 02/08/2032) 8.15% 601 2022 (MD 11/06/2022) 8.79% 601 2021 (MD 08/11/2021) 7% Fertilizer Co SPL 601 2022 (MD 10/12/2022) 8.08% 601 (MD 02/08/2022) 8.28% 601 (MD 15/02/2032) 8.33% 601 2023 (MD 25/11/2023) Corporate Debt 7.14% NHAI NCD MD (10/09/2040) 9.00 HDFC Ltd. NCD (MD 29/11/2028) Series U-005 7.34% Power Finance Corpn. Ltd. NCD (MD 29/09/2035) 9.05% Reliance Industries Ltd NCD (MD 17/10/2028) 8.70% LIC Housing Finance NCD (MD 23/03/2029) 8.25% Indian Railway Fin Corp NCD (MD 28/02/2024) 7.79% Rec Limited NCD 2030 (MD 21/05/2030) 9.47% Power Grid Corporation Ltd NCD (MD 29/08/2021) Equity HDFC Bank Limited Reliance Industries Limited Infosys Limited Housing Development Finance Corporation ICICI Bank Limited Tata Consultancy Services Limited Hindustan Unilever Limited Bharti Airtel Limited Kotak Mahindra Bank Limited ITC Limited Larsen & Toubro Limited,	3.05 2.08 1.58 1.57 1.56 1.27 0.86 0.83 9.18 8.37 6.37 6.37 3.49 3.44 3.28 3.26 2.38 1.55 22.59 2.62 2.27 1.77 1.31 1.25 1.20 0.93 0.77 0.666 0.51
7.95% 601 2032 (28.08.2032) 8.32% 601 (MD 02/08/2032) 8.15% 601 2022 (MD 11/06/2022) 8.79% 601 2021 (MD 08/11/2021) 7% Fertilizer Co SPL 601 2022 (MD 10/12/2022) 8.08% 601 (MD 02/08/2022) 8.28% 601 (MD 15/02/2032) 8.83% 601 2023 (MD 25/11/2023) Corporate Debt 7.14% NHAI NCD MD (10/09/2040) 9.00 HDFC Ltd. NCD (MD 29/11/2028) Series U-005 7.34% Power Finance Corpn. Ltd. NCD (MD 29/09/2035) 9.05% Reliance Industries Ltd NCD (MD 17/10/2028) 8.70% LIC Housing Finance NCD (MD 23/03/2029) 8.25% Indian Railway Fin Corp NCD (MD 28/02/2024) 7.79% Rec Limited NCD 2030 (MD 21/05/2030) 9.47% Power Grid Corporation Ltd NCD (MD 31/03/2022) 9.35% Power Grid Corporation NCD (MD 29/08/2021) 8.70% LIC Housing Finance Corporation NCD (MD 29/08/2021) 9.35% Power Grid Corporation NCD (MD 29/08/2021) 9.35% Power Grid Corporation NCD (MD 29/08/2021) 9.35% Power Grid Corporation NCD (MD 29/08/2021) 10 Equity HDFC Bank Limited Infosys Limited Housing Development Finance Corporation ICICI Bank Limited Tata Consultancy Services Limited	3.05 2.08 1.58 1.57 1.56 1.27 0.86 0.83 9.18 8.37 6.37 3.49 3.44 3.28 3.26 2.38 1.55 22.59 2.62 2.27 1.77 1.31 1.25 1.20 0.93 0.79 0.77 0.666 0.51 0.48
7.95% G0I 2032 (28.08.2032) 8.32% G0I (MD 02/08/2032) 8.15% G0I 2022 (MD 11/06/2022) 8.79% G0I 2021 (MD 08/11/2021) 7% Fertilizer Co SPL G0I 2022 (MD 10/12/2022) 8.08% G0I (MD 02/08/2022) 8.28% G0I (MD 15/02/2032) 8.83% G0I 2023 (MD 25/11/2023) Corporate Debt 7.14% NHAI NCD MD (10/09/2040) 9.00 HDFC Ltd. NCD (MD 29/11/2028) Series U-005 7.34% Power Finance Corpn. Ltd. NCD (MD 29/09/2035) 9.05% Reliance Industries Ltd NCD (MD 17/10/2028) 8.70% LIC Housing Finance NCD (MD 23/03/2029) 8.25% Indian Railway Fin Corp NCD (MD 28/02/2024) 7.79% Rec Limited NCD 2030 (MD 21/05/2030) 9.47% Power Grid Corporation Ltd NCD (MD 29/08/2021) Equity HDFC Bank Limited Reliance Industries Limited Infosys Limited Housing Development Finance Corporation ICICI Bank Limited Tata Consultancy Services Limited Hindustan Unilever Limited Bharti Airtel Limited Kotak Mahindra Bank Limited ITC Limited Larsen & Toubro Limited,	3.05 2.08 1.58 1.57 1.56 1.27 0.86 0.83 9.18 8.37 6.37 6.37 3.49 3.44 3.28 3.26 2.38 1.55 22.59 2.62 2.27 1.77 1.31 1.25 1.20 0.93 0.77 0.666 0.51
7.95% G0I 2032 (28.08.2032) 8.32% G0I (MD 02/08/2032) 8.15% G0I 2022 (MD 11/06/2022) 8.79% G0I 2021 (MD 08/11/2021) 7% Fertilizer Co SPL G0I 2022 (MD 10/12/2022) 8.08% G0I (MD 02/08/2022) 8.28% G0I (MD 15/02/2032) 8.33% G0I 2023 (MD 25/11/2023) Corporate Debt 7.14% NHAI NCD MD (10/09/2040) 9.00 HDFC Ltd. NCD (MD 29/11/2028) Series U-005 7.34% Power Finance Corpn. Ltd. NCD (MD 29/09/2035) 9.05% Reliance Industries Ltd NCD (MD 17/10/2028) 8.70% LIC Housing Finance NCD (MD 23/03/2029) 8.25% Indian Railway Fin Corp NCD (MD 23/03/2029) 8.25% Indian Railway Fin Corp NCD (MD 29/08/2021) Fequity HDFC Bank Limited Reguity HDFC Bank Limited Reliance Industries Limited Infosys Limited Housing Development Finance Corporation ICICI Bank Limited Housing Development Finance Corporation ICICI Bank Limited Housing Development Finance Corporation ICICI Bank Limited Hindustan Unilever Limited Housing Development Finance Corporation ICICI Bank Limited </td <td>3.05 2.08 1.58 1.57 1.56 1.27 0.86 0.83 41.33 9.18 8.37 6.37 3.49 3.44 3.28 2.38 1.55 2.62 2.27 1.77 1.31 1.25 2.62 2.27 1.77 1.31 1.25 1.20 0.93 0.79 0.77 0.66 0.51 0.48 0.42</td>	3.05 2.08 1.58 1.57 1.56 1.27 0.86 0.83 41.33 9.18 8.37 6.37 3.49 3.44 3.28 2.38 1.55 2.62 2.27 1.77 1.31 1.25 2.62 2.27 1.77 1.31 1.25 1.20 0.93 0.79 0.77 0.66 0.51 0.48 0.42
7.95% GOI 2032 (28.08.2032) 8.32% GOI (MD 02/08/2032) 8.15% GOI 2022 (MD 11/06/2022) 8.79% GOI 2021 (MD 08/11/2021) 7% Fertilizer Co SPL GOI 2022 (MD 10/12/2022) 8.08% GOI (MD 02/08/2022) 8.28% GOI (MD 15/02/2032) 8.83% GOI 2023 (MD 25/11/2023) Corporate Debt 7.14% NHAI NCD MD (10/09/2040) 9.00 HDFC Ltd. NCD (MD 29/11/2028) Series U-005 7.34% Power Finance Corpn. Ltd. NCD (MD 29/09/2035) 9.05% Reliance Industries Ltd NCD (MD 23/03/2029) 8.25% Indian Railway Fin Corp NCD (MD 23/03/2029) 8.25% Indian Railway Fin Corp NCD (MD 28/02/2024) 7.79% Rec Limited NCD 2030 (MD 21/05/2030) 9.47% Power Grid Corporation Ltd NCD (MD 31/03/2022) 9.35% Power Grid Corporation NCD (MD 29/08/2021) Equity HDFC Bank Limited Reliance Industries Limited Infosys Limited Housing Development Finance Corporation ICICI Bank Limited Housing Development Finance Corporation ICICI Bank Limited Housing Development Finance Corporation ICICI Bank Limited Hindustan Unilever Limited Hindustan Unilever Limited	3.05 2.08 1.58 1.57 1.56 1.27 0.86 0.83 41.33 9.18 8.37 3.49 3.44 3.28 3.26 2.38 1.55 2.259 2.62 2.27 1.77 1.31 1.25 2.62 2.27 1.77 1.31 1.25 1.20 0.93 0.79 0.77 0.66 0.51 1.20
7.95% GOI 2032 (28.08.2032) 8.32% GOI (MD 02/08/2032) 8.15% GOI 2022 (MD 11/06/2022) 8.79% GOI 2021 (MD 08/11/2021) 7% Fertilizer Co SPL GOI 2022 (MD 10/12/2022) 8.08% GOI (MD 02/08/2022) 8.28% GOI (MD 15/02/2032) 8.33% GOI 2023 (MD 25/11/2023) Corporate Debt 7.14% NHAI NCD MD (10/09/2040) 9.00 HDFC Ltd. NCD (MD 29/11/2028) Series U-005 7.34% Power Finance Corpn. Ltd. NCD (MD 29/09/2035) 9.05% Reliance Industries Ltd NCD (MD 23/03/2029) 8.25% Indian Railway Fin Corp NCD (MD 28/02/2024) 7.79% Rec Limited NCD 2030 (MD 21/05/2030) 9.47% Power Grid Corporation Ltd NCD (MD 31/03/2022) 9.35% Power Grid Corporation NCD (MD 29/08/2021) Equity HDFC Bank Limited Reliance Industries Limited Infosys Limited Nousing Development Finance Corporation ICICI Bank Limited Tata Consultancy Services Limited Hindustan Unilever Limited Bharti Airtel Limited Kotak Mahindra Bank Limited ITC Limited Larsen & Toubro Limited, Asian Paints Limited Nestle India Limited	3.05 2.08 1.58 1.57 1.56 1.27 0.86 0.83 9.18 8.37 3.49 3.44 3.28 3.26 2.38 1.55 2.259 2.62 2.27 1.77 1.31 1.25 2.259 2.62 2.27 1.77 1.31 1.25 1.20 0.93 0.79 0.77 0.66 0.51 0.42 0.41 0.39
7.95% GOI 2032 (28.08.2032) 8.32% GOI (MD 02/08/2032) 8.15% GOI 2022 (MD 11/06/2022) 8.79% GOI 2021 (MD 08/11/2021) 7% Fertilizer Co SPL GOI 2022 (MD 10/12/2022) 8.08% GOI (MD 02/08/2022) 8.28% GOI (MD 15/02/2032) 8.83% GOI 2023 (MD 25/11/2023) Corporate Debt 7.14% NHAI NCD MD (10/09/2040) 9.00 HDFC Ltd. NCD (MD 29/11/2028) Series U-005 7.34% Power Finance Corpn. Ltd. NCD (MD 29/09/2035) 9.05% Reliance Industries Ltd NCD (MD 23/03/2029) 8.25% Indian Railway Fin Corp NCD (MD 28/02/2024) 7.79% Rec Limited NCD 2030 (MD 21/05/2030) 9.47% Power Grid Corporation Ltd NCD (MD 31/03/2022) 9.35% Power Grid Corporation NCD (MD 29/08/2021) Equity HDFC Bank Limited Reliance Industries Limited Infosys Limited Housing Development Finance Corporation ICICI Bank Limited Tata Consultancy Services Limited Hindustan Unilever Limited Bharti Airtel Limited Kotak Mahindra Bank Limited ITC Limited Larsen & Toubro Limited, Asian Paints Limited Cipla Limited FV 2 Maruti Suzuki India Limited Axis Bank Limited Nestle India Limited Nestle India Limited	3.05 2.08 1.58 1.57 1.56 1.27 0.86 0.83 9.18 8.37 6.37 3.49 3.44 3.28 3.26 2.38 1.55 2.2.59 2.62 2.27 1.77 1.31 1.25 1.20 0.93 0.79 0.77 0.66 0.51 0.48 0.42 0.41 0.39 0.36

Ultratech Cement Limited

0.22

Bajaj Finance Limited	0.30
Sun Pharmaceuticals Industries Limited	0.29
Crompton Greaves Consumer Electricals Limited	0.28
Mahindra And Mahindra Limited	0.27
GMM Pfaudler Limited	0.26
Dabur India Limited	0.25
Ultratech Cement Limited	0.25
State Bank Of India	0.24
ICICI Lombard General Insurance Company Limited	0.24
Power Grid Corporation Of India Limited	0.23
Bharat Petroleum Corporation Limited	0.22
Britannia Industries Limited	0.22
Hero Motocorp Limited	0.19
Hindustan Petroleum Corporation Limited FV10	0.19
Biocon Limited	0.19
Petronet LNG Limited	0.16
Kalpataru Power Transmission Limited	0.16
Siemens Limited	0.15
SBI Life Insurance Company Limited	0.14
Marico Limited	0.14
Bajaj Finserv Limited	0.13
Shree Cement Limited	0.13
The Phoenix Mills Limited.	0.13
EPL Limited	0.12
Indraprastha Gas Limited	0.12
Godrej Consumer Products Limited	0.12
Bharat Electronics Limited	0.11
Container Corporation Of India Limited	0.11
Bajaj Electricals Limited	0.08
GE Power India Limited	0.08
MMI, Deposits, CBLO & Others	5.58
TREP - 02 Nov 2020	3.54
Cash & Cash Equivalent	2.04

Enhancer Fund

Government Securities	33.66
9.23% GOI 2043 (MD 23/12/2043)	3.61
8.60% GOI 2028 (MD 02/06/2028)	2.66
5.22% GOI (MD 15/06/2025)	2.35
8.24% GOI (MD 15/02/2027)	1.96
8.13% GOI 2045 (MD 22/06/2045)	1.79
7.32% GOI 2024 (MD 28/01/2024)	1.69
7.88% GOI 2030 (MD 19/03/2030)	1.50
7.40% GOI 2035 (MD 09/09/2035)	1.49
6.97% GOI 2026 (MD 06/09/2026)	1.40
8.33% GOI 2036 (07/06/2036)	1.38
7.50% GOI 2034 (10.08.2034)	1.09
7.62% GOI 2039 (MD 15/09/2039)	0.91
7.06% GOI 2046 (MD 10/10/2046)	0.89
8.28% GOI 2027 (MD 21/09/2027)	0.78
7.59% GOI 2026 (MD 11/01/2026)	0.78
8.17% GOI 2044 (MD 01/12/2044)	0.77
8.33% GOI 2026 (MD 09/07/2026)	0.77
6.19% GOI 2034 (MD 16/09/2034)	0.70
6.79% GOI 2029 (MD 26/12/2029)	0.66
7.57% GOI (MD 17/06/2033)	0.61
8.20% GOI 2025 (MD 24/09/2025)	0.44
8.22% State Developement -Punjab SPL 2026 (MD 30/03/2026)	0.43
7.27% GOI (MD 08/04/2026)	0.43
7.69% GOI 2043 (MD 17/06/2043)	0.34
8.32% GOI (MD 02/08/2032)	0.25
6.17% GOI (MD 15/07/2021)	0.22
8.83% GOI 2041 (MD 12/12/2041)	0.21
8.35% GOI 2022 (M/D. 14.05.2022)	0.20
8.97% GOI 2030 (MD 05/12/2030)	0.19
8.24% GOI 2033 (MD 10/11/2033)	0.18
7.73% GOI 2034 (MD 19/12/2034)	0.18

8.35% State Developement - Gujrat 20290.188.43% State Developement Loan-Tn 20280.18(MD 07/03/2028)0.166.62% G0I 2051 (MD 28/11/2051)0.166.62% G0I 2051 (MD 28/11/2033)0.159.63% State Developement - Maharashtra 20240.138.20% G0I 01 Spl Bond 2023 (MD 10/11/2023)0.138.30% G0I 2040 (MD 02/07/2040)0.110% STRIPS G0I 2033 (MD 10/05/2025)0.100% STRIPS G0I 2033 (MD 10/05/2025)0.100% STRIPS G0I 2033 (MD 10/15/2026)0.100% STRIPS G0I 2033 (MD 10/15/2026)0.099.95% Food Corporation 0F India NCD (MD 07/03/2022)0.090% STRIPS G0I 2033 (MD 10/15/2026)0.090% STRIPS G0I 2036 (MD 07/06/2025)0.090% STRIPS G0I 2036 (MD 07/06/2027)0.080% STRIPS G0I 2036 (MD 07/06/2028)0.070% STRIPS G0I 2036 (MD 07/06/2028)0.070% STRIPS G0I 2036 (MD 07/12/2028)0.070% STRIPS G0I 2033 (MD 10/05/2027)0.040% STRIPS G0I 2033 (MD 10/05/2027)0.040% STRIPS G0I 2033 (MD 10/05/2027)0.010.96 STRIPS G0I 2033 (MD 10/05/2028)0.011.96 STRIPS G0I 2033 (MD 10/05/2027)0.028.30% FCI SpI Bonds (MD 15/12/2024)0.038.20% G0I (MD 12/02/2024)0.018.30% FCI SpI Bonds (MD 15/12/2024)0.018.30% FCI SpI Bonds (MD 15/12/2024)0.018.30% F		
8.43% State Developement Loan-Tn 2028 (MD 07/03/2028)0.187% Fertilizer Co Spl G01 2022 (MD 10/12/2022)0.166.62% G01 2051 (MD 28/11/2023)0.159.63% State Developement -Maharashtra 2024 (MD 12/02/2024)0.138.20% G01 0il Spl Bond 2023 (MD - 10/11/2023)0.138.30% G01 2040 (MD 02/07/2040)0.110% STRIPS G01 2033(MD 10/05/2025)0.100% STRIPS G01 2033(MD 10/05/2026)0.010% STRIPS G01 2033(MD 10/11/2026)0.099% STRIPS G01 2033(MD 10/11/2026)0.099.95% Food Corporation Of India NCD (MD 07/03/2022)0.090% STRIPS G01 2036(MD 07/06/2026)0.090% STRIPS G01 2036(MD 07/06/2027)0.080% STRIPS G01 2036(MD 07/06/2028)0.070% STRIPS G01 2036(MD 07/06/2029)0.070% STRIPS G01 2036(MD 07/06/2029)0.070% STRIPS G01 2036(MD 07/06/2029)0.070% STRIPS G01 2036(MD 07/12/2028)0.070% STRIPS G01 2036(MD 07/12/2023)0.060% STRIPS G01 2036(MD 07/12/2023)0.010% STRIPS G01 2036(MD 10/11/2027)0.040% STRIPS G01 2033(MD 10/05/2027)0.021.18% G01 2026 (MD 11/04/2021)0.010% STRIPS G01 2033(MD 10/05/2028)0.010% STRIPS G01 2033(MD 10		0.18
(MD 07/03/2028) 0.16 7% Fertilizer Co Spl G01 2022 (MD 10/12/2022) 0.16 6.62% G01 2051 (MD 28/11/2023) 0.15 6.63% G01 2023 (MD 25/11/2023) 0.13 8.20% G01 016 Spl Bond 2023 (MD - 10/11/2023) 0.13 8.30% G01 2040 (MD 02/07/2040) 0.11 0% STRIPS G01 2033(MD 10/05/2025) 0.10 0% STRIPS G01 2033(MD 10/05/2026) 0.10 0% STRIPS G01 2033(MD 10/11/2025) 0.09 9.95% Food Corparation Of India NCD (MD 07/03/2022) 0.09 9.95% Food Corparation Of India NCD (MD 07/03/2022) 0.09 8.5% State Developement Loan-Maharashtra2022 0.09 (MD 03/10/2022) 0.08 0% STRIPS G01 2036(MD 07/06/2028) 0.07 0% STRIPS G01 2036(MD 07/06/2029) 0.07 0% STRIPS G01 2036(MD 07/06/2029) 0.07 8.30% State Developement Loan-Maharashtra2022 0.08 (MD 03/10/2022) 0.08 (MD 03/10/2022) 0.07 0% STRIPS G01 2036(MD 07/06/2029) 0.07 0% STRIPS G01 2033(MD 10/05/2027) 0.04 0% STRIPS G01 2033(MD 10/05/2027) 0.04 <		0.18
6.62% 601 2051 (MD 28/11/2051) 0.16 8.83% 601 2023 (MD 25/11/2023) 0.15 9.63% State Developement -Maharashtra 2024 (MD 12/02/2024) 0.13 8.20% 601 011 Spl Bond 2023 (MD - 10/11/2023) 0.13 8.30% 601 2040 (MD 02/07/2040) 0.11 0% STRIPS 601 2033(MD 10/05/2025) 0.10 0% STRIPS 601 2033(MD 10/11/2025) 0.10 0% STRIPS 601 2033(MD 10/11/2026) 0.09 9.95% Food Corporation Of India NCD (MD 07/03/2022) 0.09 9.95% Food Corporation Of India NCD (MD 07/03/2022) 0.09 8.95% State Developement -Andhra Pradesh 2022 0.09 (MD 03/10/2022) 0.08 (MD 03/10/2022) 0.08 0% STRIPS 601 2036(MD 07/06/2028) 0.07 0% STRIPS 601 2036(MD 07/06/2029) 0.07 10.18% 601 2026 (MD 01/12/2023) 0.06 7.80% 501 2033(MD 10/12/2023) 0.06 7.80% 601 (MD 11/04/2021) 0.05 0% STRIPS 601 2033(MD 10/5/2027) 0.04 0% STRIPS 601 2033(MD 10/5/2028) 0.04 6.13% 601 2028 (MD 4.06 2028) 0.04 6.13% 601 2028 (MD 15/12/2024) 0.01		
8.83% 601 2023 (MD 25/11/2023) 0.15 9.63% State Developement -Maharashtra 2024 (MD 12/02/2024) 0.13 8.20% 601 Oil Spi Bond 2023 (MD - 10/11/2023) 0.13 8.30% 601 2040 (MD 02/07/2040) 0.11 0% STRIPS 601 2033(MD 10/05/2025) 0.10 0% STRIPS 601 2033(MD 10/05/2026) 0.09 9% STRIPS 601 2036(MD 07/06/2025) 0.09 9% STRIPS 601 2036(MD 07/06/2025) 0.09 9% STRIPS 601 2036(MD 07/06/2026) 0.09 9.9% State Developement -Andhra Pradesh 2022 0.09 8.8% State Developement -Andhra Pradesh 2022 0.08 0Mb STRIPS 601 2036(MD 07/06/2028) 0.07 0% STRIPS 601 2036(MD 07/06/2028) 0.07 0% STRIPS 601 2036(MD 07/06/2029) 0.07 10.18% 601 2026 (MD 07/12/2028) 0.07 0% STRIPS 601 2036(MD 07/06/2029) 0.07 10.18% 601 2026 (MD 11/04/2021) 0.05 0% STRIPS 601 2033(MD 10/05/2027) 0.04 0.30% Fertilizer Co 601 (MD 07/12/2023) 0.04 6.13% 601 C028 (MD 16/12/2027) 0.01 7.80% 601 C028 (MD 16/12/2027) 0.01 8.00% STRIPS 601 2033(MD 10/05/2027)		
9.63% State Developement -Maharashtra 2024 (MD 12/02/2024) 0.13 8.20% 601 Oil Spl Bond 2023 (MD - 10/11/2023) 0.13 8.30% 601 2040 (MD 02/07/2040) 0.11 0% STRIPS 601 2033(MD 10/05/2025) 0.10 0% STRIPS 601 2033(MD 10/05/2025) 0.09 9% STRIPS 601 2036(MD 07/06/2025) 0.09 9% STRIPS 601 2036(MD 07/06/2025) 0.09 9.95% Food Corporation 0F India NCD (MD 07/03/2022) 0.09 9.1% State Developement -Andhra Pradesh 2022 0.09 0% STRIPS 601 2036(MD 07/06/2026) 0.07 0.85 State Developement Loan-Maharashtra2022 0.08 0% STRIPS 601 2036(MD 07/06/2028) 0.07 0% STRIPS 601 2036(MD 07/06/2028) 0.07 10.18% 601 2026 (MD 11/02/2023) 0.06 7.80% 601 (MD 11/04/2021) 0.05 0% STRIPS 601 2033(MD 10/05/2027) 0.04 0% STRIPS 601 2033(MD 10/05/2028) 0.04 0.3% Fertilizer Co 601 (MD 07/12/2023) 0.01 7.80% 601 (MD 11/04/2021) 0.03 8.26% 601 2027 (MD - 02/08/2027) 0.02 8.15% 601 2033(MD 10/05/2028) 0.01 7.94% 601 Bond 2026 (MD 29/03/2026)		
(MD 12/02/2024)0.138.20% 601 0li Spl Bond 2023 (MD - 10/11/2023)0.138.30% 601 2040 (MD 02/07/2040)0.110% STRIPS 601 2033(MD 10/05/2025)0.100% STRIPS 601 2033(MD 10/11/2025)0.099% STRIPS 601 2033(MD 10/11/2026)0.099% STRIPS 601 2033(MD 10/11/2026)0.099.95% Food Corporation 0f India NCD (MD 07/03/2022)0.080% STRIPS 601 2036(MD 07/06/2026)0.098.91% State Developement - Andhra Pradesh 20220.09(MD 21/11/2022)8.65% State Developement - Andhra Pradesh 20220.096.85% State Developement - Andhra Pradesh 20220.090% STRIPS 601 2036(MD 07/06/2028)0.0710.95 STRIPS 601 2036(MD 07/06/2028)0.0710.95 STRIPS 601 2036(MD 07/06/2028)0.0710.18% 601 2026 (M/D 11/02/2023)0.067.80% 601 (MD 11/04/2021)0.050% STRIPS 601 2033(MD 10/05/2027)0.040% STRIPS 601 2033(MD 10/05/2028)0.046.13% 601 2028 (MD 04.06.2028)0.046.30% FCI Spl Bonds (MD 15/12/2024)0.018.26% 601 2027 (MD - 02/08/2027)0.018.15% 601 2028 (MD 04/02/2021)0.018.26% 601 2027 (MD - 02/08/2027)0.018.30% FCI Spl Bonds (MD 15/12/2024)0.018.26% 601 2027 (MD - 02/08/2027)0.018.26% 601 2027 (MD 12/02/2024)0.018.26% 601 2027 (MD 12/02/2024)0.018.26% 601 2027 (MD 12/02/2024)0.018.26% 601 2027 (MD 12/02/2024)0.018.27% 601 Sent 40226 (MD 23/04/2022)0.01 <td></td> <td>0.15</td>		0.15
8.30% 60I 2040 (MD 02/07/2040)0.110% STRIPS 60I 2033(MD 10/05/2025)0.100% STRIPS 60I 2033(MD 10/05/2026)0.099% STRIPS 60I 2036(MD 07/06/2025)0.099% STRIPS 60I 2036(MD 07/06/2025)0.099.95% Food Corporation Of India NCD (MD 07/03/2022)0.090% STRIPS 60I 2036(MD 07/06/2026)0.098.91% State Developement -Andhra Pradesh 20220.09(MD 21/11/2022)0.080% STRIPS 60I 2036(MD 07/06/2026)0.070% STRIPS 60I 2036(MD 07/06/2028)0.070% STRIPS 60I 2036(MD 07/06/2029)0.070% STRIPS 60I 2036(MD 07/06/2029)0.070% STRIPS 60I 2036(MD 07/12/2028)0.070% STRIPS 60I 2036(MD 07/12/2023)0.067.80% 60I (MD 11/04/2021)0.050% STRIPS 60I 2033(MD 10/05/2027)0.040% STRIPS 60I 2033(MD 10/05/2028)0.040% STRIPS 60I 2033(MD 10/05/2028)0.040% STRIPS 60I 2033(MD 10/12/2023)0.017.80% 60I (MD 11/12/2027)0.016.13% 60I 2027 (MD - 02/08/2027)0.028.15% 60I CO38 (MD 16/10/2022)0.016.30% 60I 2027 (MD - 02/08/2027)0.018.20% 60I 60I 422 (MD 20/03/2029)0.017.94% 60I Bond 24-05-20210.018.15% 60I CO32 (MD 03/0229)0.017.95% 60I 60I 6022 (MD 20/03/2029)0.017.95% 60I 601 (MD 12/02/202)0.017.95% 60I 601 6022 (MD 20/03/2029)0.018.15% 60I CO32 (28.08.2032)0.008.20% 60I 10 (MD 12/02/202)0.017.95% 60I 601 601 2026		0.13
0% STRIPS GOI 2033(MD 10/05/2025) 0.10 0% STRIPS GOI 2033(MD 10/11/2025) 0.09 0% STRIPS GOI 2033(MD 10/15/2025) 0.09 0% STRIPS GOI 2033(MD 10/11/2026) 0.09 9.95% Food Corporation Of India NCD (MD 07/03/2022) 0.09 0% STRIPS GOI 2036(MD 07/06/2026) 0.09 8.81% State Developement -Andhra Pradesh 2022 0.09 0% STRIPS GOI 2036(MD 07/06/2027) 0.08 0% STRIPS GOI 2036(MD 07/06/2027) 0.08 0% STRIPS GOI 2036(MD 07/06/2028) 0.07 0% STRIPS GOI 2036(MD 07/06/2029) 0.07 0% STRIPS GOI 2036(MD 07/06/2029) 0.07 0% STRIPS GOI 2033(MD 10/12/2023) 0.06 7.80% GOI (MD 11/04/2021) 0.05 0% STRIPS GOI 2033(MD 10/05/2027) 0.04 0% STRIPS GOI 2033(MD 10/05/2028) 0.04 6.13% GOI 2028 (MD 04.06.2028) 0.04 6.13% GOI 2027 (MD - 02/08/2027) 0.02 8.15% GOI FCI SB Bonds (MD 15/12/2024) 0.01 6.30% GOI id (MD 12/02/2024) 0.01 6.30% GOI id (MD 12/02/2024) 0.01 8.20% GOI id (MD 12/02/2024) 0.01	8.20% GOI Oil Spl Bond 2023 (MD - 10/11/2023)	0.13
0% STRIPS 601 2033(MD 10/11/2025) 0.10 0% STRIPS 601 2033(MD 10/05/2026) 0.09 0% STRIPS 601 2033(MD 10/11/2026) 0.09 9.95% Food Corporation 0f India NCD (MD 07/03/2022) 0.09 9.95% Food Corporation 0f India NCD (MD 07/03/2022) 0.09 8.91% State Developement -Andhra Pradesh 2022 0.09 8.91% State Developement Loan-Maharashtra2022 0.08 0% STRIPS 601 2036(MD 07/06/2027) 0.08 0% STRIPS 601 2036(MD 07/06/2028) 0.07 0% STRIPS 601 2036(MD 07/06/2029) 0.07 0% STRIPS 601 2036(MD 07/06/2029) 0.07 0% STRIPS 601 2033(MD 10/12/2023) 0.06 7.80% 601 (MD 11/04/2021) 0.05 0% STRIPS 601 2033(MD 10/05/2027) 0.04 0% STRIPS 601 2033(MD 10/05/2028) 0.04 0.33% FCI SpI Bonds (MD 15/12/2024) 0.03 8.26% 601 2027 (MD - 02/08/2027) 0.02 8.15% 601 FCI SB Bonds (MD 15/10/2022) 0.01 7.94% 601 Bond 24-05-2021 0.01 8.20% 601 id (MD 12/02/2024) 0.01 8.20% 601 id (MD 12/02/2024) 0.01 8.20% 601 id (MD 12/02/2024) 0.01<	8.30% GOI 2040 (MD 02/07/2040)	0.11
0% STRIPS GOI 2033(MD 10/05/2026)0.100% STRIPS GOI 2036(MD 07/06/2025)0.099.95% Food Corporation Of India NCD (MD 07/03/2022)0.090% STRIPS GOI 2036(MD 07/06/2026)0.098.91% State Developement -Andhra Pradesh 2022 (MD 03/10/2022)0.098.85% State Developement Loan-Maharashtra2022 (MD 03/10/2022)0.080% STRIPS GOI 2036(MD 07/06/2027)0.080% STRIPS GOI 2036(MD 07/06/2028)0.070% STRIPS GOI 2036(MD 07/06/2029)0.070% STRIPS GOI 2036(MD 07/06/2029)0.0710.18% GOI 2026 (M/D. 11.09.2026)0.078.30% Fertilizer Co GOI (MD 07/12/2023)0.067.80% GOI (MD 11/04/2021)0.050% STRIPS GOI 2033(MD 10/05/2027)0.046.13% GOI 2023 (MD 10/05/2027)0.046.13% GOI 2023 (MD 10/05/2028)0.046.13% GOI 2023 (MD 10/05/2028)0.046.30% GOI 2023 (MD 10/05/2027)0.028.15% GOI FCI SB Bonds (MD 15/12/2024)0.018.26% GOI 2027 (MD -02/08/2027)0.016.30% GOI 2023 (MD 09/04/2023)0.017.94% GOI Bond 24-05-20210.018.15% GOI FCI SB Bonds (MD 16/10/2022)0.018.20% GOI (MD 15/02/2024)0.018.20% GOI MD 10/02/2024)0.018.20% GOI MD 15/02/2024)0.018.20% GOI (MD 15/02/2022)0.017.95% GOI 2029 (MD 20/3/2026)0.0008.15% GOI 2022 (MD 11/06/2022)0.018.20% GOI (MD 15/02/2022)0.028.15% GOI 2022 (MD 11/06/2022)0.019.55% Hirtinger So SPL Bonds (MD	0% STRIPS GOI 2033(MD 10/05/2025)	0.10
0% STRIPS GOI 2036(MD 07/06/2025)0.099% STRIPS GOI 2033(MD 10/11/2026)0.099.95% Food Corporation 0f India NCD (MD 07/03/2022)0.090% STRIPS GOI 2036(MD 07/06/2026)0.098.91% State Developement -Andhra Pradesh 20220.09(MD 03/10/2022)0.080% STRIPS GOI 2036(MD 07/06/2027)0.080% STRIPS GOI 2036(MD 07/06/2028)0.070% STRIPS GOI 2036(MD 07/06/2029)0.070% STRIPS GOI 2036(MD 07/06/2029)0.0710.18% GOI 2026 (MD 07/12/2023)0.067.80% Fertilizer Co GOI (MD 07/12/2023)0.067.80% GOI (MD 11/04/2021)0.050% STRIPS GOI 2033(MD 10/05/2027)0.040% STRIPS GOI 2033(MD 10/05/2027)0.040% STRIPS GOI 2033(MD 10/05/2027)0.046.13% GOI 2028 (MD 04.06.2028)0.046.13% GOI 2023 (MD 10/11/2027)0.018.26% GOI 2027 (MD - 02/08/2027)0.028.15% GOI ECI SB Bonds (MD 15/12/2024)0.018.26% GOI 2023 (MD 10/04/2023)0.017.94% GOI Bond 24-05-20210.018.20% GOI MD 15/02/2024)0.018.23% FCI GOI Bond 2026 (MD 29/03/2026)0.0028.15% GOI 2022 (MD 11/06/2022)0.018.23% FCI GOI Bond 2027 (MD 12/02/2027)0.028.15% GOI 2023 (MD 00/3/2026)0.0018.23% FCI GOI Bond 2027 (MD 12/02/2027)0.028.23% FCI GOI Bond 2027 (MD 12/02/2027)0.029.55% Hindalco Industries Ltd. NCD (MD 25/04/2022)0.817.23% FCI GOI Bond 2026 (MD 04/02/2026)0.6019.55% Hindalco In	0% STRIPS GOI 2033(MD 10/11/2025)	0.10
0% STRIPS GOI 2033(MD 10/11/2026)0.099.95% Food Corporation 0f India NCD (MD 07/03/2022)0.090% STRIPS GOI 2036(MD 07/06/2026)0.098.91% State Developement -Andhra Pradesh 2022 (MD 21/11/2022)0.080% STRIPS GOI 2036(MD 07/06/2027)0.080% STRIPS GOI 2036(MD 07/06/2028)0.070% STRIPS GOI 2036(MD 07/06/2029)0.070% STRIPS GOI 2036(MD 07/12/2028)0.070% STRIPS GOI 2036(MD 07/12/2023)0.067.80% GOI (MD 11/04/2021)0.050% STRIPS GOI 2033(MD 10/05/2027)0.040% STRIPS GOI 2033(MD 10/05/2027)0.040% STRIPS GOI 2033(MD 10/05/2027)0.040% STRIPS GOI 2033(MD 10/05/2028)0.046.13% GOI 2028 (MD 04.06.2028)0.046.39% FCI SpI Bonds (MD 15/12/2024)0.038.26% GOI 2027 (MD -02/08/2027)0.016.30% GOI (MD 12/02/2024)0.018.30% FCI SpI Bonds (MD 16/10/2022)0.016.30% GOI 2023 (MD 09/04/2023)0.017.94% GOI Bond 24-05-20210.018.40% OII (MD 12/02/2024)0.018.15% GOI 2022 (MD 10/06/2022)0.018.15% GOI 2022 (MD 10/06/2022)0.018.15% GOI 2022 (MD 10/02/2023)0.017.95% GOI 2032 (28.08.2032)0.0028.13% GOI (MD 15/02/2024)0.0018.13% GOI (MD 12/02/2024)0.018.15% GOI 2022 (MD 12/02/2027)0.028.13% GOI (MD 15/02/2022)0.017.95% GOI 2032 (28.08.2032)0.0028.13% GOI (MD 12/02/2024)0.0016.01% GOI 2022 (MD 1	0% STRIPS GOI 2033(MD 10/05/2026)	0.10
9.95% Food Corporation 0f India NC0 (MD 07/03/2022)0.090% STRIPS GOI 2036 (MD 07/06/2026)0.098.91% State Developement -Andhra Pradesh 2022 (MD 21/11/2022)0.080% STRIPS GOI 2036 (MD 07/06/2027)0.080% STRIPS GOI 2036 (MD 07/06/2028)0.070% STRIPS GOI 2036 (MD 07/06/2028)0.070% STRIPS GOI 2036 (MD 07/12/2028)0.070% STRIPS GOI 2036 (MD 07/12/2023)0.067.80% GOI 2026 (M/O. 11.09.2026)0.078.30% Fertilizer Co GOI (MD 07/12/2023)0.067.80% GOI (MD 11/04/2021)0.050% STRIPS GOI 2033 (MD 10/05/2027)0.040% STRIPS GOI 2033 (MD 10/15/2027)0.040% STRIPS GOI 2033 (MD 10/05/2028)0.046.13% GOI 2027 (MD -02/08/2027)0.028.15% GOI 2027 (MD -02/08/2027)0.016.30% FCI SB Bonds (MD 15/12/2024)0.018.26% GOI 2027 (MD -02/08/2027)0.018.20% GOI id (MD 12/02/2024)0.018.20% GOI id (MD 12/02/2024)0.018.15% GOI 2023 (MD 09/04/2023)0.017.59% GOI 2024 (MD 11/06/2022)0.018.15% GOI 2022 (MD 11/06/2022)0.018.15% GOI 2022 (MD 11/06/2022)0.018.15% GOI 2022 (MD 11/02/2024)0.0028.23% FCI GOI Bond 2026 (MD 02/02/2026)0.0018.13% GOI (MD 15/02/2022)0.0028.13% GOI (MD 12/02/2024)0.0018.13% GOI (MD 12/02/2024)0.0018.13% GOI (MD 12/02/2024)0.0018.13% GOI 2022 (MD 12/02/2027)0.0028.13% GOI (MD 13/07/2023)0.61 <td>0% STRIPS GOI 2036(MD 07/06/2025)</td> <td>0.09</td>	0% STRIPS GOI 2036(MD 07/06/2025)	0.09
0% STRIPS G0I 2036(MD 07/06/2026) 0.09 8.91% State Developement -Andhra Pradesh 2022 (MD 21/11/2022) 0.08 0% STRIPS G0I 2036(MD 07/06/2027) 0.08 0% STRIPS G0I 2036(MD 07/06/2028) 0.07 0% STRIPS G0I 2036(MD 07/06/2028) 0.07 0% STRIPS G0I 2036(MD 07/06/2029) 0.07 0% STRIPS G0I 2036(MD 07/06/2029) 0.07 0% STRIPS G0I 2036(MD 07/06/2029) 0.07 10.18% G0I 2026 (M/D. 11.09.2026) 0.07 8.30% Fertilizer Co G0I (MD 07/12/2023) 0.06 7.80% G0I (MD 11/04/2021) 0.05 0% STRIPS G0I 2033(MD 10/05/2027) 0.04 0% STRIPS G0I 2033(MD 10/05/2028) 0.04 6.13% G0I 2028 (MD 04.06.2028) 0.04 8.03% FCI Spl Bonds (MD 15/12/2024) 0.03 8.26% G0I 2027 (MD - 02/08/2027) 0.02 8.15% G0I E01203 (MD 09/04/2023) 0.01 7.94% G0I Bond 24-05-2021 0.01 8.20% G0I 01i (MD 12/02/2024) 0.01 8.15% G0I 2022 (MD 11/06/2022) 0.01 8.15% G0I 2022 (MD 11/06/2022) 0.01 7.94% G0I Bond 2026 (MD 20/03/2026) 0.001	0% STRIPS GOI 2033(MD 10/11/2026)	0.09
8.91% State Developement -Andhra Pradesh 2022 (MD 21/11/2022)0.098.85% State Developement Loan-Maharashtra2022 (MD 03/10/2022)0.080% STRIPS GOI 2036(MD 07/06/2027)0.080% STRIPS GOI 2036(MD 07/06/2028)0.070% STRIPS GOI 2036(MD 07/06/2029)0.070% STRIPS GOI 2036(MD 07/06/2029)0.0710.18% GOI 2026 (M/D. 11.09.2026)0.078.30% Fertilizer Co GOI (MD 07/12/2023)0.067.80% GOI (MD 11/04/2021)0.050% STRIPS GOI 2033(MD 10/05/2027)0.040% STRIPS GOI 2033(MD 10/05/2028)0.046.13% GOI 2028 (MD 04.06.2028)0.046.13% GOI 2027 (MD -02/08/2027)0.028.15% GOI 2023 (MD 09/04/2023)0.017.94% GOI Bond 24-05-20210.018.20% GOI 011 (MD 12/02/2024)0.018.15% GOI 2023 (MD 09/04/2023)0.017.95% GOI 2029 (MD 20/03/2029)0.018.15% GOI 2022 (MD 11/06/2022)0.018.15% GOI 2022 (MD 11/06/2022)0.018.15% GOI 2022 (MD 11/06/2022)0.018.15% GOI 2022 (MD 11/06/2022)0.0028.13% GOI (MD 15/02/2022)0.0028.13% GOI (MD 15/02/2022)0.0028.13% GOI (MD 11/09/2022)0.0028.13% GOI (MD 21/09/2022)0.0028.13% GOI (MD 21/09/2022)0.0028.13% GOI (MD 11/09/2022)0.0028.13% GOI (MD 21/09/2022)0.669.475% Aditya Birla Finance Ltd NCD (MD 25/04/2022)0.669.455% Hindalco Industries Ltd NCD (MD 25/04/2022)0.669.455% Hindalco Industries Ltd NCD (9.95% Food Corporation Of India NCD (MD 07/03/2022)	0.09
(MD 21/11/2022)0.098.85% State Developement Loan-Maharashtra20220.08(MD 03/10/2022)0.090% STRIPS G0I 2036(MD 07/06/2028)0.070% STRIPS G0I 2036(MD 07/06/2028)0.070% STRIPS G0I 2036(MD 07/06/2029)0.070% STRIPS G0I 2036(MD 07/06/2029)0.070% STRIPS G0I 2036(MD 07/06/2029)0.078.30% Fertilizer Co G0I (MD 07/12/2023)0.067.80% G0I (MD 11/04/2021)0.050% STRIPS G0I 2033(MD 10/05/2027)0.040% STRIPS G0I 2033(MD 10/05/2028)0.046.13% G0I 2028 (MD 04.06.2028)0.048.33% FCI Spl Bonds (MD 15/12/2024)0.038.26% G0I 2027 (MD - 02/08/2027)0.016.30% G0I 2023 (MD 09/04/2023)0.017.94% G0I Bond 24-05-20210.018.20% G0I 011 (MD 12/02/2024)0.018.20% G0I 012029 (MD 20/03/2029)0.018.15% G0I 2022 (MD 11/06/2022)0.018.15% G0I 2022 (MD 11/06/2022)0.019.59% G0I 2023 (MD 09/04/203)0.018.15% G0I 2022 (MD 11/06/2022)0.018.20% G0I (MD 15/02/2022)0.019.55% G0I 2022 (MD 11/06/2022)0.019.55% G0I 2032 (28.08.2032)0.0000.0020.038.23% FCI G0I Bond 2026 (MD 04/02/2026)0.0016.00% OII Mkt Co G0I	0% STRIPS GOI 2036(MD 07/06/2026)	0.09
(MD 21/11/2022) 0.08 8.85% State Developement Loan-Maharashtra2022 0.08 (MD 03/10/2022) 0.08 0% STRIPS GOI 2036(MD 07/06/2028) 0.07 0% STRIPS GOI 2036(MD 07/06/2028) 0.07 0% STRIPS GOI 2036(MD 07/06/2029) 0.07 0% STRIPS GOI 2036(MD 07/12/2023) 0.06 7.80% GOI (MD 11/04/2021) 0.05 0% STRIPS GOI 2033(MD 10/05/2027) 0.04 0% STRIPS GOI 2033(MD 10/05/2027) 0.04 0% STRIPS GOI 2033(MD 10/05/2027) 0.04 6.13% GOI 2028 (MD 04.06.2028) 0.04 8.03% FCI Spl Bonds (MD 15/12/2024) 0.03 8.26% GOI 2027 (MD - 02/08/2027) 0.02 8.15% GOI 2023 (MD 09/04/2023) 0.01 6.30% GOI 2023 (MD 09/04/2023) 0.01 7.94% GOI Bond 24-05-2021 0.01 8.20% GOI (MD 15/02/2022) 0.01 8.15% GOI 2029 (MD 20/03/2029) 0.01 8.15% GOI 2022 (MD 11/06/2022) 0.01 8.20% GOI (MD 15/02/2022) 0.01 8.20% GOI (MD 15/02/2022) 0.01 8.20% GOI (MD 15/02/2022) 0.01	8.91% State Developement -Andhra Pradesh 2022	0.09
(MD 03/10/2022) 0.08 0% STRIPS GOI 2036(MD 07/06/2027) 0.08 0% STRIPS GOI 2036(MD 07/06/2028) 0.07 0% STRIPS GOI 2036(MD 07/12/2028) 0.07 0% STRIPS GOI 2036(MD 07/06/2029) 0.07 10.18% GOI 2026 (M/D. 11.09.2026) 0.07 8.30% Fertilizer Co GOI (MD 07/12/2023) 0.06 7.80% GOI (MD 11/04/2021) 0.04 0% STRIPS GOI 2033(MD 10/05/2027) 0.04 0% STRIPS GOI 2033(MD 10/05/2028) 0.04 6.13% GOI 2028 (MD 04.06.2028) 0.04 8.03% FCI Spl Bonds (MD 15/12/2024) 0.03 8.26% GOI 2027 (MD - 02/08/2027) 0.02 8.15% GOI 2023 (MD 09/04/2023) 0.01 6.30% GOI 2023 (MD 09/04/2023) 0.01 8.20% GOI il (MD 12/02/2024) 0.01 8.20% GOI il (MD 12/02/2024) 0.01 8.20% GOI il (MD 15/02/2022) 0.01 8.15% GOI 2022 (MD 11/06/2022) 0.01 8.20% GOI il (MD 15/02/2022) 0.01 8.20% GOI il (MD 15/02/2022) 0.01 8.20% GOI il (MD 15/02/2022) 0.01 8.20% GOI 2022 (MD 11/06/2022) 0.01		0.05
0% STRIPS GOI 2036(MD 07/06/2027)0.080% STRIPS GOI 2036(MD 07/06/2028)0.070% STRIPS GOI 2036(MD 07/06/2029)0.0710.18% GOI 2026 (M/D. 11.09.2026)0.078.30% Fertilizer Co GOI (MD 07/12/2023)0.067.80% GOI (MD 11/04/2021)0.050% STRIPS GOI 2033(MD 10/05/2027)0.040% STRIPS GOI 2033(MD 10/1/2027)0.040% STRIPS GOI 2033(MD 10/1/2027)0.046.13% GOI 2028 (MD 04.06.2028)0.048.03% FCI Spl Bonds (MD 15/12/2024)0.018.26% GOI 2027 (MD - 02/08/2027)0.028.15% GOI E023 (MD 09/04/2023)0.017.94% GOI Bond 24-05-20210.018.20% GOI (MD 15/02/2024)0.018.15% GOI 2023 (MD 09/04/2023)0.018.15% GOI 2029 (MD 20/03/2029)0.018.15% GOI 2022 (MD 11/06/2022)0.018.20% GOI (MD 15/02/2024)0.018.15% GOI 2022 (MD 11/06/2022)0.018.23% FCI GOI Bond 2026 (MD 29/03/2026)0.0019.95% GOI Fertilizers Co SPL Bonds (MD 18/02/2026)0.0018.13% GOI (MD 21/09/2022)0.0029.95% GOI Fertilizers Co SPL Bonds (MD 18/02/2026)0.0016.010 M C2 009/2022)0.0029.95% GOI Fertilizers Co SPL Bonds (MD 18/02/2026)0.0016.010 M C2 009/2022)0.0029.95% GOI Fertilizers Co SPL Bonds (MD 18/02/2026)0.0016.010 M C2 001 Bond 2026 (MD 04/02/2026)0.0016.010 M C2 001 Bond 2026 (MD 04/02/2026)0.0016.010 M C2 001 Bond 2026 (MD 04/02/2026)0.0016.010 M C2 001 Bond		0.08
0% STRIPS G0I 2036(MD 07/12/2028) 0.07 0% STRIPS G0I 2036(MD 07/06/2029) 0.07 10.18% G0I 2026 (M/D. 11.09.2026) 0.07 8.30% Fertilizer Co G0I (MD 07/12/2023) 0.06 7.80% G0I (MD 11/04/2021) 0.05 0% STRIPS G0I 2033(MD 10/05/2027) 0.04 0% STRIPS G0I 2033(MD 10/05/2028) 0.04 6.13% G0I 2028 (MD 04.06.2028) 0.04 8.03% FCI Spl Bonds (MD 15/12/2024) 0.03 8.26% G0I 2027 (MD - 02/08/2027) 0.02 8.15% G0I FCI SB Bonds (MD 16/10/2022) 0.01 6.30% G0I 2023 (MD 09/04/2023) 0.01 7.94% G0I Bond 24-05-2021 0.01 8.20% G0I 0il (MD 12/02/2024) 0.01 8.20% G0I 0il (MD 15/02/2022) 0.01 8.15% G0I 2022 (MD 11/06/2022) 0.01 8.15% G0I 2022 (MD 11/06/2022) 0.01 8.20% G0I (MD 15/02/2022) 0.01 7.95% G0I 2032 (28.08.2032) 0.002 8.33% FCI G0I Bond 2027 (MD 12/02/2027) 0.002 8.33% G0I (MD 21/09/2022) 0.001 6.13% G0I (MD 21/09/2022) 0.001 6.19% G0I 2022 (RD 25/03/2028)		0.08
0% STRIPS G0I 2036(MD 07/06/2029) 0.07 10.18% G0I 2026 (M/D. 11.09.2026) 0.07 8.30% Fertilizer Co G0I (MD 07/12/2023) 0.06 7.80% G0I (MD 11/04/2021) 0.05 0% STRIPS G0I 2033(MD 10/05/2027) 0.04 0% STRIPS G0I 2033(MD 10/05/2027) 0.04 0% STRIPS G0I 2033(MD 10/05/2028) 0.04 6.13% G0I 2028 (MD 04.06.2028) 0.04 8.03% FCI Spl Bonds (MD 15/12/2024) 0.03 8.26% G0I 2027 (MD - 02/08/2027) 0.02 8.15% G0I FCI SB Bonds (MD 16/10/2022) 0.01 6.30% G0I 2023 (MD 09/04/2023) 0.01 7.94% G0I Bond 24-05-2021 0.01 8.20% G0I 0il (MD 12/02/2024) 0.01 8.40% 0il Mkt Co G0I Bond 2026 (MD 29/03/2026) 0.01 7.59% G0I 2022 (MD 11/06/2022) 0.01 8.15% G0I Fertilizers Co SPL Bonds (MD 18/02/2026) 0.002 8.33% FCI G0I Bond 2027 (MD 12/02/2027) 0.002 7.95% G0I 2032 (28.08.2032) 0.002 8.13% G0I (MD 21/09/2022) 0.001 6.13% G0I (MD 21/09/2022) 0.001 6.10% SBI 10 Year Basel 3 Compliant Tier 2 SR 0.601 <	0% STRIPS GOI 2036(MD 07/06/2028)	0.07
10.18% GOI 2026 (M/D. 11.09.2026) 0.07 8.30% Fertilizer Co GOI (MD 07/12/2023) 0.06 7.80% GOI (MD 11/04/2021) 0.05 0% STRIPS GOI 2033 (MD 10/05/2027) 0.04 0% STRIPS GOI 2033 (MD 10/05/2027) 0.04 0% STRIPS GOI 2033 (MD 10/05/2028) 0.04 6.13% GOI 2028 (MD 04.06.2028) 0.04 8.03% FCI Spl Bonds (MD 15/12/2024) 0.03 8.26% GOI 2027 (MD - 02/08/2027) 0.02 8.15% GOI FCI SB Bonds (MD 16/10/2022) 0.01 6.30% GOI 2023 (MD 09/04/2023) 0.01 7.94% GOI Bond 24-05-2021 0.01 8.20% GOI 0il (MD 12/02/2024) 0.01 8.40% 0il Mkt Co GOI Bond 2026 (MD 29/03/2026) 0.01 8.40% 0il Mkt Co GOI Bond 2026 (MD 29/03/2026) 0.01 8.15% GOI 2022 (MD 11/06/2022) 0.01 8.20% GOI (MD 15/02/2022) 0.01 8.20% GOI (MD 15/02/2022) 0.01 8.23% FCI GOI Bond 2027 (MD 12/02/2027) 0.002 8.33% GOI (MD 21/09/2022) 0.002 8.13% GOI (MD 21/09/2022) 0.001 6.13% GOI MD 22/03/2028) 0.000 Corporate Debt <td>0% STRIPS GOI 2036(MD 07/12/2028)</td> <td>0.07</td>	0% STRIPS GOI 2036(MD 07/12/2028)	0.07
10.18% GOI 2026 (M/D. 11.09.2026) 0.07 8.30% Fertilizer Co GOI (MD 07/12/2023) 0.06 7.80% GOI (MD 11/04/2021) 0.05 0% STRIPS GOI 2033 (MD 10/05/2027) 0.04 0% STRIPS GOI 2033 (MD 10/05/2027) 0.04 0% STRIPS GOI 2033 (MD 10/05/2028) 0.04 6.13% GOI 2028 (MD 04.06.2028) 0.04 8.03% FCI Spl Bonds (MD 15/12/2024) 0.03 8.26% GOI 2027 (MD - 02/08/2027) 0.02 8.15% GOI FCI SB Bonds (MD 16/10/2022) 0.01 6.30% GOI 2023 (MD 09/04/2023) 0.01 7.94% GOI Bond 24-05-2021 0.01 8.20% GOI 0il (MD 12/02/2024) 0.01 8.40% 0il Mkt Co GOI Bond 2026 (MD 29/03/2026) 0.01 8.40% 0il Mkt Co GOI Bond 2026 (MD 29/03/2026) 0.01 8.15% GOI 2022 (MD 11/06/2022) 0.01 8.20% GOI (MD 15/02/2022) 0.01 8.20% GOI (MD 15/02/2022) 0.01 8.23% FCI GOI Bond 2027 (MD 12/02/2027) 0.002 8.33% GOI (MD 21/09/2022) 0.002 8.13% GOI (MD 21/09/2022) 0.001 6.13% GOI MD 22/03/2028) 0.000 Corporate Debt <td>0% STRIPS GOI 2036(MD 07/06/2029)</td> <td>0.07</td>	0% STRIPS GOI 2036(MD 07/06/2029)	0.07
7.80% GOI (MD 11/04/2021) 0.05 0% STRIPS GOI 2033(MD 10/05/2027) 0.04 0% STRIPS GOI 2033(MD 10/11/2027) 0.04 0% STRIPS GOI 2033(MD 10/05/2028) 0.04 6.13% GOI 2028 (MD 04.06.2028) 0.04 8.03% FCI Spl Bonds (MD 15/12/2024) 0.03 8.26% GOI 2027 (MD - 02/08/2027) 0.02 8.15% GOI FCI SB Bonds (MD 16/10/2022) 0.01 6.30% GOI 2023 (MD 09/04/2023) 0.01 7.94% GOI Bond 24-05-2021 0.01 8.20% GOI 0il (MD 12/02/2024) 0.01 8.40% 0il Mkt Co GOI Bond 2026 (MD 29/03/2026) 0.01 7.59% GOI 2029 (MD 20/03/2029) 0.01 8.15% GOI 2022 (MD 11/06/2022) 0.01 8.20% GOI (MD 15/02/2022) 0.01 8.23% FCI GOI Bond 2027 (MD 12/02/2027) 0.002 8.33% GOI (MD 21/09/2022) 0.002 8.00% 0il Mkt Co GOI Bond 2026 (MD 04/02/2026) 0.001 6.90% 0il Mkt Co GOI Bond 2026 (MD 04/02/2026) 0.001 6.90% 0il Mkt Co GOI Bond 2026 (MD 04/02/2026) 0.001 6.90% 0il Mkt Co GOI Bond 2026 (MD 04/02/2026) 0.001 6.90% 0il Mkt Co GOI Bond 2026 (MD 04/02/2026) 0.601 7.23% Power Finance Corpn. Ltd	10.18% GOI 2026 (M/D. 11.09.2026)	0.07
0% STRIPS GOI 2033(MD 10/05/2027) 0.04 0% STRIPS GOI 2033(MD 10/11/2027) 0.04 0% STRIPS GOI 2033(MD 10/05/2028) 0.04 6.13% GOI 2028 (MD 04.06.2028) 0.04 8.03% FCI SpI Bonds (MD 15/12/2024) 0.03 8.26% GOI 2027 (MD - 02/08/2027) 0.02 8.15% GOI FCI SB Bonds (MD 16/10/2022) 0.01 6.30% GOI 2023 (MD 09/04/2023) 0.01 7.94% GOI Bond 24-05-2021 0.01 8.20% GOI 0il (MD 12/02/2024) 0.01 8.40% 0il Mkt Co GOI Bond 2026 (MD 29/03/2026) 0.01 7.59% GOI 2022 (MD 11/06/2022) 0.01 8.20% GOI (MD 15/02/2022) 0.01 8.20% GOI (MD 15/02/2022) 0.01 7.95% GOI 2032 (28.08.2032) 0.002 8.23% FCI GOI Bond 2027 (MD 12/02/2027) 0.002 7.95% GOI 2032 (28.08.2032) 0.001 6.01 (MD 21/09/2022) 0.001 8.00% 0il Mkt Co GOI Bond 2026 (MD 04/02/2026) 0.001 6.90% 0il Mkt Co GOI Bond 2026 (MD 04/02/2026) 0.001 6.90% 0il Mkt Co GOI Bond 2026 (MD 04/02/2026) 0.001 6.90% 0il Mkt Co GOI Bond 2026 (MD 04/02/2026) 0.66 <td>8.30% Fertilizer Co GOI (MD 07/12/2023)</td> <td>0.06</td>	8.30% Fertilizer Co GOI (MD 07/12/2023)	0.06
0% STRIPS GOI 2033(MD 10/05/2027) 0.04 0% STRIPS GOI 2033(MD 10/11/2027) 0.04 0% STRIPS GOI 2033(MD 10/05/2028) 0.04 6.13% GOI 2028 (MD 04.06.2028) 0.04 8.03% FCI SpI Bonds (MD 15/12/2024) 0.03 8.26% GOI 2027 (MD - 02/08/2027) 0.02 8.15% GOI FCI SB Bonds (MD 16/10/2022) 0.01 6.30% GOI 2023 (MD 09/04/2023) 0.01 7.94% GOI Bond 24-05-2021 0.01 8.20% GOI 0il (MD 12/02/2024) 0.01 8.40% 0il Mkt Co GOI Bond 2026 (MD 29/03/2026) 0.01 7.59% GOI 2022 (MD 11/06/2022) 0.01 8.20% GOI (MD 15/02/2022) 0.01 8.20% GOI (MD 15/02/2022) 0.01 7.95% GOI 2032 (28.08.2032) 0.002 8.23% FCI GOI Bond 2027 (MD 12/02/2027) 0.002 7.95% GOI 2032 (28.08.2032) 0.001 6.01 (MD 21/09/2022) 0.001 8.00% 0il Mkt Co GOI Bond 2026 (MD 04/02/2026) 0.001 6.90% 0il Mkt Co GOI Bond 2026 (MD 04/02/2026) 0.001 6.90% 0il Mkt Co GOI Bond 2026 (MD 04/02/2026) 0.001 6.90% 0il Mkt Co GOI Bond 2026 (MD 04/02/2026) 0.66 <td></td> <td>0.05</td>		0.05
0% STRIPS G0I 2033(MD 10/11/2027) 0.04 0% STRIPS G0I 2033(MD 10/05/2028) 0.04 6.13% G0I 2028 (MD 04.06.2028) 0.04 8.03% FCI Spl Bonds (MD 15/12/2024) 0.03 8.26% G0I 2027 (MD - 02/08/2027) 0.02 8.15% G0I FCI SB Bonds (MD 16/10/2022) 0.01 6.30% G0I 2023 (MD 09/04/2023) 0.01 7.94% G0I Bond 24-05-2021 0.01 8.20% G0I 0il (MD 12/02/2024) 0.01 8.40% 0il Mkt Co G0I Bond 2026 (MD 29/03/2026) 0.01 7.59% G0I 2022 (MD 11/06/2022) 0.01 8.15% G0I 2022 (MD 11/06/2022) 0.01 8.20% G0I (MD 15/02/2022) 0.01 8.23% FCI 60I Bond 2027 (MD 12/02/2027) 0.002 8.33% G0I (MD 21/09/2022) 0.001 6.90% 0il Mkt Co G0I Bond 2026 (MD 04/02/2026) 0.001 6.90% 0il Mkt Co G0I Bond 2026 (MD 04/02/2026) 0.001 6.90% 0il Mkt Co G0I Bond 2026 (MD 04/02/2026) 0.001 6.90% 0il Mkt Co G0I Bond 2026 (MD 04/02/2026) 0.001 6.90% 0il Mkt Co G0I Bond 2026 (MD 04/02/2026) 0.001 6.90% 0il Mkt Co G0I Bond 2026 (MD 04/02/2026) 0.601 7.35% K001 Fore Base		
0% STRIPS G0I 2033(MD 10/05/2028) 0.04 6.13% G0I 2028 (MD 04.06.2028) 0.04 8.03% FCI SpI Bonds (MD 15/12/2024) 0.03 8.26% G0I 2027 (MD - 02/08/2027) 0.02 8.15% G0I FCI SB Bonds (MD 16/10/2022) 0.01 6.30% G0I 2023 (MD 09/04/2023) 0.01 7.94% G0I Bond 24-05-2021 0.01 8.20% G0I 0il (MD 12/02/2024) 0.01 8.40% 0il Mkt Co G0I Bond 2026 (MD 29/03/2026) 0.01 7.59% G0I 2029 (MD 20/03/2029) 0.01 8.15% G0I 2022 (MD 11/06/2022) 0.01 8.20% G0I (MD 15/02/2022) 0.01 8.20% G0I (MD 15/02/2022) 0.01 8.20% G0I (MD 15/02/2022) 0.01 8.20% G0I (MD 21/09/2022) 0.002 8.13% G0I (MD 21/09/2022) 0.002 8.13% G0I (MD 21/09/2022) 0.001 6.01% OI 2028 (MD 25/03/2028) 0.000 Corporate Debt 30.00 2% Tata Steel Ltd NCD (MD 23/04/2022) 1.67 8.90% SB1 10 Year Basel 3 Compliant Tier 2 SR 0.87 1.02/11/28) 0.801 9.55% Hindalco Industries Ltd. NCD (MD 25/04/2022) 0.85 <td></td> <td></td>		
6.13% GOI 2028 (MD 04.06.2028) 0.04 8.03% FCI Spl Bonds (MD 15/12/2024) 0.03 8.26% GOI 2027 (MD - 02/08/2027) 0.02 8.15% GOI FCI SB Bonds (MD 16/10/2022) 0.01 6.30% GOI 2023 (MD 09/04/2023) 0.01 7.94% GOI Bond 24-05-2021 0.01 8.20% GOI 0il (MD 12/02/2024) 0.01 8.40% 0il Mkt Co GOI Bond 2026 (MD 29/03/2026) 0.01 7.59% GOI 2029 (MD 20/03/2029) 0.01 8.15% GOI 2022 (MD 11/06/2022) 0.01 8.20% GOI (MD 15/02/2022) 0.01 8.23% FCI GOI Bond 2027 (MD 12/02/2027) 0.002 8.23% FCI GOI Bond 2027 (MD 12/02/2027) 0.002 8.13% GOI (MD 21/09/2022) 0.001 8.00% Oil Mkt Co GOI Bond 2026 (MD 04/02/2026) 0.001 6.01% GOI 2028 (MD 25/03/2028) 0.000 Corporate Debt 8.00% SBI 10 Year Basel 3 Compliant Tier 2 SR 0.87 1(02/11/28) 0.81 9.55% Hindalco Industries Ltd. NCD (MD 25/04/2022) 0.85 6.40% NABARD NCD (MD 31/07/2023) 0.81 7.35% Power Finance Corpn. Ltd. NCD (MD 29/09/2035) 0.50 7.35% Aditya Birla Finance Ltd NCD (MD 29/09/2035) 0.50		
8.03% FCI SpI Bonds (MD 15/12/2024) 0.03 8.26% GOI 2027 (MD - 02/08/2027) 0.02 8.15% GOI FCI SB Bonds (MD 16/10/2022) 0.01 6.30% GOI 2023 (MD 09/04/2023) 0.01 7.94% GOI Bond 24-05-2021 0.01 8.20% GOI 0il (MD 12/02/2024) 0.01 8.40% 0il Mkt Co GOI Bond 2026 (MD 29/03/2026) 0.01 8.40% 0il Mkt Co GOI Bond 2026 (MD 29/03/2026) 0.01 8.5% GOI 2029 (MD 20/03/2029) 0.01 8.15% GOI 2022 (MD 11/06/2022) 0.01 8.20% GOI (MD 15/02/2022) 0.01 7.95% GOI 2032 (28.08.2032) 0.002 8.23% FCI GOI Bond 2027 (MD 12/02/2027) 0.002 8.13% GOI (MD 21/09/2022) 0.001 6.01 Mc 12/09/2022) 0.001 6.01% GOI 2032 (88.0332) 0.000 8.00% Oil Mkt Co GOI Bond 2026 (MD 04/02/2026) 0.001 6.01% GOI 2028 (MD 25/03/2028) 0.000 Corporate Debt 30.00 2% Tata Steel Ltd NCD (MD 23/04/2022) 1.67 8.90% SBI 10 Year Basel 3 Compliant Tier 2 SR 0.87 1(02/11/28) 0.81 9.475% Aditya Birla Finance Ltd NCD		
8.26% 601 2027 (MD - 02/08/2027) 0.02 8.15% 601 FCI SB Bonds (MD 16/10/2022) 0.01 6.30% 601 2023 (MD 09/04/2023) 0.01 7.94% 601 Bond 24-05-2021 0.01 8.20% 601 0it (MD 12/02/2024) 0.01 8.40% 0il Mkt Co G0I Bond 2026 (MD 29/03/2026) 0.01 7.59% 601 2029 (MD 20/03/2029) 0.01 8.15% 601 2022 (MD 11/06/2022) 0.01 8.20% 601 (MD 15/02/2022) 0.01 8.20% 601 Fertilizers Co SPL Bonds (MD 18/02/2026) 0.002 8.23% FCI 601 Bond 2027 (MD 12/02/2027) 0.002 8.35% 601 2032 (28.08.2032) 0.002 8.15% 601 2032 (28.08.2032) 0.002 8.15% 601 2032 (28.08.2032) 0.002 8.15% 601 2032 (28.08.2032) 0.000 Corporate Debt 30.00 Corporate Debt 30.00 2% Tata Steel Ltd NCD (MD 23/04/2022) 0.83 6.40% NABARD NCD (MD 31/07/2023) 0.81 7.23% Power Finance Corpn. Ltd. NCD (MD 05/01/2027) 0.66 9.475% Aditya Birla Finance Ltd NCD (MD 17/10/2028) 0.60 7.34% Power Finance Corpn. Ltd. NCD (MD 29/09/2035) 0.50 <t< td=""><td></td><td></td></t<>		
8.15% GOI FCI SB Bonds (MD 16/10/2022) 0.01 6.30% GOI 2023 (MD 09/04/2023) 0.01 7.94% GOI Bond 24-05-2021 0.01 8.20% GOI 0il (MD 12/02/2024) 0.01 8.40% 0il Mkt Co GOI Bond 2026 (MD 29/03/2026) 0.01 7.59% GOI 2029 (MD 20/03/2029) 0.01 8.15% GOI 2022 (MD 11/06/2022) 0.01 8.20% GOI (MD 15/02/2022) 0.01 8.20% GOI (MD 15/02/2022) 0.01 8.20% GOI (MD 15/02/2022) 0.01 7.95% GOI Fertilizers Co SPL Bonds (MD 18/02/2026) 0.002 8.23% FCI GOI Bond 2027 (MD 12/02/2027) 0.002 8.13% GOI (MD 21/09/2022) 0.002 8.13% GOI (MD 21/09/2022) 0.002 8.00% Oil Mkt Co GOI Bond 2026 (MD 04/02/2026) 0.001 6.01% GOI 2028 (MD 25/03/2028) 0.000 Corporate Debt 8.00% SBI 10 Year Basel 3 Compliant Tier 2 SR 0.87 1(02/11/28) 0.81 9.55% Hindalco Industries Ltd. NCD (MD 25/04/2022) 0.85 6.40% NABARD NCD (MD 31/07/2023) 0.81 7.23% Power Finance Corpn. Ltd. NCD (MD 5/01/2027) 0.66 (MD 18/03		
6.30% GOI 2023 (MD 09/04/2023) 0.01 7.94% GOI Bond 24-05-2021 0.01 8.20% GOI Oil (MD 12/02/2024) 0.01 8.40% Oil Mkt Co GOI Bond 2026 (MD 29/03/2026) 0.01 7.59% GOI 2029 (MD 20/03/2029) 0.01 8.15% GOI 2022 (MD 11/06/2022) 0.01 8.20% GOI (MD 15/02/2022) 0.01 8.20% GOI CO22 (MD 11/06/2022) 0.01 8.20% GOI Pertilizers Co SPL Bonds (MD 18/02/2026) 0.003 8.23% FCI GOI Bond 2027 (MD 12/02/2027) 0.002 8.13% GOI (MD 21/09/2022) 0.002 8.00% Oil Mkt Co GOI Bond 2026 0.001 6.90% Oil Mkt Co GOI Bond 2026 (MD 04/02/2026) 0.001 6.90% Oil Mkt Co GOI Bond 2026 (MD 04/02/2026) 0.001 6.90% Oil Mkt Co GOI Bond 2026 (MD 04/02/2026) 0.001 6.90% Oil Mkt Co GOI Bond 2026 (MD 04/02/2026) 0.001 6.90% SBI 10 Year Basel 3 Compliant Tier 2 SR 0.87 1(02/11/28) 0.87 9.55% Hindalco Industries Ltd. NCD (MD 25/04/2022) 0.85 6.40% NABARD NCD (MD 31/07/2023) 0.81 7.23% Power Finance Corpn. Ltd. NCD (MD 5/01/2027) 0.66 9.475% Aditya Birla Finance Ltd NCD G-8 0.61 <		
7.94% 601 Bond 24-05-2021 0.01 8.20% 601 0il (MD 12/02/2024) 0.01 8.40% 0il Mkt Co 601 Bond 2026 (MD 29/03/2026) 0.01 7.59% 601 2029 (MD 20/03/2029) 0.01 8.15% 601 2022 (MD 11/06/2022) 0.01 8.20% 601 (MD 15/02/2022) 0.01 8.20% 601 (MD 15/02/2022) 0.01 7.95% 601 Partilizers Co SPL Bonds (MD 18/02/2026) 0.003 8.23% FCI 601 Bond 2027 (MD 12/02/2027) 0.002 7.95% 601 2032 (28.08.2032) 0.002 8.13% 601 (MD 21/09/2022) 0.001 6.00% 0il Mkt Co 601 Bond 2026 (MD 04/02/2026) 0.001 6.01% 601 2028 (MD 25/03/2028) 0.000 Corporate Debt 30.000 Corporate Debt 30.00 2% Tata Steel Ltd NCD (MD 23/04/2022) 0.85 6.40% NABARD NCD (MD 31/07/2023) 0.81 7.23% Power Finance Corpn. Ltd. NCD (MD 05/01/2027) 0.66 9.475% Aditya Birla Finance Ltd NCD (MD 17/10/2028) 0.60 7.34% Power Finance Corpn. Ltd. NCD (MD 17/10/2028) 0.50 7.34% Power Finance Corpn. Ltd. NCD (MD 29/09/2035) 0.50 7.34% Power Finance Corpn. Ltd. NCD (MD 29/09/2035) 0.50 7.34%		
8.20% GOI Oil (MD 12/02/2024) 0.01 8.40% Oil Mkt Co GOI Bond 2026 (MD 29/03/2026) 0.01 7.59% GOI 2029 (MD 20/03/2029) 0.01 8.15% GOI 2022 (MD 11/06/2022) 0.01 8.20% GOI (MD 15/02/2022) 0.01 8.20% GOI (MD 15/02/2022) 0.01 7.95% GOI Fertilizers Co SPL Bonds (MD 18/02/2026) 0.003 8.23% FCI GOI Bond 2027 (MD 12/02/2027) 0.002 7.95% GOI 2032 (28.08.2032) 0.002 8.13% GOI (MD 21/09/2022) 0.002 8.00% Oil Mkt Co GOI Bond 2026 (MD 04/02/2026) 0.001 6.01% GOI 2028 (MD 25/03/2028) 0.000 Corporate Debt 30.000 2% Tata Steel Ltd NCD (MD 23/04/2022) 1.67 8.00% SBI 10 Year Basel 3 Compliant Tier 2 SR 0.87 1(02/11/28) 0.87 1.67 9.55% Hindalco Industries Ltd. NCD (MD 25/04/2022) 0.85 6.40% NABARD NCD (MD 31/07/2023) 0.81 7.23% Power Finance Corpn. Ltd. NCD (MD 05/01/2027) 0.66 (MD 18/03/2022) 0.61 9.475% Aditya Birla Finance Ltd NCD (MD 17/10/2028) 0.60 7.34% Power Finance Corpn. Ltd. NC		
8.40% Oil Mkt Co GOI Bond 2026 (MD 29/03/2026) 0.01 7.59% GOI 2029 (MD 20/03/2029) 0.01 8.15% GOI 2022 (MD 11/06/2022) 0.01 8.20% GOI (MD 15/02/2022) 0.01 7.95% GOI Pertilizers Co SPL Bonds (MD 18/02/2026) 0.003 8.23% FCI GOI Bond 2027 (MD 12/02/2027) 0.002 7.95% GOI 2032 (28.08.2032) 0.002 8.13% GOI (MD 21/09/2022) 0.002 8.00% 0il Mkt Co GOI Bond 2026 (MD 04/02/2026) 0.001 6.01% GOI 2028 (MD 25/03/2028) 0.000 Corporate Debt 30.00 2% Tata Steel Ltd NCD (MD 23/04/2022) 1.67 8.90% SBI 10 Year Basel 3 Compliant Tier 2 SR 0.87 1(02/11/28) 0.81 7.23% Power Finance Corpn. Ltd. NCD (MD 05/01/2027) 0.55% Hindalco Industries Ltd. NCD (MD 05/01/2027) 0.66 9.475% Aditya Birla Finance Ltd NCD 6-8 0.61 9.475% Aditya Birla Finance Corpn. Ltd. NCD (MD 17/10/2028) 0.50 7.34% Power Finance Corpn. Ltd. NCD (MD 17/10/2028) 0.50 7.34% Power Finance Corpn. Ltd. NCD (MD 17/02/203) 0.51 9.39% Power Finance Corpn. Ltd. NCD (MD 17/02/203) 0.50 7		
7.59% G0I 2029 (MD 20/03/2029) 0.01 8.15% G0I 2022 (MD 11/06/2022) 0.01 8.20% G0I (MD 15/02/2022) 0.01 7.95% G0I Fertilizers Co SPL Bonds (MD 18/02/2026) 0.003 8.23% FCI G0I Bond 2027 (MD 12/02/2027) 0.002 7.95% G0I 2032 (28.08.2032) 0.002 8.13% G0I (MD 21/09/2022) 0.002 8.00% 0II Mkt Co G0I Bond 2026 0.001 6.90% 0II Mkt Co G0I Bond 2026 (MD 04/02/2026) 0.001 6.01% G0I 2028 (MD 25/03/2028) 0.000 Corporate Debt 30.00 2% Tata Steel Ltd NCD (MD 23/04/2022) 1.67 8.90% SBI 10 Year Basel 3 Compliant Tier 2 SR 0.87 1(02/11/28) 0.81 7.33% Power Finance Corpn. Ltd. NCD (MD 05/01/2027) 0.66 9.475% Aditya Birla Finance Ltd NCD (MD 17/10/2028) 0.60 0.61 9.475% Aditya Birla Finance Ltd NCD (MD 17/10/2028) 0.50 0.50 7.34% Power Finance Corpn. Ltd. NCD (MD 17/10/2028) 0.50 0.50 7.50% Apolio Tyres Limited Maturity 20Th Oct 2023 0.50 0.50 7.50% Apolio Tyres Limited Maturity 20Th Oct 2023 0.50 0.44 9.39% Power Finance Corpnation Ltd NCD (MD 17/08/2021) 0.4		
8.15% GOI 2022 (MD 11/06/2022) 0.01 8.20% GOI (MD 15/02/2022) 0.01 7.95% GOI Fertilizers Co SPL Bonds (MD 18/02/2026) 0.003 8.23% FCI GOI Bond 2027 (MD 12/02/2027) 0.002 7.95% GOI 2032 (28.08.2032) 0.002 8.13% GOI (MD 21/09/2022) 0.002 8.00% 0II Mkt Co GOI Bond 2026 (MD 04/02/2026) 0.001 6.90% 0II Mkt Co GOI Bond 2026 (MD 04/02/2026) 0.000 Corporate Debt 30.00 2% Tata Steel Ltd NCD (MD 23/04/2022) 1.67 8.90% SBI 10 Year Basel 3 Compliant Tier 2 SR 0.87 1(02/11/28) 0.81 7.23% Power Finance Corpn. Ltd. NCD (MD 25/04/2022) 0.85 6.40% NABARD NCD (MD 31/07/2023) 0.81 7.33% Power Finance Corpn. Ltd. NCD (MD 05/01/2027) 0.66 (SR:155) 0.661 9.475% Aditya Birla Finance Ltd NCD 6-8 0.61 9.05% Reliance Industries Ltd NCD (MD 17/10/2028) 0.50 0.50 7.34% Power Finance Corpn. Ltd. NCD (MD 29/09/2035) 0.50 0.50 7.50% Apollo Tyres Limited Maturity 20Th Oct 2023 0.50 0.44 9.39% Power Finance Corporation Ltd NCD (MD 17/10/2028) 0.48 </td <td></td> <td></td>		
8.20% GOI (MD 15/02/2022) 0.01 7.95% GOI Fertilizers Co SPL Bonds (MD 18/02/2026) 0.003 8.23% FCI GOI Bond 2027 (MD 12/02/2027) 0.002 7.95% GOI 2032 (28.08.2032) 0.002 8.13% GOI (MD 21/09/2022) 0.002 8.00% Oil Mkt Co GOI Bond 2026 (MD 04/02/2026) 0.001 6.90% Oil Mkt Co GOI Bond 2026 (MD 04/02/2026) 0.001 6.01% GOI 2028 (MD 25/03/2028) 0.000 Corporate Debt 8.90% SBI 10 Year Basel 3 Compliant Tier 2 SR 0.87 1(02/11/28) 0.81 9.55% Hindalco Industries Ltd. NCD (MD 25/04/2022) 0.81 7.23% Power Finance Corpn. Ltd. NCD (MD 05/01/2027) 0.66 9.475% Aditya Birla Finance Ltd NCD 6-8 0.61 (MD 18/03/2022) 0.50 7.33% Power Finance Corpn. Ltd. NCD (MD 29/09/2035) 0.50 7.34% Power Finance Corpn. Ltd. NCD (MD 29/09/2035) 0.50 7.50% Apolio Tyres Limited Maturity 20Th Oct 2023 0.50 7.50% Apolio Tyres Limited Maturity 20Th Oct 2023 0.50 7.50% Apolio Tyres Limited Maturity 20Th Oct 2023 0.50 7.50% Apolio Tyres Limited Maturity 20Th Oct 2023 0.50 <td></td> <td></td>		
7.95% GOI Fertilizers Co SPL Bonds (MD 18/02/2026) 0.003 8.23% FCI GOI Bond 2027 (MD 12/02/2027) 0.002 7.95% GOI 2032 (28.08.2032) 0.002 8.13% GOI (MD 21/09/2022) 0.002 8.00% Oil Mkt Co GOI Bond 2026 (MD 04/02/2026) 0.001 6.90% Oil Mkt Co GOI Bond 2026 (MD 04/02/2026) 0.000 Corporate Debt 30.000 Corporate Debt 30.000 2% Tata Steel Ltd NCD (MD 23/04/2022) 1.67 8.90% SBI 10 Year Basel 3 Compliant Tier 2 SR 0.87 1(02/11/28) 0.81 9.55% Hindalco Industries Ltd. NCD (MD 25/04/2022) 0.85 6.40% NABARD NCD (MD 31/07/2023) 0.81 7.23% Power Finance Corpn. Ltd. NCD (MD 05/01/2027) 0.66 (SR:155) 9.475% Aditya Birla Finance Ltd NCD 6-8 0.61 9.05% Reliance Industries Ltd NCD (MD 17/10/2028) 0.60 7.35% Apolic Tyres Limited Maturity 20Th Oct 2023 0.50 Aditya Birla Fashion & Retail Ltd ZCB (MD 14/08/2021) 0.49 9.39% Power Finance Corpn atol Ltd NCD 0.48 (MD 27/08/2029) 0.44 8.45% IRFC NCD (MD 04/12/2028) 0.44		
8.23% FCI GOI Bond 2027 (MD 12/02/2027) 0.002 7.95% GOI 2032 (28.08.2032) 0.002 8.13% GOI (MD 21/09/2022) 0.002 8.00% Oil Mkt Co GOI Bond 2026 0.001 6.90% Oil Mkt Co GOI Bond 2026 (MD 04/02/2026) 0.001 6.01% GOI 2028 (MD 25/03/2028) 0.000 Corporate Debt 30.00 2% Tata Steel Ltd NCD (MD 23/04/2022) 1.67 8.90% SBI 10 Year Basel 3 Compliant Tier 2 SR 0.87 1(02/11/28) 0.87 9.55% Hindalco Industries Ltd. NCD (MD 25/04/2022) 0.85 6.40% NABARD NCD (MD 31/07/2023) 0.81 7.23% Power Finance Corpn. Ltd. NCD (MD 05/01/2027) 0.66 (MD 18/03/2022) 0.61 9.475% Aditya Birla Finance Ltd NCD G-8 0.61 (MD 18/03/2022) 0.50 7.34% Power Finance Corpn. Ltd. NCD (MD 17/10/2028) 0.60 7.34% Power Finance Corpn. Ltd. NCD (MD 29/09/2035) 0.50 7.50% Apolio Tyres Limited Maturity 20Th oct 2023 0.50 Aditya Birla Fashion & Retail Ltd ZCB (MD 14/08/2021) 0.49 9.39% Power Finance Corporation Ltd NCD 0.48 8.45% IRFC NCD (MD 04/12		
7.95% GOI 2032 (28.08.2032) 0.002 8.13% GOI (MD 21/09/2022) 0.002 8.00% Oil Mkt Co GOI Bond 2026 0.001 6.00% Oil Mkt Co GOI Bond 2026 (MD 04/02/2026) 0.001 6.01% GOI 2028 (MD 25/03/2028) 0.000 Corporate Debt 30.00 2% Tata Steel Ltd NCD (MD 23/04/2022) 1.67 8.90% SBI 10 Year Basel 3 Compliant Tier 2 SR 0.87 1(02/11/28) 0.87 9.55% Hindalco Industries Ltd. NCD (MD 25/04/2022) 0.85 6.40% NABARD NCD (MD 31/07/2023) 0.81 7.23% Power Finance Corpn. Ltd. NCD (MD 05/01/2027) 0.66 9.475% Aditya Birla Finance Ltd NCD G-8 0.61 9.05% Reliance Industries Ltd NCD (MD 17/10/2028) 0.50 7.34% Power Finance Corpn. Ltd. NCD (MD 29/09/2035) 0.50 7.50% Apollo Tyres Limited Maturity 20Th Oct 2023 0.50 Aditya Birla Fashion & Retail Ltd ZCB (MD 14/08/2021) 0.49 9.39% Power Finance Corporation Ltd NCD 0.48 8.45% IRFC NCD (MD 04/12/2028) 0.44 8.45% IRFC NCD (MD 04/12/2028) 0.48		
8.13% GOI (MD 21/09/2022) 0.002 8.00% Oil Mkt Co GOI Bond 2026 0.001 6.90% Oil Mkt Co GOI Bond 2026 (MD 04/02/2026) 0.001 6.01% GOI 2028 (MD 25/03/2028) 0.000 Corporate Debt 30.00 2% Tata Steel Ltd NCD (MD 23/04/2022) 1.67 8.90% SBI 10 Year Basel 3 Compliant Tier 2 SR 0.87 1(02/11/28) 0.87 9.55% Hindalco Industries Ltd. NCD (MD 25/04/2022) 0.85 6.40% NABARD NCD (MD 31/07/2023) 0.81 7.23% Power Finance Corpn. Ltd. NCD (MD 05/01/2027) 0.66 (MD 18/03/2022) 0.61 9.05% Reliance Industries Ltd NCD G-8 0.61 (MD 18/03/2022) 0.50 7.34% Power Finance Corpn. Ltd. NCD (MD 17/10/2028) 0.50 Aditya Birla Fashion & Retail Ltd ZCB (MD 14/08/2021) 0.49 9.39% Power Finance Corporation Ltd NCD 0.48 (MD 27/08/2029) 0.48 8.45% IRFC NCD (MD 04/12/2028) 0.44		
8.00% Oil Mkt Co Gol Bond 2026 0.001 6.90% Oil Mkt Co Gol Bond 2026 (MD 04/02/2026) 0.001 6.01% Gol 2028 (MD 25/03/2028) 0.000 Corporate Debt 30.00 2% Tata Steel Ltd NCD (MD 23/04/2022) 1.67 8.90% SBI 10 Year Basel 3 Compliant Tier 2 SR 0.87 1(02/11/28) 0.87 9.55% Hindalco Industries Ltd. NCD (MD 25/04/2022) 0.85 6.40% NABARD NCD (MD 31/07/2023) 0.81 7.23% Power Finance Corpn. Ltd. NCD (MD 05/01/2027) 0.66 (MD 18/03/2022) 0.61 9.05% Reliance Industries Ltd NCD G-8 0.61 (MD 18/03/2022) 0.50 7.34% Power Finance Corpn. Ltd. NCD (MD 17/10/2028) 0.50 7.50% Apollo Tyres Limited Maturity 20Th Oct 2023 0.50 Aditya Birla Fashion & Retail Ltd ZCB (MD 14/08/2021) 0.49 9.39% Power Finance Corporation Ltd NCD 0.48 (MD 27/08/2029) 0.48		
6.90% Oll Mkt Co GOI Bond 2026 (MD 04/02/2026) 0.001 6.01% GOI 2028 (MD 25/03/2028) 0.000 Corporate Debt 30.00 2% Tata Steel Ltd NCD (MD 23/04/2022) 1.67 8.90% SBI 10 Year Basel 3 Compliant Tier 2 SR 0.87 1(02/11/28) 0.87 9.55% Hindalco Industries Ltd. NCD (MD 25/04/2022) 0.85 6.40% NABARD NCD (MD 31/07/2023) 0.81 7.23% Power Finance Corpn. Ltd. NCD (MD 05/01/2027) 0.66 (MD 18/03/2022) 0.61 9.05% Reliance Industries Ltd NCD G-8 0.61 (MD 18/03/2022) 0.50 7.34% Power Finance Corpn. Ltd. NCD (MD 17/10/2028) 0.50 7.50% Apollo Tyres Limited Maturity 20Th Oct 2023 0.50 Aditya Birla Fashion & Retail Ltd ZCB (MD 14/08/2021) 0.48 8.45% IRFC NCD (MD 04/12/2028) 0.48 8.45% IRFC NCD (MD 04/12/2028) 0.48		
6.01% GOI 2028 (MD 25/03/2028) 0.000 Corporate Debt 30.00 2% Tata Steel Ltd NCD (MD 23/04/2022) 1.67 8.90% SBI 10 Year Basel 3 Compliant Tier 2 SR 0.87 1(02/11/28) 0.87 9.55% Hindalco Industries Ltd. NCD (MD 25/04/2022) 0.85 6.40% NABARD NCD (MD 31/07/2023) 0.81 7.23% Power Finance Corpn. Ltd. NCD (MD 05/01/2027) 0.66 9.475% Aditya Birla Finance Ltd NCD G-8 0.61 9.05% Reliance Industries Ltd. NCD (MD 17/10/2028) 0.60 7.34% Power Finance Corpn. Ltd. NCD (MD 29/09/2035) 0.50 7.50% Apollo Tyres Limited Maturity 20Th Oct 2023 0.50 Aditya Birla Fashion & Retail Ltd ZCB (MD 14/08/2021) 0.48 8.45% IRFC NCD (MD 04/12/2028) 0.48 8.45% IRFC NCD (MD 04/12/2028) 0.44		
Corporate Debt 30.00 2% Tata Steel Ltd NCD (MD 23/04/2022) 1.67 8.90% SBI 10 Year Basel 3 Compliant Tier 2 SR 0.87 1(02/11/28) 0.87 9.55% Hindalco Industries Ltd. NCD (MD 25/04/2022) 0.85 6.40% NABARD NCD (MD 31/07/2023) 0.81 7.23% Power Finance Corpn. Ltd. NCD (MD 05/01/2027) 0.66 9.475% Aditya Birla Finance Ltd NCD G-8 0.61 9.05% Reliance Industries Ltd NCD (MD 17/10/2028) 0.60 7.34% Power Finance Corpn. Ltd. NCD (MD 29/09/2035) 0.50 7.50% Apollo Tyres Limited Maturity 20Th Oct 2023 0.50 Aditya Birla Fashion & Retail Ltd ZCB (MD 14/08/2021) 0.49 9.39% Power Finance Corporation Ltd NCD 0.48 8.45% IRFC NCD (MD 04/12/2028) 0.44		
2% Tata Steel Ltd NCD (MD 23/04/2022) 1.67 8.90% SBI 10 Year Basel 3 Compliant Tier 2 SR 0.87 1(02/11/28) 0.87 9.55% Hindalco Industries Ltd. NCD (MD 25/04/2022) 0.85 6.40% NABARD NCD (MD 31/07/2023) 0.81 7.23% Power Finance Corpn. Ltd. NCD (MD 05/01/2027) 0.66 9.475% Aditya Birla Finance Ltd NCD G-8 0.61 9.05% Reliance Industries Ltd. NCD (MD 17/10/2028) 0.60 7.34% Power Finance Corpn. Ltd. NCD (MD 29/09/2035) 0.50 7.35% Apollo Tyres Limited Maturity 20Th Oct 2023 0.50 Aditya Birla Fashion & Retail Ltd ZCB (MD 14/08/2021) 0.49 9.39% Power Finance Corporation Ltd NCD 0.48 (MD 27/08/2029) 0.48 8.45% IRFC NCD (MD 04/12/2028) 0.44		
8.90% SBI 10 Year Basel 3 Compliant Tier 2 SR 0.87 1(02/11/28) 0.85 9.55% Hindalco Industries Ltd. NCD (MD 25/04/2022) 0.85 6.40% NABARD NCD (MD 31/07/2023) 0.81 7.23% Power Finance Corpn. Ltd. NCD (MD 05/01/2027) 0.66 9.475% Aditya Birla Finance Ltd NCD G-8 0.61 9.05% Reliance Industries Ltd NCD (MD 17/10/2028) 0.60 9.35% Reliance Industries Ltd NCD (MD 17/10/2028) 0.50 7.34% Power Finance Corpn. Ltd. NCD (MD 29/09/2035) 0.50 7.50% Apollo Tyres Limited Maturity 20Th Oct 2023 0.50 Aditya Birla Fashion & Retail Ltd ZCB (MD 14/08/2021) 0.49 9.39% Power Finance Corporation Ltd NCD 0.48 (MD 27/08/2029) 0.48 8.45% IRFC NCD (MD 04/12/2028) 0.44		1
1(U2/11/28) 0.855 9.55% Hindalco Industries Ltd. NCD (MD 25/04/2022) 0.85 6.40% NABARD NCD (MD 31/07/2023) 0.81 7.23% Power Finance Corpn. Ltd. NCD (MD 05/01/2027) 0.66 9.475% Aditya Birla Finance Ltd NCD G-8 0.61 9.05% Reliance Industries Ltd NCD (MD 17/10/2028) 0.60 7.34% Power Finance Corpn. Ltd. NCD (MD 29/09/2035) 0.50 7.50% Apollo Tyres Limited Maturity 20Th Oct 2023 0.50 Aditya Birla Fashion & Retail Ltd ZCB (MD 14/08/2021) 0.49 9.39% Power Finance Corporation Ltd NCD 0.48 (MD 27/08/2029) 0.48 8.45% IRFC NCD (MD 04/12/2028) 0.44	8.90% SBI 10 Year Basel 3 Compliant Tier 2 SR	
6.40% NABARD NCD (MD 31/07/2023) 0.81 7.23% Power Finance Corpn. Ltd. NCD (MD 05/01/2027) (SR:155) 0.66 9.475% Aditya Birla Finance Ltd NCD 6-8 (MD 18/03/2022) 0.61 9.05% Reliance Industries Ltd NCD (MD 17/10/2028) 0.60 7.34% Power Finance Corpn. Ltd. NCD (MD 29/09/2035) 0.50 7.50% Apollo Tyres Limited Maturity 20Th 0ct 2023 0.50 7.50% Apollo Tyres Limited Maturity 20Th 0ct 2023 0.49 9.39% Power Finance Corporation Ltd NCD (MD 27/08/2029) 0.48 8.45% IRFC NCD (MD 04/12/2028) 0.48 8.27% Rural Electrification Corpn. Ltd. NCD 0.49		
7.23% Power Finance Corpn. Ltd. NCD (MD 05/01/2027) (SR:155) 0.66 9.475% Aditya Birla Finance Ltd NCD 6-8 (MD 18/03/2022) 0.61 9.05% Reliance Industries Ltd NCD (MD 17/10/2028) 0.60 7.34% Power Finance Corpn. Ltd. NCD (MD 29/09/2035) 0.50 7.50% Apollo Tyres Limited Maturity 20Th Oct 2023 0.50 Aditya Birla Fashion & Retail Ltd ZCB (MD 14/08/2021) 0.49 9.39% Power Finance Corporation Ltd NCD 0.48 (MD 27/08/2029) 0.48 8.45% IRFC NCD (MD 04/12/2028) 0.44 8.27% Rural Electrification Corpn. Ltd. NCD 0.44		
(Sk:155) 9.475% Aditya Birla Finance Ltd NCD G-8 0.61 9.475% Aditya Birla Finance Ltd NCD (MD 17/10/2028) 0.60 9.05% Reliance Industries Ltd NCD (MD 17/10/2028) 0.60 7.34% Power Finance Corpn. Ltd. NCD (MD 29/09/2035) 0.50 7.50% Apollo Tyres Limited Maturity 20Th Oct 2023 0.50 7.50% Apollo Tyres Limited Maturity 20Th Oct 2023 0.50 9.39% Power Finance Corporation Ltd NCD 0.49 9.39% Power Finance Corporation Ltd NCD 0.48 (MD 27/08/2029) 0.48 8.45% IRFC NCD (MD 04/12/2028) 0.44 8.27% Rural Electrification Corpn. Ltd. NCD 0.44	7.23% Power Finance Corpn. Ltd. NCD (MD 05/01/2027)	
9.05% Reliance Industries Ltd NCD (MD 17/10/2028) 0.60 7.34% Power Finance Corpn. Ltd. NCD (MD 29/09/2035) 0.50 7.50% Apollo Tyres Limited Maturity 20Th Oct 2023 0.50 Aditya Birla Fashion & Retail Ltd ZCB (MD 14/08/2021) 0.49 9.39% Power Finance Corporation Ltd NCD (MD 27/08/2029) 0.48 8.45% IRFC NCD (MD 04/12/2028) 0.44 8.27% Rural Electrification Corpn. Ltd. NCD 0.44	9.475% Aditya Birla Finance Ltd NCD G-8	
7.34% Power Finance Corpn. Ltd. NCD (MD 29/09/2035) 0.50 7.50% Apollo Tyres Limited Maturity 20Th Oct 2023 0.50 Aditya Birla Fashion & Retail Ltd ZCB (MD 14/08/2021) 0.49 9.39% Power Finance Corporation Ltd NCD (MD 27/08/2029) 0.48 8.45% IRFC NCD (MD 04/12/2028) 0.44 8.27% Rural Electrification Corpn. Ltd. NCD 0.44		
Aditya Birla Fashion & Retail Ltd ZCB (MD 14/08/2021) 0.49 9.39% Power Finance Corporation Ltd NCD 0.48 (MD 27/08/2029) 0.48 8.45% IRFC NCD (MD 04/12/2028) 0.44 8.27% Rural Electrification Corpon, Ltd. NCD 0.44		
9.39% Power Finance Corporation Ltd NCD 0.48 (MD 27/08/2029) 0.48 8.45% IRFC NCD (MD 04/12/2028) 0.44 8.27% Rural Electrification Corpo. Ltd. NCD 0.44		
(MD 27/08/2029) U.48 8.45% IRFC NCD (MD 04/12/2028) 0.44 8.27% Rural Electrification Corpo. Ltd. NCD VCD	· · · · ·	
8.45% IRFC NCD (MD 04/12/2028) 0.44 8.27% Rural Electrification Corpn. Ltd. NCD		0.48
0.27 YU RUIAL ELECTIFICATION CORPN. LTG. NUD	(MD 27/00/2023)	0 / /
(MD 06/02/2025) 0.43	8.45% IRFC NCD (MD 04/12/2028)	0.44

8.03% Power Finance Corporation Ltd NCD (MD 02/05/2026) (Put)	0.43
9.02% Rural Electrification Corpn. Ltd. NCD (MD 19/11/2022)	0.43
7.60% Axis Bank Ltd NCD (MD 20/10/2023)	0.42
8.15% Tata Steel Ltd NCD (MD 01/10/2026)	0.42
7.30% Power Grid Corporation NCD (MD 19/06/2027)	0.41
9.02% Tata Motors Ltd NCD (MD 10/12/2021)	0.41
9.60% Hindalco Industries Ltd. NCD (MD 02/08/2022)	0.40
8.39% NABARD NCD (MD 19/07/2021) Series 19D 7.5438% Kotak Mahindra Prime Ltd. NCD	0.40
(MD 08/01/2021)	0.39
8.72% Kotak Mahindra Bank Ltd NCD (MD 14/01/2022)	0.36
8.63% L&T Infra Debt Fund Ltd NCD (MD 07/01/2026) Series	0.35
8.57% Rural Electrification Corpn. Ltd. NCD (MD 21/12/2024)	0.35
7.75% LIC Housing Finance Ltd NCD (MD 23/11/2027)	0.34
Tr 353 7.95% LIC Housing Finance Ltd. NCD (MD 24/03/2022)	0.33
10.70% IRFC NCD (MD 11/09/2023)	0.32
Bharti Telecom Ltd. ZCB (MD 19/02/2021) Series 2	0.30
8.25% Indian Railway Fin Corp NCD (MD 28/02/2024)	0.28
9.25% Reliance Jio Infocomm Limited NCD	0.27
(MD 16/06/2024) 0.25% LIC Housing Einange Ltd NCD (MD 01/01/2022)	
9.25% LIC Housing Finance Ltd NCD (MD 01/01/2023) 8.48% Power Finance Corpn. Ltd. NCD (09/12/2024)	0.26
Series 124	0.26
8.00% Hindustan Petroleum Corp Ltd NCD (MD 25/04/2024)	0.26
7.55% Rural Electrification Corpn. Ltd. NCD (MD 11/05/2030)	0.25
7.60% ICICI Bank Ltd NCD (MD 07/10/2023)	0.25
8.25%Rural Electrification Co.Ltd GOI Serviced (MD 26/03/2030)	0.25
7.93% Power Finance Corpn. Ltd. NCD (MD 31/12/2029)	0.24
9.30% HDFC Ltd NCD (MD 18/01/2021)	0.24
8.78% Power Finance Corpn. Ltd. NCD (MD 15/11/2020)	0.24
9.15% ICICI Bank Ltd NCD (MD 31/12/2022) 8.93% Power Grid Corporation Of India Ltd NCD	0.20
(MD 20/10/2025)	0.20
8.82% Rural Electrification Corpn. Ltd. NCD (MD 12/04/2023)	0.19
8.70% Power Grid Corporation NCD (MD 15/07/2028) [C]	0.18
8.50% NHPC Ltd NCD SR-T STRRP J (MD 14/07/2028)	0.18
8.50% NHPC Ltd NCD SR-T STRRP K (MD 14/07/2029)	0.18
8.51% NABARD NCD (MD 19/12/2033) Series LTIF 3C 8.32% Power Grid Corporation Of India Ltd NCD	0.18
(MD 23/12/2025)	0.17
8.30% Rural Electrification Corpn. Ltd. NCD (MD 10/04/2025)	0.17
8.29% MTNL NCD (MD 28/11/2024) Series IV-D 2014	0.17
8.14% Nuclear Power Corpn Of India Ltd (MD 25/03/2026) SR-X	0.17
8.23% Rural Electrification Corpn. Ltd. NCD	0.17
(MD 23/01/2025) 7.86% LIC Housing Finance Ltd. NCD (MD 17/05/2027)	0.17
7.20% Power Grid Corporation NCD (MD 09/08/2027)	0.17
8.30% GAIL (India) Ltd.Ib NCD (MD 23/02/2023)	
Call - 23/0	0.16
9.35% Power Grid Corporation NCD (MD 29/08/2021)	0.16
7.44% Power Finance Corpn. Ltd. NCD (MD 11/06/2027)	0.16
8.02% BPCL Ltd NCD (MD 11/03/2024) 8.90% Indiabulls Housing Finance Ltd NCD SR. III B	0.16
(MD 26/09)	0.16
8.75% Aditya Birla Finance Ltd NCD (MD 24/06/2021) C4 FY2016	0.16
8.07% Energy Efficiency Services Ltd NCD STRPP B (MD 20/09/2)	0.16
9.60% LIC Housing Finance Ltd NCD (MD 07/03/2021).	0.16
8.25% Eid Parry India (MD 27/04/2021)	0.16
9.23% LIC Housing Finance Ltd NCD (MD 13/12/2022)	0.16
8.32% Power Grid Corporation Of India Ltd NCD (MD 23/12/2020)	0.16
9.75% Rural Electrification Corpn. Ltd. NCD	0.13
(MD 11/11/2021) 9.45% LIC Housing Finance Ltd NCD (MD 30/01/2022)	0.13
8.14% Nuclear Power Corpn Of India Ltd	0.13
(MD 25/03/2027) SR-XX 8.13% Power Grid Corporation NCD (MD 25/04/2025) [F]	0.13
8.13% Power Grid Corporation NCD (MD 25/04/2024) [E]	0.13
	0.13
8.13% Power Grid Corporation NCD (MD 25/04/2026) [G]	
8.13% Power Grid Corporation NCD (MD 25/04/2026) [G] 8.13% Power Grid Corporation NCD (MD 25/04/2023) [D] 8.85% Axis Bank NCD (MD 05/12/2024)	0.13

8.83% Export Import Bank Of India NCD (MD 09/01/2023)	0.12
HDFC Ltd. ZCB (MD 10/05/2021)Series P-010	0.12
8.49% L & T Infra Debt Fund Ltd NCD (MD 28/01/2025)	0.11
8.46% HDFC Ltd. NCD MD (15/06/2026)Put 15/07/2017 SR P - 16	0.10
Aditya Birla Fashion & Retail Ltd ZCB S-6 (MD 11/11/2022)	0.10
9.15% Export Import Bank Of India NCD (MD 05/09/2022)	0.09
9.75% Cholamandalam Invt And Fin Co Ltd NCD (MD 23/08/2028)	0.09
8.12% Export Import Bank Of India NCD (MD 25/04/2031) SR-T02	0.09
9.25% Power Grid Corporation Ltd NCD (MD 09/03/2027) 8.85% Power Finance Corpn. Ltd. NCD (MD 25/05/2029)	0.09
9.50% GRUH Finance Ltd NCD (MD 30/10/28) F 016	0.03
9.70% HDB Fin.Ser.Ltd NCD T-II S-2014I/1/7 Sub (MD 20/06/2024)	0.09
8.54% NHPC Ltd NCD (MD 26/11/2028) (SR S2)	0.09
8.54% NHPC Ltd NCD (MD 26/11/2029) (SR S2)	0.09
8.54% NHPC Ltd NCD (MD 26/11/2027) (SR S2)	0.09
9.30% India Infradebt Ltd NCD (MD 19/06/2024) Series I	0.09
8.54% NHPC Ltd NCD (MD 26/11/2025) (SR S2)	0.09
9.34% HDFC Ltd. NCD MD (28/08/2024) 8.54% NHPC Ltd NCD (MD 26/11/2026) (SR S2)	0.09
8.40% Nuclear Power Corp Of India Ltd (B)	0.09
(MD 28/11/2026) SE 8.65% India Infradebt Ltd NCD (MD 21/03/2026) Series II	0.09
8.15% Power Grid Corporation NCD (MD 09/03/2030).	0.09
8.50% NHPC Ltd NCD SR-T STRRP H (MD 14/07/2026)	0.09
9.20% Cholamandalam Invt And Fin Co Ltd NCD (MD 09/11/2023)	0.09
8.54% NHPC Ltd NCD (MD 26/11/2024) (SR S2)	0.09
8.49% NHPC Ltd NCD (MD 26/11/2024) (SR S1)	0.09
8.54% NHPC Ltd NCD (MD 26/11/2023) (SR S2)	0.09
8.60% Power Finance Corporation Ltd NCD (MD 07/08/2024) 4.00% NHDC Ltd NCD (MD 26/11/2022) (SD 51)	0.09
8.49% NHPC Ltd NCD (MD 26/11/2023) (SR S1) 8.15% Power Grid Corporation NCD (MD 09/03/2025)	0.09
7.93% Power Grid Corporation NCD (MD 09/05/2025) 7.93% Power Grid Corporation NCD (MD 20/05/2027) [K]	0.09
7.93% Power Grid Corporation NCD (MD 20/05/2027) [1]	0.09
9.15% Axis Bank NCD (MD 31/12/2022)	0.09
8.85% NHPC Ltd NCD (MD 11/02/2023) (SR R2)	0.09
8.80% Power Grid Corporation Of India Ltd NCD (MD 13/03/2023	0.09
7.93% Power Grid Corporation NCD (MD 20/05/2024) [H]	0.09
7.93% Power Grid Corporation NCD (MD 20/05/2026) [J]	0.09
8.54% Nuclear Power Corporation Of India Limited (MD 15/03/2)	0.08
8.54% NHPC Ltd NCD (MD 26/11/2022) (SR S2)	0.08
8.49% NHPC Ltd NCD (MD 26/11/2022) (SR S1) 9.30% Power Grid Corpn. Of India Ltd. NCD	0.08
(MD 28/06/2022) 7.25% Nuclear Power Corpn Of India Ltd	0.08
(MD 15/12/2031) SR-X 7 93% Power Grid Corporation NCD (MD 20/05/2023) [G]	
7.93% Power Grid Corporation NCD (MD 20/05/2023) [G] 9.55% Hindalco Industries Ltd. NCD (MD 27/06/2022)	0.08
7.25% Nuclear Power Corpn Of India Ltd (MD 15/12/2030) SR-X	0.08
(MD 15/12/2030) SR-X 7.25% Nuclear Power Corpn Of India Ltd (MD 15/12/2029) SR-X	0.08
(MD 15/12/2029) SR-X 7.25% Nuclear Power Corpn Of India Ltd (MD 15/12/2027) SR-X	0.08
(MD 15/12/2027) SK-A 7.25% Nuclear Power Corpn Of India Ltd (MD 15/12/2028) SR-X	0.08
7.25% HDFC Ltd NCD (MD 17/06/2030)	0.08
8.30% GAIL (India) Ltd.ID NCD (MD 23/02/2025) Call - 23/0	0.08
8.30% GAIL (India) Ltd.IC NCD (MD 23/02/2024) Call - 23/0	0.08
8.54% NHPC Ltd NCD (MD 26/11/2021) (SR S2)	0.08
7.85% Indian Hotels Co Ltd (MD 15/04/2022) S-1	0.08
9.70% Power Finance Corpn. Ltd. NCD (MD 09/06/2021)	0.08
8.32% Power Grid Corporation Of India Ltd NCD (MD 23/12/2030)	0.08
9.18% Power Finance Corporation Ltd NCD (MD 15/04/2021)	0.08
8.93% NTPC Ltd NCD (MD 19/01/2021)	0.08
8.54% NHPC Ltd NCD (MD 26/11/2020) (SR S2)	0.08
7.93% Power Grid Corporation NCD (MD 20/05/2028) [L]	0.08
8.40% Nuclear Power Corp Of India Ltd (D) (MD 28/11/2028) SE	0.08

8.50% ILC Housing Finance Ltd. NCD (MD 24/02/2025)0.08Put Option9.25% Hower Grid Corporation NCD (MD 26/12/2020)0.079.25% ILC Housing Finance Ltd NCD (MD 12/11/2022)0.079.50 HDFC Ltd. NCD (MD 04/07/2022)0.079.5% Hower Finance Corporation Ltd (MD 25/03/2028)0.0610.90% AU Small Finance Bank Limited NCD0.06(MD 30/05/2025)0.059.48% Red Ltd. NCD (MD 10/08/2021)0.059.48% Red Ltd. NCD (MD 10/08/2021)0.059.35% Rural Electrification Corpn. Ltd. NCD0.059.48% Red Ltd. NCD (MD 10/08/2021)0.058.55% Power Finance Corp. Ltd. NCD (9/12/2021)0.058.55% Power Finance Corpn. Ltd. NCD (9/12/2021)0.058.50% NHPC Ltd NCD SR-T STRPL L(MD 14/07/2030)0.048.13% Power Grid Corporation NCD (MD 25/04/2023) [L1]0.048.13% Power Grid Corporation NCD (MD 25/04/2023) [L1]0.048.13% Power Grid Corporation NCD (MD 25/04/2023) [L1]0.048.13% Power Grid Corporation NCD (MD 25/04/2023) [L1]0.049.13% Power Grid Corporation NCD (MD 25/04/2023) [L1]0.039.05% Power Finance Corporation NCD (MD 25/04/2023) [L1]0.039.05% Power Finance Corporation CI (MD 20/07/2022)0.039.05% Power Finance Corporation CI (MD 20/07/2022)0.039.		
Put Dyton 9.25% Power Grid Corporation NCD (MD 25/12/2020) 0.07 9.25% LC Housing Finance Ltd NCD (MD 12/11/2022) 0.07 9.54 NDPC Ltd, NCD (MD 04/07/2022) 0.07 7.53% Ultratech Cement Ltd NCD (MD 21/08/2026) 0.06 10.90% AU Small Finance Bank Limited NCD 0.06 (MD 30/05/2025) 0.05 9.48% Power Finance Corporation Ltd (MD 25/03/2028) 0.05 9.48% Rec Ltd. NCD (MD 10/08/2021) 0.05 9.35% Rural Electrification Corpn. Ltd. NCD 0.05 8.49% Baje Finance Corp Of India Ltd (E) 0.05 8.59% NHPC Ltd NCD SR-T STRPP L (MD 14/07/2030) 0.04 8.13% Power Grid Corporation NCD (MD 25/04/2031) [L] 0.04 8.13% Power Grid Corporation NCD (MD 25/04/2029) [J] 0.04 8.13% Power Grid Corporation NCD (MD 25/04/2029) [J] 0.04 8.13% Power Grid Corporation NCD (MD 25/04/2029) [J] 0.04 8.13% Power Grid Corporation NCD (MD 25/04/2029) [J] 0.04 9.13% Power Grid Corporation NCD (MD 25/04/2029) [J] 0.04 9.3% State Bank Of India NCD (MD 16/03/2026) 0.03 Call 16/03/202 0.03 9.3% State Bank Of India NCD (MD 07/02/2020) <	-	0.08
9.25% LIC Housing Finance Ltd NCD (MD 12/11/2022)0.079.50 HDPC Ltd. NCD (MD 04/07/2022)0.079.54% HDPC Ltd. NCD (MD 21/08/2026)0.0610.90% AU Small Finance Bank Limited NCD(MD 32/05/2025)8.45% Bajaj Finance Limited Sub Tier II NCD0.059.48% Rec Ltd. NCD (MD 10/08/2021)0.059.48% Rec Ltd. NCD (MD 10/08/2021)0.058.45% Bajaj Finance Limited Sub Tier II NCD0.058.40% Nuclear Power Corp Of India Ltd (E)0.058.55% Power Finance Corpn. Ltd. NCD (09/12/2021)0.058.55% NHPC Ltd NCD SR-T STRP L (MD 14/07/2030)0.048.13% Power Grid Corporation NCD (MD 25/04/2023) [L]0.048.13% Power Grid Corporation NCD (MD 25/04/2023) [L]0.049.13% Power Grid Corporation Ltd NCD (MD 13/03/2022)0.030.11 16/03/2020.031.116/03/2020.039.13% Power Grid Corporation Ltd NCD (MD 07/02/2022)0.039.13% Power Grid Corporation Of India Ltd NCD0.039.13% Power Grid Corporation Of India Ltd NCD0.039.13% Power Grid Corporation Of India Ltd NCD0.039.33% Power Grid Corporation Of India Ltd NCD0.039.33% Pow		
9.50 HDFC Ltd. NCD (MD 04/07/2022)0.077.53% Ultratech Cement Ltd NCD (MD 21/08/2026)0.0610.90% AU Small Finance Carporation Ltd (MD 25/03/2028)0.068.45% Bajaj Finance Limited Sub Tier II NCD0.059.48% Rec Ltd. NCD (MD 10/08/2021)0.059.48% Rec Ltd. NCD (MD 10/08/2021)0.058.40% Nuclear Power Carp Of India Ltd (E)0.058.40% Nuclear Power Carp Of India Ltd (E)0.058.55% Power Finance Carpn. Ltd. NCD (09/12/2021)0.058.55% Power Finance Carpn. Ltd. NCD (09/12/2021)0.048.13% Power Grid Corporation NCD (MD 25/04/2030) [K]0.048.13% Power Grid Corporation NCD (MD 25/04/2023) [L]0.048.13% Power Grid Corporation NCD (MD 25/04/2023) [L]0.049.35% State Bank Of India NCD (MD 16/03/2026)0.039.45% State Bank Of India NCD (MD 16/03/2026)0.039.45% State Bank Of India NCD (MD 16/03/2026)0.039.45% State Bank Of India NCD (MD 07/02/2022)0.039.05% Power Grid Corporation Of India Ltd NCD0.039.05% Power Grid Corporation Of India Ltd NCD0.039.05% Power Grid Corporation Of India Ltd NCD0.039.35% Power Grid Corporation Of India Ltd NCD0.039.35% Power Grid Corporation Of India Ltd NCD0.039.35% Power Grid Corporation Of India Ltd NCD0.020.010 (MD 20/10/2023)0.02 <td></td> <td></td>		
7.53% Ultratech Cement Ltd NCD (MD 21/08/2026)0.078.94% Power Finance Corporation Ltd (MD 25/03/2028)0.0610.90% AUS mall Finance Bank Limited NCD0.058.45% Bajaj Finance Limited Sub Tier II NCD0.059.35% Rural Electrification Corpn. Ltd. NCD0.059.35% Rural Electrification Corpn. Ltd. NCD0.058.40% Nuclear Power Corp Of India Ltd (E)0.058.55% Power Finance Corpn. Ltd. NCD (09/12/2021)0.058.55% Power Finance Corpn. Ltd. NCD (09/12/2021)0.048.13% Power Grid Corporation NCD (MD 25/04/2023) [L]0.048.13% Power Grid Corporation NCD (MD 25/04/2023) [L]0.049.35% State Bank Of India NCD (MD 15/03/2026)0.030.310.030.039.05% State Bank Of India NCD (MD 16/03/2026)0.030.0310.030.039.05% State Bank Of India NCD (MD 16/03/2026)0.030.0310.030.039.05% State Bank Of India NCD (MD 07/02/2022)0.030.0320.030.039.03% Power Grid Corporation Of India Ltd NCD0.030.0320.030.039.03% Power Grid Corporation Of India Ltd NCD0.030.030.030.030.0330.0340.030.0340.030.030.0350.0320.030.0340.0320.03 <td>-</td> <td></td>	-	
8.94% Power Finance Corporation Ltd (MD 25/03/2028)0.0610.90% AU Small Finance Bank Limited NCD (MD 30/05/2025)0.058.45% Bajaj Finance Limited Sub Tier II NCD (MD 24/02/2026)0.059.48% Rec Ltd. NCD (MD 10/08/2021)0.059.35% Rural Electrification Corpn. Ltd. NCD (MD 28/11/2029) SE0.058.40% Nuclear Power Corp Of India Ltd (E) (MD 28/11/2029) SE0.058.55% NHPC Ltd NCD SR-T STRRP L (MD 14/07/2030)0.048.13% Power Grid Corporation NCD (MD 25/04/2031) [L]0.048.13% Power Grid Corporation NCD (MD 25/04/2023) [I]0.048.13% Power Grid Corporation NCD (MD 25/04/2023) [I]0.049.13% Power Grid Corporation NCD (MD 25/04/2023) [I]0.049.13% Power Grid Corporation NCD (MD 16/03/2026)0.030.030.039.45% State Bank Of India NCD (MD 16/03/2026)0.030.030.030.1116/03/2020.030.030.030.040.039.57% IRFC NCD (MD 31/05/2021)0.030.030.030.030.030.040.030.050.030.050.030.030.030.030.030.040.030.050.030.050.030.060.030.070.030.080.03		
10.90% AU Small Finance Bank Limited NCD (M0 29/05/2025)0.06845% Bajd Finance Limited Sub Tier II NCD (M0 29/09/2026)0.059.48% Rec Ltd. NCD (M0 10/08/2021)0.059.35% Rural Electrification Corpn. Ltd. NCD (M0 15/05/2022)0.058.40% Nuclear Power Corp Of India Ltd (E) (M0 28/11/2029) SE0.058.55% Power Finance Corpn. Ltd. NCD (09/12/2021) Series 1240.058.55% Power Finance Corpn Ltd. NCD (09/12/2021) Series 1240.048.13% Power Grid Corporation NCD (MD 25/04/2023) [L]0.048.13% Power Grid Corporation NCD (MD 25/04/2023) [L]0.048.13% Power Grid Corporation NCD (MD 25/04/2023) [J]0.048.13% Power Grid Corporation NCD (MD 25/04/2023) [J]0.048.13% Power Grid Corporation NCD (MD 25/04/2023) [J]0.049.47% Power Grid Corporation NCD (MD 25/04/2023) [J]0.049.47% Power Grid Corporation NCD (MD 25/04/2023) [J]0.049.47% Power Grid Corporation Ltd NCD (MD 16/03/2026) CO0.039.05% Exter Bank Of India NCD (MD 16/03/2026) CO0.039.1116/03/2020.039.03% Exter Bank Of India NCD (MD 07/02/2022)0.039.03% Export Import Bank Of India Ltd NCD (MD 20/10/2028)0.039.03% Export Import Bank Of India Ltd NCD (MD 20/10/2028)0.039.33% Power Grid Corporation Of India Ltd NCD (MD 20/10/2024)0.038.93% Power Grid Corporation Of India Ltd NCD (MD 20/10/2024)0.038.93% Power Grid Corporation Of India Ltd NCD (MD 20/10/2024)0.038.93% Power Grid Corporation Of India Ltd NCD (MD 20/10/		
(M0 30/05/2025)UUe8.45% Bajaj Finance Limited Sub Tier II NCD (M0 29/09/2026)0.059.48% Rec Ltd. NCD (MD 10/08/2021)0.059.35% Rural Electrification Corpn. Ltd. NCD (MD 15/06/2022)0.058.40% Nuclear Power Corp Of India Ltd (E) (MD 28/11/2029) SE0.058.55% Power Finance Corpn. Ltd. NCD (09/12/2021) Series 1240.058.50% NHPC Ltd NCD SR-T STRRP L (MD 14/07/2030)0.048.13% Power Grid Corporation NCD (MD 25/04/2031) [L]0.048.13% Power Grid Corporation NCD (MD 25/04/2029) [J]0.048.13% Power Grid Corporation NCD (MD 15/03/2020)0.039.47% Power Grid Corporation NCD (MD 15/03/2026)0.039.1116/03/2020.039.45% State Bank Of India NCD (MD 16/03/2026)0.030.03Sp% State Bank Of India NCD (MD 16/03/2026)0.030.03Sp% Neure Grid Corporation CI India Ltd NCD0.039.03% Export Import Bank Of India Ltd NCD0.039.03% Power Grid Corporation Of India Ltd NCD0.039.35% Power Grid Corporation Of India Ltd NCD0.039.39% Power Grid Corporation Of India Ltd NCD0.030.038.93% Power Grid Corporation Of India Ltd NCD0.030.038.93% Power Grid Corporation Of India Ltd NCD0.030.038.93% Power Grid Corporation Of India Ltd NCD0.020.038.93% Power Grid C		
(MD 29/09/2026)0.059.48% Rec Ltd, NCD (MD 10/08/2021)0.059.35% Rural Electrification Corpn. Ltd. NCD0.058.40% Nuclear Power Corp Of India Ltd (E)0.058.55% Power Finance Corpn. Ltd. NCD (09/12/2021)0.058.55% Power Finance Corpn. Ltd. NCD (09/12/2021)0.048.13% Power Grid Corporation NCD (MD 25/04/2031) [L]0.048.13% Power Grid Corporation NCD (MD 25/04/2031) [L]0.048.13% Power Grid Corporation NCD (MD 25/04/2028) [I]0.048.13% Power Grid Corporation NCD (MD 25/04/2021) [M]0.048.13% Power Grid Corporation NCD (MD 25/04/2021) [M]0.048.13% Power Grid Corporation NCD (MD 25/04/2021) [M]0.049.45% State Bank Of India NCD (MD 16/03/2022)0.039.45% State Bank Of India NCD (MD 16/03/2026)0.03Call 16/03/2020.039.45% State Bank Of India NCD (MD 16/03/2026)0.039.65% State Bank Of India NCD (MD 07/02/2022)0.039.65% State Bank Of India Ltd NCD0.03(MD 20/10/2029)0.038.93% Power Grid Corporation Of India Ltd NCD0.03(MD 20/10/2029)0.038.93% Power Grid Corporation Of India Ltd NCD0.03(MD 20/10/2024)0.038.93% Power Grid Corporation Of In	(MD 30/05/2025)	0.06
IMD 29/09/2026) 9.43% Rec Ltd. NCD (MD 10/08/2021) 0.05 9.43% Rec Ltd. NCD (MD 10/08/2021) 0.05 8.40% Nuclear Power Corp 0f India Ltd (E) 0.05 8.40% Nuclear Power Corp 0f India Ltd (E) 0.05 8.55% Power Finance Corpn. Ltd. NCD (09/12/2021) 0.04 8.50% NHPC Ltd NCD SR-T STRRP L (MD 14/07/2030) 0.04 8.13% Power Grid Corporation NCD (MD 25/04/2031) [L] 0.04 8.13% Power Grid Corporation NCD (MD 25/04/2028) [J] 0.04 8.13% Power Grid Corporation NCD (MD 25/04/2027) [H] 0.04 8.13% Power Grid Corporation NCD (MD 25/04/2027) [H] 0.04 9.47% Power Grid Corporation NCD (MD 15/03/2022) 0.04 9.47% Power Grid Corporation NCD (MD 16/03/2026) 0.03 0.05% Power Finance Corpon. Ltd. NCD (J5/12/2020) 0.03 2.41 16/03/202 0.03 9.45% State Bank Of India NCD (MD 16/03/2026) 0.03 2.611 16/03/202 0.03 9.09% Export Import Bank Of India Ltd NCD 0.03 9.09% Export Import Bank Of India Ltd NCD 0.03 9.09% Export Import Bank Of India Ltd NCD 0.03 (MD 20/10/2029) 0.03	8.45% Bajaj Finance Limited Sub Tier II NCD	0.05
9.35% Rural Electrification Corpn. Ltd. NCD (MD 15/06/2022)0.058.40% Nuclear Power Corp Of India Ltd (E) (MD 28/11/2029) SE0.058.55% MPC Ltd NCD SR-T STRRP L (MD 14/07/2030)0.048.13% Power Grid Corporation NCD (MD 25/04/2030) [K]0.048.13% Power Grid Corporation NCD (MD 25/04/2030) [K]0.048.13% Power Grid Corporation NCD (MD 25/04/2028) [I]0.048.13% Power Grid Corporation NCD (MD 25/04/2029) [J]0.048.13% Power Grid Corporation NCD (MD 25/04/2029) [J]0.048.13% Power Grid Corporation NCD (MD 25/04/2027) [H]0.049.47% Power Grid Corporation NCD (MD 15/02/2022)0.049.47% Power Grid Corporation Ltd NCD (MD 17/02/2022)0.049.47% Power Grid Corporation Ltd NCD (MD 16/03/2026)0.031.61/03/2020.039.55% Sundaram Home Finance Ltd NCD0.039.00% Export Import Bank Of India NCD (MD 07/02/2022)0.039.00% Export Import Bank Of India Ltd NCD0.03(MD 20/10/2029)0.038.93% Power Grid Corporation Of India Ltd NCD0.03(MD 20/10/2029)0.038.93% Power Grid Corporation Of India Ltd NCD0.03(MD 20/10/2025)0.038.93% Power Grid Corporation Of India Ltd NCD0.03(MD 20/10/2025)0.038.93% Power Grid Corporation Of India Ltd NCD0.03(MD 20/10/2023)0.038.93% Power Grid Corporation Of India Ltd NCD0.03(MD 20/10/2023)0.028.93% Power Grid Corporation Of India Ltd NCD0.02(MD 20/10/2023)0	(MD 29/09/2026)	0.05
(MD 15/06/2022)0.058.40% Nuclear Power Corp Of India Ltd (E)0.05(MD 28/11/2029) SE0.058.55% Power Finance Corpn. Ltd. NCD (09/12/2021)0.048.13% Power Grid Corporation NCD (MD 25/04/2030) [L]0.048.13% Power Grid Corporation NCD (MD 25/04/2028) [I]0.048.13% Power Grid Corporation NCD (MD 25/04/2029) [J]0.048.13% Power Grid Corporation NCD (MD 25/04/2029) [J]0.048.13% Power Grid Corporation NCD (MD 25/04/2029) [J]0.048.13% Power Grid Corporation NCD (MD 25/04/2027)0.049.45% State Bank Of India NCD (MD 16/03/2020)0.03Call 16/03/2020.039.45% State Bank Of India NCD (MD 16/03/2026)0.03Call 16/03/2020.039.5% State Bank Of India NCD (MD 16/03/2026)0.039.09% Export Import Bank Of India NCD (MD 07/02/2022)0.039.09% Export Import Bank Of India NCD (MD 07/02/2022)0.039.09% Export Import Bank Of India Ltd NCD0.03(MD 20/10/2029)0.038.93% Power Grid Corporation Of India Ltd NCD0.03(MD 20/10/2029)0.038.93% Power Grid Corporation Of India Ltd NCD0.03(MD 20/10/2024)0.038.93% Power Grid Corporation Of India Ltd NCD0.03(MD 20/10/2024)0.038.93% Power Grid Corporation Of India Ltd NCD0.03(MD 20/10/2024)0.038.93% Power Grid Corporation Of India Ltd NCD0.02(MD 20/10/2021)0.028.93% Power Grid Corporation Of India Ltd NCD0.028		0.05
8.40% Nuclear Power Corp Of India Ltd (E) (MD 28/11/2029) SE0.058.55% Power Finance Corpn. Ltd. NCD (09/12/2021) Series 1240.058.50% NHPC Ltd NCD SR-T STRRP L (MD 14/07/2030) R.13% Power Grid Corporation NCD (MD 25/04/2031) [L]0.048.13% Power Grid Corporation NCD (MD 25/04/2029) [J]0.048.13% Power Grid Corporation NCD (MD 25/04/2029) [J]0.048.13% Power Grid Corporation NCD (MD 25/04/2029) [J]0.048.13% Power Grid Corporation NCD (MD 25/04/2027) [H]0.049.47% Power Grid Corporation Ltd NCD (MD 31/03/2020)0.049.47% Power Finance Corpn. Ltd. NCD (MD 15/02/2020)0.039.47% Power Finance Corpn. Ltd. NCD (MD 15/02/2020)0.039.45% State Bank Of India NCD (MD 16/03/2026)0.039.45% State Bank Of India NCD (MD 16/03/2026)0.039.45% State Bank Of India NCD (MD 16/03/2026)0.039.09% Export Import Bank Of India Ltd NCD0.039.09% Export Import Bank Of India Ltd NCD0.039.09% Export Import Bank Of India Ltd NCD0.039.09% Export Import Bank Of India Ltd NCD0.03(MD 20/10/2029)0.038.93% Power Grid Corporation Of India Ltd NCD0.03(MD 20/10/2024)0.038.93% Power Grid Corporation Of India Ltd NCD0.03(MD 20/10/2025)0.038.93% Power Grid Corporation Of India Ltd NCD0.03(MD 20/10/2024)0.038.93% Power Grid Corporation Of India Ltd NCD0.03(MD 20/10/2025)0.028.93% Power Grid Corporation Of India Ltd NCD0.03(0.05
(MD 28/11/2029) SE 0.05 8.55% Power Finance Corpn. Ltd. NCD (09/12/2021) 0.05 S.59% NHPC Ltd NCD SR-T STRRP L (MD 14/07/2030) 0.04 8.13% Power Grid Corporation NCD (MD 25/04/2030) [K] 0.04 8.13% Power Grid Corporation NCD (MD 25/04/2028) [I] 0.04 8.13% Power Grid Corporation NCD (MD 25/04/2029) [J] 0.04 8.13% Power Grid Corporation NCD (MD 25/04/2027) [H] 0.04 8.13% Power Grid Corporation NCD (MD 25/04/2027) [D] 0.04 9.47% Power Grid Corporation NCD (MD 15/03/2022) 0.04 9.05% Power Finance Corp. Ltd. NCD (D3/103/2022) 0.04 9.05% State Bank Of India NCD (MD 16/03/2026) 0.03 call 16/03/202 0.03 9.05% State Bank Of India NCD (MD 16/03/2026) 0.03 9.05% West Finance Corporation CI India Ltd NCD 0.03 9.05% Power Grid Corporation Of India Ltd NCD 0.03 9.03% Power Grid Corporation Of India Ltd NCD 0.03 9.03% Power Grid Corporation Of India Ltd NCD 0.03 9.33% Power Grid Corporation Of India Ltd NCD 0.03 8.33% Power Grid Corporation Of India Ltd NCD 0.03 MD 20/10/2021) 0.03 <		
8.55% Power Finance Corpn. Ltd. NCD (09/12/2021)0.05Series 1240.048.13% Power Grid Corporation NCD (MD 25/04/2030) [K]0.048.13% Power Grid Corporation NCD (MD 25/04/2028) [I]0.048.13% Power Grid Corporation NCD (MD 25/04/2028) [I]0.048.13% Power Grid Corporation NCD (MD 25/04/2027) [H]0.048.13% Power Grid Corporation NCD (MD 25/04/2027) [H]0.049.13% Power Grid Corporation NCD (MD 25/04/2027) [H]0.049.47% Power Grid Corporation NCD (MD 16/03/2020)0.0320.5% State Bank Of India NCD (MD 16/03/2026)0.0320.11 16/03/2020.0321.11 16/03/2020.0324.15(03/2020.039.5% State Bank Of India NCD (MD 16/03/2026)0.0320.0% Export Import Bank Of India NCD (MD 07/02/2022)0.039.0% Finance Corporation Cf India Ltd NCD0.039.0% Finance Corporation Of India Ltd NCD0.039.3% Power Grid Corporation Of India Ltd NCD0.038.33% Power Grid Corporation Of India Ltd NCD0.03 </td <td></td> <td>0.05</td>		0.05
Series 124U.058.50% NHPC Ltd NCD SR-T STRPL L (MD 14/07/2030)0.048.13% Power Grid Corporation NCD (MD 25/04/2031) [L]0.048.13% Power Grid Corporation NCD (MD 25/04/2032) [I]0.048.13% Power Grid Corporation NCD (MD 25/04/2029) [J]0.048.13% Power Grid Corporation NCD (MD 25/04/2029) [J]0.048.13% Power Grid Corporation NCD (MD 25/04/2029) [J]0.049.47% Power Grid Corporation NCD (MD 25/04/2027)0.049.47% Power Grid Corporation Ltd NCD (MD 16/03/2027)0.049.05% State Bank Of India NCD (MD 16/03/2026)0.032.11 16/03/2020.039.45% State Bank Of India NCD (MD 16/03/2026)0.032.11 16/03/2020.039.05% State Bank Of India NCD (MD 07/02/2022)0.039.05% State Bank Of India NCD (MD 07/02/2022)0.039.07% Sundaram Home Finance Ltd NCD0.039.07% IRFC NCD (MD 31/05/2021)0.039.03% Power Finance Corporation Of India Ltd NCD0.038.93% Power Grid Corporation Of India Ltd NCD0.03(MD 20/10/2025)0.038.93% Power Grid Corporation Of India Ltd NCD0.02(MD 20/10/2024)0.038.93% Power Grid Corporation Of India Ltd NCD0.02(MD 20/10/2025)0.02<		
8.50% NHPC Ltd NCD SR-T STRRP L (MD 14/07/2030) 0.04 8.13% Power Grid Corporation NCD (MD 25/04/2030) [K] 0.04 8.13% Power Grid Corporation NCD (MD 25/04/2028) [I] 0.04 8.13% Power Grid Corporation NCD (MD 25/04/2028) [I] 0.04 8.13% Power Grid Corporation NCD (MD 25/04/2029) [J] 0.04 8.13% Power Grid Corporation NCD (MD 25/04/2027) [H] 0.04 9.47% Power Grid Corporation Ltd NCD (MD 17/02/2020) 0.04 9.05% Power Finance Corp. Ltd. NCD (J5/12/2020) 0.03 Call 16/03/202 0.03 9.45% State Bank 0f India NCD (MD 16/03/2026) 0.03 9.05% Power Finance Corp. Ltd. NCD (MD 07/02/2022) 0.03 9.05% State Bank 0f India NCD (MD 07/02/2022) 0.03 9.05% Export Import Bank 0f India Ltd NCD (MD 07/02/2022) 0.03 9.03% Power Grid Corporation 0f India Ltd NCD (MD 20/10/2029) 0.03 8.93% Power Grid Corporation 0f India Ltd NCD (MD 20/10/2029) 0.03 8.93% Power Grid Corporation 0f India Ltd NCD (MD 20/10/2024) 0.03 8.93% Power Grid Corporation 0f India Ltd NCD (MD 20/10/2024) 0.03 8.93% Power Grid Corporation 0f India Ltd NCD (MD 20/10/2024) 0.03 8.93% Power Grid Corporation 0f India L	,	0.05
8.13% Power Grid Corporation NCD (MD 25/04/2030) [K] 0.04 8.13% Power Grid Corporation NCD (MD 25/04/2039) [K] 0.04 8.13% Power Grid Corporation NCD (MD 25/04/2029) [J] 0.04 8.13% Power Grid Corporation NCD (MD 25/04/2027) [J] 0.04 8.13% Power Grid Corporation Ltd NCD (MD 15/04/2027) 0.04 9.47% Power Grid Corporation Ltd NCD (MD 15/12/2020) 0.04 9.95% State Bank Of India NCD (MD 16/03/2026) 0.03 call 16/03/202 0.03 9.45% State Bank Of India NCD (MD 16/03/2026) 0.03 series 315 13/02/2023 0.03 9.05% Export Import Bank Of India NCD (MD 07/02/2022) 0.03 9.57% IRFC NCD (MD 31/05/2021) 0.03 9.03% Power Grid Corporation Of India Ltd NCD 0.03 (MD 20/10/2029) 0.03 8.93% Power Grid Corporation Of India Ltd NCD 0.03 (MD 20/10/2027) 0.03 8.93% Power Grid Corporation Of India Ltd NCD 0.03 (MD 20/10/2027) 0.03 8.93% Power Grid Corporation Of India Ltd NCD 0.03 (MD 20/10/2023) 0.03 8.93% Power Grid Corporation Of India Ltd NCD 0.03 (MD 20/10/2021) 0.03		0.04
8.13% Power Grid Corporation NCD (MD 25/04/2028) [I] 0.04 8.13% Power Grid Corporation NCD (MD 25/04/2028) [I] 0.04 8.13% Power Grid Corporation NCD (MD 25/04/2027) [J] 0.04 8.13% Power Grid Corporation NLD (MD 25/04/2027) [J] 0.04 9.47% Power Grid Corporation Ltd NCD (MD 13/03/2022) 0.04 9.95% State Bank 0f India NCD (MD 16/03/2026) 0.03 Call 16/03/202 0.03 9.45% State Bank 0f India NCD (MD 16/03/2026) 0.03 call 16/03/202 0.03 9.05% Export Import Bank 0f India NCD (MD 07/02/2022) 0.03 9.05% FRENCD (MD 31/05/2021) 0.03 9.05% IRFC NCD (MD 31/05/2021) 0.03 9.05% IRFC NCD (MD 31/05/2021) 0.03 9.03% Power Grid Corporation 0f India Ltd NCD 0.03 (MD 20/10/2029) 0.03 8.33% Power Grid Corporation 0f India Ltd NCD 0.03 (MD 20/10/2024) 0.03 8.33% Power Grid Corporation 0f India Ltd NCD 0.03 (MD 20/10/2024) 0.03 8.33% Power Grid Corporation 0f India Ltd NCD 0.03 (MD 20/10/2024) 0.03 8.33% Power Grid Corporation 0f India Ltd NCD 0.03 (
8.13% Power Grid Corporation NCD (MD 25/04/2029) [J] 0.04 8.13% Power Grid Corporation NCD (MD 25/04/2027) [J] 0.04 8.13% Power Grid Corporation NCD (MD 25/04/2027) [J] 0.04 9.47% Power Grid Corporation Ltd NCD (MD 31/03/2022) 0.04 9.47% Power Grid Corporation Ltd NCD (MD 31/03/2022) 0.04 9.5% State Bank 0f India NCD (MD 16/03/2026) 0.03 call 16/03/202 0.03 9.45% State Bank 0f India NCD (MD 16/03/2026) 0.03 9.00% Export Import Bank 0f India NCD (MD 07/02/2022) 0.03 9.00% Export Import Bank 0f India NCD (MD 07/02/2022) 0.03 9.5% IRFC NCD (MD 31/05/2021) 0.03 9.5% IRFC NCD (MD 31/05/2021) 0.03 9.5% IRFC NCD (MD 31/05/2021) 0.03 8.93% Power Grid Corporation 0f India Ltd NCD 0.03 (MD 20/10/2029) 8.93% 8.93% Power Grid Corporation 0f India Ltd NCD 0.03 (MD 20/10/2026) 0.03 8.93% Power Grid Corporation 0f India Ltd NCD 0.03 (MD 20/10/2024) 0.03 8.93% Power Grid Corporation 0f India Ltd NCD 0.03 (MD 20/10/2023) 0.02 8.93% Power Grid Corporation 0f India Ltd NCD 0.		
8.13% Power Grid Corporation NCD (MD 25/04/2027) [J] 0.04 8.13% Power Grid Corporation NCD (MD 25/04/2027) [J] 0.04 9.47% Power Grid Corporation Ltd NCD (MD 31/03/2022) 0.04 9.45% Power Finance Corpn. Ltd. NCD (15/12/2020) 0.03 2.611 16/03/202 0.03 9.45% State Bank 0f India NCD (MD 16/03/2026) 0.03 2.611 16/03/202 0.03 9.45% State Bank 0f India NCD (MD 16/03/2026) 0.03 9.65% State Bank 0f India NCD (MD 07/02/2022) 0.03 9.05% Export Import Bank 0f India NCD (MD 07/02/2022) 0.03 9.05% HFC NCD (MD 31/05/2021) 0.03 9.05% Power Grid Corporation 0f India Ltd NCD 0.03 (MD 20/10/2029) 0.03 8.33% Power Grid Corporation 0f India Ltd NCD 0.03 (MD 20/10/2027) 0.03 8.33% Power Grid Corporation 0f India Ltd NCD 0.03 (MD 20/10/2024) 0.03 8.33% Power Grid Corporation 0f India Ltd NCD 0.03 (MD 20/10/2024) 0.03 8.33% Power Grid Corporation 0f India Ltd NCD 0.03 (MD 20/10/2023) 0.02 8.33% Power Grid Corporation 0f India Ltd NCD 0.03 (MD 20/10		0.04
7.52% NHPC Ltd NCD SR-V2 STRRP E (MD 06/06/2027)0.049.47% Power Grid Corporation Ltd NCD (MD 31/03/2022)0.049.95% State Bank 0f India NCD (MD 16/03/2026)0.03Call 16/03/2020.039.45% State Bank 0f India NCD (MD 16/03/2026)0.03Call 16/03/2020.039.45% State Bank 0f India NCD (MD 16/03/2026)0.03Series 315 13/02/20230.039.00% Export Import Bank 0f India NCD (MD 07/02/2022)0.039.07% IRFC NCD (MD 31/05/2021)0.03Power Finance Corporation 0f India Ltd NCD0.03(MD 20/10/2029)0.038.93% Power Grid Corporation 0f India Ltd NCD0.03(MD 20/10/2029)0.038.93% Power Grid Corporation 0f India Ltd NCD0.03(MD 20/10/2026)0.038.93% Power Grid Corporation 0f India Ltd NCD0.03(MD 20/10/2027)0.038.93% Power Grid Corporation 0f India Ltd NCD0.03(MD 20/10/2024)0.038.93% Power Grid Corporation 0f India Ltd NCD0.03(MD 20/10/2023)0.038.84% Power Finance Corporation 1 India Ltd NCD0.02(MD 20/10/2021)0.028.93% Power Grid Corporation 0f India Ltd NCD0.02(MD 20/10/2021)0.028.93% Power Grid Corporation 0f India Ltd NCD0.03(MD 20/10/2021)0.028.93% Power Grid Corporation 0f India Ltd NCD0.02(MD 20/10/2021)0.028.93% Power Grid Corporation 0f India Ltd NCD0.02(MD 20/10/2021)0.028.93% Power	8.13% Power Grid Corporation NCD (MD 25/04/2029) [J]	0.04
9.47% Power Grid Corporation Ltd NCD (MD 31/03/2022)0.049.95% State Bank 0f India NCD (MD 16/03/2026) Call 16/03/2020.039.45% State Bank 0f India NCD (MD 16/03/2026) Call 16/03/2020.039.45% State Bank 0f India NCD (MD 16/03/2026) Call 16/03/2020.039.45% State Bank 0f India NCD (MD 07/02/2022)0.039.00% Export Import Bank 0f India NCD (MD 07/02/2022)0.039.07% IRFC NCD (MD 31/05/2021)0.039.07% IRFC NCD (MD 31/05/2021)0.038.33% Power Grid Corporation 1Ld Tx SR-19 ZCB (MD 20/10/2029)0.038.33% Power Grid Corporation 0f India Ltd NCD (MD 20/10/2029)0.038.33% Power Grid Corporation 0f India Ltd NCD (MD 20/10/2027)0.038.33% Power Grid Corporation 0f India Ltd NCD (MD 20/10/2027)0.038.33% Power Grid Corporation 0f India Ltd NCD (MD 20/10/2024)0.038.33% Power Grid Corporation 0f India Ltd NCD (MD 20/10/2023)0.038.33% Power Grid Corporation 0f India Ltd NCD (MD 20/10/2023)0.038.33% Power Grid Corporation 0f India Ltd NCD (MD 20/10/2021)0.028.33% Power Grid Corporation 1Ld NCD (MD 20/10/2021)0.028.33% Power Grid Corporation 1Ld NCD (MD 20/10/2021)0.029.35% Newer Grid Corporation 1Ld NCD (MD 20/10/2021)0.029.35% Newer Grid Corporation 1Ld NCD (MD 20/10/2021) <t< td=""><td>8.13% Power Grid Corporation NCD (MD 25/04/2027) [H]</td><td>0.04</td></t<>	8.13% Power Grid Corporation NCD (MD 25/04/2027) [H]	0.04
9.05% Power Finance Corpn. Ltd. NCD (15/12/2020)0.049.95% State Bank 0f India NCD (MD 16/03/2026) Call 16/03/2020.039.45% State Bank 0f India NCD (MD 16/03/2026)0.039.45% State Bank 0f India NCD (MD 16/03/2026)0.037.75% Sundaram Home Finance Ltd NCD Series 315 13/02/20230.039.00% Export Import Bank 0f India NCD (MD 07/02/2022)0.039.07% IRFC NCD (MD 31/05/2021)0.03Power Finance Corporation Ltd XSR-19 ZCB (MD 30/12/2022)0.038.93% Power Grid Corporation 0f India Ltd NCD (MD 20/10/2029)0.038.93% Power Grid Corporation 0f India Ltd NCD (MD 20/10/2027)0.038.93% Power Grid Corporation 0f India Ltd NCD (MD 20/10/2026)0.038.93% Power Grid Corporation 0f India Ltd NCD (MD 20/10/2024)0.038.93% Power Grid Corporation 0f India Ltd NCD (MD 20/10/2023)0.038.93% Power Grid Corporation 0f India Ltd NCD (MD 20/10/2023)0.038.93% Power Grid Corporation 0f India Ltd NCD (MD 20/10/2022)0.038.93% Power Grid Corporation 0f India Ltd NCD (MD 20/10/2022)0.038.93% Power Grid Corporation 0f India Ltd NCD (MD 20/10/2021)0.028.93% Power Grid Corporation 0f India Ltd NCD (MD 20/10/2021)0.029.03% Power Grid Corporation 0f India Ltd NCD (MD 20/10/2021)0.028.93% Power Grid Corporation 0f India Ltd NCD (MD 20/10/2021)0.020.030.020.020.040.020.020.050.020.020.050.020.020.060.020.02 </td <td>7.52% NHPC Ltd NCD SR-V2 STRRP E (MD 06/06/2027)</td> <td>0.04</td>	7.52% NHPC Ltd NCD SR-V2 STRRP E (MD 06/06/2027)	0.04
9.95% State Bank 0f India NCD (MD 16/03/202)0.03Call 16/03/2020.039.45% State Bank 0f India NCD (MD 16/03/2026)0.032.75% Sundaram Home Finance Ltd NCD0.039.00% Export Import Bank 0f India NCD (MD 07/02/2022)0.039.57% IRFC NCD (MD 31/05/2021)0.03Power Finance Corporation Ltd Tx SR-19 ZCB0.038.93% Power Grid Corporation 0f India Ltd NCD0.03(MD 20/10/2029)0.038.93% Power Grid Corporation 0f India Ltd NCD0.03(MD 20/10/2029)0.038.93% Power Grid Corporation 0f India Ltd NCD0.03(MD 20/10/2028)0.038.93% Power Grid Corporation 0f India Ltd NCD0.03(MD 20/10/2026)0.038.93% Power Grid Corporation 0f India Ltd NCD0.03(MD 20/10/2024)0.038.93% Power Grid Corporation 0f India Ltd NCD0.03(MD 20/10/2023)0.038.84% Power Finance Corporation Ltd NCD0.03(MD 20/10/2023)0.038.93% Power Grid Corporation 0f India Ltd NCD0.03(MD 20/10/2022)0.028.93% Power Grid Corporation 0f India Ltd NCD0.02(MD 20/10/2021)0.028.93% Power Grid Corporation 0f India Ltd NCD0.02(MD 20/10/2022)0.028.93% Power Grid Corporation 0f India Ltd NCD0.02(MD 20/10/2021)0.028.93% Power Grid Corporation 0f India Ltd NCD0.02(MD 20/10/2021)0.029.93% Power Grid Corporation 1d NCD (MD 08/10/24)0.020.02 <td< td=""><td>9.47% Power Grid Corporation Ltd NCD (MD 31/03/2022)</td><td>0.04</td></td<>	9.47% Power Grid Corporation Ltd NCD (MD 31/03/2022)	0.04
Call 16/03/202U.039.45% State Bank 0f India NCD (MD 16/03/2026) Call 16/03/2020.037.75% Sundaram Home Finance Ltd NCD Series 315 13/02/20230.039.00% Export Import Bank 0f India NCD (MD 07/02/2022)0.039.05% IRFC NCD (MD 31/05/2021)0.03Power Finance Corporation Ltd Tx SR-19 ZCB (MD 30/12/2022)0.038.93% Power Grid Corporation 0f India Ltd NCD (MD 20/10/2029)0.038.93% Power Grid Corporation 0f India Ltd NCD (MD 20/10/2028)0.038.93% Power Grid Corporation 0f India Ltd NCD (MD 20/10/2027)0.038.93% Power Grid Corporation 0f India Ltd NCD (MD 20/10/2026)0.038.93% Power Grid Corporation 0f India Ltd NCD (MD 20/10/2024)0.038.93% Power Grid Corporation 0f India Ltd NCD (MD 20/10/2023)0.038.93% Power Grid Corporation 0f India Ltd NCD (MD 20/10/2023)0.038.93% Power Grid Corporation 0f India Ltd NCD (MD 20/10/2023)0.038.93% Power Grid Corporation 0f India Ltd NCD (MD 20/10/2021)0.038.93% Power Grid Corporation 0f India Ltd NCD (MD 20/10/2021)0.028.93% Power Grid Corporation 0f India Ltd NCD (MD 10/05/2021)0.020.020.020.0210.10% Power Grid Corporation 0f India Ltd NCD (MD 12/06/2021)0.020.020.020.0210.10% Power Grid Corporation Ltd NCD (MD 06/06/2023)0.020.020.020.0210.10% Power Grid Corporation Ltd NCD (MD 12/06/2021)0.020.020.020.020.030.020.04 <td>9.05% Power Finance Corpn. Ltd. NCD (15/12/2020)</td> <td>0.04</td>	9.05% Power Finance Corpn. Ltd. NCD (15/12/2020)	0.04
Call 16/03/202 9.45% State Bank 0f India NCD (MD 16/03/2026) 0.03 2.ASW State Bank 0f India NCD (MD 07/02/2022) 0.03 Series 315 13/02/2023 0.03 9.00% Export Import Bank 0f India NCD (MD 07/02/2022) 0.03 9.57% IRFC NCD (MD 31/05/2021) 0.03 Power Finance Corporation Ltd Tx SR-19 ZCB 0.03 (MD 30/12/2022) 0.03 8.33% Power Grid Corporation 0f India Ltd NCD 0.03 (MD 20/10/2029) 0.03 8.93% Power Grid Corporation 0f India Ltd NCD 0.03 (MD 20/10/2028) 0.03 8.93% Power Grid Corporation 0f India Ltd NCD 0.03 (MD 20/10/2027) 0.03 8.93% Power Grid Corporation 0f India Ltd NCD 0.03 (MD 20/10/2024) 0.03 8.93% Power Grid Corporation 0f India Ltd NCD 0.03 (MD 20/10/2023) 0.03 8.45% Power Grid Corporation 0f India Ltd NCD 0.03 (MD 20/10/2022) 0.03 8.33% Power Grid Corporation 0f India Ltd NCD 0.02 (MD 20/10/2022) 0.03 8.45% Power Finance Corpn Ltd NCD (MD 08/10/24) 0.02 </td <td>9.95% State Bank Of India NCD (MD 16/03/2026)</td> <td>0.03</td>	9.95% State Bank Of India NCD (MD 16/03/2026)	0.03
Call 16/03/202UU37.75% Sundaram Home Finance Ltd NCD0.03Series 315 13/02/20230.039.00% Export Import Bank Of India NCD (MD 07/02/2022)0.039.57% IRFC NCD (MD 31/05/2021)0.03Power Finance Corporation Ltd Tx SR-19 ZCB0.03(MD 30/12/2022)0.038.93% Power Grid Corporation Of India Ltd NCD0.03(MD 20/10/2029)0.038.93% Power Grid Corporation Of India Ltd NCD0.03(MD 20/10/2028)0.038.93% Power Grid Corporation Of India Ltd NCD0.03(MD 20/10/2027)0.038.93% Power Grid Corporation Of India Ltd NCD0.03(MD 20/10/2026)0.038.93% Power Grid Corporation Of India Ltd NCD0.03(MD 20/10/2024)0.038.93% Power Grid Corporation Of India Ltd NCD0.03(MD 20/10/2023)0.038.93% Power Grid Corporation Of India Ltd NCD0.03(MD 20/10/2021)0.028.93% Power Grid Corporation Of India Ltd NCD0.02(MD 20/10/2021)0.028.93% Power Grid Corporation CI India Ltd NCD0.02(MD 20/10/2021)0.028.93% Power Grid Corporation Ltd NCD (MD 08/10/24)0.02(MD 12/06/2021)0.027.52% NHPC Ltd NCD SR-V2 STRRP A (MD 06/06/2023)0.020.028.51% India Infradebt Ltd NCD (MD 10/05/2021) SR 10.029.76% Power Finance Corpn. Ltd. 112-C NCD0.029.76% Power Finance Corpn. Ltd. 112-C NCD0.029.76% Power Finance Corpn. Ltd. 112-C NCD0.02 <td></td> <td>0.05</td>		0.05
7.75% Sundaram Home Finance Ltd NCD Series 315 13/02/20230.039.00% Export Import Bank Of India NCD (MD 07/02/2022)0.039.57% IRFC NCD (MD 31/05/2021)0.03Power Finance Corporation Ltd X SR-19 ZCB (MD 30/12/2022)0.038.93% Power Grid Corporation Of India Ltd NCD (MD 20/10/2029)0.038.93% Power Grid Corporation Of India Ltd NCD (MD 20/10/2028)0.038.93% Power Grid Corporation Of India Ltd NCD (MD 20/10/2027)0.038.93% Power Grid Corporation Of India Ltd NCD (MD 20/10/2026)0.038.93% Power Grid Corporation Of India Ltd NCD (MD 20/10/2024)0.038.93% Power Grid Corporation Of India Ltd NCD (MD 20/10/2023)0.038.93% Power Grid Corporation Of India Ltd NCD (MD 20/10/2023)0.038.93% Power Grid Corporation Of India Ltd NCD (MD 20/10/2022)0.038.93% Power Grid Corporation Of India Ltd NCD (MD 20/10/2022)0.038.93% Power Grid Corporation Of India Ltd NCD (MD 20/10/2021)0.038.93% Power Grid Corporation Of India Ltd NCD (MD 20/10/2021)0.020.030.038.93% Power Grid Corporation Of India Ltd NCD (MD 20/10/2021)0.020.020.020.030.039.93% Power Grid Corporation Of India Ltd NCD (MD 20/10/2021)0.020.030.039.93% Power Finance Corpn Ltd NCD (MD 08/10/24) Power Grid Corporation Ltd NCD (MD 11/11/2021)0.029.7% Power Finance Corpn. Ltd. NCD (MD 01/08/2021) SI 1 9.000.029.7% Power Finance Corpn. Ltd. NCD (MD 01/08/2021)0.019.93		0.03
Series 315 13/02/2023UU39.00% Export Import Bank Of India NCD (MD 07/02/2022)0.039.57% IRFC NCD (MD 31/05/2021)0.03Power Finance Corporation Ltd Tx SR-19 ZCB0.038.39% Power Grid Corporation Of India Ltd NCD0.038.39% Power Grid Corporation Of India Ltd NCD0.03(MD 20/10/2029)0.038.33% Power Grid Corporation Of India Ltd NCD0.03(MD 20/10/2028)0.038.33% Power Grid Corporation Of India Ltd NCD0.03(MD 20/10/2027)0.038.33% Power Grid Corporation Of India Ltd NCD0.03(MD 20/10/2026)0.038.33% Power Grid Corporation Of India Ltd NCD0.03(MD 20/10/2024)0.038.33% Power Grid Corporation Of India Ltd NCD0.03(MD 20/10/2023)0.038.33% Power Grid Corporation Of India Ltd NCD0.03(MD 20/10/2022)0.038.33% Power Grid Corporation Of India Ltd NCD0.03(MD 20/10/2021)0.038.33% Power Grid Corporation Of India Ltd NCD0.02(MD 20/10/2021)0.028.33% Power Grid Corporation Of India Ltd NCD0.02(MD 20/10/2021)0.0210.10% Power Grid Corporation Ltd NCD (MD 08/10/24)0.029.75% NHPC Ltd NCD (MD 22/06/2022)0.0210.10% Power Grid Corporation Ltd NCD0.02(MD 1/06/2021)0.019.76% Power Finance Corpn. Ltd. 112-C NCD0.029.75% Power Finance Corpn. Ltd. NCD (MD 01/08/2021)0.019.76% Power Finance Corpn. Ltd. NCD (MD 01/08/2021)		
9.00% Export Import Bank Of India NCD (MD 07/02/2022)0.039.57% IRFC NCD (MD 31/05/2021)0.03Power Finance Corporation Ltd Tx SR-19 ZCB (MD 30/12/2022)0.038.93% Power Grid Corporation Of India Ltd NCD (MD 20/10/2029)0.038.93% Power Grid Corporation Of India Ltd NCD (MD 20/10/2028)0.038.93% Power Grid Corporation Of India Ltd NCD (MD 20/10/2027)0.038.93% Power Grid Corporation Of India Ltd NCD (MD 20/10/2026)0.038.93% Power Grid Corporation Of India Ltd NCD (MD 20/10/2026)0.038.93% Power Grid Corporation Of India Ltd NCD (MD 20/10/2023)0.038.93% Power Grid Corporation Of India Ltd NCD (MD 20/10/2023)0.038.93% Power Grid Corporation Of India Ltd NCD (MD 20/10/2023)0.038.93% Power Grid Corporation Of India Ltd NCD (MD 20/10/2022)0.038.93% Power Grid Corporation Of India Ltd NCD (MD 20/10/2021)0.029.39% Power Grid Corporation Of India Ltd NCD (MD 20/10/2021)0.029.39% Power Grid Corporation Of India Ltd NCD (MD 10/05/2021)0.020.010.020.0210.10% Power Grid Corporation Ltd NCD (MD 08/10/24) Put (08/10/1)0.0210.10% Power Grid Corporation Ltd NCD (MD 12/06/2021)0.029.7% Power Finance Corpn. Ltd. 112-C NCD (MD 13/01/2021)0.019.7% Power Finance Corpn. Ltd. 112-C NCD (MD 13/01/2021)0.019.3% Power Finance Corpn. Ltd. NCD (MD 01/08/2021)0.019.3% Power Grid Corporation Ltd NCD (MD 13/01/2021)0.019.3% Power Finance Corpn. Ltd. NCD (MD 27/05/2023) [E]<		0.03
9.57% IRFC NCD (MD 31/05/2021)0.03Power Finance Corporation Ltd Tx SR-19 ZCB (MD 30/12/2022)0.038.93% Power Grid Corporation Of India Ltd NCD (MD 20/10/2028)0.038.93% Power Grid Corporation Of India Ltd NCD (MD 20/10/2028)0.038.93% Power Grid Corporation Of India Ltd NCD (MD 20/10/2028)0.038.93% Power Grid Corporation Of India Ltd NCD (MD 20/10/2026)0.038.93% Power Grid Corporation Of India Ltd NCD (MD 20/10/2026)0.038.93% Power Grid Corporation Of India Ltd NCD (MD 20/10/2024)0.038.93% Power Grid Corporation Of India Ltd NCD (MD 20/10/2023)0.038.84% Power Finance Corporation Ltd NCD (MD 20/10/2023)0.038.93% Power Grid Corporation Of India Ltd NCD (MD 20/10/2022)0.038.93% Power Grid Corporation Of India Ltd NCD (MD 20/10/2021)0.028.93% Power Grid Corporation Of India Ltd NCD (MD 20/10/2021)0.029.3% Power Grid Corporation Of India Ltd NCD (MD 20/10/2021)0.0210.10% Power Grid Corporation Itd NCD (MD 08/10/24) Put (08/10/1)0.0210.10% Power Grid Corporation Ltd NCD (MD 12/06/2021)0.029.7% Power Finance Corpn. Ltd.112-C NCD (MD 31/01/2021)0.029.7% Power Finance Corpn. Ltd. NCD (MD 01/08/2021)0.019.3% Power Finance Corporation Ltd NCD (MD 13/08/2025) (FV)0.0028.40% Power Finance Corporation NC		0.03
Power Finance Corporation Ltd Tx SR-19 ZCB (MD 30/12/2022)0.038.93% Power Grid Corporation Of India Ltd NCD (MD 20/10/2029)0.038.93% Power Grid Corporation Of India Ltd NCD (MD 20/10/2028)0.038.93% Power Grid Corporation Of India Ltd NCD (MD 20/10/2027)0.038.93% Power Grid Corporation Of India Ltd NCD (MD 20/10/2026)0.038.93% Power Grid Corporation Of India Ltd NCD (MD 20/10/2026)0.038.93% Power Grid Corporation Of India Ltd NCD (MD 20/10/2024)0.038.93% Power Grid Corporation Of India Ltd NCD (MD 20/10/2023)0.038.93% Power Grid Corporation Of India Ltd NCD (MD 20/10/2023)0.038.93% Power Grid Corporation Of India Ltd NCD (MD 20/10/2022)0.038.93% Power Grid Corporation Of India Ltd NCD (MD 20/10/2021)0.028.93% Power Grid Corporation Of India Ltd NCD (MD 20/10/2021)0.028.93% Power Grid Corporation Of India Ltd NCD (MD 12/06/2021)0.020.020.020.0210.10% Power Grid Corporation Itd NCD (MD 12/06/2021)0.020.020.020.029.7% Power Finance Corpn. Ltd. NCD (MD 06/06/2023)0.029.7% Power Finance Corpn. Ltd. 112-C NCD (MD 31/01/2021)0.019.36% Power Finance Corpn. Ltd. 112-C NCD (MD 13/01/2021)0.019.36% Power Finance Corpn. Ltd. NCD (MD 01/08/2021)0.019.36% Power Finance Corpn. Ltd. NCD (MD 01/08/2021)0.019.36% Power Finance Corporation Ltd NCD (MD 13/08/2025) (FV)0.0028.40% NTPC Ltd NCD (MD 27/03/2029)0.0028.40% Power		
(MD 30/12/2022)U.J38.93% Power Grid Corporation Of India Ltd NCD (MD 20/10/2029)0.038.93% Power Grid Corporation Of India Ltd NCD (MD 20/10/2028)0.038.93% Power Grid Corporation Of India Ltd NCD (MD 20/10/2027)0.038.93% Power Grid Corporation Of India Ltd NCD (MD 20/10/2026)0.038.93% Power Grid Corporation Of India Ltd NCD (MD 20/10/2026)0.038.93% Power Grid Corporation Of India Ltd NCD (MD 20/10/2024)0.038.93% Power Grid Corporation Of India Ltd NCD (MD 20/10/2023)0.038.93% Power Grid Corporation Of India Ltd NCD (MD 20/10/2023)0.038.93% Power Grid Corporation Of India Ltd NCD (MD 20/10/2021)0.038.93% Power Grid Corporation Of India Ltd NCD (MD 20/10/2021)0.028.93% Power Grid Corporation Of India Ltd NCD (MD 20/10/2021)0.028.93% Power Grid Corporation Ltd NCD (MD 08/10/24) Put (08/10/1)0.027.52% NHPC Ltd NCD SR-V2 STRRP A (MD 06/06/2023)0.020.020.020.028.1% India Infradebt Ltd NCD (MD 10/05/2021) SR I 9.0020.029.7% Power Finance Corpn. Ltd. 112-C NCD (MD 31/01/2021)0.019.36% Power Finance Corpn. Ltd. NCD (MD 01/08/2021)0.019.37% Power Finance Corpn. Ltd. NCD (MD 01/08/2021)0.019.36% Power Finance Corpn. Ltd. NCD (MD 19/08/2025) (FV)0.0028.40% NTPC Ltd Bonus NCD Part Redemption MD (25/03/2025) (FV)0.0028.40% Power Grid Corporation NCD (MD 27/05/2023) [E] 0.0020.0028.40% Power Grid Corporation NCD (MD 27/05/2023) [E]0.002 <td></td> <td>0.05</td>		0.05
8.93% Power Grid Corporation Of India Ltd NCD (MD 20/10/2029)0.038.93% Power Grid Corporation Of India Ltd NCD (MD 20/10/2028)0.038.93% Power Grid Corporation Of India Ltd NCD (MD 20/10/2027)0.038.93% Power Grid Corporation Of India Ltd NCD (MD 20/10/2026)0.038.93% Power Grid Corporation Of India Ltd NCD (MD 20/10/2024)0.038.93% Power Grid Corporation Of India Ltd NCD (MD 20/10/2023)0.038.84% Power Finance Corporation Ltd NCD (MD 20/10/2023)0.038.93% Power Grid Corporation Of India Ltd NCD (MD 20/10/2023)0.038.93% Power Grid Corporation Of India Ltd NCD (MD 20/10/2022)0.038.93% Power Grid Corporation Of India Ltd NCD (MD 20/10/2021)0.028.93% Power Grid Corporation Of India Ltd NCD (MD 20/10/2021)0.028.93% Power Grid Corporation Of India Ltd NCD (MD 20/10/2021)0.028.93% Power Grid Corporation MCD (MD 08/10/24) Put (08/10/1)0.027.52% NHPC Ltd NCD SR-V2 STRRP A (MD 06/06/2023)0.0210.10% Power Grid Corporation Ltd NCD (MD 12/06/2021)0.027.50% Tata Motors Ltd NCD (MD 22/06/2022)0.028.51% India Infradebt Ltd NCD (MD 10/05/2021) SR I 9.7% Power Finance Corpn. Ltd. 112-C NCD (MD 31/01/2021)0.019.93% HDFC Ltd. (MD 11/11/2021) 9.36% Power Finance Corporation Ltd NCD (MD 19/08/2024)0.0028.40% Power Grid Corporation NCD (MD 27/05/2023) [E] 9.00020.0028.40% Power Grid Corporation NCD (MD 27/05/2023) [E] 9.00020.0028.40% Power Grid Corporation NCD (MD 27/05/2023) [E] 9.00020.002		0.03
(MD 20/10/2029)U.038.93% Power Grid Corporation Of India Ltd NCD (MD 20/10/2028)0.038.93% Power Grid Corporation Of India Ltd NCD (MD 20/10/2027)0.038.93% Power Grid Corporation Of India Ltd NCD (MD 20/10/2026)0.038.93% Power Grid Corporation Of India Ltd NCD (MD 20/10/2024)0.038.93% Power Grid Corporation Of India Ltd NCD (MD 20/10/2023)0.038.84% Power Finance Corporation Ltd NCD (MD 20/10/2023)0.038.93% Power Grid Corporation Of India Ltd NCD (MD 20/10/2023)0.038.93% Power Grid Corporation Of India Ltd NCD (MD 20/10/2021)0.038.93% Power Grid Corporation Of India Ltd NCD (MD 20/10/2021)0.038.93% Power Grid Corporation Of India Ltd NCD (MD 20/10/2021)0.029.39% Power Finance Corpn Ltd NCD (MD 08/10/24) Put (08/10/1)0.027.50% NHPC Ltd NCD SR-V2 STRRP A (MD 06/06/2023)0.0210.10% Power Grid Corporation Ltd NCD (MD 12/06/2021)0.029.7% Power Finance Corpn. Ltd. NCD (MD 01/08/2021)0.019.7% Power Finance Corpn. Ltd. NCD (MD 01/08/2021)0.019.90% HDFC Ltd. (MD 11/11/2021)0.019.37% Power Finance Corpration Ltd NCD (MD 19/08/2024)0.0028.49% NTPC Ltd Bonus NCD Part Redemption MD (25/03/2025) (FV)0.0028.55% HDFC Ltd NCD (MD 27/03/2029)0.0028.40% Power Grid Corporation NCD (MD 27/05/2023) [E] 0.0020.0028.40% Power Grid Corporation NCD (MD 27/05/2023) [E] 0.0020.0028.40% Power Grid Corporation NCD (MD 27/05/2023) [E] 0.0020.0028.40% Po		
(MD 20/10/2028)U.U38.93% Power Grid Corporation Of India Ltd NCD (MD 20/10/2027)0.038.93% Power Grid Corporation Of India Ltd NCD (MD 20/10/2026)0.038.93% Power Grid Corporation Of India Ltd NCD (MD 20/10/2024)0.038.93% Power Grid Corporation Of India Ltd NCD (MD 20/10/2023)0.038.93% Power Grid Corporation Of India Ltd NCD (MD 20/10/2023)0.038.83% Power Grid Corporation Of India Ltd NCD (MD 20/10/2023)0.038.93% Power Grid Corporation Of India Ltd NCD (MD 20/10/2022)0.038.93% Power Grid Corporation Of India Ltd NCD (MD 20/10/2021)0.028.93% Power Grid Corporation Of India Ltd NCD (MD 20/10/2021)0.029.10(8/10/1)0.027.52% NHPC Ltd NCD SR-V2 STRRP A (MD 06/06/2023)0.0210.10% Power Grid Corporation Ltd NCD (MD 12/06/2021)0.029.7% Power Finance Corpn. Ltd. NCD (MD 01/08/2021)0.019.7% Power Finance Corpn. Ltd. NCD (MD 01/08/2021)0.019.3% Power Finance Corporation Ltd NCD (MD 13/08/2024)0.018.40% NTPC Ltd NCD (MD 27/03/2029)0.0028.40% Power Grid Corporation NCD (MD 27/05/2023) [E]0.0028.40% Power Grid Corporation NCD (MD 27/05/2023) [E]0.0028.40% Power Grid Corporation NCD (MD 27/05/2023) [E]0.0028.40% Power Grid		0.03
(MD 20/10/2028) 8.93% Power Grid Corporation 0f India Ltd NCD 0.03 8.93% Power Grid Corporation 0f India Ltd NCD 0.03 8.93% Power Grid Corporation 0f India Ltd NCD 0.03 8.93% Power Grid Corporation 0f India Ltd NCD 0.03 8.93% Power Grid Corporation 0f India Ltd NCD 0.03 8.93% Power Grid Corporation 0f India Ltd NCD 0.03 8.93% Power Grid Corporation 1td NCD 0.03 8.84% Power Finance Corporation Ltd NCD 0.03 8.93% Power Grid Corporation 0f India Ltd NCD 0.03 8.93% Power Grid Corporation 0f India Ltd NCD 0.02 (MD 20/10/2022) 0.03 8.93% Power Grid Corporation 0f India Ltd NCD 0.02 (MD 20/10/2021) 0.02 8.93% Power Finance Corpn Ltd NCD (MD 08/10/24) 0.02 Put (08/10/1) 0.02 7.50% NHPC Ltd NCD SR-V2 STRRP A (MD 06/06/2023) 0.02 10.10% Power Grid Corporation Ltd NCD 0.02 (MD 12/06/2021) 0.02 (MD 12/06/2021) 0.02 8.51% India Infradebt Ltd NCD (MD 10/05/2021) SR I 0.02 9.7% Power Finance Corpn. Ltd. NCD (MD 01/08/2021)	8.93% Power Grid Corporation Of India Ltd NCD	0.02
(MD 20/10/2027)U.U38.93% Power Grid Corporation Of India Ltd NCD (MD 20/10/2026)0.038.93% Power Grid Corporation Of India Ltd NCD (MD 20/10/2024)0.038.93% Power Grid Corporation Of India Ltd NCD (MD 20/10/2023)0.038.4% Power Grid Corporation Ltd NCD (MD 20/10/2023)0.038.93% Power Grid Corporation Of India Ltd NCD (MD 20/10/2023)0.038.93% Power Grid Corporation Of India Ltd NCD (MD 20/10/2022)0.038.93% Power Grid Corporation Of India Ltd NCD (MD 20/10/2021)0.028.93% Power Grid Corporation Of India Ltd NCD (MD 20/10/2021)0.028.93% Power Grid Corporation Ltd NCD (MD 08/10/24) Put (08/10/1)0.027.52% NHPC Ltd NCD SR-V2 STRRP A (MD 06/06/2023)0.0210.10% Power Grid Corporation Ltd NCD (MD 12/06/2021)0.027.50% Tata Motors Ltd NCD (MD 22/06/2022)0.028.51% India Infradebt Ltd NCD (MD 10/05/2021) SR I 9.36% Power Finance Corpn. Ltd. 112-C NCD (MD 31/01/2021)0.019.36% Power Finance Corpn. Ltd. NCD (MD 01/08/2021) 9.36% Power Finance Corpration Ltd NCD (MD 19/08/2024)0.018.40% NTPC Ltd Bonus NCD Part Redemption MD (25/03/2025) (FV)0.0028.55% HDFC Ltd NCD (MD 27/03/2029)0.0028.40% Power Grid Corporation NCD (MD 27/05/2023) [E] 0.0020.0028.40% Power Grid Corporation NCD (MD 27/05/2023) [E] POU20.0028.40% NTPC Ltd Bonus NCD Part Redemption MD (25/03/2025) (FV)0.0028.55% HDFC Ltd NCD (MD 27/03/2029)0.0028.40% Power Grid Corporation NCD (MD 27/05/2023) [E] PUE0.002 <td>(MD 20/10/2028)</td> <td>0.03</td>	(MD 20/10/2028)	0.03
(MD 20/10/2027)8.93% Power Grid Corporation Of India Ltd NCD (MD 20/10/2026)0.038.93% Power Grid Corporation Of India Ltd NCD (MD 20/10/2024)0.038.93% Power Grid Corporation Of India Ltd NCD (MD 20/10/2023)0.038.84% Power Finance Corporation Ltd NCD (MD 20/10/2023)0.038.93% Power Grid Corporation Of India Ltd NCD (MD 20/10/2023)0.038.93% Power Grid Corporation Of India Ltd NCD (MD 20/10/2022)0.038.93% Power Grid Corporation Of India Ltd NCD (MD 20/10/2021)0.028.93% Power Grid Corporation Of India Ltd NCD (MD 20/10/2021)0.029.10(B/10/1)0.027.52% NHPC Ltd NCD SR-V2 STRRP A (MD 06/06/2023)0.0210.10% Power Grid Corporation Ltd NCD (MD 12/06/2021)0.027.50% Tata Motors Ltd NCD (MD 22/06/2022)0.029.7% Power Finance Corpn. Ltd. 112-C NCD (MD 31/01/2021)0.019.36% Power Finance Corpn. Ltd. NCD (MD 01/08/2021)0.019.37% Power Finance Corpn and Ltd NCD (MD 19/08/2025) (FV)0.0028.40% NTPC Ltd NCD (MD 27/03/2029)0.0028.40% Power Grid Corporation NCD (MD 27/05/2023) [E]0.0028.40% Power Grid Corporation NCD (MD 27/05/2023) [E]0.0028.40% Power Grid Corporation NCD (MD 27/05/2023) [E]0.0028.40% Power Grid Corporation NCD (MD 27/	8.93% Power Grid Corporation Of India Ltd NCD	0.03
(MD 20/10/2026)0.038.93% Power Grid Corporation Of India Ltd NCD (MD 20/10/2024)0.038.93% Power Grid Corporation Of India Ltd NCD (MD 20/10/2023)0.038.84% Power Finance Corporation Ltd NCD (MD 20/10/2023)0.038.93% Power Grid Corporation Of India Ltd NCD (MD 20/10/2022)0.038.93% Power Grid Corporation Of India Ltd NCD (MD 20/10/2021)0.038.93% Power Grid Corporation Of India Ltd NCD (MD 20/10/2021)0.028.93% Power Finance Corpn Ltd NCD (MD 08/10/24) Put (08/10/1)0.027.52% NHPC Ltd NCD SR-V2 STRRP A (MD 06/06/2023)0.0210.10% Power Grid Corporation Ltd NCD (MD 12/06/2021)0.029.7% Power Finance Corpn. Ltd. NCD (MD 02/05/2021) SR I 0.020.028.51% India Infradebt Ltd NCD (MD 10/05/2021) SR I 0.020.029.7% Power Finance Corpn. Ltd. NCD (MD 01/08/2021) 0.010.019.90% HDFC Ltd. (MD 11/11/2021) 0.010.019.37% Power Finance Corporation Ltd NCD (MD 19/08/2024)0.019.36% Power Finance Corpn. Ltd. NCD (MD 01/08/2021) 0.010.019.37% Power Finance Corporation Ltd NCD (MD 19/08/2024)0.0028.49% NTPC Ltd Bonus NCD Part Redemption 0.0020.0028.40% Power Grid Corporation NCD (MD 27/05/2023) [E] 0.0020.0028.40% Power Grid Corporation NCD (MD 27/05/2023) [E] HDFC Bank Limited3.29HDFC Bank Limited2.58Infosys Limited2.58		0.05
8.93% Power Grid Corporation Of India Ltd NCD (MD 20/10/2024)0.038.93% Power Grid Corporation Of India Ltd NCD (MD 20/10/2023)0.038.84% Power Finance Corporation Ltd NCD (MD 20/10/2023)0.038.93% Power Grid Corporation Of India Ltd NCD (MD 20/10/2022)0.038.93% Power Grid Corporation Of India Ltd NCD (MD 20/10/2022)0.038.93% Power Grid Corporation Of India Ltd NCD (MD 20/10/2021)0.028.93% Power Grid Corporation Of India Ltd NCD (MD 20/10/2021)0.028.96% Power Finance Corpn Ltd NCD (MD 08/10/24) Put (08/10/1)0.027.52% NHPC Ltd NCD SR-V2 STRRP A (MD 06/06/2023)0.0210.10% Power Grid Corporation Ltd NCD (MD 12/06/2021)0.027.50% Tata Motors Ltd NCD (MD 22/06/2022)0.028.51% India Infradet Ltd NCD (MD 10/05/2021) SR I 0.020.029.7% Power Finance Corpn. Ltd. NCD (MD 01/08/2021)0.019.90% HDFC Ltd. (MD 11/11/2021)0.019.90% HDFC Ltd NCD Part Redemption MD (25/03/2025) (FV)0.0028.40% Power Grid Corporation NCD (MD 27/05/2023) [E] 0.0020.0028.40% Power Grid Corporation NCD (MD 27/05/2023)		0.03
(MD 20/10/2024) U.03 8.93% Power Grid Corporation Of India Ltd NCD 0.03 8.83% Power Grid Corporation Ltd NCD 0.03 8.84% Power Finance Corporation Ltd NCD 0.03 8.93% Power Grid Corporation Of India Ltd NCD 0.03 8.93% Power Grid Corporation Of India Ltd NCD 0.03 8.93% Power Grid Corporation Of India Ltd NCD 0.02 (MD 20/10/2022) 0.03 8.93% Power Grid Corporation Of India Ltd NCD 0.02 (MD 20/10/2021) 0.02 8.93% Power Grid Corporation Ltd NCD (MD 08/10/24) 0.02 9.10(8/10/1) 0.02 10.10% Power Grid Corporation Ltd NCD 0.02 10.10% Power Grid Corporation Ltd NCD 0.02 9.76% Power Finance Corpn. Ltd.112-C NCD 0.02 9.76% Power Finance Corpn. Ltd.112-C NCD 0.02 9.76% Power Finance Corpn. Ltd. NCD (MD 01/08/2021) 0.01 9.90% HDFC Ltd. (MD 11/11/2021) 0.01 9.90% HDFC Ltd Sonus NCD Part Redemption 0.002 8.40% Power Grid Corporation NCD (MD 27/05/2023) [E] 0.002 8.40% Power Grid Corporation NCD (MD 27/05/2023) [E] 0.002		
8.93% Power Grid Corporation Of India Ltd NCD (MD 20/10/2023)0.038.84% Power Finance Corporation Ltd NCD (MD 04/03/2023)0.038.93% Power Grid Corporation Of India Ltd NCD (MD 20/10/2022)0.038.93% Power Grid Corporation Of India Ltd NCD (MD 20/10/2021)0.028.93% Power Grid Corporation Of India Ltd NCD (MD 20/10/2021)0.028.93% Power Grid Corporation Of India Ltd NCD (MD 20/10/2021)0.028.93% Power Grid Corporation Ltd NCD (MD 08/10/24) Put (08/10/1)0.027.52% NHPC Ltd NCD SR-V2 STRRP A (MD 06/06/2023)0.0210.10% Power Grid Corporation Ltd NCD (MD 12/06/2021)0.027.50% Tata Motors Ltd NCD (MD 22/06/2022)0.028.15% India Infradebt Ltd NCD (MD 10/05/2021) SR 10.029.7% Power Finance Corpn. Ltd. 112-C NCD (MD 31/01/2021)0.019.36% Power Finance Corpn. Ltd. NCD (MD 01/08/2021)0.019.36% Power Finance Corpn. Ltd. NCD (MD 01/08/2021)0.019.36% Power Finance Corporation Ltd NCD (MD 19/08/2024)0.0028.40% NTPC Ltd Bonus NCD Part Redemption MD (25/03/2025) (FV)0.0028.40% Power Grid Corporation NCD (MD 27/05/2023) [E]0.0028.40% DOWE Grid Corporation NCD (MD 27/05/2023) [E]0.0028.40% DOWE		0.03
(MD 20/10/2023) UU3 8.84% Power Finance Corporation Ltd NCD 0.03 8.93% Power Grid Corporation Of India Ltd NCD 0.03 8.93% Power Grid Corporation Of India Ltd NCD 0.03 8.93% Power Grid Corporation Of India Ltd NCD 0.02 8.93% Power Grid Corporation Of India Ltd NCD 0.02 8.93% Power Grid Corporation Of India Ltd NCD 0.02 8.93% Power Finance Corpn Ltd NCD (MD 08/10/24) 0.02 9.10(02021) 0.02 8.98% Power Finance Corpn Ltd NCD (MD 06/06/2023) 0.02 10.10% Power Grid Corporation Ltd NCD 0.02 MCM 12/06/2021) 0.02 7.50% Tata Motors Ltd NCD (MD 10/05/2021) SR I 0.02 9.7% Power Finance Corpn. Ltd. 112-C NCD 0.02 9.7% Power Finance Corpn. Ltd. NCD (MD 01/08/2021) 0.01 9.36% Power Finance Corpration Ltd NCD 0.02 9.7% Power Finance Corpn. Ltd. NCD (MD 01/08/2021) 0.01 9.37% Power Finance Corpration Ltd NCD 0.01 9.37% Power Finance Corporation Ltd NCD 0.01 9.36% Power Finance Corporation Ltd NCD 0.01 9.37% Power Finance Corporation Ltd NCD 0.01		
8.84% Power Finance Corporation Ltd NCD (MD 04/03/2023)0.038.93% Power Grid Corporation Of India Ltd NCD (MD 20/10/2022)0.038.93% Power Grid Corporation Of India Ltd NCD (MD 20/10/2021)0.028.93% Power Grid Corporation Of India Ltd NCD (MD 20/10/2021)0.028.93% Power Finance Corpn Ltd NCD (MD 08/10/24) Put (08/10/1)0.027.52% NHPC Ltd NCD SR-V2 STRRP A (MD 06/06/2023)0.0210.10% Power Grid Corporation Ltd NCD (MD 12/06/2021)0.027.50% Tata Motors Ltd NCD (MD 22/06/2022)0.028.51% India Infradebt Ltd NCD (MD 10/05/2021) SR I 0.020.029.7% Power Finance Corpn. Ltd. 112-C NCD (MD 31/01/2021)0.019.90% HDFC Ltd. (MD 11/11/2021)0.019.90% HDFC Ltd. (MD 11/11/2021)0.019.37% Power Finance Corpration Ltd NCD (MD 19/08/2024)0.0028.49% NTPC Ltd Bonus NCD Part Redemption MD (25/03/2025) (FV)0.0028.55% HDFC Ltd NCD (MD 27/03/2029)0.0028.40% Power Grid Corporation NCD (MD 27/05/2023) [E] MDFC Ltd NCD (MD 27/05/2023) [E]0.002Reliance Industries Limited3.29HDFC Bank Limited2.58Infosys Limited2.54		0.03
(MD 04/03/2023) 0.03 8.93% Power Grid Corporation Of India Ltd NCD (MD 20/10/2022) 0.03 8.93% Power Grid Corporation Of India Ltd NCD (MD 20/10/2021) 0.02 8.93% Power Grid Corporation Of India Ltd NCD (MD 20/10/2021) 0.02 8.93% Power Finance Corpn Ltd NCD (MD 08/10/24) Put (08/10/1) 0.02 7.52% NHPC Ltd NCD SR-V2 STRRP A (MD 06/06/2023) 0.02 10.10% Power Grid Corporation Ltd NCD (MD 12/06/2021) 0.02 7.50% Tata Motors Ltd NCD (MD 22/06/2022) 0.02 8.51% India Infradebt Ltd NCD (MD 10/05/2021) SR I 0.02 9.7% Power Finance Corpn. Ltd. 112-C NCD (MD 31/01/2021) 0.01 9.36% Power Finance Corpn. Ltd. NCD (MD 01/08/2021) 0.01 9.36% Power Finance Corporation Ltd NCD (MD 19/08/2024) 0.01 9.37% Power Finance Corporation Ltd NCD (MD 19/08/2024) 0.01 8.49% NTPC Ltd Bonus NCD Part Redemption MD (25/03/2025) (FV) 0.002 8.40% Power Grid Corporation NCD (MD 27/05/2023) [E] 0.002 8.40% Power Grid Corporation NCD (MD 27/05/2023) [E] 0.002 8.40% Power Grid Corporation NCD (MD 27/05/2023) [E] 0.002 8.40% Power Grid Corporation NCD (MD 27/05/2023) [E] 0.002 B.40% Power Grid Co		
8.93% Power Grid Corporation 0f India Ltd NCD 0.03 (MD 20/10/2022) 0.02 8.93% Power Grid Corporation 0f India Ltd NCD 0.02 (MD 20/10/2021) 0.02 8.93% Power Grid Corporation 0f India Ltd NCD 0.02 8.98% Power Finance Corpn Ltd NCD (MD 08/10/24) 0.02 10.10% Power Grid Corporation Ltd NCD 0.02 10.10% Power Grid Corporation Ltd NCD 0.02 (MD 12/06/2021) 0.02 7.50% Tata Motors Ltd NCD (MD 22/06/2022) 0.02 8.51% India Infradebt Ltd NCD (MD 10/05/2021) SR I 0.02 9.7% Power Finance Corpn. Ltd. 112-C NCD 0.02 9.36% Power Finance Corpn. Ltd. NCD (MD 01/08/2021) 0.01 9.90% HDFC Ltd. (MD 11/11/2021) 0.01 9.37% Power Finance Corporation Ltd NCD 0.01 9.36% HDFC Ltd. (MD 11/11/2021) 0.01 8.49% NTPC Ltd Bonus NCD Part Redemption 0.002 8.4		0.03
(MD 20/10/2022) U.J3 8.93% Power Grid Corporation Of India Ltd NCD (MD 20/10/2021) 0.02 8.93% Power Finance Corpn Ltd NCD (MD 08/10/24) 0.02 Put (08/10/1) 0.02 7.52% NHPC Ltd NCD SR-V2 STRRP A (MD 06/06/2023) 0.02 10.10% Power Grid Corporation Ltd NCD 0.02 // NLPC Ltd NCD SR-V2 STRRP A (MD 06/06/2023) 0.02 10.10% Power Grid Corporation Ltd NCD 0.02 // ND 12/06/2021) 0.02 7.50% Tata Motors Ltd NCD (MD 22/06/2022) 0.02 9.7% Power Finance Corpn. Ltd.112-C NCD 0.02 9.7% Power Finance Corpn. Ltd. NCD (MD 01/08/2021) 0.01 9.36% Power Finance Corpn. Ltd. NCD (MD 01/08/2021) 0.01 9.37% Power Finance Corporation Ltd NCD 0.01 9.37% Power Finance Corporation NCD MD 27/05/2023) [E] 0.002 8.40% NTPC Ltd NCD (MD 27/03/2029) 0.002 8.40% Power Grid Corporation NCD (MD 27/05/2023) [E] 0.002 8.40% Power Grid Corporation NCD (MD 27/05/		
(MD 20/10/2021) 0.02 8.98% Power Finance Corpn Ltd NCD (MD 08/10/24) 0.02 Put (08/10/1) 0.02 7.52% NHPC Ltd NCD SR-V2 STRPP A (MD 06/06/2023) 0.02 10.10% Power Grid Corporation Ltd NCD 0.02 // MD 12/06/2021) 0.02 7.50% Tata Motors Ltd NCD (MD 22/06/2022) 0.02 8.51% India Infradebt Ltd NCD (MD 10/05/2021) SR I 0.02 9.7% Power Finance Corpn. Ltd. 112-C NCD 0.02 9.36% Power Finance Corpn. Ltd. NCD (MD 01/08/2021) 0.01 9.30% HDFC Ltd. (MD 11/11/2021) 0.01 9.37% Power Finance Corpnaction Ltd NCD 0.01 9.37% Power Finance Corporation Ltd NCD 0.01 9.37% Power Finance Corpnaction Ltd NCD 0.01 9.37% Power Finance Corporation Ltd NCD 0.01 9.37% Power Finance Corporation Ltd NCD 0.01 8.49% NTPC Ltd Bonus NCD Part Redemption 0.002 8.49% NPC Ltd NCD (MD 27/03/2029) 0.002 8.40% Power Grid Corporation NCD (MD 27/05/2023) [E] 0.002 8.40% Power Grid Corporation NCD (MD 27/05/2023) [E] 0.002 HDFC Bank Limited 3.29 H		0.03
(MD 20/10/2021) 8.98% Power Finance Corpn Ltd NCD (MD 08/10/24) 0.02 Put (08/10/1) 0.02 7.52% NHPC Ltd NCD SR-V2 STRRP A (MD 06/06/2023) 0.02 10.10% Power Grid Corporation Ltd NCD 0.02 (MD 12/06/2021) 0.02 7.50% Tata Motors Ltd NCD (MD 22/06/2022) 0.02 8.51% India Infradet Ltd NCD (MD 10/05/2021) SR I 0.02 9.7% Power Finance Corpn. Ltd. 112-C NCD 0.02 9.36% Power Finance Corpn. Ltd. NCD (MD 01/08/2021) 0.01 9.37% Power Finance Corpration Ltd NCD 0.01 9.37% Power Finance Corporation NLD MCD 0.01 9.37% Power Finance Corporation NLD MCD 0.01 8.49% NTPC Ltd Bonus NCD Part Redemption 0.002 8.55% HDFC Ltd NCD (MD 27/03/2029) 0.002 8.40% Power Grid Corporation NCD (MD 27/05/2023) [E] 0.002 Equity <td>8.93% Power Grid Corporation Of India Ltd NCD</td> <td>0.02</td>	8.93% Power Grid Corporation Of India Ltd NCD	0.02
Put (08/10/1) 0.02 Put (08/10/1) 0.02 7.52% NHPC Ltd NCD SR-V2 STRRP A (MD 06/06/2023) 0.02 10.10% Power Grid Corporation Ltd NCD 0.02 (MD 12/06/2021) 0.02 7.50% Tata Motors Ltd NCD (MD 22/06/2022) 0.02 8.51% India Infradebt Ltd NCD (MD 10/05/2021) SR I 0.02 9.7% Power Finance Corpn. Ltd.112-C NCD 0.02 (MD 31/01/2021) 0.01 9.36% Power Finance Corpn. Ltd. NCD (MD 01/08/2021) 0.01 9.37% Power Finance Corpration Ltd NCD 0.01 9.37% Power Finance Corporation Ltd NCD 0.01 MD (25/03/2025) (FV) 0.002 8.49% NTPC Ltd Bonus NCD Part Redemption 0.002 8.40% Power Grid Corporation NCD (MD 27/05/2023) [E] 0.002 8.40% Power Grid Corporation NCD (MD 27/05/2023) [E] 0.002 Reliance Industries Limited 3.29 HDFC Bank Limited <td< td=""><td></td><td>0.02</td></td<>		0.02
Put (08/10/1) 7.52% NHPC Ltd NCD SR-V2 STRPP A (MD 06/06/2023) 0.02 10.10% Power Grid Corporation Ltd NCD 0.02 7.52% NHPC Ltd NCD SR-V2 STRPP A (MD 06/06/2023) 0.02 7.50% Tata Motors Ltd NCD (MD 22/06/2022) 0.02 8.51% India Infradebt Ltd NCD (MD 10/05/2021) SR I 0.02 9.7% Power Finance Corpn. Ltd. 112-C NCD 0.02 9.36% Power Finance Corpn. Ltd. NCD (MD 01/08/2021) 0.01 9.36% Power Finance Corpn. Ltd. NCD (MD 01/08/2021) 0.01 9.37% Power Finance Corpration Ltd NCD 0.01 9.37% Power Finance Corpration Ltd NCD 0.01 9.37% Power Finance Corporation Ltd NCD 0.01 9.37% Power Finance Corporation Ltd NCD 0.01 8.49% NTPC Ltd Bonus NCD Part Redemption 0.002 8.49% NTPC Ltd NCD (MD 27/03/2029) 0.002 8.40% Power Grid Corporation NCD (MD 27/05/2023) [E] 0.002 8.40% Power Grid Corporation NCD (MD 27/05/2023) [E] 0.002 Reliance Industries Limited 3.29 HDFC Bank Limited 2.58 Infosys Limited 2.47	8.98% Power Finance Corpn Ltd NCD (MD 08/10/24)	0.02
10.10% Power Grid Corporation Ltd NCD (MD 12/06/2021) 0.02 7.50% Tata Motors Ltd NCD (MD 22/06/2022) 0.02 8.51% India Infradet Ltd NCD (MD 10/05/2021) SR I 0.02 9.7% Power Finance Corpn. Ltd. 112-C NCD (MD 31/01/2021) 0.02 9.36% Power Finance Corpn. Ltd. NCD (MD 01/08/2021) 0.01 9.37% Power Finance Corporation Ltd NCD (MD 19/08/2024) 0.01 9.37% Power Finance Corporation Ltd NCD (MD 19/08/2024) 0.01 8.49% NTPC Ltd Bonus NCD Part Redemption MD (25/03/2025) (FV) 0.002 8.40% Power Grid Corporation NCD (MD 27/05/2023) [E] 0.002 8.40% Power Grid Corporation NCD (MD 27/05/2023) [E] 0.02 Peliance Industries Limited 3.29 HDFC Bank Limited 2.58 Infosys Limited 2.54		
(MD 12/06/2021) UU2 7.50% Tata Motors Ltd NCD (MD 22/06/2022) 0.02 8.51% India Infradebt Ltd NCD (MD 10/05/2021) SR I 0.02 9.7% Power Finance Corpn. Ltd. 112-C NCD 0.02 9.36% Power Finance Corpn. Ltd. NCD (MD 01/08/2021) 0.01 9.36% Power Finance Corporation Ltd NCD (MD 01/08/2021) 0.01 9.37% Power Finance Corporation Ltd NCD (MD 19/08/2024) 0.01 8.49% NTPC Ltd Bonus NCD Part Redemption 0.002 8.55% HDFC Ltd NCD (MD 27/03/2029) 0.002 8.40% Power Grid Corporation NCD (MD 27/05/2023) [E] 0.002 Reliance Industries Limited 3.29 HDFC Bank Limited 2.58 Infosys Limited 2.54		0.02
7.50% Tata Motors Ltd NCD (MD 22/06/2022) 0.02 8.51% India Infradebt Ltd NCD (MD 10/05/2021) SR I 0.02 9.7% Power Finance Corpn. Ltd.112-C NCD 0.02 (MD 31/01/2021) 0.01 9.36% Power Finance Corpn. Ltd. NCD (MD 01/08/2021) 0.01 9.90% HDFC Ltd. (MD 11/11/2021) 0.01 9.37% Power Finance Corporation Ltd NCD 0.01 8.49% NTPC Ltd Bonus NCD Part Redemption 0.002 8.40% Power Grid Corporation NCD (MD 27/05/2023) [E] 0.002 8.40% Power Grid Corporation NCD (MD 27/05/2023) [E] 0.002 Equity 29.41 Reliance Industries Limited 3.29 HDFC Bank Limited 2.58 Infosys Limited 2.47		0.02
8.51% India Infradebt Ltd NCD (MD 10/05/2021) SR I 0.02 9.7% Power Finance Corpn. Ltd.112-C NCD (MD 31/01/2021) 0.02 9.36% Power Finance Corpn. Ltd. NCD (MD 01/08/2021) 0.01 9.36% Power Finance Corpn. Ltd. NCD (MD 01/08/2021) 0.01 9.37% Power Finance Corporation Ltd NCD (MD 19/08/2024) 0.01 8.49% NTPC Ltd Kons NCD Part Redemption MD (25/03/2025) (FV) 0.002 8.55% HDFC Ltd NCD (MD 27/03/2029) 0.002 8.40% Power Grid Corporation NCD (MD 27/05/2023) [E] 0.002 Equity 29.41 Reliance Industries Limited 3.29 HDFC Bank Limited 2.58 Infosys Limited 2.47		0.02
9.7% Power Finance Corpn. Ltd.112-C NCD (MD 31/01/2021) 0.02 9.36% Power Finance Corpn. Ltd. NCD (MD 01/08/2021) 0.01 9.90% HDFC Ltd. (MD 11/11/2021) 0.01 9.37% Power Finance Corporation Ltd NCD (MD 19/08/2024) 0.01 8.49% NTPC Ltd Bonus NCD Part Redemption MD (25/03/2025) (FV) 0.002 8.55% HDFC Ltd NCD (MD 27/03/2029) 0.002 8.40% Power Grid Corporation NCD (MD 27/05/2023) [E] 0.002 Reliance Industries Limited 3.29 HDFC Bank Limited 2.58 Infosys Limited 2.47		
(MD 31/01/2021) 0.02 9.36% Power Finance Corpn. Ltd. NCD (MD 01/08/2021) 0.01 9.00% HDFC Ltd. (MD 11/11/2021) 0.01 9.37% Power Finance Corporation Ltd NCD (MD 19/08/2024) 0.01 8.49% NTPC Ltd Bonus NCD Part Redemption MD (25/03/2025) (FV) 0.002 8.55% HDFC Ltd NCD (MD 27/03/2029) 0.002 8.40% Power Grid Corporation NCD (MD 27/05/2023) [E] 0.002 Reliance Industries Limited 3.29 HDFC Bank Limited 2.58 Infosys Limited 2.47		0.02
9.36% Power Finance Corpn. Ltd. NCD (MD 01/08/2021) 0.01 9.90% HDFC Ltd. (MD 11/11/2021) 0.01 9.37% Power Finance Corporation Ltd NCD (MD 19/08/2024) 0.01 8.49% NTPC Ltd Bonus NCD Part Redemption MD (25/03/2025) (FV) 0.002 8.55% HDFC Ltd NCD (MD 27/03/2029) 0.002 8.40% Power Grid Corporation NCD (MD 27/05/2023) [E] 0.002 Reliance Industries Limited 3.29 HDFC Bank Limited 2.58 Infosys Limited 2.47		0.02
9.90% HDFC Ltd. (MD 11/11/2021) 0.01 9.37% Power Finance Corporation Ltd NCD (MD 19/08/2024) 0.01 8.49% NTPC Ltd Bonus NCD Part Redemption MD (25/03/2025) (FV) 0.002 8.55% HDFC Ltd NCD (MD 27/03/2029) 0.002 8.40% Power Grid Corporation NCD (MD 27/05/2023) [E] 0.002 Reliance Industries Limited 3.29 HDFC Bank Limited 2.58 Infosys Limited 2.47		0.01
9.37% Power Finance Corporation Ltd NCD 0.01 (MD 19/08/2024) 0.002 8.49% NTPC Ltd Bonus NCD Part Redemption 0.002 MD (25/03/2025) (FV) 0.002 8.55% HDFC Ltd NCD (MD 27/03/2029) 0.002 8.40% Power Grid Corporation NCD (MD 27/05/2023) [E] 0.002 Equity 29.41 Reliance Industries Limited 3.29 HDFC Bank Limited 2.58 Infosys Limited 2.47		
(MD 19/08/2024) 0.01 8.49% NTPC Ltd Bonus NCD Part Redemption 0.002 MD (25/03/2025) (FV) 0.002 8.55% HDFC Ltd NCD (MD 27/03/2029) 0.002 8.40% Power Grid Corporation NCD (MD 27/05/2023) [E] 0.002 Equity 29.41 Reliance Industries Limited 3.29 HDFC Bank Limited 2.58 Infosys Limited 2.47		
MD (25/03/2025) (FV) 0.002 8.55% HDFC Ltd NCD (MD 27/03/2029) 0.002 8.40% Power Grid Corporation NCD (MD 27/05/2023) [E] 0.002 Equity 29.41 Reliance Industries Limited 3.29 HDFC Bank Limited 2.58 Infosys Limited 2.47		0.01
MU (25/U3/2025) (FV) 0.002 8.55% HDFC Ltd NCD (MD 27/03/2029) 0.002 8.40% Power Grid Corporation NCD (MD 27/05/2023) [E] 0.002 Equity 29.41 Reliance Industries Limited 3.29 HDFC Bank Limited 2.58 Infosys Limited 2.47		0.002
8.40% Power Grid Corporation NCD (MD 27/05/2023) [E] 0.002 Equity 29.41 Reliance Industries Limited 3.29 HDFC Bank Limited 2.58 Infosys Limited 2.47		
Equity29.41Reliance Industries Limited3.29HDFC Bank Limited2.58Infosys Limited2.47		
Reliance Industries Limited 3.29 HDFC Bank Limited 2.58 Infosys Limited 2.47	8.40% Power Grid Corporation NCD (MD 27/05/2023) [E]	0.002
Reliance Industries Limited 3.29 HDFC Bank Limited 2.58 Infosys Limited 2.47	Equity	29.41
Infosys Limited 2.47		3.29
		2.58
Housing Development Finance Corporation 1.83	Infosys Limited	2.47
	Housing Development Finance Corporation	1.83

Figures in percentage (%)

	ata Consultancy Services Limited	1.68
	ICI Bank Limited	1.52
	industan Unilever Limited	1.36
	harti Airtel Limited	1.23
	otak Mahindra Bank Limited C Limited	1.01 0.79
	arsen & Toubro Limited.	0.79
	CL Technologies Limited	0.74
	aruti Suzuki India Limited	0.02
	estle India Limited	0.58
	sian Paints Limited	0.38
	kis Bank Limited	0.47
	Reddy Laboratories	0.43
	ajaj Finance Limited	0.43
	pla Limited FV 2	0.42
	tratech Cement Limited	0.39
	ahindra And Mahindra Limited	0.39
	un Pharmaceuticals Industries Limited	0.38
	ate Bank Of India	0.34
	ata Power Company Limited	0.34
	ower Grid Corporation Of India Limited	0.28
	abur India Limited	0.26
	ICI Lombard General Insurance Company Limited	0.25
	TPC Limited	0.25
Sł	nree Cement Limited	0.24
Pe	etronet LNG Limited	0.23
Bł	narat Electronics Limited	0.21
SE	BI Life Insurance Company Limited	0.20
Ca	adila Healthcare Limited	0.20
Н	ero Motocorp Limited	0.20
Si	emens Limited	0.19
In	dusInd Bank Limited	0.19
Ei	cher Motors Limited	0.19
Bi	ocon Limited	0.19
	oltas Limited	0.18
	draprastha Gas Limited	0.18
	ech Mahindra Limited	0.18
	ajaj Finserv Limited	0.18
	ata India Limited	0.17
	tan Company Limited	0.17
	ontainer Corporation Of India Limited	0.15
	akshmi Vilas Bank Limited	0.15
	narat Petroleum Corporation Limited	0.14
	industan Petroleum Corporation Limited FV10	0.12
_	jivan Small Finance Bank Ltd	0.10
	sian Hotels (East) Limited	0.09
	harat Forge Limited FV 2	0.08
	arur Vysya Bank Limited	0.07
	ditya Birla Capital Limited	0.06
D	% Zee Entertainment Enterprises Ltd Cum Red Non Con	0.02
	ererence snare ata Steel Ltd Partly Paid Shares	0.003
	MMI, Deposits, CBLO & Others	6.93
T	REP - 02 Nov 2020	3.52
	ippon India ETF Bank Bees	0.57
	BI-ETF Nifty Bank	0.41
	50% DCB Bank (MD 19/03/2021)	0.27
	ICI Prudential Bank ETF	0.27
	ditya Birla Sun Life Banking ETF	0.01
Ca	ash & Cash Equivalent	1.87
	Cuantan Eurod	
	Creator Fund	
	Government Securities	16.34

Government Securities	16.34
7.95% GOI 2032 (28.08.2032)	3.17
7.69% GOI 2043 (MD 17/06/2043)	2.44
8.33% GOI 2026 (MD 09/07/2026)	2.33
6.97% GOI 2026 (MD 06/09/2026)	2.21
8.24% GOI 2033 (MD 10/11/2033)	1.20
7.88% GOI 2030 (MD 19/03/2030)	1.16
7.57% GOI (MD 17/06/2033)	1.14
8.13% GOI (MD 21/09/2022)	0.71
8.20% GOI 2025 (MD 24/09/2025)	0.46
8.30% GOI 2040 (MD 02/07/2040)	0.46
7.50% GOI 2034 (10.08.2034)	0.34
8.20% GOI (MD 15/02/2022)	0.29
8.08% GOI (MD 02/08/2022)	0.21
9.23% GOI 2043 (MD 23/12/2043)	0.20
Corporate Debt	29.95

37

5.50% Indian Oil Corpn. Ltd. NCD (MD 20/10/2025) 8.05% NTPC Ltd NCD (MD 05/05/2026)-Series 60 5.83% SBI Basel 3 Tier 2 SR 3[Call 26/10/25]	
	6.05
	5.40
J.03% SDI Dasel 3 Her Z SR 3[Lall 20/10/23]	3.40
	4.54
(MD 26/10/2030)	
8.29% MTNL NCD (MD 28/11/2024) Series IV-D 2014	2.27
8.51% India Infradebt Ltd NCD (MD 10/05/2021) SR I	1.48
9.475% Aditya Birla Finance Ltd NCD G-8	
	1.43
(MD 18/03/2022)	
8.02% BPCL Ltd NCD (MD 11/03/2024)	1.35
7.69% BPCL Ltd NCD (MD 16/01/2023)-2018-Series I	1.32
7.85% Grasim Industries Ltd. NCD (MD 15/04/2024)	1.13
8.72% Kotak Mahindra Bank Ltd NCD (MD 14/01/2022)	1.08
8.90% Indiabulls Housing Finance Ltd NCD SR. III B	0.00
(MD 26/09)	0.86
9.39% Power Finance Corporation Ltd NCD	
•	0.81
(MD 27/08/2024)	
8.51% NABARD NCD (MD 19/12/2033) Series LTIF 3C	0.72
	0.00
8.25% Indian Railway Fin Corp NCD (MD 28/02/2024)	0.68
9.39% Power Finance Corporation Ltd NCD	0.62
(MD 27/08/2029)	0.02
8.85% Power Grid Corpn. Of India Ltd. NCD	
	0.22
(MD 19/10/2022)	
Equity	46.07
	1
HDFC Bank Limited	5.14
Reliance Industries Limited	
	4.52
Infosys Limited	3.55
Housing Development Finance Corporation	2.58
ICICI Bank Limited	2.52
Tata Consultancy Services Limited	2.31
Kotak Mahindra Bank Limited	1.59
Hindustan Unilever Limited	1.53
Bharti Airtel Limited	1.50
ITC Limited	1.31
Happiest Minds Technologies Limited	1.13
Larsen & Toubro Limited,	1.04
Asian Paints Limited	0.95
HCL Technologies Limited	0.87
Axis Bank Limited	0.77
	0.75
Maruti Suzuki India Limited	0.75
Ultratech Cement Limited	0.68
Sun Pharmaceuticals Industries Limited	0.67
Nestle India Limited	0.66
Tata Power Company Limited	0.65
Dr Reddy Laboratories	0.61
Mahindra And Mahindra Limited	0.58
Marinara Ana Marinara Linnea	
	0.54
Bajaj Finance Limited	0.54
	0.54 0.54
Bajaj Finance Limited GMM Pfaudler Limited	0.54
Bajaj Finance Limited GMM Pfaudler Limited Cipla Limited FV 2	0.54 0.50
Bajaj Finance Limited GMM Pfaudler Limited Cipla Limited FV 2 Crompton Greaves Consumer Electricals Limited	0.54 0.50 0.50
Bajaj Finance Limited GMM Pfaudler Limited Cipla Limited FV 2	0.54 0.50
Bajaj Finance Limited GMM Pfaudler Limited Cipla Limited FV 2 Crompton Greaves Consumer Electricals Limited SBI Life Insurance Company Limited	0.54 0.50 0.50 0.50
Bajaj Finance Limited GMM Pfaudler Limited Cipla Limited FV 2 Crompton Greaves Consumer Electricals Limited SBI Life Insurance Company Limited State Bank Of India	0.54 0.50 0.50 0.50 0.48
Bajaj Finance Limited GMM Pfaudler Limited Cipla Limited FV 2 Crompton Greaves Consumer Electricals Limited SBI Life Insurance Company Limited	0.54 0.50 0.50 0.50
Bajaj Finance Limited GMM Pfaudler Limited Cipla Limited FV 2 Crompton Greaves Consumer Electricals Limited SBI Life Insurance Company Limited State Bank Of India Power Grid Corporation Of India Limited	0.54 0.50 0.50 0.50 0.48
Bajaj Finance Limited GMM Pfaudler Limited Cipla Limited FV 2 Crompton Greaves Consumer Electricals Limited SBI Life Insurance Company Limited State Bank Of India Power Grid Corporation Of India Limited ICICI Lombard General Insurance Company Limited	0.54 0.50 0.50 0.50 0.48 0.46 0.46
Bajaj Finance Limited GMM Pfaudler Limited Cipla Limited FV 2 Crompton Greaves Consumer Electricals Limited SBI Life Insurance Company Limited State Bank Of India Power Grid Corporation Of India Limited ICICI Lombard General Insurance Company Limited Bharat Petroleum Corporation Limited	0.54 0.50 0.50 0.48 0.46 0.46 0.45
Bajaj Finance Limited GMM Pfaudler Limited Cipla Limited FV 2 Crompton Greaves Consumer Electricals Limited SBI Life Insurance Company Limited State Bank Of India Power Grid Corporation Of India Limited ICICI Lombard General Insurance Company Limited	0.54 0.50 0.50 0.50 0.48 0.46 0.46
Bajaj Finance Limited GMM Pfaudler Limited Cipla Limited FV 2 Crompton Greaves Consumer Electricals Limited SBI Life Insurance Company Limited State Bank Of India Power Grid Corporation Of India Limited ICICI Lombard General Insurance Company Limited Bharat Petroleum Corporation Limited Britannia Industries Limited	0.54 0.50 0.50 0.48 0.46 0.46 0.45 0.44
Bajaj Finance Limited GMM Pfaudler Limited Cipla Limited FV 2 Crompton Greaves Consumer Electricals Limited SBI Life Insurance Company Limited State Bank Of India Power Grid Corporation Of India Limited ICICI Lombard General Insurance Company Limited Bharat Petroleum Corporation Limited Britannia Industries Limited Biocon Limited	0.54 0.50 0.50 0.48 0.46 0.46 0.45 0.44 0.41
Bajaj Finance Limited GMM Pfaudler Limited Cipla Limited FV 2 Crompton Greaves Consumer Electricals Limited SBI Life Insurance Company Limited State Bank Of India Power Grid Corporation Of India Limited ICICI Lombard General Insurance Company Limited Bharat Petroleum Corporation Limited Britannia Industries Limited	0.54 0.50 0.50 0.48 0.46 0.46 0.45 0.44
Bajaj Finance Limited GMM Pfaudler Limited Cipla Limited FV 2 Crompton Greaves Consumer Electricals Limited SBI Life Insurance Company Limited State Bank Of India Power Grid Corporation Of India Limited ICICI Lombard General Insurance Company Limited Bharat Petroleum Corporation Limited Britannia Industries Limited Biocon Limited Kalpataru Power Transmission Limited	0.54 0.50 0.50 0.48 0.46 0.46 0.45 0.44 0.41 0.36
Bajaj Finance Limited GMM Pfaudler Limited Cipla Limited FV 2 Crompton Greaves Consumer Electricals Limited SBI Life Insurance Company Limited State Bank Of India Power Grid Corporation Of India Limited ICICI Lombard General Insurance Company Limited Bharat Petroleum Corporation Limited Britannia Industries Limited Biocon Limited Kalpataru Power Transmission Limited FV10	0.54 0.50 0.50 0.48 0.46 0.46 0.45 0.44 0.41 0.36 0.34
Bajaj Finance Limited GMM Pfaudler Limited Cipla Limited FV 2 Crompton Greaves Consumer Electricals Limited SBI Life Insurance Company Limited State Bank Of India Power Grid Corporation Of India Limited ICICI Lombard General Insurance Company Limited Bharat Petroleum Corporation Limited Britannia Industries Limited Biccon Limited Kalpataru Power Transmission Limited Hindustan Petroleum Corporation Limited FV10 Petronet LNG Limited	0.54 0.50 0.50 0.48 0.46 0.46 0.45 0.44 0.41 0.36
Bajaj Finance Limited GMM Pfaudler Limited Cipla Limited FV 2 Crompton Greaves Consumer Electricals Limited SBI Life Insurance Company Limited State Bank Of India Power Grid Corporation Of India Limited ICICI Lombard General Insurance Company Limited Bharat Petroleum Corporation Limited Britannia Industries Limited Biocon Limited Kalpataru Power Transmission Limited FV10	0.54 0.50 0.50 0.48 0.46 0.46 0.45 0.44 0.41 0.36 0.34
Bajaj Finance Limited GMM Pfaudler Limited Cipla Limited FV 2 Crompton Greaves Consumer Electricals Limited SBI Life Insurance Company Limited State Bank Of India Power Grid Corporation Of India Limited ICICI Lombard General Insurance Company Limited Bharat Petroleum Corporation Limited Britannia Industries Limited Biocon Limited Kalpataru Power Transmission Limited Hindustan Petroleum Corporation Limited Hindustan Petroleum Corporation Limited Hero Motocorp Limited	0.54 0.50 0.50 0.48 0.46 0.46 0.45 0.44 0.41 0.36 0.34 0.32 0.28
Bajaj Finance Limited GMM Pfaudler Limited Cipla Limited FV 2 Crompton Greaves Consumer Electricals Limited SBI Life Insurance Company Limited State Bank Of India Power Grid Corporation Of India Limited ICICI Lombard General Insurance Company Limited Bharat Petroleum Corporation Limited Britannia Industries Limited Biocon Limited Hindustan Petroleum Corporation Limited FV10 Petronet LNG Limited Hero Motocorp Limited Shree Cement Limited	0.54 0.50 0.50 0.48 0.46 0.46 0.45 0.44 0.41 0.36 0.34 0.32 0.28 0.28
Bajaj Finance Limited GMM Pfaudler Limited Cipla Limited FV 2 Crompton Greaves Consumer Electricals Limited SBI Life Insurance Company Limited State Bank Of India Power Grid Corporation Of India Limited ICICI Lombard General Insurance Company Limited Bharat Petroleum Corporation Limited Britannia Industries Limited Biocon Limited Kalpataru Power Transmission Limited Hindustan Petroleum Corporation Limited Hindustan Petroleum Corporation Limited Hero Motocorp Limited	0.54 0.50 0.50 0.48 0.46 0.46 0.45 0.44 0.41 0.36 0.34 0.32 0.28
Bajaj Finance Limited GMM Pfaudler Limited Cipla Limited FV 2 Crompton Greaves Consumer Electricals Limited SBI Life Insurance Company Limited State Bank Of India Power Grid Corporation Of India Limited ICICI Lombard General Insurance Company Limited Bharat Petroleum Corporation Limited Britannia Industries Limited Biocon Limited Hindustan Petroleum Corporation Limited FV10 Petronet LNG Limited Hero Motocorp Limited Shree Cement Limited Dabur India Limited	0.54 0.50 0.50 0.48 0.46 0.46 0.45 0.44 0.41 0.36 0.34 0.32 0.28 0.28 0.26
Bajaj Finance Limited GMM Pfaudler Limited Cipla Limited FV 2 Crompton Greaves Consumer Electricals Limited SBI Life Insurance Company Limited State Bank Of India Power Grid Corporation Of India Limited ICICI Lombard General Insurance Company Limited Bharat Petroleum Corporation Limited Britannia Industries Limited Biocon Limited Kalpataru Power Transmission Limited FV10 Petronet LNG Limited Hero Motocorp Limited Shree Cement Limited Dabur India Limited Bayaj Finserv Limited	0.54 0.50 0.50 0.48 0.46 0.45 0.44 0.45 0.44 0.41 0.36 0.34 0.32 0.28 0.28 0.26 0.25
Bajaj Finance Limited GMM Pfaudler Limited Cipla Limited FV 2 Crompton Greaves Consumer Electricals Limited SBI Life Insurance Company Limited State Bank Of India Power Grid Corporation Of India Limited ICICI Lombard General Insurance Company Limited Bharat Petroleum Corporation Limited Biocon Limited Biocon Limited Hindustan Petroleum Corporation Limited FV10 Petronet LNG Limited Hero Motocorp Limited Shree Cement Limited Dabur India Limited Bajaj Finserv Limited Bajaj Finserv Limited	0.54 0.50 0.50 0.48 0.46 0.46 0.45 0.44 0.41 0.36 0.34 0.32 0.28 0.28 0.26
Bajaj Finance Limited GMM Pfaudler Limited Cipla Limited FV 2 Crompton Greaves Consumer Electricals Limited SBI Life Insurance Company Limited State Bank Of India Power Grid Corporation Of India Limited ICICI Lombard General Insurance Company Limited Bharat Petroleum Corporation Limited Britannia Industries Limited Biocon Limited Kalpataru Power Transmission Limited FV10 Petronet LNG Limited Hero Motocorp Limited Shree Cement Limited Dabur India Limited Bayaj Finserv Limited	0.54 0.50 0.50 0.48 0.46 0.45 0.44 0.45 0.44 0.41 0.36 0.34 0.32 0.28 0.28 0.26 0.25
Bajaj Finance Limited GMM Pfaudler Limited Cipla Limited FV 2 Crompton Greaves Consumer Electricals Limited SBI Life Insurance Company Limited State Bank Of India Power Grid Corporation Of India Limited ICICI Lombard General Insurance Company Limited Bharat Petroleum Corporation Limited Biocon Limited Biocon Limited Hindustan Petroleum Corporation Limited FV10 Petronet LNG Limited Shree Cement Limited Babur India Limited Bajaj Finserv Limited Bajaj Finserv Limited Bajaj Finserv Limited	0.54 0.50 0.50 0.48 0.46 0.45 0.44 0.45 0.44 0.41 0.36 0.34 0.32 0.38 0.28 0.28 0.25 0.25
Bajaj Finance Limited GMM Pfaudler Limited Cipla Limited FV 2 Crompton Greaves Consumer Electricals Limited SBI Life Insurance Company Limited State Bank Of India Power Grid Corporation Of India Limited ICICI Lombard General Insurance Company Limited Bharat Petroleum Corporation Limited Biocon Limited Hindustan Petroleum Corporation Limited FV10 Petronet LNG Limited Hero Motocorp Limited Shree Cement Limited Dabur India Limited Bajaj Finserv Limited Bajai Finserv Limited The Phoenix Mills Limited. EPL Limited Indraprastha Gas Limited	0.54 0.50 0.50 0.48 0.46 0.46 0.45 0.44 0.41 0.36 0.34 0.32 0.28 0.28 0.26 0.25 0.25 0.25 0.24
Bajaj Finance Limited GMM Pfaudler Limited Cipla Limited FV 2 Crompton Greaves Consumer Electricals Limited SBI Life Insurance Company Limited State Bank Of India Power Grid Corporation Of India Limited ICICI Lombard General Insurance Company Limited Bharat Petroleum Corporation Limited Biocon Limited Biocon Limited Hindustan Petroleum Corporation Limited FV10 Petronet LNG Limited Shree Cement Limited Babur India Limited Bajaj Finserv Limited Bajaj Finserv Limited Bajaj Finserv Limited	0.54 0.50 0.50 0.48 0.46 0.45 0.44 0.45 0.44 0.41 0.36 0.34 0.32 0.38 0.28 0.28 0.25 0.25
Bajaj Finance Limited GMM Pfaudler Limited Cipla Limited FV 2 Crompton Greaves Consumer Electricals Limited SBI Life Insurance Company Limited State Bank Of India Power Grid Corporation Of India Limited ICICI Lombard General Insurance Company Limited Bharat Petroleum Corporation Limited Britannia Industries Limited Biocon Limited Hindustan Petroleum Corporation Limited FV10 Petronet LNG Limited Hero Motocorp Limited Shree Cement Limited Dabur India Limited Bajaj Finserv Limited The Phoenix Mills Limited. EPL Limited Indraprastha Gas Limited Godrej Consumer Products Limited	0.54 0.50 0.50 0.48 0.46 0.46 0.45 0.44 0.45 0.44 0.45 0.44 0.32 0.34 0.32 0.28 0.28 0.28 0.25 0.25 0.25 0.24 0.24
Bajaj Finance Limited GMM Pfaudler Limited Cipla Limited FV 2 Crompton Greaves Consumer Electricals Limited SBI Life Insurance Company Limited State Bank Of India Power Grid Corporation Of India Limited ICICI Lombard General Insurance Company Limited Bharat Petroleum Corporation Limited Britannia Industries Limited Biocon Limited Hindustan Petroleum Corporation Limited FV10 Petronet LNG Limited Hero Motocorp Limited Shree Cement Limited Bajaj Finserv Limited Bajaj Finserv Limited EPL Limited Indraprastha Gas Limited Indraprastha Gas Limited Marico Limited	0.54 0.50 0.50 0.48 0.46 0.45 0.44 0.45 0.44 0.41 0.36 0.34 0.32 0.28 0.28 0.28 0.28 0.25 0.25 0.25 0.25 0.24 0.24
Bajaj Finance Limited GMM Pfaudler Limited Cipla Limited FV 2 Crompton Greaves Consumer Electricals Limited SBI Life Insurance Company Limited State Bank Of India Power Grid Corporation Of India Limited ICICI Lombard General Insurance Company Limited Bharat Petroleum Corporation Limited Britannia Industries Limited Biocon Limited Hindustan Petroleum Corporation Limited FV10 Petronet LNG Limited Hero Motocorp Limited Shree Cement Limited Dabur India Limited Bajaj Finserv Limited The Phoenix Mills Limited. EPL Limited Indraprastha Gas Limited Godrej Consumer Products Limited	0.54 0.50 0.50 0.48 0.46 0.46 0.45 0.44 0.45 0.44 0.45 0.44 0.32 0.34 0.32 0.28 0.28 0.28 0.25 0.25 0.25 0.24 0.24
Bajaj Finance Limited GMM Pfaudler Limited Cipla Limited FV 2 Crompton Greaves Consumer Electricals Limited SBI Life Insurance Company Limited State Bank Of India Power Grid Corporation Of India Limited ICICI Lombard General Insurance Company Limited Bharat Petroleum Corporation Limited Britannia Industries Limited Biccon Limited Kalpataru Power Transmission Limited FV10 Petronet LNG Limited Hero Motocorp Limited Shree Cement Limited Bajaj Finserv Limited Bajaj Finserv Limited Indra Limited Bajaj Finserv Limited Phoenix Mills Limited. EPL Limited Indraprastha Gas Limited Godrej Consumer Products Limited Marico Limited Dixon Technologies (India) Ltd	0.54 0.50 0.50 0.48 0.46 0.45 0.44 0.41 0.36 0.32 0.28 0.28 0.28 0.28 0.25 0.25 0.25 0.25 0.25 0.24 0.24 0.24
Bajaj Finance Limited GMM Pfaudler Limited Cipla Limited FV 2 Crompton Greaves Consumer Electricals Limited SBI Life Insurance Company Limited State Bank Of India Power Grid Corporation Of India Limited ICICI Lombard General Insurance Company Limited Bharat Petroleum Corporation Limited Britannia Industries Limited Biocon Limited Haptaru Power Transmission Limited FV10 Petronet LNG Limited Hero Motocorp Limited Shree Cement Limited Bajaj Finserv Limited Bajaj Finserv Limited Indraprastha Gas Limited Indraprastha Gas Limited Marico Limited Marico Limited Barited Godrej Consumer Products Limited Marico Limited Bharat Electronics Limited	0.54 0.50 0.50 0.48 0.46 0.45 0.44 0.41 0.36 0.34 0.28 0.28 0.28 0.28 0.25 0.25 0.25 0.25 0.25 0.25 0.25 0.24 0.24 0.24
Bajaj Finance Limited GMM Pfaudler Limited Cipla Limited FV 2 Crompton Greaves Consumer Electricals Limited SBI Life Insurance Company Limited State Bank Of India Power Grid Corporation Of India Limited ICICI Lombard General Insurance Company Limited Bharat Petroleum Corporation Limited Britannia Industries Limited Biccon Limited Kalpataru Power Transmission Limited FV10 Petronet LNG Limited Hero Motocorp Limited Shree Cement Limited Bajaj Finserv Limited Bajaj Finserv Limited Indra Limited Bajaj Finserv Limited Phoenix Mills Limited. EPL Limited Indraprastha Gas Limited Godrej Consumer Products Limited Marico Limited Dixon Technologies (India) Ltd	0.54 0.50 0.50 0.48 0.46 0.45 0.44 0.41 0.36 0.32 0.28 0.28 0.28 0.28 0.25 0.25 0.25 0.25 0.25 0.24 0.24 0.24
Bajaj Finance Limited GMM Pfaudler Limited Cipla Limited FV 2 Crompton Greaves Consumer Electricals Limited SBI Life Insurance Company Limited State Bank Of India Power Grid Corporation Of India Limited ICICI Lombard General Insurance Company Limited Bharat Petroleum Corporation Limited Britannia Industries Limited Biocon Limited Haptaru Power Transmission Limited FV10 Petronet LNG Limited Hero Motocorp Limited Shree Cement Limited Bajaj Finserv Limited Dabur India Limited Bajaj Finserv Limited Indraprastha Gas Limited Godrej Consumer Products Limited Marico Limited Dixon Technologies (India) Ltd Bharat Electronics Limited	0.54 0.50 0.50 0.48 0.46 0.45 0.44 0.41 0.36 0.34 0.34 0.32 0.28 0.28 0.28 0.25 0.25 0.25 0.25 0.25 0.25 0.25 0.24 0.24 0.24 0.22 0.22
Bajaj Finance Limited GMM Pfaudler Limited Cipla Limited FV 2 Crompton Greaves Consumer Electricals Limited SBI Life Insurance Company Limited State Bank Of India Power Grid Corporation Of India Limited ICICI Lombard General Insurance Company Limited Bharat Petroleum Corporation Limited Biocon Limited Kalpataru Power Transmission Limited FV10 Petronet LNG Limited Hero Motocorp Limited Shree Cement Limited Bajaj Finserv Limited Bajaj Finserv Limited Phoenix Mills Limited. EPL Limited Indraprastha Gas Limited Dixon Technologies (India) Ltd Bharat Electronics Limited Container Corporation Of India Limited	0.54 0.50 0.50 0.48 0.46 0.45 0.44 0.41 0.36 0.34 0.34 0.32 0.28 0.28 0.25 0.25 0.25 0.25 0.25 0.25 0.25 0.25
Bajaj Finance Limited GMM Pfaudler Limited Cipla Limited FV 2 Crompton Greaves Consumer Electricals Limited SBI Life Insurance Company Limited State Bank Of India Power Grid Corporation Of India Limited ICICI Lombard General Insurance Company Limited Bharat Petroleum Corporation Limited Britannia Industries Limited Biocon Limited Kalpataru Power Transmission Limited FV10 Petronet LNG Limited Hero Motocorp Limited Shree Cement Limited Bajaj Finserv Limited Bajaj Finserv Limited Bajaj Finserv Limited Dabur India Limited Bajaj Finserv Limited Dabur India Limited Bajaj Finserv Limited Dabur India Limited Bajaj Finserv Limited Indraprastha Gas Limited Godrej Consumer Products Limited Marico Limited Dixon Technologies (India) Ltd Bharat Electronics Limited Container Corporation Of India Limited GE Power India Limited Tata Consumer Products Ltd	0.54 0.50 0.50 0.48 0.46 0.45 0.44 0.41 0.36 0.34 0.32 0.28 0.28 0.28 0.25 0.25 0.25 0.25 0.25 0.24 0.24 0.24 0.24 0.22 0.21
Bajaj Finance Limited GMM Pfaudler Limited Cipla Limited FV 2 Crompton Greaves Consumer Electricals Limited SBI Life Insurance Company Limited State Bank Of India Power Grid Corporation Of India Limited ICICI Lombard General Insurance Company Limited Bharat Petroleum Corporation Limited Biocon Limited Kalpataru Power Transmission Limited FV10 Petronet LNG Limited Hero Motocorp Limited Shree Cement Limited Bajaj Finserv Limited Bajaj Finserv Limited Phoenix Mills Limited. EPL Limited Indraprastha Gas Limited Dixon Technologies (India) Ltd Bharat Electronics Limited Container Corporation Of India Limited	0.54 0.50 0.50 0.48 0.46 0.45 0.44 0.41 0.36 0.34 0.34 0.32 0.28 0.28 0.25 0.25 0.25 0.25 0.25 0.25 0.25 0.25
Bajaj Finance Limited GMM Pfaudler Limited Cipla Limited FV 2 Crompton Greaves Consumer Electricals Limited SBI Life Insurance Company Limited State Bank Of India Power Grid Corporation Of India Limited ICICI Lombard General Insurance Company Limited Bharat Petroleum Corporation Limited Britannia Industries Limited Biocon Limited Hindustan Petroleum Corporation Limited FV10 Petronet LNG Limited Hero Motocorp Limited Shree Cement Limited Bajaj Finserv Limited Bajaj Finserv Limited Indraparstha Gas Limited Indraparstha Gas Limited Dator The Phoenix Mills Limited. EPL Limited Indraparstha Gas Limited Bharat Electronics Limited Dixon Technologies (India) Ltd Bharat Electronics Limited Gontainer Corporation Of India Limited Ger Ower India Limited Eroneur Corporation Of India Limited Gorsumer Products Ltd Eicher Motors Limited	0.54 0.50 0.50 0.48 0.46 0.46 0.45 0.44 0.41 0.36 0.34 0.32 0.28 0.28 0.28 0.25 0.25 0.25 0.25 0.25 0.25 0.25 0.24 0.24 0.24 0.24 0.24 0.24 0.22 0.21 0.21 0.21
Bajaj Finance Limited GMM Pfaudler Limited Cipla Limited FV 2 Crompton Greaves Consumer Electricals Limited SBI Life Insurance Company Limited State Bank Of India Power Grid Corporation Of India Limited ICICI Lombard General Insurance Company Limited Bharat Petroleum Corporation Limited Britannia Industries Limited Biocon Limited Hindustan Petroleum Corporation Limited FV10 Petronet LNG Limited Hero Motocorp Limited Shree Cement Limited Bajaj Finserv Limited Bajaj Finserv Limited Indraprastha Gas Limited Indraprastha Gas Limited Godrej Consumer Products Limited Marico Limited Dixon Technologies (India) Ltd Bharat Electronics Limited Ger Power India Limited Ger Power India Limited Tata Consumer Products Ltd Eicher Motors Limited Bajaj Electricals Limited	0.54 0.50 0.50 0.48 0.46 0.45 0.44 0.41 0.36 0.32 0.28 0.28 0.28 0.28 0.25 0.25 0.25 0.25 0.25 0.24 0.24 0.24 0.24 0.24 0.22 0.21 0.21 0.21 0.21
Bajaj Finance Limited GMM Pfaudler Limited Cipla Limited FV 2 Crompton Greaves Consumer Electricals Limited SBI Life Insurance Company Limited State Bank Of India Power Grid Corporation Of India Limited ICICI Lombard General Insurance Company Limited Bharat Petroleum Corporation Limited Britannia Industries Limited Biocon Limited Kalpataru Power Transmission Limited FV10 Petronet LNG Limited Hindustan Petroleum Corporation Limited FV10 Petronet LNG Limited Bayi Finserv Limited Dabur India Limited Bajaj Finserv Limited Indraprastha Gas Limited Indraprastha Gas Limited Marico Limited Dixon Technologies (India) Ltd Bharat Electronics Limited Container Corporation Of India Limited Gé Power India Limited Tata Consumer Products Ltd Eicher Motors Limited	0.54 0.50 0.50 0.48 0.46 0.46 0.45 0.44 0.41 0.36 0.34 0.32 0.28 0.28 0.28 0.25 0.25 0.25 0.25 0.25 0.25 0.25 0.24 0.24 0.24 0.24 0.24 0.24 0.22 0.21 0.21 0.21

TREP - 02 Nov 2020	4.36
7.50% AU Small Finance Bank FD (MD 18/03/2021)	1.03 2.24
Cash & Cash Equivalent	Z.Z4
Magnifier Fund	
Government Securities	1.73
0% STRIPS GOI 2036(MD 07/12/2022)	0.73
6.10% State Developement -Karnataka 2021	0.55
(MD 11/12/2021)	
8.12% GOI 2020 (MD 10/12/2020)	0.32
8.20% GOI (MD 15/02/2022)	0.13
Corporate Debt	6.76
8.60% NABARD NCD (MD 31/01/2022) 7.89% Can Fin Homes Ltd. NCD MD (18/05/2022) Series 6	2.79
8.90% Indiabulls Housing Finance Ltd NCD SR. III B	
(MD 26/09)	1.11
8.55% Power Finance Corpn. Ltd. NCD (09/12/2021) Series 124	0.89
7.17% NHAI NCD MD (23/12/2021)	0.55
9.25% Power Grid Corporation NCD (MD 26/12/2020)	0.32
Equity	78.73
Reliance Industries Limited	8.61
Infosys Limited HDFC Bank Limited	6.64 6.29
Housing Development Finance Corporation	4.48
ICICI Bank Limited	4.04
Tata Consultancy Services Limited	4.02
Hindustan Unilever Limited	3.53
Kotak Mahindra Bank Limited Bharti Airtel Limited	2.74
ITC Limited	2.45
Larsen & Toubro Limited,	2.05
HCL Technologies Limited	1.83
Maruti Suzuki India Limited Asian Paints Limited	1.65 1.44
Nestle India Limited	1.22
Mahindra And Mahindra Limited	1.14
Ultratech Cement Limited	1.12
Bajaj Finance Limited Axis Bank Limited	1.08 1.02
Dr Reddy Laboratories	0.96
Happiest Minds Technologies Limited	0.93
Sun Pharmaceuticals Industries Limited	0.89
Dabur India Limited Power Grid Corporation Of India Limited	0.89 0.88
Alkem Laboratories Ltd	0.87
Cipla Limited FV 2	0.86
Tata Power Company Limited	0.80
Shree Cement Limited GMM Pfaudler Limited	0.80 0.79
State Bank Of India	0.77
Hindustan Petroleum Corporation Limited FV 10	0.77
Petronet LNG Limited	0.76
EPL Limited Bata India Limited	0.67
Bharat Forge Limited FV 2	0.67
Eicher Motors Limited	0.66
Hero Motocorp Limited	0.64
Godrej Consumer Products Limited NTPC Limited	0.64
Bharat Electronics Limited	0.62
Britannia Industries Limited	0.61
SBI Life Insurance Company Limited	0.61
IPCA Laboratories Limited Biocon Limited	0.60
Crompton Greaves Consumer Electricals Limited	0.49
Mphasis Limited	0.47
Max Financial Services Limited	0.45
ICICI Lombard General Insurance Company Limited	0.44
Container Corporation Of India Limited GE Power India Limited	0.39
Tata Steel Ltd Partly Paid Shares	0.01
MMI, Deposits, CBLO & Others	12.78
TREP - 02 Nov 2020	6.04
ICICI Prudential Bank ETF	2.82

SBI-ETF Nifty Bank	2.18
Nippon India ETF Bank Bees	0.03
Cash & Cash Equivalent	1.71

Maximiser Fund	
Equity	84.85
Reliance Industries Limited	9.16
Infosys Limited	7.40
HDFC Bank Limited	6.47
Housing Development Finance Corporation	4.95
Tata Consultancy Services Limited	4.38
ICICI Bank Limited	3.93
Hindustan Unilever Limited	3.90
Kotak Mahindra Bank Limited	3.11
Bharti Airtel Limited	2.74
Larsen & Toubro Limited,	2.67
ITC Limited	2.64
HCL Technologies Limited	1.75
Maruti Suzuki India Limited	1.66
Nestle India Limited	1.62
Axis Bank Limited	1.39
Asian Paints Limited	1.30
Ultratech Cement Limited	1.25
Bajaj Finance Limited	1.24
Dr Reddy Laboratories	1.22
Cipla Limited FV 2	1.11
Mahindra And Mahindra Limited	1.09
Shree Cement Limited	1.07
State Bank Of India	1.06
Dabur India Limited	1.02
ICICI Lombard General Insurance Company Limited	1.00
Sun Pharmaceuticals Industries Limited	0.99
Britannia Industries Limited	0.90
SBI Life Insurance Company Limited	0.89
Tata Power Company Limited	0.88
Mphasis Limited	0.88
Power Grid Corporation Of India Limited	0.84
NTPC Limited	0.83
Max Financial Services Limited	0.78
Hero Motocorp Limited	0.66
Petronet LNG Limited	0.64
Hindustan Petroleum Corporation Limited FV10 GMM Pfaudler Limited	0.62
	0.59
Bharat Petroleum Corporation Limited IPCA Laboratories Limited	0.59
Eicher Motors Limited	0.53
Kalpataru Power Transmission Limited	0.53
Siemens Limited	0.53
Biocon Limited	0.50
Thermax Limited	0.50
Sanofi India Limited	0.50
Mahindra Logistics Limited	0.30
Container Corporation Of India Limited	0.44
Bharat Electronics Limited	0.44
GE Power India Limited	0.42
Shoppers Stop Limited	0.34
MMI, Deposits, CBLO & Others	15.15
TREP - 02 Nov 2020	8.89
ICICI Prudential Bank ETF	3.05
SBI-ETF Nifty Bank	2.19
Nippon India ETF Bank Bees	0.91
Cash & Cash Equivalent	0.11
Maximiser Guaranteed Fund	
Fauity	82.27

Equity	82.27
Reliance Industries Limited	8.99
Infosys Limited	7.77
HDFC Bank Limited	6.89
Housing Development Finance Corporation	4.82
Tata Consultancy Services Limited	4.27
Hindustan Unilever Limited	3.88
ICICI Bank Limited	3.81
Kotak Mahindra Bank Limited	3.02
ITC Limited	2.91
Bharti Airtel Limited	2.73
Larsen & Toubro Limited,	2.71
HCL Technologies Limited	2.11
Maruti Suzuki India Limited	1.80

Nestle India Limited	1.61
Axis Bank Limited	1.54
Dr Reddy Laboratories	1.45
Ultratech Cement Limited	1.32
Asian Paints Limited	1.28
Cipla Limited FV 2	1.24
Sun Pharmaceuticals Industries Limited	1.24
Shree Cement Limited	1.17
State Bank Of India	1.15
NTPC Limited	1.03
Mahindra And Mahindra Limited	1.00
Dabur India Limited	0.99
SBI Life Insurance Company Limited	0.92
ICICI Lombard General Insurance Company Limited	0.91
Max Financial Services Limited	0.90
Hero Motocorp Limited	0.87
Tata Power Company Limited	0.86
Power Grid Corporation Of India Limited	0.85
Britannia Industries Limited	0.84
Bajaj Finance Limited	0.71
Bharat Petroleum Corporation Limited	0.71
Thermax Limited	0.64
Siemens Limited	0.63
Eicher Motors Limited	0.56
Biocon Limited	0.49
Hindustan Petroleum Corporation Limited FV 10	0.46
Bharat Electronics Limited	0.45
Petronet LNG Limited	0.43
GE Power India Limited	0.30
MMI, Deposits, CBL0 & Others	17.73
TREP - 02 Nov 2020	11.29

TREP - 02 Nov 2020	11.29
Nippon India ETF Bank Bees	4.53
ICICI Prudential Bank ETF	1.60
Cash & Cash Equivalent	0.31

Super 20 Fund

Equity	81.28
Reliance Industries Limited	9.34
Infosys Limited	8.50
HDFC Bank Limited	8.16
Housing Development Finance Corporation	6.09
Tata Consultancy Services Limited	5.62
Hindustan Unilever Limited	5.37
ICICI Bank Limited	4.90
Kotak Mahindra Bank Limited	4.16
Larsen & Toubro Limited,	3.53
Bharti Airtel Limited	3.52
Nestle India Limited	3.40
ITC Limited	3.37
Ultratech Cement Limited	2.46
Maruti Suzuki India Limited	2.43
Cipla Limited FV 2	2.06
Power Grid Corporation Of India Limited	1.93
Mahindra And Mahindra Limited	1.89
Sun Pharmaceuticals Industries Limited	1.87
Dabur India Limited	1.50
State Bank Of India	1.20
MMI, Deposits, CBLO & Others	18.72
TREP - 02 Nov 2020	10.57
ICICI Prudential Bank ETF	2.80
SBI-ETF Nifty Bank	2.25
ICICI Peudential ETF IT	1.99

Multiplier Fund	
Cash & Cash Equivalent	0.14
Nippon India ETF Bank Bees	0.97
ICICI Peudential ETF II	1.99

Government Securities	1.84
364 Days TBill (MD 19/08/2021)	1.84
Equity	90.80
Tata Power Company Limited	2.88
PI Industries Limited	2.30
IPCA Laboratories Limited	2.19
Apollo Hospitals Enterprise Limited	2.08
Bharat Electronics Limited	2.04
Alkem Laboratories Ltd	2.04

SRF Limited	1.98
Fedral Bank Limited	1.98
Dixon Technologies (India) Ltd	1.97
City Union Bank	1.95
Crompton Greaves Consumer Electricals Limited	1.94
Westlife Development Limited	1.94
Jubilant Foodworks Limited	1.92
-	
AU Small Finance Bank Limited	1.92
Bharat Forge Limited FV 2	1.91
Mahindra And Mahindra Limited	1.88
Muthoot Finance Limited	1.83
EPL Limited	1.82
GMM Pfaudler Limited	1.72
Voltas Limited	
	1.66
The Phoenix Mills Limited.	1.58
Bata India Limited	1.51
Eicher Motors Limited	1.48
JK Cement Ltd	1.47
ICICI Lombard General Insurance Company Limited	1.47
	1.42
Gujarat Gas Company Limited	
Biocon Limited	1.39
Coromandel International Limited	1.38
Cadila Healthcare Limited	1.37
Max Financial Services Limited	1.35
Indraprastha Gas Limited	1.34
State Bank Of India	1.32
Petronet LNG Limited	1.30
Varun Beverages Limited	1.27
Exide Industries Limited	1.27
MRF Limited	1.23
Info Edge (India) Ltd	1.23
Escorts Limited	1.21
Mahindra N Mahindra Financial Services Limited	1.21
Natco Pharma Limited	1.18
Cholamandalam Investment And Finance Company	
Limited	1.16
	1.10
Delta Corp Limited	1.10
HG Infra Engineering Ltd	1.08
Shree Cement Limited	1.07
Can Fin Homes Ltd	1.05
Bharat Petroleum Corporation Limited	1.04
· · · · · · · · · · · · · · · · · · ·	
Hindustan Aeronautics Ltd	1.03
Hindustan Aeronautics Ltd Trent Ltd	1.03 1.02
Hindustan Aeronautics Ltd	1.03
Hindustan Aeronautics Ltd Trent Ltd L&T Technology Services Limited	1.03 1.02 1.01
Hindustan Aeronautics Ltd Trent Ltd L&T Technology Services Limited LIC Housing Finance Limited	1.03 1.02 1.01 0.99
Hindustan Aeronautics Ltd Trent Ltd L&T Technology Services Limited LIC Housing Finance Limited Bajaj Consumer Care Ltd	1.03 1.02 1.01 0.99 0.98
Hindustan Aeronautics Ltd Trent Ltd L&T Technology Services Limited LIC Housing Finance Limited	1.03 1.02 1.01 0.99
Hindustan Aeronautics Ltd Trent Ltd L&T Technology Services Limited LIC Housing Finance Limited Bajaj Consumer Care Ltd Godrej Consumer Products Limited	1.03 1.02 1.01 0.99 0.98 0.98
Hindustan Aeronautics Ltd Trent Ltd L&T Technology Services Limited LIC Housing Finance Limited Bajaj Consumer Care Ltd Godrej Consumer Products Limited Zee Entertainment Enterprises Limited	1.03 1.02 1.01 0.99 0.98 0.98 0.94
Hindustan Aeronautics Ltd Trent Ltd L&T Technology Services Limited LIC Housing Finance Limited Bajaj Consumer Care Ltd Godrej Consumer Products Limited Zee Entertainment Enterprises Limited Aurobindo Pharma Limited	1.03 1.02 1.01 0.99 0.98 0.98 0.98 0.94 0.93
Hindustan Aeronautics Ltd Trent Ltd L&T Technology Services Limited LIC Housing Finance Limited Bajaj Consumer Care Ltd Godrej Consumer Products Limited Zee Entertainment Enterprises Limited	1.03 1.02 1.01 0.99 0.98 0.98 0.94
Hindustan Aeronautics Ltd Trent Ltd L&T Technology Services Limited LIC Housing Finance Limited Bajaj Consumer Care Ltd Godrej Consumer Products Limited Zee Entertainment Enterprises Limited Aurobindo Pharma Limited	1.03 1.02 1.01 0.99 0.98 0.98 0.98 0.94 0.93
Hindustan Aeronautics Ltd Trent Ltd L&T Technology Services Limited LIC Housing Finance Limited Bajaj Consumer Care Ltd Godrej Consumer Products Limited Zee Entertainment Enterprises Limited Aurobindo Pharma Limited AKZO Nobel India Limited Yes Bank Limited	1.03 1.02 1.01 0.99 0.98 0.98 0.94 0.93 0.92 0.91
Hindustan Aeronautics Ltd Trent Ltd L&T Technology Services Limited LIC Housing Finance Limited Bajaj Consumer Care Ltd Godrej Consumer Products Limited Zee Entertainment Enterprises Limited Aurobindo Pharma Limited AKZO Nobel India Limited Yes Bank Limited Rallis India Limited	1.03 1.02 1.01 0.99 0.98 0.98 0.98 0.94 0.93 0.93 0.92 0.91 0.90
Hindustan Aeronautics Ltd Trent Ltd L&T Technology Services Limited LIC Housing Finance Limited Bajaj Consumer Care Ltd Godrej Consumer Products Limited Zee Entertainment Enterprises Limited Akr20 Nobel India Limited Yes Bank Limited Rallis India Limited Torrent Power Ltd	1.03 1.02 1.01 0.99 0.98 0.98 0.94 0.93 0.93 0.92 0.91 0.90 0.86
Hindustan Aeronautics Ltd Trent Ltd L&T Technology Services Limited LIC Housing Finance Limited Bajaj Consumer Care Ltd Godrej Consumer Products Limited Zee Entertainment Enterprises Limited Aurobindo Pharma Limited AKZO Nobel India Limited Yes Bank Limited Rallis India Limited	1.03 1.02 1.01 0.99 0.98 0.98 0.98 0.94 0.93 0.93 0.92 0.91 0.90
Hindustan Aeronautics Ltd Trent Ltd L&T Technology Services Limited LIC Housing Finance Limited Bajaj Consumer Care Ltd Godrej Consumer Products Limited Zee Entertainment Enterprises Limited AkZO Nobel India Limited Yes Bank Limited Rallis India Limited Torrent Power Ltd Pfizer Limited	1.03 1.02 1.01 0.99 0.98 0.98 0.94 0.93 0.92 0.91 0.90 0.86 0.85
Hindustan Aeronautics Ltd Trent Ltd L&T Technology Services Limited LIC Housing Finance Limited Bajaj Consumer Care Ltd Godrej Consumer Products Limited Zee Entertainment Enterprises Limited AkZO Nobel India Limited Yes Bank Limited Torrent Power Ltd Pfizer Limited Garden Reach Shipbuilders Engineers Ltd	1.03 1.02 1.01 0.99 0.98 0.94 0.93 0.92 0.91 0.90 0.86 0.85 0.80
Hindustan Aeronautics Ltd Trent Ltd L&T Technology Services Limited LIC Housing Finance Limited Bajaj Consumer Care Ltd Godrej Consumer Products Limited Zee Entertainment Enterprises Limited Aurobindo Pharma Limited AKZO Nobel India Limited Yes Bank Limited Rallis India Limited Torrent Power Ltd Pfizer Limited Garden Reach Shipbuilders Engineers Ltd Mphasis Limited	1.03 1.02 1.01 0.99 0.98 0.98 0.94 0.93 0.92 0.91 0.90 0.86 0.85 0.80 0.77
Hindustan Aeronautics Ltd Trent Ltd L&T Technology Services Limited LIC Housing Finance Limited Bajaj Consumer Care Ltd Godrej Consumer Products Limited Zee Entertainment Enterprises Limited AkZD Nobel India Limited Yes Bank Limited Rallis India Limited Torrent Power Ltd Pfizer Limited Garden Reach Shipbuilders Engineers Ltd Mphasis Limited Computer Age Management Services Ltd	1.03 1.02 1.01 0.99 0.98 0.94 0.93 0.92 0.91 0.90 0.86 0.85 0.80
Hindustan Aeronautics Ltd Trent Ltd L&T Technology Services Limited LIC Housing Finance Limited Bajaj Consumer Care Ltd Godrej Consumer Products Limited Zee Entertainment Enterprises Limited Aurobindo Pharma Limited AKZO Nobel India Limited Yes Bank Limited Rallis India Limited Torrent Power Ltd Pfizer Limited Garden Reach Shipbuilders Engineers Ltd Mphasis Limited	1.03 1.02 1.01 0.99 0.98 0.98 0.94 0.93 0.92 0.91 0.90 0.86 0.85 0.80 0.77
Hindustan Aeronautics Ltd Trent Ltd L&T Technology Services Limited LIC Housing Finance Limited Bajaj Consumer Care Ltd Godrej Consumer Products Limited Zee Entertainment Enterprises Limited Akr20 Nobel India Limited Yes Bank Limited Torrent Power Ltd Pfizer Limited Gadren Reach Shipbuilders Engineers Ltd Mphasis Limited Computer Age Management Services Ltd Apollo Tyres Limited	1.03 1.02 1.01 0.99 0.98 0.94 0.93 0.92 0.91 0.90 0.85 0.80 0.77 0.73 0.72
Hindustan Aeronautics Ltd Trent Ltd L&T Technology Services Limited LIC Housing Finance Limited Bajaj Consumer Care Ltd Godrej Consumer Products Limited Zee Entertainment Enterprises Limited Aurobindo Pharma Limited AK20 Nobel India Limited Yes Bank Limited Torrent Power Ltd Pfizer Limited Garden Reach Shipbuilders Engineers Ltd Mphasis Limited Computer Age Management Services Ltd Apollo Tyres Limited Majesco Limited	1.03 1.02 1.01 0.99 0.98 0.94 0.93 0.92 0.91 0.90 0.86 0.85 0.80 0.77 0.73 0.72 0.61
Hindustan Aeronautics Ltd Trent Ltd L&T Technology Services Limited LIC Housing Finance Limited Bajaj Consumer Care Ltd Godrej Consumer Products Limited Zee Entertainment Enterprises Limited AkZO Nobel India Limited Yes Bank Limited Torrent Power Ltd Garden Reach Shipbuilders Engineers Ltd Mphasis Limited Computer Age Management Services Ltd Apollo Tyres Limited Gez Dumited Gez Dumited	1.03 1.02 1.01 0.99 0.98 0.94 0.93 0.92 0.91 0.90 0.86 0.85 0.80 0.77 0.73 0.72 0.61
Hindustan Aeronautics Ltd Trent Ltd L&T Technology Services Limited LIC Housing Finance Limited Bajaj Consumer Care Ltd Godrej Consumer Products Limited Zee Entertainment Enterprises Limited Aurobindo Pharma Limited AK20 Nobel India Limited Yes Bank Limited Torrent Power Ltd Pfizer Limited Garden Reach Shipbuilders Engineers Ltd Mphasis Limited Computer Age Management Services Ltd Apollo Tyres Limited Majesco Limited	1.03 1.02 1.01 0.99 0.98 0.94 0.93 0.92 0.91 0.90 0.86 0.85 0.80 0.77 0.73 0.72 0.61
Hindustan Aeronautics Ltd Trent Ltd L&T Technology Services Limited LIC Housing Finance Limited Bajaj Consumer Care Ltd Godrej Consumer Products Limited Zee Entertainment Enterprises Limited AkZO Nobel India Limited Yes Bank Limited Torrent Power Ltd Pfizer Limited Garden Reach Shipbuilders Engineers Ltd Mphasis Limited Computer Age Management Services Ltd Apollo Tyres Limited GE Power India Limited Tata Consumer Products Ltd	1.03 1.02 1.01 0.99 0.98 0.94 0.93 0.92 0.91 0.90 0.86 0.85 0.80 0.77 0.73 0.72 0.61 0.52 0.50
Hindustan Aeronautics Ltd Trent Ltd L&T Technology Services Limited LIC Housing Finance Limited Bajaj Consumer Care Ltd Godrej Consumer Products Limited Zee Entertainment Enterprises Limited AkZO Nobel India Limited Yes Bank Limited Torrent Power Ltd Garden Reach Shipbuilders Engineers Ltd Mphasis Limited Computer Age Management Services Ltd Apollo Tyres Limited GE Power India Limited Tata Consumer Products Ltd Bajaj Electricals Limited	1.03 1.02 1.01 0.99 0.98 0.94 0.93 0.92 0.91 0.90 0.86 0.85 0.80 0.77 0.73 0.72 0.61
Hindustan Aeronautics Ltd Trent Ltd L&T Technology Services Limited LIC Housing Finance Limited Bajaj Consumer Care Ltd Godrej Consumer Products Limited Zee Entertainment Enterprises Limited AkZO Nobel India Limited Yes Bank Limited Torrent Power Ltd Garden Reach Shipbuilders Engineers Ltd Mphasis Limited Computer Age Management Services Ltd Apollo Tyres Limited GE Power India Limited Tata Consumer Products Ltd Bajaj Electricals Limited	1.03 1.02 1.01 0.99 0.98 0.94 0.93 0.92 0.91 0.90 0.86 0.85 0.80 0.77 0.73 0.72 0.61 0.52 0.50 0.47
Hindustan Aeronautics Ltd Trent Ltd L&T Technology Services Limited LIC Housing Finance Limited Bajaj Consumer Care Ltd Godrej Consumer Products Limited Zee Entertainment Enterprises Limited AkZO Nobel India Limited Yes Bank Limited Torrent Power Ltd Pfizer Limited Gadrein Reach Shipbuilders Engineers Ltd Mphasis Limited Computer Age Management Services Ltd Apollo Tyres Limited Gate Reach Shipbuilders Engineers Ltd Mphasis Limited Tata Consumer Products Ltd Bajaj Electricals Limited MMI, Deposits, CBL0 & Others	1.03 1.02 1.01 0.99 0.98 0.94 0.93 0.92 0.91 0.90 0.86 0.85 0.80 0.77 0.73 0.72 0.61 0.52 0.50 0.47 7.35
Hindustan Aeronautics Ltd Trent Ltd L&T Technology Services Limited LIC Housing Finance Limited Bajaj Consumer Care Ltd Godrej Consumer Products Limited Zee Entertainment Enterprises Limited AkZO Nobel India Limited Yes Bank Limited Torrent Power Ltd Pfizer Limited Garden Reach Shipbuilders Engineers Ltd Mphasis Limited Computer Age Management Services Ltd Apollo Tyres Limited GE Power India Limited Tata Consumer Products Ltd Bajaj Electricals Limited MMI, Deposits, CBLO & Others TREP - 02 Nov 2020	1.03 1.02 1.01 0.99 0.98 0.94 0.93 0.92 0.91 0.90 0.86 0.85 0.80 0.77 0.73 0.72 0.61 0.52 0.50 0.47 7.35 5.19
Hindustan Aeronautics Ltd Trent Ltd L&T Technology Services Limited LIC Housing Finance Limited Bajaj Consumer Care Ltd Godrej Consumer Products Limited Zee Entertainment Enterprises Limited AkZO Nobel India Limited Yes Bank Limited Torrent Power Ltd Pfizer Limited Gadrein Reach Shipbuilders Engineers Ltd Mphasis Limited Computer Age Management Services Ltd Apollo Tyres Limited Gate Reach Shipbuilders Engineers Ltd Mphasis Limited Tata Consumer Products Ltd Bajaj Electricals Limited MMI, Deposits, CBL0 & Others	1.03 1.02 1.01 0.99 0.98 0.94 0.93 0.92 0.91 0.90 0.86 0.85 0.80 0.77 0.73 0.72 0.61 0.52 0.50 0.47 7.35
Hindustan Aeronautics Ltd Trent Ltd L&T Technology Services Limited Bajaj Consumer Care Ltd Godrej Consumer Products Limited Zee Entertainment Enterprises Limited Aurobindo Pharma Limited AK20 Nobel India Limited Yes Bank Limited Torrent Power Ltd Garden Reach Shipbuilders Engineers Ltd Mphasis Limited Computer Age Management Services Ltd Apollo Tyres Limited Gate Consumer Products Ltd Bajaj Electricals Limited Tata Consumer Products Ltd Bajaj Electricals Limited TREP - 02 Nov 2020 Cash & Cash Equivalent	1.03 1.02 1.01 0.99 0.98 0.94 0.93 0.92 0.91 0.90 0.86 0.85 0.80 0.77 0.73 0.72 0.61 0.52 0.50 0.47 7.35 5.19
Hindustan Aeronautics Ltd Trent Ltd L&T Technology Services Limited LIC Housing Finance Limited Bajaj Consumer Care Ltd Godrej Consumer Products Limited Zee Entertainment Enterprises Limited AkZO Nobel India Limited Yes Bank Limited Torrent Power Ltd Pfizer Limited Garden Reach Shipbuilders Engineers Ltd Mphasis Limited Computer Age Management Services Ltd Apollo Tyres Limited GE Power India Limited Tata Consumer Products Ltd Bajaj Electricals Limited MMI, Deposits, CBLO & Others TREP - 02 Nov 2020	1.03 1.02 1.01 0.99 0.98 0.94 0.93 0.92 0.91 0.90 0.86 0.85 0.80 0.77 0.73 0.72 0.61 0.52 0.50 0.47 7.35 5.19
Hindustan Aeronautics Ltd Trent Ltd L&T Technology Services Limited Bajaj Consumer Care Ltd Godrej Consumer Products Limited Zee Entertainment Enterprises Limited Aurobindo Pharma Limited AK20 Nobel India Limited Yes Bank Limited Torrent Power Ltd Garden Reach Shipbuilders Engineers Ltd Mphasis Limited Computer Age Management Services Ltd Apollo Tyres Limited Gate Consumer Products Ltd Bajaj Electricals Limited Tata Consumer Products Ltd Bajaj Electricals Limited TREP - 02 Nov 2020 Cash & Cash Equivalent	1.03 1.02 1.01 0.99 0.98 0.94 0.93 0.92 0.91 0.90 0.86 0.85 0.80 0.77 0.73 0.72 0.61 0.52 0.50 0.47 7.35 5.19 2.17
Hindustan Aeronautics Ltd Trent Ltd L&T Technology Services Limited Bajaj Consumer Care Ltd Godrej Consumer Products Limited Zee Entertainment Enterprises Limited AkZO Nobel India Limited Yes Bank Limited Rallis India Limited Pfizer Limited Garden Reach Shipbuilders Engineers Ltd Mphasis Limited Computer Age Management Services Ltd Apollo Tyres Limited GE Power India Limited Tata Consumer Products Ltd Bajaj Electricals Limited TREP - 02 Nov 2020 Cash & Cash Equivalent	1.03 1.02 1.01 0.99 0.98 0.94 0.93 0.92 0.91 0.90 0.86 0.85 0.80 0.77 0.73 0.72 0.61 0.52 0.50 0.47 7.35 5.19 2.17
Hindustan Aeronautics Ltd Trent Ltd L&T Technology Services Limited Bajaj Consumer Care Ltd Godrej Consumer Products Limited Zee Entertainment Enterprises Limited Akrobindo Pharma Limited AK20 Nobel India Limited Yes Bank Limited Torrent Power Ltd Pfizer Limited Computer Age Management Services Ltd Apollo Tyres Limited Computer Age Management Services Ltd Apollo Tyres Limited Gafden Reach Shipbuilders Engineers Ltd Mphasis Limited Computer Age Management Services Ltd Apollo Tyres Limited Majesco Limited GE Power India Limited Tata Consumer Products Ltd Bajaj Electricals Limited MMI, Deposits, CBL0 & Others TREP - 02 Nov 2020 Cash & Cash Equivalent	1.03 1.02 1.01 0.99 0.98 0.94 0.93 0.92 0.91 0.90 0.86 0.85 0.80 0.77 0.73 0.72 0.61 0.52 0.50 0.47 7.35 5.19 2.17 83.79
Hindustan Aeronautics Ltd Trent Ltd L&T Technology Services Limited Bajaj Consumer Care Ltd Godrej Consumer Care Ltd Godrej Consumer Products Limited Zee Entertainment Enterprises Limited AkzO Nobel India Limited Yes Bank Limited Torrent Power Ltd Pfizer Limited Garden Reach Shipbuilders Engineers Ltd Mphasis Limited Computer Age Management Services Ltd Apollo Tyres Limited Gatden Reach Shipbuilders Engineers Ltd Mphasis Limited Computer Age Management Services Ltd Apollo Tyres Limited Gatge Consumer Products Ltd Bajaj Electricals Limited Tata Consumer Products Ltd Bajaj Electricals Limited TREP - 02 Nov 2020 Cash & Cash Equivalent Pure Equity Fund Equity Reliance Industries Limited	1.03 1.02 1.01 0.99 0.98 0.94 0.93 0.92 0.91 0.90 0.86 0.85 0.80 0.77 0.73 0.72 0.61 0.52 0.50 0.47 7.35 5.19 2.17 83.79 8.34
Hindustan Aeronautics Ltd Trent Ltd L&T Technology Services Limited Bajaj Consumer Care Ltd Godrej Consumer Products Limited Zee Entertainment Enterprises Limited Akrobindo Pharma Limited AK20 Nobel India Limited Yes Bank Limited Torrent Power Ltd Pfizer Limited Computer Age Management Services Ltd Apollo Tyres Limited Computer Age Management Services Ltd Apollo Tyres Limited Gafden Reach Shipbuilders Engineers Ltd Mphasis Limited Computer Age Management Services Ltd Apollo Tyres Limited Majesco Limited GE Power India Limited Tata Consumer Products Ltd Bajaj Electricals Limited MMI, Deposits, CBL0 & Others TREP - 02 Nov 2020 Cash & Cash Equivalent	1.03 1.02 1.01 0.99 0.98 0.94 0.93 0.92 0.91 0.90 0.86 0.85 0.80 0.77 0.73 0.72 0.61 0.52 0.50 0.47 7.35 5.19 2.17 83.79
Hindustan Aeronautics Ltd Trent Ltd L&T Technology Services Limited LIC Housing Finance Limited Bajaj Consumer Care Ltd Godrej Consumer Products Limited Zee Entertainment Enterprises Limited Aurobindo Pharma Limited AK20 Nobel India Limited Yes Bank Limited Torrent Power Ltd Pfizer Limited Garden Reach Shipbuilders Engineers Ltd Mphasis Limited Computer Age Management Services Ltd Apollo Tyres Limited Gat Consumer Products Ltd Bajaj Electricals Limited Tata Consumer Products Ltd Bajaj Electricals Limited TREP - 02 Nov 2020 Cash & Cash Equivalent Pure Equity Fund Equity Reliance Industries Limited Dixon Technologies (India) Ltd	1.03 1.02 1.01 0.99 0.98 0.94 0.93 0.92 0.91 0.90 0.86 0.85 0.80 0.77 0.73 0.72 0.61 0.52 0.50 0.47 7.35 5.19 2.17 83.79 8.34 3.50
Hindustan Aeronautics Ltd Trent Ltd L&T Technology Services Limited Bajaj Consumer Care Ltd Godrej Consumer Products Limited Zee Entertainment Enterprises Limited Aurobindo Pharma Limited AK20 Nobel India Limited Yes Bank Limited Torrent Power Ltd Pfizer Limited Garden Reach Shipbuilders Engineers Ltd Mphasis Limited Computer Age Management Services Ltd Apollo Tyres Limited Gazden Reach Shipbuilders Engineers Ltd Mphasis Limited Computer Age Management Services Ltd Apollo Tyres Limited GE Power India Limited Tata Consumer Products Ltd Bajaj Electricals Limited TREP - 02 Nov 2020 Cash & Cash Equivalent Pure Equity Fund Equity Reliance Industries Limited Dixon Technologies (India) Ltd Hindustan Unilever Limited	1.03 1.02 1.01 0.99 0.98 0.94 0.93 0.92 0.91 0.90 0.86 0.85 0.80 0.77 0.73 0.72 0.61 0.52 0.50 0.47 7.35 5.19 2.17 83.79 8.34 3.50 3.21
Hindustan Aeronautics Ltd Trent Ltd L&T Technology Services Limited LIC Housing Finance Limited Bajaj Consumer Care Ltd Godrej Consumer Products Limited Zee Entertainment Enterprises Limited Aurobindo Pharma Limited AK20 Nobel India Limited Yes Bank Limited Torrent Power Ltd Pfizer Limited Garden Reach Shipbuilders Engineers Ltd Mphasis Limited Computer Age Management Services Ltd Apollo Tyres Limited Gat Consumer Products Ltd Bajaj Electricals Limited Tata Consumer Products Ltd Bajaj Electricals Limited TREP - 02 Nov 2020 Cash & Cash Equivalent Pure Equity Fund Equity Reliance Industries Limited Dixon Technologies (India) Ltd	1.03 1.02 1.01 0.99 0.98 0.94 0.93 0.92 0.91 0.90 0.86 0.85 0.80 0.77 0.73 0.72 0.61 0.52 0.50 0.47 7.35 5.19 2.17 83.79 8.34 3.50
Hindustan Aeronautics Ltd Trent Ltd L&T Technology Services Limited Bajaj Consumer Care Ltd Godrej Consumer Products Limited Zee Entertainment Enterprises Limited AKZO Nobel India Limited Yes Bank Limited Rallis India Limited Yes Bank Limited Gadrej Consumer Products Limited AKZO Nobel India Limited Yes Bank Limited Torrent Power Ltd Pfizer Limited Garden Reach Shipbuilders Engineers Ltd Mphasis Limited Computer Age Management Services Ltd Apollo Tyres Limited GE Power India Limited Tata Consumer Products Ltd Bajaj Electricals Limited MMI, Deposits, CBLO & Others TREP - 02 Nov 2020 Cash & Cash Equivalent Pure Equity Fund Equity Reliance Industries Limited Dixon Technologies (India) Ltd Hindustan Unilever Limited Larsen & Toubro Limited,	1.03 1.02 1.01 0.99 0.98 0.94 0.93 0.92 0.91 0.90 0.86 0.85 0.80 0.77 0.73 0.72 0.61 0.52 0.50 0.47 7.35 5.19 2.17 83.79 8.34 3.50 3.21
Hindustan Aeronautics Ltd Trent Ltd L&T Technology Services Limited Bajaj Consumer Care Ltd Godrej Consumer Products Limited Zee Entertainment Enterprises Limited AkZO Nobel India Limited Yes Bank Limited Rallis India Limited Yes Bank Limited Gadrej Consumer Products Limited AKZO Nobel India Limited Yes Bank Limited Torrent Power Ltd Pfizer Limited Garden Reach Shipbuilders Engineers Ltd Mphasis Limited Computer Age Management Services Ltd Apollo Tyres Limited GE Power India Limited Tata Consumer Products Ltd Bajaj Electricals Limited MMI, Deposits, CBLO & Others TREP - 02 Nov 2020 Cash & Cash Equivalent Pure Equity Fund Equity Reliance Industries Limited Dixon Technologies (India) Ltd Hindustan Unilever Limited Larsen & Toubro Limited, Crompton Greaves Consumer Electricals Limited	1.03 1.02 1.01 0.99 0.98 0.94 0.93 0.92 0.91 0.90 0.86 0.85 0.80 0.77 0.73 0.72 0.61 0.52 0.50 0.47 7.35 5.19 2.17 83.79 8.34 3.50 3.21 2.66 2.44
Hindustan Aeronautics Ltd Trent Ltd L&T Technology Services Limited Bajaj Consumer Care Ltd Godrej Consumer Products Limited Zee Entertainment Enterprises Limited Akr20 Nobel India Limited Yes Bank Limited Raltis India Limited Yes Bank Limited Torrent Power Ltd Pfizer Limited Garden Reach Shipbuilders Engineers Ltd Mphasis Limited Computer Age Management Services Ltd Apollo Tyres Limited Gatden Reach Shipbuilders Engineers Ltd Mphasis Limited Computer Age Management Services Ltd Apollo Tyres Limited Gatden Reach Shipbuilders Engineers Ltd Majesco Limited Gatg Electricals Limited Tata Consumer Products Ltd Bajaj Electricals Limited Dixon Zo20 Cash & Cash Equivalent Pure Equity Fund Equity Reliance Industries Limited Dixon Technologies (India) Ltd Hindustan Unilever Limited Larsen & Toubro Limited, Crompton Greaves Consumer Electricals Limited 3M In	1.03 1.02 1.01 0.99 0.98 0.94 0.93 0.92 0.91 0.90 0.86 0.85 0.80 0.77 0.73 0.72 0.61 0.52 0.50 0.47 7.35 5.19 2.17 83.79 8.34 3.50 3.21 2.66 2.44 2.41
Hindustan Aeronautics Ltd Trent Ltd L&T Technology Services Limited Bajaj Consumer Care Ltd Godrej Consumer Products Limited Zee Entertainment Enterprises Limited AkZO Nobel India Limited Yes Bank Limited Rallis India Limited Yes Bank Limited Gadrej Consumer Products Limited AKZO Nobel India Limited Yes Bank Limited Torrent Power Ltd Pfizer Limited Garden Reach Shipbuilders Engineers Ltd Mphasis Limited Computer Age Management Services Ltd Apollo Tyres Limited GE Power India Limited Tata Consumer Products Ltd Bajaj Electricals Limited MMI, Deposits, CBLO & Others TREP - 02 Nov 2020 Cash & Cash Equivalent Pure Equity Fund Equity Reliance Industries Limited Dixon Technologies (India) Ltd Hindustan Unilever Limited Larsen & Toubro Limited, Crompton Greaves Consumer Electricals Limited	1.03 1.02 1.01 0.99 0.98 0.94 0.93 0.92 0.91 0.90 0.86 0.85 0.80 0.77 0.73 0.72 0.61 0.52 0.50 0.47 7.35 5.19 2.17 83.79 8.34 3.50 3.21 2.66 2.44
Hindustan Aeronautics Ltd Trent Ltd L&T Technology Services Limited Bajaj Consumer Care Ltd Godrej Consumer Products Limited Zee Entertainment Enterprises Limited Akr20 Nobel India Limited Yes Bank Limited Torrent Power Ltd Pfizer Limited Garden Reach Shipbuilders Engineers Ltd Mphasis Limited Computer Age Management Services Ltd Apollo Tyres Limited Garden Reach Shipbuilders Engineers Ltd Mphasis Limited Computer Age Management Services Ltd Apollo Tyres Limited Garden Reach Shipbuilders Engineers Ltd Majesco Limited Garden Reach Shipbuilders Engineers Ltd Majesco Limited Garden Reach Shipbuilders Engineers Ltd Bajaj Electricals Limited Tata Consumer Products Ltd Bajaj Electricals Limited TREP - 02 Nov 2020 Cash & Cash Equivalent Equity Reliance Industries Limited Dixon Technologies (India) Ltd Hindustan Unilever Limited Larsen & Toubro Limited, Crompton Greaves Consumer Electrica	1.03 1.02 1.01 0.99 0.98 0.94 0.93 0.92 0.91 0.90 0.86 0.85 0.80 0.77 0.73 0.72 0.61 0.52 0.50 0.47 7.35 5.19 2.17 83.79 8.34 3.50 3.21 2.66 2.44 2.41 2.14
Hindustan Aeronautics Ltd Trent Ltd L&T Technology Services Limited LIC Housing Finance Limited Bajaj Consumer Care Ltd Godrej Consumer Products Limited Zee Entertainment Enterprises Limited Akr20 Nobel India Limited Yes Bank Limited Torrent Power Ltd Pfizer Limited Garden Reach Shipbuilders Engineers Ltd Mphasis Limited Computer Age Management Services Ltd Apollo Tyres Limited Garden Reach Shipbuilders Engineers Ltd Mphasis Limited Computer Age Management Services Ltd Apollo Tyres Limited Majesco Limited Garden Reach Shipbuilders Engineers Mphasis Limited Tata Consumer Products Ltd Bajaj Electricals Limited Tata Consumer Products Ltd Bajaj Electricals Limited MMI, Deposits, CBLO & Others TREP - 02 Nov 2020 Cash & Cash Equivalent Equity Reliance Industries Limited Dixon Technologies (India) Ltd Hindustan Unilever Limited Larsen & Toubro Limited, <	1.03 1.02 1.01 0.99 0.98 0.94 0.93 0.92 0.91 0.90 0.86 0.85 0.80 0.77 0.73 0.72 0.61 0.52 0.50 0.47 7.35 5.19 2.17 83.79 8.34 3.50 3.21 2.66 2.44 2.14
Hindustan Aeronautics Ltd Trent Ltd L&T Technology Services Limited LIC Housing Finance Limited Bajaj Consumer Care Ltd Godrej Consumer Products Limited Zee Entertainment Enterprises Limited Aurobindo Pharma Limited AK20 Nobel India Limited Yes Bank Limited Torrent Power Ltd Pfizer Limited Garden Reach Shipbuilders Engineers Ltd Mphasis Limited Computer Age Management Services Ltd Apollo Tyres Limited Gat Consumer Products Ltd Bajaj Electricals Limited Tata Consumer Products Ltd Bajaj Electricals Limited MMI, Deposits, CBLO & Others TREP - 02 Nov 2020 Cash & Cash Equivalent Pure Equity Fund Equity Reliance Industries Limited Dixon Technologies (India) Ltd Hindustan Unilever Limited Larsen & Toubro Limited, Crompton Greaves Consumer Electricals Limited Bajaj Electricals Limited Bajaj Electricals Limited	1.03 1.02 1.01 0.99 0.98 0.94 0.93 0.92 0.91 0.90 0.86 0.85 0.80 0.77 0.73 0.72 0.61 0.52 0.50 0.47 7.35 5.19 2.17 83.79 8.34 3.50 3.21 2.66 2.441 2.14 1.99
Hindustan Aeronautics Ltd Trent Ltd L&T Technology Services Limited LIC Housing Finance Limited Bajaj Consumer Care Ltd Godrej Consumer Products Limited Zee Entertainment Enterprises Limited Akr20 Nobel India Limited Yes Bank Limited Torrent Power Ltd Pfizer Limited Garden Reach Shipbuilders Engineers Ltd Mphasis Limited Computer Age Management Services Ltd Apollo Tyres Limited Garden Reach Shipbuilders Engineers Ltd Mphasis Limited Computer Age Management Services Ltd Apollo Tyres Limited Majesco Limited Garden Reach Shipbuilders Engineers Mphasis Limited Tata Consumer Products Ltd Bajaj Electricals Limited Tata Consumer Products Ltd Bajaj Electricals Limited MMI, Deposits, CBLO & Others TREP - 02 Nov 2020 Cash & Cash Equivalent Equity Reliance Industries Limited Dixon Technologies (India) Ltd Hindustan Unilever Limited Larsen & Toubro Limited, <	1.03 1.02 1.01 0.99 0.98 0.94 0.93 0.92 0.91 0.90 0.86 0.85 0.80 0.77 0.73 0.72 0.61 0.52 0.50 0.47 7.35 5.19 2.17 83.79 8.34 3.50 3.21 2.66 2.44 2.14
Hindustan Aeronautics Ltd Trent Ltd L&T Technology Services Limited LIC Housing Finance Limited Bajaj Consumer Care Ltd Godrej Consumer Products Limited Zee Entertainment Enterprises Limited Aurobindo Pharma Limited AK20 Nobel India Limited Yes Bank Limited Torrent Power Ltd Pfizer Limited Garden Reach Shipbuilders Engineers Ltd Mphasis Limited Computer Age Management Services Ltd Apollo Tyres Limited Gat Consumer Products Ltd Bajaj Electricals Limited Tata Consumer Products Ltd Bajaj Electricals Limited MMI, Deposits, CBLO & Others TREP - 02 Nov 2020 Cash & Cash Equivalent Pure Equity Fund Equity Reliance Industries Limited Dixon Technologies (India) Ltd Hindustan Unilever Limited Larsen & Toubro Limited, Crompton Greaves Consumer Electricals Limited Bajaj Electricals Limited Bajaj Electricals Limited	1.03 1.02 1.01 0.99 0.98 0.94 0.93 0.92 0.91 0.90 0.86 0.85 0.80 0.77 0.73 0.72 0.61 0.52 0.50 0.47 7.35 5.19 2.17 83.79 8.34 3.50 3.21 2.66 2.441 2.14 1.99

Rallis India Limited 1.91 EPL Limited 1.88 Ultratech Cement Limited 1.85 Bata India Limited 1.83 Maruti Suzuki India Limited 1.83 Whirlpool Of India Limited 1.83 Sun Pharmaceuticals Industries Limited 1.67 GMM Pfaudler Limited 1.62 Asian Paints Limited 1.60 Tata Consumer Products Ltd 1.58 1.54 Eicher Motors Limited Relaxo Footwears Limited 1.48 MRF Limited 1.45 AIA Engineering Limited 1.38 1.35 Mahanagar Gas Limited Escorts Limited 1.31 Hero Motocorp Limited 1.27 1.26 Divis Laboratories Limited IPCA Laboratories Limited 1.26 Petronet LNG Limited 1.23 1.18 Endurance Technologies Limited Natco Pharma Limited 1.14 Hindustan Petroleum Corporation Limited FV 10 1.08 1.07 Dr Reddy Laboratories Dabur India Limited 1.06 Mphasis Limited 1.05 Cipla Limited FV 2 1.01 KPIT Technologies Limited 0.96 Bharat Electronics Limited 0.96 0.95 HG Infra Engineering Ltd Siemens Limited 0.90 **Biocon Limited** 0.90 Marico Limited 0.89 Colgate Palmolive India Limited 0.89 Sanofi India Limited 0.88 0.86 Shree Cement Limited Container Corporation Of India Limited 0.79 Indraprastha Gas Limited 0.78 Kalpataru Power Transmission Limited 0.76 Majesco Limited 0.61 Trent Ltd 0.61 Engineers India Limited 0.60 MMI, Deposits, CBLO & Others 16.21 TREP - 02 Nov 2020 17.34 Cash & Cash Equivalent -1.13 Value & Momentum Fund 2.35 **Government Securities** 364 Days TBill (MD 19/08/2021) 2.35

Equity	87.94
Infosys Limited	7.12
Power Grid Corporation Of India Limited	5.63
Tata Consultancy Services Limited	4.75
Tata Power Company Limited	3.67
ITC Limited	3.37
Castrol India Limited	2.83
Muthoot Finance Limited	2.76
Hindustan Petroleum Corporation Limited FV 10	2.75
Sun Tv Network Limited	2.63
Petronet LNG Limited	2.57
Mahanagar Gas Limited	2.51
EPL Limited	2.44
Colgate Palmolive India Limited	2.15
Torrent Power Ltd	2.05
Mishra Dhatu Nigam Limited.	1.93
Bharat Electronics Limited	1.89
Larsen & Toubro Limited,	1.88
Bharti Infratel Limited	1.87
Fedral Bank Limited	1.80
CRISIL Limited	1.71
Hero Motocorp Limited	1.68
Engineers India Limited	1.67
Cadila Healthcare Limited	1.59
Hindustan Aeronautics Ltd	1.56
Tata Chemicals Limited	1.56
Chambal Fertilisers N Chemicals Limited	1.48
Marico Limited	1.46

CESC Limited	1.31
NTPC Limited	1.10
Central Depository Services Limited	1.04
Indian Oil Corporation Limited	1.03
Bajaj Consumer Care Ltd	1.03
Container Corporation Of India Limited	0.99
Bharat Petroleum Corporation Limited	0.99
Exide Industries Limited	0.98
Eicher Motors Limited	0.97
NMDC Limited	0.96
Rites Limited	0.96
AIA Engineering Limited	0.93
Garden Reach Shipbuilders Engineers Ltd	0.90
BSE Limited	0.88
JM Financial Ltd	0.74
Bajaj Auto Limited	0.71
Tata Consumer Products Ltd	0.70
Nippon Life India Assets Management Ltd	0.67
LIC Housing Finance Limited	0.56
Sonata Software Limited	0.54
L&T Technology Services Limited	0.48
Mangalore Refinery And Petrochemicals Limited	0.16
MMI, Deposits, CBLO & Others	9.71
TREP - 02 Nov 2020	11.04
Cash & Cash Equivalent	-1.33

Capped Nifty Index Fund

Equity	98.42
Reliance Industries Limited	8.36
HDFC Bank Limited	7.09
Infosys Limited	6.09
Hindustan Unilever Limited	5.93
Housing Development Finance Corporation	4.75
ITC Limited	4.53
Tata Consultancy Services Limited	4.39
ICICI Bank Limited	3.74
Larsen & Toubro Limited,	3.64
Bharti Airtel Limited	3.34
Asian Paints Limited	3.13
Kotak Mahindra Bank Limited	3.05
Maruti Suzuki India Limited	2.90
Nestle India Limited	1.92
Dr Reddy Laboratories	1.80
Mahindra And Mahindra Limited	1.78
Ultratech Cement Limited	1.66
Axis Bank Limited	1.64
Sun Pharmaceuticals Industries Limited	1.58
Titan Company Limited	1.53
HCL Technologies Limited	1.39
Power Grid Corporation Of India Limited	1.37
NTPC Limited	1.33
Britannia Industries Limited	1.28
Divis Laboratories Limited	1.21
Bajaj Auto Limited	1.21
Bajaj Finance Limited	1.18
Hero Motocorp Limited	1.14
Cipla Limited FV 2	1.13
Tata Steel Limited	0.99
JSW Steels Limited	0.98
State Bank Of India	0.98
Shree Cement Limited	0.93
Eicher Motors Limited	0.83
Tech Mahindra Limited	0.81
Bharat Petroleum Corporation Limited	0.80
Wipro Limited	0.79
Tata Motors Limited	0.76
Adani Ports And Special Economic Zone Limited	0.73
UPL Limited	0.71
Hindalco Industries Limited	0.71
Oil And Natural Gas Corporation Limited	0.68
Coal India Limited	0.67
HDFC Standard Life Insurance Company Limited	0.60
Indian Oil Corporation Limited	0.55
Bajaj Finserv Limited	0.47
IndusInd Bank Limited	0.47
SBI Life Insurance Company Limited	0.44
· · ·	

GAIL (India) Limited	0.40
Yes Bank Limited	0.02
MMI, Deposits, CBLO & Others	1.58
TREP - 02 Nov 2020	1.14
Cash & Cash Equivalent	0.44
Asset Allocation Fund	
Government Securities	18.2
7.50% GOI 2034 (10.08.2034)	6.90
9.23% GOI 2043 (MD 23/12/2043)	3.15
9.16% State Developement -Rajasthan 2028 SPL SDL	2.82
(MD 18/10/2) 0% STRIPS GOI 2033(MD 10/11/2028)	1.23
0% STRIPS GOI 2033(MD 10/05/2029)	1.20
0% STRIPS GOI 2033(MD 10/11/2029)	1.16
8.33% GOI 2026 (MD 09/07/2026)	0.82
8.28% GOI (MD 15/02/2032)	0.47
7.95% GOI 2032 (28.08.2032)	0.24
8.24% GOI 2033 (MD 10/11/2033)	0.14
7.88% GOI 2030 (MD 19/03/2030)	0.11
Corporate Debt	56.2
5.50% Indian 0il Corpn. Ltd. NCD (MD 20/10/2025) 8.05% NTPC Ltd NCD (MD 05/05/2026)-Series 60	9.52
8.51% NABARD NCD (MD 03/03/2020)-series b0	5.69
5.83% SBI Basel 3 Tier 2 SR 3[Call 26/10/25]	5.60
(MD 26/10/2030)	
8.18% EXIM Bank MD 07/12/2025 (SR. S 08-2025) 8.20% Power Grid Corporation NCD (MD 23/01/2025)	5.41
SR-XLVIII S	5.34
7.89% Can Fin Homes Ltd. NCD MD (18/05/2022) Series 6	5.07
8.70% Power Grid Corporation NCD (MD 15/07/2028) [C]	2.79
7.69% BPCL Ltd NCD (MD 16/01/2023)-2018–Series I 8.55% HDFC Ltd NCD (MD 27/03/2029)	2.07
9.475% Aditya Birla Finance Ltd NCD G-8	
(MD 18/03/2022)	1.55
8.40% Power Grid Corporation NCD (MD 27/05/2030) [L]	0.66
LIC Housing Finance Ltd. ZCB Opt-1 (MD 25/03/2021) 8.40% Nuclear Power Corp Of India Ltd (B)	0.61
(MD 28/11/2026) SE	0.55
8.45% HDFC Ltd. NCD MD (18/05/2026) (Series P - 012)	0.54
8.49% NTPC Ltd Bonus NCD Part Redemption	0.34
MD (25/03/2025) (FV)	
8.32% Power Grid Corporation Of India Ltd NCD	0.20
8.32% Power Grid Corporation Of India Ltd NCD (MD 23/12/2030)	
8.32% Power Grid Corporation Of India Ltd NCD	
8.32% Power Grid Corporation Of India Ltd NCD (MD 23/12/2030) 9.15% Export Import Bank Of India NCD (MD 05/09/2022) Equity	0.11
8.32% Power Grid Corporation Of India Ltd NCD (MD 23/12/2030) 9.15% Export Import Bank Of India NCD (MD 05/09/2022) Equity Reliance Industries Limited	0.11
8.32% Power Grid Corporation Of India Ltd NCD (MD 23/12/2030) 9.15% Export Import Bank Of India NCD (MD 05/09/2022) Equity	0.11 17.9 2.24 1.85
8.32% Power Grid Corporation Of India Ltd NCD (MD 23/12/2030) 9.15% Export Import Bank Of India NCD (MD 05/09/2022) Equity Reliance Industries Limited HDFC Bank Limited	0.11 17.9 2.24 1.85 1.55
8.32% Power Grid Corporation Of India Ltd NCD (MD 23/12/2030) 9.15% Export Import Bank Of India NCD (MD 05/09/2022) Equity Reliance Industries Limited HDFC Bank Limited ICICI Bank Limited Housing Development Finance Corporation	0.11 17.9 2.24 1.85 1.55 1.16 1.09
8.32% Power Grid Corporation Of India Ltd NCD (MD 23/12/2030) 9.15% Export Import Bank Of India NCD (MD 05/09/2022) Equity Reliance Industries Limited HDFC Bank Limited Infosys Limited ICICI Bank Limited Housing Development Finance Corporation Tata Consultancy Services Limited	0.11 17.9 2.24 1.85 1.55 1.16 1.09
8.32% Power Grid Corporation Of India Ltd NCD (MD 23/12/2030) 9.15% Export Import Bank Of India NCD (MD 05/09/2022) Equity Reliance Industries Limited HDFC Bank Limited Infosys Limited ICICI Bank Limited Housing Development Finance Corporation Tata Consultancy Services Limited Kotak Mahindra Bank Limited	0.11 17.9 2.24 1.85 1.55 1.16 1.09 1.00 0.85
8.32% Power Grid Corporation Of India Ltd NCD (MD 23/12/2030) 9.15% Export Import Bank Of India NCD (MD 05/09/2022) Equity Reliance Industries Limited HDFC Bank Limited Infosys Limited ICICI Bank Limited Housing Development Finance Corporation Tata Consultancy Services Limited	0.11 17.9 2.24 1.85 1.55 1.16 1.09 1.00 0.85 0.74
8.32% Power Grid Corporation Of India Ltd NCD (MD 23/12/2030) 9.15% Export Import Bank Of India NCD (MD 05/09/2022) Equity Reliance Industries Limited HDFC Bank Limited Infoss Limited Infoss Limited ICICI Bank Limited Housing Development Finance Corporation Tata Consultancy Services Limited Kotak Mahindra Bank Limited Hindustan Unilever Limited	0.11 17.9 2.24 1.85 1.55 1.16 1.09 0.85 0.74 0.55
8.32% Power Grid Corporation Of India Ltd NCD (MD 23/12/2030) 9.15% Export Import Bank Of India NCD (MD 05/09/2022) Equity Reliance Industries Limited HDFC Bank Limited ICIC Bank Limited ICIC Bank Limited Housing Development Finance Corporation Tata Consultancy Services Limited Kotah Mahindra Bank Limited Hindustan Unilever Limited Bharti Airtel Limited ITC Limited Larsen & Toubro Limited,	0.11 17.9 2.24 1.85 1.16 1.09 1.00 0.85 0.74 0.53 0.49 0.46
8.32% Power Grid Corporation Of India Ltd NCD (MD 23/12/2030) 9.15% Export Import Bank Of India NCD (MD 05/09/2022) Equity Reliance Industries Limited HDFC Bank Limited Infosys Limited ICIC Bank Limited Housing Development Finance Corporation Tata Consultancy Services Limited Kotak Mahindra Bank Limited Hindustan Unilever Limited Bharti Airtel Limited ITC Limited Larsen & Toubro Limited, Axis Bank Limited	0.11 17.9 2.24 1.85 1.16 1.09 1.00 0.85 0.74 0.53 0.49 0.46 0.45
8.32% Power Grid Corporation Of India Ltd NCD (MD 23/12/2030) 9.15% Export Import Bank Of India NCD (MD 05/09/2022) Reliance Industries Limited HDFC Bank Limited Infosys Limited ICICI Bank Limited Housing Development Finance Corporation Tata Consultancy Services Limited Kotak Mahindra Bank Limited Hindustan Unilever Limited Bharti Airtel Limited ITC Limited Larsen & Toubro Limited, Axis Bank Limited	0.11 17.9 2.24 1.85 1.55 1.16 1.09 0.85 0.74 0.53 0.45 0.45 0.45 0.45 0.45
8.32% Power Grid Corporation Of India Ltd NCD (MD 23/12/2030) 9.15% Export Import Bank Of India NCD (MD 05/09/2022) Equity Reliance Industries Limited HDFC Bank Limited Infosys Limited ICIC Bank Limited Housing Development Finance Corporation Tata Consultancy Services Limited Kotak Mahindra Bank Limited Hindustan Unilever Limited Bharti Airtel Limited ITC Limited Larsen & Toubro Limited, Axis Bank Limited	0.11 17.9 2.24 1.85 1.55 1.16 1.09 0.85 0.74 0.53 0.45 0.55 0.74 0.55 0.74 0.55 0.74 0.55 0.74 0.55 0.74 0.55 0.74 0.55 0.74 0.55 0.74 0.55 0.74 0.55 0.74 0.55 0.74 0.55 0.74 0.55 0.74 0.55 0.74 0.55 0.74 0.55 0.74 0.55 0.74 0.55 0.74 0.45 0
8.32% Power Grid Corporation Of India Ltd NCD (MD 23/12/2030) 9.15% Export Import Bank Of India NCD (MD 05/09/2022) Reliance Industries Limited HDFC Bank Limited Infosys Limited ICICI Bank Limited Housing Development Finance Corporation Tata Consultancy Services Limited Kotak Mahindra Bank Limited Hindustan Unilever Limited Bharti Airtel Limited ITC Limited Larsen & Toubro Limited, Axis Bank Limited Maruti Suzuki India Limited Mahindra And Mahindra Limited Ultratech Cement Limited	0.11 17.9 2.222 1.88 1.55 1.16 1.00 0.88 0.74 0.53 0.44 0.44 0.44 0.44 0.44 0.388 0.35 0.31 0.35 0.31 0.35 0.31 0.35 0.31 0.35 0.31 0.35 0.
8.32% Power Grid Corporation Of India Ltd NCD (MD 23/12/2030) 9.15% Export Import Bank Of India NCD (MD 05/09/2022) Reliance Industries Limited HDFC Bank Limited IDFC Bank Limited ICIC Bank Limited Housing Development Finance Corporation Tata Consultancy Services Limited Kotak Mahindra Bank Limited Hindustan Unilever Limited Bharti Airtel Limited ITC Limited Larsen & Toubro Limited, Axis Bank Limited Maruti Suzuki India Limited Mahindra And Mahindra Limited Ultratech Cement Limited Divis Laboratories Limited	0.111 17.9 2.244 1.855 1.555 1.166 1.00 0.88 0.744 0.53 0.445 0.445 0.445 0.445 0.453 0.445 0.453 0.455 0.445 0.455 0.445 0.45
8.32% Power Grid Corporation Of India Ltd NCD (MD 23/12/2030) 9.15% Export Import Bank Of India NCD (MD 05/09/2022) Reliance Industries Limited HDFC Bank Limited Infosys Limited ICIC Bank Limited Housing Development Finance Corporation Tata Consultancy Services Limited Kotak Mahindra Bank Limited Hindustan Unilever Limited Bharti Airtel Limited ITC Limited Larsen & Toubro Limited, Axis Bank Limited Maruti Suzuki India Limited Mahindra And Mahindra Limited Ultratech Cement Limited Biyis Laboratories Limited Bajaj Finance Limited	0.111 17.9 2.24 1.85 1.55 1.16 1.00 0.85 0.74 0.53 0.45 0.45 0.45 0.45 0.45 0.35 0.31 0.22 0.24 0.55 0.24 0.55 0.24 0.55 0.74 0.55 0.74 0.55 0.74 0.55 0.74 0.55 0.74 0.55 0.74 0.55 0.74 0.55 0.74 0.55 0.74 0.55 0.74 0.55 0.74 0.55 0.74 0.55 0.74 0.45 0.4
8.32% Power Grid Corporation Of India Ltd NCD (MD 23/12/2030) 9.15% Export Import Bank Of India NCD (MD 05/09/2022) Reliance Industries Limited HDFC Bank Limited IDFC Bank Limited ICIC Bank Limited Housing Development Finance Corporation Tata Consultancy Services Limited Kotak Mahindra Bank Limited Hindustan Unilever Limited Bharti Airtel Limited ITC Limited Larsen & Toubro Limited, Axis Bank Limited Maruti Suzuki India Limited Mahindra And Mahindra Limited Ultratech Cement Limited Divis Laboratories Limited	0.111 17.9 2.22 1.88 1.55 1.16 1.090 0.88 0.74 0.53 0.44 0.44 0.44 0.44 0.44 0.44 0.35 0.35 0.35 0.32 0.22 0
8.32% Power Grid Corporation Of India Ltd NCD (MD 23/12/2030) 9.15% Export Import Bank Of India NCD (MD 05/09/2022) Reliance Industries Limited HDFC Bank Limited Infosys Limited ICIC Bank Limited Housing Development Finance Corporation Tata Consultancy Services Limited Kotak Mahindra Bank Limited Hindustan Unilever Limited Bharti Airtel Limited ITC Limited Larsen & Toubro Limited, Axis Bank Limited Mahindra And Mahindra Limited Mahindra And Mahindra Limited Ultratech Cerment Limited Divis Laboratories Limited Sajaj Finance Limited Sun Pharmaceuticals Industries Limited State Bank Of India	0.111 17.9 2.24 1.85 1.16 1.000 0.88 0.77 0.53 0.45 0.45 0.45 0.44 0.44 0.45 0.33 0.220 0.22 0
8.32% Power Grid Corporation Of India Ltd NCD (MD 23/12/2030) 9.15% Export Import Bank Of India NCD (MD 05/09/2022) Reliance Industries Limited HDFC Bank Limited Infosys Limited ICICI Bank Limited Housing Development Finance Corporation Tata Consultancy Services Limited Kotak Mahindra Bank Limited Hindustan Unilever Limited Bharti Airtel Limited ITC Limited ITC Limited Larsen & Toubro Limited, Axis Bank Limited Maruti Suzuki India Limited Mahindra And Mahindra Limited Ultratech Cement Limited Divis Laboratories Limited State Bank Of India Asian Paints Limited Eicher Motors Limited Div Reddy Laboratories	0.111 17.9 2.222 1.888 1.556 0.00 0.899 0.77 0.45 0.44 0.44 0.44 0.44 0.44 0.44 0.44 0.44 0.44 0.44 0.38 0.33 0.222 0.22
8.32% Power Grid Corporation Of India Ltd NCD (MD 23/12/2030) 9.15% Export Import Bank Of India NCD (MD 05/09/2022) Reliance Industries Limited HDFC Bank Limited Infosys Limited ICIC Bank Limited Housing Development Finance Corporation Tata Consultancy Services Limited Kotak Mahindra Bank Limited Hindustan Unilever Limited Bharti Airtel Limited ITC Limited Larsen & Toubro Limited, Axis Bank Limited Mahindra And Mahindra Limited Mahindra And Mahindra Limited Ultratech Cement Limited Bajaj Finance Limited Sun Pharmaceuticals Industries Limited State Bank Of India Asian Paints Limited Dr Reddy Laboratories Britannia Industries Limited	0.111 17.9 2.224 1.859 1.559 1.000 0.888 0.074 0.45 0.44 0.45 0.44 0.44 0.44 0.33 0.331 0.288 0.224 0.244 0.559 0.445 0.331 0.288 0.331 0.288 0.324 0.224 0.224 0.244 0.559 0.445 0.331 0.288 0.224 0.224 0.224 0.224 0.224 0.244 0.559 0.445 0.331 0.288 0.224 0.2
8.32% Power Grid Corporation Of India Ltd NCD (MD 23/12/2030) 9.15% Export Import Bank Of India NCD (MD 05/09/2022) Reliance Industries Limited HDFC Bank Limited Infosys Limited ICIC Bank Limited Housing Development Finance Corporation Tata Consultancy Services Limited Kotak Mahindra Bank Limited Hindustan Unilever Limited Bharti Airtel Limited ITC Limited Larsen & Toubro Limited, Axis Bank Limited Maruti Suzuki India Limited Mahindra And Mahindra Limited Ultratech Cement Limited Baja Finance Limited Sun Pharmaceuticals Industries Limited State Bank Of India Asian Paints Limited Dir Reddy Laboratories Britannia Industries Limited Chambal Fertilisers N Chemicals Limited	0.22 0.11 17.9 2.22 1.85 1.15 1.00 0.7 0.5 0.44 0.43 0.35 0.35 0.35 0.43 0.35 0.43 0.35 0.44 0.43 0.35 0.22 0
8.32% Power Grid Corporation Of India Ltd NCD (MD 23/12/2030) 9.15% Export Import Bank Of India NCD (MD 05/09/2022) Reliance Industries Limited HDFC Bank Limited Infosys Limited ICIC Bank Limited Housing Development Finance Corporation Tata Consultancy Services Limited Kotak Mahindra Bank Limited Hindustan Unilever Limited Bharti Airtel Limited ITC Limited Larsen & Toubro Limited, Axis Bank Limited Mahindra And Mahindra Limited Mahindra And Mahindra Limited Ultratech Cement Limited Bajaj Finance Limited Sun Pharmaceuticals Industries Limited State Bank Of India Asian Paints Limited Dr Reddy Laboratories Britannia Industries Limited	0.11 17.9 2.222 1.855 1.165 1.00 0.88 0.74 0.43 0.445 0.445 0.445 0.445 0.445 0.445 0.422 0.22
8.32% Power Grid Corporation Of India Ltd NCD (MD 23/12/2030) 9.15% Export Import Bank Of India NCD (MD 05/09/2022) Reliance Industries Limited HDFC Bank Limited Infosys Limited IICIC Bank Limited Housing Development Finance Corporation Tata Consultancy Services Limited Kotak Mahindra Bank Limited Hindustan Unilever Limited Bharti Airtel Limited ITC Limited Larsen & Toubro Limited, Axis Bank Limited Mahindra And Mahindra Limited Ultratech Cement Limited Biaja Finance Limited Sun Pharmaceuticals Industries Limited State Bank Of India Asian Paints Limited Dr Reddy Laboratories Britannia Industries Limited Chambal Fertilisers N Chemicals Limited ACC Limited	0.11 17.9 2.24 1.859 1.55 1.16 1.00 0.859 0.445 0.455 0.445 0.445 0.33 0.335 0.335 0.226 0.222 0.223 0.222 0.223 0.220 0.2000 0.200 0.200 0.200 0.200 0.2000 0.2000 0.2000 0.2000 0.20
8.32% Power Grid Corporation Of India Ltd NCD (MD 23/12/2030) 9.15% Export Import Bank Of India NCD (MD 05/09/2022) Reliance Industries Limited HDFC Bank Limited Infosys Limited Infosys Limited ICICI Bank Limited Housing Development Finance Corporation Tata Consultancy Services Limited Kotak Mahindra Bank Limited Hindustan Unilever Limited Bharti Airtel Limited ITC Limited Larsen & Toubro Limited, Axis Bank Limited Mahindra And Mahindra Limited Ultratech Cement Limited Biapi Finance Limited Sun Pharmaceuticals Industries Limited State Bank Of India Asian Paints Limited Dr Reddy Laboratories Britannia Industries Limited Chambal Fertilisers N Chemicals Limited Dabur India Limited	0.111 17.9 2.224 1.859 1.559 1.000 0.888 0.074 0.45 0.44 0.45 0.44 0.44 0.44 0.33 0.331 0.288 0.224 0.244 0.559 0.445 0.331 0.288 0.331 0.288 0.324 0.224 0.224 0.244 0.559 0.445 0.331 0.288 0.224 0.224 0.224 0.224 0.224 0.244 0.559 0.445 0.331 0.288 0.224 0.2

Biocon Limited	0.15
Tata Consumer Products Ltd	0.15
HCL Technologies Limited Siemens Limited	0.14
Hindustan Petroleum Corporation Limited FV 10	0.14
Tata Steel Limited	0.12
NTPC Limited	0.10
EPL Limited	0.09
Container Corporation Of India Limited	
MMI, Deposits, CBLO & Others TREP - 02 Nov 2020	7.64 5.32
Cash & Cash Equivalent	2.31
MNC Fund	
Equity	86.94
Maruti Suzuki India Limited	6.20
3M India Ltd	5.36
Honeywell Automation India Ltd EPL Limited	5.18 4.87
Hindustan Unilever Limited	4.87
Mphasis Limited	3.79
Britannia Industries Limited	3.07
Nestle India Limited	2.93 2.91
Whirlpool Of India Limited Pfizer Limited	2.91
ACC Limited	2.83
Gujarat Pipavav Port Limited	2.74
Glaxosmithkline Pharmaceuticals Limited	2.73
CRISIL Limited Heidelbergcement India Limited	2.60 2.50
Abbott India Ltd	2.30
United Spirits Limited	2.33
BASF India Limited	2.32
Bata India Limited	2.31
Sanofi India Limited Siemens Limited	2.23
Kansai Nerolac Paints Limited	1.90
ABB India Limited	1.81
Colgate Palmolive India Limited	1.65
Bayer Cropscience Limited	1.58 1.45
Gillette India Ltd Oracle Financial Services Software Limited	1.45
Goodyear India Limited	1.26
Johnson Controls-Hitachi Air Conditioning India Limited.	1.23
GMM Pfaudler Limited	1.18
AKZO Nobel India Limited	
	1.08
Schaeffler India Limited SKF India Limited	0.97
Schaeffler India Limited	
Schaeffler India Limited SKF India Limited	0.97 0.95 0.94 0.87
Schaeffler India Limited SKF India Limited Grindwell Norton Limited GE Power India Limited MMI, Deposits, CBLO & Others	0.97 0.95 0.94 0.87 13.06
Schaeffler India Limited SKF India Limited Grindwell Norton Limited GE Power India Limited MMI, Deposits, CBLO & Others TREP - 02 Nov 2020	0.97 0.95 0.94 0.87 13.06 13.32
Schaeffler India Limited SKF India Limited Grindwell Norton Limited GE Power India Limited MMI, Deposits, CBLO & Others TREP - 02 Nov 2020 Cash & Cash Equivalent	0.97 0.95 0.94 0.87 13.06
Schaeffler India Limited SKF India Limited Grindwell Norton Limited GE Power India Limited MMI, Deposits, CBLO & Others TREP - 02 Nov 2020	0.97 0.95 0.94 0.87 13.06 13.32 -0.26
Schaeffler India Limited SKF India Limited Grindwell Norton Limited GE Power India Limited MMI, Deposits, CBLO & Others TREP - 02 Nov 2020 Cash & Cash Equivalent Platinum Premier Fund MMI, Deposits, CBLO & Others	0.97 0.95 0.94 0.87 13.06 13.32 -0.26
Schaeffler India Limited SKF India Limited Grindwell Norton Limited GE Power India Limited MMI, Deposits, CBLO & Others TREP - 02 Nov 2020 Cash & Cash Equivalent Platinum Premier Fund	0.97 0.95 0.94 0.87 13.06 13.32 -0.26
Schaeffler India Limited SKF India Limited Grindwell Norton Limited GE Power India Limited MII, Deposits, CBLO & Others TREP - 02 Nov 2020 Cash & Cash Equivalent Platinum Premier Fund MMI, Deposits, CBLO & Others TREP - 02 Nov 2020 Cash & Cash Equivalent	0.97 0.95 0.94 0.87 13.06 13.32 -0.26 100.00 91.77
Schaeffler India Limited SKF India Limited Grindwell Norton Limited GE Power India Limited MII, Deposits, CBLO & Others TREP - 02 Nov 2020 Cash & Cash Equivalent Platinum Premier Fund MMI, Deposits, CBLO & Others TREP - 02 Nov 2020 Cash & Cash Equivalent Platinum Advantage Fund	0.97 0.95 0.94 0.87 13.06 13.32 -0.26 100.00 91.77 8.23
Schaeffler India Limited SKF India Limited Grindwell Norton Limited GE Power India Limited MII, Deposits, CBLO & Others TREP - 02 Nov 2020 Cash & Cash Equivalent Platinum Premier Fund MMI, Deposits, CBLO & Others TREP - 02 Nov 2020 Cash & Cash Equivalent Platinum Advantage Fund Government Securities	0.97 0.95 0.94 0.87 13.06 13.32 -0.26 100.00 91.77 8.23 15.14
Schaeffler India Limited SKF India Limited Grindwell Norton Limited GE Power India Limited MMI, Deposits, CBLO & Others TREP - 02 Nov 2020 Cash & Cash Equivalent Platinum Premier Fund MMI, Deposits, CBLO & Others TREP - 02 Nov 2020 Cash & Cash Equivalent Platinum Advantage Fund Government Securities 8.12% GOI 2020 (MD 10/12/2020) 8.43% State Developement -Kerala 2020	0.97 0.95 0.94 0.87 13.06 13.32 -0.26 100.00 91.77 8.23
Schaeffler India Limited SKF India Limited Grindwell Norton Limited GE Power India Limited MMI, Deposits, CBLO & Others TREP - 02 Nov 2020 Cash & Cash Equivalent Platinum Premier Fund MMI, Deposits, CBLO & Others TREP - 02 Nov 2020 Cash & Cash Equivalent Platinum Advantage Fund Government Securities 8.12% 60I 2020 (MD 10/12/2020)	0.97 0.95 0.94 0.87 13.06 13.32 -0.26 100.00 91.77 8.23 15.14 13.39
Schaeffler India Limited SKF India Limited Grindwell Norton Limited GE Power India Limited MII, Deposits, CBLO & Others TREP - 02 Nov 2020 Cash & Cash Equivalent Platinum Premier Fund MII, Deposits, CBLO & Others TREP - 02 Nov 2020 Cash & Cash Equivalent Platinum Advantage Fund Government Securities 8.12% G0I 2020 (MD 10/12/2020) 8.43% State Developement -Kerala 2020 (MD 10/11/2020) 0% STRIPS G0I 2033(MD 10/11/2020)	0.97 0.95 0.94 0.87 13.06 13.32 -0.26 100.00 91.77 8.23 15.14 13.39 0.96 0.79
Schaeffler India Limited SKF India Limited Grindwell Norton Limited GE Power India Limited MII, Deposits, CBLO & Others TREP - 02 Nov 2020 Cash & Cash Equivalent Platinum Premier Fund MII, Deposits, CBLO & Others TREP - 02 Nov 2020 Cash & Cash Equivalent Platinum Advantage Fund Government Securities 8.12% G0I 2020 (MD 10/12/2020) 8.43% State Developement -Kerala 2020 (MD 10/11/2020) 0% STRIPS G0I 2033(MD 10/11/2020) Corporate Debt	0.97 0.95 0.94 0.87 13.06 13.32 -0.26 100.00 91.77 8.23 15.14 13.39 0.96 0.79 14.75
Schaeffler India Limited SKF India Limited Grindwell Norton Limited GE Power India Limited MII, Deposits, CBLO & Others TREP - 02 Nov 2020 Cash & Cash Equivalent Platinum Premier Fund MII, Deposits, CBLO & Others TREP - 02 Nov 2020 Cash & Cash Equivalent Platinum Advantage Fund Government Securities 8.12% GOI 2020 (MD 10/12/2020) 8.43% State Developement -Kerala 2020 (MD 10/11/2020) 0% STRIPS GOI 2033 (MD 10/11/2020) Corporate Debt 8.78% Power Finance Corpn. Ltd. NCD (MD 15/11/2020)	0.97 0.95 0.94 0.87 13.06 13.32 -0.26 13.32 0.26 13.32 13.32 13.32 100.00 91.77 8.23 15.14 13.39 0.96 0.79 14.75 4.80
Schaeffler India Limited SKF India Limited Grindwell Norton Limited GE Power India Limited MII, Deposits, CBLO & Others TREP - 02 Nov 2020 Cash & Cash Equivalent Platinum Premier Fund MII, Deposits, CBLO & Others TREP - 02 Nov 2020 Cash & Cash Equivalent Platinum Advantage Fund Government Securities 8.12% G0I 2020 (MD 10/12/2020) 8.43% State Developement -Kerala 2020 (MD 10/11/2020) 0% STRIPS G0I 2033(MD 10/11/2020) Corporate Debt	0.97 0.95 0.94 0.87 13.06 13.32 -0.26 100.00 91.77 8.23 15.14 13.39 0.96 0.79 14.75
Schaeffler India Limited SKF India Limited Grindwell Norton Limited GE Power India Limited MMI, Deposits, CBLO & Others TREP - 02 Nov 2020 Cash & Cash Equivalent Platinum Premier Fund MMI, Deposits, CBLO & Others TREP - 02 Nov 2020 Cash & Cash Equivalent Platinum Advantage Fund Government Securities 8.12% 601 2020 (MD 10/12/2020) 8.43% State Developement -Kerala 2020 (MD 10/11/2020) 0% STRIPS 601 2033(MD 10/11/2020) Corporate Debt 8.78% Power Finance Corpn. Ltd. NCD (MD 15/11/2020) 8.43% NTPC Ltd NCD (MD 26/11/2020) (SR 51) 8.19% NTPC Ltd NCD (MD 31/12/2020)-Series 58 6.95% Reliance Industries Ltd NCD (MD 14/12/2020)	0.97 0.95 0.94 0.87 13.06 13.32 -0.26 100.00 91.77 8.23 100.00 91.77 8.23 13.39 0.96 0.79 0.96 0.79 14.75 4.80 2.50 2.12 1.92
Schaeffler India Limited SKF India Limited Grindwell Norton Limited GE Power India Limited MII, Deposits, CBLO & Others TREP - 02 Nov 2020 Cash & Cash Equivalent Platinum Premier Fund MII, Deposits, CBLO & Others TREP - 02 Nov 2020 Cash & Cash Equivalent Platinum Advantage Fund Government Securities 8.12% GOI 2020 (MD 10/12/2020) 8.43% State Developement -Kerala 2020 (MD 10/11/2020) 0% STRIPS GOI 2033(MD 10/11/2020) Corporate Debt 8.78% Power Finance Corpn. Ltd. NCD (MD 15/11/2020) 8.43% NHPC Ltd NCD (MD 26/11/2020) (SR 51) 8.18% NTPC Ltd NCD (MD 31/12/2020)-Series 58 6.55% Reliance Industries Ltd NCD (MD 14/12/2020) Rural Electrification Corpn Ltd ZCB (MD 15/12/2020)	0.97 0.95 0.94 0.87 13.06 13.32 -0.26 100.00 91.77 8.23 100.00 91.77 8.23 115.14 13.39 0.96 0.79 14.75 4.80 2.50 2.12 1.92 1.72
Schaeffler India Limited SKF India Limited Grindwell Norton Limited GE Power India Limited MMI, Deposits, CBLO & Others TREP - 02 Nov 2020 Cash & Cash Equivalent Platinum Premier Fund MMI, Deposits, CBLO & Others TREP - 02 Nov 2020 Cash & Cash Equivalent Platinum Advantage Fund Government Securities 8.12% 601 2020 (MD 10/12/2020) 8.43% State Developement -Kerala 2020 (MD 10/11/2020) 0% STRIPS 601 2033(MD 10/11/2020) 8.43% Newer Finance Corpn. Ltd. NCD (MD 15/11/2020) 8.43% NHPC Ltd NCD (MD 26/11/2020) (SR 51) 8.19% NTPC Ltd NCD (MD 31/12/2020) RvarE Ietertification Corpn Ltd ZCB (MD 15/12/2020) 7.63% PNB Housing Finance Ltd NCD (MD 15/12/2020)	0.97 0.95 0.94 0.87 13.06 13.32 -0.26 100.00 91.77 8.23 100.00 91.77 8.23 13.39 0.96 0.79 14.75 4.80 2.50 2.12 1.92 1.72 0.96
Schaeffler India Limited SKF India Limited Grindwell Norton Limited GE Power India Limited MMI, Deposits, CBLO & Others TREP - 02 Nov 2020 Cash & Cash Equivalent Platinum Premier Fund MMI, Deposits, CBLO & Others TREP - 02 Nov 2020 Cash & Cash Equivalent Platinum Advantage Fund Government Securities 8.12% GOI 2020 (MD 10/12/2020) 8.43% State Developement -Kerala 2020 (MD 10/11/2020) 0% STRIPS GOI 2033 (MD 10/11/2020) Corporate Debt 8.78% Power Finance Corpn. Ltd. NCD (MD 15/11/2020) 8.43% NHPC Ltd NCD (MD 26/11/2020) (SR 51) 8.18% NTPC Ltd NCD (MD 25/11/2020) (SR 51) 8.18% NTPC Ltd NCD (MD 31/12/2020)-Series 58 6.95% Reliance Industries Ltd NCD (MD 15/12/2020) Rural Electrification Corpn Ltd ZCB (MD 15/12/2020) 7.17%Reliance Industries Ltd NCD (MD 26/11/2020) 7.17%Reliance Industries Ltd NCD (MD 15/12/2020) 7.17%Reliance Industries Ltd NCD (MD Series-D (MD 08/11/2022)	0.97 0.95 0.94 0.87 13.06 13.32 -0.26 100.00 91.77 8.23 100.00 91.77 8.23 115.14 13.39 0.96 0.79 14.75 4.80 2.50 2.12 1.92 1.72
Schaeffler India Limited SKF India Limited Grindwell Norton Limited GE Power India Limited MMI, Deposits, CBLO & Others TREP - 02 Nov 2020 Cash & Cash Equivalent Platinum Premier Fund MMI, Deposits, CBLO & Others TREP - 02 Nov 2020 Cash & Cash Equivalent Platinum Advantage Fund Government Securities 8.12% 601 2020 (MD 10/12/2020) 8.43% State Developement -Kerala 2020 (MD 10/11/2020) 0% STRIPS 601 2033 (MD 10/11/2020) 8.78% Power Finance Corpn. Ltd. NCD (MD 15/11/2020) 8.43% NHPC Ltd NCD (MD 23/1/2/2020)-Series 58 6.95% Reliance Industries Ltd NCD (MD 15/12/2020) 7.63% PNB Housing Finance Ltd NCD (MD 15/12/2020) 7.71% Reliance Industries Ltd NCD Pod Series-D	0.97 0.95 0.94 0.87 13.06 13.32 -0.26 100.00 91.77 8.23 100.00 91.77 8.23 13.39 0.96 0.79 14.75 4.80 2.50 2.12 1.92 1.72 0.96

MMI, Deposits, CBLO & Others TREP - 02 Nov 2020 Cash & Cash Equivalent	70.11 68.86 1.25
Titanium 1 Fund	
MMI, Deposits, CBLO & Others	100.00
Cash & Cash Equivalent	100.00
Foresight Fund - SP	
Government Securities	17.19
0% STRIPS GOI 2033(MD 10/05/2021)	6.99
7.80% GOI (MD 11/04/2021)	5.43
8.79% GOI 2021 (MD 08/11/2021)	2.99
8.66% State Developement -Andhra Pradesh 2021 (MD 06/07/2021)	1.78
Corporate Debt	67.58
8.54% NHPC Ltd NCD (MD 26/11/2021) (SR S2)	9.02
7.48% Benett Coleman & Co Ltd NCD (MD 26/04/2021)	8.77
8.93% Power Grid Corporation Of India Ltd NCD (MD 20/10/2021	8.12
8.44% Rural Electrification Corpn. Ltd. NCD (MD 04/12/2021)	8.10
8.60% India Infradebt Ltd NCD (MD 08/01/2021) Series I	7.30
9.36% Power Finance Corpn. Ltd. NCD (MD 01/08/2021)	6.27
9.57% IRFC NCD (MD 31/05/2021)	5.34
7.17% NHAI NCD MD (23/12/2021)	3.56
8.39% NABARD NCD (MD 19/07/2021) Series 19D	3.55
6.70% IRFC NCD (MD 24/11/2021)	3.54
9.15% Export Import Bank Of India NCD (MD 08/03/2021)	3.51
8.33% NTPC Ltd NCD (MD 24/02/2021)-Series 59	0.35
8.49% NTPC Ltd Bonus NCD Part Redemption MD (25/03/2025) (FV)	0.13
MMI, Deposits, CBLO & Others	15.23
TREP - 02 Nov 2020	12.61
Cash & Cash Equivalent	2.62

Foresight Fund - FP

Government Securities	38.14
8.79% GOI 2021 (MD 08/11/2021)	8.28
7.94% GOI Bond 24-05-2021	4.15
7.80% GOI (MD 11/04/2021)	3.85
8.12% GOI 2020 (MD 10/12/2020)	3.33
8.51% State Developement -Maharashtra 2026	1.69
(MD 09/03/2026)	
8.20% GOI (MD 15/02/2022)	1.57
6.17% GOI (MD 15/07/2021)	1.53
8.66% State Developement -Andhra Pradesh 2021	1.49
(MD 06/07/2021)	
6.65% Fertiliser GOI Bond 2023 (MD 29/01/2023)	0.82
8.15% GOI 2022 (MD 11/06/2022)	0.77
8.56% State Developement -Andhra Pradesh 2021	0.63
(MD 10/08/2021) 0% STRIPS GOI 2033(MD 10/11/2021)	0 / 0
0% STRIPS GOI 2033(MD 10/11/2021) 0% STRIPS GOI 2033(MD 10/05/2022)	0.48
0% STRIPS GOI 2033(MD 10/03/2022)	0.47
0% STRIPS GOI 2035(MD 10/11/2022)	0.40
0% STRIPS GOI 2033(MD 10/05/2023)	0.43
0% STRIPS GOI 2036(MD 07/06/2021)	0.44
0% STRIPS GOI 2036(MD 07/12/2021)	0.44
0% STRIPS GOI 2033(MD 10/11/2023)	0.43
0% STRIPS GOI 2036(MD 07/06/2022)	0.42
0% STRIPS GOI 2033(MD 10/05/2024)	0.42
0% STRIPS GOI 2033(MD 10/03/2024)	0.41
0% STRIPS GOI 2036(MD 07/06/2023)	0.40
0% STRIPS GOI 2036(MD 07/12/2023)	0.39
0% STRIPS GOI 2036(MD 07/06/2024)	0.38
0% STRIPS GOI 2036(MD 07/12/2024)	0.37
9.95% Food Corporation Of India NCD (MD 07/03/2022)	0.32
10.25% GOI (MD 30/05/2021)	0.30
0% STRIPS GOI 2041(MD 12/12/2020)	0.26
0% STRIPS GOI 2041MD 12/06/2021	0.26
0% STRIPS GOI 2041MD 12/12/2021	0.26
0% STRIPS GOI 2041MD 12/06/2022	0.25
0% STRIPS GOI 2033(MD 10/11/2020)	0.25
0% STRIPS GOI 2033(MD 10/07/2021)	0.24
5,5 511 5 501 2035 (MD 10/03/2021)	0.2.4

0% STRIPS GOI 2041MD 12/12/2022	
	0.24
0% STRIPS GOI 2041 (MD 12/06/2023)	0.24
0% STRIPS GOI 2041 (MD 12/12/2023)	0.23
0% STRIPS GOI 2041 (MD 12/06/2024)	0.22
0% STRIPS GOI 2041 (MD 12/12/2024)	0.22
8.20% GOI Oil Spl Bond 2023 (MD - 10/11/2023)	0.15
8.13% GOI (MD 21/09/2022)	0.09
8.35% GOI 2022 (M/D. 14.05.2022)	0.06
8.83% GOI 2023 (MD 25/11/2023)	0.03
7.16% GOI 2023 (MD 20/05/2023)	0.001
Corporate Debt	55.47
Corporate Debt	35.47
9.57% IRFC NCD (MD 31/05/2021)	5.34
8.33% NTPC Ltd NCD (MD 24/02/2021)-Series 59	3.04
7.48% Benett Coleman & Co Ltd NCD (MD 26/04/2021)	2.76
8.44% Rural Electrification Corpn. Ltd. NCD	2 5 5
(MD 04/12/2021)	2.55
8.55% Power Finance Corpn. Ltd. NCD (09/12/2021)	2.46
Series 124	
8.54% NHPC Ltd NCD (MD 26/11/2021) (SR S2)	2.21
7.17% NHAI NCD MD (23/12/2021)	1.93
9.75% Larsen & Toubro Ltd NCD (MD 11/04/2022)	1 C 1
Stepup Forrati	1.61
LIC Housing Finance Ltd. ZCB Opt-1 (MD 25/03/2021)	1 50
	1.58
Rural Electrification Corpn Ltd ZCB (MD 15/12/2020)	1.50
5.45% NTPC Ltd NCD (MD 15/10/2025)	1.47
8.39% NABARD NCD (MD 19/07/2021) Series 19D	1.43
8.49% NHPC Ltd NCD (MD 26/11/2021) (SR S1)	1.26
8.75% HDFC Ltd. NCD (04/03/2021)(Series P-002)	
	1.22
(Put 0pt 14/0)	
9.61% Power Finance Corporation Ltd (MD 29/06/2021)	1.01
9.90% HDFC Ltd. (MD 11/11/2021)	0.96
8.10% NTPC Ltd NCD (MD 27/05/2021) SR 61 STRPP A	0.92
9.60% LIC Housing Finance Ltd NCD (MD 07/03/2021).	0.92
9.36% Power Finance Corpn. Ltd. NCD (MD 01/08/2021)	0.88
7.24% IRFC NCD (MD 08/11/2021)	0.87
6.99% HDFC Ltd NCD (MD 25/11/2021)	0.71
9.15% Export Import Bank Of India NCD (MD 05/09/2022)	0.70
9.30% L & T Infra Debt Fund NCD Opt:2 (MD 26/06/2024)	0.68
7.89% Can Fin Homes Ltd. NCD MD (18/05/2022) Series 6	0.66
8.93% Power Grid Corporation Of India Ltd NCD	
	0.66
(MD 20/10/2021)	
9.15% Axis Bank NCD (MD 31/12/2022)	0.66
9.30% LIC Housing Finance Ltd NCD (MD 14/09/2022)	0.65
9.25% Power Grid Corporation NCD (MD 26/12/2021)	0.64
8.64% IRFC NCD (MD 17/05/2021) (Series 52 B)	0.62
9.95% State Bank Of India NCD (MD 16/03/2026)	0.62
9.95% State Bank Of India NCD (MD 16/03/2026)	
9.95% State Bank Of India NCD (MD 16/03/2026) Call 16/03/202	0.62 0.62
9.95% State Bank Of India NCD (MD 16/03/2026) Call 16/03/202 9.15% Export Import Bank Of India NCD (MD 25/02/2021)	0.62
9.95% State Bank Of India NCD (MD 16/03/2026) Call 16/03/202	0.62 0.62 0.61
9.95% State Bank Of India NCD (MD 16/03/2026) Call 16/03/202 9.15% Export Import Bank Of India NCD (MD 25/02/2021)	0.62 0.62
9.95% State Bank Of India NCD (MD 16/03/2026) Call 16/03/202 9.15% Export Import Bank Of India NCD (MD 25/02/2021) 8.7110% HDB Financial Services Limited NCD (MD 18/02/2021)	0.62 0.62 0.61
9.95% State Bank Of India NCD (MD 16/03/2026) Call 16/03/202 9.15% Export Import Bank Of India NCD (MD 25/02/2021) 8.7110% HDB Financial Services Limited NCD (MD 18/02/2021) 7.5438% Kotak Mahindra Prime Ltd. NCD	0.62 0.62 0.61 0.61
9.95% State Bank Of India NCD (MD 16/03/2026) Call 16/03/202 9.15% Export Import Bank Of India NCD (MD 25/02/2021) 8.7110% HDB Financial Services Limited NCD (MD 18/02/2021) 7.5438% Kotak Mahindra Prime Ltd. NCD (MD 08/01/2021)	0.62 0.62 0.61
9.95% State Bank Of India NCD (MD 16/03/2026) Call 16/03/202 9.15% Export Import Bank Of India NCD (MD 25/02/2021) 8.7110% HDB Financial Services Limited NCD (MD 18/02/2021) 7.5438% Kotak Mahindra Prime Ltd. NCD	0.62 0.62 0.61 0.61 0.55
9.95% State Bank Of India NCD (MD 16/03/2026) Call 16/03/202 9.15% Export Import Bank Of India NCD (MD 25/02/2021) 8.7110% HDB Financial Services Limited NCD (MD 18/02/2021) 7.5438% Kotak Mahindra Prime Ltd. NCD (MD 08/01/2021) 9.02% Rural Electrification Corpn. Ltd. NCD	0.62 0.62 0.61 0.61
9.95% State Bank Of India NCD (MD 16/03/2026) Call 16/03/202 9.15% Export Import Bank Of India NCD (MD 25/02/2021) 8.7110% HDB Financial Services Limited NCD (MD 18/02/2021) 7.5438% Kotak Mahindra Prime Ltd. NCD (MD 08/01/2021) 9.02% Rural Electrification Corpn. Ltd. NCD (MD 19/11/2022)	0.62 0.62 0.61 0.61 0.55 0.51
9.95% State Bank Of India NCD (MD 16/03/2026) Call 16/03/202 9.15% Export Import Bank Of India NCD (MD 25/02/2021) 8.7110% HDB Financial Services Limited NCD (MD 18/02/2021) 7.5438% Kotak Mahindra Prime Ltd. NCD (MD 08/01/2021) 9.02% Rural Electrification Corpn. Ltd. NCD (MD 19/11/2022) 7.35% BPCL Ltd NCD (MD 10/03/2022)	0.62 0.62 0.61 0.61 0.55 0.51 0.48
9.95% State Bank Of India NCD (MD 16/03/2026) Call 16/03/202 9.15% Export Import Bank Of India NCD (MD 25/02/2021) 8.7110% HDB Financial Services Limited NCD (MD 18/02/2021) 7.5438% Kotak Mahindra Prime Ltd. NCD (MD 08/01/2021) 9.02% Rural Electrification Corpn. Ltd. NCD (MD 19/11/2022)	0.62 0.62 0.61 0.61 0.55 0.51
9.95% State Bank Of India NCD (MD 16/03/2026) Call 16/03/202 9.15% Export Import Bank Of India NCD (MD 25/02/2021) 8.7110% HDB Financial Services Limited NCD (MD 18/02/2021) 7.5438% Kotak Mahindra Prime Ltd. NCD (MD 08/01/2021) 9.02% Rural Electrification Corpn. Ltd. NCD (MD 19/11/2022) 7.35% BPCL Ltd NCD (MD 10/03/2022) 8.49% NHPC Ltd NCD (MD 26/11/2020) (SR S1)	0.62 0.62 0.61 0.61 0.55 0.51 0.48 0.42
9.95% State Bank Of India NCD (MD 16/03/2026) Call 16/03/202 9.15% Export Import Bank Of India NCD (MD 25/02/2021) 8.7110% HDB Financial Services Limited NCD (MD 18/02/2021) 7.5438% Kotak Mahindra Prime Ltd. NCD (MD 08/01/2021) 9.02% Rural Electrification Corpn. Ltd. NCD (MD 19/11/2022) 7.35% BPCL Ltd NCD (MD 10/03/2022) 8.49% NHPC Ltd NCD (MD 26/11/2020) (SR S1) 9.35% Rural Electrification Corpn. Ltd. NCD	0.62 0.62 0.61 0.61 0.55 0.51 0.48
9.95% State Bank Of India NCD (MD 16/03/2026) Call 16/03/202 9.15% Export Import Bank Of India NCD (MD 25/02/2021) 8.7110% HDB Financial Services Limited NCD (MD 18/02/2021) 7.5438% Kotak Mahindra Prime Ltd. NCD (MD 08/01/2021) 9.02% Rural Electrification Corpn. Ltd. NCD (MD 19/11/2022) 7.35% BPCL Ltd NCD (MD 10/03/2022) 8.49% NHPC Ltd NCD (MD 26/11/2020) (SR S1) 9.35% Rural Electrification Corpn. Ltd. NCD (MD 15/06/2022)	0.62 0.62 0.61 0.61 0.55 0.51 0.48 0.42
9.95% State Bank Of India NCD (MD 16/03/2026) Call 16/03/202 9.15% Export Import Bank Of India NCD (MD 25/02/2021) 8.7110% HDB Financial Services Limited NCD (MD 18/02/2021) 7.5438% Kotak Mahindra Prime Ltd. NCD (MD 08/01/2021) 9.02% Rural Electrification Corpn. Ltd. NCD (MD 19/11/2022) 7.35% BPCL Ltd NCD (MD 10/03/2022) 8.49% NHPC Ltd NCD (MD 26/11/2020) (SR S1) 9.35% Rural Electrification Corpn. Ltd. NCD	0.62 0.61 0.61 0.55 0.51 0.48 0.42 0.36
9.95% State Bank Of India NCD (MD 16/03/2026) Call 16/03/202 9.15% Export Import Bank Of India NCD (MD 25/02/2021) 8.7110% HDB Financial Services Limited NCD (MD 18/02/2021) 7.5438% Kotak Mahindra Prime Ltd. NCD (MD 08/01/2021) 9.02% Rural Electrification Corpn. Ltd. NCD (MD 19/11/2022) 7.35% BPCL Ltd NCD (MD 10/03/2022) 8.49% NHPC Ltd NCD (MD 26/11/2020) (SR S1) 9.35% Rural Electrification Corpn. Ltd. NCD (MD 15/06/2022)	0.62 0.62 0.61 0.61 0.55 0.51 0.48 0.42
9.95% State Bank Of India NCD (MD 16/03/2026) Call 16/03/202 9.15% Export Import Bank Of India NCD (MD 25/02/2021) 8.7110% HDB Financial Services Limited NCD (MD 18/02/2021) 7.5438% Kotak Mahindra Prime Ltd. NCD (MD 08/01/2021) 9.02% Rural Electrification Corpn. Ltd. NCD (MD 19/11/2022) 7.35% BPCL Ltd NCD (MD 10/03/2022) 8.49% NHPC Ltd NCD (MD 26/11/2020) (SR S1) 9.35% Rural Electrification Corpn. Ltd. NCD (MD 15/06/2022) 9.18% Nuclear Power Corporation Of India Limited (A) (MD 23/	0.62 0.61 0.61 0.55 0.51 0.48 0.42 0.36 0.34
9.95% State Bank Of India NCD (MD 16/03/2026) Call 16/03/202 9.15% Export Import Bank Of India NCD (MD 25/02/2021) 8.7110% HDB Financial Services Limited NCD (MD 18/02/2021) 7.5438% Kotak Mahindra Prime Ltd. NCD (MD 08/01/2021) 9.02% Rural Electrification Corpn. Ltd. NCD (MD 19/11/2022) 7.35% BPCL Ltd NCD (MD 10/03/2022) 8.49% NHPC Ltd NCD (MD 10/03/2022) 8.49% NHPC Ltd NCD (MD 10/03/2022) 9.35% Rural Electrification Corpn. Ltd. NCD (MD 15/06/2022) 9.18% Nuclear Power Corporation Of India Limited (A) (MD 23/ 9.25% Power Grid Corporation NCD (MD 26/12/2022)	0.62 0.61 0.61 0.55 0.51 0.48 0.42 0.36
9.95% State Bank Of India NCD (MD 16/03/2026) Call 16/03/202 9.15% Export Import Bank Of India NCD (MD 25/02/2021) 8.7110% HDB Financial Services Limited NCD (MD 18/02/2021) 7.5438% Kotak Mahindra Prime Ltd. NCD (MD 08/01/2021) 9.02% Rural Electrification Corpn. Ltd. NCD (MD 19/11/2022) 7.35% BPCL Ltd NCD (MD 10/03/2022) 8.49% NHPC Ltd NCD (MD 10/03/2022) 8.49% NHPC Ltd NCD (MD 26/11/2020) (SR S1) 9.35% Rural Electrification Corpn. Ltd. NCD (MD 15/06/2022) 9.18% Nuclear Power Corporation Of India Limited (A) (MD 23/ 9.25% Power Grid Corporation NCD (MD 26/12/2022) 9.10 L&T Shipbuilding Limited SR I Call 25/10/22	0.62 0.61 0.61 0.55 0.51 0.48 0.42 0.36 0.34 0.33
9.95% State Bank Of India NCD (MD 16/03/2026) Call 16/03/202 9.15% Export Import Bank Of India NCD (MD 25/02/2021) 8.7110% HDB Financial Services Limited NCD (MD 18/02/2021) 7.5438% Kotak Mahindra Prime Ltd. NCD (MD 08/01/2021) 9.02% Rural Electrification Corpn. Ltd. NCD (MD 19/11/2022) 7.35% BPCL Ltd NCD (MD 10/03/2022) 8.49% NHPC Ltd NCD (MD 10/03/2022) 8.49% NHPC Ltd NCD (MD 10/03/2022) 9.35% Rural Electrification Corpn. Ltd. NCD (MD 15/06/2022) 9.18% Nuclear Power Corporation Of India Limited (A) (MD 23/ 9.25% Power Grid Corporation NCD (MD 26/12/2022)	0.62 0.61 0.61 0.55 0.51 0.48 0.42 0.36 0.34
9.95% State Bank Of India NCD (MD 16/03/2026) Call 16/03/202 9.15% Export Import Bank Of India NCD (MD 25/02/2021) 8.7110% HDB Financial Services Limited NCD (MD 18/02/2021) 7.5438% Kotak Mahindra Prime Ltd. NCD (MD 08/01/2021) 9.02% Rural Electrification Corpn. Ltd. NCD (MD 19/11/2022) 7.35% BPCL Ltd NCD (MD 10/03/2022) 8.49% NHPC Ltd NCD (MD 10/03/2022) 8.49% NHPC Ltd NCD (MD 26/11/2020) (SR S1) 9.35% Rural Electrification Corpn. Ltd. NCD (MD 15/06/2022) 9.18% Nuclear Power Corporation Of India Limited (A) (MD 23/ 9.25% Power Grid Corporation NCD (MD 26/12/2022) 9.10 L&T Shipbuilding Limited SR I Call 25/10/22	0.62 0.61 0.61 0.55 0.51 0.48 0.42 0.36 0.34 0.33 0.33
9.95% State Bank Of India NCD (MD 16/03/2026) Call 16/03/202 9.15% Export Import Bank Of India NCD (MD 25/02/2021) 8.7110% HDB Financial Services Limited NCD (MD 18/02/2021) 7.5438% Kotak Mahindra Prime Ltd. NCD (MD 08/01/2021) 9.02% Rural Electrification Corpn. Ltd. NCD (MD 19/11/2022) 7.35% BPCL Ltd NCD (MD 10/03/2022) 8.49% NHPC Ltd NCD (MD 10/03/2022) 8.49% NHPC Ltd NCD (MD 26/11/2020) (SR S1) 9.35% Rural Electrification Corpn. Ltd. NCD (MD 15/06/2022) 9.18% Nuclear Power Corporation Of India Limited (A) (MD 23/ 9.25% Power Grid Corporation NCD (MD 26/12/2022) 9.10 L&T Shipbuilding Limited SR I Call 25/10/22 (MD 25/10/2 9.04% Export Import Bank Of India NCD (MD 21/09/2022)	0.62 0.61 0.61 0.55 0.51 0.48 0.42 0.36 0.34 0.33
9.95% State Bank Of India NCD (MD 16/03/2026) Call 16/03/202 9.15% Export Import Bank Of India NCD (MD 25/02/2021) 8.7110% HDB Financial Services Limited NCD (MD 18/02/2021) 7.5438% Kotak Mahindra Prime Ltd. NCD (MD 08/01/2021) 9.02% Rural Electrification Corpn. Ltd. NCD (MD 19/11/2022) 7.35% BPCL Ltd NCD (MD 10/03/2022) 8.49% NHPC Ltd NCD (MD 26/11/2020) (SR S1) 9.35% Rural Electrification Corpn. Ltd. NCD (MD 15/06/2022) 9.18% Nuclear Power Corporation Of India Limited (A) (MD 23/ 9.25% Power Grid Corporation NCD (MD 26/12/2022) 9.10 L&T Shipbuilding Limited SR I Call 25/10/22 (MD 25/10/2 9.04% Export Import Bank Of India NCD (MD 21/09/2022) 8.85% Power Grid Corpn. Of India Ltd. NCD	0.62 0.61 0.61 0.55 0.51 0.48 0.42 0.36 0.34 0.33 0.33
9.95% State Bank Of India NCD (MD 16/03/2026) Call 16/03/202 9.15% Export Import Bank Of India NCD (MD 25/02/2021) 8.7110% HDB Financial Services Limited NCD (MD 18/02/2021) 7.5438% Kotak Mahindra Prime Ltd. NCD (MD 08/01/2021) 9.02% Rural Electrification Corpn. Ltd. NCD (MD 19/11/2022) 7.35% BPCL Ltd NCD (MD 10/03/2022) 8.49% NHPC Ltd NCD (MD 10/03/2022) 8.49% NHPC Ltd NCD (MD 26/11/2020) (SR S1) 9.35% Rural Electrification Corpn. Ltd. NCD (MD 15/06/2022) 9.18% Nuclear Power Corporation Of India Limited (A) (MD 23/ 9.25% Power Grid Corporation NCD (MD 26/12/2022) 9.10 L&T Shipbuilding Limited SR I Call 25/10/22 (MD 25/10/2 9.04% Export Import Bank Of India NCD (MD 21/09/2022)	0.62 0.62 0.61 0.55 0.51 0.48 0.42 0.36 0.34 0.33 0.33
9.95% State Bank Of India NCD (MD 16/03/2026) Call 16/03/202 9.15% Export Import Bank Of India NCD (MD 25/02/2021) 8.7110% HDB Financial Services Limited NCD (MD 18/02/2021) 7.5438% Kotak Mahindra Prime Ltd. NCD (MD 08/01/2021) 9.02% Rural Electrification Corpn. Ltd. NCD (MD 19/11/2022) 7.35% BPCL Ltd NCD (MD 10/03/2022) 8.49% NHPC Ltd NCD (MD 26/11/2020) (SR S1) 9.35% Rural Electrification Corpn. Ltd. NCD (MD 15/06/2022) 9.18% Nuclear Power Corporation Of India Limited (A) (MD 23/ 9.25% Power Grid Corporation NCD (MD 26/12/2022) 9.10 L&T Shipbuilding Limited SR I Call 25/10/22 (MD 25/10/2 9.04% Export Import Bank Of India NCD (MD 21/09/2022) 8.85% Power Grid Corpn. Of India Ltd. NCD (MD 19/10/2022)	0.62 0.61 0.61 0.55 0.51 0.48 0.42 0.36 0.34 0.33 0.33 0.33
9.95% State Bank Of India NCD (MD 16/03/2026) Call 16/03/202 9.15% Export Import Bank Of India NCD (MD 25/02/2021) 8.7110% HDB Financial Services Limited NCD (MD 18/02/2021) 7.5438% Kotak Mahindra Prime Ltd. NCD (MD 08/01/2021) 9.02% Rural Electrification Corpn. Ltd. NCD (MD 19/11/2022) 7.35% BPCL Ltd NCD (MD 10/03/2022) 8.49% NHPC Ltd NCD (MD 10/03/2022) 9.35% Rural Electrification Corpn. Ltd. NCD (MD 15/06/2022) 9.18% Nuclear Power Corporation Of India Limited (A) (MD 23/ 9.25% Power Grid Corporation NCD (MD 26/12/2022) 9.10 L&T Shipbuilding Limited SR I Call 25/10/22 (MD 25/10/2 9.04% Export Import Bank Of India NCD (MD 21/09/2022) 8.85% Power Grid Corpn. Of India Ltd. NCD (MD 19/10/2022) 8.50% NHPC Ltd NCD SR-T STRRP D (MD 14/07/2022)	0.62 0.62 0.61 0.55 0.51 0.48 0.42 0.36 0.34 0.33 0.33 0.33 0.33 0.32
9.95% State Bank Of India NCD (MD 16/03/2026) Call 16/03/202 9.15% Export Import Bank Of India NCD (MD 25/02/2021) 8.7110% HDB Financial Services Limited NCD (MD 18/02/2021) 7.5438% Kotak Mahindra Prime Ltd. NCD (MD 08/01/2021) 9.02% Rural Electrification Corpn. Ltd. NCD (MD 19/11/2022) 7.35% BPCL Ltd NCD (MD 10/03/2022) 8.49% NHPC Ltd NCD (MD 10/03/2022) 9.35% Rural Electrification Corpn. Ltd. NCD (MD 15/06/2022) 9.18% Nuclear Power Corporation Of India Limited (A) (MD 23/ 9.25% Power Grid Corporation NCD (MD 26/12/2022) 9.10 L&T Shipbuilding Limited SR I Call 25/10/22 (MD 25/10/2 9.04% Export Import Bank Of India NCD (MD 21/09/2022) 8.85% Power Grid Corpn. Of India Ltd. NCD (MD 19/10/2022) 8.50% NHPC Ltd NCD SR-T STRRP D (MD 14/07/2022) 7.4450% LIC Housing Finance Ltd. NCD (MD 13/01/2023)	0.62 0.62 0.61 0.55 0.51 0.48 0.42 0.36 0.34 0.33 0.33 0.33 0.33 0.32 0.32
9.95% State Bank Of India NCD (MD 16/03/2026) Call 16/03/202 9.15% Export Import Bank Of India NCD (MD 25/02/2021) 8.7110% HDB Financial Services Limited NCD (MD 18/02/2021) 7.5438% Kotak Mahindra Prime Ltd. NCD (MD 08/01/2021) 9.02% Rural Electrification Corpn. Ltd. NCD (MD 19/11/2022) 7.35% BPCL Ltd NCD (MD 10/03/2022) 8.49% NHPC Ltd NCD (MD 10/03/2022) 8.49% NHPC Ltd NCD (MD 10/03/2022) 9.18% Nuclear Power Corporation Of India Limited (A) (MD 23/ 9.25% Power Grid Corporation NCD (MD 26/12/2022) 9.10 L&T Shipbuilding Limited SR I Call 25/10/22 (MD 25/10/2 9.04% Export Import Bank Of India NCD (MD 21/09/2022) 8.50% NHPC Ltd NCD SR-T STRRP D (MD 14/07/2022) 7.4450% LIC Housing Finance Ltd. NCD (MD 13/01/2023) 7.93% Power Grid Corporation NCD (MD 20/05/2022) [F]	0.62 0.62 0.61 0.55 0.51 0.48 0.42 0.36 0.34 0.33 0.33 0.33 0.33 0.32
9.95% State Bank Of India NCD (MD 16/03/2026) Call 16/03/202 9.15% Export Import Bank Of India NCD (MD 25/02/2021) 8.7110% HDB Financial Services Limited NCD (MD 18/02/2021) 7.5438% Kotak Mahindra Prime Ltd. NCD (MD 08/01/2021) 9.02% Rural Electrification Corpn. Ltd. NCD (MD 19/11/2022) 7.35% BPCL Ltd NCD (MD 10/03/2022) 8.49% NHPC Ltd NCD (MD 10/03/2022) 8.49% NHPC Ltd NCD (MD 10/03/2022) 9.18% Nuclear Power Corporation Of India Limited (A) (MD 23/ 9.25% Power Grid Corporation NCD (MD 26/12/2022) 9.10 L&T Shipbuilding Limited SR I Call 25/10/22 (MD 25/10/2 9.04% Export Import Bank Of India NCD (MD 21/09/2022) 8.50% NHPC Ltd NCD SR-T STRRP D (MD 14/07/2022) 7.4450% LIC Housing Finance Ltd. NCD (MD 13/01/2023) 7.93% Power Grid Corporation NCD (MD 20/05/2022) [F]	0.62 0.61 0.61 0.55 0.51 0.48 0.42 0.36 0.34 0.33 0.33 0.33 0.33 0.32 0.32 0.32
9.95% State Bank Of India NCD (MD 16/03/2026) Call 16/03/202 9.15% Export Import Bank Of India NCD (MD 25/02/2021) 8.7110% HDB Financial Services Limited NCD (MD 18/02/2021) 7.5438% Kotak Mahindra Prime Ltd. NCD (MD 08/01/2021) 9.02% Rural Electrification Corpn. Ltd. NCD (MD 19/11/2022) 7.35% BPCL Ltd NCD (MD 10/03/2022) 8.49% NHPC Ltd NCD (MD 10/03/2022) 8.49% NHPC Ltd NCD (MD 10/03/2022) 9.18% Nuclear Power Corporation Of India Limited (A) (MD 23/ 9.25% Power Grid Corporation NCD (MD 26/12/2022) 9.10 L&T Shipbuilding Limited SR I Call 25/10/22 (MD 25/10/2 9.04% Export Import Bank Of India NCD (MD 21/09/2022) 8.50% NHPC Ltd NCD SR-T STRRP D (MD 14/07/2022) 7.4450% LIC Housing Finance Ltd. NCD (MD 13/01/2023) 7.93% Power Grid Corpn. Of India Ltd. NCD	0.62 0.62 0.61 0.55 0.51 0.48 0.42 0.36 0.34 0.33 0.33 0.33 0.33 0.32 0.32
9.95% State Bank Of India NCD (MD 16/03/2026) Call 16/03/202 9.15% Export Import Bank Of India NCD (MD 25/02/2021) 8.7110% HDB Financial Services Limited NCD (MD 18/02/2021) 7.5438% Kotak Mahindra Prime Ltd. NCD (MD 08/01/2021) 9.02% Rural Electrification Corpn. Ltd. NCD (MD 19/11/2022) 7.35% BPCL Ltd NCD (MD 10/03/2022) 8.49% NHPC Ltd NCD (MD 26/11/2020) (SR S1) 9.35% Rural Electrification Corpn. Ltd. NCD (MD 15/06/2022) 9.18% Nuclear Power Corporation Of India Limited (A) (MD 23/ 9.25% Power Grid Corporation NCD (MD 26/12/2022) 9.10 L&T Shipbuilding Limited SR I Call 25/10/22 9.04% Export Import Bank Of India NCD (MD 21/09/2022) 8.85% Power Grid Corpn. Of India Ltd. NCD (MD 19/10/2022) 7.4450% LIC Housing Finance Ltd. NCD (MD 13/01/2023) 7.93% Power Grid Corporation NCD (MD 20/05/2022) [F] 8.85% Power Grid Corpn. Of India Ltd. NCD (MD 19/10/2021)	0.62 0.61 0.61 0.55 0.51 0.48 0.42 0.36 0.34 0.33 0.33 0.33 0.33 0.32 0.32 0.32
9.95% State Bank Of India NCD (MD 16/03/2026) Call 16/03/202 9.15% Export Import Bank Of India NCD (MD 25/02/2021) 8.7110% HDB Financial Services Limited NCD (MD 18/02/2021) 7.5438% Kotak Mahindra Prime Ltd. NCD (MD 08/01/2021) 9.02% Rural Electrification Corpn. Ltd. NCD (MD 19/11/2022) 7.35% BPCL Ltd NCD (MD 10/03/2022) 8.49% NHPC Ltd NCD (MD 26/11/2020) (SR S1) 9.35% Rural Electrification Corpn. Ltd. NCD (MD 15/06/2022) 9.18% Nuclear Power Corporation Of India Limited (A) (MD 23/ 9.25% Power Grid Corporation NCD (MD 26/12/2022) 9.10 L&T Shipbuilding Limited SR I Call 25/10/22 (MD 25/10/2 9.04% Export Import Bank Of India NCD (MD 21/09/2022) 8.85% Power Grid Corpn. of India Ltd. NCD (MD 19/10/2022) 8.50% NHPC Ltd NCD SR-T STRRP D (MD 14/07/2022) 7.4350% LICH Ousing Finance Ltd. NCD (MD 13/01/2023) 7.93% Power Grid Corpn. of India Ltd. NCD (MD 19/10/2021) 9.30% Power Grid Corpn. Of India Ltd. NCD	0.62 0.62 0.61 0.55 0.51 0.48 0.42 0.36 0.34 0.33 0.33 0.33 0.33 0.33 0.32 0.32 0.32
9.95% State Bank Of India NCD (MD 16/03/2026) Call 16/03/202 9.15% Export Import Bank Of India NCD (MD 25/02/2021) 8.7110% HDB Financial Services Limited NCD (MD 18/02/2021) 7.5438% Kotak Mahindra Prime Ltd. NCD (MD 08/01/2021) 9.02% Rural Electrification Corpn. Ltd. NCD (MD 19/11/2022) 7.35% BPCL Ltd NCD (MD 10/03/2022) 8.49% NHPC Ltd NCD (MD 26/11/2020) (SR S1) 9.35% Rural Electrification Corpn. Ltd. NCD (MD 15/06/2022) 9.18% Nuclear Power Corporation Of India Limited (A) (MD 23/ 9.25% Power Grid Corporation NCD (MD 26/12/2022) 9.10 L&T Shipbuilding Limited SR I Call 25/10/22 9.04% Export Import Bank Of India NCD (MD 21/09/2022) 8.85% Power Grid Corpn. Of India Ltd. NCD (MD 19/10/2022) 7.4450% LIC Housing Finance Ltd. NCD (MD 13/01/2023) 7.93% Power Grid Corporation NCD (MD 20/05/2022) [F] 8.85% Power Grid Corpn. Of India Ltd. NCD (MD 19/10/2021)	0.62 0.61 0.61 0.55 0.51 0.48 0.42 0.36 0.34 0.33 0.33 0.33 0.33 0.32 0.32 0.32
9.95% State Bank Of India NCD (MD 16/03/2026) Call 16/03/202 9.15% Export Import Bank Of India NCD (MD 25/02/2021) 8.7110% HDB Financial Services Limited NCD (MD 18/02/2021) 7.5438% Kotak Mahindra Prime Ltd. NCD (MD 08/01/2021) 9.02% Rural Electrification Corpn. Ltd. NCD (MD 19/11/2022) 7.35% BPCL Ltd NCD (MD 10/03/2022) 8.49% NHPC Ltd NCD (MD 26/11/2020) (SR S1) 9.35% Rural Electrification Corpn. Ltd. NCD (MD 15/06/2022) 9.18% Nuclear Power Corporation Of India Limited (A) (MD 23/ 9.25% Power Grid Corporation NCD (MD 26/12/2022) 9.10 L&T Shipbuilding Limited SR I Call 25/10/22 (MD 25/10/2 9.04% Export Import Bank Of India NCD (MD 21/09/2022) 8.85% Power Grid Corpn. Of India Ltd. NCD (MD 19/10/2022) 8.50% NHPC Ltd NCD SR-T STRRP D (MD 14/07/2022) 7.4450% LIC Housing Finance Ltd. NCD (MD 13/01/2023) 7.93% Power Grid Corpn. Of India Ltd. NCD (MD 19/10/2021) 9.30% Power Grid Corpn. Of India Ltd. NCD (MD 19/10/2021) 9.30% Power Grid Corpn. Of India Ltd. NCD (MD 28/06/2021)	0.62 0.62 0.61 0.55 0.51 0.48 0.42 0.36 0.34 0.33 0.33 0.33 0.33 0.32 0.32 0.32 0.32
9.95% State Bank Of India NCD (MD 16/03/2026) Call 16/03/202 9.15% Export Import Bank Of India NCD (MD 25/02/2021) 8.7110% HDB Financial Services Limited NCD (MD 18/02/2021) 7.5438% Kotak Mahindra Prime Ltd. NCD (MD 08/01/2021) 9.02% Rural Electrification Corpn. Ltd. NCD (MD 19/11/2022) 7.35% BPCL Ltd NCD (MD 10/03/2022) 8.49% NHPC Ltd NCD (MD 10/03/2022) 9.35% Rural Electrification Corpn. Ltd. NCD (MD 15/06/2022) 9.18% Nuclear Power Corporation Of India Limited (A) (MD 23/ 9.25% Power Grid Corporation NCD (MD 26/12/2022) 9.10 L&T Shipbuilding Limited SR I Call 25/10/22 (MD 25/10/2 9.04% Export Import Bank Of India NCD (MD 21/09/2022) 8.85% Power Grid Corpn. Of India Ltd. NCD (MD 19/10/2022) 8.50% NHPC Ltd NCD SR-T STRRP D (MD 14/07/2022) 7.4450% LIC Housing Finance Ltd. NCD (MD 13/01/2023) 7.93% Power Grid Corpn. Of India Ltd. NCD (MD 19/10/2021) 9.30% Power Grid Corpn. Of India Ltd. NCD (MD 19/10/2021) 9.30% Power Grid Corpn. Of India Ltd. NCD (MD 28/06/2021) 9.64% Power Grid Corpn. Of India Ltd. NCD (MD 28/06/2021)	0.62 0.62 0.61 0.55 0.51 0.48 0.42 0.36 0.34 0.33 0.33 0.33 0.33 0.33 0.33 0.32 0.32
9.95% State Bank Of India NCD (MD 16/03/2026) Call 16/03/202 9.15% Export Import Bank Of India NCD (MD 25/02/2021) 8.7110% HDB Financial Services Limited NCD (MD 18/02/2021) 7.5438% Kotak Mahindra Prime Ltd. NCD (MD 08/01/2021) 9.02% Rural Electrification Corpn. Ltd. NCD (MD 19/11/2022) 7.35% BPCL Ltd NCD (MD 10/03/2022) 8.49% NHPC Ltd NCD (MD 10/03/2022) 9.35% Rural Electrification Corpn. Ltd. NCD (MD 15/06/2022) 9.18% Nuclear Power Corporation Of India Limited (A) (MD 23/ 9.25% Power Grid Corporation NCD (MD 26/12/2022) 9.10 L&T Shipbuilding Limited SR I Call 25/10/22 (MD 25/10/2 9.04% Export Import Bank Of India NCD (MD 21/09/2022) 8.85% Power Grid Corporation NCD (MD 21/09/2022) 8.50% NHPC Ltd NCD SR-T STRRP D (MD 14/07/2022) 7.4450% LIC Housing Finance Ltd. NCD (MD 13/01/2023) 7.93% Power Grid Corpn. Of India Ltd. NCD (MD 19/10/2021) 9.30% Power Grid Corpn. Of India Ltd. NCD (MD 19/10/2021) 9.30% Power Grid Corpn. Of India Ltd. NCD (MD 23/06/2021) 9.64% Power Grid Corpn Of India Ltd. NCD (MD 23/05/2021) 9.64% Power Grid Corpn Of India Ltd. NCD (MD 23/05/2021) 9.64% Power Grid Corpn Of India Ltd. NCD (MD 23/05/2021) 8.40% Power Grid Corpn Of India Ltd. NCD	0.62 0.62 0.61 0.55 0.51 0.48 0.42 0.36 0.34 0.33 0.33 0.33 0.33 0.33 0.32 0.32 0.32
9.95% State Bank Of India NCD (MD 16/03/2026) Call 16/03/202 9.15% Export Import Bank Of India NCD (MD 25/02/2021) 8.7110% HDB Financial Services Limited NCD (MD 18/02/2021) 7.5438% Kotak Mahindra Prime Ltd. NCD (MD 08/01/2021) 9.02% Rural Electrification Corpn. Ltd. NCD (MD 19/11/2022) 7.35% BPCL Ltd NCD (MD 10/03/2022) 8.49% NHPC Ltd NCD (MD 10/03/2022) 9.35% Rural Electrification Corpn. Ltd. NCD (MD 15/06/2022) 9.18% Nuclear Power Corporation Of India Limited (A) (MD 23/ 9.25% Power Grid Corporation NCD (MD 26/12/2022) 9.10 L&T Shipbuilding Limited SR I Call 25/10/22 (MD 25/10/2 9.04% Export Import Bank Of India NCD (MD 21/09/2022) 8.85% Power Grid Corpn. Of India Ltd. NCD (MD 19/10/2022) 8.50% NHPC Ltd NCD SR-T STRRP D (MD 14/07/2022) 7.4450% LIC Housing Finance Ltd. NCD (MD 13/01/2023) 7.93% Power Grid Corpn. Of India Ltd. NCD (MD 19/10/2021) 9.30% Power Grid Corpn. Of India Ltd. NCD (MD 19/10/2021) 9.30% Power Grid Corpn. Of India Ltd. NCD (MD 28/06/2021) 9.64% Power Grid Corpn. Of India Ltd. NCD (MD 28/06/2021)	0.62 0.62 0.61 0.55 0.51 0.48 0.42 0.36 0.34 0.33 0.33 0.33 0.33 0.33 0.33 0.32 0.32
9.95% State Bank Of India NCD (MD 16/03/2026) Call 16/03/202 9.15% Export Import Bank Of India NCD (MD 25/02/2021) 8.7110% HDB Financial Services Limited NCD (MD 18/02/2021) 7.5438% Kotak Mahindra Prime Ltd. NCD (MD 08/01/2021) 9.02% Rural Electrification Corpn. Ltd. NCD (MD 19/11/2022) 7.35% BPCL Ltd NCD (MD 10/03/2022) 8.49% NHPC Ltd NCD (MD 10/03/2022) 9.35% Rural Electrification Corpn. Ltd. NCD (MD 15/06/2022) 9.18% Nuclear Power Corporation Of India Limited (A) (MD 23/ 9.25% Power Grid Corporation NCD (MD 26/12/2022) 9.10 L&T Shipbuilding Limited SR I Call 25/10/22 (MD 25/10/2 9.04% Export Import Bank Of India NCD (MD 21/09/2022) 8.85% Power Grid Corpn. Of India Ltd. NCD (MD 19/10/2022) 8.50% NHPC Ltd NCD SR-T STRRP D (MD 14/07/2022) 7.4450% LIC Housing Finance Ltd. NCD (MD 13/01/2023) 7.93% Power Grid Corpn. Of India Ltd. NCD (MD 19/10/2021) 9.30% Power Grid Corpn. Of India Ltd. NCD (MD 19/10/2021) 9.30% Power Grid Corpn. Of India Ltd. NCD (MD 28/06/2021) 9.30% Power Grid Corpn. Of India Ltd. NCD (MD 28/06/2021) 9.30% Power Grid Corpn. 0f India Ltd. NCD (MD 28/06/2021) 9.30% Power Grid Corpn. 0f India Ltd. NCD (MD 28/06/2021) 9.64% Power Grid Corpn NCD (MD 21/05/2021) [C]	0.62 0.62 0.61 0.55 0.51 0.48 0.42 0.36 0.34 0.33 0.33 0.33 0.33 0.33 0.32 0.32 0.32

Figures in percentage (%)

8.85% Bajaj Finance Limited NCD (MD 23/03/2021)	0.31
(Series 159-)	
7.58% PNB Housing Finance Ltd NCD (MD 15/03/2021)	0.30
9.35% Power Grid Corporation NCD (MD 29/08/2021) 6.93% Ultratech Compet Ltd NCD (MD 25/11/2021)	0.28
6.93% Ultratech Cement Ltd NCD (MD 25/11/2021) 9.27% IRFC NCD (MD 10/05/2021)	0.28
9.18% Power Finance Corporation Ltd NCD	
(MD 15/04/2021)	0.28
9.90 HDFC Ltd. NCD (MD 10/06/2021)	0.21
8.60% ONGC Petro Additions Limited NCD	0.19
(MD 11/03/2022)	0.15
7.17% Reliance Industries Ltd NCD Ppd Series-D	0.19
(MD 08/11/2022)	
7.10% Power Finance Corporation Ltd NCD (MD 08/08/2022)	0.19
6.70% IRFC NCD (MD 24/11/2021)	0.19
9.15% Export Import Bank Of India NCD (MD 08/03/2021)	0.18
8.80% Rec Ltd. 29/11/2020	0.17
8.40% Power Grid Corporation NCD (MD 27/05/2023) [E]	0.16
9.50 HDFC Ltd. NCD (MD 04/07/2022)	0.16
10.10% Power Grid Corporation Ltd NCD (MD 12/06/2021)	0.14
9.75% Rural Electrification Corpn. Ltd. NCD	0.14
(MD 11/11/2021)	
7.33% LIC Housing Finance Ltd NCD (MD 12/02/2025)	0.13
9.45% LIC Housing Finance Ltd NCD (MD 30/01/2022) 9.70% Power Finance Corpn. Ltd. NCD (MD 09/06/2021)	0.13
7.63% PNB Housing Finance Ltd NCD (MD 05/06/2021)	0.12
9.29% LIC Housing Finance Ltd NCD (MD 05/07/2024)	0.10
9.37% Power Finance Corporation Ltd NCD	
(MD 19/08/2024)	0.10
7.74% IRFC NCD (MD 22/12/2020)	0.09
9.45% State Bank Of India NCD (MD 16/03/2026) Call	0.09
16/03/202	
9.25% LIC Housing Finance Ltd NCD (MD 12/11/2022)	0.09
10.10% Power Grid Corporation NCD (12/06/2022) 9.00% Export Import Bank Of India NCD (MD 07/02/2022)	0.07
8.49% NTPC Ltd Bonus NCD Part Redemption	0.00
MD (25/03/2025) (FV)	0.05
8.49% L & T Infra Debt Fund Ltd NCD (MD 28/01/2025)	0.05
	0.07
8.88% Export Import Bank Of India NCD (MD 18/10/2022)	0.04
8.88% Export Import Bank Of India NCD (MD 18/10/2022) 8.60% India Infradebt Ltd NCD (MD 08/01/2021) Series I	0.04
8.60% India Infradebt Ltd NCD (MD 08/01/2021) Series I 9.48% Rec Ltd. NCD (MD 10/08/2021)	
8.60% India Infradebt Ltd NCD (MD 08/01/2021) Series I	0.04
8.60% India Infradebt Ltd NCD (MD 08/01/2021) Series I 9.48% Rec Ltd. NCD (MD 10/08/2021)	0.04 0.03
8.60% India Infradebt Ltd NCD (MD 08/01/2021) Series I 9.48% Rec Ltd. NCD (MD 10/08/2021) 6.77% HDFC Ltd NCD (MD 28/06/2021)	0.04 0.03 0.03
8.60% India Infradebt Ltd NCD (MD 08/01/2021) Series I 9.48% Rec Ltd. NCD (MD 10/08/2021) 6.77% HDFC Ltd NCD (MD 28/06/2021) MMI, Deposits, CBL0 & Others TREP - 02 Nov 2020 NABARD CD (MD 27/07/2021)	0.04 0.03 0.03 6.39 3.09 0.41
8.60% India Infradebt Ltd NCD (MD 08/01/2021) Series I 9.48% Rec Ltd. NCD (MD 10/08/2021) 6.77% HDFC Ltd NCD (MD 28/06/2021) MMI, Deposits, CBL0 & Others TREP - 02 Nov 2020	0.04 0.03 0.03 6.39 3.09
8.60% India Infradebt Ltd NCD (MD 08/01/2021) Series I 9.48% Rec Ltd. NCD (MD 10/08/2021) 6.77% HDFC Ltd NCD (MD 28/06/2021) MMI, Deposits, CBLO & Others TREP - 02 Nov 2020 NABARD CD (MD 27/07/2021)	0.04 0.03 0.03 6.39 3.09 0.41
8.60% India Infradebt Ltd NCD (MD 08/01/2021) Series I 9.48% Rec Ltd. NCD (MD 10/08/2021) 6.77% HDFC Ltd NCD (MD 28/06/2021) MMI, Deposits, CBL0 & Others TREP - 02 Nov 2020 NABARD CD (MD 27/07/2021) Cash & Cash Equivalent Pension Nourish Fund	0.04 0.03 0.03 6.39 3.09 0.41 2.89
8.60% India Infradebt Ltd NCD (MD 08/01/2021) Series I 9.48% Rec Ltd. NCD (MD 10/08/2021) 6.77% HDFC Ltd NCD (MD 28/06/2021) MMI, Deposits, CBLO & Others TREP - 02 Nov 2020 NABARD CD (MD 27/07/2021) Cash & Cash Equivalent Pension Nourish Fund Government Securities	0.04 0.03 0.03 6.39 0.41 2.89 33.16
8.60% India Infradebt Ltd NCD (MD 08/01/2021) Series I 9.48% Rec Ltd. NCD (MD 10/08/2021) 6.77% HDFC Ltd NCD (MD 28/06/2021) MMI, Deposits, CBLO & Others TREP - 02 Nov 2020 NABARD CD (MD 27/07/2021) Cash & Cash Equivalent Pension Nourish Fund Government Securities 6.19% GOI 2034 (MD 16/09/2034)	0.04 0.03 0.03 6.39 3.09 0.41 2.89
8.60% India Infradebt Ltd NCD (MD 08/01/2021) Series I 9.48% Rec Ltd. NCD (MD 10/08/2021) 6.77% HDFC Ltd NCD (MD 28/06/2021) MMI, Deposits, CBLO & Others TREP - 02 Nov 2020 NABARD CD (MD 27/07/2021) Cash & Cash Equivalent Pension Nourish Fund Government Securities	0.04 0.03 0.03 6.39 0.41 2.89 33.16 11.80
8.60% India Infradebt Ltd NCD (MD 08/01/2021) Series I 9.48% Rec Ltd. NCD (MD 10/08/2021) 6.77% HDFC Ltd NCD (MD 28/06/2021) MMI, Deposits, CBLO & Others TREP - 02 Nov 2020 NABARD CD (MD 27/07/2021) Cash & Cash Equivalent Pension Nourish Fund Government Securities 6.19% GOI 2034 (MD 16/09/2034) 8.28% GOI 2027 (MD 21/09/2027) 7.50% GOI 2034 (10.08.2034) 8.30% GOI 2040 (MD 02/07/2040)	0.04 0.03 0.03 6.39 0.41 2.89 33.16 11.80 8.09
8.60% India Infradebt Ltd NCD (MD 08/01/2021) Series I 9.48% Rec Ltd. NCD (MD 10/08/2021) 6.77% HDFC Ltd NCD (MD 28/06/2021) MMI, Deposits, CBLO & Others TREP - 02 Nov 2020 NABARD CD (MD 27/07/2021) Cash & Cash Equivalent Pension Nourish Fund Government Securities 6.19% GOI 2034 (MD 16/09/2034) 8.28% GOI 2037 (MD 21/09/2027) 7.50% GOI 2034 (10.08.2034) 8.30% GOI 2040 (MD 02/07/2040) 7.59% GOI 2026 (MD 11/01/2026)	0.04 0.03 0.03 6.39 0.41 2.89 33.16 11.80 8.09 6.55 2.80 2.54
8.60% India Infradebt Ltd NCD (MD 08/01/2021) Series I 9.48% Rec Ltd. NCD (MD 10/08/2021) 6.77% HDFC Ltd NCD (MD 28/06/2021) MMI, Deposits, CBLO & Others TREP - 02 Nov 2020 NABARD CD (MD 27/07/2021) Cash & Cash Equivalent Pension Nourish Fund Government Securities 6.19% GOI 2034 (MD 16/09/2034) 8.28% GOI 2027 (MD 21/09/2027) 7.50% GOI 2034 (10.08.2034) 8.30% GOI 2040 (MD 02/07/2040)	0.04 0.03 0.03 6.39 0.41 2.89 33.16 11.80 8.09 6.55 2.80
8.60% India Infradebt Ltd NCD (MD 08/01/2021) Series I 9.48% Rec Ltd. NCD (MD 10/08/2021) 6.77% HDFC Ltd NCD (MD 28/06/2021) MMI, Deposits, CBLO & Others TREP - 02 Nov 2020 NABARD CD (MD 27/07/2021) Cash & Cash Equivalent Pension Nourish Fund Government Securities 6.19% GOI 2034 (MD 16/09/2034) 8.28% GOI 2027 (MD 21/09/2027) 7.50% GOI 2034 (10.08.2034) 8.30% GOI 2040 (MD 02/07/2040) 7.59% GOI 2026 (MD 11/01/2026) 8.24% GOI 2033 (MD 10/11/2033) Corporate Debt	0.04 0.03 0.03 6.39 0.41 2.89 33.16 11.80 8.09 6.55 2.80 2.54
8.60% India Infradebt Ltd NCD (MD 08/01/2021) Series I 9.48% Rec Ltd. NCD (MD 10/08/2021) 6.77% HDFC Ltd NCD (MD 28/06/2021) MMI, Deposits, CBLO & Others TREP - 02 Nov 2020 NABARD CD (MD 27/07/2021) Cash & Cash Equivalent Pension Nourish Fund Government Securities 6.19% GOI 2034 (MD 16/09/2034) 8.28% GOI 2037 (MD 16/09/2034) 8.28% GOI 2034 (MD 16/09/2027) 7.50% GOI 2034 (10.08.2034) 8.30% GOI 2034 (10.08.2034) 8.30% GOI 2026 (MD 11/01/2026) 8.24% GOI 2033 (MD 10/11/2033) Corporate Debt 8.40% Nuclear Power Corp Of India Ltd (D)	0.04 0.03 0.03 6.39 0.41 2.89 33.16 11.80 8.09 6.55 2.80 2.54 1.38
8.60% India Infradebt Ltd NCD (MD 08/01/2021) Series I 9.48% Rec Ltd. NCD (MD 10/08/2021) 6.77% HDFC Ltd NCD (MD 28/06/2021) MMI, Deposits, CBL0 & Others TREP - 02 Nov 2020 NABARD CD (MD 27/07/2021) Cash & Cash Equivalent Pension Nourish Fund Government Securities 6.19% GOI 2034 (MD 16/09/2034) 8.28% GOI 2027 (MD 21/09/2027) 7.50% GOI 2034 (10.08.2034) 8.30% GOI 2040 (MD 02/07/2040) 7.59% GOI 2034 (MD 10/10/2026) 8.24% GOI 2033 (MD 10/11/2033) Corporate Debt 8.40% Nuclear Power Corp Olinia Ltd (D) (MD 28/11/2028) SE	0.04 0.03 0.03 6.39 0.41 2.89 33.16 11.80 8.09 6.55 2.80 2.54 1.38 39.82 9.47
8.60% India Infradebt Ltd NCD (MD 08/01/2021) Series I 9.48% Rec Ltd. NCD (MD 10/08/2021) 6.77% HDFC Ltd NCD (MD 28/06/2021) MMI, Deposits, CBL0 & Others TREP - 02 Nov 2020 NABARD CD (MD 27/07/2021) Cash & Cash Equivalent Pension Nourish Fund Government Securities 6.19% GOI 2034 (MD 16/09/2034) 8.28% GOI 2037 (MD 21/09/2027) 7.50% GOI 2034 (10.08.2034) 8.30% GOI 2026 (MD 11/01/2026) 8.24% GOI 2033 (MD 10/11/2033) Corporate Debt 8.40% Nuclear Power Corp Of India Ltd (D)	0.04 0.03 0.03 6.39 0.41 2.89 33.16 11.80 8.09 6.55 2.80 2.54 1.38 39.82 9.47 8.14
8.60% India Infradebt Ltd NCD (MD 08/01/2021) Series I 9.48% Rec Ltd. NCD (MD 10/08/2021) 6.77% HDFC Ltd NCD (MD 28/06/2021) MMI, Deposits, CBL0 & Others TREP - 02 Nov 2020 NABARD CD (MD 27/07/2021) Cash & Cash Equivalent Pension Nourish Fund Government Securities 6.19% GOI 2034 (MD 16/09/2034) 8.28% GOI 2027 (MD 21/09/2027) 7.50% GOI 2034 (10.08.2034) 8.30% GOI 2034 (MD 10/10/2026) 8.24% GOI 2033 (MD 10/11/2033) Corporate Debt 8.40% Nuclear Power Corp Of India Ltd (D) (MD 28/11/2028) SE 8.55% HDFC Ltd NCD (MD 27/03/2029) 8.00% Reliance Jio Infocomm Limited NCD (MD 16/04/2023)	0.04 0.03 0.03 6.39 0.41 2.89 33.16 11.80 8.09 6.55 2.80 2.54 1.38 39.82 9.47 8.14 6.33
8.60% India Infradebt Ltd NCD (MD 08/01/2021) Series I 9.48% Rec Ltd. NCD (MD 10/08/2021) 6.77% HDFC Ltd NCD (MD 28/06/2021) MMI, Deposits, CBL0 & Others TREP - 02 Nov 2020 NABARD CD (MD 27/07/2021) Cash & Cash Equivalent Pension Nourish Fund Government Securities 6.19% G01 2034 (MD 16/09/2034) 8.28% G01 2027 (MD 21/09/2027) 7.50% G01 2034 (10.08.2034) 8.30% G01 2040 (MD 02/07/2040) 7.59% G01 2026 (MD 11/01/2026) 8.24% G01 2023 (MD 10/1/2033) Corporate Debt 8.40% Nuclear Power Corp Of India Ltd (D) (MD 28/11/2028) SE 8.55% HDFC Ltd NCD (MD 27/03/2029) 8.00% Reliance Jio Infocomm Limited NCD (MD 16/04/2023) 8.70% LIC Housing Finance NCD (MD 23/03/2029)	0.04 0.03 0.03 6.39 0.41 2.89 33.16 11.80 8.09 6.55 2.80 2.54 1.38 39.82 9.47 8.14 6.33 4.11
8.60% India Infradebt Ltd NCD (MD 08/01/2021) Series I 9.48% Rec Ltd. NCD (MD 10/08/2021) 6.77% HDFC Ltd NCD (MD 28/06/2021) MMI, Deposits, CBL0 & Others TREP - 02 Nov 2020 NABARD CD (MD 27/07/2021) Cash & Cash Equivalent Pension Nourish Fund Government Securities 6.19% G01 2034 (MD 16/09/2034) 8.28% G01 2027 (MD 21/09/2027) 7.50% G01 2034 (10.08.2034) 8.30% G01 2040 (MD 02/07/2040) 7.59% G01 2026 (MD 11/01/2026) 8.24% G01 2033 (MD 10/11/2033) Corporate Debt 8.40% Nuclear Power Corp Of India Ltd (D) (MD 28/11/2028) SE 8.55% HDFC Ltd NCD (MD 27/03/2029) 8.00% Reliance Jio Infocomm Limited NCD (MD 16/04/2023) 8.70% LIC Housing Finance NCD (MD 23/03/2029) 10.70% IRFC NCD (MD 11/09/2023)	0.04 0.03 0.03 6.39 0.41 2.89 33.16 11.80 8.09 6.55 2.80 2.54 1.38 39.82 9.47 8.14 6.33 4.11 4.10
8.60% India Infradebt Ltd NCD (MD 08/01/2021) Series I 9.48% Rec Ltd. NCD (MD 10/08/2021) 6.77% HDFC Ltd NCD (MD 28/06/2021) MMI, Deposits, CBL0 & Others TREP - 02 Nov 2020 NABARD CD (MD 27/07/2021) Cash & Cash Equivalent Pension Nourish Fund Government Securities 6.19% G01 2034 (MD 16/09/2034) 8.28% G01 2027 (MD 21/09/2027) 7.50% G01 2034 (10.08.2034) 8.30% G01 2040 (MD 02/07/2040) 7.59% G01 2026 (MD 11/01/2026) 8.24% G01 2023 (MD 10/1/2033) Corporate Debt 8.40% Nuclear Power Corp Of India Ltd (D) (MD 28/11/2028) SE 8.55% HDFC Ltd NCD (MD 27/03/2029) 8.00% Reliance Jio Infocomm Limited NCD (MD 16/04/2023) 8.70% LIC Housing Finance NCD (MD 23/03/2029)	0.04 0.03 0.03 6.39 0.41 2.89 33.16 11.80 8.09 6.55 2.80 2.54 1.38 39.82 9.47 8.14 6.33 4.11
8.60% India Infradebt Ltd NCD (MD 08/01/2021) Series I 9.48% Rec Ltd. NCD (MD 10/08/2021) 6.77% HDFC Ltd NCD (MD 28/06/2021) MMI, Deposits, CBLO & Others TREP - 02 Nov 2020 NABARD CD (MD 27/07/2021) Cash & Cash Equivalent Pension Nourish Fund Government Securities 6.19% GOI 2034 (MD 16/09/2034) 8.28% GOI 2027 (MD 21/09/2027) 7.50% GOI 2034 (10.08.2034) 8.30% GOI 2034 (10.08.2034) 8.30% GOI 2026 (MD 11/01/2026) 8.24% GOI 2023 (MD 10/11/2033) Corporate Debt 8.40% Nuclear Power Corp Of India Ltd (D) (MD 28/11/2028) SE 8.55% HDFC Ltd NCD (MD 27/03/2029) 8.00% Reliance Jio Infocomm Limited NCD (MD 16/04/2023) 8.70% LIC Housing Finance NCD (MD 23/03/2029) 10.70% (RFC NCD (MD 11/09/2023) 7.68% Power Finance Corporation Ltd	0.04 0.03 0.03 6.39 0.41 2.89 33.16 11.80 8.09 6.55 2.80 2.54 1.38 39.82 9.47 8.14 6.33 4.11 4.10

(25/03/2025) (FV)	0.01
Equity	9.17
Reliance Industries Limited	1.08
Infosys Limited	0.70
HDFC Bank Limited	0.69
Housing Development Finance Corporation	0.49
ICICI Bank Limited	0.48
Tata Consultancy Services Limited	0.41

7.44% Power Finance Corpn. Ltd. NCD (MD 11/06/2027) 8.49% NTPC Ltd Bonus NCD Part Redemption MD

2.52 0.01

41

Hindustan Unilever Limited	0.37
Kotak Mahindra Bank Limited	0.31
ITC Limited	0.25
Bharti Airtel Limited	0.23
Maruti Suzuki India Limited	0.22
Tata Power Company Limited	0.22
State Bank Of India	0.20
Axis Bank Limited	0.19
Alkem Laboratories Ltd	0.19
Larsen & Toubro Limited,	0.18
Mahindra And Mahindra Limited	0.18
HCL Technologies Limited	0.18
EPL Limited	0.18
Shree Cement Limited	0.15
The Phoenix Mills Limited.	0.15
Varun Beverages Limited	0.13
Bharat Electronics Limited	0.13
AKZO Nobel India Limited	0.13
Eicher Motors Limited	0.12
L&T Technology Services Limited	0.12
Westlife Development Limited	0.12
Dixon Technologies (India) Ltd	0.11
Hindustan Aeronautics Ltd	0.10
Godrej Consumer Products Limited	0.10
JK Cement Ltd	0.10
LIC Housing Finance Limited	0.10
Bharat Forge Limited FV 2	0.10
Sun Pharmaceuticals Industries Limited	0.09
Indraprastha Gas Limited	0.09
Asian Paints Limited	0.08
Petronet LNG Limited	0.07
City Union Bank	0.07
Muthoot Finance Limited	0.07
Dr Reddy Laboratories	0.06
GE Power India Limited	0.06
Crompton Greaves Consumer Electricals Limited	0.06
Cadila Healthcare Limited	0.05
SRF Limited	0.05
	48.00

MMI, Deposits, CBLO & Others	17.86
TREP - 02 Nov 2020	16.34
Cash & Cash Equivalent	1.51
Pension Growth Fund	

Government Securities 44.46 6.19% GOI 2034 (MD 16/09/2034) 13.63 7.59% GOI 2029 (MD 20/03/2029) 10.42 6.17% GOI (MD 15/07/2021) 8.57 8.24% GOI 2033 (MD 10/11/2033) 7.36 8.28% GOI 2027 (MD 21/09/2027) 1.28 8.17% GOI 2044 (MD 01/12/2044) 1.24 8.83% GOI 2023 (MD 25/11/2023) 1.08 6.01% GOI 2028 (MD 25/03/2028) 0.87 29.58 Corporate Debt 7.52% NHPC Ltd NCD SR-V2 STRRP A (MD 06/06/2023) 6.26 9.24% LIC Housing Finance Ltd NCD (MD 30/09/2024) 4.74 7.20% Power Finance Corpn. Ltd. NCD (MD 10/08/2035) 4.44 8.30% Rural Electrification Corpn. Ltd. NCD 2.79 (MD 10/04/2025) 7.89% Can Fin Homes Ltd. NCD MD (18/05/2022) Series 6 2.63 9.37% Power Finance Corporation Ltd NCD 2.37 (MD 19/08/2024) 9.60% Hindalco Industries Ltd. NCD (MD 02/08/2022) 2.26 8.51% NABARD NCD (MD 19/12/2033) Series LTIF 3C 1.48 8.70% Power Finance Corporation Ltd. NCD 1.42 (MD 14/05/2025) 9.70% L & T Infra Debt Fund Ltd NCD (MD 10/06/2024) 1.20 Option 18.52 Equity Reliance Industries Limited 2.16 HDFC Bank Limited 1.39 Infosys Limited 1.38 N 99 Housing Development Finance Corporation ICICI Bank Limited 0.97 Tata Consultancy Services Limited 0.82 Hindustan Unilever Limited 0.72

0.63

0.49

0.45

Kotak Mahindra Bank Limited

ITC Limited

Bharti Airtel Limited

Manual Consult to the Linear of	0.//
Maruti Suzuki India Limited Mahindra And Mahindra Limited	0.44
	0.43
Tata Power Company Limited	0.43
State Bank Of India	0.40
Axis Bank Limited	0.39
Alkem Laboratories Ltd	0.38
Larsen & Toubro Limited,	0.37
EPL Limited	0.35
HCL Technologies Limited	0.35
The Phoenix Mills Limited.	0.30
Dixon Technologies (India) Ltd	0.27
Shree Cement Limited	0.27
Varun Beverages Limited	0.26
Eicher Motors Limited	0.26
Bharat Electronics Limited	0.26
AKZO Nobel India Limited	0.24
L&T Technology Services Limited	0.24
Westlife Development Limited	0.23
Hindustan Aeronautics Ltd	0.20
JK Cement Ltd	0.20
LIC Housing Finance Limited	0.20
Godrej Consumer Products Limited	0.20
Bharat Forge Limited FV 2	0.20
Sun Pharmaceuticals Industries Limited	0.19
Mahindra N Mahindra Financial Services Limited	0.19
Indraprastha Gas Limited	0.17
Asian Paints Limited	0.17
Muthoot Finance Limited	0.16
Petronet LNG Limited	0.15
City Union Bank	0.15
SRF Limited	0.15
Crompton Greaves Consumer Electricals Limited	0.11
GE Power India Limited	0.11
Cadila Healthcare Limited	0.11
Tata Steel Ltd Partly Paid Shares	0.001
MMI, Deposits, CBLO & Others	7.44
TREP - 02 Nov 2020	5.89
Cash & Cash Equivalent	1.55
	1.55

Pension Enrich Fund

Government Securities	35.96
8.28% GOI 2027 (MD 21/09/2027)	11.22
6.19% GOI 2034 (MD 16/09/2034)	5.50
7.59% GOI 2026 (MD 11/01/2026)	5.19
8.30% GOI 2042 (MD 31/12/2042)	4.68
6.17% GOI (MD 15/07/2021)	3.21
9.95% Food Corporation Of India NCD (MD 07/03/2022)	2.53
8.60% GOI 2028 (MD 02/06/2028)	1.83
9.15% GOI 2024 (MD 14/11/2024)	1.80
Corporate Debt	26.87
9.25% Power Grid Corporation Ltd NCD (MD 09/03/2027)	9.18
8.12% Export Import Bank Of India NCD	4.26
(MD 25/04/2031) SR-T02	
8.51% NABARD NCD (MD 19/12/2033) Series LTIF 3C	1.84
9.37% Power Finance Corporation Ltd NCD (MD 19/08/2024)	1.78
8.05% NTPC Ltd NCD (MD 05/05/2026)-Series 60	1.72
10.70% IRFC NCD (MD 11/09/2023)	1.37
9.02% Rural Electrification Corpn. Ltd. NCD	
(MD 19/11/2022)	1.03
8.55% HDFC Ltd NCD (MD 27/03/2029)	0.90
8.49% L&T Infra Debt Fund Ltd NCD (MD 28/01/2025)	0.87
8.25% Indian Railway Fin Corp NCD (MD 28/02/2024)	0.87
8.02% BPCL Ltd NCD (MD 11/03/2024)	0.86
8.72% Kotak Mahindra Bank Ltd NCD (MD 14/01/2022)	0.83
9.15% Export Import Bank Of India NCD (MD 05/09/2022)	0.68
9.70% L&T Infra Debt Fund Ltd NCD (MD 10/06/2024)	0.68
Option	
Equity	32.69
Reliance Industries Limited	3.79
HDFC Bank Limited	2.44
Infosys Limited	2.40
Housing Development Finance Corporation	1.73
ICICI Bank Limited	1.69
Tata Consultancy Services Limited	1.45
Hindustan Unilever Limited	1.26
Kotak Mahindra Bank Limited	1.09
ITC Limited	0.84
Bharti Airtel Limited	0.80

Tata Davies Company Linsited	0.77
Tata Power Company Limited Maruti Suzuki India Limited	0.77
State Bank Of India	0.75
Axis Bank Limited	0.69
Alkem Laboratories Ltd	0.66
Larsen & Toubro Limited,	0.65
HCL Technologies Limited	0.62
EPL Limited	0.62
Mahindra And Mahindra Limited	0.58
The Phoenix Mills Limited.	0.52
Dixon Technologies (India) Ltd	0.51
Varun Beverages Limited	0.46
Bharat Electronics Limited	0.45
Eicher Motors Limited	0.43
Majesco Limited	0.42
AKZO Nobel India Limited	0.42
Westlife Development Limited	0.41
Shree Cement Limited	0.39
L&T Technology Services Limited	0.38
Hindustan Aeronautics Ltd	0.36
JK Cement Ltd	0.35
LIC Housing Finance Limited	0.35
Godrej Consumer Products Limited	0.34
Bharat Forge Limited FV 2	0.34
Sun Pharmaceuticals Industries Limited	0.32
Asian Paints Limited	0.30
Indraprastha Gas Limited	0.29
Muthoot Finance Limited	0.27
Dr Reddy Laboratories	0.27
SRF Limited	0.27
Petronet LNG Limited	0.26
City Union Bank	0.26
HG Infra Engineering Ltd	0.25
Crompton Greaves Consumer Electricals Limited	0.20
GE Power India Limited	0.20
Cadila Healthcare Limited	0.19
MMI, Deposits, CBLO & Others	4.48
TREP - 02 Nov 2020	2.64
Cash & Cash Equivalent	1.84

For any service related queries, please contact us:

<u>ि</u> 1800 270 7000

care.lifeinsurance@adityabirlacapital.com

adityabirlasunlifeinsurance.com

Aditya Birla Sun Life Insurance Company Limited

(Formerly known as Birla Sun Life Insurance Company Limited) Write to us at: Customer Service, Aditya Birla Sun Life Insurance Company Limited, G Corp Tech Park, 6th Floor, Kasar Wadavali, Ghodbunder Road, Thane - 400601. Registered office: Aditya Birla Sun Life Insurance Company Limited, One Indiabulls Centre, Tower 1, 16th Floor, Jupiter Mill Compound, 841, Senapati Bapat Marg, Elphinstone Road, Mumbai - 400 013 Tel. No. +91 22 6723 9100 | CIN: U99999MH2000PLC128110 | Reg. No. 109



adityabirlacapital.com

All Rights Reserved. No part of this publication may be reproduced or transmitted in any form or by any means, electronic or mechanical, including photocopy, recording or any information storage and retrieval system, without permission in writing from Aditya Birla Sun Life Insurance Company Limited.