# Individual Fund Factsheet October 2019

# Life Insurance

Aditya Birla Sun Life Insurance Company Limited



Aditya Birla Sun Life Insurance Company Limited | adityabirlasunlifeinsurance.com

# LIFE INSURANCE

Aditya Birla Sun Life Insurance Company Limited



PROTECTING INVESTING FINANCING ADVISING

Index	Page No.
Market Outlook	1
Fund Management Details	3
Investment Performance	4
Liquid Plus	6
Assure Fund	7
Income Advantage Fund	8
Income Advantage Guaranteed Fund	9
Protector Fund	10
Builder Fund	11
Balancer Fund	12
Enhancer Fund	13
Creator Fund	14
Magnifier Fund	15
Maximiser Fund	16
Maximiser Guaranteed Fund	17
Super 20 Fund	18
Multiplier Fund	19
Pure Equity Fund	20
Value & Momentum Fund	21
Capped Nifty Index Fund	22
Asset Allocation Fund	23
MNC Fund	24
Platinum Plus III Fund	25
Platinum Plus IV Fund	26
Platinum Premier Fund	27
Platinum Advantage Fund	28
Foresight Single Pay Fund	29
Foresight 5 Pay Fund	30
Titanium I Fund	31
Titanium II Fund	32
Titanium III Fund	33
Pension Nourish Fund	34
Pension Growth Fund	35
Pension Enrich Fund	36
Annexure	37

#### **Economy Review**

The key events in the month were -

#### **Domestic Factors**

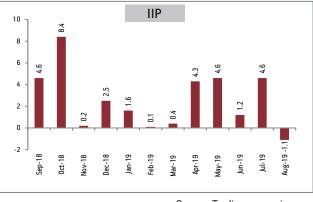
- a) **Trade Deficit-** India's trade deficit narrowed to \$10.86 bn in September'19 as imports declined 13.9% yoy to \$36.89bn whereas exports contracted by only 6.6% yoy to \$26.03bn.
- b) MSP Hike- The agriculture ministry has proposed a 5-7% increase in Minimum Support Price (MSP) of Rabi crop.
- c) Manufacturing PMI- Manufacturing PMI moderated to 50.6 in October'19 Vs 51.4 in September'19.
- d) State Elections- The BJP-Shiv Sena alliance won a simple majority in Maharashtra, winning 161 out of 288 seats, but still a government is yet to be formed. Meanwhile, the Haryana elections resulted in a 'hung' assembly with no party able to gain a simple majority. The BJP sealed a deal with Jannayak Janta Party (JJP) to form the government in Haryana.

#### **Global Factors**

- a) US GDP- US GDP grew at 1.9% in Q3CY19, 10bps lower than the previous quarter.
- b) China GDP- China's Q3CY19 GDP growth moderated to 6%, slowest in 27 years.
- c) Tariff War- Tariff war tensions easing as US-China are likely to sign an interim trade agreement next month.
- d) **FED-** The Fed cut interest rates for a third time by 25bps, bringing the target range to 1.5-1.75%. the Fed has indicated that would be no further rates cuts unless the economic outlook worsens.
- e) **ECB-** The ECB kept the policy interest rates unchanged and expects them to remain at their present level till inflation edges up to its target of 2%.
- f) IMF- The IMF has cut its global GDP growth to 3.0% from 3.2%, largely due to increasing fallout from global trade friction.

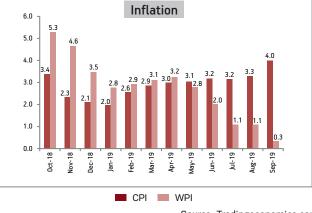
#### Domestic macro economic data.

On the economy front, IIP growth slumped to -1.1% in August'19 Vs 4.3% in July'19. This was due to negative growth in manufacturing and electricity, but mining reported tepid growth.



Source: Tradingeconomics.com

Inflation-CPI rose to 3.99% in September'19 against 3.28% in August'19 (revised upward). WPI moderated to 0.33% in September'19 Vs 1.08% in August'19.



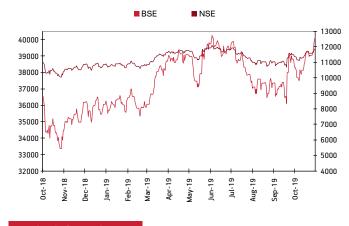
Source: Tradingeconomics.com

#### **Outlook for Equities**

Equity markets gained of 3.5% in the month of October'19. BJP came as the largest party single party in the recent Maharashtra elections and also emerged as the single largest party in Haryana. RBI cut repo rate by 25 bps to 5.15%. The government announced a 5% hike in Dearness Allowance for central government employees and pensioners. On the global front, the UK and the European Union struck a long-awaited Brexit deal, which further needs to be passed by British Parliament. Recently there have been hopes of US-China tariff war resolution with an interim trade agreement and at the same time the US Federal Reserve cut interest rate by 25 bps which has resulted in a 'risk-on' sentiment boosting FII inflows in to Emerging Markets including India.

FIIs bought around \$1.8 bn of equities in October'19 taking the CYTD net inflow to \$9.9 bn. DIIs continued to remain net investors and bought around \$656 mn of equities in October'19 taking the CYTD net inflow to \$7.2 bn.

Post earnings upgrade Nifty is currently trading at 17.6x FY21e earnings slightly above its 10-year average. We expect 18% CAGR in earnings for FY20 and FY21 driven by earnings growth traction in Corporate banks, Capital Goods, Cement, etc while Retail, BFSI, FMCG and IT would provide stability to earnings. We expect recovery in H2FY19 with festive season kicking in and demand should improve. Good monsoon and increase in MSP should lead to improvement in rural spends. Investors in equity funds can continue to invest for long-term as corporate earnings are expected to revive from the current levels.



INDEX	INDEX 31-Oct-19		% Change		
Nifty	11877.45	11474.45	3.51%		
Sensex	40129.05	38667.33	3.78%		
BSE 100	11999.14	11580.94	3.61%		
Dow Jones	27046.23	26916.83	0.48%		
Nikkei	22927.04	21755.84	5.38%		
Hang Seng	Hang Seng 26906.72		3.12%		
Nasdaq	asdaq 8292.36		3.66%		

#### **Outlook for Debt**

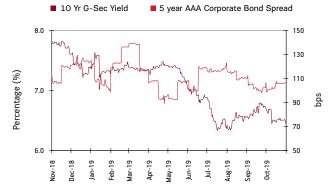
October MPC rate cut took the cumulative rate cuts in 2019 to 135 bps, downward revision in GDP growth forecast however was unsurprising. MPC minutes expressed some concern on fiscal deficit but balanced it with concerns on growth. H2 borrowing calendar was in line with budgeted gross borrowings, but no issuance in February and March kept fear of additional borrowing announcement alive.

Banking system liquidity has been in surplus mode reaching over Rs 2.50tn on few days. Aggressive Government spending and RBI forex operations of buying dollar in spot market also added to banking system liquidity. Although currency in circulation has increased during festive season, liquidity remains in surplus mode. CPI inflation for September inched up to 4% mark led by higher food prices. Credit growth has moderated in recent months to below 10%.

Globally yields have been in a narrow range as central banks have not delivered any surprises. October FOMC rate cut and indication of pause in near future was along expected lines. Gold prices continue to hover near \$1500/oz and Brent crude near \$60/bbl.

CPI inflation, GDP growth data will be domestic factors to watch for; US China trade talks and US yield movement will be global factors to watch for future cues.

Yield on the 10-year Government bond eased to 6.45% in October. It was flat vs issuance on October 4th, 2019. In the near term, we expect yields to be in the range of 6.35% to 6.65%. Corporate bond spread over G-sec is at 95 bps with likelihood of being in a range of 80 to 100 bps.



Key Indices	31-Oct-19	30-Sep-19	% Change		
10 Year G-Sec	6.45%	6.70%	-3.88%		
5 Year G-Sec	6.22%	6.37%	-2.41%		
90 Day T Bill	5.02%	5.24%	-4.38%		
364 Day T-Bill	5.25%	5.50%	-4.76%		
Call Rates	5.10%	5.24%	-2.75%		

# Fund Management Details

Debt Funds	SFIN No	Fund Manager
Liquid Plus	ULIF02807/10/11BSLLIQPLUS109	Ms. Richa Sharma
Assure Fund	ULIF01008/07/05BSLIASSURE109	Ms. Richa Sharma
Income Advantage Fund	ULIF01507/08/08BSLIINCADV109	Ms. Richa Sharma
Income Advantage Guaranteed Fund	ULIF03127/08/13BSLIINADGT109	Ms. Richa Sharma

Balanced Funds	SFIN No	Fund Manager			
		Equity	Debt		
Protector Fund	ULIF00313/03/01BSLPROTECT109	Mr. Sandeep Jain	Ms. Richa Sharma		
Builder Fund	ULIF00113/03/01BSLBUILDER109	Mr. Sandeep Jain	Ms. Richa Sharma		
Balancer Fund	ULIF00931/05/05BSLBALANCE109	Mr. Sandeep Jain	Ms. Richa Sharma		
Enhancer Fund	ULIF00213/03/01BSLENHANCE109	Mr. Deven Sangoi	Ms. Richa Sharma		
Creator Fund	ULIF00704/02/04BSLCREATOR109	Mr. Trilok Agarwal	Ms. Richa Sharma		

Equity Funds	SFIN No	Fund Manager				
		Equity	Debt			
Magnifier Fund	ULIF00826/06/04BSLIIMAGNI109	Mr. Deven Sangoi	Ms. Richa Sharma			
Maximiser Fund	ULIF01101/06/07BSLIINMAXI109	Mr. Sameer Mistry	-			
Maximiser Guaranteed Fund	ULIF03027/08/13BSLIMAXGT109	Mr. Sameer Mistry	-			
Super 20 Fund	ULIF01723/06/09BSLSUPER20109	Mr. Sameer Mistry	-			
Multiplier Fund	ULIF01217/10/07BSLINMULTI109	Mr. Bhaumik Bhatia	-			
Pure Equity Fund	ULIF02707/10/11BSLIPUREEQ109	Mr. Trilok Agarwal	-			
Value & Momentum Fund	ULIF02907/10/11BSLIVALUEM109	Mr. Sandeep Jain	-			
Capped Nifty Index Fund	ULIF03530/10/14BSLICNFIDX109	Mr. Deven Sangoi	-			
MNC Fund	ULIF03722/06/18ABSLIMUMNC109	Mr. Trilok Agarwal	Ms. Richa Sharma			

	Asset allocation Fund	SFIN No	Fund Manager			
		Equity	Debt			
	Asset Allocation Fund	ULIF03430/10/14BSLIASTALC109	Mr. Trilok Agarwal	Ms. Richa Sharma		

Pension Funds	SFIN No	Fund Manager				
		Equity	Debt			
Pension Nourish Fund	ULIF00604/03/03BSLNOURISH109	Mr. Sandeep Jain	Ms. Richa Sharma			
Pension Growth Fund	ULIF00504/03/03BSLIGROWTH109	Mr. Deven Sangoi	Ms. Richa Sharma			
Pension Enrich Fund	ULIF00404/03/03BSLIENRICH109	Mr. Trilok Agarwal	Ms. Richa Sharma			

Guaranteed NAV Funds	SFIN No	Fund Manager			
		Equity Debt			
Platinum Plus III Fund	ULIF01628/04/09BSLIIPLAT3109	Mr. Deven Sangoi	Ms. Richa Sharma		
Platinum Plus IV Fund	ULIF01816/09/09BSLIIPLAT4109	Mr. Deven Sangoi	Ms. Richa Sharma		
Platinum Premier Fund	ULIF02203/02/10BSLPLATPR1109	Mr. Deven Sangoi Ms. Richa Shar			
Platinum Advantage Fund	ULIF02408/09/10BSLPLATADV109	Mr. Deven Sangoi	Ms. Richa Sharma		
Foresight Single Pay Fund	ULIF02610/02/11BSLFSITSP1109	Mr. Deven Sangoi	Ms. Richa Sharma		
Foresight 5 Pay Fund	ULIF02510/02/11BSLFSIT5P1109	Mr. Deven Sangoi	Ms. Richa Sharma		
Titanium I Fund	ULIF01911/12/09BSLITITAN1109	Mr. Deven Sangoi	Ms. Richa Sharma		
Titanium II Fund	ULIF02011/12/09BSLITITAN2109	Mr. Deven Sangoi	Ms. Richa Sharma		
Titanium III Fund	ULIF02111/12/09BSLITITAN3109	3109 Mr. Deven Sangoi Ms. Richa Sharr			
		···· d. Maria and			

Fund Manager	No. of Funds Managed							
	Debt Fund	Balanced Fund	Equity Fund	Asset allocation fund	Guaranteed NAV Fund	Pension Fund		
Mr. Deven Sangoi	-	1	2	-	9	1		
Mr. Sameer Mistry	-	-	3	-	-	-		
Mr. Trilok Agarwal	-	1	2	1	-	1		
Mr. Sandeep Jain	-	3	1	-	-	1		
Mr. Bhaumik Bhatia	-	-	1	-	-	-		
Ms. Richa Sharma	4	5	2	1	9	3		

# Performance at a glance as on 31st October 2019

#### Individual Funds

#### Figures in percentage (%)

Returns	Period	Liquid Plus	ВМ	Assure	ВМ	Income Advantage	ВМ	Income Advantage Guarantee	ВМ	Protector	вм
	1 month	0.60	0.42	1.23	1.10	0.97	0.93	1.18	0.90	1.28	1.24
Absolute	3 months	1.69	1.25	2.62	2.42	1.46	1.34	1.39	1.26	1.84	1.89
	6 months	3.39	2.82	5.63	5.24	8.01	6.19	7.48	6.00	6.36	5.99
	1 Year	7.16	6.05	10.56	9.84	14.15	11.02	13.51	10.63	13.25	11.62
	2 Years	6.87	6.09	7.94	6.63	8.44	6.25	7.77	5.88	7.17	6.15
CACD	3 Years	6.75	5.90	7.61	6.45	7.35	6.13	7.07	5.76	7.36	6.52
CAGR	4 Years	6.93	6.03	7.81	6.88	8.35	6.99	7.85	6.61	8.32	7.34
	5 Years	7.11	6.26	7.93	7.13	8.84	7.43	8.25	7.06	8.53	7.50
	Since Inception	7.45	6.87	8.84	7.04	9.92	7.48	8.87	7.63	8.55	7.50

Returns	Period	Builder	ВМ	Balancer	ВМ	Enhancer	ВМ	Creator	ВМ	Magnifier	ВМ
	1 month	1.58	1.48	1.37	1.58	1.55	1.71	2.12	2.20	2.82	3.01
Absolute	3 months	2.58	2.43	1.90	2.62	2.55	2.89	4.34	3.96	6.13	5.80
	6 months	6.18	5.36	5.78	4.89	4.63	4.58	4.73	3.29	2.30	0.72
	1 Year	13.68	11.57	13.89	11.23	12.07	11.20	13.52	11.03	11.84	10.14
	2 Years	7.33	6.02	7.57	5.65	5.75	5.57	6.62	5.22	5.04	4.30
	3 Years	7.94	6.87	8.20	6.74	7.36	6.91	8.91	7.53	9.91	8.31
CAGR	4 Years	9.09	7.56	9.19	7.35	8.25	7.45	9.66	7.79	10.07	8.03
	5 Years	9.22	7.46	9.05	7.13	7.94	7.09	8.93	6.91	8.34	6.04
	Since Inception	10.17	8.30	9.96	7.94	10.83	9.09	11.85	9.16	12.55	11.68

Returns	Period	Maximiser	ВМ	Maximiser Guarantee		ВМ	Multiplier		Pure Equity	Value Momentum	BM	Capped Nifty Index	Asset Allocation	мис
	1 month	3.35	3.17	3.36	3.23	3.32	3.31	4.37	3.09	5.09	3.17	3.54	1.23	4.67
Absolute	3 months	7.08	6.07	6.23	6.83	6.10	7.36	4.83	10.22	7.60	6.07	7.35	1.71	12.48
	6 months	2.15	0.59	1.51	3.81	2.11	-3.04	-4.18	2.39	-1.82	0.59	0.97	6.50	7.18
	1 Year	13.95	10.38	10.91	16.00	13.88	4.65	-2.61	10.77	1.50	10.38	11.96	13.35	-
	2 Years	5.18	4.18	4.73	9.07	8.08	-3.53	-7.20	2.07	-8.97	4.18	5.95	8.29	-
0400	3 Years	10.51	8.44	9.15	11.81	10.63	6.44	0.99	8.71	1.12	8.44	10.02	10.07	-
CAGR	4 Years	10.09	8.14	9.45	10.61	8.81	10.98	4.82	9.89	6.42	8.14	9.33	10.92	-
	5 Years	8.08	5.90	7.52	8.31	6.02	11.50	5.83	9.75	5.00	5.90	-	-	-
	Since Inception	9.50	7.34	11.34	11.62	8.87	10.80	5.74	15.17	10.13	9.24	9.76	11.35	11.40

Fund Name	Weightage	Index	Weightage	Index	Weightage	Index	SFIN
Liquid Plus	-	-	-	-	100%	Crisil Liquid Fund Index	ULIF02807/10/11BSLLIQPLUS109
Assure	-	-	100%	Crisil Short Term Bond Fund Index	-	-	ULIF01008/07/05BSLIASSURE109
Income Advantage	-	-	80%	Crisil Composite Bond Fund Index	20%	Crisil Liquid Fund Index	ULIF01507/08/08BSLIINCADV109
Income Advantage Guaranteed	-	-	80%	Crisil Composite Bond Fund Index	20%	Crisil Liquid Fund Index	ULIF03127/08/13BSLIINADGT109
Protector	10%	BSE 100	80%	Crisil Composite Bond Fund Index	10%	Crisil Liquid Fund Index	ULIF00313/03/01BSLPROTECT109
Builder	20%	BSE 100	70%	Crisil Composite Bond Fund Index	10%	Crisil Liquid Fund Index	ULIF00113/03/01BSLBUILDER109
Balancer	25%	BSE 100	65%	Crisil Composite Bond Fund Index	10%	Crisil Liquid Fund Index	ULIF00931/05/05BSLBALANCE109
Enhancer	30%	BSE 100	60%	Crisil Composite Bond Fund Index	10%	Crisil Liquid Fund Index	ULIF00213/03/01BSLENHANCE109
Creator	50%	BSE 100	40%	Crisil Composite Bond Fund Index	10%	Crisil Liquid Fund Index	ULIF00704/02/04BSLCREATOR109
Magnifier	85%	BSE 100	-	-	15%	Crisil Liquid Fund Index	ULIF00826/06/04BSLIIMAGNI109
Maximiser	90%	BSE 100	-	-	10%	Crisil Liquid Fund Index	ULIF01101/06/07BSLIINMAXI109
Maximiser Guaranteed	-	-	-	-	-	-	ULIF03027/08/13BSLIMAXGT109
Super 20	90%	BSE Sensex	-	-	10%	Crisil Liquid Fund Index	ULIF01723/06/09BSLSUPER20109
Multiplier	90%	Nifty Midcap 100	-	-	10%	Crisil Liquid Fund Index	ULIF01217/10/07BSLINMULTI109
Pure Equity	-	-	-	-	-	-	ULIF02707/10/11BSLIPUREEQ109
Value & Momentum	90%	BSE 100	-	-	10%	Crisil Liquid Fund Index	ULIF02907/10/11BSLIVALUEM109
Asset Allocation	-	-	-	-	-	-	ULIF03430/10/14BSLIASTALC109
MNC	-	-	-	-	-	-	ULIF03722/06/18ABSLIMUMNC109
Capped Nifty Index	-	-	-	-	-	-	ULIF03530/10/14BSLICNFIDX109
Viceleimer:							

#### **Disclaimer:**

This document is issued by ABSLI. While all reasonable care has been taken in preparing this document, no responsibility or liability is accepted for errors of fact or for any opinion expressed herein. This document is for information purposes only. It does not constitute any offer, recommendation or solicitation to any person to enter into any transaction or adopt any investment strategy, nor does it constitute any prediction of likely future movements in NAVs. Past performance is not necessarily indicative of future performance. We have reviewed the report, and in so far as it includes current or historical information, it is believed to be reliable though its accuracy or completeness cannot be guaranteed. Neither Aditya Birla Sun Life Insurance Company Limited, nor any person connected with it, accepts any liability arising from the use of this document. You are advised to make your own independent judgment with respect to any matter contained herein. The investment risk in investment portfolio is borne by the policyholder. The name of the funds do not in any way indicate their quality, future prospects or returns. The premium paid in unit linked life insurance policies are subject to investment risk associated with capital markets and the unit price of the units may go up or down based on the performance of investment ind factors influencing the capital market and the policyholder is responsible for his/her decisions Insurance is the subject matter of solicitation. **BEWARE OF SPURIOUS PHONE CALLS AND FICTITIOUS/FRAUDULENT OFFERS**: IRDA clarifies to public that IRDA or its officials do not involve inactivities like sale of any kind of insurance or financial products nor invest premiums. IRDA does not announce any bonus. Public receiving such phone calls are requested to lodge a police complaint along with details of phone call, number.

# Performance at a glance as on 31st October 2019

#### **Guaranteed NAV Funds**

Figures in percentage (%)

Returns	Period	Platinum Plus III	Platinum Plus IV	Platinum Premier	Platinum Advantage	Foresight - Single Pay
	1 month	0.29	0.38	0.47	0.76	1.21
Absolute	3 months	1.02	1.25	0.92	1.67	2.54
	6 months	2.25	2.75	1.81	2.46	3.99
	1 Year	5.43	6.81	6.17	8.22	10.17
	2 Years	3.75	4.35	3.98	4.86	5.85
04.05	3 Years	6.07	6.45	6.14	6.93	7.90
CAGR	4 Years	6.21	6.51	6.06	6.73	7.70
	5 Years	5.50	5.65	5.21	5.52	5.97
	Since Inception	8.49	7.68	7.84	7.20	8.59

Returns	Period	Foresight - 5 Pay	Titanium I	Titanium II	Titanium III
_	1 month	1.21	0.35	0.42	0.69
Absolute	3 months	2.74	1.12	1.21	1.66
	6 months	3.71	2.32	2.68	2.18
	1 Year	10.07	7.45	8.23	8.97
	2 Years	5.50	4.52	4.52	5.13
CAGR -	3 Years	7.21	6.95	6.98	7.68
CAGR	4 Years	7.30	6.94	7.00	7.75
	5 Years	6.34	6.21	6.15	6.69
	Since Inception	7.41	8.18	8.11	7.31

#### **Pension Funds**

#### Figures in percentage (%)

Returns	Period	Pension - Nourish	вм	Pension - Growth	вм	Pension - Enrich	вм
	1 month	1.39	1.24	1.47	1.48	1.74	1.83
Absolute	3 months	2.01	1.89	2.40	2.43	3.10	3.15
	6 months	6.69	5.99	6.22	5.36	5.34	4.26
	1 Year	13.23	11.62	13.31	11.57	12.94	11.16
	2 Years	7.52	6.15	7.94	6.02	6.32	5.49
04.05	3 Years	7.60	6.52	8.51	6.87	8.06	7.07
CAGR	4 Years	8.43	7.34	9.39	7.56	9.51	7.54
	5 Years	8.70	7.50	9.31	7.46	9.32	7.06
	Since Inception	8.44	7.46	10.16	8.44	11.30	9.64

E un d'Aleman							
Fund Name	Weightage	Index	Weightage	Index	Weightage	Index	SFIN
Platinum Plus III	-	-	-	-	-	-	ULIF01628/04/09BSLIIPLAT3109
Platinum Plus IV	-	-	-	-	-	-	ULIF01816/09/09BSLIIPLAT4109
Platinum Premier	-	-	-	-	-	-	ULIF02203/02/10BSLPLATPR1109
Platinum Advantage	-	-	-	-	-	-	ULIF02408/09/10BSLPLATADV109
Foresight - Single Pay	-	-	-	-	-	-	ULIF02610/02/11BSLFSITSP1109
Foresight - 5 Pay	-	-	-	-	-	-	ULIF02510/02/11BSLFSIT5P1109
Titanium I	-	-	-	-	-	-	ULIF01911/12/09BSLITITAN1109
Titanium II	-	-	-	-	-	-	ULIF02011/12/09BSLITITAN2109
Titanium III	-	-	-	-	-	-	ULIF02111/12/09BSLITITAN3109
Pension Nourish	10%	BSE 100	80%	Crisil Composite Bond Fund Index	10%	Crisil Liquid Fund Index	ULIF00604/03/03BSLNOURISH109
Pension Growth	20%	BSE 100	70%	Crisil Composite Bond Fund Index	10%	Crisil Liquid Fund Index	ULIF00504/03/03BSLIGROWTH109
Pension Enrich	35%	BSE 100	55%	Crisil Composite Bond Fund Index	10%	Crisil Liquid Fund Index	ULIF00404/03/03BSLIENRICH109

#### Disclaimer:

This document is issued by ABSLI. While all reasonable care has been taken in preparing this document, no responsibility or liability is accepted for errors of fact or for any opinion expressed herein. This document is for information purposes only. It does not constitute any offer, recommendation or solicitation to any person to enter into any transaction or adopt any investment strategy, nor does it constitute any prediction of tikely future movements in NAVs. Past performance is not necessarily indicative of future performance. We have reviewed the report, and in so far as it includes current or historical information, it is believed to be reliable though its accuracy or completeness cannot be guaranteed. Neither Aditya Birla Sun Life Insurance Company Limited, nor any person connected with it, accepts any liability arising from the use of this document. You are advised to make your own independent judgment with respect to any matter contained herein. The investment risk in investment portfolio is borne by the policyholder. The name of the funds do not in any yave indicate their quality, future prospects or returns. The premium paid in unit linked life insurance optices are subject to investment risk associated with capital markets and the units may go up or down based on the performance of investment fund and factors influencing the capital market and the policyholder is responsible for his/her decisions Insurance is the subject matter of solicitation. **BEWARE OF SPURIOUS PHONE CALLS AND FICTITIOUS/FRAUDULENT OFFERS**: IRDA clarifies to public that IRDA or its officials do not involve inactivities like sale of any kind of insurance or financial are equested to lodge a police complaint along with details of phone call, number.

### Liquid Plus SFIN No.ULIF02807/10/11BSLLIQPLUS109

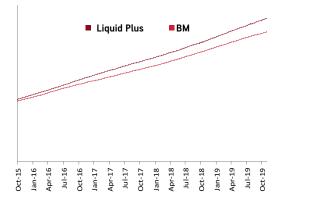
#### About The Fund

**OBJECTIVE:** To provide superior risk-adjusted returns with low volatility at a high level of safety and liquidity through investments in high quality short term fixed income instruments – upto one year maturity.


**STRATEGY:** Fund will invest in high quality short-term fixed income instruments – upto one year maturity. The endeavour will be to optimize returns while providing liquidity and safety with very low risk profile.

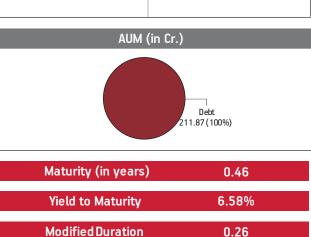
#### NAV as on 31st October 2019: ₹17.3290

#### Asset held as on 31st October 2019: ₹ 211.87 Cr



SECURITIES	Holding
GOVERNMENT SECURITIES	2.38%
8.39% State Developement -Rajasthan Uday 2020 (MD 15/03/2020)	2.38%
CORPORATE DEBT	58.28%
8.50% Nuclear Power Corpn NCD (MD 16/11/2019)	8.03%
6.77% Larsen & Toubro Ltd NCD (MD 20/08/2020)	7.09%
11.73% HDFC Ltd NCD (MD 16/09/2020)	4.92%
8.50% NHPC Ltd NCD SR-T STRRP B (MD 14/07/2020)	4.78%
8.70% Power Finance Corpn Ltd NCD (MD 15/01/2020)	4.74%
8.8044% HDB Financial Services Ltd	
NCD (MD 10/08/2020)	2.88%
8.50% IRFC NCD (MD 22/06/2020)	2.53%
8.80% REC Ltd NCD (MD 25/10/2020)	2.41%
8.36% REC. Ltd. NCD (MD 22/09/2020)	2.40%
8.36% Power Finance Corpn. Ltd. NCD (MD 26/02/2020)	2.37%
Other Corporate Debt	16.12%
MMI, Deposits, CBL0 & Others	39.35%





**Maturity Profile** 

100.00%

Less than 2 years

#### Fund Update:

The average maturity of the fund has slightly decreased to 0.46 years from 0.49 years on a MOM basis.

Liquid plus fund continues to be predominantly invested in highest rated fixed income instruments.

\_\_\_\_\_

Refer annexure for complete portfolio details.

Date of Inception: 09-Mar-12

BENCHMARK: Crisil Liquid Fund Index

Date of Inception: 12-Sep-05

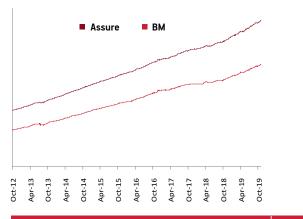
BENCHMARK: Crisil Short Term Bond Fund Index

OBJECTIVE: To provide capital conservation at a high level of safety and liquidity through judicious investments in high quality short-term debt.

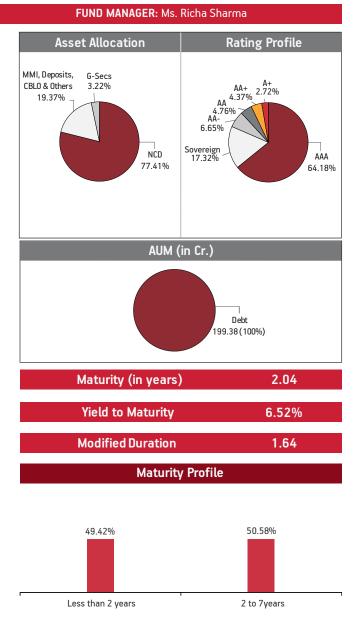
STRATEGY: To generate better return with low level of risk through investment into fixed interest securities having short-term maturity profile.

#### NAV as on 31st October 2019: ₹ 33.1305

#### Asset held as on 31st October 2019: ₹ 199.38 Cr



SECURITIES	Holding
GOVERNMENT SECURITIES	3.22%
8.20% Oil MKT Co GOI Bond 2024 (MD 15/09/2024)	1.61%
9.23% State Developement -Gujrat 2022 (MD 30/03/2022)	0.99%
9.14% State Developement -Andhra Pradesh 2022	
(MD 25/04/2022)	0.63%
CORPORATE DEBT	77.41%
8.50% NABARD NCD SR 19F (MD 31/01/2023)	7.93%
8.25% Indian Railway Fin Corp NCD (MD 28/02/2024)	5.26%
8.02% BPCL Ltd NCD (MD 11/03/2024)	4.44%
7.90% Nirma Ltd NCD SR III (MD 28/02/2020)	3.92%
HDB Financial Services Ltd SRS 124 ZCB MD 29/10/2021	2.90%
10.90% AU Small Finance Bank Ltd NCD (MD 30/05/2025)	2.85%
9.10% Fullerton India Credit Co.Ltd.NCD	
(15/12/2021)S-680pt-II	2.63%
8.60% ONGC Petro Additions Ltd NCD (MD 11/03/2022)	2.62%
8.20% Power Finance Corporation Ltd NCD	
(MD 27/05/2022)	2.60%
8.30% GAIL (India) Ltd. NCD 2015-SRS-1(A)	
(MD 23/02/20)	2.60%
Other Corporate Debt	39.67%
MMI, Deposits, CBLO & Others	19.37%



#### Fund Update:

The average maturity of the fund has slightly decreased to 2.04 years from 2.15 years on a MOM basis.

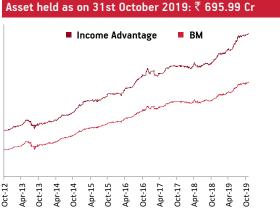
Assure fund continues to be predominantly invested in highest rated fixed income instruments.

OBJECTIVE: To provide capital preservation and regular income, at a high level of safety over a medium term horizon by investing in high quality debt instruments.

STRATEGY: To actively manage the fund by building a portfolio of fixed income instruments with medium term duration. The fund will invest in government securities, high rated corporate bonds, high quality money market instruments and other fixed income securities. The quality of the assets purchased would aim to minimize the credit risk and liquidity risk of the portfolio. The fund will maintain reasonable level of liquidity.

#### NAV as on 31st October 2019: ₹ 28.8388

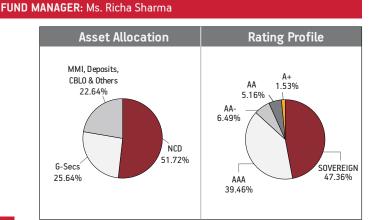
BENCHMARK: Crisil Composite Bond Fund Index & Crisil Liquid Fund Index




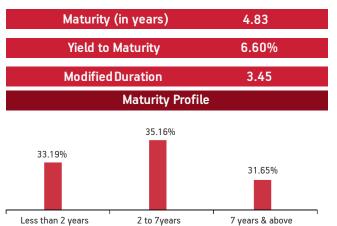
1	Apr-13	Oct-13 -	Apr-14 -	Oct-14 -	Apr-15 -	Oct-15 -	Apr-16 -	Oct-16 -	Apr-17 -	Oct-17 -	Apr-18 -	Oct-18 -	Apr-19 -	Oct-19 -

SECURITIES	Holding
GOVERNMENT SECURITIES	25.64%
7.32% GOI 2024 (MD 28/01/2024)	8.82%
7.27% GOI (MD 08/04/2026)	5.99%
7.88% GOI 2030 (MD 19/03/2030)	3.83%
8.15% State Developement Loan-Tamilnadu 2028	
(MD 09/05/2028)	3.80%
8.19% Karnataka SDL (23/01/2029)	1.74%
8.18% State Developement Loan-Tamilnadu 2028 (MD 19/12/2028) 8.28% GOI 2027 (MD 21/09/2027) 7.63% GOI 2059 (MD 17/06/2059)	1.08% 0.23% 0.14%
9.05% Reliance Industries Ltd NCD (MD 17/10/2028)	<b>51.72%</b> 6.65%

MMI, Deposits, CBLO & Others	22.64%
Other Corporate Debt	16.61%
9.25% Reliance Jio Infocomm Limited NCD (MD 16/06/2024)	1.88%
8.05% NTPC Ltd NCD (MD 05/05/2026)-Series 60	2.20%
10.90% AU Small Finance Bank Limited NCD (MD 30/05/2025)	2.45%
HDFC Ltd. ZCB (MD 10/05/2021) Series P-010	2.93%
Lic Housing Finance Ltd. ZCB Opt-1 (MD 25/03/2021)	3.17%
8.30% NTPC Ltd NCD (MD 15/01/2029) Series 67	3.75%
8.45% IRFC NCD (MD 04/12/2028)	3.79%
9.05 HDFC Ltd. NCD Series U-001 (MD 16/10/2028)	3.92%
2% Tata Steel Ltd NCD (MD 23/04/2022)	4.35%







#### Fund Update:

Exposure to G-secs has slightly decreased to 25.64% from 25.69% and MMI has slightly decreased to 22.64% from 22.81% on a MOM basis. Income Advantage fund continues to be predominantly invested in highest rated fixed income instruments.

Refer annexure for complete portfolio details.

Date of Inception: 22-Aug-08

#### Income Advantage Guaranteed Fund SFIN No.ULIF03127/08/13BSLIINADGT109

#### **About The Fund**

#### OBJECTIVE: To provide capital preservation and regular income, at a high level of safety over a medium term horizon by investing in high quality debt instruments.

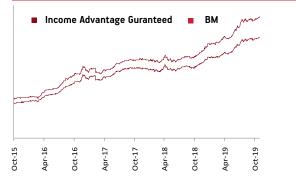
STRATEGY: To actively manage the fund by building a portfolio of fixed income instruments with medium term duration. The fund will invest in government securities, high rated corporate bonds, high quality money market instruments and other fixed income securities. The quality of the assets purchased would aim to minimize the credit risk and liquidity risk of the portfolio. The fund will maintain reasonable level of liquidity.

G-Secs

36.99%

#### NAV as on 31st October 2019: ₹ 16.4167

### Asset held as on 31st October 2019: ₹ 160.04 Cr

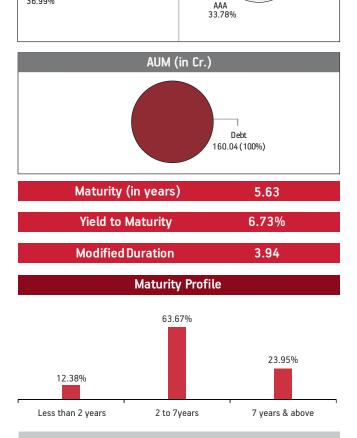


SECURITIES	Holding
GOVERNMENT SECURITIES	36.99%
7.32% GOI 2024 (MD 28/01/2024)	14.85%
7.27% GOI (MD 08/04/2026)	6.51%
7.59% GOI 2029 (MD 20/03/2029)	6.22%
7.59% GOI 2026 (MD 11/01/2026)	3.27%
8.13% GOI 2045 (MD 22/06/2045)	2.09%
8.60% GOI 2028 (MD 02/06/2028)	1.39%
8.18% State Developement Loan-Tamilnadu 2028	
(MD 19/12/2028)	1.33%
8.30% GOI 2040 (MD 02/07/2040)	0.70%
182 Days Tbill (MD 21/11/2019)	0.62%
CORPORATE DEBT	52.02%
7.50% Tata Motors Ltd NCD (MD 22/06/2022)	6.25%
2% Tata Steel Ltd NCD (MD 23/04/2022)	6.11%
8.51% NABARD NCD (MD 19/12/2033) SRS LTIF 3C	4.03%
10.90% AU Small Finance Bank Ltd NCD (MD 30/05/2025)	3.55%
8.29% MTNL NCD (MD 28/11/2024) SRS IV-D 2014	3.28%
8.12% Export Import Bank Of India NCD	
(MD 25/04/2031) SR-T02	3.25%
7.89% Can Fin Homes Ltd. NCD MD (18/05/2022) SRS 6	3.20%
9.475% Aditya Birla Finance Ltd NCD G-8	2.98%
(MD 18/03/2022) 8.14% Nuclear Power Corpn Of India Ltd	2.98%
(MD 25/03/2026) SR-X	2.59%
8.72% Kotak Mahindra Bank Ltd NCD (MD 14/01/2022)	1.95%
Other Corporate Debt	14.83%
· · · · · · · · · · · · · · · · · · ·	

## BENCHMARK: Crisil Composite Bond Fund Index & Crisil Liquid Fund Index

Date of Inception: 01-Jan-14

#### FUND MANAGER: Ms. Richa Sharma **Asset Allocation Rating Profile** MMI, Deposits, AA+ CBLO & Others 3.28% AA 10.98% 6.27% ΔΔ-10.06% NCD Sovereign 52.02% 46.60%



#### Fund Update:


Exposure to G-secs has decreased to 36.99% from 37.52% and MMI has slightly increased to 10.98% from 10.04% on a MOM basis.

Income Advantage Guaranteed fund continues to be predominantly invested in highest rated fixed income instruments.

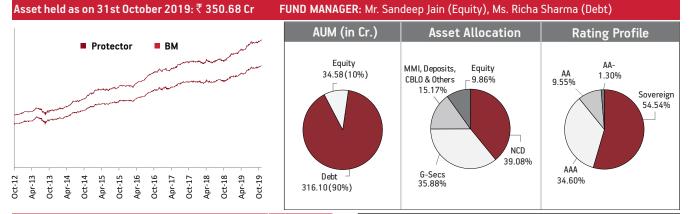
#### Date of Inception: 22-Mar-01

**OBJECTIVE:** To generate consistent returns through active management of a fixed income portfolio and focus on creating a long-term equity portfolio, which will enhance the yield of the composite portfolio with minimum risk appetite.

**STRATEGY:** To invest in fixed income securities with marginal exposure to equity up to 10% at low level of risk. This investment fund is suitable for those who want to preserve their capital and earn steady return on investment through higher exposure to debt securities.

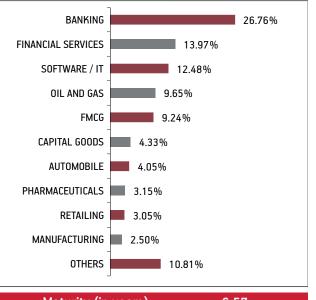


# BENCHMARK: BSE 100, Crisil Composite Bond Fund Index & Crisil Liquid Fund Index



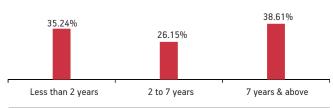
SECURITIES	Holding
GOVERNMENT SECURITIES	35.88%
7.88% GOI 2030 (MD 19/03/2030)	10.65%
7.59% GOI 2029 (MD 20/03/2029)	5.98%
7.50% GOI 2034 (10/08/2034) 9.23% GOI 2043 (MD 23/12/2043)	3.42% 3.36%
7.40% GOI 2035 (MD 09/09/2035)	2.35%
8.30% GOI 2042 (MD 31/12/2042)	1.61%
8.60% GOI 2028 (MD 02/06/2028)	1.58%
7.63% GOI 2059 (MD 17/06/2059)	1.21%
8.32% GOI (MD 02/08/2032) 9.95% Food Corporation Of India NCD (MD 07/03/2022)	1.10% 1.07%
Other Government Securities	3.55%
CORPORATE DEBT	39.08%
2% Tata Steel Ltd NCD (MD 23/04/2022)	4.57%
9.55% Hindalco Industries Ltd. NCD (MD 25/04/2022)	3.00%
9.57% IRFC NCD (MD 31/05/2021)	2.98%
Housing Developement Finance Corp ZCB	
SR-Q 013(MD09/03/2020)	2.81%
8.51% India Infradebt Ltd NCD (MD 10/05/2021) SR I	2.06%
9.25% Power Grid Corporation Ltd NCD (MD 09/03/2027)	1.55%
8.85% Axis Bank NCD (MD 05/12/2024)	1.54%
8.88% Export Import Bank Of India NCD (MD 18/10/2022)	1.51%
9.61% Power Finance Corporation Ltd (MD 29/06/2021)	1.49%
8.45% HDFC Ltd. NCD MD (18/05/2026) (SRS P - 012)	1.49%
Other Corporate Debt	16.08%
EQUITY HDFC Bank Limited	<b>9.86%</b>
Reliance Industries Limited	0.87%
ICICI Bank Limited	0.56%
Housing Development Finance Corporation	0.56%
Infosys Limited	0.51%
Tata Consultancy Services Limited	0.49%
ITC Limited	0.33%
Bajaj Finserv Limited	0.31%
Bandhan Bank Ltd	0.31%
Larsen & Toubro Limited	0.30%
Other Equity	4.54%
MMI, Deposits, CBL0 & Others	15.17%





Maturity (in years)6.57Yield to Maturity6.56%Modified Duration4.06

#### **Maturity Profile**



#### Fund Update:

Exposure to G-secs has decreased to 35.88% from 36.02% and MMI has increased to 15.17% from 12.77% on a MOM basis.

Protector fund continues to be predominantly invested in highest rated fixed income instruments.

Oct-12

Date of Inception: 22-Mar-01

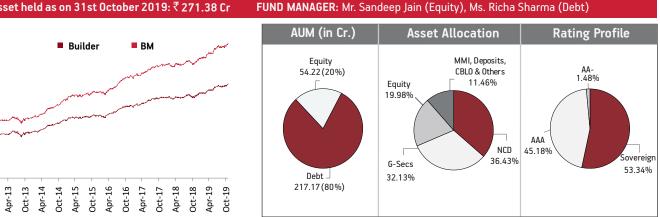
OBJECTIVE: To build your capital and generate better returns at moderate level of risk, over a medium or long-term period through a balance of investment in equity and debt.

STRATEGY: To generate better return with moderate level of risk through active management of fixed income portfolio and focus on creating long term equity portfolio, which will enhance yield of composite portfolio with low level of risk appetite.

#### NAV as on 31st October 2019: ₹60.6755

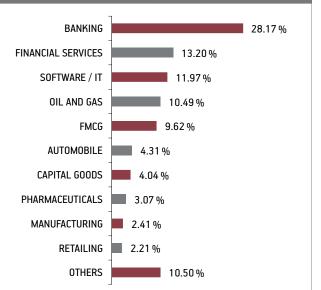
Asset held as on 31st October 2019: ₹ 271.38 Cr

BENCHMARK: BSE 100, Crisil Composite Bond Fund Index & Crisil Liquid Fund Index



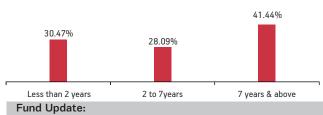
SECURITIES	Holding
GOVERNMENT SECURITIES	32.13%
8.28% GOI 2027 (MD 21/09/2027) 6.97% GOI 2026 (MD 06/09/2026) 7.50% GOI 2034 (10/08/2034) 7.88% GOI 2030 (MD 19/03/2030) 8.24% GOI (MD 15/02/2027) 8.32% GOI (MD 02/08/2032) 8.24% GOI 2033 (MD 10/11/2033) 8.30% GOI 2040 (MD 02/07/2040) 8.08% GOI (MD 02/08/2022) 7.40% GOI 2035 (MD 09/09/2035) Other Government Securities	6.51% 5.26% 4.79% 3.93% 3.19% 3.15% 2.03% 1.45% 0.97% 0.76% 0.11%
CORPORATE DEBT	36.43%
Housing Developement Finance Corp ZCB SR-Q 013 (MD 09/03/2020) 9.25% Power Grid Corporation Ltd NCD (MD 09/03/2027) 9.475% Aditya Birla Finance Ltd NCD G-8 (MD 18/03/2022) 8.85% Axis Bank NCD (MD 05/12/2024) 8.29% MTNL NCD (MD 28/11/2024) Series IV-D 2014 8.50% NHPC Ltd NCD SR-T STRRP D (MD 14/07/2022) 8.12% Export Import Bank Of India NCD (MD 25/04/2031) SR-T02 8.042% Bajaj Finance Ltd NCD (Option I) (MD 10/05/2021) 8.65% India Infradebt Ltd NCD (MD 21/08/2020) 7.40% GRUH Finance Ltd NCD (MD 30/09/20) F-010 Other Corporate Debt	4.54% 3.21% 3.13% 1.99% 1.94% 1.93% 1.91% 1.88% 1.87% 1.86% 1.2.17%
EQUITY	19.98%
HDFC Bank Limited Reliance Industries Limited ICICI Bank Limited Housing Development Finance Corporation Tata Consultancy Services Limited Infosys Limited ITC Limited Kotak Mahindra Bank Limited Bajaj Finserv Limited Bandhan Bank Ltd Other Equity	2.14% 1.94% 1.38% 1.22% 0.98% 0.97% 0.68% 0.63% 0.61% 8.67%
MMI, Deposits, CBL0 & Others	11.46%

**Sectoral Allocation** 



Maturity (in years) 5.99 **Yield to Maturity** 6.59% **Modified Duration** 4.03

#### **Maturity Profile**

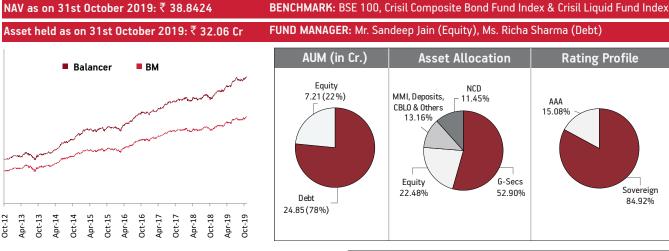


Exposure to NCD has decreased to 36.43% from 37.29% and MMI has increased to 11.46% from 10.74% on a MOM basis.

Builder fund continues to be predominantly invested in highest rated fixed income instruments.

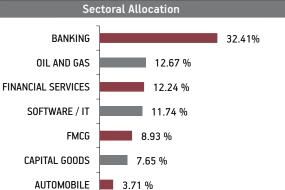
OBJECTIVE: The objective of this investment fund is to achieve value creation of the policyholder at an average risk level over medium to long-term period.

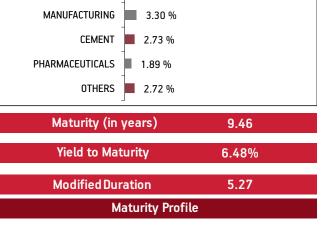
STRATEGY: The strategy is to invest predominantly in debt securities with an additional exposure to equity, maintaining medium term duration profile of the portfolio.

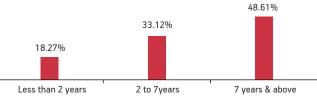


SECURITIES	Holding
GOVERNMENT SECURITIES	52.90%
8.17% GOI 2044 (MD 01/12/2044)	8.56%
8.33% GOI 2026 (MD 09/07/2026)	6.78%
8.97% GOI 2030 (MD 05/12/2030)	6.25%
9.23% GOI 2043 (MD 23/12/2043)	5.80%
8.20% GOI (MD 15/02/2022)	5.57%
8.60% GOI 2028 (MD 02/06/2028)	5.20%
7.95% GOI 2032 (28/08/2032)	3.02%
8.32% GOI (MD 02/08/2032)	2.06%
8.30% GOI 2042 (MD 31/12/2042)	1.76%
8.79% GOI 2021 (MD 08/11/2021)	1.65%
Other Government Securities	6.26%
CORPORATE DEBT	11.45%
9.05% Reliance Industries Ltd NCD (MD 17/10/2028)	3.41%
8.25% Indian Railway Fin Corp NCD (MD 28/02/2024)	3.27%
9.47% Power Grid Corporation Ltd NCD (MD 31/03/2022)	2.48%
9.35% Power Grid Corporation NCD (MD 29/08/2021)	1.63%
9.36% Power Finance Corpn. Ltd. NCD (MD 01/08/2021)	0.65%

EQUITY	22.48%
HDFC Bank Limited	2.63%
Reliance Industries Limited	2.53%
Housing Development Finance Corporation	1.83%
ICICI Bank Limited	1.60%
ITC Limited	1.25%
Kotak Mahindra Bank Limited	1.20%
Tata Consultancy Services Limited	1.10%
Larsen & Toubro Limited	1.09%
Infosys Limited	1.09%
Axis Bank Limited	0.73%
Other Equity	7.44%
MMI, Deposits, CBL0 & Others	13.16%







#### Fund Update:

Exposure to equities has slightly increased to 22.48% from 22.14% and MMI has slightly increased to 13.16% from 13.14% on a MOM basis.

Balancer fund continues to be predominantly invested in highest rated fixed income instruments.

Refer annexure for complete portfolio details.

Date of Inception: 18-Jul-05

Sovereign

84.92%

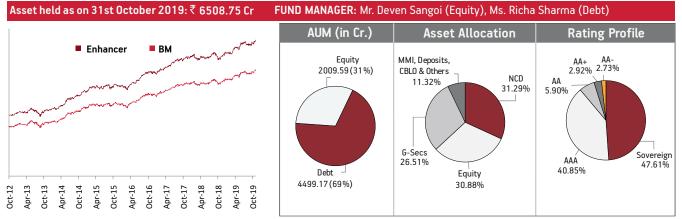
#### Date of Inception: 22-Mar-01

**OBJECTIVE:** To grow capital through enhanced returns over a medium to long-term period through investments in equity and debt instruments, thereby providing a good balance between risk and return. This investment fund is suitable for those who want to earn higher return on investment through balanced exposure to equity and debt securities.

STRATEGY: To earn capital appreciation by maintaining a diversified equity portfolio and seek to earn regular returns on the fixed income portfolio by active management resulting in wealth creation for policy owners.

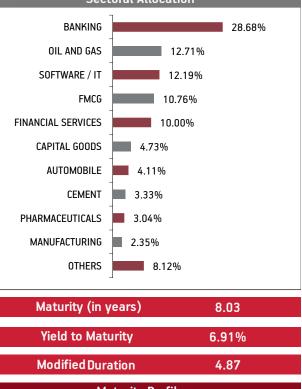
#### NAV as on 31st October 2019: ₹ 67.8125

BENCHMARK: BSE 100, Crisil Composite Bond Fund Index & Crisil Liquid Fund Index

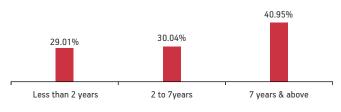


SECURITIES	Holding
GOVERNMENT SECURITIES	26.51%
9.23% GOI 2043 (MD 23/12/2043) 8.60% GOI 2028 (MD 02/06/2028) 7.95% GOI 2032 (28/08/2032) 8.24% GOI (MD 15/02/2027) 8.13% GOI 2045 (MD 22/06/2045) 7.88% GOI 2030 (MD 19/03/2030) 6.97% GOI 2026 (MD 06/09/2026)	2.82% 2.50% 2.37% 1.68% 1.67% 1.39% 1.30%
8.97% GOI 2030 (MD 05/12/2030) 8.28% GOI (MD 15/02/2032) 7.06% GOI 2046 (MD 10/10/2046) Other Government Securities	1.13% 1.00% 0.82% 9.82%
CORPORATE DEBT	31.29%
2% Tata Steel Ltd NCD (MD 23/04/2022) 8.90% SBI 10 Year Basel 3 Compliant Tier 2 SR 1(02/11/28 9.55% Hindalco Industries Ltd. NCD (MD 25/04/2022) 9.05% SBI Perpetual NCD (Call- 27/01/2020)	1.40% 0.82% 0.78%
Step Up Rate 9.55 7.23% Power Finance Corpn. Ltd. NCD (MD 05/01/2027) (SR:155)	0.73% 0.60%
9.475% Aditya Birla Finance Ltd NCD G-8 (MD 18/03/2022) 7.50% Apollo Tyres Limited Maturity 20th Oct 2023 9.10% SBI Perpetual NCD Call/Step-Up 25/11/2019 9.39% Power Finance Corporation Ltd NCD	0.53% 0.47% 0.46%
(MD 27/08/2029) Aditya Birla Fashion & Retail Ltd ZCB (MD 14/08/2021) Other Corporate Debt	0.44% 0.44% 24.62%
EQUITY	30.88%
Reliance Industries Limited HDFC Bank Limited Housing Development Finance Corporation ICICI Bank Limited Infosys Limited ITC Limited Larsen & Toubro Limited Tata Consultancy Services Limited Axis Bank Limited Hindustan Unilever Limited Other Equity MMI, Deposits, CBLO & Others	3.21% 3.13% 1.95% 1.89% 1.68% 1.66% 1.34% 1.25% 1.07% 1.03% 12.65% <b>11.32%</b>
www.beposits, coeo a others	11.32%

Sectoral Allocation



#### **Maturity Profile**



#### **Fund Update:**

Exposure to equities has slightly decreased to 30.88% from 31.00% and MMI has increased to 11.32% from 9.66% on a MOM basis.

Enhancer fund continues to be predominantly invested in highest rated fixed income instruments.

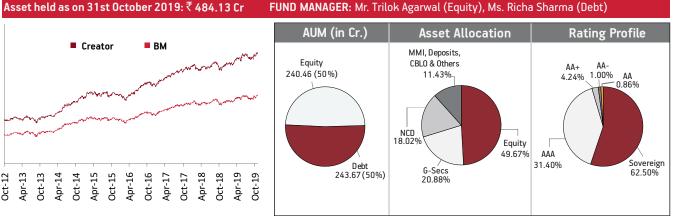
#### Date of Inception: 23-Feb-04

OBJECTIVE: To achieve optimum balance between growth and stability to provide long-term capital appreciation with balanced level of risk by investing in fixed income securities and high quality equity security. This fund option is for those who are willing to take average to high level of risk to earn attractive returns over a long period of time.

STRATEGY: To invest into fixed income securities & maintaining diversified equity portfolio along with active fund management of the policyholder's wealth in long run.

#### NAV as on 31st October 2019: ₹ 58.0132

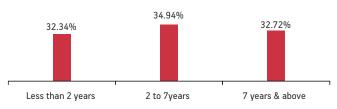
## BENCHMARK: BSE 100, Crisil Composite Bond Fund Index & Crisil Liquid Fund Index



SECURITIES	Holding
GOVERNMENT SECURITIES	20.88%
9.23% GOI 2043 (MD 23/12/2043) 7.50% GOI 2034 (10/08/2034)	2.75% 2.47%
7.69% GOI 2034 (HD 17/06/2034)	2.31%
8.33% GOI 2026 (MD 09/07/2026)	2.24%
6.97% GOI 2026 (MD 06/09/2026) 7.95% GOI 2032 (28/08/2032)	2.11% 1.89%
8.60% GOI 2028 (MD 02/06/2028)	1.15%
8.24% GOI 2033 (MD 10/11/2033)	1.14%
7.88% GOI 2030 (MD 19/03/2030)	1.10%
7.40% GOI 2035 (MD 09/09/2035) Other Government Securities	0.96% 2.78%
CORPORATE DEBT	18.02%
8.29% MTNL NCD (MD 28/11/2024) Series IV-D 2014	2.17%
9.475% Aditya Birla Finance Ltd NCD G-8 (MD 18/03/2022)	1.53%
8.51% India Infradebt Ltd NCD (MD 10/05/2021) SR I 8.02% BPCL Ltd NCD (MD 11/03/2024)	1.49% 1.29%
7.69% BPCL Ltd NCD (MD 11/03/2024)	1.29%
7.55% Tube Investments Of India Ltd NCD	1120,0
(MD 20/02/2020)	1.14%
8.85% Axis Bank NCD (MD 05/12/2024) 8.50% NHPC Ltd NCD SR-T STRRP E (MD 14/07/2023)	1.12% 1.09%
8.72% Kotak Mahindra Bank Ltd NCD (MD 14/07/2023)	1.09%
8.90% Indiabulls Housing Finance Ltd NCD	
SR. III B (MD 26/09)	0.86%
Other Corporate Debt	4.98%
EQUITY	49.67%
HDFC Bank Limited Reliance Industries Limited	4.80% 4.50%
ICICI Bank Limited	4.50% 3.08%
Housing Development Finance Corporation	2.71%
Infosys Limited	2.44%
ITC Limited	2.20%
Larsen & Toubro Limited Tata Consultancy Services Limited	1.94% 1.79%
Axis Bank Limited	1.50%
Hindustan Unilever Limited	1.47%
Other Equity	23.24%
MMI, Deposits, CBL0 & Others	11.43%

**Sectoral Allocation** BANKING 27.09% FMCG 13.66% SOFTWARE / IT 11.61% OIL AND GAS 11.11% FINANCIAL SERVICES 9.20% **CAPITAL GOODS** 5.09% AUTOMOBILE 3.97% MANUFACTURING 3.52% PHARMACEUTICALS 2.48% TELECOMMUNICATION 2.07% OTHERS 10.20% Maturity (in years) 7.15 **Yield to Maturity** 6.50% **Modified Duration** 4.25

#### **Maturity Profile**



#### Fund Update:

Exposure to equities has slightly increased to 49.67% from 49.12% and MMI has slightly decreased to 11.43% from 11.64% on a MOM basis.

Creator fund continues to be predominantly invested in large cap stocks and maintains a well diversified portfolio with investments made across various sectors

Refer annexure for complete portfolio details.

Aditya Birla Sun Life Insurance Company Limited | adityabirlasunlifeinsurance.com

Oct-12

Date of Inception: 12-Aug-04

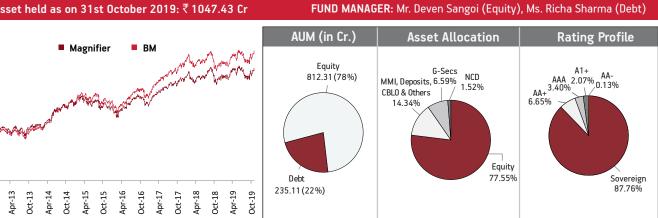
OBJECTIVE: To maximize wealth by actively managing a diversified equity portfolio.

STRATEGY: To invest in high quality equity security to provide long-term capital appreciation with high level of risk. This fund is suitable for those who want to have wealth maximization over long-term period with equity market dynamics.

#### NAV as on 31st October 2019: ₹60.4827

#### Asset held as on 31st October 2019: ₹1047.43 Cr

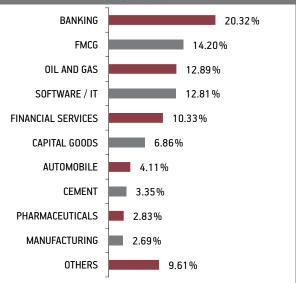
#### BENCHMARK: BSE 100 & Crisil Liquid Fund Index



SECURITIES	Holding
GOVERNMENT SECURITIES	6.59%
364 Days Tbill (MD 05/03/2020)	4.67%
6.65% GOI 2020 (MD 09/04/2020)	1.92%
CORPORATE DEBT	1.52%
<ul> <li>8.90% Indiabulls Housing Finance Ltd NCD</li> <li>SR. III B (MD 26/09)</li> <li>9.25% Power Grid Corporation NCD (MD 26/12/2020)</li> <li>7.60% HDFC Ltd NCD-Series R 014 (MD 26/06/2020)</li> <li>8.70% Power Finance Corpn Ltd NCD (MD 15/01/2020)</li> <li>8.60% Steel Authority Of India (MD 19/11/2019)</li> </ul>	0.99% 0.29% 0.19% 0.02% 0.02%

EQUITY	77.55%
Reliance Industries Limited	7.99%
HDFC Bank Limited	6.11%
Housing Development Finance Corporation	4.67%
Infosys Limited	4.33%
ITC Limited	4.13%
Larsen & Toubro Limited	3.65%
ICICI Bank Limited	3.51%
Tata Consultancy Services Limited	3.19%
Hindustan Unilever Limited	2.71%
Axis Bank Limited	2.08%
Other Equity	35.17%
MMI, Deposits, CBL0 & Others	14.34%

#### Sectoral Allocation



# **Maturity Profile** 100.00%

Less than 2 years

#### Fund Update:

Exposure to equities has slightly increased to 77.55% from 77.21% and MMI has increased to 14.34% from 13.54% on a MOM basis.

Magnifier fund continues to be predominantly invested in large cap stocks and maintains a well diversified portfolio with investments made across various sectors.

Modified Duration of the Fund is 0.14.

### Maximiser Fund SFIN No.ULIF01101/06/07BSLIINMAXI109

#### **About The Fund**

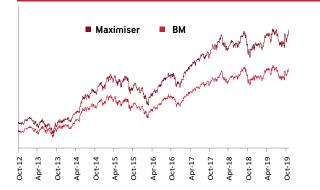
#### Date of Inception: 12-Jun-07

**OBJECTIVE:** To provide long term capital appreciation by actively managing a well-diversified equity portfolio of fundamentally strong blue chip companies. Further, the fund seeks to provide a cushion against the sudden volatility in the equities through some investments in short term money market instruments.

**STRATEGY:** To build and actively manage a well-diversified equity portfolio of value and growth driven stocks by following a research focused investment approach. While appreciating the high risk associated with equities, the fund would attempt to maximize the risk-return pay off for the long-term advantage of the policyholders. The fund will also explore the option of having exposure to quality mid cap stocks. The non-equity portion of the fund will be invested in good rated (P1/A1 & above) money market instruments and fixed deposits. The fund will also maintain a reasonable level of liquidity.

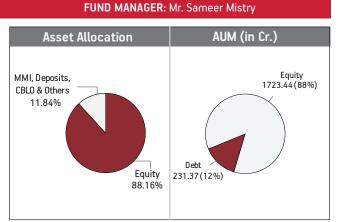
#### NAV as on 31st October 2019: ₹ 30.8108

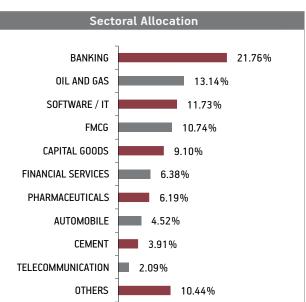
#### Asset held as on 31st October 2019: ₹1954.81 Cr



SECURITIES	Holding
EQUITY	88.16%
Reliance Industries Limited	9.27%
HDFC Bank Limited	6.79%
ICICI Bank Limited	5.81%
Infosys Limited	4.16%
Housing Development Finance Corporation	4.11%
ITC Limited	3.89%
Larsen & Toubro Limited	3.67%
Hindustan Unilever Limited	3.18%
Tata Consultancy Services Limited	3.07%
Axis Bank Limited	2.34%
Other Equity	41.87%
MMI, Deposits, CBLO & Others	11.84%

#### **BENCHMARK:** BSE 100 & Crisil Liquid Fund Index





#### **Fund Update:**

Exposure to equities has increased to 88.16% from 85.86% and MMI has decreased to 11.84% from 14.14% on a MOM basis.

Maximiser fund is predominantly invested in large cap stocks and maintains a well diversified portfolio with investments made across various sectors.

### Maximiser Guaranteed Fund SFIN No.ULIF03027/08/13BSLIMAXGT109

#### **About The Fund**

#### Date of Inception: 01-Jan-14

**OBJECTIVE:** To provide long term capital appreciation by actively managing a well-diversified equity portfolio of fundamentally strong bluechip companies. Further, the fund seeks to provide a cushion against the sudden volatility in the equities through some investments in short-term money market instruments.

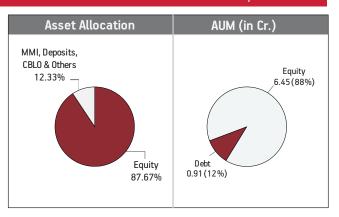
**STRATEGY:** To build and actively manage a well-diversified equity portfolio of value and growth driven stocks by following a research focused investment approach. While appreciating the high risk associated with equities, the fund would attempt to maximise the risk-return pay off for the long-term advantage of the policyholders. The fund will also explore the option of having exposure to quality mid-cap stocks. The non-equity portion of the fund will be invested in good rated (P1/A1 & above) money market instruments and fixed deposits. The fund will also maintain a reasonable level of liquidity.

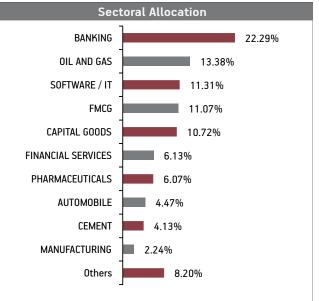
#### NAV as on 31st October 2019: ₹18.7140

#### Asset held as on 31st October 2019: ₹7.36 Cr

SECURITIES	Holding
EQUITY	87.67%
Reliance Industries Limited	9.28%
HDFC Bank Limited	7.06%
ICICI Bank Limited	5.88%
Infosys Limited	5.11%
ITC Limited	4.55%
Larsen & Toubro Limited	4.07%
Housing Development Finance Corporation	3.98%
Tata Consultancy Services Limited	3.86%
Hindustan Unilever Limited	3.00%
State Bank Of India	2.12%
Other Equity	38.76%
MMI, Deposits, CBLO & Others	12.33%

#### FUND MANAGER: Mr. Sameer Mistry





#### Fund Update:

Exposure to equities has decreased to 87.67% from 88.22% and MMI has increased to 12.33% from 11.78% on a MOM basis.

Maximiser Guaranteed fund is predominantly invested in large cap stocks and maintains a well diversified portfolio with investments made across various sectors.

OBJECTIVE: To generate long-term capital appreciation for policy holders by making investments in fundamentally strong and liquid large cap companies.

STRATEGY: To build and actively manage an equity portfolio of 20 fundamentally strong large cap stocks in terms of market capitalization by following an in-depth research-focused investment approach. The fund will attempt to adequately diversify across sectors. The fund will invest in companies having financial strength, robust, efficient & visionary management, enjoying competitive advantage along with good growth prospects & adequate market liquidity. The fund will adopt a disciplined yet flexible long-term approach towards investing with a focus on generating long-term capital appreciation. The non-equity portion of the fund will be invested in high rated money market instruments and fixed deposits. The fund will also maintain reasonable level of liquidity.

#### NAV as on 31st October 2019: ₹31.1192

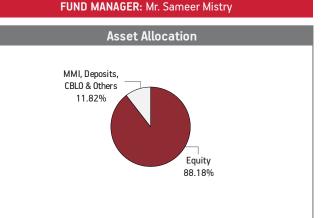
### Asset held as on 31st October 2019: ₹ 1073.54 Cr



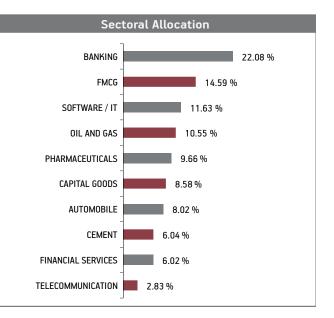
SECURITIES	Holding
EQUITY	88.18%
Reliance Industries Limited	9.30%
HDFC Bank Limited	8.75%
ICICI Bank Limited	7.77%
Larsen & Toubro Limited	7.57%
Infosys Limited	5.89%
ITC Limited	5.79%
Housing Development Finance Corporation	5.31%
Tata Consultancy Services Limited	4.36%
Hindustan Unilever Limited	4.06%
Cipla Limited FV 2	3.80%
Other Equity	25.58%
MMI, Deposits, CBL0 & Others	11.82%



BENCHMARK: BSE Sensex & Crisil Liquid Fund Index



AUM (in Cr.) Equity 946.67 (88%) Neht 126.87(12%)



#### Fund Update:

Exposure to equities has slightly decreased to 88.18% from 88.96% and MMI has slightly increased to 11.82% from 11.04% on a MOM basis. Super 20 fund is predominantly invested in large cap stocks and maintains a concentrated portfolio.

Refer annexure for complete portfolio details.

Date of Inception: 06-Jul-09

### Multiplier Fund SFIN No.ULIF01217/10/07BSLINMULT1109

#### **About The Fund**

#### Date of Inception: 30-Oct-07

**OBJECTIVE:** To provide long-term wealth maximization by actively managing a well-diversified equity portfolio, predominantly comprising of companies whose market capitalisation is close to Rs. 1000 crores and above.

**STRATEGY:** To build and actively manage a well-diversified equity portfolio of value and growth driven stocks by following a research driven investment approach. The investments would be predominantly made in mid-cap stocks, with an option to invest 30% in large-cap stocks as well. While appreciating the high risk associated with equities, the fund would attempt to maximize the risk-return pay-off for the long-term advantage of the policyholders. The fund will also maintain reasonable level of liquidity.

#### NAV as on 31st October 2019: ₹34.2759


Asset held as on 31st October 2019: ₹1083.35 Cr


#### BENCHMARK: Nifty Midcap 100 & Crisil Liquid Fund Index

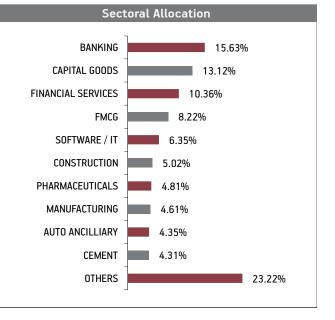
FUND MANAGER: Mr. Bhaumik Bhatia

Multiplier BM Apr-13 Oct-18 Oct-19 Oct-12 Dct-13 4 Oct-14 Apr-15 Oct-15 Apr-16 Oct-16 Apr-17 Apr-18 Oct-17 19 Pr-Apr-

SECURITIES	Holding
EQUITY	95.45%
City Union Bank	3.37%
Fedral Bank Limited	2.94%
Colgate Palmolive India Limited	2.42%
Crompton Greaves Consumer Electricals Limited	2.31%
Voltas Limited	2.26%
RBL Bank Limited	2.21%
Tata Global Beverages Limited	2.18%
Maruti Suzuki India Limited	2.14%
Delta Corp Limited	2.12%
Indian Hotels Co. Limited	2.04%
Other Equity	71.47%
MMI, Deposits, CBLO & Others	4.55%







#### Fund Update:

Exposure to equities has decreased to 95.45% from 96.64% and MMI has increased to 4.55% from 3.36% on MOM basis.

Multiplier fund is predominantly invested in high quality mid cap stocks and maintains a well diversified portfolio with investments made across various sectors.

#### Date of Inception: 09-Mar-12

**OBJECTIVE:** To provide long-term wealth creation by actively managing portfolio through investment in selective businesses. Fund will not invest in businesses that provide goods or services in gambling, lottery /contests, animal produce, liquor, tobacco, entertainment like films or hotels, banks and financial institutions.

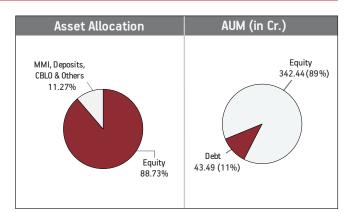
**STRATEGY:** To build and actively manage a well-diversified equity portfolio of value and growth driven fundamentally strong companies by following a research-focused investment approach. Equity investments in companies will be made in strict compliance with the objective of the fund. The fund will not invest in banks and financial institutions and companies whose interest income exceeds 3% of total revenues. Investment in leveraged-firms is restrained on the provision that heavily indebted companies ought to serve a considerable amount of their revenue in interest payments.

#### NAV as on 31st October 2019: ₹ 29.4484

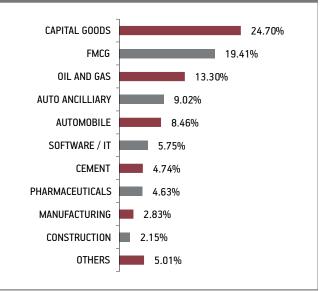
#### Asset held as on 31st October 2019: ₹ 385.93 Cr

#### FUND MANAGER: Mr. Trilok Agarwal

SECURITIES	Holding
EQUITY	88.73%
Reliance Industries Limited	9.10%
Larsen & Toubro Limited	3.70%
Hindustan Unilever Limited	3.57%
Maruti Suzuki India Limited	3.27%
Hero Motocorp Limited	3.05%
3M India Ltd	2.94%
Endurance Technologies Limited	2.93%
Procter And Gamble Hygiene And Health Care Limited	2.88%
Colgate Palmolive India Limited	2.66%
Whirlpool Of India Limited	2.65%
Other Equity	51.97%
MMI, Deposits, CBLO & Others	11.27%







#### Fund Update:

Exposure to equities has decreased to 88.73% from 91.90% and MMI has increased to 11.27% from 8.10% on a MOM basis.

Pure Equity fund maintains a diversified portfolio across various sectors excluding Media, Financial and Liquor sector.

### Value & Momentum Fund SFIN No.ULIF02907/10/11BSLIVALUEM109

#### **About The Fund**

**OBJECTIVE:** To provide long-term wealth maximization by managing a well-diversified equity portfolio predominantly comprising of deep value stocks with strong price and earnings momentum.

**STRATEGY:** To build and manage a well-diversified equity portfolio of value and momentum driven stocks by following a prudent mix of qualitative and quantitative investment factors. This strategy has outperformed the broader market indices over long-term. The fund would seek to identify companies, which have attractive business fundamentals, competent management and prospects of robust future growth and are yet available at a discount to their intrinsic value and display good momentum. The fund will also maintain reasonable levels of liquidity.

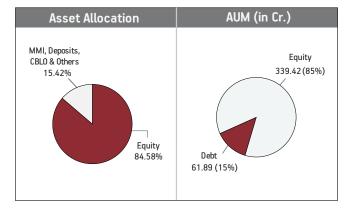
#### NAV as on 31st October 2019: ₹20.9163

Asset held as on 31st October 2019: ₹ 401.31 Cr

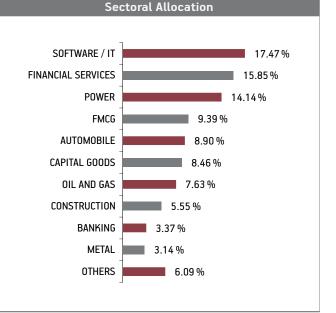
#### **BENCHMARK:** BSE 100 & Crisil Liquid Fund Index

#### Value & Momentum BM Apr-18 Oct-15 Jan-16 Apr-16 Apr-17 Jul-17 Jan-18 Jul-18 Jan-19 Apr-19 Jul-19 Jul-16 Oct-16 Jan-17 Oct-17 Oct-18 Dct-19

SECURITIES	Holding
EQUITY	84.58%
Muthoot Finance Limited	5.26%
Infosys Limited	4.61%
Hero Motocorp Limited	4.54%
Colgate Palmolive India Limited	4.36%
NTPC Limited	4.21%
Reliance Nippon Life Assets Management Ltd	3.06%
Rites Limited	3.05%
Bajaj Auto Limited	2.99%
Cesc Limited	2.95%
Engineers India Limited	2.78%
Other Equity	46.78%
MML Deposits, CBL 0 & Others	15 42%



FUND MANAGER: Mr. Sandeep Jain



#### Fund Update:

Exposure to equities has decreased to 84.58% from 85.89% and MMI has increased to 15.42% from 14.11% on a MOM basis.

Value & Momentum fund is predominantly invested in quality midcap stocks complying with value criteria.

Refer annexure for complete portfolio details.

#### Date of Inception: 09-Mar-12

Date of Inception: 24-Sep-15

OBJECTIVE: To provide capital appreciation by investing in a portfolio of equity shares that form part of a capped nifty Index.

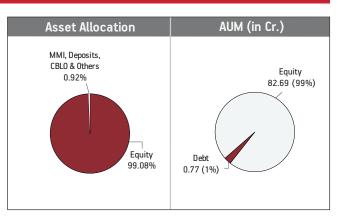
**STRATEGY:** To invest in all the equity shares that form part of the Capped Nifty in the same proportion as the Capped Nifty. The Capped Nifty Index will have all 50 companies that form part of Nifty index and will be rebalanced on a quarterly basis. The index composition will change with every change in the price of Nifty constituents. Rebalancing to meet the capping requirements will be done on a quarterly basis.

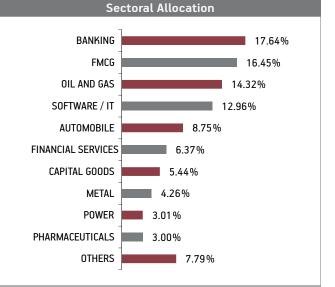
#### NAV as on 31st October 2019: ₹14.6573

#### Asset held as on 31st October 2019: ₹ 83.46 Cr

SECURITIES	Holding
EQUITY	99.08%
Reliance Industries Limited	9.82%
HDFC Bank Limited	6.59%
ITC Limited	6.57%
Larsen & Toubro Limited	5.39%
Infosys Limited	5.11%
Tata Consultancy Services Limited	4.80%
Hindustan Unilever Limited	4.61%
Housing Development Finance Corporation	4.58%
ICICI Bank Limited	3.72%
Maruti Suzuki India Limited	2.92%
Other Equity	44.98%
MMI, Deposits, CBLO & Others	<b>N 92%</b>

#### FUND MANAGER: Mr. Deven Sangoi





Exposure to equities has slightly decreased to 99.08% from 99.37% and MMI has slightly increased to 0.92% from 0.63% on a MOM basis.

Capped Nifty Index fund continues to be invested in all equity shares forming part of the nifty index.

Date of Inception: 24-Sep-15 OBJECTIVE: To provide capital appreciation by investing in a suitable mix of cash, debt and equities. The investment strategy will involve a flexible policy

for allocating assets among equities, bonds and cash.

STRATEGY: To appropriately allocate money between equity, debt and money market instruments, to take advantage of the movement of asset prices resulting from changing financial and economic conditions.

#### NAV as on 31st October 2019: ₹15.5486

#### Asset held as on 31st October 2019: ₹ 150.63 Cr

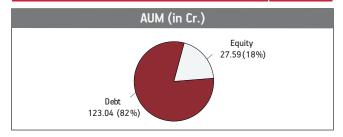
FUND MANAGER: Mr. Trilok Agarwal (Equity), Ms. Richa Sharma (Debt)

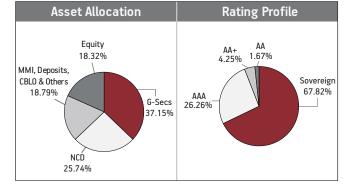
SECURITIES	Holding
GOVERNMENT SECURITIES	37.15%
8.24% GOI 2033 (MD 10/11/2033)	7.01%
7.50% GOI 2034 (10.08.2034)	6.90%
6.68% GOI 2031 (MD 17/09/2031)	6.52%
7.95% GOI 2032 (28.08.2032)	5.06%
9.16% State Developement -Rajasthan 2028 SPL SDL	
(MD 18/10/2)	3.72%
8.17% GOI 2044 (MD 01/12/2044)	3.72%
7.59% GOI 2026 (MD 11/01/2026)	3.48%
8.28% GOI (MD 15/02/2032)	0.61%
7.88% GOI 2030 (MD 19/03/2030)	0.14%

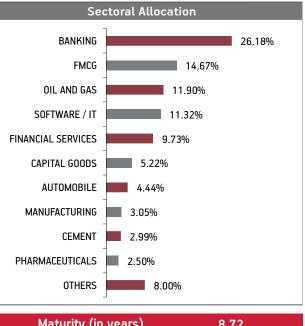
CORPORATE DEBT	25.74%
8.51% NABARD NCD (MD 19/12/2033) Series LTIF 3C	7.14%
8.70% Power Grid Corporation NCD (MD 15/07/2028) [C]	3.55%
7.89% Can Fin Homes Ltd. NCD MD (18/05/2022) Series 6	3.40%
7.69% BPCL Ltd NCD (MD 16/01/2023)-2018–Series I	2.74%
9.475% Aditya Birla Finance Ltd NCD G-8 (MD 18/03/2022)	2.11%
8.55% HDFC Ltd NCD (MD 27/03/2029)	1.97%
8.05% Repco Home Finance Ltd NCD SRS 4	
(MD 03/08/2020)	1.34%
8.40% Power Grid Corporation NCD (MD 27/05/2030) [L]	0.84%
LIC Housing Finance Ltd. ZCB Opt-1 (MD 25/03/2021)	0.77%
8.40% Nuclear Power Corp Of India Ltd (B)	
(MD 28/11/2026) SE	0.70%
Other Corporate Debt	1.18%
EOUITY	18.32%

Reliance Industries Limited	1.76%
HDFC Bank Limited	1.63%
ICICI Bank Limited	1.18%
Housing Development Finance Corporation	1.08%
Infosys Limited	0.96%
Tata Consultancy Services Limited	0.78%
ITC Limited	0.74%
Larsen & Toubro Limited	0.74%
Hindustan Unilever Limited	0.61%
Axis Bank Limited	0.59%
Other Equity	8.24%

#### MMI, Deposits, CBLO & Others

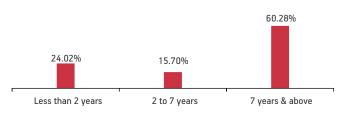






Matarity (in years)	0.72
Yield to Maturity	6.62%
<b>Modified Duration</b>	5.29

#### Maturity Profile



#### Fund Update:

Exposure to equities has increased to 18.32% from 17.91% and MMI has increased to 18.79% from 16.34% on a MOM basis.

Asset Allocation fund continues to be predominantly invested in large cap stocks and highest rated fixed income instruments.

Refer annexure for complete portfolio details.

18.79%

## **MNC Fund**

#### ULIF03722/06/18ABSLIMUMNC109

#### **About The Fund**

Date of Inception: 15-Feb-19

OBJECTIVE: To provide capital appreciation by investing in equity and equity related instruments of multi-national companies.

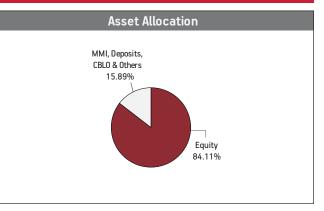
**STRATEGY:** The fund will predominantly invest in companies where FII / FDI and MNC parent combined holding is more than 50%. This theme has outperformed the broader market indices over long-term. The companies chosen are likely to have above average growth, enjoy distinct competitive advantages, and have superior financial strengths. The fund will also invest in high quality money market instruments and maintain adequate liquidity.

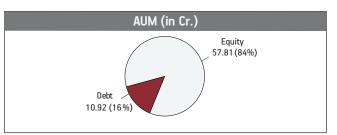
#### NAV as on 31st October 2019: ₹10.7929

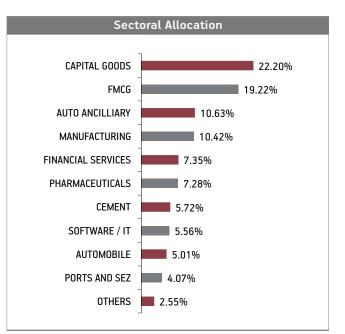
#### Asset held as on 31st October 2019: ₹68.73 Cr

#### FUND MANAGER: Mr. Trilok Agarwal (Equity), Ms. Richa Sharma (Debt)

SECURITIES	Holding
EQUITY	84.11%
3M India Ltd	7.24%
Honeywell Automation India Ltd	6.41%
Reliance Nippon Life Assets Management Ltd	6.18%
ABB India Limited	5.21%
Procter And Gamble Hygiene And Health Care Limited	4.40%
Maruti Suzuki India Limited	4.21%
Hindustan Unilever Limited	3.63%
Nestle India Limited	3.43%
Whirlpool Of India Limited	3.43%
Gujarat Pipavav Port Limited	3.43%
Other Equity	36.54%
MMI, Deposits, CBL0 & Others	15.89%







#### Fund Update:


Exposure to equities has decreased to 84.11% from 85.45% and MMI has increased to 15.89% from 14.55% on a MOM basis.

MNC Fund predominantly invests in companies where  $\mathsf{FII}/\mathsf{FDI}$  and  $\mathsf{MNC}$  parent combined holding is above 50%.

Date of Inception: 15-May-09

**OBJECTIVE:** To optimize the participation in an actively managed well-diversified equity portfolio of fundamentally strong blue chip companies while using debt instruments and derivatives to lock in capital appreciations. The use of derivatives will be for hedging purposes & and as approved by the IRDA.

**STRATEGY:** To have an optimum mix of equities & fixed income instruments, with up to 100% exposure in both equities & fixed income assets & up to 40% in Money Market Instruments (MMI). At inception, 80%-100% of investible amount to be invested in equities with dynamic rebalancing of asset allocation thereafter. Utmost thrust to be laid on building a good quality portfolio. The fund would be managed within internal & regulatory guidelines.



Exposure to MMI has increased to 100.00% from 87.68% on a MOM basis. Platinum Plus III fund continues to be predominantly invested in large cap stocks and highest rated fixed income instruments.

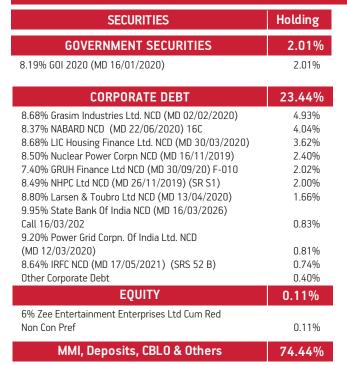
**OBJECTIVE:** To optimize the participation in an actively managed well diversified equity portfolio of fundamentally strong blue chip companies while using debt instruments & derivatives to lock-in capital appreciations

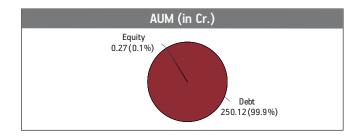
**STRATEGY:** To have an optimum mix of equities & fixed income instruments, with up to 100% exposure in both equities & fixed income assets & up to 40% in Money Market Instruments (MMI). At inception, 80%-100% of investible amount to be invested in equities with dynamic rebalancing of asset allocation thereafter. Utmost thrust to be laid on building a good quality portfolio. The fund would be managed within internal & regulatory guidelines.

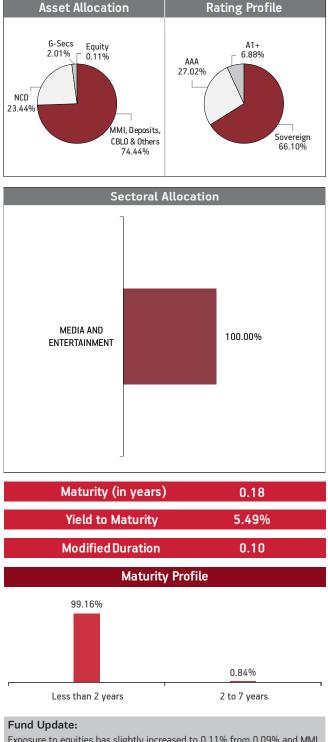
#### NAV as on 31st October 2019: ₹21.1727

Asset held as on 31st October 2019: ₹ 250.39 Cr

FUND MANAGER: Mr. Deven Sangoi (Equity), Ms. Richa Sharma (Debt)







Exposure to equities has slightly increased to 0.11% from 0.09% and MMI has increased to 74.44% from 58.83% on a MOM basis.

Platinum Plus IV fund is continues to be predominantly invested in large cap stocks and highest rated fixed income instruments.

Refer annexure for complete portfolio details.

Date of Inception: 15-Sep-09

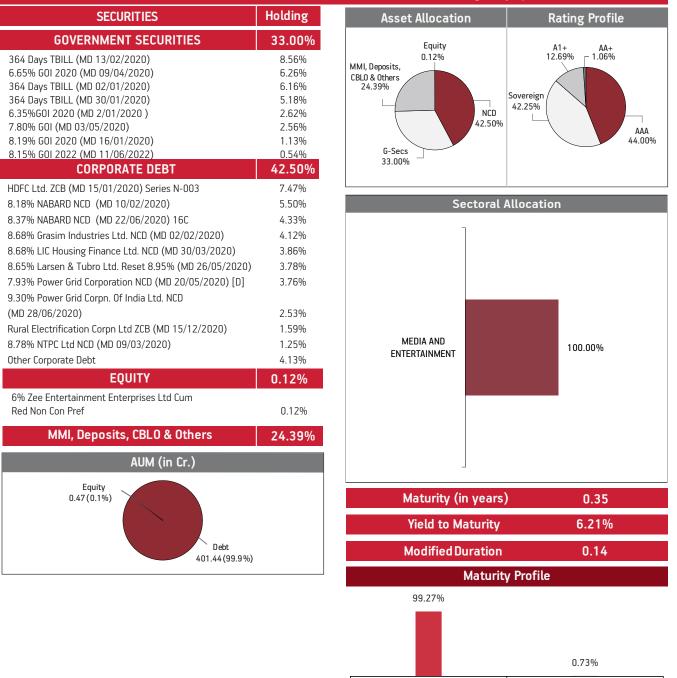
**OBJECTIVE:** To optimise the participation in an actively managed well-diversified equity portfolio of fundamentally strong blue chip companies while using debt instruments and derivatives to lock-in capital appreciations. The use of derivatives will be for hedging purposes only and as approved by the IRDA.

**STRATEGY:** To dynamically manage the allocation between equities and fixed income instruments, while using derivatives when necessary and for hedging purposes only. The equity investment strategy will revolve around building and actively managing a well-diversified equity portfolio of value & growth driven fundamentally strong blue chip companies by following a research-focused investment approach. On the fixed income side, investments will be made in government securities, high rated corporate bonds and money market instruments.

#### NAV as on 31st October 2019: ₹ 20.8159

Asset held as on 31st October 2019: ₹ 401.92 Cr

FUND MANAGER: Mr. Deven Sangoi (Equity), Ms. Richa Sharma (Debt)



Less than 2 years

2 to 7 years

#### Fund Update:

Exposure to equities has remain constant to 0.12% and MMI has slightly decreased to 24.39% from 24.75% on a MOM basis.

Platinum Premier fund continues to be predominantly invested in large cap stocks and highest rated fixed income instruments.

Refer annexure for complete portfolio details.

Date of Inception: 15-Feb-10

**OBJECTIVE:** To optimize the participation in an actively managed well-diversified equity portfolio of fundamentally strong blue chip companies while using debt instruments and derivatives to lock-in capital appreciations. The use of derivatives will be for hedgingpurposes only and as approved by the IRDA.

**STRATEGY:** To dynamically manage the allocation between equities and fixed income instruments, while using derivatives when necessary and for hedging purposes only. The equity investment strategy will revolve around building and actively managing awell-diversified equity portfolio of value & growth driven fundamentally strong blue-chipcompanies by following a research-focused investment approach. On the fixed income side, investments will be made in government securities, high rated corporate bonds and money market instruments.

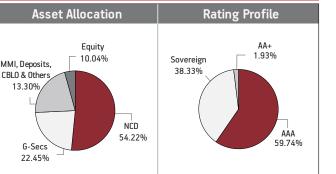
#### NAV as on 31st October 2019: ₹18.8464

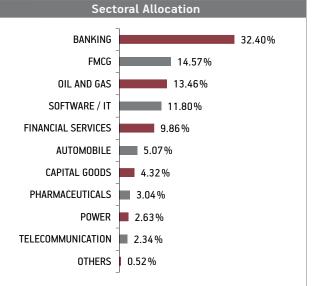
Asset held as on 31st October 2019: ₹ 592.24 Cr

FUND MANAGER: Mr. Deven Sangoi (Equity), Ms. Richa Sharma (Debt)

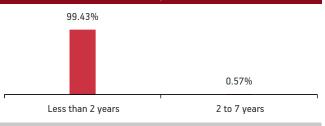
SECURITIES	Holding
GOVERNMENT SECURITIES	22.45%
8.12% GOI 2020 (MD 10/12/2020)	12.07%
8.27% GOI 2020 (MD 09/06/2020)	4.73%
7.80% GOI (MD 03/05/2020)	1.89%
8.43% State Developement -Kerala 2020 (MD 10/11/2020)	0.87%
8.42% State Developement -Andhra Pradesh 2020	
(MD 25/08/2020)	0.86%
0% Strips GOI 2033(MD 10/11/2019)	0.69%
0% Strips GOI 2033(MD 10/05/2020)	0.68%
0% Strips GOI 2033(MD 10/11/2020)	0.66%

CORPORATE DEBT	54.22%
8.85% Power Grid Corpn. Of India Ltd. NCD (MD 19/10/2020)	4.53%
8.78% Power Finance Corpn. Ltd. NCD (MD 15/11/2020)	4.32%
8.93% Power Grid Corporation Of India Ltd NCD	
(MD 20/10/2020)	4.32%
8.67% LIC Housing Finance Ltd. NCD (MD 26/08/2020)	4.29%
8.40% Larsen & Toubro Ltd NCD (MD 24/09/2020)	4.29%
Rural Electrification Corpn Ltd ZCB (MD 15/12/2020)	4.27%
6.98% NABARD NCD (MD 30/09/2020) 18G	4.24%
8.35% LIC Housing Finance Ltd. NCD (MD 23/10/2020)	3.69%
7.50% ICICI Home Finance Company Ltd NCD	
(MD 26/06/2020)	3.40%
8.18% NTPC Ltd NCD (MD 31/12/2020)-SRS 58	2.58%
Other Corporate Debt	14.30%
EQUITY	10.04%
HDFC Bank Limited	1.19%
Reliance Industries Limited	1.04%
ICICI Bank Limited	0.98%
Housing Development Finance Corporation	0.74%
ITC Limited	0.71%





Maturity (in years)	0.81	
Yield to Maturity	5.99%	
<b>Modified Duration</b>	0.74	
Maturity Profile		



#### Fund Update:

Exposure to equities has slightly decreased to 10.04% from 10.66% and MMI has slightly decreased to 13.30% from 13.88% on a MOM basis. Platinum advantage fund continues to be predominantly invested in large cap stocks and highest rated fixed income instruments.

Refer annexure for complete portfolio details.

MMI, Deposits, CBLO & Others

Equity 59.43 (10%)

AUM (in Cr.)

Debt

, 532.81(90%)

Infosys Limited

Other Equity

Tata Consultancy Services Limited

Larsen & Toubro Limited

Kotak Mahindra Bank Limited

Hindustan Unilever Limited

0.61%

0.57%

0.43%

0.40%

0.38%

2.98%

13.30%

Date of Inception: 20-Sep-10

**OBJECTIVE:** To optimise the participation in an actively managed well-diversified equity portfolio of fundamentally strong blue chip companies while using debt instruments and derivatives to lock-in capital appreciations. The use of derivatives will be for hedging purposes only and as approved by the IRDA.

**STRATEGY:** To dynamically manage the allocation between equities and fixed income instruments, while using derivatives when necessary and for hedging purposes only. The equity investment strategy will revolve around building and actively managing a well-diversified equity portfolio of value & growth driven fundamentally strong blue-chip companies by following a research-focused investment approach. On the fixed income side, investments will be made in government securities, high rated corporate bonds and money market instruments.

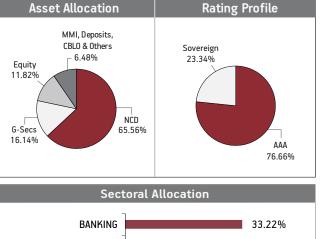
#### NAV as on 31st October 2019: ₹20.4776

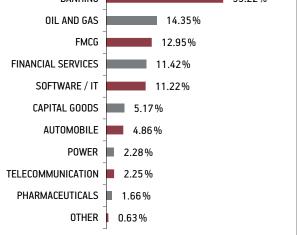
Asset held as on 31st October 2019: ₹ 60.46 Cr

FUND MANAGER: Mr. Deven Sangoi (Equity), Ms. Richa Sharma (Debt)

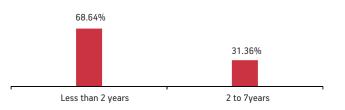
SECURITIES	Holding
GOVERNMENT SECURITIES	16.14%
0% Strips GOI 2033(MD 10/05/2021)	6.27%
7.80% GOI (MD 11/04/2021)	5.26%
8.79% GOI 2021 (MD 08/11/2021)	2.88%
8.66% State Developement -Andhra Pradesh 2021	1 7 20/
(MD 06/07/2021	1.72%
CORPORATE DEBT	65.56%
8.54% NHPC Ltd NCD (MD 26/11/2021) (SR S2)	8.58%
8.44% REC. Ltd. NCD (MD 04/12/2021)	8.57%
7.48% Benett Coleman & Co Ltd NCD (MD 26/04/2021)	8.37%
8.93% Power Grid Corporation Of India Ltd NCD (MD 20/10/2021)	7.76%
8.60% India Infradebt Ltd NCD (MD 08/01/2021) SRS I	7.10%
9.36% Power Finance Corpn. Ltd. NCD (MD 01/08/2021)	6.05%
9.57% IRFC NCD (MD 31/05/2021)	5.19%
9.15% Export Import Bank Of India NCD (MD 08/03/2021)	3.41%
8.39% NABARD NCD (MD 19/07/2021) SRS 19D	3.40%
7.17% NHAI NCD MD (23/12/2021)	3.35%
Other Corporate Debt	3.78%
EQUITY	11.82%
HDFC Bank Limited	1.32%
Reliance Industries Limited	1.17%
ICICI Bank Limited Housing Development Finance Corporation	1.01% 0.89%
Kotak Mahindra Bank Limited	0.83%
Infosys Limited	0.69%
ITC Limited	0.68%
Tata Consultancy Services Limited	0.64%
Larsen & Toubro Limited Baiai Finance Limited	0.61% 0.46%
Other Equity	3.52%
MMI, Deposits, CBL0 & Others	6.48%
AUM (in Cr.)	
Equity 7.15(12%)	

Debt 53.31 (88%)





Maturity (in years)	1.66	
Yield to Maturity	6.30%	
<b>Modified Duration</b>	1.46	
Maturity Profile		



#### Fund Update:

Exposure to equities has slightly increased to 11.82% from 11.47% and MMI has decreased to 6.48% from 8.10% on a MOM basis.

Foresight single pay fund continues to be predominantly invested in large cap stocks and highest rated fixed income instruments.

Pot	for	annexure	for	com	nloto	nort	folio	dotails	
πe	lei	unnexure	וטן	COIII	piere	ρυιι	1000	uetuns.	

Date of Inception: 22-Feb-11

**OBJECTIVE:** To optimise the participation in an actively managed well-diversified equity portfolio of fundamentally strong blue chip companies while using debt instruments and derivatives to lock-in capital appreciations. The use of derivatives will be for hedging purposes only and as approved by the IRDA.

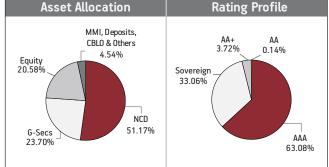
**STRATEGY:** To dynamically manage the allocation between equities and fixed income instruments, while using derivatives when necessary and for hedging purposes only. The equity investment strategy will revolve around building and actively managing a well-diversified equity portfolio of value & growth driven fundamentally strong blue-chip companies by following a research-focused investment approach. On the fixed income side, investments will be made in government securities, high rated corporate bonds and money market instruments.

#### NAV as on 31st October 2019: ₹18.6181

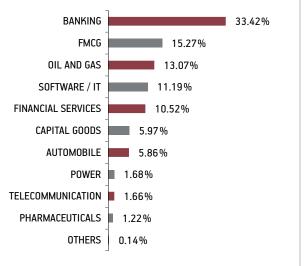
Asset held as on 31st October 2019: ₹1859.00 Cr

FUND MANAGER: Mr. Deven Sangoi (Equity), Ms. Richa Sharma (Debt)

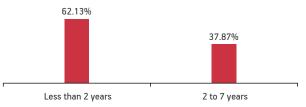
SECURITIES	Holding	
GOVERNMENT SECURITIES	23.70%	
8.79% GOI 2021 (MD 08/11/2021)	4.60%	
7.94% GOI Bond (24/05/2021) 7.80% GOI (MD 11/04/2021)	3.74% 3.48%	Eq 20.
8.12% GOI 2020 (MD 10/12/2020)	3.04%	
8.66% State Developement -Andhra Pradesh 2021		
(MD 06/07/2021) 8.20% GOI (MD 15/02/2022)	1.35% 0.91%	
6.65% Fertiliser GOI Bond 2023 (MD 29/01/2023)	0.70%	2
8.15% GOI 2022 (MD 11/06/2022)	0.57%	
8.56% State Developement -Andhra Pradesh 2021 (MD 10/08/2021)	0.56%	
7.80% GOI (MD 03/05/2020)	0.37%	
Other Government Securities	4.38%	
CORPORATE DEBT	51.17%	
9.57% IRFC NCD (MD 31/05/2021)	4.83%	
8.33% NTPC Ltd NCD (MD 24/02/2021)-SRS 59	2.74%	
7.48% Benett Coleman & Co Ltd NCD (MD 26/04/2021) 8.44% REC. Ltd. NCD (MD 04/12/2021)	2.45% 2.23%	
8.55% Power Finance Corpn. Ltd. NCD	2.23%	
(09/12/2021) SRS 124	2.18%	
8.54% NHPC Ltd NCD (MD 26/11/2021) (SR S2)	1.95%	
9.75% Larsen & Toubro Ltd NCD (MD 11/04/2022) Stepup Forrati	1.44%	
LIC Housing Finance Ltd. ZCB Opt-1 (MD 25/03/2021)	1.38%	
9.61% Power Finance Corporation Ltd (MD 29/06/2021)		
8.39% NABARD NCD (MD 19/07/2021) SRS 19D	1.27%	
Other Corporate Debt	29.39%	
EQUITY	20.58%	
HDFC Bank Limited	2.31%	
Reliance Industries Limited ICICI Bank Limited	2.03% 1.90%	
ITC Limited	1.67%	
Housing Development Finance Corporation Larsen & Toubro Limited	1.48% 1.23%	
Infosys Limited	1.20%	
Kotak Mahindra Bank Limited	1.18%	
Tata Consultancy Services Limited Hindustan Unilever Limited	1.11% 0.74%	
Other Equity	5.74%	
MMI, Deposits, CBLO & Others	4.54%	
AUM (in Cr.)		
Equity		
382.67(21%)		
		Fun
Debt		Expo
1476.33(7	/9%)	hass
		Fores



**Sectoral Allocation** 



Maturity (in years)	1.78	
Yield to Maturity	6.27%	
<b>Modified Duration</b>	1.54	
Maturity Profile		



#### Fund Update:

Exposure to equities has slightly decreased to 20.58% from 20.85% and MMI has slightly increased to 4.54% from 4.41% on a MOM basis.

Foresight 5 pay fund continues to be predominantly invested in large cap stocks and highest rated fixed income instruments.

Refer annexure for complete portfolio details.

Date of Inception: 22-Feb-11

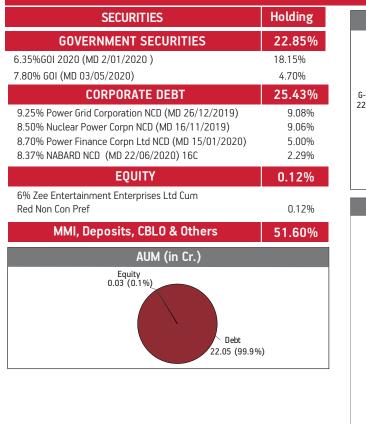
**OBJECTIVE:** To optimize the participation in an actively managed well-diversified equity portfolio of fundamentally strong blue chip companies which using debt instruments and derivatives to ensure capital protection after five years. The use of derivatives will be for hedging purposes only and as approved by the IRDA.

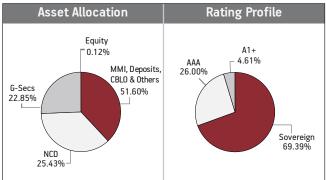
**STRATEGY:** To dynamically manage the allocation between equities and fixed income instruments, while using derivatives when necessary and for hedging purposes only. The equity investment strategy will revolve around building and actively managing a well-diversified equity portfolio of value & growth driven fundamentally strong blue-chip companies by following a research-focused investment approach. On the fixed income side, investments will be made in government securities, high rated corporate bonds and money market instruments.

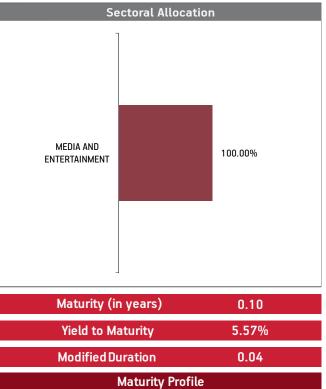
#### NAV as on 31st October 2019: ₹ 21.7475

Asset held as on 31st October 2019: ₹ 22.08 Cr

FUND MANAGER: Mr. Deven Sangoi (Equity), Ms. Richa Sharma (Debt)







100.00%

Less than 2 years

Fund Update:

and highest rated fixed income instruments.

Exposure to equities has slightly decreased to 0.12% from 0.13% and MMI also has slightly decreased to 51.60% from 51.59% on a MOM basis. Titanium I fund continues to be predominantly invested in large cap stocks

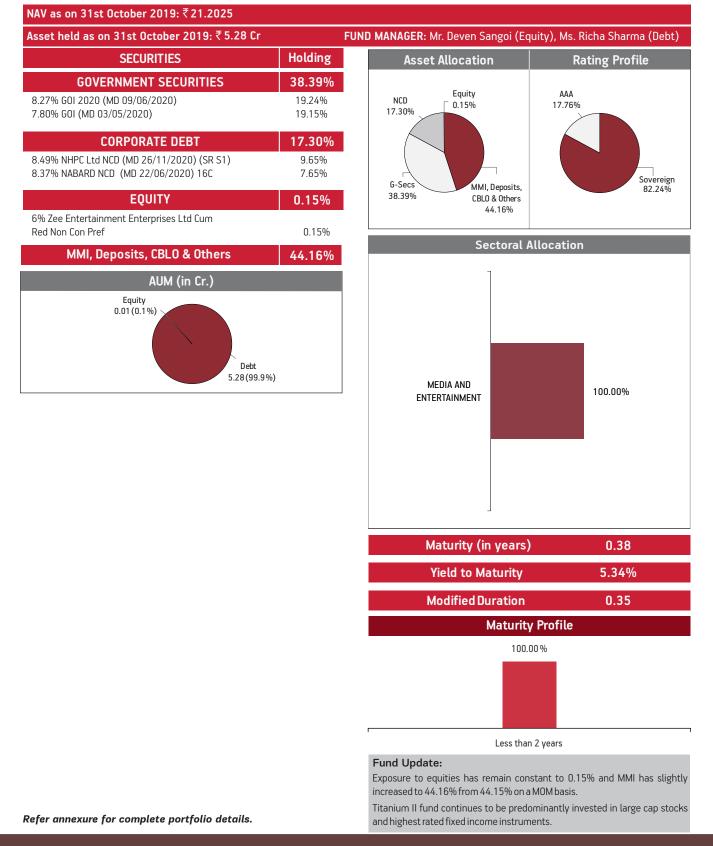
Refer annexure for complete portfolio details.

Date of Inception: 16-Dec-09

Date of Inception: 16-Mar-10

**OBJECTIVE:** To optimize the participation in an actively managed well-diversified equity portfolio of fundamentally strong blue chip companies which using debt instruments and derivatives to ensure capital protection after five years. The use of derivatives will be for hedging purposes only and as approved by the IRDA.

**STRATEGY:** To dynamically manage the allocation between equities and fixed income instruments, while using derivatives when necessary and for hedging purposes only. The equity investment strategy will revolve around building and actively managing a well-diversified equity portfolio of value & growth driven fundamentally strong blue-chip companies by following a research-focused investment approach. On the fixed income side, investments will be made in government securities, high rated corporate bonds and money market instruments.



**OBJECTIVE:** To optimize the participation in an actively managed well-diversified equity portfolio of fundamentally strong blue chip companies which using debt instruments and derivatives to ensure capital protection after five years. The use of derivatives will be for hedging purposes only and as approved by the IRDA.

**STRATEGY:** To dynamically manage the allocation between equities and fixed income instruments, while using derivatives when necessary and for hedging purposes only. The equity investment strategy will revolve around building and actively managing a well-diversified equity portfolio of value & growth driven fundamentally strong blue-chip companies by following a research-focused investment approach. On the fixed income side, investments will be made in government securities, high rated corporate bonds and money market instruments.

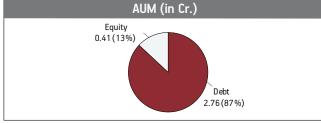
#### NAV as on 31st October 2019: ₹19.3893

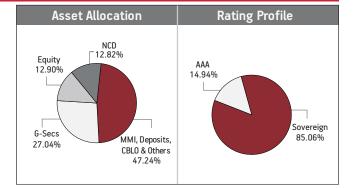
Asset held as on 31st October 2019: ₹3.17 Cr

FUND MANAGER: Mr. Deven Sangoi (Equity), Ms. Richa Sharma (Debt)

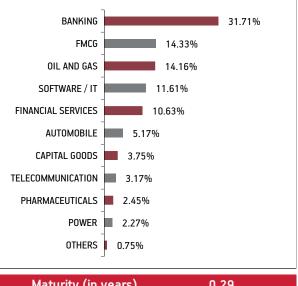
Date of Inception: 16-Jun-10

SECURITIES	Holding
GOVERNMENT SECURITIES	27.04%
7.80% GOI (MD 03/05/2020) 8.27% GOI 2020 (MD 09/06/2020)	15.97% 11.07%
CORPORATE DEBT	12.82%
8.95% LIC Housing Finance Ltd NCD (MD 15/09/2020) 8.37% NABARD NCD (MD 22/06/2020) 16C	6.44% 6.38%
EQUITY	12.90%
Reliance Industries Limited	1.50%
HDFC Bank Limited	1.42%
ICICI Bank Limited	1.36%
Housing Development Finance Corporation	1.10%
ITC Limited	0.79%
Tata Consultancy Services Limited	0.78%
Infosys Limited	0.72%
Hindustan Unilever Limited	0.54%
Asian Paints Limited	0.53%
State Bank Of India	0.51%
Other Equity	3.65%
MMI, Deposits, CBLO & Others	47.24%





Sectoral Allocation



Maturity (in years)	0.29	
Yield to Maturity	5.25%	
<b>Modified Duration</b>	0.27	
Maturity Profile		

100.00%



Less than 2 years

#### Fund Update:

Exposure to equities has slightly increased to 12.90% from 12.75% and MMI has slightly increased to 47.24% from 47.13% on a MOM basis.

Titanium III fund continues to be predominantly invested in large cap stocks and highest rated fixed income instruments.

#### Date of Inception: 12-Mar-03

**OBJECTIVE:** The objective of this Investment Fund Option is to generate consistent returns through active management of fixed income portfolio and focus on creating long-term equity portfolio, which will enhance yield of composite portfolio with minimum risk.

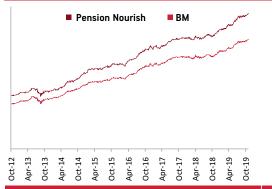
**STRATEGY:** To invest in fixed income securities with marginal exposure to equity up to 10% at low level of risk. This product is suitable for those who want to preserve their capital and earn steady return on investment through higher exposure to debt securities.

NAV as on 31st October 2019: ₹ 38.5393

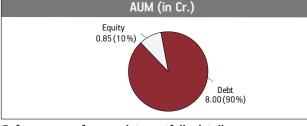
BENCHMARK: BSE 100, Crisil Composite Bond Fund Index & Crisil Liquid Fund Index

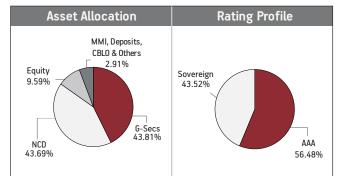
#### Asset held as on 31st October 2019: ₹8.85 Cr

#### FUND MANAGER: Mr. Sandeep Jain (Equity), Ms. Richa Sharma (Debt)

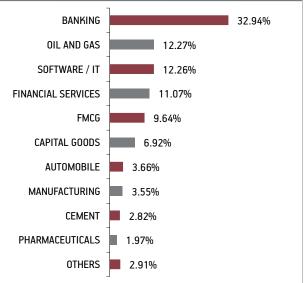


SECURITIES	Holding
GOVERNMENT SECURITIES	43.81%
8.33% GOI 2026 (MD 09/07/2026)	18.41%
8.28% GOI 2027 (MD 21/09/2027)	7.37%
9.95% Food Corporation Of India NCD (MD 07/03/2022)	6.05%
7.50% GOI 2034 (10/08/2034)	5.87%
8.30% GOI 2040 (MD 02/07/2040)	2.54%
7.59% GOI 2026 (MD 11/01/2026)	2.31%
8.24% GOI 2033 (MD 10/11/2033)	1.24%
CORPORATE DEBT	43.69%
8.40% Nuclear Power Corp Of India Ltd (D) (MD 28/11/2028) SE 8.55% HDFC Ltd NCD (MD 27/03/2029) 9.05% Reliance Industries Ltd NCD (MD 17/10/2028) 8.00% Reliance Jio Infocomm Limited NCD (MD 16/04/2023) 9.37% Power Finance Corporation Ltd NCD (MD 19/08/2024) 10.70% IRFC NCD (MD 11/09/2023) 9.15% Export Import Bank Of India NCD (MD 05/09/2022) 8.02% BPCL Ltd NCD (MD 11/03/2024) 8.49% NTPC Ltd Bonus NCD Part Redemption MD (25/03/2025) (Fv)	9.60% 8.40% 7.41% 5.89% 4.96% 3.84% 2.41% 1.18% 0.01%
EQUITY	9.59%
HDFC Bank Limited Reliance Industries Limited Housing Development Finance Corporation ICICI Bank Limited ITC Limited Infosys Limited Tata Consultancy Services Limited Kotak Mahindra Bank Limited Larsen & Toubro Limited Axis Bank Limited Other Equity	$\begin{array}{c} 1.18\% \\ 1.03\% \\ 0.83\% \\ 0.72\% \\ 0.57\% \\ 0.49\% \\ 0.49\% \\ 0.41\% \\ 0.38\% \\ 0.33\% \\ 3.16\% \end{array}$
MMI, Deposits, CBLO & Others	<b>2.91%</b>
AUM (in Cr.)	
Equity	

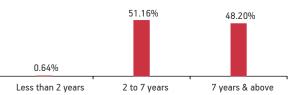




**Sectoral Allocation** 



Maturity (in years)	7.62	
Yield to Maturity	6.98%	
<b>Modified Duration</b>	5.23	
Maturity Profile		



#### Fund Update:

Exposure to equities has slightly increased to 9.59% from 9.19% and MMI has decreased to 2.91% from 5.16% on a MOM basis.

Pension nourish fund continues to be predominantly invested in highest rated fixed income instruments.

Refer annexure for complete portfolio details.

#### **About The Fund**

Date of Inception: 18-Mar-03

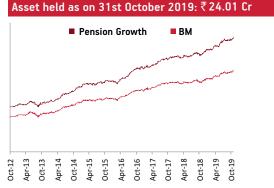
**OBJECTIVE:** This Investment Fund Option helps you grow your capital through enhanced returns over a medium to long term period through investments in equity and debt instruments, thereby providing a good balance between risk and return. This Investment Fund Option is suitable for those who want to earn a higher return on investment through balanced exposure to equity and debt securities.

**STRATEGY:** To earn capital appreciation by maintaining diversified equity portfolio and seek to earn regular return on the fixed income portfolio by active management resulting in wealth creation for policyholders.

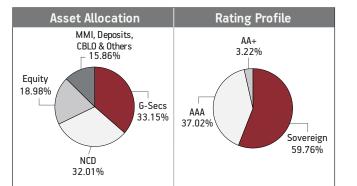
### NAV as on 31st October 2019: ₹49.9672

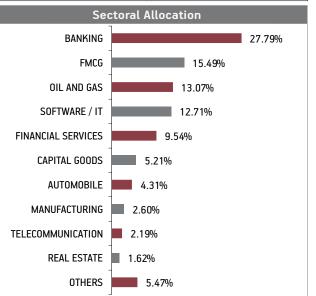
# BENCHMARK: BSE 100, Crisil Composite Bond Fund Index & Crisil Liquid Fund Index

FUND MANAGER: Mr. Deven Sangoi (Equity), Ms. Richa Sharma (Debt)



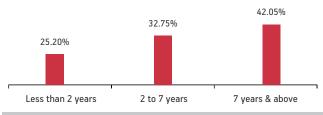
SECURITIES	Holding
GOVERNMENT SECURITIES	33.15%
7.50% GOI 2034 (10/08/2034)	12.20%
7.59% GOI 2029 (MD 20/03/2029)	9.82%
8.24% GOI 2033 (MD 10/11/2033)	6.87%
8.28% GOI 2027 (MD 21/09/2027)	1.21%
8.30% GOI 2042 (MD 31/12/2042)	1.18% 1.04%
8.83% GOI 2023 (MD 25/11/2023) 6.01% GOI 2028 (MD 25/03/2028)	0.82%
CORPORATE DEBT	32.01%
9.37% Power Finance Corporation Ltd NCD (MD 19/08/2024)	6.86%
7.52% NHPC Ltd NCD SR-V2 STRRP A (MD 06/06/2023)	5.97%
HDFC Ltd. ZCB (MD 10/05/2021)SRS P-010	5.66%
9.24% LIC Housing Finance Ltd NCD (MD 30/09/2024)	4.56%
8.30% REC. Ltd. NCD (MD 10/04/2025)	2.60%
7.89% Can Fin Homes Ltd. NCD MD (18/05/2022) Series 6	2.56%
8.51% NABARD NCD (MD 19/12/2033) SRS LTIF 3C	1.34%
8.70% Power Finance Corporation Ltd. NCD (MD 14/05/2025)	1.31%
9.70% L & T Infra Debt Fund Ltd NCD	
(MD 10/06/2024) Option	1.15%
EQUITY	18.98%
Reliance Industries Limited	2.17%
HDFC Bank Limited	2.13%
Housing Development Finance Corporation Infosys Limited	1.81% 1.19%
ICICI Bank Limited	1.05%





Maturity (in years)	6.98
Yield to Maturity	6.55%
<b>Modified Duration</b>	4.58

**Maturity Profile** 



### Fund Update:

Exposure to equities has decreased to 18.98% from 19.13% and MMI has slightly increased to 15.86% from 15.43% on a MOM basis.

Pension growth fund continues to be predominantly invested in highest rated fixed income instruments.

Refer annexure for complete portfolio details.

MMI, Deposits, CBLO & Others

Equity

4.56(19%)

AUM (in Cr.)

Debt

19.45 (81%)

Kotak Mahindra Bank Limited

Tata Consultancy Services Limited

Larsen & Toubro Limited

Asian Paints Limited

Nestle India Limited

Other Equity

1.04%

0.99% 0.94%

0.90%

0.81%

5.95%

15.86%

#### **About The Fund**

**OBJECTIVE:** This Investment Fund Option helps build your capital and generate better returns at moderate level of risk, over a medium or long-term period through a proper balance of investment in equity and debt.

**STRATEGY:** To generate better return with moderate level of risk through active management of fixed income portfolio and focus on creating a long-term equity portfolio, which will enhance yield of the composite portfolio with low level of risk.

G-Secs 25.71%

> NCD 28.01%

#### NAV as on 31st October 2019: ₹ 59.4084

Asset held as on 31st October 2019: ₹133.47 Cr

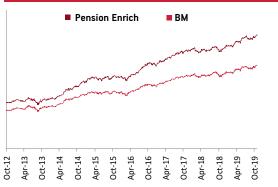
BENCHMARK: BSE 100, Crisil Composite Bond Fund Index & Crisil Liquid Fund Index

Asset Allocation

FUND MANAGER: Mr. Trilok Agarwal (Equity), Ms. Richa Sharma (Debt)

MMI, Deposits,

CBL0 & Others 11.25%



SECURITIES	Holding
GOVERNMENT SECURITIES	25.71%
8.28% GOI 2027 (MD 21/09/2027) 8.30% GOI 2042 (MD 31/12/2042)	10.18% 5.08%
7.59% GOI 2026 (MD 11/01/2026)	4.71%
9.95% Food Corporation Of India NCD (MD 07/03/2022)	2.41%
9.15% GOI 2024 (MD 14/11/2024)	1.67%
8.60% GOI 2028 (MD 02/06/2028)	1.67%
CORPORATE DEBT	28.01%
9.25% Power Grid Corporation Ltd NCD (MD 09/03/2027) 8.12% Export Import Bank Of India NCD	8.17%
(MD 25/04/2031) SR-T02	3.74%
9.55% Hindalco Industries Ltd. NCD (MD 25/04/2022)	2.37%
9.37% Power Finance Corporation Ltd NCD (MD 19/08/2024)	1.64%
8.51% NABARD NCD (MD 19/12/2033) Series LTIF 3C 8.05% NTPC Ltd NCD (MD 05/05/2026)-Series 60	1.61% 1.53%
8.40% Larsen & Toubro Ltd NCD (MD 24/09/2020)	1.53%
10.70% IRFC NCD (MD 11/09/2023)	1.27%
9.02% REC. Ltd. NCD (MD 19/11/2022)	0.96%
8.55% HDFC Ltd NCD (MD 27/03/2029)	0.80%
Other Corporate Debt	4.40%
EQUITY	35.03%
HDFC Bank Limited	3.57%
Reliance Industries Limited ICICI Bank Limited	3.27% 2.24%
Housing Development Finance Corporation	1.94%
Infosys Limited	1.72%
ITC Limited	1.58%
Larsen & Toubro Limited	1.39%
Tata Consultancy Services Limited Kotak Mahindra Bank Limited	1.28% 1.14%
Axis Bank Limited	1.07%
Other Equity	15.82%
MMI, Deposits, CBL0 & Others	11.25%
AUM (in Cr.)	
Equity 46.76 (35%) Debt 86.72 (65%)	

 $\Delta \Delta \Delta$ 

44.33%

Equity

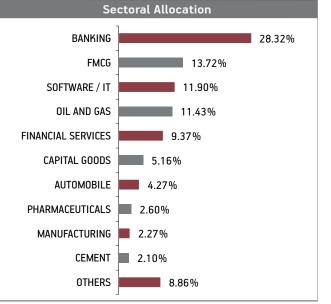
35.03%

Date of Inception: 12-Mar-03

**Rating Profile** 

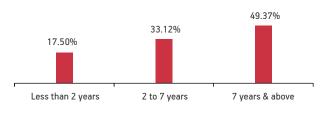
Sovereign 51.93%

AA 3.74%



Maturity (in years)6.95Yield to Maturity6.71%Modified Duration4.46

### **Maturity Profile**



### Fund Update:

Exposure to equities has increased to 35.03% from 34.34% and MMI has slightly decreased to 11.25% from 11.27% on a MOM basis.

Pension enrich fund continues to be predominantly invested in large cap stocks and highest rated fixed income instruments.

Refer annexure for complete portfolio details.

Liquid Plus Fund	
Government Securities	2.38
8.39% State Developement -Rajasthan Uday 2020(MD 15/03/2020)	2.38
Corporate Debt	58.28
8.50% Nuclear Power Corpn NCD (MD 16/11/2019)	8.03
6.77% Larsen & Toubro Ltd NCD (MD 20/08/2020)	7.09
11.73% HDFC Ltd NCD (MD 16/09/2020)	4.92
8.50% NHPC Ltd NCD Sr-T Strrp B (MD 14/07/2020) 8.70% Power Finance Corpn Ltd NCD (MD 15/01/2020)	4.78 4.74
8.8044% HDB Financial Services Limited NCD (MD	
10/08/2020)	2.88
8.50% IRFC NCD (MD 22/06/2020)	2.53
8.80% Rural Electrification Corporation Limited NCD (MD 25/1	2.41
8.36% Rural Electrification Corpn. Ltd. NCD (MD 22/09/2020)	2.40
8.36% Power Finance Corpn. Ltd. NCD (MD 26/02/2020)	2.37
7.20% IRFC NCD (MD 31/05/2020)	2.37
8.54% NHPC Ltd NCD (MD 26/11/2019) (Sr S2)	2.36
9.02% Rural Electrification Corpn. Ltd. NCD (MD 19/11/2019)	2.36
8.80% HDFC Ltd. NCD (MD 18/06/2020)Series U-006	1.91
Kotak Mahindra Invst Ltd. ZCB 0pt-1 (MD 05/08/2020)	1.80
7.90% Nirma Ltd NCD Sr III (MD 28/02/2020)	1.51
8.60% LIC Housing Finance Ltd. NCD (MD 22/07/2020)	1.44
8.18% NABARD NCD (MD 10/02/2020)	1.42
6.92% IRFC NCD (MD 10/11/2019)	0.94
MMI, Deposits, CBLO & Others	39.35
TREP - 01 Nov 2019	10.04
NABARD Cp (MD 03/06/2020)	7.70
Federal Bank Ltd Cd (MD 06/03/2020)	4.60
Axis Bank CD (MD 30/07/2020)	3.38
Bank Of Baroda Cd (MD 17/03/2020) 9.00% Corp Bank FD QTR Comp (MD 12/02/2020) (F.V.	3.34
5Cr)	2.36
Small Industries Development Bank Of India Cd(M.D. 10/07/20)	2.25
8.75% AU Small Finance Bank FD QTR Comp (MD 15/02/2020) G	1.18
7.85% DCB Bank (MD 14/08/2020)	0.94
Cash & Cash Equivalent	3.55
Assure Fund	
Government Securities	3.22
8.20% Oil Mkt Co GOI Bond 2024 (MD 15/09/2024)	1.61
9.23% State Developement -Gujrat 2022 (MD 30/03/2022)	0.99
9.14% State Developement -Andhra Pradesh 2022 (MD 25/04/2022	0.63
	77.44
Corporate Debt	77.41
8.50% NABARD NCD Sr 19F (MD 31/01/2023) 8.25% Indian Railway Fin Corp NCD (MD 28/02/2024)	7.93 5.26
8.02% BPCL Ltd NCD (MD 11/03/2024)	4.44
7.90% Nirma Ltd NCD Sr III (MD 28/02/2020)	3.92
HDB Financial Services Limited Series 124 ZCB Md	2.90
29/10/2021 10.90% AU Small Finance Bank Limited NCD (MD	2.85
30/05/2025) 9.10%Fullerton India Credit Co.Ltd.NCD(15/12/2021)	2.63
S-680pt-li 8.60% ONGC Petro Additions Limited NCD (MD	2.62
11/03/2022) 8.20% Power Finance Corporation Ltd NCD (MD	
27/05/2022) 8.30% Gail (India) Ltd. NCD 2015-Series-1(A) (MD	2.60
23/02/20	
8.05% HDFC Ltd NCD ( Md 20/06/2022)	2.59
7.89% Can Fin Homes Ltd. NCD Md (18/05/2022) Series 6 9.75% U.P.Power Corp Series B (MD 20/10/20)	2.57 2.55
8.40% Larsen & Toubro Ltd NCD (MD 24/09/2020)	2.55
8.37% Rural Electrification Corpn. Ltd. NCD (MD 14/08/2020)	2.54

14/08/2020)

21/10/2021)

08/08/2022)

7.24% Rural Electrification Corpn. Ltd. NCD (MD

7.10% Power Finance Corporation Ltd NCD (MD

7.50% Tata Motors Ltd NCD (MD 22/06/2022)

8.40% Power Grid Corporation NCD (MD 27/05/2020) [B]

8.13% Power Grid Corporation NCD (MD 25/04/2020) [A]

Housing Developement Finance Corp ZCB Sr-Q	2.47
013(MD09/03/2020)	2.47
8.37% NABARD NCD (MD 22/06/2020) 16C	1.52
7.63% PNB Housing Finance Ltd NCD (MD 15/12/2020)	1.52
6.99% Ultratech Cement Ltd NCD (MD 24/11/2021)	1.52
HDFC Ltd. ZCB (MD 10/05/2021)Series P-010	1.36
7.85% Grasim Industries Ltd. NCD (MD 15/04/2024)	1.30
9.95% State Bank of India NCD (MD 16/03/2026) Call	1.05
16/03/202	1.05
9.00% LIC Housing Finance Ltd NCD (MD 23/11/2020)	1.03
9.75% Tata Motors Ltd NCD (MD 24/05/2020)	0.86
9.60% Hindalco Industries Ltd. NCD (MD 02/08/2022)	0.53
9.61% Power Finance Corporation Ltd (MD 29/06/2021)	0.52
9.70% Power Finance Corpn. Ltd. NCD (MD 09/06/2021)	0.52
MMI, Deposits, CBLO & Others	19.37
TREP - 01 Nov 2019	13.00
8.75% AU Small Finance Bank FD QTR Comp (MD	1.25
15/02/2020)	1.25
8.10% Ujjivan Small Finance Bank-FD (MD 25/09/2020)	0.98
9.75% State Bank Of Bikaner FD QTR Comp (MD	0.50
13/02/2020)	0.00
Cash & Cash Equivalent	3.64

Income Advantage Fund

25.64 **Government Securities** 7.32% GOI 2024 (MD 28/01/2024) 8.82 7.27% GOI (MD 08/04/2026) 5.99 7.88% GOI 2030 (MD 19/03/2030) 3.83 8.15% State Developement Loan-Tamilnadu 2028 (MD 3.80 09/05/2028) 8.19% Karnataka SDL (23/01/2029) 1.74 8.18% State Developement Loan-Tamilnadu 2028 (MD 1.08 19/12/2028) 8.28% GOI 2027 (MD 21/09/2027) 0.23 7.63% GOI 2059 (MD 17/06/2059) 0.14 **Corporate Debt** 9.05% Reliance Industries Ltd NCD (MD 17/10/2028) 6.65 2% Tata Steel Ltd NCD (MD 23/04/2022) 4.35 9.05 HDFC Ltd. NCD Series U-001 (MD 16/10/2028) 3.92 8.45% IRFC NCD (MD 04/12/2028) 3.79 3.75 8.30% NTPC Ltd NCD (MD 15/01/2029) Series 67 3.17 LIC Housing Finance Ltd. ZCB Opt-1 (MD 25/03/2021) HDFC Ltd. ZCB (MD 10/05/2021)Series P-010 2.93 10.90% AU Small Finance Bank Limited NCD (MD 2.45 30/05/2025) 8.05% NTPC Ltd NCD (MD 05/05/2026)-Series 60 2.20 9.25% Reliance Jio Infocomm Limited NCD (MD 1.88 16/06/2024) HDB Financial Services Limited Series 124 ZCB Md 1.66 29/10/2021 8.50% NABARD NCD Sr 19F (MD 31/01/2023) 1.51 7.50% Tata Motors Ltd NCD (MD 22/06/2022) 1.44 8.51% NABARD NCD (MD 19/12/2033) Series LTIF 3C 1.39 8.85% NHPC Ltd NCD R-2 Strrp 14 (MD 11/02/2026) 0.76 0.76 9.75% U.P.Power Corp Series D (MD 20/10/22) 8.29% MTNL NCD (MD 28/11/2024) Series IV-D 2014 0.75 8.25% Indian Railway Fin Corp NCD (MD 28/02/2024) 0.75 0.75 8.55% LIC Housing Finance Ltd. NCD (MD 14/08/2025) 8.44% HDFC Ltd. NCD Md (01/06/2026)Put 01/12/2017 0.75 Sr P - 15 8.12% Export Import Bank Of India NCD (MD 25/04/2031) 0.75 Sr-T02 0.75 9.75% U.P.Power Corp Series C (MD 20/10/21) 9.30% Steel Authority Of India (MD 25/05/2020) 0.73 7.90% Nirma Ltd NCD Sr Iii (MD 28/02/2020) 0.72 8.65% Steel Authority Of India (MD 30/12/2019) 0.72 8.60% Steel Authority Of India (MD 19/11/2019) 0.53 9.75% Tata Motors Ltd NCD (MD 24/05/2020) 0.51 8.20% Power Finance Corpn. Ltd. NCD (MD 10/03/2025) 0.44 9.37% Power Finance Corporation Ltd NCD (MD 0.32 19/08/2024) 8.85% Axis Bank NCD (MD 05/12/2024) 0.31 9.25% LIC Housing Finance Ltd NCD (MD 12/11/2022) 0.31 MMI, Deposits, CBLO & Others TREP - 01 Nov 2019 20.89 1.75 Cash & Cash Equivalent

### Income Advantage Guaranteed

2.54

2.54

2.53

2.53

2.51

**Government Securities** 

36.99

### Figures in percentage (%)

	7.32% GOI 2024 (MD 28/01/2024)	14.85
	7.27% GOI (MD 08/04/2026)	6.51
_	7.59% GOI 2029 (MD 20/03/2029)	6.22
	7.59% GOI 2026 (MD 11/01/2026)	3.27
_		
_	8.13% GOI 2045 (MD 22/06/2045)	2.09
_	8.60% GOI 2028 (MD 02/06/2028)	1.39
	8.18% State Developement Loan-Tamilnadu 2028 (MD	1.33
	19/12/2028) 8 20% COL 2040 (MD 02/07/2040)	0.70
_	8.30% GOI 2040 (MD 02/07/2040)	
	182 Days TBILL (MD 21/11/2019)	0.62
	Corporate Debt	52.02
	7.50% Tata Motors Ltd NCD (MD 22/06/2022)	6.25
	2% Tata Steel Ltd NCD (MD 23/04/2022)	6.11
_	8.51% NABARD NCD (MD 19/12/2033) Series LTIF 3C	4.03
	10.90% AU Small Finance Bank Limited NCD (MD	4.03
	30/05/2025)	3.55
	8.29% Mtnl NCD (MD 28/11/2024) Series Iv-D 2014	3.28
_	8.12% Export Import Bank Of India NCD (MD 25/04/2031)	5.20
	Sr-T02	3.25
	7.89% Can Fin Homes Ltd. NCD Md (18/05/2022) Series 6	3.20
-	9.475% Aditya Birla Finance Ltd NCD G-8 (MD	
	18/03/2022)	2.98
_	8.14% Nuclear Power Corpn Of India Ltd (MD	
	25/03/2026) Sr-X	2.59
	8.72% Kotak Mahindra Bank Ltd NCD (MD 14/01/2022)	1.95
	8.50% NHPC Ltd NCD Sr-T Strrp L (MD 14/07/2030)	1.66
_	7.85% Grasim Industries Ltd. NCD (MD 15/04/2024)	1.62
	9.25% Power Grid Corporation Ltd NCD (MD 09/03/2027)	1.36
_	8.20% Power Finance Corpn. Ltd. NCD (MD 10/03/2025)	1.29
	8.14% Nuclear Power Corpn Of India Ltd (MD 25/03/2027)	0.97
	Sr-Xx Housing Developement Finance Corp ZCB Sr-Q	
	013(MD09/03/2020)	0.77
_	9.25% Reliance Jio Infocomm Limited NCD (MD	
	16/06/2024)	0.68
	8.85% Axis Bank NCD (MD 05/12/2024)	0.68
	8.84% Power Finance Corporation Ltd NCD (MD	
	04/03/2023)	0.67
	8.49% L&T Infra Debt Fund Ltd NCD (MD 28/01/2025)	0.66
_	9.36% Power Finance Corpn. Ltd. NCD (MD 01/08/2021)	0.65
_	8.51% India Infradebt Ltd NCD (MD 10/05/2021) Sr I	0.64
	8.40% Larsen & Toubro Ltd NCD (MD 24/09/2020)	0.63
_	9.23% LIC Housing Finance Ltd NCD (MD 13/12/2022)	0.47
_	10.10% Power Grid Corporation NCD (12/06/2022)	0.42
_	10.70% IRFC NCD (MD 11/09/2023)	0.35
	8.70% Power Grid Corporation NCD (MD 15/07/2023) [B]	0.33
	9.48% REC Ltd. NCD (MD 10/08/2021)	0.33
ĺ	7.60% Axis Bank Ltd NCD (MD 20/10/2023)	0.32
	7.93% Power Grid Corporation NCD (MD 20/05/2028) [L]	0.32
2		40.00
1	MMI, Deposits, CBLO & Others	10.98
	TREP - 01 Nov 2019	8.41
	Cash & Cash Equivalent	2.57
j		
ſ	Protector Fund	
į	Covernment Coovition	35.88
1	Government Securities	
_	7.88% GOI 2030 (MD 19/03/2030)	10.65
_	7.59% GOI 2029 (MD 20/03/2029)	5.98
	7.50% GOI 2034 (10.08.2034)	3.42
	9.23% GOI 2043 (MD 23/12/2043)	3.36
_	7.40% GOI 2035 (MD 09/09/2035)	2.35
	8.30% GOI 2042 (MD 31/12/2042)	1.61
	8.60% GOI 2028 (MD 02/06/2028)	1.58
_		1.30
_	7.63% GOI 2059 (MD 17/06/2059) 8.32% GOI (MD 02/08/2032)	
_	8.32% GOI (MD 02/08/2032)	1.10
_	9.95% Food Corporation Of India NCD (MD 07/03/2022)	1.07
	0% Strips GOI 2033(MD 10/05/2025)	0.83
_	0% Strips GOI 2033(MD 10/11/2025)	0.80
_	0% Strips GOI 2033(MD 10/05/2026)	0.76
	0% Strips GOI 2033(MD 10/11/2026) 8 13% GOI 2045 (MD 22/06/2045)	0.73
	8 1396 GUL2045 (MU 22/06/2045)	1132

0.13/0 001 2043 (MD 22/00/2043)	0.52
7.80% GOI (MD 03/05/2020)	0.11
Corporate Debt	39.08
2% Tata Steel Ltd NCD (MD 23/04/2022)	4.57
9.55% Hindalco Industries Ltd. NCD (MD 25/04/2022)	3.00
9.57% IRFC NCD (MD 31/05/2021)	2.98
Housing Developement Finance Corp ZCB Sr-Q 013(MD09/03/2020)	2.81
8.51% India Infradebt Ltd NCD (MD 10/05/2021) Sr I	2.06

9.25% Power Grid Corporation Ltd NCD (MD 09/03/2027)	1.55
8.85% Axis Bank NCD (MD 05/12/2024)	1.54
8.88% Export Import Bank Of India NCD (MD 18/10/2022)	1.51
9.61% Power Finance Corporation Ltd (MD 29/06/2021)	1.49
8.45% HDFC Ltd. NCD Md (18/05/2026) (Series P - 012)	1.49
8.50% NHPC Ltd NCD Sr-T Strrp C (MD 14/07/2021)	1.47
8.85% Bajaj Finance Limited NCD (MD 23/03/2021)	1.47
(Series 159- 8.042% Bajaj Finance Limited NCD (Option I) (MD	
10/05/2021)	1.46
7.40% GRUH Finance Ltd NCD (MD 30/09/20) F-010	1.44
7.60% Axis Bank Ltd NCD (MD 20/10/2023)	1.31
9.35% Rural Electrification Corpn. Ltd. NCD (MD	1.18
15/06/2022)	1.10
7.17% NHAI NCD Md (23/12/2021)	1.01
8.05% NTPC Ltd NCD (MD 05/05/2026)-Series 60	0.87
9.95% Tata Motors Ltd. NCD (MD 02/03/2020)	0.86
8.05% Repco Home Finance Ltd NCD Series 4 (MD	0.86
03/08/2020) 9.25% Power Grid Corporation NCD (MD 26/12/2021)	0.75
9.25% LIC Housing Finance Ltd NCD (MD 12/11/2021)	0.75
8.85% Power Grid Corpn. Of India Ltd. NCD (MD	0.01
19/10/2022)	0.60
8.72% Kotak Mahindra Bank Ltd NCD (MD 14/01/2022)	0.59
8.65% Rural Electrification Corpn. Ltd. NCD (MD	0.46
22/01/2020)	0.40
8.30% Rural Electrification Corpn. Ltd. NCD (MD	0.30
10/04/2025)	
8.02% BPCL Ltd NCD (MD 11/03/2024)	0.30
9.75% Tata Motors Ltd NCD (MD 24/05/2020)	0.29
8.40% Power Grid Corporation NCD (MD 27/05/2030) [L]	0.24
Equity	9.86
HDFC Bank Limited	1.08
Reliance Industries Limited	0.87
ICICI Bank Limited	0.56
Housing Development Finance Corporation	0.56
Infosys Limited	0.51
Tata Consultancy Services Limited	0.49
ITC Limited	0.33
Bajaj Finserv Limited Bandhan Bank Ltd	0.31
Larsen & Toubro Limited	0.30
Bajaj Finance Limited	0.28
Kotak Mahindra Bank Limited	0.26
Asian Paints Limited	0.24
ICICI Lomba RD General Insurance Company Limited	0.24
	0.24
Axis Bank Limited	0.23 0.23
Relaxo Footwears Limited	0.23 0.23 0.22
Relaxo Footwears Limited State Bank of India	0.23 0.23 0.22 0.20
Relaxo Footwears Limited State Bank of India Nestle India Limited	0.23 0.23 0.22 0.20 0.20
Relaxo Footwears Limited State Bank of India Nestle India Limited Chambal Fertilisers N Chemicals Limited	0.23 0.23 0.22 0.20 0.20 0.17
Relaxo Footwears Limited State Bank of India Nestle India Limited Chambal Fertilisers N Chemicals Limited Maruti Suzuki India Limited	0.23 0.23 0.22 0.20 0.20 0.17 0.16
Relaxo Footwears Limited State Bank of India Nestle India Limited Chambal Fertilisers N Chemicals Limited Maruti Suzuki India Limited Delta Corp Limited	0.23 0.22 0.20 0.20 0.20 0.17 0.16 0.16
Relaxo Footwears Limited State Bank of India Nestle India Limited Chambal Fertilisers N Chemicals Limited Maruti Suzuki India Limited Delta Corp Limited Mahindra And Mahindra Limited	0.23 0.22 0.20 0.20 0.17 0.16 0.16 0.15
Relaxo Footwears Limited State Bank of India Nestle India Limited Chambal Fertilisers N Chemicals Limited Maruti Suzuki India Limited Delta Corp Limited	0.23 0.22 0.20 0.20 0.20 0.17 0.16 0.16
Relaxo Footwears Limited         State Bank of India         Nestle India Limited         Chambal Fertilisers N Chemicals Limited         Maruti Suzuki India Limited         Delta Corp Limited         Mahindra And Mahindra Limited         Hindustan Unilever Limited         Container Corporation Of India Limited         Voltas Limited	0.23 0.22 0.20 0.20 0.17 0.16 0.15 0.14
Relaxo Footwears Limited         State Bank of India         Nestle India Limited         Chambal Fertilisers N Chemicals Limited         Maruti Suzuki India Limited         Delta Corp Limited         Mahindra And Mahindra Limited         Hindustan Unilever Limited         Container Corporation Of India Limited         Voltas Limited         Divis Laboratories Limited	0.23 0.23 0.22 0.20 0.17 0.16 0.16 0.15 0.14 0.14 0.13 0.12
Relaxo Footwears Limited         State Bank of India         Nestle India Limited         Chambal Fertilisers N Chemicals Limited         Maruti Suzuki India Limited         Delta Corp Limited         Mahindra And Mahindra Limited         Hindustan Unilever Limited         Container Corporation Of India Limited         Voltas Limited         Divis Laboratories Limited         Tech Mahindra Limited	0.23 0.23 0.22 0.20 0.17 0.16 0.15 0.14 0.14 0.13 0.12 0.12
Relaxo Footwears Limited         State Bank of India         Nestle India Limited         Chambal Fertilisers N Chemicals Limited         Maruti Suzuki India Limited         Delta Corp Limited         Mahindra And Mahindra Limited         Hindustan Unilever Limited         Container Corporation Of India Limited         Voltas Limited         Divis Laboratories Limited         Tech Mahindra Limited         Coal India Limited	0.23 0.23 0.22 0.20 0.17 0.16 0.16 0.16 0.16 0.14 0.14 0.14 0.13 0.12 0.12 0.11
Relaxo Footwears Limited         State Bank of India         Nestle India Limited         Chambal Fertilisers N Chemicals Limited         Maruti Suzuki India Limited         Delta Corp Limited         Mahindra And Mahindra Limited         Hindustan Unilever Limited         Container Corporation Of India Limited         Voltas Limited         Divis Laboratories Limited         Tech Mahindra Limited         Coal India Limited         Majesco Limited	0.23 0.23 0.22 0.20 0.17 0.16 0.15 0.14 0.14 0.13 0.12 0.12 0.11 0.11
Relaxo Footwears Limited         State Bank of India         Nestle India Limited         Chambal Fertilisers N Chemicals Limited         Maruti Suzuki India Limited         Delta Corp Limited         Mahindra And Mahindra Limited         Hindustan Unilever Limited         Container Corporation Of India Limited         Divis Laboratories Limited         Coal India Limited         Coal India Limited         Majesco Limited         India Hotels Co. Limited	0.23 0.23 0.22 0.20 0.17 0.16 0.16 0.15 0.14 0.13 0.12 0.12 0.12 0.11 0.11 0.10
Relaxo Footwears Limited         State Bank of India         Nestle India Limited         Chambal Fertilisers N Chemicals Limited         Maruti Suzuki India Limited         Delta Corp Limited         Mahindra And Mahindra Limited         Hindustan Unilever Limited         Container Corporation Of India Limited         Divis Laboratories Limited         Tech Mahindra Limited         Coal India Limited         Majesco Limited         Indian Hotels Co. Limited         Dr Reddy Laboratories	0.23 0.23 0.22 0.20 0.17 0.16 0.16 0.15 0.14 0.13 0.12 0.12 0.11 0.11 0.10 0.10
Relaxo Footwears Limited         State Bank of India         Nestle India Limited         Chambal Fertilisers N Chemicals Limited         Maruti Suzuki India Limited         Delta Corp Limited         Mahindra And Mahindra Limited         Hindustan Unilever Limited         Container Corporation Of India Limited         Voltas Limited         Divis Laboratories Limited         Tech Mahindra Limited         Majesco Limited         India Limited         Majesco Limited         Dir Reddy Laboratories         Marice Limited	0.23 0.23 0.22 0.20 0.20 0.17 0.16 0.16 0.15 0.14 0.13 0.12 0.12 0.12 0.11 0.11 0.10 0.10 0.10
Relaxo Footwears Limited         State Bank of India         Nestle India Limited         Chambal Fertilisers N Chemicals Limited         Maruti Suzuki India Limited         Delta Corp Limited         Mahindra And Mahindra Limited         Hindustan Unilever Limited         Container Corporation Of India Limited         Voltas Limited         Divis Laboratories Limited         Tech Mahindra Limited         Coal India Limited         Majesco Limited         Indian Hotels Co. Limited         Dr Reddy Laboratories         Marico Limited         ActC Limited	0.23 0.23 0.22 0.20 0.17 0.16 0.16 0.15 0.14 0.13 0.12 0.12 0.11 0.11 0.10 0.10
Relaxo Footwears Limited         State Bank of India         Nestle India Limited         Chambal Fertilisers N Chemicals Limited         Maruti Suzuki India Limited         Delta Corp Limited         Mahindra And Mahindra Limited         Hindustan Unilever Limited         Container Corporation Of India Limited         Voltas Limited         Divis Laboratories Limited         Tech Mahindra Limited         Majesco Limited         India Limited         Majesco Limited         Dir Reddy Laboratories         Marice Limited	0.23 0.22 0.20 0.17 0.16 0.15 0.14 0.14 0.14 0.13 0.12 0.12 0.11 0.11 0.11 0.10 0.10
Relaxo Footwears Limited         State Bank of India         Nestle India Limited         Chambal Fertilisers N Chemicals Limited         Maruti Suzuki India Limited         Delta Corp Limited         Mahindra And Mahindra Limited         Hindustan Unilever Limited         Container Corporation Of India Limited         Voltas Limited         Divis Laboratories Limited         Tech Mahindra Limited         Majesco Limited         Indian Hotels Co. Limited         Dr Reddy Laboratories         Marico Limited         Endurance Technologies Limited         NTPC Limited         Hinduan Limited         Heidelbergcement India Limited	0.23 0.23 0.20 0.20 0.17 0.16 0.15 0.14 0.14 0.14 0.14 0.12 0.12 0.12 0.11 0.11 0.10 0.10 0.09
Relaxo Footwears Limited         State Bank of India         Nestle India Limited         Chambal Fertilisers N Chemicals Limited         Maruti Suzuki India Limited         Delta Corp Limited         Mahindra And Mahindra Limited         Hindustan Unilever Limited         Container Corporation Of India Limited         Voltas Limited         Divis Laboratories Limited         Tech Mahindra Limited         Coal India Limited         Majesco Limited         Indian Hotels Co. Limited         Dr Reddy Laboratories         Marico Limited         ACC Limited         Hindurance Technologies Limited         NTPC Limited         Heidelbergcement India Limited         Future Retail Limited	0.23 0.23 0.22 0.20 0.17 0.16 0.15 0.14 0.15 0.14 0.13 0.12 0.12 0.11 0.11 0.10 0.10 0.10 0.10
Relaxo Footwears Limited         State Bank of India         Nestle India Limited         Chambal Fertilisers N Chemicals Limited         Maruti Suzuki India Limited         Delta Corp Limited         Mahindra And Mahindra Limited         Hindustan Unilever Limited         Container Corporation Of India Limited         Voltas Limited         Divis Laboratories Limited         Tech Mahindra Limited         Majesco Limited         India Limited         Dr Reddy Laboratories         Marico Limited         ACC Limited         NTPC Limited         Heidelbergcement India Limited         Future Retail Limited         Lupin Limited	0.23 0.23 0.22 0.20 0.17 0.16 0.15 0.14 0.15 0.14 0.13 0.12 0.12 0.11 0.11 0.10 0.10 0.10 0.09 0.09 0.08 0.08
Relaxo Footwears Limited         State Bank of India         Nestle India Limited         Chambal Fertilisers N Chemicals Limited         Maruti Suzuki India Limited         Delta Corp Limited         Mahindra And Mahindra Limited         Mindustan Unilever Limited         Container Corporation Of India Limited         Voltas Limited         Cotal Limited         Coal India Limited         Coal India Limited         Majesco Limited         Dr Reddy Laboratories         Marico Limited         ACC Limited         ACC Limited         NTPC Limited         Heidelbergeement India Limited         Future Retail Limited         Lupin Limited         Lupin Limited	0.23 0.23 0.22 0.20 0.17 0.16 0.15 0.14 0.14 0.14 0.14 0.12 0.12 0.12 0.11 0.11 0.10 0.10 0.10
Relaxo Footwears Limited         State Bank of India         Nestle India Limited         Chambal Fertilisers N Chemicals Limited         Maruti Suzuki India Limited         Delta Corp Limited         Mahindra And Mahindra Limited         Mahindra And Mahindra Limited         Container Corporation Of India Limited         Voltas Limited         Divis Laboratories Limited         Coal India Limited         Majesco Limited         India Hotels Co. Limited         Dr Reddy Laboratories         Marcio Limited         Preddy Laboratories         Marcio Limited         Preddy Laboratories         Marcio Limited         Preddy Laboratories         Marcio Limited         Phiedelbergcement India Limited         NTPC Limited         Heidelberg Limited         Lupin Limited         Eicher Motors Limited         Eicher Motors Limited	0.23 0.23 0.22 0.20 0.17 0.16 0.15 0.14 0.14 0.13 0.12 0.12 0.11 0.11 0.10 0.10 0.10 0.10
Relaxo Footwears Limited         State Bank of India         Nestle India Limited         Chambal Fertilisers N Chemicals Limited         Maruti Suzuki India Limited         Delta Corp Limited         Mahindra And Mahindra Limited         Hindustan Unilever Limited         Container Corporation Of India Limited         Divis Laboratories Limited         Tech Mahindra Limited         Majesco Limited         India Limited         Divis Laboratories Limited         Tech Mahindra Limited         Majesco Limited         India Hotels Co. Limited         Dr Reddy Laboratories         Marico Limited         Endurance Technologies Limited         NTPC Limited         Heidelbergcement India Limited         Future Retail Limited         Lumited         Eicher Motors Limited         Castrol India Limited         United Breweries Limited	0.23 0.23 0.22 0.20 0.17 0.16 0.16 0.15 0.14 0.13 0.12 0.12 0.11 0.10 0.10 0.10 0.10 0.10
Relaxo Footwears Limited         State Bank of India         Nestle India Limited         Chambal Fertilisers N Chemicals Limited         Maruti Suzuki India Limited         Delta Corp Limited         Mahindra And Mahindra Limited         Hindustan Unilever Limited         Container Corporation Of India Limited         Voltas Limited         Divis Laboratories Limited         Tech Mahindra Limited         Majesco Limited         India Limited         India Limited         Majesco Limited         Dir Reddy Laboratories         Marico Limited         Endurance Technologies Limited         NTPC Limited         Heidelbergcement India Limited         Future Retail Limited         Lupin Limited         Lipin Limited         Lipin Limited         Castrol India Limited         United Breweries Limited         S.P.Apparels Limited	0.23 0.23 0.22 0.20 0.17 0.16 0.15 0.14 0.15 0.14 0.13 0.12 0.12 0.11 0.10 0.10 0.10 0.10 0.09 0.09 0.08 0.08 0.08 0.08 0.07 0.06
Relaxo Footwears Limited         State Bank of India         Nestle India Limited         Chambal Fertilisers N Chemicals Limited         Maruti Suzuki India Limited         Delta Corp Limited         Mahindra And Mahindra Limited         Hindustan Unilever Limited         Container Corporation Of India Limited         Voltas Limited         Divis Laboratories Limited         Tech Mahindra Limited         Majesco Limited         India Limited         Divis Laboratories Limited         Divis Laboratories Limited         Divis Laboratories Limited         Data Limited         Majesco Limited         Dr Reddy Laboratories         Marico Limited         ACC Limited         Heidelbergcement India Limited         Future Retail Limited         Lupin Limited         Eicher Motors Limited         Eicher Motors Limited         S.P. Apparels Limited         S.P. Apparels Limited         Fine Organics Ltd	0.23 0.23 0.22 0.20 0.17 0.16 0.15 0.14 0.13 0.12 0.11 0.12 0.11 0.10 0.10 0.10 0.10
Relaxo Footwears Limited         State Bank of India         Nestle India Limited         Chambal Fertilisers N Chemicals Limited         Maruti Suzuki India Limited         Delta Corp Limited         Mahindra And Mahindra Limited         Hindustan Unilever Limited         Container Corporation Of India Limited         Voltas Limited         Divis Laboratories Limited         Tech Mahindra Limited         Majesco Limited         India Limited         India Limited         Majesco Limited         Dir Reddy Laboratories         Marico Limited         Endurance Technologies Limited         NTPC Limited         Heidelbergcement India Limited         Future Retail Limited         Lupin Limited         Lipin Limited         Lipin Limited         Castrol India Limited         United Breweries Limited         S.P.Apparels Limited	0.23 0.23 0.22 0.20 0.17 0.16 0.15 0.14 0.15 0.14 0.13 0.12 0.12 0.11 0.10 0.10 0.10 0.10 0.09 0.09 0.08 0.08 0.08 0.08 0.07 0.06
Relaxo Footwears Limited         State Bank of India         Nestle India Limited         Chambal Fertilisers N Chemicals Limited         Maruti Suzuki India Limited         Delta Corp Limited         Mahindra And Mahindra Limited         Hindustan Unilever Limited         Container Corporation Of India Limited         Voltas Limited         Divis Laboratories Limited         Tech Mahindra Limited         Majesco Limited         India Limited         Divis Laboratories Limited         Tech Mahindra Limited         Majesco Limited         Divis Laboratories Limited         Dr Reddy Laboratories         Marico Limited         ACC Limited         Heidelbergcement India Limited         Heidelbergcement India Limited         Future Retail Limited         Lupin Limited         Eicher Motors Limited         Eicher Motors Limited         S.P. Apparels Limited         S.P. Apparels Limited         Fine Organics Ltd         G% Zee Entertainment Enterprises Ltd Cum Red Non Con         Pref Share	0.23 0.23 0.22 0.20 0.17 0.16 0.15 0.14 0.15 0.14 0.13 0.12 0.12 0.12 0.11 0.10 0.10 0.10 0.09 0.09 0.09 0.09
Relaxo Footwears Limited         State Bank of India         Nestle India Limited         Chambal Fertilisers N Chemicals Limited         Maruti Suzuki India Limited         Delta Corp Limited         Mahindra And Mahindra Limited         Hindustan Unilever Limited         Container Corporation Of India Limited         Voltas Limited         Divis Laboratories Limited         Tech Mahindra Limited         Majesco Limited         India Limited         Divis Laboratories Limited         Tech Mahindra Limited         Majesco Limited         Divis Laboratories Limited         Dr Reddy Laboratories         Marico Limited         ACC Limited         Heidelbergement India Limited         Future Retail Limited         Lupin Limited         Eicher Motors Limited         Eicher Motors Limited         Lupin Limited         United Breweries Limited         S.P.Apparels Limited         S.P.Apparels Limited         Fine Organics Ltd         6% Zee Entertainment Enterprises Ltd Cum Red Non Con         Pref Share         MMI, Deposits, CBLO & Others	0.23 0.23 0.22 0.20 0.17 0.16 0.15 0.14 0.14 0.14 0.14 0.12 0.12 0.12 0.11 0.11 0.10 0.10 0.10
Relaxo Footwears Limited         State Bank of India         Nestle India Limited         Chambal Fertilisers N Chemicals Limited         Maruti Suzuki India Limited         Delta Corp Limited         Mahindra And Mahindra Limited         Hindustan Unilever Limited         Container Corporation Of India Limited         Voltas Limited         Divis Laboratories Limited         Tech Mahindra Limited         Majesco Limited         India Limited         Divis Laboratories Limited         Tech Mahindra Limited         Majesco Limited         Divis Laboratories Limited         Dr Reddy Laboratories         Marico Limited         ACC Limited         Heidelbergcement India Limited         Heidelbergcement India Limited         Future Retail Limited         Lupin Limited         Eicher Motors Limited         Eicher Motors Limited         S.P. Apparels Limited         S.P. Apparels Limited         Fine Organics Ltd         G% Zee Entertainment Enterprises Ltd Cum Red Non Con         Pref Share	0.23 0.23 0.22 0.20 0.17 0.16 0.15 0.14 0.15 0.14 0.13 0.12 0.12 0.12 0.11 0.10 0.10 0.10 0.09 0.09 0.09 0.09

Builder Fund	
Government Securities	32.13
8.28% GOI 2027 (MD 21/09/2027)	6.51
6.97% GOI 2026 (MD 06/09/2026) 7.50% GOI 2034 (10.08.2034)	5.26 4.79
7.88% GOI 2030 (MD 19/03/2030)	3.93
8.24% GOI (MD 15/02/2027)	3.19
8.32% GOI (MD 02/08/2032)	3.15
8.24% GOI 2033 (MD 10/11/2033) 8.30% GOI 2040 (MD 02/07/2040)	2.03 1.45
8.08% GOI (MD 02/08/2022)	0.97
7.40% GOI 2035 (MD 09/09/2035)	0.76
7.80% GOI (MD 11/04/2021)	0.11
Corporate Debt	36.43
Housing Developement Finance Corp ZCB Sr-Q 013(MD09/03/2020)	4.54
9.25% Power Grid Corporation Ltd NCD (MD 09/03/2027) 9.475% Aditya Birla Finance Ltd NCD G-8 (MD	3.21
18/03/2022)	3.13
8.85% Axis Bank NCD (MD 05/12/2024)	1.99
8.29% MTNL NCD (MD 28/11/2024) Series IV-D 2014 8.50% NHPC Ltd NCD Sr-T Strrp D (MD 14/07/2022)	1.94 1.93
8.12% Export Import Bank Of India NCD (MD 25/04/2031)	1.91
Sr-TO2 8.042% Bajaj Finance Limited NCD (Option I) (MD 10/05/2021)	1.88
8.65% India Infradebt Ltd NCD (MD 21/08/2020)	1.87
7.40% GRUH Finance Ltd NCD (MD 30/09/20) F-010	1.86
8.45% HDFC Ltd. NCD Md (18/05/2026) (Series P - 012) 8.40% Larsen & Toubro Ltd NCD (MD 24/09/2020)	1.54 1.50
9.39% Power Finance Corporation Ltd NCD (MD	1.03
27/08/2029) 9.35% Rural Electrification Corpn. Ltd. NCD (MD	0.98
15/06/2022) 8.70% Power Finance Corporation Ltd. NCD (MD	0.97
14/05/2020) 8.72% Kotak Mahindra Bank Ltd NCD (MD 14/01/2022)	0.77
8.30% Rural Electrification Corpn. Ltd. NCD (MD	0.77
10/04/2025) 9.95% Tata Motors Ltd. NCD (MD 02/03/2020)	0.74
8.02% BPCL Ltd NCD (MD 11/03/2024)	0.73
9.39% Power Finance Corporation Ltd NCD (MD 27/08/2024)	0.61
7.17% NHAI NCD Md (23/12/2021)	0.56
9.05% Reliance Industries Ltd NCD (MD 17/10/2028) 8.49% L&T Infra Debt Fund Ltd NCD (MD 28/01/2025)	0.40
8.85% Power Grid Corpn. Of India Ltd. NCD (MD	0.39
<u>19/10/2022)</u> 9.61% Power Finance Corporation Ltd (MD 29/06/2021)	0.39
9.75% Tata Motors Ltd NCD (MD 24/05/2020)	0.37
8.60% Steel Authority Of India (MD 19/11/2019)	0.04
Equity	19.98
HDFC Bank Limited Reliance Industries Limited	2.14 1.94
ICICI Bank Limited	1.38
Housing Development Finance Corporation	1.22
Tata Consultancy Services Limited Infosys Limited	0.98
ITC Limited	0.97 0.77
Kotak Mahindra Bank Limited	0.68
Bajaj Finserv Limited	0.63
Bandhan Bank Ltd Bajaj Finance Limited	0.61 0.57
Larsen & Toubro Limited	0.57
Asian Paints Limited	0.48
Axis Bank Limited	0.46
Nestle India Limited Mahindra And Mahindra Limited	0.39
State Bank of India	0.37
Chambal Fertilisers N Chemicals Limited	0.34
Maruti Suzuki India Limited	0.33
Relaxo Footwears Limited Delta Corp Limited	0.29
Hindustan Unilever Limited	0.23
Voltas Limited	0.26
Container Corporation Of India Limited	0.26
Divis Laboratories Limited Tech Mahindra Limited	0.25
Coal India Limited	0.23

# Figures in percentage (%)

ICICI Lomba RD General Insurance Company Limited	0.23
Majesco Limited	0.22
Indian Hotels Co. Limited	0.21
Marico Limited ACC Limited	0.21
Dr Reddy Laboratories	0.20
Endurance Technologies Limited	0.19
NTPC Limited	0.18
Heidelbergcement India Limited	0.17
Lupin Limited	0.17
Eicher Motors Limited	0.17
Castrol India Limited	0.16
Future Retail Limited	0.15
United Breweries Limited	0.13
S.P.Apparels Limited	0.12
Fine Organics Ltd	0.03
6% Zee Entertainment Enterprises Ltd Cum Red Non Con	0.02
Pref Share	
HG Infra Engineering Ltd	0.02
MMI, Deposits, CBLO & Others	11.46
TREP - 01 Nov 2019	9.52
Cash & Cash Equivalent	1.93
Balancer Fund	
Government Securities	52.90
8.17% GOI 2044 (MD 01/12/2044)	8.56
8.33% GOI 2026 (MD 09/07/2026) 8.97% GOI 2030 (MD 05/12/2030)	6.78 6.25
9.23% GOI 2043 (MD 23/12/2043)	5.80
8.20% GOI (MD 15/02/2022)	5.57
8.60% GOI 2028 (MD 02/06/2028)	5.20
7.95% GOI 2032 (28.08.2032)	3.02
8.32% GOI (MD 02/08/2032)	2.06
8.30% GOI 2042 (MD 31/12/2042)	1.76
8.79% GOI 2021 (MD 08/11/2021)	1.65
8.15% GOI 2022 (MD 11/06/2022)	1.64
7% Fertilizer Co Spl GOI 2022 (MD 10/12/2022)	1.59
8.08% GOI (MD 02/08/2022)	1.32
8.28% GOI (MD 15/02/2032)	0.86
8.83% GOI 2023 (MD 25/11/2023)	0.85
. ,	1
Corporate Debt	11.45
Corporate Debt 9.05% Reliance Industries Ltd NCD (MD 17/10/2028)	11.45
Corporate Debt 9.05% Reliance Industries Ltd NCD (MD 17/10/2028) 8.25% Indian Railway Fin Corp NCD (MD 28/02/2024)	<b>11.45</b> 3.41 3.27
Corporate Debt 9.05% Reliance Industries Ltd NCD (MD 17/10/2028) 8.25% Indian Railway Fin Corp NCD (MD 28/02/2024) 9.47% Power Grid Corporation Ltd NCD (MD 31/03/2022)	11.45 3.41 3.27 2.48
Corporate Debt 9.05% Reliance Industries Ltd NCD (MD 17/10/2028) 8.25% Indian Railway Fin Corp NCD (MD 28/02/2024) 9.47% Power Grid Corporation Ltd NCD (MD 31/03/2022) 9.35% Power Grid Corporation NCD (MD 29/08/2021)	11.45 3.41 3.27 2.48 1.63
Corporate Debt 9.05% Reliance Industries Ltd NCD (MD 17/10/2028) 8.25% Indian Railway Fin Corp NCD (MD 28/02/2024) 9.47% Power Grid Corporation Ltd NCD (MD 31/03/2022) 9.35% Power Grid Corporation NCD (MD 29/08/2021) 9.36% Power Finance Corpn. Ltd. NCD (MD 01/08/2021)	11.45 3.41 3.27 2.48 1.63 0.65
Corporate Debt 9.05% Reliance Industries Ltd NCD (MD 17/10/2028) 8.25% Indian Railway Fin Corp NCD (MD 28/02/2024) 9.47% Power Grid Corporation Ltd NCD (MD 31/03/2022) 9.35% Power Grid Corporation NCD (MD 29/08/2021)	11.45 3.41 3.27 2.48 1.63
Corporate Debt 9.05% Reliance Industries Ltd NCD (MD 17/10/2028) 8.25% Indian Railway Fin Corp NCD (MD 28/02/2024) 9.47% Power Grid Corporation Ltd NCD (MD 31/03/2022) 9.35% Power Grid Corporation NCD (MD 29/08/2021) 9.36% Power Finance Corpn. Ltd. NCD (MD 01/08/2021)	11.45 3.41 3.27 2.48 1.63 0.65
Corporate Debt 9.05% Reliance Industries Ltd NCD (MD 17/10/2028) 8.25% Indian Railway Fin Corp NCD (MD 28/02/2024) 9.47% Power Grid Corporation Ltd NCD (MD 31/03/2022) 9.35% Power Grid Corporation NCD (MD 29/08/2021) 9.36% Power Finance Corpn. Ltd. NCD (MD 01/08/2021) Equity HDFC Bank Limited Reliance Industries Limited	11.45 3.41 3.27 2.48 1.63 0.65 22.48
Corporate Debt 9.05% Reliance Industries Ltd NCD (MD 17/10/2028) 8.25% Indian Railway Fin Corp NCD (MD 28/02/2024) 9.47% Power Grid Corporation Ltd NCD (MD 31/03/2022) 9.35% Power Grid Corporation NCD (MD 29/08/2021) 9.36% Power Finance Corpn. Ltd. NCD (MD 01/08/2021) Equity HDFC Bank Limited	11.45 3.41 3.27 2.48 1.63 0.65 22.48 2.63
Corporate Debt 9.05% Reliance Industries Ltd NCD (MD 17/10/2028) 8.25% Indian Railway Fin Corp NCD (MD 28/02/2024) 9.47% Power Grid Corporation Ltd NCD (MD 31/03/2022) 9.35% Power Grid Corporation NCD (MD 29/08/2021) 9.36% Power Finance Corpn. Ltd. NCD (MD 01/08/2021) Equity HDFC Bank Limited Reliance Industries Limited Housing Development Finance Corporation ICICI Bank Limited	11.45 3.41 3.27 2.48 1.63 0.65 22.48 2.63 2.53 1.83 1.60
Corporate Debt 9.05% Reliance Industries Ltd NCD (MD 17/10/2028) 8.25% Indian Railway Fin Corp NCD (MD 28/02/2024) 9.47% Power Grid Corporation Ltd NCD (MD 31/03/2022) 9.35% Power Grid Corporation NCD (MD 29/08/2021) 9.36% Power Finance Corpn. Ltd. NCD (MD 01/08/2021) Back Limited HDFC Bank Limited Housing Development Finance Corporation ICICI Bank Limited	11.45 3.41 3.27 2.48 1.63 0.65 22.48 2.63 2.53 1.83 1.60 1.25
Corporate Debt 9.05% Reliance Industries Ltd NCD (MD 17/10/2028) 8.25% Indian Railway Fin Corp NCD (MD 28/02/2024) 9.47% Power Grid Corporation Ltd NCD (MD 31/03/2022) 9.35% Power Grid Corporation NCD (MD 29/08/2021) 9.36% Power Finance Corpn. Ltd. NCD (MD 01/08/2021) Equity HDFC Bank Limited Reliance Industries Limited Housing Development Finance Corporation ICICI Bank Limited ITC Limited Kotak Mahindra Bank Limited	11.45 3.41 3.27 2.48 1.63 0.65 22.48 2.63 2.53 1.83 1.60 1.25 1.20
Corporate Debt 9.05% Reliance Industries Ltd NCD (MD 17/10/2028) 8.25% Indian Railway Fin Corp NCD (MD 28/02/2024) 9.47% Power Grid Corporation Ltd NCD (MD 31/03/2022) 9.35% Power Grid Corporation NCD (MD 29/08/2021) 9.36% Power Finance Corpn. Ltd. NCD (MD 01/08/2021) Equity HDFC Bank Limited Reliance Industries Limited Housing Development Finance Corporation ICICI Bank Limited ITC Limited Kotak Mahindra Bank Limited Tata Consultancy Services Limited	11.45 3.41 3.27 2.48 1.63 0.65 22.48 2.63 2.53 1.83 1.60 1.25 1.20 1.10
Corporate Debt 9.05% Reliance Industries Ltd NCD (MD 17/10/2028) 8.25% Indian Railway Fin Corp NCD (MD 28/02/2024) 9.47% Power Grid Corporation Ltd NCD (MD 31/03/2022) 9.35% Power Grid Corporation NCD (MD 29/08/2021) 9.36% Power Finance Corpn. Ltd. NCD (MD 01/08/2021) Equity HDFC Bank Limited Reliance Industries Limited Housing Development Finance Corporation ICICI Bank Limited ITC Limited Kotak Mahindra Bank Limited Tata Consultancy Services Limited Larsen & Toubro Limited	11.45 3.41 3.27 2.48 1.63 0.65 22.48 2.63 2.53 1.83 1.60 1.25 1.20 1.10 1.09
Corporate Debt 9.05% Reliance Industries Ltd NCD (MD 17/10/2028) 8.25% Indian Railway Fin Corp NCD (MD 28/02/2024) 9.47% Power Grid Corporation Ltd NCD (MD 31/03/2022) 9.35% Power Grid Corporation NCD (MD 29/08/2021) 9.36% Power Finance Corpn. Ltd. NCD (MD 01/08/2021) <b>Equity</b> HDFC Bank Limited Reliance Industries Limited Housing Development Finance Corporation ICICI Bank Limited ITC Limited Kotak Mahindra Bank Limited Tata Consultancy Services Limited Larsen & Toubro Limited	11.45           3.41           3.27           2.48           1.63           0.65           22.48           2.63           2.53           1.83           1.60           1.25           1.20           1.10           1.09
Corporate Debt 9.05% Reliance Industries Ltd NCD (MD 17/10/2028) 8.25% Indian Railway Fin Corp NCD (MD 28/02/2024) 9.47% Power Grid Corporation Ltd NCD (MD 31/03/2022) 9.35% Power Grid Corporation NCD (MD 29/08/2021) 9.36% Power Finance Corpn. Ltd. NCD (MD 01/08/2021) <b>Equity</b> HDFC Bank Limited Reliance Industries Limited Housing Development Finance Corporation ICICI Bank Limited ITC Limited Kotak Mahindra Bank Limited Tata Consultancy Services Limited Larsen & Toubro Limited Infosys Limited	11.45           3.41           3.27           2.48           1.63           0.65           22.48           2.63           2.53           1.83           1.60           1.25           1.20           1.10           1.09           0.73
Corporate Debt 9.05% Reliance Industries Ltd NCD (MD 17/10/2028) 8.25% Indian Railway Fin Corp NCD (MD 28/02/2024) 9.47% Power Grid Corporation Ltd NCD (MD 31/03/2022) 9.35% Power Grid Corporation NCD (MD 29/08/2021) 9.36% Power Finance Corpn. Ltd. NCD (MD 01/08/2021) 8.36% Power Finance Corpn. Ltd. NCD (MD 01/08/2021) 8.36% Power Finance Corpn. Ltd. NCD (MD 01/08/2021) 8.36% Power Finance Corpn. Ltd. NCD (MD 10/08/2021) 9.36% Power Finance Corpn. Ltd. NCD (MD 10/08/2021) 9.36% Power Finance Corpn. Ltd. NCD (MD 10/08/2021) 9.36% Power Finance Corpn. Ltd. NCD (MD 01/08/2021) 9.36% Power Finance Corpn. Ltd. NCD (MD 01/08/2021) 9.36% Power Finance Corporation ICICI Bank Limited 1.100 Information Services Limited 1.100 Inforsy Limited 1.100 Inforsy Limited 1.100 Inforsy Limited 1.100 Inforse Limited 1.100 I	11.45           3.41           3.27           2.48           1.63           0.65           22.48           2.63           2.53           1.83           1.60           1.25           1.20           1.109           0.09
Corporate Debt           9.05% Reliance Industries Ltd NCD (MD 17/10/2028)           8.25% Indian Railway Fin Corp NCD (MD 28/02/2024)           9.47% Power Grid Corporation Ltd NCD (MD 31/03/2022)           9.35% Power Grid Corporation NCD (MD 29/08/2021)           9.36% Power Finance Corpn. Ltd. NCD (MD 01/08/2021)           Bequity           HDFC Bank Limited           Housing Development Finance Corporation           ICICI Bank Limited           ITC Limited           Kotak Mahindra Bank Limited           Infosys Limited           Infosys Limited           Axis Bank Limited           Bandhan Bank Ltd           Axis Bank Limited	11.45 3.41 3.27 2.48 1.63 0.65 22.48 2.63 2.53 1.83 1.60 1.25 1.20 1.10 1.09 1.09 0.73 0.69 0.64
Corporate Debt           9.05% Reliance Industries Ltd NCD (MD 17/10/2028)           8.25% Indian Railway Fin Corp NCD (MD 28/02/2024)           9.47% Power Grid Corporation Ltd NCD (MD 31/03/2022)           9.35% Power Grid Corporation NCD (MD 29/08/2021)           9.36% Power Finance Corpn. Ltd. NCD (MD 10/08/2021)           Bequity           HDFC Bank Limited           Housing Development Finance Corporation           ICICI Bank Limited           ITC Limited           Kotak Mahindra Bank Limited           Tata Consultancy Services Limited           Larsen & Toubro Limited           Infosys Limited           Axis Bank Limited           Asian Raink Ltd           Asian Paints Limited	11.45           3.41           3.27           2.48           1.63           0.65           22.48           2.63           2.53           1.83           1.60           1.25           1.20           1.10           1.09           0.63
Corporate Debt           9.05% Reliance Industries Ltd NCD (MD 17/10/2028)           8.25% Indian Railway Fin Corp NCD (MD 28/02/2024)           9.47% Power Grid Corporation Ltd NCD (MD 31/03/2022)           9.35% Power Grid Corporation NCD (MD 29/08/2021)           9.36% Power Finance Corpn. Ltd. NCD (MD 10/08/2021)           Beince Industries Limited           HDFC Bank Limited           HUFC Bank Limited           Housing Development Finance Corporation           ICICI Bank Limited           TC Limited           Kotak Mahindra Bank Limited           Tata Consultancy Services Limited           Larsen & Toubro Limited           Infosys Limited           Bandhan Bank Ltd           Asian Paints Limited           Crompton Greaves Consumer Electricals Limited           Bajaj Finserv Limited	11.45           3.41           3.27           2.48           1.63           0.65           22.48           2.63           2.53           1.83           1.60           1.25           1.20           1.10           1.09           0.73           0.64           0.63           0.61
Corporate Debt           9.05% Reliance Industries Ltd NCD (MD 17/10/2028)           8.25% Indian Railway Fin Corp NCD (MD 28/02/2024)           9.47% Power Grid Corporation Ltd NCD (MD 31/03/2022)           9.35% Power Grid Corporation NCD (MD 29/08/2021)           9.36% Power Finance Corpn. Ltd. NCD (MD 10/08/2021)           Equity           HDFC Bank Limited           Reliance Industries Limited           Housing Development Finance Corporation           ICICI Bank Limited           Tota Consultancy Services Limited           Larsen & Toubro Limited           Infosys Limited           Axis Bank Limited           Saidan Bank Ltd           Asian Paints Limited           Crompton Greaves Consumer Electricals Limited           Bajaj Finserv Limited	11.45           3.41           3.27           2.48           1.63           0.65           22.48           2.63           2.53           1.83           1.60           1.25           1.20           1.10           1.09           0.73           0.69           0.63           0.61           0.50
Corporate Debt           9.05% Reliance Industries Ltd NCD (MD 17/10/2028)           8.25% Indian Railway Fin Corp NCD (MD 28/02/2024)           9.47% Power Grid Corporation Ltd NCD (MD 31/03/2022)           9.35% Power Grid Corporation NCD (MD 29/08/2021)           9.36% Power Finance Corpn. Ltd. NCD (MD 10/08/2021) <b>Equity</b> HDFC Bank Limited           Reliance Industries Limited           Housing Development Finance Corporation           ICICI Bank Limited           Totata Consultancy Services Limited           Larsen & Toubro Limited           Infosys Limited           Axis Bank Limited           Crompton Greaves Consumer Electricals Limited           Bajaj Finserv Limited           Marico Limited           Marico Limited	11.45           3.41           3.27           2.48           1.63           0.65           22.48           2.63           2.53           1.83           1.60           1.25           1.20           1.10           1.09           0.63           0.64           0.63           0.61           0.50           0.46
Corporate Debt         9.05% Reliance Industries Ltd NCD (MD 17/10/2028)         8.25% Indian Railway Fin Corp NCD (MD 28/02/2024)         9.47% Power Grid Corporation Ltd NCD (MD 31/03/2022)         9.35% Power Grid Corporation NCD (MD 29/08/2021)         9.36% Power Finance Corpn. Ltd. NCD (MD 10/08/2021)         Equity         HDFC Bank Limited         Reliance Industries Limited         Housing Development Finance Corporation         ICICI Bank Limited         Tata Consultancy Services Limited         Larsen & Toubro Limited         Infosys Limited         Axis Bank Limited         Bandhan Bank Ltd         Asian Paints Limited         Crompton Greaves Consumer Electricals Limited         Bajaj Finserv Limited         Marico Limited         Marindra And Mahindra Limited	11.45           3.41           3.27           2.48           1.63           0.65           22.48           2.63           2.53           1.83           1.60           1.25           1.20           1.10           1.09           0.63           0.64           0.63           0.61           0.50           0.46           0.45
Corporate Debt           9.05% Reliance Industries Ltd NCD (MD 17/10/2028)           8.25% Indian Railway Fin Corp NCD (MD 28/02/2024)           9.47% Power Grid Corporation Ltd NCD (MD 31/03/2022)           9.35% Power Grid Corporation NCD (MD 29/08/2021)           9.36% Power Finance Corpn. Ltd. NCD (MD 01/08/2021)           9.36% Power Finance Corp. Ltd. NCD (MD 01/08/2021) <b>Equity</b> HDFC Bank Limited           Housing Development Finance Corporation           ICICI Bank Limited           ITC Limited           Kotak Mahindra Bank Limited           Infosys Limited           Axis Bank Limited           Axis Bank Limited           Bandhan Bank Ltd           Asian Paints Limited           Crompton Greaves Consumer Electricals Limited           Bajf Finserv Limited           Marico Limited           Marico Limited           Maria And Mahindra Limited           State Bank of India           Dr Reddy Laboratories	11.45 3.41 3.27 2.48 1.63 0.65 22.48 2.63 2.53 1.83 1.60 1.25 1.20 1.10 1.09 1.09 0.73 0.69 0.64 0.63 0.61 0.50 0.46 0.45 0.43
Corporate Debt           9.05% Reliance Industries Ltd NCD (MD 17/10/2028)           8.25% Indian Railway Fin Corp NCD (MD 28/02/2024)           9.47% Power Grid Corporation Ltd NCD (MD 31/03/2022)           9.35% Power Grid Corporation NCD (MD 29/08/2021)           9.36% Power Finance Corpn. Ltd. NCD (MD 01/08/2021)           Bequity           HDFC Bank Limited           Reliance Industries Limited           Housing Development Finance Corporation           ICICI Bank Limited           ITC Limited           Kotak Mahindra Bank Limited           Tata Consultancy Services Limited           Larsen & Toubro Limited           Infosys Limited           Axis Bank Limited           Sank Limited           Bandhan Bank Ltd           Asian Paints Limited           Crompton Greaves Consumer Electricals Limited           Baji Finserv Limited           Marico Limited           Marico Limited           Marico Limited           Marico Limited           Bandhan Bank Ltd           Asian Paints Limited           Crompton Greaves Consumer Electricals Limited           Baji Finserv Limited           Mahindra And Mahindra Limited           State Bank of India           Dr Reddy Laboratories <td>11.45 3.41 3.27 2.48 1.63 0.65 22.48 2.63 2.53 1.83 1.60 1.25 1.20 1.10 1.09 0.73 0.69 0.64 0.63 0.61 0.50 0.45 0.43 0.39</td>	11.45 3.41 3.27 2.48 1.63 0.65 22.48 2.63 2.53 1.83 1.60 1.25 1.20 1.10 1.09 0.73 0.69 0.64 0.63 0.61 0.50 0.45 0.43 0.39
Corporate Debt           9.05% Reliance Industries Ltd NCD (MD 17/10/2028)           8.25% Indian Railway Fin Corp NCD (MD 28/02/2024)           9.47% Power Grid Corporation Ltd NCD (MD 31/03/2022)           9.35% Power Grid Corporation NCD (MD 29/08/2021)           9.36% Power Finance Corpn. Ltd. NCD (MD 10/08/2021)           Bequity           HDFC Bank Limited           Reliance Industries Limited           Housing Development Finance Corporation           ICICI Bank Limited           TCL Limited           Kotak Mahindra Bank Limited           Tata Consultancy Services Limited           Larsen & Toubro Limited           Infosys Limited           Axis Bank Limited           Saina Paints Limited           Asian Paints Limited           Bandhan Bank Ltd           Asian Paints Limited           Marico Limited           Marico Limited           Marico Limited           Marico Limited           Bajaj Finserv Limited           Marico Limited           Marico Limited           Marinda And Mahindra Limited           State Bank of India           Dr Reddy Laboratories           Bharti Airtel Limited	11.45           3.41           3.27           2.48           1.63           0.65           22.48           2.63           2.53           1.83           1.60           1.25           1.20           1.10           1.09           0.73           0.64           0.63           0.61           0.50           0.46           0.43           0.39           0.38
Corporate Debt         9.05% Reliance Industries Ltd NCD (MD 17/10/2028)         8.25% Indian Railway Fin Corp NCD (MD 28/02/2024)         9.47% Power Grid Corporation Ltd NCD (MD 31/03/2022)         9.35% Power Grid Corporation NCD (MD 29/08/2021)         9.36% Power Finance Corpn. Ltd. NCD (MD 10/08/2021)         Equity         HDFC Bank Limited         Reliance Industries Limited         Housing Development Finance Corporation         ICICI Bank Limited         TC Limited         Kotak Mahindra Bank Limited         Tata Consultancy Services Limited         Larsen & Toubro Limited         Infosys Limited         Axis Bank Limited         Saian Paints Limited         Crompton Greaves Consumer Electricals Limited         Bajaj Finserv Limited         Marico Limited         Marico Limited         Dr Reddy Laboratories         Bharti Airtel Limited         ACC Limited	11.45           3.41           3.27           2.48           1.63           0.65           22.48           2.63           2.53           1.83           1.60           1.25           1.20           1.10           1.09           0.73           0.64           0.63           0.61           0.50           0.46           0.43           0.39           0.38
Corporate Debt           9.05% Reliance Industries Ltd NCD (MD 17/10/2028)           8.25% Indian Railway Fin Corp NCD (MD 28/02/2024)           9.47% Power Grid Corporation Ltd NCD (MD 31/03/2022)           9.35% Power Grid Corporation NCD (MD 29/08/2021)           9.36% Power Finance Corpn. Ltd. NCD (MD 10/08/2021)           Equity           HDFC Bank Limited           Reliance Industries Limited           Housing Development Finance Corporation           ICICI Bank Limited           Tota Consultancy Services Limited           Larsen & Toubro Limited           Infosys Limited           Axis Bank Limited           Compose Consumer Electricals Limited           Asian Paints Limited           Corpose Consumer Electricals Limited           Bandhan Bank Ltd           Asian Paints Limited           Corpose Consumer Electricals Limited           Bajaj Finserv Limited           Marico Limited           Marico Limited           Marico Limited           Marindra And Mahindra Limited           State Bank of India           Dr Reddy Laboratories           Bharti Airtel Limited           ACC Limited           Maruti Suzuki India Limited           GAIL (India) Limited	11.45           3.41           3.27           2.48           1.63           0.65           22.48           2.63           2.53           1.83           1.60           1.25           1.20           1.10           1.09           0.73           0.64           0.63           0.61           0.50           0.46           0.43           0.38           0.38           0.31
Corporate Debt           9.05% Reliance Industries Ltd NCD (MD 17/10/2028)           8.25% Indian Railway Fin Corp NCD (MD 28/02/2024)           9.47% Power Grid Corporation Ltd NCD (MD 31/03/2022)           9.35% Power Grid Corporation NCD (MD 29/08/2021)           9.36% Power Finance Corpn. Ltd. NCD (MD 10/08/2021)           Equity           HDFC Bank Limited           Reliance Industries Limited           Housing Development Finance Corporation           ICICI Bank Limited           Totak Abhindra Bank Limited           Tata Consultancy Services Limited           Larsen & Toubro Limited           Infosys Limited           Axis Bank Limited           Crompton Greaves Consumer Electricals Limited           Grompton Greaves Consumer Electricals Limited           Bajaj Finserv Limited           Marico Limited           Mahindra And Mahindra Limited           State Bank of India           Dr Reddy Laboratories           Bharti Airtel Limited           ACC Limited           Maruti Suzuki India Limited           GAIL (India) Limited	11.45           3.41           3.27           2.48           1.63           0.65           22.48           2.63           2.53           1.83           1.60           1.25           1.20           1.10           1.09           0.63           0.61           0.50           0.46           0.45           0.39           0.38           0.31
Corporate Debt           9.05% Reliance Industries Ltd NCD (MD 17/10/2028)           8.25% Indian Railway Fin Corp NCD (MD 28/02/2024)           9.47% Power Grid Corporation Ltd NCD (MD 31/03/2022)           9.35% Power Grid Corporation NCD (MD 29/08/2021)           9.36% Power Finance Corpn. Ltd. NCD (MD 01/08/2021)           9.36% Power Finance Corp. Ltd. NCD (MD 01/08/2021) <b>Equity</b> HDFC Bank Limited           Reliance Industries Limited           Housing Development Finance Corporation           ICICI Bank Limited           ITC Limited           Kotak Mahindra Bank Limited           Tata Consultancy Services Limited           Larsen & Toubro Limited           Infosys Limited           Axis Bank Limited           Crompton Greaves Consumer Electricals Limited           Bajaj Finserv Limited           Marico Limited           Mahindra And Mahindra Limited           State Bank of India           Dr Reddy Laboratories           Bharti Airtel Limited           Maruti Suzuki India Limited           GALL (india) Limited           Bajaj Finance Limited	11.45 3.41 3.27 2.48 1.63 0.65 22.48 2.63 2.53 1.83 1.60 1.25 1.20 1.10 1.09 1.09 0.73 0.69 0.64 0.63 0.61 0.50 0.64 0.63 0.61 0.50 0.46 0.43 0.39 0.38 0.31 0.31 0.23
Corporate Debt           9.05% Reliance Industries Ltd NCD (MD 17/10/2028)           8.25% Indian Railway Fin Corp NCD (MD 28/02/2024)           9.47% Power Grid Corporation Ltd NCD (MD 31/03/2022)           9.35% Power Grid Corporation NCD (MD 29/08/2021)           9.36% Power Finance Corpn. Ltd. NCD (MD 01/08/2021)           Bequity           HDFC Bank Limited           Reliance Industries Limited           Housing Development Finance Corporation           ICICI Bank Limited           ITC Limited           Kotak Mahindra Bank Limited           Tata Consultancy Services Limited           Larsen & Toubro Limited           Infosys Limited           Axis Bank Limited           Compton Greaves Consumer Electricals Limited           Baigh Finserv Limited           Marico Limited           Mahindra And Mahindra Limited           State Bank of India           Dr Reddy Laboratories           Bharti Airtel Limited           AGL Limited           Maruti Suzuki India Limited           GAIL (India) Limited           Bajaj Finance Limited           Idex Limited	11.45           3.41           3.27           2.48           1.63           0.65           22.48           2.63           2.53           1.83           1.60           1.25           1.20           1.10           1.09           0.63           0.64           0.63           0.61           0.50           0.46           0.45           0.43           0.38           0.38           0.31           0.23
Corporate Debt           9.05% Reliance Industries Ltd NCD (MD 17/10/2028)           8.25% Indian Railway Fin Corp NCD (MD 28/02/2024)           9.47% Power Grid Corporation Ltd NCD (MD 31/03/2022)           9.35% Power Grid Corporation NCD (MD 29/08/2021)           9.36% Power Finance Corpn. Ltd. NCD (MD 10/08/2021) <b>Equity</b> HDFC Bank Limited           Housing Development Finance Corporation           ICICI Bank Limited           ICICI Bank Limited           ITC Limited           Kotak Mahindra Bank Limited           Tata Consultancy Services Limited           Larsen & Toubro Limited           Infosys Limited           Axis Bank Limited           Bandhan Bank Ltd           Asian Paints Limited           Marico Limited           Marico Limited           Marico Limited           Marico Limited           Marico Limited           Marino Limited           Marino Limited           Maruti Suzuki India Limited           Galiq Linited	11.45           3.41           3.27           2.48           1.63           0.65           22.48           2.63           2.53           1.80           1.25           1.20           1.10           1.09           0.673           0.68           0.63           0.61           0.50           0.46           0.43           0.39           0.38           0.31           0.23           0.23           0.23
Corporate Debt           9.05% Reliance Industries Ltd NCD (MD 17/10/2028)           8.25% Indian Railway Fin Corp NCD (MD 28/02/2024)           9.47% Power Grid Corporation Ltd NCD (MD 31/03/2022)           9.35% Power Grid Corporation NCD (MD 29/08/2021)           9.36% Power Finance Corpn. Ltd. NCD (MD 10/08/2021) <b>Equity</b> HDFC Bank Limited           Housing Development Finance Corporation           ICICI Bank Limited           TC Limited           Kotak Mahindra Bank Limited           Tata Consultancy Services Limited           Larsen & Toubro Limited           Infosys Limited           Bandhan Bank Ltd           Axis Bank Limited           Grompton Greaves Consumer Electricals Limited           Bandhan Bank Ltd           Asian Paints Limited           Marico Limited           Grompton Greaves Consumer Electricals Lim	11.45           3.41           3.27           2.48           1.63           0.65           22.48           2.63           2.53           1.83           1.60           1.25           1.20           1.10           1.09           0.73           0.64           0.63           0.61           0.50           0.46           0.43           0.39           0.38           0.31           0.23           0.22           0.21
Corporate Debt           9.05% Reliance Industries Ltd NCD (MD 17/10/2028)           8.25% Indian Railway Fin Corp NCD (MD 28/02/2024)           9.47% Power Grid Corporation Ltd NCD (MD 31/03/2022)           9.35% Power Grid Corporation NCD (MD 29/08/2021)           9.36% Power Finance Corpn. Ltd. NCD (MD 10/08/2021) <b>Equity</b> HDFC Bank Limited           Reliance Industries Limited           Housing Development Finance Corporation           ICICI Bank Limited           TIT Limited           Kotak Mahindra Bank Limited           Tata Consultancy Services Limited           Larsen & Toubro Limited           Infosys Limited           Axis Bank Limited           Compton Greaves Consumer Electricals Limited           Bandhan Bank Ltd           Asian Paints Limited           Corporton Greaves Consumer Electricals Limited           Bajaj Finserv Limited           Marico Limited           Marico Limited           Marico Limited           Maridy Laboratories           Bharti Airtel Limited           ACC Limited           Maruti Suzuki India Limited           GALL (India) Limited           Bajaj Finance Limited           Maruti Suzuki India Limited	11.45           3.41           3.27           2.48           1.63           2.63           2.53           1.83           1.60           1.25           1.20           1.10           1.09           0.63           0.64           0.63           0.61           0.50           0.46           0.43           0.39           0.38           0.31           0.23           0.22           0.21           0.14
Corporate Debt           9.05% Reliance Industries Ltd NCD (MD 17/10/2028)           8.25% Indian Railway Fin Corp NCD (MD 28/02/2024)           9.47% Power Grid Corporation Ltd NCD (MD 31/03/2022)           9.35% Power Grid Corporation NCD (MD 29/08/2021)           9.36% Power Finance Corpn. Ltd. NCD (MD 10/08/2021)           Equity           HDFC Bank Limited           Reliance Industries Limited           Housing Development Finance Corporation           ICIC Bank Limited           TIC Limited           Kotak Mahindra Bank Limited           Tata Consultancy Services Limited           Larsen & Toubro Limited           Infosys Limited           Axis Bank Limited           Torompton Greaves Consumer Electricals Limited           Bandhan Bank Ltd           Asian Paints Limited           Crompton Greaves Consumer Electricals Limited           Bajaj Finserv Limited           Marico Limited           Marico Limited           Marico Limited           Marite Limited           Acte Bank of India           Dr Reddy Laboratories           Bharti Airtel Limited           ACC Limited           Maruti Suzuki India Limited           GAIL (India) Limited           Bajaj Fina	11.45           3.41           3.27           2.48           1.63           0.65           2.48           2.63           2.53           1.83           1.60           1.25           1.20           1.10           1.09           0.73           0.64           0.63           0.61           0.50           0.46           0.43           0.38           0.38           0.31           0.23           0.22           0.21           0.14           0.11
Corporate Debt           9.05% Reliance Industries Ltd NCD (MD 17/10/2028)           8.25% Indian Railway Fin Corp NCD (MD 28/02/2024)           9.47% Power Grid Corporation Ltd NCD (MD 31/03/2022)           9.35% Power Grid Corporation NCD (MD 29/08/2021)           9.36% Power Finance Corpn. Ltd. NCD (MD 01/08/2021)           Equity           HDFC Bank Limited           Reliance Industries Limited           Housing Development Finance Corporation           ICICI Bank Limited           ITC Limited           Kotak Mahindra Bank Limited           Tata Consultancy Services Limited           Larsen & Toubro Limited           Infosys Limited           Axis Bank Limited           Sank Limited           Bandhan Bank Ltd           Asian Paints Limited           Crompton Greaves Consumer Electricals Limited           Baji Finserv Limited           Marico Limited           Mahindra And Mahindra Limited           State Bank of India           Dr Reddy Laboratories           Bharti Airtel Limited           AGL (India) Limited           Bajaj Finance Limited           Ultratech Cement Limited           Grompton Greaves Consumer Electricals Limited           Babarti Airtel Limited	11.45           3.41           3.27           2.48           1.63           2.63           2.53           1.83           1.60           1.25           1.20           1.10           1.09           0.63           0.64           0.63           0.61           0.50           0.46           0.43           0.39           0.38           0.31           0.23           0.22           0.21           0.14
Corporate Debt           9.05% Reliance Industries Ltd NCD (MD 17/10/2028)           8.25% Indian Railway Fin Corp NCD (MD 28/02/2024)           9.47% Power Grid Corporation Ltd NCD (MD 31/03/2022)           9.35% Power Grid Corporation NCD (MD 29/08/2021)           9.36% Power Finance Corpn. Ltd. NCD (MD 10/08/2021) <b>Equity</b> HDFC Bank Limited           Reliance Industries Limited           Housing Development Finance Corporation           ICIC Bank Limited           TGC Limited           Kotak Mahindra Bank Limited           Tata Consultancy Services Limited           Larsen & Toubro Limited           Infosys Limited           Axis Bank Limited           Grompton Greaves Consumer Electricals Limited           Bandhan Bank Ltd           Asian Paints Limited           Crompton Greaves Consumer Electricals Limited           Bajaj Finserv Limited           Marico Limited           Marico Limited           Marico Limited           Marindra And Mahindra Limited           State Bank of India           Dr Reddy Laboratories           Bharti Airtel Limited           ACC Limited           Maruti Suzuki India Limited           GAIL (India) Limited	11.45           3.41           3.27           2.48           1.63           0.65           2.48           2.63           2.53           1.83           1.60           1.25           1.20           1.10           1.09           0.73           0.64           0.63           0.61           0.50           0.46           0.43           0.38           0.38           0.31           0.23           0.22           0.21           0.14           0.11

MMI, Deposits, CBLO & Others	13.16
TREP - 01 Nov 2019 Cash & Cash Equivalent	11.59 1.57
	1.57
Enhancer Fund	
Government Securities	26.51
9.23% GOI 2043 (MD 23/12/2043)	2.82
8.60% GOI 2028 (MD 02/06/2028)	2.50
7.95% GOI 2032 (28.08.2032)	2.37
8.24% GOI (MD 15/02/2027)	1.68
8.13% GOI 2045 (MD 22/06/2045)	1.67
7.88% GOI 2030 (MD 19/03/2030)	1.39
6.97% GOI 2026 (MD 06/09/2026)	1.30
8.97% GOI 2030 (MD 05/12/2030)	1.13
8.28% GOI (MD 15/02/2032) 7.06% GOI 2046 (MD 10/10/2046)	1.00 0.82
8.33% GOI 2036 (07/06/2036)	0.82
8.28% GOI 2027 (MD 21/09/2027)	0.73
7.59% GOI 2026 (MD 11/01/2026)	0.73
8.33% GOI 2026 (MD 09/07/2026)	0.73
8.30% GOI 2042 (MD 31/12/2042)	0.67
6.79% GOI 2029 (MD 26/12/2029)	0.61
7.50% GOI 2034 (10.08.2034)	0.61
9.20% GOI 2030 (MD 30/09/2030)	0.53
8.20% GOI 2025 (MD 24/09/2025)	0.41
8.22% State Developement -Punjab Spl 2026 (MD	0.40
30/03/2026)	
8.17% GOI 2044 (MD 01/12/2044)	0.34
7.40% GOI 2035 (MD 09/09/2035)	0.32
8.32% GOI (MD 02/08/2032) 8.24% GOI 2033 (MD 10/11/2033)	0.23
8.35% GOI 2022 (M/D. 14.05.2022)	0.22
8.83% GOI 2041 (MD 12/12/2041)	0.20
8.26% GOI 2027 (MD - 02/08/2027)	0.20
8.35% State Developement -Gujrat 2029 (MD	
06/03/2029) 8.43% State Developement Loan-TN2028(MD	0.17
07/03/2028)	0.17
7.73% GOI 2034 (MD 19/12/2034)	0.16
7% Fertilizer Co Spl GOI 2022 (MD 10/12/2022)	0.16
6.62% GOI 2051 (MD 28/11/2051)	0.14
8.83% GOI 2023 (MD 25/11/2023)	0.14
9.63% State Developement -Maharashtra 2024 (MD 12/02/2024)	0.13
8.20% GOI Oil Spl Bond 2023 (MD - 10/11/2023)	0.13
8.30% GOI 2040 (MD 02/07/2040)	0.10
8.91% State Developement -Andhra Pradesh 2022(MD	0.08
21/11/2022) 8.85% State Developement Loan-Maharashtra2022(MD	0.00
03/10/2022)	0.08
9.95% Food Corporation Of India NCD (MD 07/03/2022) 7.69% GOI 2043 (MD 17/06/2043)	0.08
10.18% GOI 2026 (M/D. 11.09.2026)	0.07
8.30% Fertilizer Co GOI (MD 07/12/2023)	0.05
7.80% GOI (MD 11/04/2021)	0.05
6.13% GOI 2028 (MD 04.06.2028) 8.03% FCI Spl Bonds (MD 15/12/2024)	0.03
8.15% GOI FCI SB Bonds (MD 16/10/2022)	0.03
6.30% GOI 2023 (MD 09/04/2023)	0.01
7.94% GOI Bond 24-05-2021 8.20% GOI Oil (MD 12/02/2024)	0.01
8.20% 601 011 (MD 12/02/2024) 8.40% 0il Mkt Co GOI Bond 2026 (MD 29/03/2026)	0.01
7.59% GOI 2029 (MD 20/03/2029)	0.01
7.80% GOI (MD 03/05/2020)	0.01
8.15% GOI 2022 (MD 11/06/2022) 8.20% GOI (MD 15/02/2022)	0.01
Corporate Debt 2% Tata Steel Ltd NCD (MD 23/04/2022)	31.29

8.90% SBI 10 Year Basel 3 Compliant Tier 2 Sr 1(02/11/28)	0.82
9.55% Hindalco Industries Ltd. NCD (MD 25/04/2022)	0.78
9.05% SBI Perpetual NCD (Call- 27/01/2020) Step Up	0.73
Rate 9.55 7.23% Power Finance Corpn. Ltd. NCD (MD 05/01/2027) (Sr:155	0.60
9.475% Aditya Birla Finance Ltd NCD G-8 (MD 18/03/2022)	0.53
7.50% Apollo Tyres Limited Maturity 20Th Oct 2023	0.47
9.10% SBI Perpetual NCD Call/Step-Up 25/11/2019	0.46
9.39% Power Finance Corporation Ltd NCD (MD 27/08/2029)	0.44
Aditya Birla Fashion & Retail Ltd ZCB (MD 14/08/2021) 9.02% Rural Electrification Corpn. Ltd. NCD (MD	0.44
19/11/2022)	0.41
8.45% IRFC NCD (MD 04/12/2028) 8.27% Rural Electrification Corpn. Ltd. NCD (MD	0.41
06/02/2025)	0.40
9.02% Tata Motors Ltd NCD (MD 10/12/2021)	0.40
8.39% NABARD NCD (MD 19/07/2021) Series 19D 7.60% Axis Bank Ltd NCD (MD 20/10/2023)	0.40
8.03% Power Finance Corporation Ltd NCD (MD	
02/05/2026) (Put	0.39
8.5250% LIC Housing Finance Ltd. NCD (MD 24/09/2020) 9.60% Hindalco Industries Ltd. NCD (MD 02/08/2022)	0.39
8.75% Larsen & Toubro Ltd Part Pay Stepup 9.15 NCD 11/05/202	0.39
8.65% Larsen & Tubro Ltd. Reset 8.95% (MD 26/05/2020)	0.39
8.15% Tata Steel Ltd NCD (MD 01/10/2026)	0.38
7.30% Power Grid Corporation NCD (MD 19/06/2027) 9.35% Rural Electrification Corpn. Ltd. NCD (MD	0.38
15/06/2022)	0.35
8.72% Kotak Mahindra Bank Ltd NCD (MD 14/01/2022)	0.35
8.57% Rural Electrification Corpn. Ltd. NCD (MD 21/12/2024)	0.33
8.63% L&T Infra Debt Fund Ltd NCD (MD 07/01/2026) Series	0.32
7.95% LIC Housing Finance Ltd. NCD (MD 24/03/2022)	0.32
9.75% Tata Motors Ltd NCD (MD 24/05/2020) 7.75% LIC Housing Finance Ltd NCD (MD 23/11/2027)	0.31
Tr 353 8.70% Power Finance Corpn Ltd NCD (MD 15/01/2020)	0.3
8.30% Steel Authority Of India (MD 21/01/2020)	0.3
8.50% IRFC NCD (MD 22/06/2020)	0.3
10.70% IRFC NCD (MD 11/09/2023)	0.3
Bharti Telecom Ltd. ZCB (MD 19/02/2021) Series 2           9.25% LIC Housing Finance Ltd NCD (MD 01/01/2023)	0.22
9.25% Reliance Jio Infocomm Limited NCD (MD 16/06/2024)	0.25
9.15% SBI Perp NCD Call 18/01/2020 Stepup 9.65	0.25
8.48% Power Finance Corpn. Ltd. NCD (09/12/2024) Series 124	0.25
8.00% Hindustan Petroleum Corp Ltd NCD (MD 25/04/2024)	0.24
9.30% HDFC Ltd NCD (MD 18/01/2021)	0.24
7.60% ICICI Bank Ltd NCD (MD 07/10/2023) 8.78% Power Finance Corpn. Ltd. NCD (MD 15/11/2020)	0.24
8.55% India Infradebt Ltd NCD (MD 21/08/2020)	0.23
9.15% ICICI Bank Ltd NCD (MD 31/12/2022)	0.20
	0.19
8.93% Power Grid Corporation Of India Ltd NCD (MD 20/10/2025	0.18
20/10/2025 8.82% Rural Electrification Corpn. Ltd. NCD (MD 12/04/2023)	0.16
20/10/2025 8.82% Rural Electrification Corpn. Ltd. NCD (MD 12/04/2023) 8.70% Power Grid Corporation NCD (MD 15/07/2028) [C]	0.16
20/10/2025 8.82% Rural Electrification Corpn. Ltd. NCD (MD 12/04/2023) 8.70% Power Grid Corporation NCD (MD 15/07/2028) [C] 8.50% NHPC Ltd NCD Sr-T Strrp K (MD 14/07/2029)	1 f
20/10/2025 8.82% Rural Electrification Corpn. Ltd. NCD (MD 12/04/2023) 8.70% Power Grid Corporation NCD (MD 15/07/2028) [C]	
20/10/2025 8.82% Rural Electrification Corpn. Ltd. NCD (MD 12/04/2023) 8.70% Power Grid Corporation NCD (MD 15/07/2028) [C] 8.50% NHPC Ltd NCD Sr-T Strrp K (MD 14/07/2029) 8.50% NHPC Ltd NCD Sr-T Strrp J (MD 14/07/2028) 8.29% MTNL NCD (MD 28/11/2024) Series Iv-D 2014 8.25% Indian Railway Fin Corp NCD (MD 28/02/2024)	0.16
20/10/2025 8.82% Rural Electrification Corpn. Ltd. NCD (MD 12/04/2023) 8.70% Power Grid Corporation NCD (MD 15/07/2028) [C] 8.50% NHPC Ltd NCD Sr-T Strrp K (MD 14/07/2028) 8.50% MTNL NCD (MD 28/11/2024) Series Iv-D 2014 8.25% Indian Railway Fin Corp NCD (MD 28/02/2024) 9.35% Power Grid Corporation NCD (MD 29/08/2021)	0.16 0.16 0.16
20/10/2025 8.82% Rural Electrification Corpn. Ltd. NCD (MD 12/04/2023) 8.70% Power Grid Corporation NCD (MD 15/07/2028) [C] 8.50% NHPC Ltd NCD Sr-T Strrp K (MD 14/07/2028) 8.29% MTNL NCD (MD 28/11/2024) Series Iv-D 2014 8.25% Indian Railway Fin Corp NCD (MD 28/02/2024) 9.35% Power Grid Corporation NCD (MD 29/08/2021) 8.51% NABARD NCD (MD 19/12/2033) Series LTIF 3C 8.30% Rural Electrification Corpn. Ltd. NCD (MD	0.16 0.16 0.16 0.16 0.16 0.16
20/10/2025 8.82% Rural Electrification Corpn. Ltd. NCD (MD 12/04/2023) 8.70% Power Grid Corporation NCD (MD 15/07/2028) [C] 8.50% NHPC Ltd NCD Sr-T Strrp J (MD 14/07/2029) 8.50% NHPC Ltd NCD Sr-T Strrp J (MD 14/07/2028) 8.29% MTNL NCD (MD 28/11/2024) Series Iv-D 2014 8.25% Indian Railway Fin Corp NCD (MD 28/02/2024) 9.35% Power Grid Corporation NCD (MD 28/02/2024) 9.51% NABARD NCD (MD 19/12/2033) Series LTIF 3C 8.30% Rural Electrification Corpn. Ltd. NCD (MD 10/04/2025)	0.16 0.16 0.16 0.16 0.16
20/10/2025 8.82% Rural Electrification Corpn. Ltd. NCD (MD 12/04/2023) 8.70% Power Grid Corporation NCD (MD 15/07/2028) [C] 8.50% NHPC Ltd NCD Sr-T Strrp K (MD 14/07/2029) 8.50% NHPC Ltd NCD Sr-T Strrp J (MD 14/07/2028) 8.29% MTNL NCD (MD 28/11/2024) Series Iv-D 2014 8.25% Indian Railway Fin Corp NCD (MD 28/02/2024) 9.35% Power Grid Corporation NCD (MD 29/08/2021) 8.51% NABARD NCD (MD 19/12/2033) Series LTIF 3C 8.30% Rural Electrification Corpn. Ltd. NCD (MD 10/04/2025) 9.60% ILC Housing Finance Ltd NCD (MD 07/03/2021) 8.90% Indiabulls Housing Finance Ltd NCD Sr. Iii B (MD	0.16 0.16 0.16 0.16 0.16 0.16
20/10/2025 8.82% Rural Electrification Corpn. Ltd. NCD (MD 12/04/2023) 8.70% Power Grid Corporation NCD (MD 15/07/2028) [C] 8.50% NHPC Ltd NCD Sr-T Strrp J (MD 14/07/2029) 8.50% NHPC Ltd NCD Sr-T Strrp J (MD 14/07/2028) 8.29% MTNL NCD (MD 28/11/2024) Series Iv-D 2014 8.25% Indian Railway Fin Corp NCD (MD 28/02/2024) 9.35% Power Grid Corporation NCD (MD 29/08/2021) 8.51% NABARD NCD (MD 19/12/2033) Series LTIF 3C 8.30% Rural Electrification Corpn. Ltd. NCD (MD 10/04/2025) 9.60% LIC Housing Finance Ltd NCD (MD 07/03/2021) 8.90% Indiabulls Housing Finance Ltd NCD Sr. Iii B (MD 26/09 8.30% GAIL (India) Ltd.Ib NCD (MD 23/02/2023) Call -	0.16 0.16 0.16 0.16 0.16 0.16 0.16
20/10/2025 8.82% Rural Electrification Corpn. Ltd. NCD (MD 12/04/2023) 8.70% Power Grid Corporation NCD (MD 15/07/2028) [C] 8.50% NHPC Ltd NCD Sr-T Strrp K (MD 14/07/2029) 8.50% NHPC Ltd NCD Sr-T Strrp J (MD 14/07/2028) 8.29% MTNL NCD (MD 28/11/2024) Series Iv-D 2014 8.25% Indian Railway Fin Corp NCD (MD 28/02/2024) 9.35% Power Grid Corporation NCD (MD 29/08/2021) 8.51% NABARD NCD (MD 19/12/2033) Series LTIF 3C 8.30% Rural Electrification Corpn. Ltd. NCD (MD 10/04/2025) 9.60% LIC Housing Finance Ltd NCD Sr. Iii B (MD 26/09 8.30% GAIL (India) Ltd.Ib NCD (MD 23/02/2023) Call - 23/0 8.23% Rural Electrification Corpn. Ltd. NCD (MD	0.16 0.16 0.16
20/10/2025 8.82% Rural Electrification Corpn. Ltd. NCD (MD 12/04/2023) 8.70% Power Grid Corporation NCD (MD 15/07/2028) [C] 8.50% NHPC Ltd NCD Sr-T Strrp K (MD 14/07/2029) 8.50% NHPC Ltd NCD Sr-T Strrp J (MD 14/07/2028) 8.29% MTNL NCD (MD 28/11/2024) Series Iv-D 2014 8.25% Indian Railway Fin Corp NCD (MD 28/02/2024) 9.35% Power Grid Corporation NCD (MD 28/02/2024) 9.35% Power Grid Corporation NCD (MD 29/08/2021) 8.51% NABARD NCD (MD 19/12/2033) Series LTIF 3C 8.30% Rural Electrification Corpn. Ltd. NCD (MD 10/04/2025) 9.60% LIC Housing Finance Ltd NCD Sr. Iii B (MD 26/09 8.30% GAIL (India) Ltd.Ib NCD (MD 23/02/2023) Call - 23/0	0.16 0.16 0.16 0.16 0.16 0.16 0.16

## Figures in percentage (%)

8.75% Aditya Birla Finance Ltd NCD (MD 24/06/2021)	
	0.16
C4 Fy2016 9.05% SBI Perpetual Call 20/09/20 Step Up 50Bps	0.16
8.32% Power Grid Corporation Of India Ltd NCD (MD	0.16
23/12/2020 9.90% Tata Motors Ltd NCD (MD 07/05/2020)	0.16
7.86% LIC Housing Finance Ltd. NCD (MD 17/05/2027)	0.16
8.07% Energy Efficiency Services Ltd NCD STRPP B (MD	0.16
20/09/2 8.25% Eid Parry India (MD 27/04/2021)	0.16
8.75% Indiabulls Housing Finance Ltd NCD Sr L(MD	0.15
21/02/2020 9.20% L&T Housing Finance NCD (MD 16/01/2020)	0.15
9.23% LIC Housing Finance Ltd NCD (MD 13/12/2022)	0.15
7.20% Power Grid Corporation NCD (MD 09/08/2027)	0.15
9.95% Tata Motors Ltd. NCD (MD 02/03/2020)	0.15
8.70% Power Finance Corporation Ltd. NCD (MD 14/05/2020)	0.14
9.00% Punjab National Bank NCD (Perpetual) Call/Step-Up 27/1	0.14
9.75% Rural Electrification Corpn. Ltd. NCD (MD 11/11/2021)	0.13
9.45% LIC Housing Finance Ltd NCD (MD 30/01/2022)	0.13
8.13% Power Grid Corporation NCD (MD 25/04/2023) [D]	0.12
8.13% Power Grid Corporation NCD (MD 25/04/2024) [E]	0.12
8.14% Nuclear Power Corpn Of India Ltd (MD 25/03/2027) Sr-Xx	0.12
8.13% Power Grid Corporation NCD (MD 25/04/2026) [G]	0.12
8.13% Power Grid Corporation NCD (MD 25/04/2025) [F]	0.12
8.85% Axis Bank NCD (MD 05/12/2024)	0.12
8.83% Export Import Bank Of India NCD (MD 09/01/2023) 8.35% LIC Housing Eiganco Ltd. NCD (MD 23/10/2020)	0.11
8.35% LIC Housing Finance Ltd. NCD (MD 23/10/2020) 8.02% BPCL Ltd NCD (MD 11/03/2024)	0.11
8.49% L&T Infra Debt Fund Ltd NCD (MD 28/01/2025)	0.10
8.46% HDFC Ltd. NCD Md (15/06/2026)Put 15/07/2017	0.10
Sr P - 16 6.99% Ultratech Cement Ltd NCD (MD 24/11/2021)	0.09
9.15% Export Import Bank Of India NCD (MD 05/09/2022)	0.09
8.50% Indiabulls Housing Finance Ltd NCD Sr I-010 (MD	0.09
27/03/ 0.50% CDUILI Einange Ltd NCD (MD 20/10/28) E 016	
9.50% GRUH Finance Ltd NCD (MD 30/10/28) F 016 9.75% Cholamandalam Invt And Fin Co Ltd NCD (MD	0.09
23/08/2028) 9.70% HDB Fin.Ser.Ltd NCD T-Ii S-2014I/1/7Sub(MD	0.09
20/06/2024)	0.09
9.34% HDFC Ltd. NCD Md (28/08/2024)	0.08
9.30% India Infradebt Ltd NCD (MD 19/06/2024) Series I	0.08
9.25% Power Grid Corporation Ltd NCD (MD 09/03/2027) HDFC Ltd. ZCB (MD 10/05/2021)Series P-010	0.08
8.12% Export Import Bank Of India NCD (MD 25/04/2031)	
	0.08
Sr-T02 9.20% Cholamandalam Invt And Fin Co Ltd NCD (MD	
	0.08
9.20% Cholamandalam Invt And Fin Co Ltd NCD (MD 09/11/2023) 9.15% Axis Bank NCD (MD 31/12/2022)	0.08
9.20% Cholamandalam Invt And Fin Co Ltd NCD (MD 09/11/2023) 9.15% Axis Bank NCD (MD 31/12/2022) 8.54% NHPC Ltd NCD (MD 26/11/2024) (Sr S2)	
9.20% Cholamandalam Invt And Fin Co Ltd NCD (MD 09/11/2023) 9.15% Axis Bank NCD (MD 31/12/2022) 8.54% NHPC Ltd NCD (MD 26/11/2024) (Sr S2) 8.60% Power Finance Corporation Ltd NCD (MD 07/08/2024)	0.08
9.20% Cholamandalam Invt And Fin Co Ltd NCD (MD 09/11/2023) 9.15% Axis Bank NCD (MD 31/12/2022) 8.54% NHPC Ltd NCD (MD 26/11/2024) (Sr S2) 8.60% Power Finance Corporation Ltd NCD (MD 07/08/2024) 8.49% NHPC Ltd NCD (MD 26/11/2024) (Sr S1)	0.08 0.08 0.08 0.08
9.20% Cholamandalam Invt And Fin Co Ltd NCD (MD 09/11/2023) 9.15% Axis Bank NCD (MD 31/12/2022) 8.54% NHPC Ltd NCD (MD 26/11/2024) (Sr S2) 8.60% Power Finance Corporation Ltd NCD (MD 07/08/2024) 8.49% NHPC Ltd NCD (MD 26/11/2024) (Sr S1) 8.54% NHPC Ltd NCD (MD 26/11/2029) (Sr S2)	0.08 0.08 0.08 0.08 0.08 0.08
9.20% Cholamandalam Invt And Fin Co Ltd NCD (MD 09/11/2023) 9.15% Axis Bank NCD (MD 31/12/2022) 8.54% NHPC Ltd NCD (MD 26/11/2024) (Sr S2) 8.60% Power Finance Corporation Ltd NCD (MD 07/08/2024) 8.43% NHPC Ltd NCD (MD 26/11/2024) (Sr S1) 8.54% NHPC Ltd NCD (MD 26/11/2029) (Sr S2) 8.85% NHPC Ltd NCD (MD 11/02/2023) (Sr R2)	0.08 0.08 0.08 0.08
9.20% Cholamandalam Invt And Fin Co Ltd NCD (MD 09/11/2023) 9.15% Axis Bank NCD (MD 31/12/2022) 8.54% NHPC Ltd NCD (MD 26/11/2024) (Sr S2) 8.60% Power Finance Corporation Ltd NCD (MD 07/08/2024) 8.49% NHPC Ltd NCD (MD 26/11/2024) (Sr S1) 8.54% NHPC Ltd NCD (MD 26/11/2029) (Sr S2) 8.85% NHPC Ltd NCD (MD 11/02/2023) (Sr R2) 8.80% Power Grid Corporation Of India Ltd NCD (MD 13/03/2023	0.08 0.08 0.08 0.08 0.08 0.08
9.20% Cholamandalam Invt And Fin Co Ltd NCD (MD 09/11/2023) 9.15% Axis Bank NCD (MD 31/12/2022) 8.54% NHPC Ltd NCD (MD 26/11/2024) (Sr S2) 8.60% Power Finance Corporation Ltd NCD (MD 07/08/2024) 8.49% NHPC Ltd NCD (MD 26/11/2024) (Sr S1) 8.54% NHPC Ltd NCD (MD 26/11/2029) (Sr S2) 8.85% NHPC Ltd NCD (MD 11/02/2023) (Sr R2) 8.80% Power Grid Corporation Of India Ltd NCD (MD 13/03/2023 9.30% Power Grid Corpn. Of India Ltd. NCD (MD 28/06/2022)	0.08 0.08 0.08 0.08 0.08 0.08 0.08
9.20% Cholamandalam Invt And Fin Co Ltd NCD (MD 09/11/2023) 9.15% Axis Bank NCD (MD 31/12/2022) 8.54% NHPC Ltd NCD (MD 26/11/2024) (Sr S2) 8.60% Power Finance Corporation Ltd NCD (MD 07/08/2024) 8.49% NHPC Ltd NCD (MD 26/11/2024) (Sr S1) 8.54% NHPC Ltd NCD (MD 26/11/2029) (Sr S2) 8.85% NHPC Ltd NCD (MD 11/02/2023) (Sr R2) 8.80% Power Grid Corporation Of India Ltd NCD (MD 13/03/2023 9.30% Power Grid Corpn. Of India Ltd. NCD (MD 28/06/2022)	0.08 0.08 0.08 0.08 0.08 0.08 0.08 0.08
9.20% Cholamandalam Invt And Fin Co Ltd NCD (MD 09/11/2023) 9.15% Axis Bank NCD (MD 31/12/2022) 8.54% NHPC Ltd NCD (MD 26/11/2024) (Sr S2) 8.60% Power Finance Corporation Ltd NCD (MD 07/08/2024) 8.49% NHPC Ltd NCD (MD 26/11/2024) (Sr S1) 8.54% NHPC Ltd NCD (MD 26/11/2029) (Sr S2) 8.85% NHPC Ltd NCD (MD 11/02/2023) (Sr R2) 8.80% Power Grid Corporation Of India Ltd NCD (MD 13/03/2023 9.30% Power Grid Corpn. Of India Ltd. NCD (MD 28/06/2022) 8.54% Nuclear Power Corporation Of India Limited (MD 15/03/2 8.54% NHPC Ltd NCD (MD 26/11/2028) (Sr S2)	0.08 0.08 0.08 0.08 0.08 0.08 0.08 0.08
9.20% Cholamandalam Invt And Fin Co Ltd NCD (MD 09/11/2023) 9.15% Axis Bank NCD (MD 31/12/2022) 8.54% NHPC Ltd NCD (MD 26/11/2024) (Sr S2) 8.60% Power Finance Corporation Ltd NCD (MD 07/08/2024) 8.49% NHPC Ltd NCD (MD 26/11/2024) (Sr S1) 8.54% NHPC Ltd NCD (MD 26/11/2029) (Sr S2) 8.85% NHPC Ltd NCD (MD 26/11/2023) (Sr R2) 8.85% NHPC Ltd NCD (MD 11/02/2023) (Sr R2) 8.80% Power Grid Corporation Of India Ltd NCD (MD 13/03/2023 9.30% Power Grid Corpn. Of India Ltd. NCD (MD 28/06/2022) 8.54% Nuclear Power Corporation Of India Limited (MD 15/03/2 8.54% NHPC Ltd NCD (MD 26/11/2028) (Sr S2) 8.65% India Infradebt Ltd NCD (MD 21/03/2026) Series Ii	0.08 0.08 0.08 0.08 0.08 0.08 0.08 0.08
9.20% Cholamandalam Invt And Fin Co Ltd NCD (MD 09/11/2023) 9.15% Axis Bank NCD (MD 31/12/2022) 8.54% NHPC Ltd NCD (MD 26/11/2024) (Sr S2) 8.60% Power Finance Corporation Ltd NCD (MD 07/08/2024) 8.49% NHPC Ltd NCD (MD 26/11/2024) (Sr S1) 8.54% NHPC Ltd NCD (MD 26/11/2029) (Sr S2) 8.85% NHPC Ltd NCD (MD 11/02/2023) (Sr R2) 8.86% Power Grid Corporation Of India Ltd NCD (MD 13/03/2023 9.30% Power Grid Corporation Of India Ltd NCD (MD 28/06/2022) 8.54% Nuclear Power Corporation Of India Limited (MD 15/03/2 8.54% NHPC Ltd NCD (MD 26/11/2028) (Sr S2) 8.65% India Infradebt Ltd NCD (MD 21/03/2026) Series Ii 8.54% NHPC Ltd NCD (MD 26/11/2023) (Sr S2)	0.08 0.08 0.08 0.08 0.08 0.08 0.08 0.08
9.20% Cholamandalam Invt And Fin Co Ltd NCD (MD 09/11/2023) 9.15% Axis Bank NCD (MD 31/12/2022) 8.54% NHPC Ltd NCD (MD 26/11/2024) (Sr S2) 8.60% Power Finance Corporation Ltd NCD (MD 07/08/2024) 8.49% NHPC Ltd NCD (MD 26/11/2024) (Sr S1) 8.54% NHPC Ltd NCD (MD 26/11/2029) (Sr S2) 8.85% NHPC Ltd NCD (MD 26/11/2023) (Sr R2) 8.80% Power Grid Corporation Of India Ltd NCD (MD 13/03/2023 9.30% Power Grid Corporation Of India Ltd NCD (MD 28/06/2022) 8.54% Nuclear Power Corporation Of India Limited (MD 15/03/2 8.54% NHPC Ltd NCD (MD 26/11/2028) (Sr S2) 8.54% NHPC Ltd NCD (MD 26/11/2023) (Sr S2) 8.54% NHPC Ltd NCD (MD 26/11/2023) (Sr S2) 8.54% NHPC Ltd NCD (MD 26/11/2023) (Sr S2)	0.08 0.08 0.08 0.08 0.08 0.08 0.08 0.08
9.20% Cholamandalam Invt And Fin Co Ltd NCD (MD 09/11/2023) 9.15% Axis Bank NCD (MD 31/12/2022) 8.54% NHPC Ltd NCD (MD 26/11/2024) (Sr S2) 8.60% Power Finance Corporation Ltd NCD (MD 07/08/2024) 8.49% NHPC Ltd NCD (MD 26/11/2024) (Sr S1) 8.54% NHPC Ltd NCD (MD 26/11/2029) (Sr S2) 8.85% NHPC Ltd NCD (MD 11/02/2023) (Sr R2) 8.85% NHPC Ltd NCD (MD 11/02/2023) (Sr R2) 8.85% NHPC Ltd NCD (MD 11/02/2023) (Sr R2) 8.85% Nuclear Power Corporation Of India Ltd NCD (MD 28/06/2022) 8.54% Nuclear Power Corporation Of India Limited (MD 15/03/2 8.55% India Infradebt Ltd NCD (MD 21/03/2026) Series Ii 8.54% NHPC Ltd NCD (MD 26/11/2023) (Sr S2) 8.55% Hindalco Industries Ltd. NCD (MD 27/06/2022)	0.08 0.08 0.08 0.08 0.08 0.08 0.08 0.08
9.20% Cholamandalam Invt And Fin Co Ltd NCD (MD 09/11/2023) 9.15% Axis Bank NCD (MD 31/12/2022) 8.54% NHPC Ltd NCD (MD 26/11/2024) (Sr S2) 8.60% Power Finance Corporation Ltd NCD (MD 07/08/2024) 8.49% NHPC Ltd NCD (MD 26/11/2024) (Sr S1) 8.54% NHPC Ltd NCD (MD 26/11/2029) (Sr S2) 8.85% NHPC Ltd NCD (MD 11/02/2023) (Sr R2) 8.80% Power Grid Corporation Of India Ltd NCD (MD 13/03/2023 9.30% Power Grid Corporation Of India Ltd NCD (MD 28/06/2022) 8.54% Nuclear Power Corporation Of India Ltd. NCD (MD 28/06/2022) 8.54% NHPC Ltd NCD (MD 26/11/2028) (Sr S2) 8.54% NHPC Ltd NCD (MD 26/11/2023) (Sr S2) 8.54% NHPC Ltd NCD (MD 26/11/2023) (Sr S2) 8.54% NHPC Ltd NCD (MD 26/11/2027) (Sr S2) 9.55% Hindalco Industries Ltd. NCD (MD 27/06/2022) 8.49% NHPC Ltd NCD (MD 26/11/2023) (Sr S1)	0.08 0.08 0.08 0.08 0.08 0.08 0.08 0.08
9.20% Cholamandalam Invt And Fin Co Ltd NCD (MD 09/11/2023) 9.15% Axis Bank NCD (MD 31/12/2022) 8.54% NHPC Ltd NCD (MD 26/11/2024) (Sr S2) 8.60% Power Finance Corporation Ltd NCD (MD 07/08/2024) 8.49% NHPC Ltd NCD (MD 26/11/2024) (Sr S1) 8.54% NHPC Ltd NCD (MD 26/11/2029) (Sr S2) 8.85% NHPC Ltd NCD (MD 26/11/2029) (Sr S2) 8.85% NHPC Ltd NCD (MD 11/02/2023) (Sr R2) 8.80% Power Grid Corporation Of India Ltd NCD (MD 13/03/2023 9.30% Power Grid Corpor Of India Ltd. NCD (MD 28/06/2022) 8.54% Nuclear Power Corporation Of India Limited (MD 15/03/2 8.54% NHPC Ltd NCD (MD 26/11/2028) (Sr S2) 8.54% NHPC Ltd NCD (MD 26/11/2028) (Sr S2) 8.54% NHPC Ltd NCD (MD 26/11/2023) (Sr S2) 9.55% Hindia Infradebt Ltd NCD (MD 27/06/2022) 8.43% NHPC Ltd NCD (MD 26/11/2023) (Sr S2) 9.55% Hindalco Industries Ltd. NCD (MD 27/06/2022) 8.43% NHPC Ltd NCD (MD 26/11/2023) (Sr S1) 8.54% NHPC Ltd NCD (MD 26/11/2023) (Sr S2) 9.55% Hindalco Industries Ltd. NCD (MD 27/06/2022) 8.43% NHPC Ltd NCD (MD 26/11/2023) (Sr S2) 8.43% NHPC Ltd NCD (MD 26/11/2023) (Sr S2)	0.08 0.08 0.08 0.08 0.08 0.08 0.08 0.08
9.20% Cholamandalam Invt And Fin Co Ltd NCD (MD 09/11/2023) 9.15% Axis Bank NCD (MD 31/12/2022) 8.54% NHPC Ltd NCD (MD 26/11/2024) (Sr S2) 8.60% Power Finance Corporation Ltd NCD (MD 07/08/2024) 8.43% NHPC Ltd NCD (MD 26/11/2024) (Sr S1) 8.54% NHPC Ltd NCD (MD 26/11/2029) (Sr S2) 8.85% NHPC Ltd NCD (MD 11/02/2023) (Sr R2) 8.85% NHPC Ltd NCD (MD 11/02/2023) (Sr R2) 8.86% Power Grid Corporation Of India Ltd NCD (MD 13/03/2023 9.30% Power Grid Corporation Of India Ltd NCD (MD 28/06/2022) 8.54% Nuclear Power Corporation Of India Limited (MD 15/03/2 8.54% NHPC Ltd NCD (MD 26/11/2028) (Sr S2) 8.54% NHPC Ltd NCD (MD 26/11/2023) (Sr S2) 8.54% NHPC Ltd NCD (MD 26/11/2023) (Sr S2) 9.55% Hindalco Industries Ltd. NCD (MD 27/06/2022) 8.49% NHPC Ltd NCD (MD 26/11/2023) (Sr S1) 8.54% NHPC Ltd NCD (MD 26/11/2023) (Sr S1)	0.08 0.08 0.08 0.08 0.08 0.08 0.08 0.08
9.20% Cholamandalam Invt And Fin Co Ltd NCD (MD 09/11/2023) 9.15% Axis Bank NCD (MD 31/12/2022) 8.54% NHPC Ltd NCD (MD 26/11/2024) (Sr S2) 8.60% Power Finance Corporation Ltd NCD (MD 07/08/2024) 8.49% NHPC Ltd NCD (MD 26/11/2024) (Sr S1) 8.54% NHPC Ltd NCD (MD 26/11/2029) (Sr S2) 8.85% NHPC Ltd NCD (MD 11/02/2023) (Sr R2) 8.80% Power Grid Corporation Of India Ltd NCD (MD 13/03/2023 9.30% Power Grid Corporation Of India Ltd NCD (MD 28/06/2022) 8.54% Nuclear Power Corporation Of India Limited (MD 15/03/2 8.54% NHPC Ltd NCD (MD 26/11/2028) (Sr S2) 8.65% India Infradebt Ltd NCD (MD 21/03/2026) Series Ii 8.54% NHPC Ltd NCD (MD 26/11/2023) (Sr S2) 8.54% NHPC Ltd NCD (MD 26/11/2023) (Sr S2) 8.54% NHPC Ltd NCD (MD 26/11/2023) (Sr S2) 8.54% NHPC Ltd NCD (MD 26/11/2023) (Sr S1) 8.54% NHPC Ltd NCD (MD 26/11/2022) (Sr S2) 8.54% NHPC Ltd NCD (MD 26/11/2023) (Sr S1) 8.54% NHPC Ltd NCD (MD 26/11/2023) (Sr S2) 8.54% NHPC Ltd NCD (	0.08 0.08 0.08 0.08 0.08 0.08 0.08 0.08
9.20% Cholamandalam Invt And Fin Co Ltd NCD (MD 09/11/2023) 9.15% Axis Bank NCD (MD 31/12/2022) 8.54% NHPC Ltd NCD (MD 26/11/2024) (Sr S2) 8.60% Power Finance Corporation Ltd NCD (MD 07/08/2024) 8.49% NHPC Ltd NCD (MD 26/11/2024) (Sr S1) 8.54% NHPC Ltd NCD (MD 26/11/2029) (Sr S2) 8.85% NHPC Ltd NCD (MD 11/02/2023) (Sr R2) 8.80% Power Grid Corporation Of India Ltd NCD (MD 13/03/2023 9.30% Power Grid Corporation Of India Ltd NCD (MD 28/06/2022) 8.54% Nuclear Power Corporation Of India Limited (MD 15/03/2 8.54% NHPC Ltd NCD (MD 26/11/2028) (Sr S2) 8.54% NHPC Ltd NCD (MD 26/11/2028) (Sr S2) 8.54% NHPC Ltd NCD (MD 26/11/2023) (Sr S2) 8.40% NLear Power Corp Of India Ltd (B) (MD 28/11/2026) Se 8.49% NHPC Ltd NCD (MD 26/11/2022) (Sr S1) 8.54% NHPC Ltd NCD (MD 26/11/2022) (Sr S1) 8.54% NHPC Ltd NCD (MD 26/11/2022) (Sr S1) 8.49% NHPC Ltd NCD (MD 26/11/2022) (Sr S1) 8.54% NHPC Ltd NCD (MD 26/11/2022) (Sr S2) 8.49% NHPC Ltd NCD (MD 26/11/2022) (Sr S1) 8.54% NHPC Ltd NCD (MD 26/11/2026) (Sr S2) 8.50% NHPC Ltd NCD (MD 26/11/2026) (Sr S2)	0.08 0.08 0.08 0.08 0.08 0.08 0.08 0.08
9.20% Cholamandalam Invt And Fin Co Ltd NCD (MD 09/11/2023) 9.15% Axis Bank NCD (MD 31/12/2022) 8.54% NHPC Ltd NCD (MD 26/11/2024) (Sr S2) 8.60% Power Finance Corporation Ltd NCD (MD 07/08/2024) 8.49% NHPC Ltd NCD (MD 26/11/2024) (Sr S1) 8.54% NHPC Ltd NCD (MD 26/11/2029) (Sr S2) 8.85% NHPC Ltd NCD (MD 11/02/2023) (Sr R2) 8.86% Power Grid Corporation Of India Ltd NCD (MD 13/03/2023 9.30% Power Grid Corporation Of India Ltd NCD (MD 28/06/2022) 8.54% Nuclear Power Corporation Of India Limited (MD 15/03/2 8.54% NHPC Ltd NCD (MD 26/11/2028) (Sr S2) 8.55% India Infradebt Ltd NCD (MD 21/03/2026) Series Ii 8.54% NHPC Ltd NCD (MD 26/11/2023) (Sr S2) 8.55% India Infradebt Ltd. NCD (MD 27/06/2022) 8.49% NHPC Ltd NCD (MD 26/11/2023) (Sr S1) 8.54% NHPC Ltd NCD (MD 26/11/2023) (Sr S2) 8.54% NHPC Ltd NCD (MD 26/11/2023) (Sr S1) 8.54% NHPC Ltd NCD (MD 26/11/2022) (Sr S2) 8.40% Nuclear Power Corp Of India Ltd (B) (MD 28/11/2026) Se 8.49% NHPC Ltd NCD (MD 26/11/2022) (Sr S1) 8.54% NHPC Ltd NCD (MD 26/11/2022) (Sr S1)	0.08 0.08 0.08 0.08 0.08 0.08 0.08 0.08

8.15% Power Grid Corporation NCD (MD 09/03/2030).	0.08
7.93% Power Grid Corporation NCD (MD 20/05/2024) [H]	0.08
8.54% NHPC Ltd NCD (MD 26/11/2021) (Sr S2)	0.08
8.30% GAIL (India) Ltd.Id NCD (MD 23/02/2025) Call - 23/0	0.08
8.30% GAIL (India) Ltd.Ic NCD (MD 23/02/2024) Call - 23/0	0.08
9.18% Power Finance Corporation Ltd NCD (MD 15/04/2021)	0.08
8.15% Power Grid Corporation NCD (MD 09/03/2025)	0.08
8.93% NTPC Ltd NCD (MD 19/01/2021)	0.08
7.85% Indian Hotels Co Ltd (MD 15/04/2022) S-1	0.08
8.54% NHPC Ltd NCD (MD 26/11/2020) (Sr S2)	0.08
7.93% Power Grid Corporation NCD (MD 20/05/2027) [K] 7.93% Power Grid Corporation NCD (MD 20/05/2026) [J]	0.08
7.93% Power Grid Corporation NCD (MD 20/05/2025) []	0.08
8.64% Power Grid NCD Md (08/07/2020)	0.08
8.75% Reliance Industries Ltd NCD (MD 07/05/2020)	0.08
7.40% GRUH Finance Ltd NCD (MD 30/09/20) F-010	0.08
9.20% State Bank Of Hyderabad NCD Perpetual (MD 24/02/2020)	0.08
8.38608%Indiabulls Housing Finance Ltd NCD(15/03/2020)Si-017	0.08
8.15% Power Grid Corporation NCD (MD 09/03/2020)	0.08
8.55% India Infradebt Ltd NCD (MD 04/02/2020)	0.08
9.15% Bank Of Baroda Perpetual NCD Step Up 9.65% Reset 23/11	0.08
8.49% NHPC Ltd NCD (MD 26/11/2019) (Sr S1)	0.08
8.50% Nuclear Power Corpn NCD (MD 16/11/2019)	0.08
7.25% Nuclear Power Corpn Of India Ltd (MD 15/12/2027) Sr-X	0.08
7.25% Nuclear Power Corpn Of India Ltd (MD 15/12/2028) Sr-X	0.08
7.25% Nuclear Power Corpn Of India Ltd (MD 15/12/2029) Sr-X	0.08
7.25% Nuclear Power Corpn Of India Ltd (MD 15/12/2030) Sr-X	0.08
7.25% Nuclear Power Corpn Of India Ltd(MD 15/12/2031)Sr-X	0.08
9.25% Power Grid Corporation NCD (MD 26/12/2020)	0.08
8.32% Power Grid Corporation Of India Ltd NCD (MD 23/12/2030	0.07
8.50% LIC Housing Finance Ltd. NCD (MD 24/02/2025) Put Optio	0.07
7.93% Power Grid Corporation NCD (MD 20/05/2028) [L]	0.07
7.55% Tube Investments Of India Ltd NCD (MD 20/02/2020)	0.07
8.40% Nuclear Power Corp Of India Ltd (D) (MD 28/11/2028) Se	0.07
9.25% LIC Housing Finance Ltd NCD (MD 12/11/2022)	0.07
9.50 HDFC Ltd. NCD (MD 04/07/2022)	0.07
9.61% Power Finance Corporation Ltd (MD 29/06/2021)	0.06
8.05% Repco Home Finance Ltd NCD Series 4 (MD 03/08/2020)	0.06
7.53% Ultratech Cement Ltd NCD (MD 21/08/2026)	0.06
8.94% Power Finance Corporation Ltd (MD 25/03/2028)	0.05
9.48% REC Ltd. NCD (MD 10/08/2021) 8.85% Power Grid Corpn. Of India Ltd. NCD (MD	0.05
8.85% Power Grid Corpn. Of India Ltd. NLD (MD 19/10/2020) 8.45% Bajaj Finance Limited Sub Tier Ii NCD (MD	0.05
8.45% Bajaj Finance Limited sub her if NCD (MD 29/09/2026) 8.55% Power Finance Corpn. Ltd. NCD (09/12/2021)	0.05
5.55 / 5 / 5 / 6 / 1 / 1 / 1 / 1 / 2 / 2 / 2 / 2 / 2 / 2	0.05
Series 124 8.82% Power Finance Corporation Ltd NCD (MD	0.05
8.82% Power Finance Corporation Ltd NCD (MD 20/02/2020)	
8.82% Power Finance Corporation Ltd NCD (MD 20/02/2020) 8.40% Nuclear Power Corp Of India Ltd (E) (MD 28/11/2029) Se	0.05
8.82% Power Finance Corporation Ltd NCD (MD 20/02/2020) 8.40% Nuclear Power Corp Of India Ltd (E) (MD	0.05
8.82% Power Finance Corporation Ltd NCD (MD           20/02/2020)         8.40% Nuclear Power Corp Of India Ltd (E) (MD           28/11/2029) Se         8.50% NHPC Ltd NCD Sr-T Strrp L (MD 14/07/2030)           8.13% Power Grid Corporation NCD (MD 25/04/2031) [L]         8.13% Power Grid Corporation NCD (MD 25/04/2030) [K]	0.04
8.82% Power Finance Corporation Ltd NCD (MD           20/02/2020)         8.40% Nuclear Power Corp Of India Ltd (E) (MD           28/11/2029) Se         8.50% NHPC Ltd NCD Sr-T Strrp L (MD 14/07/2030)           8.13% Power Grid Corporation NCD (MD 25/04/2031) [L]         8.13% Power Grid Corporation NCD (MD 25/04/2030) [K]           8.13% Power Grid Corporation NCD (MD 25/04/2030) [J]         8.13% Power Grid Corporation NCD (MD 25/04/2029) [J]	0.04 0.04 0.04 0.04
8.82% Power Finance Corporation Ltd NCD (MD           20/02/2020)         8.40% Nuclear Power Corp Of India Ltd (E) (MD           28/11/2029) Se         8.50% NHPC Ltd NCD Sr-T Strrp L (MD 14/07/2030)           8.13% Power Grid Corporation NCD (MD 25/04/2031) [L]         8.13% Power Grid Corporation NCD (MD 25/04/2030) [K]           8.13% Power Grid Corporation NCD (MD 25/04/2020) [J]         8.13% Power Grid Corporation NCD (MD 25/04/2020) [J]	0.04 0.04 0.04 0.04 0.04
8.82% Power Finance Corporation Ltd NCD (MD           20/02/2020)           8.40% Nuclear Power Corp Of India Ltd (E) (MD           28/11/2029) Se           8.50% NHPC Ltd NCD Sr-T Strrp L (MD 14/07/2030)           8.13% Power Grid Corporation NCD (MD 25/04/2031) [L]           8.13% Power Grid Corporation NCD (MD 25/04/2030) [K]           8.13% Power Grid Corporation NCD (MD 25/04/2029) [J]           8.13% Power Grid Corporation NCD (MD 25/04/2028) [I]           8.13% Power Grid Corporation NCD (MD 25/04/2028) [I]           8.13% Power Grid Corporation NCD (MD 25/04/2028) [I]	0.04 0.04 0.04 0.04 0.04 0.04
8.82% Power Finance Corporation Ltd NCD (MD           20/02/2020)         8.40% Nuclear Power Corp Of India Ltd (E) (MD           28/11/2029) Se         8.50% NHPC Ltd NCD Sr-T Strrp L (MD 14/07/2030)           8.13% Power Grid Corporation NCD (MD 25/04/2031) [L]         8.13% Power Grid Corporation NCD (MD 25/04/2030) [K]           8.13% Power Grid Corporation NCD (MD 25/04/2020) [J]         8.13% Power Grid Corporation NCD (MD 25/04/2020) [J]	0.04 0.04 0.04 0.04 0.04
8.82% Power Finance Corporation Ltd NCD (MD           20/02/2020)           8.40% Nuclear Power Corp Of India Ltd (E) (MD           28/11/2029) Se           8.50% NHPC Ltd NCD Sr-T Strrp L (MD 14/07/2030)           8.13% Power Grid Corporation NCD (MD 25/04/2031) [L]           8.13% Power Grid Corporation NCD (MD 25/04/2030) [K]           8.13% Power Grid Corporation NCD (MD 25/04/2029) [J]           8.13% Power Grid Corporation NCD (MD 25/04/2029) [I]           8.13% Power Grid Corporation NCD (MD 25/04/2027) [H]           8.13% Power Grid Corporation NCD (MD 25/04/2027) [H]           8.13% Power Grid Corporation NCD (MD 25/04/2027) [A]	0.04 0.04 0.04 0.04 0.04 0.04 0.04
8.82% Power Finance Corporation Ltd NCD (MD           20/02/2020)         8.40% Nuclear Power Corp Of India Ltd (E) (MD           28/11/2029) Se         8.50% NHPC Ltd NCD Sr-T Strrp L (MD 14/07/2030)           8.13% Power Grid Corporation NCD (MD 25/04/2031) [L]         8.13% Power Grid Corporation NCD (MD 25/04/2030) [K]           8.13% Power Grid Corporation NCD (MD 25/04/2029) [J]         8.13% Power Grid Corporation NCD (MD 25/04/2028) [I]           8.13% Power Grid Corporation NCD (MD 25/04/2028) [I]         8.13% Power Grid Corporation NCD (MD 25/04/2028) [I]           8.13% Power Grid Corporation NCD (MD 25/04/2027) [H]         8.13% Power Grid Corporation NCD (MD 25/04/2027) [A]           7.52% NHPC Ltd NCD Sr-V2 Strrp E (MD 06/06/2027)         [A]	0.04 0.04 0.04 0.04 0.04 0.04 0.04 0.04

9.45% State Bank of India NCD (MD 16/03/2026) Call 16/03/202	0.03
9.00% Export Import Bank Of India NCD (MD 07/02/2022)	0.03
9.57% IRFC NCD (MD 31/05/2021)	0.03
Power Finance Corporation Ltd Tx Sr-19 ZCB (MD 30/12/2022)	0.03
8.93% Power Grid Corporation Of India Ltd NCD (MD	0.03
20/10/2029 8.93% Power Grid Corporation Of India Ltd NCD (MD	0.03
20/10/2028 8.93% Power Grid Corporation Of India Ltd NCD (MD	
20/10/2027	0.02
8.93% Power Grid Corporation Of India Ltd NCD (MD 20/10/2024	0.02
8.93% Power Grid Corporation Of India Ltd NCD (MD 20/10/2026	0.02
8.93% Power Grid Corporation Of India Ltd NCD (MD	0.02
20/10/2023 8.84% Power Finance Corporation Ltd NCD (MD	0.02
04/03/2023) 8.93% Power Grid Corporation Of India Ltd NCD (MD	
20/10/2022	0.02
8.93% Power Grid Corporation Of India Ltd NCD (MD 20/10/2021	0.02
8.93% Power Grid Corporation Of India Ltd NCD (MD 20/10/2020	0.02
8.98% Power Finance Corpn Ltd NCD (MD 08/10/24) Put	0.02
(08/10/1 10.10% Power Grid Corporation Ltd NCD (MD 12/06/2021)	0.02
9.7% Power Finance Corpn. Ltd.112-C NCD (MD	0.02
31/01/2021) 7.52% NHPC Ltd NCD Sr-V2 Strrp A (MD 06/06/2023)	0.02
9.25% Power Grid Corporation NCD (MD 26/12/2019)	0.02
9.36% Power Finance Corpn. Ltd. NCD (MD 01/08/2021)	0.01
9.90% HDFC Ltd. (MD 11/11/2021)	0.01
8.65% Rural Electrification Corpn. Ltd. NCD (MD 22/01/2020)	0.01
9.37% Power Finance Corporation Ltd NCD (MD	0.01
19/08/2024) 9.36% Power Finance Corpn. Ltd. NCD (MD 01/08/2021)	0.01
	0.01
9.90% HDFC Ltd. (MD 11/11/2021) 8.65% Rural Electrification Corpn. Ltd. NCD	
9.90% HDFC Ltd. (MD 11/11/2021) 8.65% Rural Electrification Corpn. Ltd. NCD (MD 22/01/2020)	0.01 0.01
9.90% HDFC Ltd. (MD 11/11/2021) 8.65% Rural Electrification Corpn. Ltd. NCD (MD 22/01/2020) 9.37% Power Finance Corporation Ltd NCD (MD 19/08/2024)	0.01 0.01 0.01
9.90% HDFC Ltd. (MD 11/11/2021) 8.65% Rural Electrification Corpn. Ltd. NCD (MD 22/01/2020) 9.37% Power Finance Corporation Ltd NCD (MD 19/08/2024) Equity	0.01 0.01 0.01 30.88
9.90% HDFC Ltd. (MD 11/11/2021) 8.65% Rural Electrification Corpn. Ltd. NCD (MD 22/01/2020) 9.37% Power Finance Corporation Ltd NCD (MD 19/08/2024) Equity Reliance Industries Limited	0.01 0.01 0.01
9.90% HDFC Ltd. (MD 11/11/2021) 8.65% Rural Electrification Corpn. Ltd. NCD (MD 22/01/2020) 9.37% Power Finance Corporation Ltd NCD (MD 19/08/2024) Equity Reliance Industries Limited HDFC Bank Limited	0.01 0.01 0.01 30.88 3.21
9.90% HDFC Ltd. (MD 11/11/2021) 8.65% Rural Electrification Corpn. Ltd. NCD (MD 22/01/2020) 9.37% Power Finance Corporation Ltd NCD (MD 19/08/2024) Equity Reliance Industries Limited HDFC Bank Limited Housing Development Finance Corporation	0.01 0.01 0.01 30.88 3.21 3.13
9.90% HDFC Ltd. (MD 11/11/2021) 8.65% Rural Electrification Corpn. Ltd. NCD (MD 22/01/2020) 9.37% Power Finance Corporation Ltd NCD (MD 19/08/2024) Equity Reliance Industries Limited HDFC Bank Limited Housing Development Finance Corporation ICICI Bank Limited	0.01 0.01 0.01 30.88 3.21 3.13 1.95
9.90% HDFC Ltd. (MD 11/11/2021) 8.65% Rural Electrification Corpn. Ltd. NCD (MD 22/01/2020) 9.37% Power Finance Corporation Ltd NCD (MD 19/08/2024) Equity Reliance Industries Limited HDFC Bank Limited HOUSING Development Finance Corporation ICICI Bank Limited Infosys Limited ITC Limited	0.01 0.01 30.88 3.21 3.13 1.95 1.89 1.68 1.66
9.90% HDFC Ltd. (MD 11/11/2021) 8.65% Rural Electrification Corpn. Ltd. NCD (MD 22/01/2020) 9.37% Power Finance Corporation Ltd NCD (MD 19/08/2024) Equity Reliance Industries Limited HDFC Bank Limited HDFC Bank Limited Housing Development Finance Corporation (CICI Bank Limited Infosys Limited Infosys Limited Larsen & Toubro Limited	0.01 0.01 30.88 3.21 3.13 1.95 1.89 1.68 1.66 1.34
9.90% HDFC Ltd. (MD 11/11/2021) 8.65% Rural Electrification Corpn. Ltd. NCD (MD 22/01/2020) 9.37% Power Finance Corporation Ltd NCD (MD 19/08/2024) Equity Reliance Industries Limited HDFC Bank Limited HDFC Bank Limited Infosys Limited Infosys Limited Infosys Limited Larsen & Toubro Limited Tata Consultancy Services Limited	0.01 0.01 0.01 30.88 3.21 3.13 1.95 1.89 1.68 1.66 1.34 1.25
9.90% HDFC Ltd. (MD 11/11/2021) 8.65% Rural Electrification Corpn. Ltd. NCD (MD 22/01/2020) 9.37% Power Finance Corporation Ltd NCD (MD 19/08/2024) Equity Reliance Industries Limited HDFC Bank Limited HDFC Bank Limited Infosys Limited Infosys Limited ITC Limited Larsen & Toubro Limited Tata Consultancy Services Limited Axis Bank Limited	0.01 0.01 0.01 30.88 3.21 3.13 1.95 1.89 1.68 1.66 1.34 1.25 1.07
9.90% HDFC Ltd. (MD 11/11/2021) 8.65% Rural Electrification Corpn. Ltd. NCD (MD 22/01/2020) 9.37% Power Finance Corporation Ltd NCD (MD 19/08/2024) Equity Reliance Industries Limited HDFC Bank Limited HOLS Bank Limited Infosys Limited Infosys Limited ITC Limited Larsen & Toubro Limited Tata Consultancy Services Limited Axis Bank Limited Hindustan Unilever Limited	0.01 0.01 0.01 30.88 3.21 3.13 1.95 1.89 1.68 1.66 1.34 1.25 1.07 1.03
9.90% HDFC Ltd. (MD 11/11/2021) 8.65% Rural Electrification Corpn. Ltd. NCD (MD 22/01/2020) 9.37% Power Finance Corporation Ltd NCD (MD 19/08/2024) Equity Reliance Industries Limited HDFC Bank Limited HOFC Bank Limited HOSys Limited ITC Limited Larsen & Toubro Limited Tata Consultancy Services Limited Axis Bank Limited Hindustan Unilever Limited Kotak Mahindra Bank Limited	0.01 0.01 0.01 30.88 3.21 3.13 1.95 1.89 1.68 1.66 1.34 1.25 1.07 1.03 1.00
9.90% HDFC Ltd. (MD 11/11/2021) 8.65% Rural Electrification Corpn. Ltd. NCD (MD 22/01/2020) 9.37% Power Finance Corporation Ltd NCD (MD 19/08/2024) Equity Reliance Industries Limited HOFC Bank Limited HOEC Bank Limited Housing Development Finance Corporation ICICI Bank Limited Infosys Limited Infosys Limited Infosys Limited ITC Limited Larsen & Toubro Limited Tata Consultancy Services Limited Axis Bank Limited Hindustan Unilever Limited Kotak Mahindra Bank Limited	0.01 0.01 0.01 30.88 3.21 3.13 1.95 1.89 1.68 1.66 1.34 1.25 1.07 1.03 1.00 0.86
9.90% HDFC Ltd. (MD 11/11/2021) 8.65% Rural Electrification Corpn. Ltd. NCD (MD 22/01/2020) 9.37% Power Finance Corporation Ltd NCD (MD 19/08/2024) Equity Reliance Industries Limited HOFC Bank Limited HOFC Bank Limited Housing Development Finance Corporation ICICI Bank Limited Infosys Limited Infosys Limited ITC Limited Larsen & Toubro Limited Tata Consultancy Services Limited Axis Bank Limited Hindustan Unilever Limited Kotak Mahindra Bank Limited State Bank of India Bharti Airtel Limited	0.01 0.01 0.01 30.88 3.21 3.13 1.95 1.89 1.68 1.66 1.34 1.25 1.07 1.03 1.00
9.90% HDFC Ltd. (MD 11/11/2021) 8.65% Rural Electrification Corpn. Ltd. NCD (MD 22/01/2020) 9.37% Power Finance Corporation Ltd NCD (MD 19/08/2024) Equity Reliance Industries Limited HDFC Bank Limited HDFC Bank Limited HOE Dank Limited Infosys Limited Infosys Limited ITC Limited Larsen & Toubro Limited Tata Consultancy Services Limited Axis Bank Limited Hindustan Unilever Limited Kotak Mahindra Bank Limited State Bank of India Bharti Airtel Limited Maruti Suzuki India Limited	0.01 0.01 0.01 30.88 3.21 3.13 1.95 1.89 1.68 1.66 1.34 1.25 1.07 1.03 1.00 0.86 0.72
9.90% HDFC Ltd. (MD 11/11/2021) 8.65% Rural Electrification Corpn. Ltd. NCD (MD 22/01/2020) 9.37% Power Finance Corporation Ltd NCD (MD 19/08/2024) Equity Reliance Industries Limited HDFC Bank Limited HOFC Bank Limited Infosys Limited Infosys Limited ITC Limited Larsen & Toubro Limited Tata Consultancy Services Limited Axis Bank Limited Hindustan Unilever Limited Kotak Mahindra Bank Limited Barti Airtel Limited Maruti Suzuki India Limited	0.01 0.01 0.01 30.88 3.21 3.13 1.95 1.89 1.68 1.66 1.34 1.25 1.07 1.03 1.00 0.86 0.72 0.68
9.90% HDFC Ltd. (MD 11/11/2021) 8.65% Rural Electrification Corpn. Ltd. NCD (MD 22/01/2020) 9.37% Power Finance Corporation Ltd NCD (MD 19/08/2024) Equity Reliance Industries Limited HDFC Bank Limited HOUSING Development Finance Corporation [CICI Bank Limited Infosys Limited Infosys Limited ITC Limited Larsen & Toubro Limited Tata Consultancy Services Limited Axis Bank Limited Hindustan Unilever Limited Kotak Mahindra Bank Limited State Bank of India Bharti Airtel Limited Maruti Suzuki India Limited Bajaj Finance Limited Dr Reddy Laboratories	0.01 0.01 0.01 30.88 3.21 3.13 1.95 1.89 1.68 1.66 1.34 1.25 1.07 1.03 1.00 0.86 0.72 0.68 0.64
9.90% HDFC Ltd. (MD 11/11/2021) 8.65% Rural Electrification Corpn. Ltd. NCD (MD 22/01/2020) 9.37% Power Finance Corporation Ltd NCD (MD 19/08/2024) Equity Reliance Industries Limited HDFC Bank Limited HOFC Bank Limited HOFC Bank Limited Infosys Limited Infosys Limited Infosys Limited Larsen & Toubro Limited Tata Consultancy Services Limited Axis Bank Limited Hindustan Unilever Limited Kotak Mahindra Bank Limited State Bank of India Bharti Airtel Limited Bharti Airtel Limited Bharti Airtel Limited Bharti Airtel Limited Dr Reddy Laboratories NTPC Limited	0.01 0.01 0.01 30.88 3.21 3.13 1.95 1.89 1.68 1.66 1.34 1.25 1.07 1.03 1.00 0.86 0.72 0.68 0.64 0.52
9.90% HDFC Ltd. (MD 11/11/2021) 9.65% Rural Electrification Corpn. Ltd. NCD (MD 22/01/2020) 9.37% Power Finance Corporation Ltd NCD (MD 19/08/2024) Equity Reliance Industries Limited HOFC Bank Limited HOFC Bank Limited HOEC Bank Limited Infosys Limited Infosys Limited Infosys Limited TC Limited Larsen & Toubro Limited Tata Consultancy Services Limited Akis Bank Limited Hindustan Unilever Limited Kotak Mahindra Bank Limited State Bank of India Bharti Airtel Limited Bajaj Finance Limited Dr Reddy Laboratories NTPC Limited Hindustan Petroleum Corporation Limited Fv10 Container Corporation Of India Limited	0.01 0.01 0.01 30.88 3.21 3.13 1.95 1.89 1.68 1.66 1.34 1.25 1.07 1.03 1.00 0.86 0.72 0.68 0.64 0.52 0.50
9.90% HDFC Ltd. (MD 11/11/2021) 8.65% Rural Electrification Corpn. Ltd. NCD (MD 22/01/2020) 9.37% Power Finance Corporation Ltd NCD (MD 19/08/2024) Equity Reliance Industries Limited HDFC Bank Limited HOFC Bank Limited HOE Bank Limited Infosys Limited Infosys Limited ITC Limited ITC Limited Tata Consultancy Services Limited Axis Bank Limited Hindustan Unilever Limited Kotak Mahindra Bank Limited State Bank of India Bharti Airtel Limited Maruti Suzuki India Limited Bajaj Finance Limited Dr Reddy Laboratories NTPC Lumited Hindustan Petroleum Corporation Limited Fv10 Container Corporation Of India Limited Welspun Corp Limited	0.01 0.01 0.01 30.88 3.21 3.13 1.95 1.89 1.68 1.66 1.34 1.25 1.07 1.03 1.00 0.86 0.72 0.68 0.64 0.52 0.50 0.43
9.90% HDFC Ltd. (MD 11/11/2021) 8.65% Rural Electrification Corpn. Ltd. NCD (MD 22/01/2020) 9.37% Power Finance Corporation Ltd NCD (MD 19/08/2024) Equity Reliance Industries Limited HDFC Bank Limited HDFC Bank Limited Infosys Limited Infosys Limited Infosys Limited ITC Limited Larsen & Toubro Limited Tata Consultancy Services Limited Axis Bank Limited Hindustan Unilever Limited Kotak Mahindra Bank Limited State Bank of India Bharti Airtel Limited Maruti Suzuki India Limited Bajaj Finance Limited Dr Reddy Laboratories NTPC Limited Hindustan Petroleum Corporation Limited Fv10 Container Corporation Of India Limited Welspun Corp Limited Tech Mahindra Limited	0.01 0.01 0.01 30.88 3.21 3.13 1.95 1.89 1.68 1.66 1.34 1.25 1.07 1.03 1.00 0.86 0.72 0.68 0.64 0.52 0.50 0.43 0.39
9.90% HDFC Ltd. (MD 11/11/2021) 8.65% Rural Electrification Corpn. Ltd. NCD (MD 22/01/2020) 9.37% Power Finance Corporation Ltd NCD (MD 19/08/2024) Equity Reliance Industries Limited HDFC Bank Limited HOFC Bank Limited Housing Development Finance Corporation (ICI Bank Limited Infosys Limited Infosys Limited ITC Limited Larsen & Toubro Limited Tata Consultancy Services Limited Axis Bank Limited Hindustan Unilever Limited Kotak Mahindra Bank Limited State Bank of India Bharti Airtel Limited Bharti Airtel Limited Bharti Airtel Limited Dr Reddy Laboratories NTPC Limited Hindustan Petroleum Corporation Limited Fv10 Container Corporation Of India Limited Welspun Corp Limited Bandhan Bank Ltd	0.01 0.01 0.01 30.88 3.21 3.13 1.95 1.89 1.68 1.66 1.34 1.25 1.07 1.03 1.00 0.86 0.72 0.68 0.64 0.52 0.50 0.43 0.39 0.38 0.37 0.36
9.90% HDFC Ltd. (MD 11/11/2021) 8.65% Rural Electrification Corpn. Ltd. NCD (MD 22/01/2020) 9.37% Power Finance Corporation Ltd NCD (MD 19/08/2024) Equity Reliance Industries Limited HDFC Bank Limited HDFC Bank Limited HOFC Bank Limited Infosys Limited Infosys Limited Infosys Limited Infosys Limited Larsen & Toubro Limited Tata Consultancy Services Limited Axis Bank Limited Hindustan Unilever Limited Kotak Mahindra Bank Limited State Bank of India Bharti Airtel Limited Maruti Suzuki India Limited Bajaj Finance Limited Dr Reddy Laboratories NTPC Limited Hindustan Petroleum Corporation Limited Fv10 Container Corporation Of India Limited Welspun Corp Limited Bandhan Bank Ltd Ultratech Cement Limited	0.01 0.01 0.01 30.88 3.21 3.13 1.95 1.89 1.68 1.66 1.34 1.25 1.07 1.03 1.00 0.86 0.72 0.68 0.64 0.52 0.50 0.43 0.39 0.38 0.37 0.36 0.36
9.90% HDFC Ltd. (MD 11/11/2021) 8.65% Rural Electrification Corpn. Ltd. NCD (MD 22/01/2020) 9.37% Power Finance Corporation Ltd NCD (MD 19/08/2024) Equity Reliance Industries Limited HDFC Bank Limited Housing Development Finance Corporation (CICI Bank Limited Infosys Limited Infosys Limited Infosys Limited Tata Consultancy Services Limited Axis Bank Limited Hindustan Unilever Limited State Bank of India Bharti Airtel Limited Bharti Airtel Limited Bharti Airtel Limited DT Reddy Laboratories NTPC Limited Hindustan Petroleum Corporation Limited Fv10 Container Corporation Of India Limited Bandhan Bank Ltd Ultratech Cement Limited Bandhan Bank Ltd Ultratech Cement Limited	0.01 0.01 0.01 30.88 3.21 3.13 1.95 1.89 1.68 1.66 1.34 1.25 1.07 1.03 1.00 0.86 0.72 0.68 0.64 0.52 0.64 0.52 0.64 0.39 0.37 0.36 0.35
9.90% HDFC Ltd. (MD 11/11/2021) 8.65% Rural Electrification Corpn. Ltd. NCD (MD 22/01/2020) 9.37% Power Finance Corporation Ltd NCD (MD 19/08/2024) Equity Reliance Industries Limited HOFC Bank Limited HOFC Bank Limited HOFC Bank Limited Infosys Limited Infosys Limited Infosys Limited Infosys Limited Infosys Limited TC Limited Larsen & Toubro Limited Tata Consultancy Services Limited Axis Bank Limited Hindustan Unilever Limited Kotak Mahindra Bank Limited State Bank of India Bharti Airtel Limited Bharti Airtel Limited Dr Reddy Laboratories NTPC Limited Hindustan Petroleum Corporation Limited Fv10 Container Corporation Of India Limited Bandhan Bank Ltd Utratech Cement Limited Asian Paints Limited Asian Paints Limited Marico Limited	0.01 0.01 0.01 30.88 3.21 3.13 1.95 1.89 1.68 1.66 1.34 1.25 1.07 1.03 1.00 0.86 0.72 0.68 0.64 0.52 0.50 0.43 0.39 0.38 0.37 0.36 0.35
9.90% HDFC Ltd. (MD 11/11/2021) 8.65% Rural Electrification Corpn. Ltd. NCD (MD 22/01/2020) 9.37% Power Finance Corporation Ltd NCD (MD 19/08/2024) Equity Reliance Industries Limited HOE Bank Limited HOE Bank Limited Housing Development Finance Corporation (CICI Bank Limited Infosys Limited Infosys Limited ITC Limited Larsen & Toubro Limited Tata Consultancy Services Limited Axis Bank Limited Hindustan Unilever Limited State Bank of India Bharti Airtel Limited Bajaj Finance Limited Dr Reddy Laboratories NTPC Limited Hindustan Petroleum Corporation Limited Fv10 Container Corporation Of India Limited Bandhan Bank Ltd Ultratech Cement Limited Asian Paints Limited Asian Paints Limited Acc Limited ACC Limited	0.01 0.01 0.01 30.88 3.21 3.13 1.95 1.89 1.68 1.66 1.34 1.25 1.07 1.03 1.00 0.86 0.72 0.68 0.64 0.52 0.50 0.43 0.39 0.38 0.37 0.36 0.35 0.35
9.90% HDFC Ltd. (MD 11/11/2021) 8.65% Rural Electrification Corpn. Ltd. NCD (MD 22/01/2020) 9.37% Power Finance Corporation Ltd NCD (MD 19/08/2024) Equity Reliance Industries Limited HDFC Bank Limited HDFC Bank Limited HOE Bank Limited Infosys Limited Infosys Limited Infosys Limited ITC Limited Larsen & Toubro Limited Tata Consultancy Services Limited Axis Bank Limited Hindustan Unilever Limited Kotak Mahindra Bank Limited Bajaj Finance Limited Barti Airtel Limited Barti Airtel Limited Dr Reddy Laboratories NTPC Limited Hindustan Petroleum Corporation Limited Fv10 Container Corporation 0f India Limited Welspun Corp Limited Tech Mahindra Limited Bandhan Bank Ltd Ultratech Cement Limited Asian Paints Limited	0.01 0.01 0.01 30.88 3.21 3.13 1.95 1.89 1.68 1.66 1.34 1.25 1.07 1.03 1.00 0.86 0.72 0.68 0.72 0.68 0.64 0.52 0.64 0.52 0.64 0.52 0.64 0.52 0.50 0.43 0.37 0.36 0.35 0.35 0.35 0.32
9.90% HDFC Ltd. (MD 11/11/2021) 8.65% Rural Electrification Corpn. Ltd. NCD (MD 22/01/2020) 9.37% Power Finance Corporation Ltd NCD (MD 19/08/2024) Equity Reliance Industries Limited HDFC Bank Limited HOFC Bank Limited Infosys Limited Infosys Limited Infosys Limited ITC Limited Larsen & Toubro Limited Tata Consultancy Services Limited Axis Bank Limited Hindustan Unilever Limited State Bank of India Bharti Airtel Limited Bajaj Finance Limited Dr Reddy Laboratories NTPC Limited Hindustan Petroleum Corporation Limited Fv10 Container Corporation Of India Limited Welspun Corp Limited Tech Mahindra Limited Marti Suzuki India Limited Marti Suzuki India Limited Marti Suzuki India Limited Bajaj Finance Limited Dr Reddy Laboratories NTPC Limited Hindustan Petroleum Corporation Limited Fv10 Container Corporation Of India Limited Melspun Corp Limited Asian Paints Limited Asian Paints Limited Asian Paints Limited Asian Paints Limited Asian Paints Limited Asian Paints Limited Ambuja Cements Limited Arboja Cements Limited Fedral Bank Limited	0.01 0.01 0.01 0.01 30.88 3.21 3.13 1.95 1.89 1.68 1.66 1.34 1.25 1.07 1.03 1.00 0.86 0.72 0.68 0.64 0.52 0.68 0.64 0.52 0.50 0.43 0.39 0.38 0.37 0.36 0.35 0.35 0.35 0.32 0.31
9.90% HDFC Ltd. (MD 11/11/2021) 8.65% Rural Electrification Corpn. Ltd. NCD (MD 22/01/2020) 9.37% Power Finance Corporation Ltd NCD (MD 19/08/2024) Equity Reliance Industries Limited HDFC Bank Limited Housing Development Finance Corporation [CICI Bank Limited Infosys Limited Infosys Limited ITC Limited Larsen & Toubro Limited Tata Consultancy Services Limited Axis Bank Limited Hindustan Unilever Limited Kotak Mahindra Bank Limited State Bank of India Bharti Airtel Limited Maruti Suzuki India Limited Bajaj Finance Limited Dr Reddy Laboratories NTPC Limited Hindustan Petroleum Corporation Limited Fv10 Container Corporation Of India Limited Welspun Corp Limited Bandhan Bank Ltd Ultratech Cement Limited Axie Coment Limited Marico Limited Arbuja Cements Limited Hero Motocorp Limited Hero Motocorp Limited	0.01 0.01 0.01 30.88 3.21 3.13 1.95 1.89 1.68 1.66 1.34 1.25 1.07 1.03 1.00 0.86 0.72 0.68 0.64 0.52 0.64 0.52 0.50 0.43 0.39 0.38 0.37 0.36 0.35 0.35 0.35 0.32 0.31 0.31
9.90% HDFC Ltd. (MD 11/11/2021) 8.65% Rural Electrification Corpn. Ltd. NCD (MD 22/01/2020) 9.37% Power Finance Corporation Ltd NCD (MD 19/08/2024) Equity Reliance Industries Limited HDFC Bank Limited HOSING Development Finance Corporation [CICI Bank Limited Infosys Limited Infosys Limited Infosys Limited Infosys Limited Tata Consultancy Services Limited Axis Bank Limited Hindustan Unilever Limited Kotak Mahindra Bank Limited State Bank of India Bharti Airtel Limited Maruti Suzuki India Limited Bajaj Finance Limited Dr Reddy Laboratories NTPC Limited Hindustan Petroleum Corporation Limited Fv10 Container Corporation Of India Limited Welspun Corp Limited Bandhan Bank Ltd Ultratech Cement Limited Arise Analised Bandhan Bank Ltd Ultratech Cement Limited Arbuja Cerments Limited Herd Marice Limited Herd Notocorp Limited Hero Motocorp Limited Hero Motocorp Limited Hero Motocorp Limited Hero Motocorp Limited	0.01 0.01 0.01 30.88 3.21 3.13 1.95 1.89 1.68 1.66 1.34 1.25 1.07 1.03 1.00 0.86 0.72 0.68 0.64 0.52 0.64 0.52 0.64 0.52 0.64 0.52 0.64 0.52 0.39 0.39 0.39 0.36 0.35 0.35 0.35 0.32 0.31 0.31 0.29
9.90% HDFC Ltd. (MD 11/11/2021) 8.65% Rural Electrification Corpn. Ltd. NCD (MD 22/01/2020) 9.37% Power Finance Corporation Ltd NCD (MD 19/08/2024) Equity Reliance Industries Limited HDFC Bank Limited HDFC Bank Limited HOE Bank Limited Infosys Limited Infosys Limited Infosys Limited Infosys Limited Tata Consultancy Services Limited Xais Bank Limited Hindustan Unilever Limited Kotak Mahindra Bank Limited State Bank of India Bharti Airtel Limited Dr Reddy Laboratories NTPC Limited Hindustan Petroleum Corporation Limited Fv10 Container Corporation Of India Limited Bandhan Bank Ltd Ultratech Cement Limited Asian Paints Limited Asian Paints Limited Aret Mahindra Elemited Aret Mahindra Elemited Bandhan Bank Ltd Ultratech Cement Limited Asian Paints Limited Marico Limited Areto Limited HCL Technologies Limited GAIL (India) Limited	0.01 0.01 0.01 30.88 3.21 3.13 1.95 1.89 1.68 1.66 1.34 1.25 1.07 1.03 1.00 0.86 0.72 0.68 0.64 0.52 0.64 0.52 0.64 0.52 0.64 0.52 0.64 0.52 0.64 0.52 0.64 0.52 0.35 0.35 0.35 0.35 0.35 0.31 0.29 0.28
9.90% HDFC Ltd. (MD 11/11/2021) 8.65% Rural Electrification Corpn. Ltd. NCD (MD 22/01/2020) 9.37% Power Finance Corporation Ltd NCD (MD 19/08/2024) Equity Reliance Industries Limited HDFC Bank Limited HDFC Bank Limited HOE Bank Limited Infosys Limited Infosys Limited Infosys Limited ITC Limited Larsen & Toubro Limited Tata Consultancy Services Limited Axis Bank Limited Hindustan Unilever Limited Kotak Mahindra Bank Limited State Bank of India Bharti Airtel Limited Maruti Suzuki India Limited Bajaj Finance Limited To Reddy Laboratories NTPC Limited Hindustan Petroleum Corporation Limited Fv10 Container Corporation Of India Limited Bandhan Bank Ltd Ultratech Cement Limited Asian Paints Limited Asian Paints Limited Acc Limited Arbuja Cements Limited Hero Motocorp Limited Hero Motocorp Limited Anbuja Cements Limited Anbuja Cements Limited Anbuja Cements Limited Hero Motocorp Limited Anbuja Comption Limited Marico Limited Anbuja Comption Limited Anbuja Cements Limited Hero Motocorp Limited Anbuja Comption Limited Marico Limited Anbuja Comption Limited Marico Limited Anbuja Coments Limited Marico Limited Anbuja Coments Limited Marico Limited Anbuja Limited Marico Limited Anbuja Limited Marico Limited Marico Limited Anbuja Coments Limited Anbuja Coments Limited Marico L	0.01 0.01 0.01 30.88 3.21 3.13 1.95 1.89 1.68 1.66 1.34 1.25 1.07 1.03 1.00 0.86 0.72 0.68 0.64 0.52 0.50 0.43 0.68 0.64 0.52 0.50 0.43 0.39 0.38 0.37 0.36 0.35 0.35 0.35 0.35 0.35 0.31 0.29 0.28
9.90% HDFC Ltd. (MD 11/11/2021) 8.65% Rural Electrification Corpn. Ltd. NCD (MD 22/01/2020) 9.37% Power Finance Corporation Ltd NCD (MD 19/08/2024) Equity Reliance Industries Limited HDFC Bank Limited HDFC Bank Limited Infosys Limited Infosys Limited Infosys Limited ITC Limited Larsen & Toubro Limited Tata Consultancy Services Limited Axis Bank Limited Hindustan Unilever Limited Kotak Mahindra Bank Limited State Bank of India Bharti Airtel Limited Maruti Suzuki India Limited Bajaj Finance Limited Dr Reddy Laboratories NTPC Limited Hindustan Petroleum Corporation Limited Fv10 Container Corporation 0f India Limited Welspun Corp Limited Tech Mahindra Limited Asian Paints Limited Asian Paints Limited Asian Paints Limited Bandhan Bank Ltd Ultratech Cement Limited AcC Limited AcC Limited Arbuja Cements Limited Hero Motocorp Limited Fedral Bank Limited Marico Limited Anbuja Cements Limited AcC Limited Anbuja Cements Limited Mahindra And Mahindra Limited Dabur India Limited Dabur India Limited	0.01 0.01 0.01 30.88 3.21 3.13 1.95 1.89 1.68 1.66 1.34 1.25 1.07 1.03 1.00 0.86 0.72 0.68 0.64 0.52 0.64 0.52 0.64 0.52 0.64 0.52 0.64 0.52 0.64 0.52 0.64 0.52 0.35 0.35 0.35 0.35 0.35 0.31 0.29 0.28
9.90% HDFC Ltd. (MD 11/11/2021) 8.65% Rural Electrification Corpn. Ltd. NCD (MD 22/01/2020) 9.37% Power Finance Corporation Ltd NCD (MD 19/08/2024)	0.01 0.01 0.01 0.01 30.88 3.21 3.13 1.95 1.89 1.68 1.66 1.34 1.25 1.07 1.03 1.00 0.86 0.72 0.68 0.72 0.68 0.64 0.52 0.64 0.52 0.68 0.64 0.52 0.68 0.64 0.52 0.68 0.64 0.52 0.68 0.64 0.52 0.68 0.64 0.52 0.68 0.64 0.52 0.68 0.64 0.52 0.63 0.35 0.35 0.35 0.35 0.35 0.35 0.32 0.31 0.31 0.31 0.31 0.32 0.32 0.32 0.32 0.32 0.32 0.32 0.32

## Figures in percentage (%)

Welspun India Limited	0.20
Bajaj Finserv Limited	0.17
S.P.Apparels Limited	0.17
Mphasis Limited	0.16
Lupin Limited	0.15
Asian Hotels (East) Limited	0.12
Kalpataru Power Transmission Limited	0.12
Karur Vysya Bank Limited	0.12
Music Broadcast Limited	0.10
Lakshmi Vilas Bank Limited	0.10
Aditya Birla Capital Limited	0.08
6% Zee Entertainment Enterprises Ltd Cum Red Non Con	0.03
B ( 0)	0.05
Pref Share	
MMI, Deposits, CBLO & Others	11.32
	11.32
MMI, Deposits, CBLO & Others	
MMI, Deposits, CBLO & Others TREP - 01 Nov 2019	2.07
MMI, Deposits, CBLO & Others TREP - 01 Nov 2019 Nippon India Liquid Fund - Growth Plan	2.07 1.77
MMI, Deposits, CBLO & Others TREP - 01 Nov 2019 Nippon India Liquid Fund - Growth Plan Axis Liquid Fund - Growth Option	2.07 1.77 1.61
MMI, Deposits, CBLO & Others TREP - 01 Nov 2019 Nippon India Liquid Fund - Growth Plan Axis Liquid Fund - Growth Option ICICI Prudential Liquid - Regular Plan - Growth.	2.07 1.77 1.61 1.46
MMI, Deposits, CBLO & Others TREP - 01 Nov 2019 Nippon India Liquid Fund - Growth Plan Axis Liquid Fund - Growth Option ICICI Prudential Liquid - Regular Plan - Growth. Aditya Birla Sun Life Liquid Fund - Growth	2.07 1.77 1.61 1.46 1.31
MMI, Deposits, CBLO & Others           TREP - 01 Nov 2019           Nippon India Liquid Fund - Growth Plan           Axis Liquid Fund - Growth Option           ICICI Prudential Liquid - Regular Plan - Growth.           Aditya Birla Sun Life Liquid Fund - Growth           R'Shares Bank Bees           SBI-ETF Nifty Bank           Aditya Birla Sun Life Banking ETF	2.07 1.77 1.61 1.46 1.31 1.07
MMI, Deposits, CBLO & Others           TREP - 01 Nov 2019           Nippon India Liquid Fund - Growth Plan           Axis Liquid Fund - Growth Option           ICICI Prudential Liquid - Regular Plan - Growth.           Aditya Birla Sun Life Liquid Fund - Growth           R*Shares Bank Bees           SBI-ETF Nifty Bank	2.07 1.77 1.61 1.46 1.31 1.07 0.36
MMI, Deposits, CBLO & Others           TREP - 01 Nov 2019           Nippon India Liquid Fund - Growth Plan           Axis Liquid Fund - Growth Option           ICICI Prudential Liquid - Regular Plan - Growth.           Aditya Birla Sun Life Liquid Fund - Growth           R'Shares Bank Bees           SBI-ETF Nifty Bank           Aditya Birla Sun Life Banking ETF	2.07 1.77 1.61 1.46 1.31 1.07 0.36 0.02

# Creator Fund

Government Securities	20.88
9.23% GOI 2043 (MD 23/12/2043)	2.75
7.50% GOI 2034 (10.08.2034)	2.47
7.69% GOI 2043 (MD 17/06/2043)	2.31
8.33% GOI 2026 (MD 09/07/2026) 6.97% GOI 2026 (MD 06/09/2026)	2.24
7.95% GOI 2022 (MD 00/03/2020)	1.89
8.60% GOI 2028 (MD 02/06/2028)	1.15
8.24% GOI 2033 (MD 10/11/2033)	1.14
7.88% GOI 2030 (MD 19/03/2030)	1.10
7.40% GOI 2035 (MD 09/09/2035)	0.96
8.13% GOI (MD 21/09/2022)	0.71
8.28% GOI (MD 15/02/2032)	0.68
8.20% GOI 2025 (MD 24/09/2025)	0.45
8.30% GOI 2040 (MD 02/07/2040)	0.44
8.20% GOI (MD 15/02/2022)	0.29
8.08% GOI (MD 02/08/2022)	0.21
Corporate Debt	18.02
8.29% MTNL NCD (MD 28/11/2024) Series Iv-D 2014	2.17
9.475% Aditya Birla Finance Ltd NCD G-8 (MD 18/03/2022)	1.53
8.51% India Infradebt Ltd NCD (MD 10/05/2021) Sr I	1.49
8.02% BPCL Ltd NCD (MD 11/03/2024)	1.29
7.69% BPCL Ltd NCD (MD 16/01/2023)-2018-Series I	1.28
7.55% Tube Investments Of India Ltd NCD (MD 20/02/2020)	1.14
8.85% Axis Bank NCD (MD 05/12/2024)	1.12
8.50% NHPC Ltd NCD Sr-T Strrp E (MD 14/07/2023)	1.09
8.72% Kotak Mahindra Bank Ltd NCD (MD 14/01/2022)	1.08
8.90% Indiabulls Housing Finance Ltd NCD Sr. III B (MD 26/09	0.86
9.39% Power Finance Corporation Ltd NCD (MD 27/08/2024)	0.79
8.51% NABARD NCD (MD 19/12/2033) Series LTIF 3C	0.67
8.25% Indian Railway Fin Corp NCD (MD 28/02/2024)	0.65
8.40% Larsen & Toubro Ltd NCD (MD 24/09/2020)	0.63
9.39% Power Finance Corporation Ltd NCD (MD	0.50
27/08/2029)	0.58
Housing Developement Finance Corp ZCB Sr-Q 013(MD09/03/2020)	0.51
9.95% Tata Motors Ltd. NCD (MD 02/03/2020)	0.42
7.90% Nirma Ltd NCD Sr III (MD 28/02/2020)	0.41
8.85% Power Grid Corpn. Of India Ltd. NCD (MD 19/10/2022)	0.22
9.75% Tata Motors Ltd NCD (MD 24/05/2020)	0.06
8.50% Indiabulls Housing Finance Ltd NCD Sr I-010 (MD 27/03/	0.04
	49.67
Equity	
HDFC Bank Limited	4.80
Reliance Industries Limited	4.50
ICICI Bank Limited	3.08
Housing Development Finance Corporation	2.71
Infosys Limited	2.44
ITC Limited	2.20

Larsen & Toubro Limited	1.94
Tata Consultancy Services Limited	1.79
Axis Bank Limited	<u>1.50</u> 1.47
Hindustan Unilever Limited Kotak Mahindra Bank Limited	1.47
State Bank of India	1.14
Bajaj Finance Limited	1.07
Bharti Airtel Limited	1.03
Maruti Suzuki India Limited	1.00
Divis Laboratories Limited	0.75
Chambal Fertilisers N Chemicals Limited	0.74
Relaxo Footwears Limited	0.72
Majesco Limited	0.65
Fine Organics Ltd	0.63
Hindustan Petroleum Corporation Limited Fv10	0.62
Colgate Palmolive India Limited	0.62
Nestle India Limited Fedral Bank Limited	0.61
KEC International Limited	0.58
Delta Corp Limited	0.58
United Breweries Limited	0.57
Marico Limited	0.55
Mahindra And Mahindra Limited	0.54
Indian Hotels Co. Limited	0.53
City Union Bank	0.51
Ultratech Cement Limited	0.51
ACC Limited	0.51
Dabur India Limited	0.51
Asian Paints Limited	0.50
Mphasis Limited	0.49
Dr Reddy Laboratories	0.48
Jubilant Foodworks Limited NTPC Limited	0.45
Hero Motocorp Limited	0.43
Tata Global Beverages Limited	0.43
ICICI Lombard General Insurance Company Limited	0.41
HCL Technologies Limited	0.41
Bandhan Bank Ltd	0.40
GAIL (India) Limited	0.39
Bajaj Finserv Limited	0.37
Container Corporation Of India Limited	0.36
HG Infra Engineering Ltd	0.35
NCC Limited	0.29
6% Zee Entertainment Enterprises Ltd Cum Red Non Con Pref Share	0.02
MMI, Deposits, CBLO & Others	11.43
TREP - 01 Nov 2019	9.14
7.85% DCB Bank (MD 14/08/2020)	1.24
Cash & Cash Equivalent	1.05
Magnifier Fund	
Government Securities	6.59
364 Days TBILL (MD 05/03/2020)	4.67
	1.92
6.65% GOI 2020 (MD 09/04/2020)	1.52
	1.52
Corporate Debt	
Corporate Debt 8.90% Indiabulls Housing Finance Ltd NCD Sr. Iii B (MD	0.99
Corporate Debt 8.90% Indiabulls Housing Finance Ltd NCD Sr. lii B (MD 26/09	0.99
Corporate Debt 8.90% Indiabulls Housing Finance Ltd NCD Sr. Iii B (MD 26/09 9.25% Power Grid Corporation NCD (MD 26/12/2020) 7.60% HDFC Ltd NCD-Series R 014 (MD 26/06/2020)	0.29
Corporate Debt 8.90% Indiabulls Housing Finance Ltd NCD Sr. lii B (MD 26/09 9.25% Power Grid Corporation NCD (MD 26/12/2020) 7.60% HDFC Ltd NCD-Series R 014 (MD 26/06/2020) 8.70% Power Finance Corpn Ltd NCD (MD 15/01/2020)	0.29 0.19 0.02
Corporate Debt 8.90% Indiabulls Housing Finance Ltd NCD Sr. lii B (MD 26/09 9.25% Power Grid Corporation NCD (MD 26/12/2020) 7.60% HDFC Ltd NCD-Series R 014 (MD 26/06/2020) 8.70% Power Finance Corpn Ltd NCD (MD 15/01/2020)	0.29 0.19 0.02 0.02
Corporate Debt 8.90% Indiabulls Housing Finance Ltd NCD Sr. lii B (MD 26/09 9.25% Power Grid Corporation NCD (MD 26/12/2020) 7.60% HDFC Ltd NCD-Series R 014 (MD 26/06/2020) 8.70% Power Finance Corpn Ltd NCD (MD 15/01/2020)	0.29 0.19 0.02 0.02
Corporate Debt 8.90% Indiabulls Housing Finance Ltd NCD Sr. Iii B (MD 26/09 9.25% Power Grid Corporation NCD (MD 26/12/2020) 7.60% HDFC Ltd NCD-Series R 014 (MD 26/06/2020) 8.70% Power Finance Corpn Ltd NCD (MD 15/01/2020) 8.60% Steel Authority Of India (MD 19/11/2019) Equity Reliance Industries Limited	0.29 0.19 0.02 0.02
Corporate Debt 8.90% Indiabulls Housing Finance Ltd NCD Sr. Iii B (MD 26/09 9.25% Power Grid Corporation NCD (MD 26/12/2020) 7.60% HDFC Ltd NCD-Series R 014 (MD 26/06/2020) 8.70% Power Finance Corpn Ltd NCD (MD 15/01/2020) 8.60% Steel Authority Of India (MD 19/11/2019) Equity Reliance Industries Limited HDFC Bank Limited	0.29 0.19 0.02 0.02 77.55 7.99 6.11
Corporate Debt 8.90% Indiabulls Housing Finance Ltd NCD Sr. lii B (MD 26/09 9.25% Power Grid Corporation NCD (MD 26/12/2020) 7.60% HDFC Ltd NCD-Series R 014 (MD 26/06/2020) 8.70% Power Finance Corpn Ltd NCD (MD 15/01/2020) 8.60% Steel Authority Of India (MD 19/11/2019) Equity Reliance Industries Limited HDFC Bank Limited Housing Development Finance Corporation	0.29 0.19 0.02 0.02 77.55 7.99 6.11 4.67
Corporate Debt 8.90% Indiabulls Housing Finance Ltd NCD Sr. lii B (MD 26/09 9.25% Power Grid Corporation NCD (MD 26/12/2020) 7.60% HDFC Ltd NCD-Series R 014 (MD 26/06/2020) 8.70% Power Finance Corpn Ltd NCD (MD 15/01/2020) 8.60% Steel Authority Of India (MD 19/11/2019) Equity Reliance Industries Limited HDFC Bank Limited HDFC Bank Limited Housing Development Finance Corporation Infosys Limited	0.29 0.19 0.02 0.02 77.55 7.99 6.11 4.67 4.33
Corporate Debt 8.90% Indiabulls Housing Finance Ltd NCD Sr. lii B (MD 26/09 9.25% Power Grid Corporation NCD (MD 26/12/2020) 7.60% HDFC Ltd NCD-Series R 014 (MD 26/06/2020) 8.70% Power Finance Corpn Ltd NCD (MD 15/01/2020) 8.60% Steel Authority Of India (MD 19/11/2019) Equity Reliance Industries Limited HDFC Bank Limited HDFC Bank Limited HDFC Bank Limited Infosys Limited ITC Limited	0.29 0.19 0.02 0.02 77.55 7.99 6.11 4.67 4.33 4.13
Corporate Debt 8.90% Indiabulls Housing Finance Ltd NCD Sr. lii B (MD 26/09 9.25% Power Grid Corporation NCD (MD 26/12/2020) 7.60% HDFC Ltd NCD-Series R 014 (MD 26/06/2020) 8.70% Power Finance Corpn Ltd NCD (MD 15/01/2020) 8.60% Steel Authority Of India (MD 19/11/2019) Equity Reliance Industries Limited HDFC Bank Limited HDFC Bank Limited Infosys Limited ITC Limited Larsen & Toubro Limited	0.29 0.19 0.02 77.59 6.11 4.67 4.33 4.13 3.65
Corporate Debt 8.90% Indiabulls Housing Finance Ltd NCD Sr. lii B (MD 26/09 9.25% Power Grid Corporation NCD (MD 26/12/2020) 7.60% HDFC Ltd NCD-Series R 014 (MD 26/06/2020) 8.70% Power Finance Corpn Ltd NCD (MD 15/01/2020) 8.60% Steel Authority Of India (MD 19/11/2019) Equity Reliance Industries Limited HDFC Bank Limited HDFC Bank Limited Infosys Limited Larsen & Toubro Limited ICICI Bank Limited	0.29 0.19 0.02 77.99 6.11 4.67 4.33 4.13 3.65 3.51
Corporate Debt 8.90% Indiabulls Housing Finance Ltd NCD Sr. lii B (MD 26/09 9.25% Power Grid Corporation NCD (MD 26/12/2020) 7.60% HDFC Ltd NCD-Series R 014 (MD 26/06/2020) 8.70% Power Finance Corpn Ltd NCD (MD 15/01/2020) 8.60% Steel Authority Of India (MD 19/11/2019) Equity Reliance Industries Limited HDFC Bank Limited HDFC Bank Limited Infosys Limited ITC Limited LICL Inited LICLI Bank Limited Tata Consultancy Services Limited	0.29 0.19 0.02 77.55 7.99 6.11 4.67 4.33 4.13 3.65 3.51 3.19
Corporate Debt 8.90% Indiabulls Housing Finance Ltd NCD Sr. lii B (MD 26/09 9.25% Power Grid Corporation NCD (MD 26/12/2020) 7.60% HDFC Ltd NCD-Series R 014 (MD 26/06/2020) 8.70% Power Finance Corpn Ltd NCD (MD 15/01/2020) 8.60% Steel Authority Of India (MD 19/11/2019) Equity Reliance Industries Limited HDFC Bank Limited HDFC Bank Limited ITC Limited LTC Limited LICL Limited ICLCI Bank Limited Hindustan Unilever Limited	0.29 0.19 0.02 77.99 6.11 4.67 4.33 4.13 3.65 3.51
Corporate Debt 8.90% Indiabulls Housing Finance Ltd NCD Sr. lii B (MD 26/09 9.25% Power Grid Corporation NCD (MD 26/12/2020) 7.60% HDFC Ltd NCD-Series R 014 (MD 26/06/2020) 8.70% Power Finance Corpn Ltd NCD (MD 15/01/2020) 8.60% Steel Authority Of India (MD 19/11/2019) Equity Reliance Industries Limited HOFC Bank Limited HOFC Bank Limited Infosys Limited ITC Limited Larsen & Toubro Limited ICICI Bank Limited Hindustan Unilever Limited Axis Bank Limited	0.29 0.19 0.02 77.55 7.99 6.11 4.67 4.33 4.13 3.65 3.51 3.19 2.71
8.90% Indiabulls Housing Finance Ltd NCD Sr. Iii B (MD 26/09 9.25% Power Grid Corporation NCD (MD 26/12/2020) 7.60% HDFC Ltd NCD-Series R 014 (MD 26/06/2020) 8.70% Power Finance Corpn Ltd NCD (MD 15/01/2020) 8.60% Steel Authority Of India (MD 19/11/2019)	0.29 0.19 0.02 77.55 7.99 6.11 4.63 4.13 3.65 3.51 3.19 2.71 2.08

Paiai Einanee Limited	1.62
Bajaj Finance Limited State Bank of India	1.56
Dr Reddy Laboratories	1.30
Hindustan Petroleum Corporation Limited Fv10	1.37
NTPC Limited	1.28
Marico Limited	1.20
Container Corporation Of India Limited	1.00
GE Power India Limited	0.98
Dabur India Limited	0.93
Mphasis Limited	0.93
ACC Limited	0.90
Asian Paints Limited	0.89
Ultratech Cement Limited	0.88
Ambuja Cements Limited	0.82
United Breweries Limited	0.81
Nestle India Limited	0.81
Delta Corp Limited	0.81
Jubilant Foodworks Limited	0.79
Hero Motocorp Limited	0.76
Tata Global Beverages Limited	0.75
HCL Technologies Limited	0.74
ICICI Lombard General Insurance Company Limited	0.73
Indian Hotels Co. Limited	0.72
Welspun Corp Limited	0.71
Bandhan Bank Ltd	0.70
GAIL (India) Limited	0.69
Kalpataru Power Transmission Limited	0.69
Mahindra And Mahindra Limited	0.69
Chambal Fertilisers N Chemicals Limited	0.53
Bajaj Finserv Limited	0.52
NCC Limited	0.52
Tech Mahindra Limited	0.51
Reliance Nippon Life Assets Management Ltd	0.47
Sun Pharmaceuticals Industries Limited	0.43
Lupin Limited	0.39
Majesco Limited	0.33
Welspun India Limited	0.12
6% Zee Entertainment Enterprises Ltd Cum Red Non Con	
Pref Share	0.05
MMI, Deposits, CBLO & Others	14.34
TREP - 01 Nov 2019	6.47
SBI-ETF Nifty Bank	4.07
SBI-ETF NITTY BANK R*Shares Bank Bees	3.37
ICICI Prudential Bank ETF	1.50
HDFC Ltd Cp Md(13/12/2019)	0.31
Cash & Cash Equivalent	-1.30
Maximiser Fund	

Equity	88.16
Reliance Industries Limited	9.27
HDFC Bank Limited	6.79
ICICI Bank Limited	5.81
Infosys Limited	4.16
Housing Development Finance Corporation	4.11
ITC Limited	3.89
Larsen & Toubro Limited	3.67
Hindustan Unilever Limited	3.18
Tata Consultancy Services Limited	3.07
Axis Bank Limited	2.34
State Bank of India	2.04
Maruti Suzuki India Limited	1.93
Bharti Airtel Limited	1.84
Cipla Limited Fv 2	1.60
Ultratech Cement Limited	1.51
NTPC Limited	1.26
Bandhan Bank Ltd	1.18
Sun Pharmaceuticals Industries Limited	1.15
Mahindra And Mahindra Limited	1.14
Indian Hotels Co. Limited	1.09
Dr Reddy Laboratories	1.06
Dabur India Limited	1.02
Kotak Mahindra Bank Limited	1.01
ACC Limited	0.98
Mphasis Limited	0.97
GE Power India Limited	0.97
Thermax Limited	0.96
Ambuja Cements Limited	0.96
Engineers India Limited	0.96

### Figures in percentage (%)

Bajaj Finance Limited0.95United Breweries Limited0.94Hero Motocorp Limited0.93Divis Laboratories Limited0.92Tech Mahindra Limited0.87Jubilant Foodworks Limited0.88Kalpataru Power Transmission Limited Fv100.80Container Corporation Of India Limited0.79Bharat Petroleum Corporation Limited Fv100.80Container Corporation Of India Limited0.76Shoppers Stop Limited0.76HCL Technologies Limited0.76GAIL (India) Limited0.72Hindato Industries Limited0.72Hindato Industries Limited0.72Bharat Petroleum Corporation Limited0.76Shoppers Stop Limited0.76GAIL (India) Limited0.72Hindatoo Industries Limited0.72Bharat Petroleum Corporation Limited0.72Chambal Fertilisers N Chemicals Limited0.55Blue Star Limited0.55Bue Star Limited0.55Tata Global Beverages Limited0.55Tata Global Beverages Limited0.51Majesco Limited0.49Mahindra Logistics Limited0.366% Zee Entertainment Enterprises Ltd Cum Red Non Con Pref Share0.06MMI, Deposits, CBLO & Others11.84SBI-ETF Nifty Bank5.83R*Shares Bank Bees4.71Cash & Cash Equivalent0.01		
Bero Notocorp Limited0.93Divis Laboratories Limited0.92Tech Mahindra Limited0.87Jubilant Foodworks Limited0.85Kalpataru Power Transmission Limited0.83Hindustan Petroleum Corporation Limited Fv100.80Container Corporation Of India Limited0.79Bharat Petroleum Corporation Limited Fv100.80Container Corporation Limited0.76Shoppers Stop Limited0.76GALL (India) Limited0.76Shoppers Stop Limited0.76Bharat Petroleum Corporation Limited0.76Shoppers Stop Limited0.76GALL (India) Limited0.72Hindustaries Limited0.72Hindalco Industries Limited0.70Charmbal Fertilisers N Chemicals Limited0.65Blue Star Limited0.55Tata Global Beverages Limited0.57NCC Limited0.51Majesco Limited0.52Delta Corp Limited0.51Maindra Logistics Limited0.52ITD Cementation India Limited0.366% Zee Entertainment Enterprises Ltd Cum Red Non Con Pref Share0.06MMI, Deposits, CBLO & Others11.84SBI-ETF Nifty Bank5.83R*Shares Bank Bees4.71TREP - 01 Nov 20191.29	Bajaj Finance Limited	0.95
Divis Laboratories Limited0.92Tech Mahindra Limited0.87Jubilant Foodworks Limited0.85Kalpataru Power Transmission Limited0.83Hindustan Petroleum Corporation Limited Fv100.80Container Corporation Of India Limited0.79Bharat Petroleum Corporation Limited0.79Bharat Petroleum Corporation Limited0.76HCL Technologies Limited0.76HCL Technologies Limited0.76GALL (India) Limited0.77Hindatco Industries Limited0.72Hindalco Industries Limited0.65Blue Star Limited0.65Reliance Nippon Life Assets Management Ltd0.57NCC Limited0.52Delta Corp Limited0.52Delta Corp Limited0.51Majesco Limited0.449Mahindra Logistics Limited0.366% Zee Entertainment Enterprises Ltd Cum Red Non Con Pref Share0.06MII, Deposits, CBLO & Others11.84SBI-ETF Nifty Bank5.83R*Shares Bank Bees4.71TREP - 01 Nov 20191.29	United Breweries Limited	0.94
Tech Mahindra Limited0.87Jubilant Foodworks Limited0.85Kalpataru Power Transmission Limited0.83Hindustan Petroleum Corporation Limited Fv100.80Container Corporation Of India Limited0.79Bharat Petroleum Corporation Limited Fv100.76Shoppers Stop Limited0.76GALL (India) Limited0.76GALL (India) Limited0.76GALL (India) Limited0.72Hindalco Industries Limited0.72Hindalco Industries Limited0.65Blue Star Limited0.65Reliance Nippon Life Assets Management Ltd0.57NCC Limited0.51Majesco Limited0.50Marico Limited0.50Marico Limited0.51Majesco Limited0.51Mahindra Logistics Limited0.366% Zee Entertainment Enterprises Ltd Cum Red Non Con Pref Share0.06MMI, Deposits, CBLO & Others11.84SBI-ETF Nifty Bank5.83R*Shares Bank Bees4.71TREP - 01 Nov 20191.29	Hero Motocorp Limited	0.93
Jubilant Foodworks Limited     0.85       Kalpataru Power Transmission Limited     0.83       Hindustan Petroleum Corporation Limited Fv10     0.80       Container Corporation Of India Limited     0.79       Bharat Petroleum Corporation Limited     0.76       Shoppers Stop Limited     0.76       HCL Technologies Limited     0.76       GAIL (India) Limited     0.72       Hindalco Industries Limited     0.72       Hindalco Industries Limited     0.70       Chambal Fertilisers N Chemicals Limited     0.65       Exide Industries Limited     0.57       NCC Limited     0.55       Tata Global Beverages Limited     0.52       Delta Corp Limited     0.52       Marico Limited     0.52       Marico Limited     0.50       Marico Limited     0.36       6% Zee Entertainment Enterprises Ltd Cum Red Non Com     0.06       Pref Share     0.06       MMI, Deposits, CBLO & Others     11.84       SBI-ETF Nifty Bank     5.83       R*Shares Bank Bees     4.71       TREP - 01 Nov 2019     1.29	Divis Laboratories Limited	0.92
Kalpataru Power Transmission Limited       0.83         Hindustan Petroleum Corporation Limited Fv10       0.80         Container Corporation Of India Limited       0.79         Bharat Petroleum Corporation Limited       0.79         Bharat Petroleum Corporation Limited       0.76         HLC Technologies Limited       0.76         GAIL (India) Limited       0.72         Hindalco Industries Limited       0.70         Chambal Fertilisers N Chemicals Limited       0.65         Exide Industries Limited       0.58         Reliance Nippon Life Assets Management Ltd       0.57         NCC Limited       0.51         Delta Corp Limited       0.52         Delta Corp Limited       0.50         Marico Limited       0.49         Mahindra Logistics Limited       0.36         6% Zee Entertainment Enterprises Ltd Cum Red Non Con       0.06         Pref Share       0.06         MMI, Deposits, CBLO & Others       11.84         SBI-ETF Nifty Bank       5.83         R*Shares Bank Bees       4.71	Tech Mahindra Limited	0.87
Hindustan Petroleum Corporation Limited Fv10     0.80       Container Corporation Of India Limited     0.79       Bharat Petroleum Corporation Limited     0.76       Shoppers Stop Limited     0.76       HCL Technologies Limited     0.77       Sanofi India Limited     0.77       Sanofi India Limited     0.77       Jindalco Industries Limited     0.76       GAIL (India) Limited     0.72       Hindustries Limited     0.70       Charmbal Fertilisers N Chemicals Limited     0.65       Blue Star Limited     0.65       Blue Star Limited     0.57       KCC Limited     0.57       NCC Limited     0.55       Tata Global Beverages Limited     0.51       Marico Limited     0.50       Marico Limited     0.49       Mahindra Logistics Limited     0.36       6% Zee Entertainment Enterprises Ltd Cum Red Non Con Pref Share     0.06       MMI, Deposits, CBLO & Others     11.84       SBI-ETF Nifty Bank     5.83       R*Shares Bank Bees     4.71       TREP - 01 Nov 2019     1.29	Jubilant Foodworks Limited	0.85
Container Corporation Of India Limited0.79Bharat Petroleum Corporation Limited0.76Shoppers Stop Limited0.76HCL Technologies Limited0.76GAIL (India) Limited0.74Sanofi India Limited0.72Hindalco Industries Limited0.70Charmbal Fertilisers N Chemicals Limited0.65Blue Star Limited0.65Exide Industries Limited0.55Reliance Nippon Life Assets Management Ltd0.57NCC Limited0.55Tata Global Beverages Limited0.51Marico Limited0.50Marico Limited0.49Mahindra Logistics Limited0.366% Zee Entertainment Enterprises Ltd Cum Red Non Con Pref Share0.06MMI, Deposits, CBLO & Others11.84RSh-ETF Nifty Bank5.83R*Shares Bank Bees4.71TREP - 01 Nov 20191.29	Kalpataru Power Transmission Limited	0.83
Bharat Petroleum Corporation Limited     0.76       Shoppers Stop Limited     0.76       HCL Technologies Limited     0.76       GAIL (India) Limited     0.74       Sanofi India Limited     0.72       Hindalco Industries Limited     0.70       Charbal Fertilisers N Chemicals Limited     0.65       Blue Star Limited     0.65       Exide Industries Limited     0.65       Reliance Nippon Life Assets Management Ltd     0.57       NCC Limited     0.52       Delta Corp Limited     0.51       Majesco Limited     0.49       Mahindra Logistics Limited     0.36       6% Zee Entertainment Enterprises Ltd Cum Red Non Con Pref Share     0.06       MSI-ETF Nifty Bank     5.83       R*Shares Bank Bees     4.71       TREP - 01 Nov 2019     1.29	Hindustan Petroleum Corporation Limited Fv10	0.80
Shoppers Stop Limited     0.76       HCL Technologies Limited     0.76       GALL (India) Limited     0.74       Sanofi India Limited     0.72       Hindalco Industries Limited     0.70       Charnbal Fertilisers N Chemicals Limited     0.65       Blue Star Limited     0.65       Exide Industries Limited     0.58       Reliance Nippon Life Assets Management Ltd     0.57       NCC Limited     0.55       Tata Global Beverages Limited     0.51       Majesco Limited     0.50       Marico Limited     0.49       Mahindra Logistics Limited     0.36       6% Zee Entertainment Enterprises Ltd Cum Red Non Con Pref Share     0.06       SBI-ETF Nifty Bank     5.83       R*Shares Bank Bees     4.71       TREP - 01 Nov 2019     1.29	Container Corporation Of India Limited	0.79
An opport of type     1.76       ARL Technologies Limited     0.76       GAIL (India) Limited     0.74       Sanofi India Limited     0.72       Hindalco Industries Limited     0.70       Chambal Fertilisers N Chemicals Limited     0.65       Exide Industries Limited     0.58       Reliance Nippon Life Assets Management Ltd     0.57       NCC Limited     0.55       Tata Global Beverages Limited     0.55       Delta Corp Limited     0.51       Majesco Limited     0.50       Marico Limited     0.49       Mahindra Logistics Limited     0.36       6% Zee Entertainment Enterprises Ltd Cum Red Non Com     0.06       Pref Share     0.06       MII, Deposits, CBLO & Others     11.84       SBI-ETF Nifty Bank     5.83       R*Shares Bank Bees     4.71       TREP - 01 Nov 2019     1.29	Bharat Petroleum Corporation Limited	0.76
GAIL (India) Limited     0.74       Sanofi India Limited     0.72       Hindalco Industries Limited     0.70       Chambal Fertilisers N Chemicals Limited     0.65       Blue Star Limited     0.65       Exide Industries Limited     0.57       NCC Limited     0.57       NCC Limited     0.55       Tata Global Beverages Limited     0.52       Delta Corp Limited     0.51       Marico Limited     0.50       Marico Limited     0.49       Mahindra Logistics Limited     0.36       6% Zee Entertainment Enterprises Ltd Cum Red Non Con Pref Share     0.06       MMI, Deposits, CBLO & Others     11.84       SBI-ETF Nifty Bank     5.83       R*Shares Bank Bees     4.71       TREP - 01 Nov 2019     1.29	Shoppers Stop Limited	0.76
Sanofi India Limited     0.72       Hindalco Industries Limited     0.70       Chambal Fertilisers N Chemicals Limited     0.65       Blue Star Limited     0.65       Ediance Nippon Life Assets Management Ltd     0.57       NCC Limited     0.55       Tata Global Beverages Limited     0.52       Delta Corp Limited     0.51       Marico Limited     0.50       Marico Limited     0.49       Mahindra Logistics Limited     0.49       SBI-ETF Nifty Bank     5.83       R*Shares Bank Bees     4.71       TREP - 01 Nov 2019     1.29	HCL Technologies Limited	0.76
Initial Construction     Initial Construction       Hindalco Industries Limited     0.70       Chambal Fertilisers N Chemicals Limited     0.65       Blue Star Limited     0.65       Exide Industries Limited     0.58       Reliance Nippon Life Assets Management Ltd     0.57       NCC Limited     0.55       Tata Global Beverages Limited     0.52       Delta Corp Limited     0.50       Marico Limited     0.49       Mahindra Logistics Limited     0.45       ITD Cementation India Limited     0.36       6% Zee Entertainment Enterprises Ltd Cum Red Non Con Pref Share     0.06       SBI-ETF Nifty Bank     5.83       R*Shares Bank Bees     4.71       TREP - 01 Nov 2019     1.29	GAIL (India) Limited	0.74
Chambal Fertilisers N Chemicals Limited     0.55       Blue Star Limited     0.65       Exide Industries Limited     0.58       Reliance Nippon Life Assets Management Ltd     0.57       NCC Limited     0.55       Tata Global Beverages Limited     0.52       Delta Corp Limited     0.51       Majesco Limited     0.50       Marico Limited     0.49       Mahindra Logistics Limited     0.36       6% Zee Entertainment Enterprises Ltd Cum Red Non Con Pref Share     0.06       SBI-ETF Nifty Bank     5.83       R*Shares Bank Bees     4.71       TREP - 01 Nov 2019     1.29	Sanofi India Limited	0.72
Blue Star Limited     0.65       Exide Industries Limited     0.58       Reliance Nippon Life Assets Management Ltd     0.57       NCC Limited     0.55       Tata Global Beverages Limited     0.52       Delta Corp Limited     0.51       Majesco Limited     0.50       Marico Limited     0.49       Mahindra Logistics Limited     0.36       6% Zee Entertainment Enterprises Ltd Cum Red Non Con Pref Share     0.06       SBI-ETF Nifty Bank     5.83       R*Shares Bank Bees     4.71       TREP - 01 Nov 2019     1.29	Hindalco Industries Limited	0.70
Exide Industries Limited     0.58       Reliance Nippon Life Assets Management Ltd     0.57       NCC Limited     0.55       Tata Global Beverages Limited     0.52       Delta Corp Limited     0.51       Majesco Limited     0.50       Marico Limited     0.49       Mahindra Logistics Limited     0.36       6% Zee Entertainment Enterprises Ltd Cum Red Non Con Pref Share     0.06       MII, Deposits, CBLO & Others     11.84       SBI-ETF Nifty Bank     5.83       R*Shares Bank Bees     4.71       TREP - 01 Nov 2019     1.29	Chambal Fertilisers N Chemicals Limited	0.65
Reliance Nippon Life Assets Management Ltd     0.57       NCC Limited     0.55       Tata Global Beverages Limited     0.52       Delta Corp Limited     0.51       Majesco Limited     0.50       Marico Limited     0.49       Mahindra Logistics Limited     0.45       ITD Cementation India Limited     0.36       6% Zee Entertainment Enterprises Ltd Cum Red Non Con Pref Share     0.06       MMI, Deposits, CBLO & Others     11.84       SBI-ETF Nifty Bank     5.83       R*Shares Bank Bees     4.71       TREP - 01 Nov 2019     1.29	Blue Star Limited	0.65
NCC Limited       0.55         Tata Global Beverages Limited       0.52         Delta Corp Limited       0.51         Majesco Limited       0.50         Marico Limited       0.49         Mahindra Logistics Limited       0.45         ITD Cementation India Limited       0.36         6% 2ze Entertainment Enterprises Ltd Cum Red Non Con Pref Share       0.06         SBI-ETF Nifty Bank       5.83         R*Shares Bank Bees       4.71         TREP - 01 Nov 2019       1.29	Exide Industries Limited	0.58
Tata Global Beverages Limited     0.52       Delta Corp Limited     0.51       Majesco Limited     0.50       Marico Limited     0.49       Mahindra Logistics Limited     0.45       ITD Cementation India Limited     0.36       6% Zee Entertainment Enterprises Ltd Cum Red Non Con Pref Share     0.06       SBI-ETF Nifty Bank     5.83       R*Shares Bank Bees     4.71       TREP - 01 Nov 2019     1.29	Reliance Nippon Life Assets Management Ltd	0.57
Delta Corp Limited     0.51       Majesco Limited     0.50       Marico Limited     0.49       Mahindra Logistics Limited     0.45       ITD Cementation India Limited     0.36       6% Zee Entertainment Enterprises Ltd Cum Red Non Con Pref Share     0.06       SBI-ETF Nifty Bank     5.83       R*Shares Bank Bees     4.71       TREP - 01 Nov 2019     1.29	NCC Limited	0.55
Majesco Limited     0.50       Marico Limited     0.49       Mahindra Logistics Limited     0.45       ITD Cementation India Limited     0.36       6% Zee Entertainment Enterprises Ltd Cum Red Non Con Pref Share     0.06       MNI, Deposits, CBL0 & Others     11.84       SBI-ETF Nifty Bank     5.83       R*Shares Bank Bees     4.71       TREP - 01 Nov 2019     1.29	Tata Global Beverages Limited	0.52
Marico Limited     0.49       Mahindra Logistics Limited     0.45       ITD Cementation India Limited     0.36       6% Zee Entertainment Enterprises Ltd Cum Red Non Con Pref Share     0.06       MMI, Deposits, CBL0 & Others     11.84       SBI-ETF Nifty Bank     5.83       R*Shares Bank Bees     4.71       TREP - 01 Nov 2019     1.29	Delta Corp Limited	0.51
Mahindra Logistics Limited     0.45       ITD Cementation India Limited     0.36       6% Zee Entertainment Enterprises Ltd Cum Red Non Con Pref Share     0.06       MMI, Deposits, CBLO & Others     11.84       SBI-ETF Nifty Bank     5.83       R*Shares Bank Bees     4.71       TREP - 01 Nov 2019     1.29	Majesco Limited	0.50
ITD Cementation India Limited     0.36       6% Zee Entertainment Enterprises Ltd Cum Red Non Con Pref Share     0.06       MMI, Deposits, CBLO & Others     11.84       SBI-ETF Nifty Bank     5.83       R*Shares Bank Bees     4.71       TREP - 01 Nov 2019     1.29	Marico Limited	0.49
6% Zee Entertainment Enterprises Ltd Cum Red Non Con Pref Share     0.06       MMI, Deposits, CBLO & Others     11.84       SBI-ETF Nifty Bank     5.83       R*Shares Bank Bees     4.71       TREP - 01 Nov 2019     1.29	Mahindra Logistics Limited	0.45
Pref Share         U.Ub           MMI, Deposits, CBL0 & Others         11.84           SBI-ETF Nifty Bank         5.83           R*Shares Bank Bees         4.71           TREP - 01 Nov 2019         1.29		0.36
MMI, Deposits, CBL0 & Others         11.84           SBI-ETF Nifty Bank         5.83           R*Shares Bank Bees         4.71           TREP - 01 Nov 2019         1.29	•	0.06
SBI-ETF Nifty Bank         5.83           R*Shares Bank Bees         4.71           TREP - 01 Nov 2019         1.29	Pref Share	0.00
R*Shares Bank Bees         4.71           TREP - 01 Nov 2019         1.29	MMI, Deposits, CBL0 & Others	11.84
TREP - 01 Nov 2019 1.29	SBI-ETF Nifty Bank	5.83
	R*Shares Bank Bees	4.71
Cash & Cash Equivalent 0.01	TREP - 01 Nov 2019	1.29
	Cash & Cash Equivalent	0.01

#### Maximiser Guaranteed Fund

Equity	87.67
Reliance Industries Limited	9.28
HDFC Bank Limited	7.06
ICICI Bank Limited	5.88
Infosys Limited	5.11
ITC Limited	4.55
Larsen & Toubro Limited	4.07
Housing Development Finance Corporation	3.98
Tata Consultancy Services Limited	3.86
Hindustan Unilever Limited	3.00
State Bank of India	2.12
Axis Bank Limited	2.07
Maruti Suzuki India Limited	1.87
Bharti Airtel Limited	1.69
Cipla Limited Fv 2	1.67
Dr Reddy Laboratories	1.63
Ultratech Cement Limited	1.49
NTPC Limited	1.45
Bandhan Bank Ltd	1.42
Sun Pharmaceuticals Industries Limited	1.28
Ambuja Cements Limited	1.18
Mahindra And Mahindra Limited	1.16
Jubilant Foodworks Limited	1.13
GE Power India Limited	1.11
Marico Limited	1.04
Blue Star Limited	1.02
Indian Hotels Co. Limited	1.00
Kotak Mahindra Bank Limited	0.98
Thermax Limited	0.97
ACC Limited	0.96
GAIL (India) Limited	0.95
Mphasis Limited	0.94
Mahindra Logistics Limited	0.92
Engineers India Limited	0.92
United Breweries Limited	0.92
Hero Motocorp Limited	0.88
Kalpataru Power Transmission Limited	0.88
Bajaj Finance Limited	0.82
Bharat Petroleum Corporation Limited	0.77
Divis Laboratories Limited	0.74
Hindustan Petroleum Corporation Limited Fv10	0.74
Hindalco Industries Limited	0.71
Reliance Nippon Life Assets Management Ltd	0.57
Chambal Fertilisers N Chemicals Limited	0.53

Tata Global Beverages Limited	0.52
Dabur India Limited	0.50
ITD Cementation India Limited	0.48
Bharat Heavy Electricals Limited	0.43
NCC Limited	0.40
MMI, Deposits, CBL0 & Others	12.33
MMI, Deposits, CBLO & Others R*Shares Bank Bees	12.33 8.21
R*Shares Bank Bees	8.21

### Super 20 Fund

Equity	88.18
Reliance Industries Limited	9.30
HDFC Bank Limited	8.75
ICICI Bank Limited	7.77
Larsen & Toubro Limited	7.57
Infosys Limited	5.89
ITC Limited	5.79
Housing Development Finance Corporation	5.31
Tata Consultancy Services Limited	4.36
Hindustan Unilever Limited	4.06
Cipla Limited Fv 2	3.80
Ultratech Cement Limited	3.38
Dabur India Limited	3.02
State Bank of India	2.95
Hero Motocorp Limited	2.64
Dr Reddy Laboratories	2.53
Bharti Airtel Limited	2.50
Maruti Suzuki India Limited	2.47
Sun Pharmaceuticals Industries Limited	2.20
Mahindra And Mahindra Limited	1.97
ACC Limited	1.94
MMI, Deposits, CBLO & Others	11.82
SBI-ETF Nifty Bank	6.17
R*Shares Bank Bees	4.44
TREP - 01 Nov 2019	1.19

### Multiplier Fund

Cash & Cash Equivalent

0.01

Equity	95.45
City Union Bank	3.37
Fedral Bank Limited	2.94
Colgate Palmolive India Limited	2.42
Crompton Greaves Consumer Electricals Limited	2.31
Voltas Limited	2.26
RBI Bank Limited	2.21
Tata Global Beverages Limited	2.18
Maruti Suzuki India Limited	2.14
Delta Corp Limited	2.12
Indian Hotels Co. Limited	2.04
Bandhan Bank Ltd	2.01
Divis Laboratories Limited	2.00
NCC Limited	1.98
ICICI Bank Limited	1.95
ICICI Lombard General Insurance Company Limited	1.95
Majesco Limited	1.92
Chambal Fertilisers N Chemicals Limited	1.87
Container Corporation Of India Limited	1.86
Mphasis Limited	1.82
HG Infra Engineering Ltd	1.79
Jubilant Foodworks Limited	1.73
Dr Reddy Laboratories	1.70
United Breweries Limited	1.68
GE Power India Limited	1.61
Muthoot Finance Limited	1.59
SRF Limited	1.58
Relaxo Footwears Limited	1.57
Nestle India Limited	1.53
3M India Ltd	1.52
Axis Bank Limited	1.52
Bharat Petroleum Corporation Limited	1.50
ACC Limited	1.49
Tech Mahindra Limited	1.48
HDFC Standard Life Insurance Company Limited	1.47
Endurance Technologies Limited	1.47

	Engineers India Limited	1.45
	KEC International Limited	1.44
	Reliance Nippon Life Assets Management Ltd	1.40
	Marico Limited	1.35
	LIC Housing Finance Limited	1.32
	CESC Limited	1.27
	Cholamandalam Investment And Finance Company	1 22
	Limited	1.22
	NTPC Limited	1.22
	ABB India Limited	1.17
	Future Retail Limited	1.17
	Bajaj Electricals Limited	1.12
	Rites Limited	1.02
	Hindustan Petroleum Corporation Limited Fv10	1.02
	MRF Limited	1.01
	Ambuja Cements Limited	1.01
	Sun Tv Network Limited	0.98
	Mahindra N Mahindra Financial Services Limited	0.95
	Heidelbergcement India Limited	0.94
	DCB Bank Limited	0.94
	Mahindra Logistics Limited	0.93
	Biocon Limited	0.88
	Hero Motocorp Limited	0.88
	Fine Organics Ltd	0.85
	Kpit Technologies Limited	0.84
	Ultratech Cement Limited	0.67
	Kalpataru Power Transmission Limited	0.65
	Somany Ceramics Limited	0.52
	AIA Engineering Limited	0.52
	Subros Limited	0.15
	MMI, Deposits, CBL0 & Others	4.55
_	TREP - 01 Nov 2019	4.27
	Cash & Cash Equivalent	0.28

### Pure Equity Fund

Equity	88.73
Reliance Industries Limited	9.10
Larsen & Toubro Limited	3.70
Hindustan Unilever Limited	3.57
Maruti Suzuki India Limited	3.27
Hero Motocorp Limited	3.05
3M India Ltd	2.94
Endurance Technologies Limited	2.93
Procter And Gamble Hygiene And Health Care Limited	2.88
Colgate Palmolive India Limited	2.66
Whirlpool Of India Limited	2.65
Marico Limited	2.51
Siemens Limited	2.34
Nestle India Limited	2.31
Crompton Greaves Consumer Electricals Limited	2.18
Bajaj Electricals Limited	2.10
Hindustan Petroleum Corporation Limited Fv10	2.01
ACC Limited	1.99
Asian Paints Limited	1.96
Kalpataru Power Transmission Limited	1.83
Rallis India Limited	1.81
Blue Star Limited	1.73
Relaxo Footwears Limited	1.71
AIA Engineering Limited	1.71
Mphasis Limited	1.71
Tata Global Beverages Limited	1.66
KEC International Limited	1.46
Bharat Electronics Limited	1.41
Divis Laboratories Limited	1.40
Heidelbergcement India Limited	1.37
Kpit Technologies Limited	1.36
HG Infra Engineering Ltd	1.34
Mahindra And Mahindra Limited	1.19
Dabur India Limited	1.19
Exide Industries Limited	1.13
HCL Technologies Limited	1.04
Sanofi India Limited	1.04
MRF Limited	1.00
Jubilant Foodworks Limited	1.00
Majesco Limited	0.99
Dr Reddy Laboratories	0.93
Container Corporation Of India Limited	0.92
Ambuja Cements Limited	0.85

# Figures in percentage (%)

GE Power India Limited	0.80
Cipla Limited Fv 2	0.75
GAIL (India) Limited NCC Limited	0.68
NCC LIMIted	0.57
MMI, Deposits, CBLO & Others	11.27
Trep - 01 Nov 2019	11.98
Cash & Cash Equivalent	-0.71
Value & Momentum Fund	
E	84.58
Equity	
Muthoot Finance Limited Infosys Limited	5.26 4.61
Hero Motocorp Limited	4.54
Colgate Palmolive India Limited	4.36
NTPC Limited	4.21
Reliance Nippon Life Assets Management Ltd	3.06
Rites Limited	3.05
Bajaj Auto Limited CESC Limited	2.99 2.95
Engineers India Limited	2.33
Power Grid Corporation Of India Limited	2.76
Sonata Software Limited	2.58
ITC Limited	2.46
PTC India Limited	2.04
Oracle Financial Services Software Limited	2.03
Karnataka Bank Limited Bharat Electronics Limited	1.97 1.88
Firstsource Solutions Limited	1.83
Mphasis Limited	1.78
Coal India Limited	1.69
Heidelbergcement India Limited	1.67
ICICI Securities Limited	1.66
NCC Limited	1.64
Cochin ShipyaRD Limited Oil And Natural Gas Corporation Limited	1.54 1.50
Castrol India Limited	1.50
Tata Chemicals Limited	1.37
Ubschusten Dataslassi O	
Hindustan Petroleum Corporation Limited Fv10	1.31
General Insurance Corporation Of India	1.29
General Insurance Corporation Of India BSE Limited	1.29 1.16
General Insurance Corporation Of India BSE Limited Bajaj Consumer Care Ltd	1.29 1.16 1.13
General Insurance Corporation Of India BSE Limited Bajaj Consumer Care Ltd HCL Technologies Limited	1.29 1.16 1.13 1.02
General Insurance Corporation Of India BSE Limited Bajaj Consumer Care Ltd HCL Technologies Limited Gujarat Pipavav Port Limited	1.29 1.16 1.13 1.02 1.02
General Insurance Corporation Of India BSE Limited Bajaj Consumer Care Ltd HCL Technologies Limited	1.29 1.16 1.13 1.02
General Insurance Corporation Of India BSE Limited Bajaj Consumer Care Ltd HCL Technologies Limited Gujarat Pipavav Port Limited Bharat Petroleum Corporation Limited	1.29 1.16 1.13 1.02 1.02 0.99
General Insurance Corporation Of India BSE Limited Bajaj Consumer Care Ltd HCL Technologies Limited Gujarat Pipavav Port Limited Bharat Petroleum Corporation Limited Mahanagar Gas Limited Rural Electrification Corporation Limited Greaves Cotton Limited	1.29 1.16 1.13 1.02 1.02 0.99 0.99 0.99 0.98 0.96
General Insurance Corporation Of India BSE Limited Bajaj Consumer Care Ltd HCL Technologies Limited Gujarat Pipavav Port Limited Bharat Petroleum Corporation Limited Mahanagar Gas Limited Rural Electrification Corporation Limited Greaves Cotton Limited Tech Mahindra Limited	1.29 1.16 1.13 1.02 1.02 0.99 0.99 0.98 0.96 0.92
General Insurance Corporation Of India BSE Limited Bajaj Consumer Care Ltd HCL Technologies Limited Gujarat Pipavav Port Limited Bharat Petroleum Corporation Limited Mahanagar Gas Limited Rural Electrification Corporation Limited Greaves Cotton Limited Tech Mahindra Limited Hindustan Zinc Limited	1.29 1.16 1.13 1.02 1.02 0.99 0.99 0.98 0.96 0.92 0.90
General Insurance Corporation Of India BSE Limited Bajaj Consumer Care Ltd HCL Technologies Limited Gujarat Pipavav Port Limited Bharat Petroleum Corporation Limited Mahanagar Gas Limited Rural Electrification Corporation Limited Greaves Cotton Limited Tech Mahindra Limited Hindustan Zinc Limited South Indian Bank Limited	1.29 1.16 1.13 1.02 1.02 0.99 0.99 0.98 0.96 0.92 0.90 0.88
General Insurance Corporation Of India BSE Limited Bajaj Consumer Care Ltd HCL Technologies Limited Gujarat Pipavav Port Limited Bharat Petroleum Corporation Limited Mahanagar Gas Limited Rural Electrification Corporation Limited Greaves Cotton Limited Tech Mahindra Limited Hindustan Zinc Limited South Indian Bank Limited Container Corporation Of India Limited	1.29 1.16 1.13 1.02 1.02 0.99 0.99 0.98 0.96 0.92 0.90
General Insurance Corporation Of India BSE Limited Bajaj Consumer Care Ltd HCL Technologies Limited Gujarat Pipavav Port Limited Bharat Petroleum Corporation Limited Mahanagar Gas Limited Rural Electrification Corporation Limited Greaves Cotton Limited Tech Mahindra Limited Hindustan Zinc Limited South Indian Bank Limited	1.29 1.16 1.13 1.02 0.99 0.99 0.98 0.98 0.96 0.92 0.90 0.88 0.53
General Insurance Corporation Of India BSE Limited Bajaj Consumer Care Ltd HCL Technologies Limited Gujarat Pipavav Port Limited Bharat Petroleum Corporation Limited Mahanagar Gas Limited Rural Electrification Corporation Limited Greaves Cotton Limited Tech Mahindra Limited Hindustan Zinc Limited South Indian Bank Limited Container Corporation Of India Limited Indian Railway Catering And Tourism Corporation Lt	1.29 1.16 1.13 1.02 0.99 0.99 0.98 0.96 0.96 0.92 0.90 0.88 0.53 0.42
General Insurance Corporation Of India BSE Limited Bajaj Consumer Care Ltd HCL Technologies Limited Gujarat Pipavav Port Limited Bharat Petroleum Corporation Limited Mahanagar Gas Limited Rural Electrification Corporation Limited Greaves Cotton Limited Tech Mahindra Limited Hindustan Zinc Limited South Indian Bank Limited Container Corporation Of India Limited Indian Railway Catering And Tourism Corporation Lt GAIL (India) Limited	1.29 1.16 1.13 1.02 0.99 0.98 0.96 0.92 0.90 0.82 0.90 0.83 0.53 0.42 0.17
General Insurance Corporation Of India BSE Limited Bajaj Consumer Care Ltd HCL Technologies Limited Gujarat Pipavav Port Limited Bharat Petroleum Corporation Limited Mahanagar Gas Limited Rural Electrification Corporation Limited Greaves Cotton Limited Tech Mahindra Limited Hindustan Zinc Limited South Indian Bank Limited Container Corporation Of India Limited Indian Railway Catering And Tourism Corporation Lt GAIL (India) Limited Jagran Prakashan Limited	1.29 1.16 1.13 1.02 0.99 0.98 0.96 0.92 0.90 0.83 0.42 0.17 0.14 0.6
General Insurance Corporation Of India BSE Limited Bajaj Consumer Care Ltd HCL Technologies Limited Gujarat Pipavav Port Limited Bharat Petroleum Corporation Limited Mahanagar Gas Limited Rural Electrification Corporation Limited Greaves Cotton Limited Tech Mahindra Limited Hindustan Zinc Limited South Indian Bank Limited Container Corporation Of India Limited Indian Railway Catering And Tourism Corporation Lt GAIL (India) Limited Gandhi Special Tubes Limited	1.29 1.16 1.13 1.02 0.99 0.99 0.98 0.96 0.92 0.90 0.88 0.53 0.42 0.17 0.14
General Insurance Corporation Of India BSE Limited Bajaj Consumer Care Ltd HCL Technologies Limited Gujarat Pipavav Port Limited Bharat Petroleum Corporation Limited Mahanagar Gas Limited Rural Electrification Corporation Limited Greaves Cotton Limited Tech Mahindra Limited Hindustan Zinc Limited South Indian Bank Limited Container Corporation Of India Limited Indian Railway Catering And Tourism Corporation Lt GAIL (India) Limited Gandhi Special Tubes Limited MMI, Deposits, CBL0 & Others	1.29           1.16           1.13           1.02           0.99           0.99           0.96           0.92           0.90           0.88           0.53           0.42           0.17           0.14           0.06           15.42
General Insurance Corporation Of India BSE Limited Bajaj Consumer Care Ltd HCL Technologies Limited Gujarat Pipavav Port Limited Bharat Petroleum Corporation Limited Mahanagar Gas Limited Rural Electrification Corporation Limited Greaves Cotton Limited Hindustan Zinc Limited South Indian Bank Limited Container Corporation Of India Limited Indian Railway Catering And Tourism Corporation Lt GAIL (India) Limited MMI, Deposits, CBL0 & Others TREP - 01 Nov 2019 Cash & Cash Equivalent	1.29           1.16           1.13           1.02           0.99           0.98           0.96           0.92           0.90           0.83           0.42           0.17           0.14           0.06           15.42           14.38
General Insurance Corporation Of India BSE Limited Bajaj Consumer Care Ltd HCL Technologies Limited Gujarat Pipavav Port Limited Bharat Petroleum Corporation Limited Mahanagar Gas Limited Rural Electrification Corporation Limited Greaves Cotton Limited Hindustan Zinc Limited South Indian Bank Limited Container Corporation Of India Limited Indian Railway Catering And Tourism Corporation Lt GAIL (India) Limited Gandhi Special Tubes Limited MII, Deposits, CBL0 & Others TREP - 01 Nov 2019 Cash & Cash Equivalent Capped Nifty Index Fund	1.29 1.16 1.13 1.02 0.99 0.99 0.98 0.96 0.92 0.90 0.88 0.53 0.42 0.17 0.14 0.06 <b>15.42</b> 14.38 1.04
General Insurance Corporation Of India BSE Limited Bajaj Consumer Care Ltd HCL Technologies Limited Gujarat Pipavav Port Limited Bharat Petroleum Corporation Limited Mahanagar Gas Limited Carea Lectrification Corporation Limited Greaves Cotton Limited Tech Mahindra Limited Hindustan Zinc Limited South Indian Bank Limited Container Corporation Of India Limited Indian Railway Catering And Tourism Corporation Lt GALL (India) Limited Gandhi Special Tubes Limited MII, Deposits, CBL0 & Others TREP - 01 Nov 2019 Cash & Cash Equivalent Equity	1.29 1.16 1.13 1.02 0.99 0.99 0.99 0.98 0.96 0.92 0.90 0.88 0.53 0.42 0.17 0.14 0.16 <b>15.42</b> 14.38 1.04 <b>99.08</b>
General Insurance Corporation Of India BSE Limited Bajaj Consumer Care Ltd HCL Technologies Limited Gujarat Pipavav Port Limited Bharat Petroleum Corporation Limited Mahanagar Gas Limited Rural Electrification Corporation Limited Greaves Cotton Limited Indian Bank Limited South Indian Bank Limited Indian Railway Catering And Tourism Corporation Lt GAIL (India) Limited Gandhi Special Tubes Limited MMI, Deposits, CBL0 & Others TREP - 01 Nov 2019 Cash & Cash Equivalent Equity Reliance Industries Limited	1.29 1.16 1.13 1.02 0.99 0.99 0.99 0.99 0.99 0.90 0.90 0.88 0.53 0.42 0.17 0.14 0.14 0.14 15.42 14.38 1.04 99.08 9.82
General Insurance Corporation Of India BSE Limited Bajaj Consumer Care Ltd HCL Technologies Limited Gujarat Pipavav Port Limited Bharat Petroleum Corporation Limited Mahanagar Gas Limited Rural Electrification Corporation Limited Greaves Cotton Limited Hindustan Zinc Limited South Indian Bank Limited Indian Railway Catering And Tourism Corporation Lt GAIL (India) Limited Gandhi Special Tubes Limited MMI, Deposits, CBL0 & Others TREP - 01 Nov 2019 Cash & Cash Equivalent Equity Reliance Industries Limited HDFC Bank Limited	1.29 1.16 1.13 1.02 1.02 0.99 0.99 0.99 0.99 0.99 0.92 0.90 0.88 0.53 0.42 0.17 0.14 0.06 15.42 14.38 1.04 99.08 9.82 6.59
General Insurance Corporation Of India BSE Limited Bajaj Consumer Care Ltd HCL Technologies Limited Gujarat Pipavav Port Limited Bharat Petroleum Corporation Limited Mahanagar Gas Limited Kural Electrification Corporation Limited Greaves Cotton Limited Hindustan Zinc Limited South Indian Bank Limited Container Corporation Of India Limited Indian Railway Catering And Tourism Corporation Lt GALL (India) Limited MMI, Deposits, CBL0 & Others TREP - 01 Nov 2019 Cash & Cash Equivalent Equity Reliance Industries Limited HDFC Bank Limited HIDFC Bank Limited	1.29 1.16 1.13 1.02 1.02 0.99 0.98 0.96 0.92 0.90 0.88 0.53 0.42 0.17 0.14 0.06 <b>15.42</b> 14.38 1.04 <b>99.08</b> 9.82 6.59 6.57
General Insurance Corporation Of India BSE Limited Bajaj Consumer Care Ltd HLC Technologies Limited Gujarat Pipavav Port Limited Bharat Petroleum Corporation Limited Mahanagar Gas Limited Greaves Cotton Limited Tech Mahindra Limited Findustan Zinc Limited Container Corporation Of India Limited Indian Railway Catering And Tourism Corporation Lt GAIL (India) Limited Gandhi Special Tubes Limited MMI, Deposits, CBLO & Others TREP - 01 Nov 2019 Cash & Cash Equivalent Equity Reliance Industries Limited HDFC Bank Limited ITC Limited ITC Limited	1.29 1.16 1.13 1.02 1.02 0.99 0.98 0.96 0.92 0.90 0.88 0.53 0.42 0.17 0.14 0.06 15.42 14.38 1.04 99.08 9.82 6.59 6.57 5.39
General Insurance Corporation Of India BSE Limited Bajaj Consumer Care Ltd HLC Technologies Limited Gujarat Pipavav Port Limited Bharat Petroleum Corporation Limited Mahanagar Gas Limited Tech Mahindra Limited Greaves Cotton Limited Tech Mahindra Limited Container Corporation Of India Limited Indian Railway Catering And Tourism Corporation Lt GAIL (India) Limited Gandhi Special Tubes Limited MI, Deposits, CBL0 & Others TREP - 01 Nov 2019 Cash & Cash Equivalent Equity Reliance Industries Limited HDFC Bank Limited ITC Limited ITC Limited	1.29 1.16 1.13 1.02 1.02 0.99 0.98 0.96 0.92 0.90 0.88 0.53 0.42 0.17 0.14 0.06 <b>15.42</b> 14.38 1.04 <b>99.08</b> 9.82 6.59 6.57
General Insurance Corporation Of India BSE Limited Bajaj Consumer Care Ltd HLC Technologies Limited Gujarat Pipavav Port Limited Bharat Petroleum Corporation Limited Mahanagar Gas Limited Greaves Cotton Limited Tech Mahindra Limited Findustan Zinc Limited Container Corporation Of India Limited Indian Railway Catering And Tourism Corporation Lt GAIL (India) Limited Gandhi Special Tubes Limited MMI, Deposits, CBLO & Others TREP - 01 Nov 2019 Cash & Cash Equivalent Equity Reliance Industries Limited HDFC Bank Limited ITC Limited ITC Limited	1.29 1.16 1.13 1.02 0.99 0.99 0.98 0.96 0.96 0.90 0.88 0.53 0.42 0.17 0.14 0.06 <b>15.42</b> <b>14.38</b> 1.04 <b>99.08</b> 9.82 6.57 5.39 5.11
General Insurance Corporation Of India BSE Limited Bajaj Consumer Care Ltd HCL Technologies Limited Gujarat Pipavav Port Limited Bharat Petroleum Corporation Limited Mahanagar Gas Limited Tech Mahindra Limited Hindustan Zinc Limited South Indian Bank Limited Container Corporation Of India Limited Indian Railway Catering And Tourism Corporation Lt GAIL (India) Limited Gandhi Special Tubes Limited MII, Deposits, CBL0 & Others TREP - 01 Nov 2019 Cash & Cash Equivalent Equity Reliance Industries Limited HDFC Bank Limited ITC Limited Larsen & Toubro Limited Infosys Limited Infosys Limited	1.29 1.16 1.13 1.02 1.02 0.99 0.99 0.98 0.96 0.92 0.90 0.88 0.53 0.42 0.17 0.17 0.17 0.17 0.17 0.6 <b>15.42</b> <b>14.38</b> 1.04 <b>99.08</b> 9.82 6.59 6.57 5.39 5.11 4.80
General Insurance Corporation Of India BSE Limited Bajaj Consumer Care Ltd HCL Technologies Limited Gujarat Pipavav Port Limited Bharat Petroleum Corporation Limited Mahanagar Gas Limited Tech Mahindra Limited Indian Bank Limited South Indian Bank Limited Container Corporation Of India Limited Indian Railway Catering And Tourism Corporation Lt GAlL (India) Limited Gandhi Special Tubes Limited MMI, Deposits, CBL0 & Others TREP - 01 Nov 2019 Cash & Cash Equivalent Equity Reliance Industries Limited HDFC Bank Limited Infosys Limited Infosy	1.29 1.16 1.13 1.02
General Insurance Corporation Of India BSE Limited Bajaj Consumer Care Ltd HLCL Technologies Limited Gujarat Pipavav Port Limited Bharat Petroleum Corporation Limited Mahanagar Gas Limited Tech Mahindra Limited Hindustan Zinc Limited Contanier Corporation Of India Limited Indian Bank Limited Container Corporation Of India Limited Indian Railway Catering And Tourism Corporation Lt GAIL (India) Limited Gandhi Special Tubes Limited MMI, Deposits, CBLO & Others TREP - 01 Nov 2019 Cash & Cash Equivalent Equity Reliance Industries Limited HDFC Bank Limited Infosys Limited Infosys Limited Larsen & Toubro Limited Infosys Limited Hindustan Unilever Limited Infosys Limited Hindustan Unilever Limited Housing Development Finance Corporation ICICI Bank Limited Maruti Suzuki India Limited	1.29 1.16 1.13 1.02 1.02 0.99 0.98 0.96 0.92 0.90 0.88 0.53 0.42 0.17 0.14 0.06 <b>15.42</b> 14.38 1.04 <b>99.08</b> 9.82 6.59 6.57 5.39 5.11 4.80 4.61 4.58 3.72 2.92
General Insurance Corporation Of India BSE Limited Bajaj Consumer Care Ltd HCL Technologies Limited Gujarat Pipavav Port Limited Bharat Petroleum Corporation Limited Mahanagar Gas Limited Tech Mahindra Limited Indian Bank Limited South Indian Bank Limited Container Corporation Of India Limited Indian Railway Catering And Tourism Corporation Lt GAlL (India) Limited Gandhi Special Tubes Limited MMI, Deposits, CBL0 & Others TREP - 01 Nov 2019 Cash & Cash Equivalent Equity Reliance Industries Limited HDFC Bank Limited Infosys Limited Infosy	1.29 1.16 1.13 1.02

Bharti Airtel Limited Axis Bank Limited

NTPC Limited

Mahindra And Mahindra Limited

2.12

1.97 1.69

Titan Company Limited	1.59
Nestle India Limited	1.54
State Bank of India	1.49
Power Grid Corporation Of India Limited	1.39
Sun Pharmaceuticals Industries Limited	1.37
Oil And Natural Gas Corporation Limited	1.33
HCL Technologies Limited	1.31
Bajaj Auto Limited	1.26
Bharat Petroleum Corporation Limited	1.26
Ultratech Cement Limited	1.23
Britannia Industries Limited	1.15
Bajaj Finance Limited	1.12
Coal India Limited	1.11
Indian Oil Corporation Limited	1.03
Hero Motocorp Limited	1.00
UPL Limited	0.98
Indusind Bank Limited	0.97
Dr Reddy Laboratories	0.96
Eicher Motors Limited	0.94
Adani Ports And Special Economic Zone Limited	0.93
Tech Mahindra Limited	0.87
Tata Motors Limited	0.86
Tata Steel Limited	0.86
Hindalco Industries Limited	0.82
Vedanta Limited	0.81
GAIL (India) Limited	0.76
Wipro Limited	0.75
Cipla Limited Fv 2	0.64
JSW Steels Limited	0.63
Bajaj Finserv Limited	0.61
Bharti Infratel Limited	0.44
Zee Entertainment Enterprises Limited	0.43
Yes Bank Limited	0.15
MMI, Deposits, CBL0 & Others	0.92
TREP - 01 Nov 2019	2.92
Cash & Cash Equivalent	-2.00

Asset Allocation Fund

Government Securities	37.15
8.24% GOI 2033 (MD 10/11/2033)	7.01
7.50% GOI 2034 (10.08.2034)	6.90
6.68% GOI 2031 (MD 17/09/2031)	6.52
7.95% GOI 2032 (28.08.2032)	5.06
9.16% State Developement -Rajasthan 2028 Spl SDL (MD	
18/10/2	3.72
8.17% GOI 2044 (MD 01/12/2044)	3.72
7.59% GOI 2026 (MD 11/01/2026)	3.48
8.28% GOI (MD 15/02/2032)	0.61
7.88% GOI 2030 (MD 19/03/2030)	0.14
Corporate Debt	25.74
8.51% NABARD NCD (MD 19/12/2033) Series LTIF 3C	7.14
8.70% Power Grid Corporation NCD (MD 15/07/2028) [C]	3.55
7.89% Can Fin Homes Ltd. NCD Md (18/05/2022) Series 6	3.40
7.69% BPCL Ltd NCD (MD 16/01/2023)-2018-Series I	2.74
9.475% Aditya Birla Finance Ltd NCD G-8 (MD 18/03/2022)	2.11
8.55% HDFC Ltd NCD (MD 27/03/2029)	1.97
8.05% Repco Home Finance Ltd NCD Series 4 (MD	1.34
03/08/2020)	0.07
8.40% Power Grid Corporation NCD (MD 27/05/2030) [L]	0.84
LIC Housing Finance Ltd. ZCB Opt-1 (MD 25/03/2021) 8.40% Nuclear Power Corp Of India Ltd (B) (MD	0.77
28/11/2026) Se	0.70
8.45% HDFC Ltd. NCD Md (18/05/2026) (Series P - 012)	0.69
8.32% Power Grid Corporation Of India Ltd NCD (MD 23/12/2030	0.35
9.15% Export Import Bank Of India NCD (MD 05/09/2022)	0.14
Equity	18.32
Reliance Industries Limited	1.76
HDFC Bank Limited	1.63
ICICI Bank Limited	1.18
Housing Development Finance Corporation	1.08
Infosys Limited	0.96
Tata Consultancy Services Limited	0.78
ITC Limited	0.74
Larsen & Toubro Limited	0.74
Hindustan Unilever Limited	0.61

	E multur	0/ 11
	MNC Fund	
	Cash & Cash Equivalent	1.69
	TREP - 01 Nov 2019	17.10
	MMI, Deposits, CBL0 & Others	18.79
	NUL LIMITEO	0.12
_	HG Infra Engineering Ltd	0.14
	Bajaj Finserv Limited	0.15
_	GAIL (India) Limited	0.15
_	Majesco Limited	0.15
_	Hero Motocorp Limited	0.16
_	ACC Limited	0.16
	ICICI Lombard General Insurance Company Limited	0.16
_	Tata Global Beverages Limited	0.17
_	Container Corporation Of India Limited	0.17
	Indian Hotels Co. Limited	0.17
_	Nestle India Limited	0.18
_	Mphasis Limited	0.18
	Ambuja Cements Limited	0.19
_	Bandhan Bank Ltd	0.19
	Dabur India Limited	0.20
_	City Union Bank	0.20
_	Ultratech Cement Limited	0.20
_	Asian Paints Limited	0.20
_	Jubilant Foodworks Limited	0.21
_	Dr Reddy Laboratories	0.21
	KEC International Limited	0.22
_	Marico Limited	0.22
_	Mahindra And Mahindra Limited	0.22
_	Delta Corp Limited	0.23
_	NTPC Limited	0.24
	Divis Laboratories Limited	0.25
	Hindustan Petroleum Corporation Limited Fv10	0.27
_	United Breweries Limited	0.34
_	Colgate Palmolive India Limited	0.38
_	Bajaj Finance Limited	0.39
_	Bharti Airtel Limited	0.41
	Maruti Suzuki India Limited	0.43
_	State Bank of India	0.43
_	Kotak Mahindra Bank Limited	0.58
_	Axis Bank Limited	0.59

Equity	84.11
3M India Ltd	7.24
Honeywell Automation India Ltd	6.41
Reliance Nippon Life Assets Management Ltd	6.18
ABB India Limited	5.21
Procter And Gamble Hygiene And Health Care Limited	4.40
Maruti Suzuki India Limited	4.21
Hindustan Unilever Limited	3.63
Nestle India Limited	3.43
Whirlpool Of India Limited	3.43
Gujarat Pipavav Port Limited	3.43
United Breweries Limited	2.88
ACC Limited	2.83
Mphasis Limited	2.60
Colgate Palmolive India Limited	2.43
Schaeffler India Limited	2.38
GE Power India Limited	2.30
Glaxosmithkline Consumer Healthcare Limited	2.28
Sanofi India Limited	2.26
Goodyear India Limited	2.16
Glaxosmithkline Pharmaceuticals Limited	2.10
Oracle Financial Services Software Limited	2.08
Heidelbergcement India Limited	1.99
Pfizer Limited	1.76
Bosch Limited	1.69
Grindwell Norton Limited	1.34
Cummins India Limited Fv 2	1.33
BASF India Limited	1.14
Crisil Limited	1.00
MMI, Deposits, CBLO & Others	15.89
TREP - 01 Nov 2019	17.98
Cash & Cash Equivalent	-2.09
Platinum Plus 3 Fund	
MMI, Deposits, CBLO & Others	100.00
Trep - 01 Nov 2019	99.30
Cash & Cash Equivalent	0.70
	0.70

# Figures in percentage (%)

Platinum Plus 4 Fund	
Government Securities	2.01
8.19% GOI 2020 (MD 16/01/2020)	2.01
Corporate Debt	23.44
8.68% Grasim Industries Ltd. NCD (MD 02/02/2020)	4.93
8.37% NABARD NCD (MD 22/06/2020) 16C	4.04
8.68% LIC Housing Finance Ltd. NCD (MD 30/03/2020)	3.62
8.50% Nuclear Power Corpn NCD (MD 16/11/2019)	2.40
7.40% GRUH Finance Ltd NCD (MD 30/09/20) F-010	2.02
8.49% NHPC Ltd NCD (MD 26/11/2019) (Sr S1)	2.00
8.80% Larsen & Toubro Ltd NCD (MD 13/04/2020) 9.95% State Bank of India NCD (MD 16/03/2026) Call	1.66
16/03/202	0.83
9.20% Power Grid Corpn. Of India Ltd. NCD (MD 12/03/2020)	0.81
8.64% IRFC NCD (MD 17/05/2021) (Series 52 B)	0.74
8.70% Power Finance Corpn Ltd NCD (MD 15/01/2020)	0.40
Equity	0.11
6% Zee Entertainment Enterprises Ltd Cum Red Non Con Pref Share	0.11
MMI, Deposits, CBLO & Others	74.44
TREP - 01 Nov 2019	55.33
Export Import Bank Of India Cd (MD 18/11/2019)	5.97
Nippon India Liquid Fund - Growth Plan	4.00
Axis Liquid Fund - Growth Option ICICI Prudential Liquid - Regular Plan - Growth.	4.00
Cash & Cash Equivalent	1.14
Platinum Premier Fund	
Government Securities	33.00
364 Days TBILL (MD 13/02/2020)	8.56
6.65% GOI 2020 (MD 09/04/2020)	6.26
364 Days TBILL (MD 02/01/2020)	6.16
364 Days TBILL (MD 30/01/2020)	5.18
6.35%GOI 2020 (MD 2/01/2020 )	2.62
7.80% GOI (MD 03/05/2020)	2.56
8.19% GOI 2020 (MD 16/01/2020) 8.15% GOI 2022 (MD 11/06/2022)	1.13
	0 5 /
	0.54
Corporate Debt	42.50
Corporate Debt HDFC Ltd. ZCB (MD 15/01/2020) Series N-003	42.50
Corporate Debt HDFC Ltd. ZCB (MD 15/01/2020) Series N-003 8.18% NABARD NCD (MD 10/02/2020)	42.50 7.47 5.50
Corporate Debt HDFC Ltd. ZCB (MD 15/01/2020) Series N-003 8.18% NABARD NCD (MD 10/02/2020) 8.37% NABARD NCD (MD 22/06/2020) 16C	42.50
Corporate Debt HDFC Ltd. ZCB (MD 15/01/2020) Series N-003 8.18% NABARD NCD (MD 10/02/2020)	42.50 7.47 5.50 4.33
Corporate Debt           HDFC Ltd. ZCB (MD 15/01/2020) Series N-003           8.18% NABARD NCD (MD 10/02/2020)           8.37% NABARD NCD (MD 02/06/2020) 16C           8.68% Grasim Industries Ltd. NCD (MD 02/02/2020)           8.68% LIC Housing Finance Ltd. NCD (MD 03/03/2020)           8.65% Larsen & Tubro Ltd. Reset 8.95% (MD	42.50 7.47 5.50 4.33 4.12
Corporate Debt           HDFC Ltd. ZCB (MD 15/01/2020) Series N-003           8.18% NABARD NCD (MD 10/02/2020)           8.37% NABARD NCD (MD 22/06/2020) 16C           8.68% Grasim Industries Ltd. NCD (MD 02/02/2020)           8.68% LIC Housing Finance Ltd. NCD (MD 30/03/2020)           8.65% Larsen & Tubro Ltd. Reset 8.95% (MD 26/05/2020)	42.50 7.47 5.50 4.33 4.12 3.86 3.78
Corporate Debt           HDFC Ltd. ZCB (MD 15/01/2020) Series N-003           8.18% NABARD NCD (MD 10/02/2020)           8.37% NABARD NCD (MD 02/06/2020) 16C           8.68% Grasim Industries Ltd. NCD (MD 02/02/2020)           8.68% LIC Housing Finance Ltd. NCD (MD 03/03/2020)           8.65% Larsen & Tubro Ltd. Reset 8.95% (MD	42.50 7.47 5.50 4.33 4.12 3.86 3.78 3.78
Corporate Debt           HDFC Ltd. ZCB (MD 15/01/2020) Series N-003           8.18% NABARD NCD (MD 10/02/2020)           8.37% NABARD NCD (MD 22/06/2020) 16C           8.68% Grasim Industries Ltd. NCD (MD 02/02/2020)           8.68% LIC Housing Finance Ltd. NCD (MD 02/02/2020)           8.65% Larsen & Tubro Ltd. Reset 8.95% (MD 26/05/2020)           7.93% Power Grid Corporation NCD (MD 20/05/2020) [D]           9.30% Power Grid Corpon. 0f India Ltd. NCD (MD 28/06/2020)	42.50 7.47 5.50 4.33 4.12 3.86 3.78 3.76 2.53
Corporate Debt           HDFC Ltd. ZCB (MD 15/01/2020) Series N-003           8.18% NABARD NCD (MD 10/02/2020)           8.37% NABARD NCD (MD 02/06/2020) 16C           8.68% Grasim Industries Ltd. NCD (MD 02/02/2020)           8.68% LIC Housing Finance Ltd. NCD (MD 02/02/2020)           8.65% Larsen & Tubro Ltd. Reset 8.95% (MD 26/05/2020)           9.30% Power Grid Corporation NCD (MD 20/05/2020) [D]           9.30% Power Grid Corpon. 0f India Ltd. NCD (MD 28/06/2020)           Rural Electrification Corpn Ltd ZCB (MD 15/12/2020)	42.50 7.47 5.50 4.33 4.12 3.86 3.78 3.76 2.53 1.59
Corporate Debt           HDFC Ltd. ZCB (MD 15/01/2020) Series N-003           8.18% NABARD NCD (MD 10/02/2020)           8.37% NABARD NCD (MD 22/06/2020) 16C           8.68% Grasim Industries Ltd. NCD (MD 02/02/2020)           8.68% Grasim Industries Ltd. NCD (MD 02/02/2020)           8.68% Grasim Industries Ltd. NCD (MD 03/03/2020)           8.65% Larsen & Tubro Ltd. Reset 8.95% (MD 26/05/2020)           9.30% Power Grid Corporation NCD (MD 20/05/2020) [D]           9.30% Power Grid Corporation NCD (MD 20/05/2020)           28/06/2020)           Rural Electrification Corpn Ltd ZCB (MD 15/12/2020)           8.78% NTPC Ltd NCD (MD 09/03/2020)	42.50 7.47 5.50 4.33 4.12 3.86 3.78 3.76 2.53 1.59 1.25
Corporate Debt           HDFC Ltd. ZCB (MD 15/01/2020) Series N-003           8.18% NABARD NCD (MD 10/02/2020)           8.37% NABARD NCD (MD 12/06/2020) 16C           8.68% Grasim Industries Ltd. NCD (MD 02/02/2020)           8.68% Grasim Industries Ltd. NCD (MD 02/02/2020)           8.65% Larsen & Tubro Ltd. Reset 8.95% (MD 26/05/2020)           7.93% Power Grid Corporation NCD (MD 20/05/2020) [D]           9.30% Power Grid Corpon. Of India Ltd. NCD (MD 28/06/2020)           Rural Electrification Corpn Ltd ZCB (MD 15/12/2020)           8.78% NTPC Ltd NCD (MD 03/02/2020)           8.55% IRFC NCD (MD 03/02/2020)	42.50 7.47 5.50 4.33 4.12 3.86 3.78 3.76 2.53 1.59 1.25 1.25
Corporate Debt           HDFC Ltd. ZCB (MD 15/01/2020) Series N-003           8.18% NABARD NCD (MD 10/02/2020)           8.37% NABARD NCD (MD 10/02/2020)           8.68% Grasim Industries Ltd. NCD (MD 02/02/2020)           8.68% LIC Housing Finance Ltd. NCD (MD 02/02/2020)           8.68% LIC Housing Finance Ltd. NCD (MD 02/02/2020)           8.65% Larsen & Tubro Ltd. Reset 8.95% (MD 26/05/2020)           7.93% Power Grid Corporation NCD (MD 20/05/2020) [D]           9.30% Power Grid Corporation NCD (MD 20/05/2020) [D]           9.30% Power Grid Corpor. Of India Ltd. NCD (MD 28/06/2020)           Rural Electrification Corpn Ltd ZCB (MD 15/12/2020)           8.55% NFC Ltd NCD (MD 03/02/2020)           8.55% Rec NCD (MD 03/02/2020)           8.55% Rec NCD (MD 03/02/2020)	42.50 7.47 5.50 4.33 4.12 3.86 3.78 3.76 2.53 1.59 1.25 1.25 1.25 1.01
Corporate Debt           HDFC Ltd. ZCB (MD 15/01/2020) Series N-003           8.18% NABARD NCD (MD 10/02/2020)           8.37% NABARD NCD (MD 12/06/2020) 16C           8.68% Grasim Industries Ltd. NCD (MD 02/02/2020)           8.68% Grasim Industries Ltd. NCD (MD 02/02/2020)           8.65% Larsen & Tubro Ltd. Reset 8.95% (MD 26/05/2020)           7.93% Power Grid Corporation NCD (MD 20/05/2020) [D]           9.30% Power Grid Corpon. Of India Ltd. NCD (MD 28/06/2020)           Rural Electrification Corpn Ltd ZCB (MD 15/12/2020)           8.78% NTPC Ltd NCD (MD 03/02/2020)           8.55% IRFC NCD (MD 03/02/2020)	42.50 7.47 5.50 4.33 4.12 3.86 3.78 3.76 2.53 1.59 1.25 1.25
Corporate Debt           HDFC Ltd. ZCB (MD 15/01/2020) Series N-003           8.18% NABARD NCD (MD 10/02/2020)           8.37% NABARD NCD (MD 12/06/2020) 16C           8.68% Grasim Industries Ltd. NCD (MD 02/02/2020)           8.68% Grasim Industries Ltd. NCD (MD 02/02/2020)           8.65% LIC Housing Finance Ltd. NCD (MD 02/02/2020)           8.65% Larsen & Tubro Ltd. Reset 8.95% (MD 26/05/2020)           9.30% Power Grid Corporation NCD (MD 20/05/2020) [D]           9.30% Power Grid Corpn. Of India Ltd. NCD (MD 28/06/2020)           Rural Electrification Corpn Ltd ZCB (MD 15/12/2020)           8.75% NTPC Ltd NCD (MD 09/03/2020)           8.55% IRFC NCD (MD 03/02/2020)           8.55% Reliance Industries Ltd NCD (MD 07/05/2020)           8.50% Indiabulls Housing Finance Ltd NCD Sr I-010 (MD 27/03/           8.95% Bajaj Finance Limited NCD (MD 10/04/2020)	42.50 7.47 5.50 4.33 4.12 3.86 3.78 3.76 2.53 1.59 1.25 1.25 1.25 1.01
Corporate Debt           HDFC Ltd. ZCB (MD 15/01/2020) Series N-003           8.18% NABARD NCD (MD 10/02/2020)           8.37% NABARD NCD (MD 10/02/2020)           8.37% NABARD NCD (MD 22/06/2020) 16C           8.68% Grasim Industries Ltd. NCD (MD 02/02/2020)           8.68% LIC Housing Finance Ltd. NCD (MD 02/02/2020)           8.68% LIC Housing Finance Ltd. NCD (MD 02/02/2020)           8.65% Larsen & Tubro Ltd. Reset 8.95% (MD 26/02/2020)           7.93% Power Grid Corporation NCD (MD 20/05/2020) [D]           9.30% Power Grid Corpon Of India Ltd. NCD (MD 28/06/2020)           8.78% NTPC Ltd NCD (MD 09/03/2020)           8.75% Reliance Industries Ltd NCD (MD 07/05/2020)           8.55% IRFC NCD (MD 03/02/2020)           8.55% Indiabulls Housing Finance Ltd NCD Sr I-010 (MD 27/03/           8.95% Bajaj Finance Limited NCD (MD 10/04/2020)           9.25% Power Grid Corporation NCD (MD 26/12/2019)	42.50 7.47 5.50 4.33 4.12 3.86 3.78 3.76 2.53 1.59 1.25 1.25 1.01 1.00
Corporate Debt           HDFC Ltd. ZCB (MD 15/01/2020) Series N-003           8.18% NABARD NCD (MD 10/02/2020)           8.37% NABARD NCD (MD 12/06/2020) 16C           8.68% Grasim Industries Ltd. NCD (MD 02/02/2020)           8.68% Grasim Industries Ltd. NCD (MD 02/02/2020)           8.65% LIC Housing Finance Ltd. NCD (MD 02/02/2020)           8.65% Larsen & Tubro Ltd. Reset 8.95% (MD 26/05/2020)           9.30% Power Grid Corporation NCD (MD 20/05/2020) [D]           9.30% Power Grid Corpn. Of India Ltd. NCD (MD 28/06/2020)           Rural Electrification Corpn Ltd ZCB (MD 15/12/2020)           8.75% NTPC Ltd NCD (MD 09/03/2020)           8.55% IRFC NCD (MD 03/02/2020)           8.55% Reliance Industries Ltd NCD (MD 07/05/2020)           8.50% Indiabulls Housing Finance Ltd NCD Sr I-010 (MD 27/03/           8.95% Bajaj Finance Limited NCD (MD 10/04/2020)	42.50 7.47 5.50 4.33 4.12 3.86 3.78 3.76 2.53 1.59 1.25 1.25 1.01 1.00 0.50
Corporate Debt           HDFC Ltd. ZCB (MD 15/01/2020) Series N-003           8.18% NABARD NCD (MD 10/02/2020)           8.37% NABARD NCD (MD 10/02/2020)           8.68% Grasim Industries Ltd. NCD (MD 02/02/2020)           8.68% LIC Housing Finance Ltd. NCD (MD 02/02/2020)           8.68% LIC Housing Finance Ltd. NCD (MD 02/02/2020)           8.65% Larsen & Tubro Ltd. Reset 8.95% (MD 26/05/2020)           7.93% Power Grid Corporation NCD (MD 20/05/2020) [D]           9.30% Power Grid Corporation NCD (MD 20/05/2020) [D]           9.30% Power Grid Corpor Of India Ltd. NCD (MD 28/06/2020)           8.78% NTPC Ltd NCD (MD 09/03/2020)           8.55% IRFC NCD (MD 03/02/2020)           8.55% Indiabulls Housing Finance Ltd NCD Sr I-010 (MD 27/03/           8.95% Bajaj Finance Limited NCD (MD 10/04/2020)           9.25% Power Grid Corporation NCD (MD 26/12/2019)           8.49% NTPC Ltd Bonus NCD Part Redemption Md	42.50 7.47 5.50 4.33 4.12 3.86 3.78 3.76 2.53 1.59 1.25 1.25 1.01 1.00 0.50 0.37
Corporate Debt           HDFC Ltd. ZCB (MD 15/01/2020) Series N-003           8.18% NABARD NCD (MD 10/02/2020)           8.37% NABARD NCD (MD 10/02/2020)           8.37% NABARD NCD (MD 22/06/2020) 16C           8.68% Grasim Industries Ltd. NCD (MD 02/02/2020)           8.68% LIC Housing Finance Ltd. NCD (MD 02/02/2020)           8.68% LIC Housing Finance Ltd. NCD (MD 02/02/2020)           8.65% Larsen & Tubro Ltd. Reset 8.95% (MD 26/02/2020)           7.93% Power Grid Corporation NCD (MD 20/05/2020) [D]           9.30% Power Grid Corpon Of India Ltd. NCD (MD 28/06/2020)           8.78% NTPC Ltd NCD (MD 09/03/2020)           8.75% Reliance Industries Ltd NCD (MD 07/05/2020)           8.55% IRFC NCD (MD 03/02/2020)           8.55% Reliance Industries Ltd NCD (MD 07/05/2020)           8.55% Najaj Finance Limited NCD (MD 10/04/2020)           9.25% Power Grid Corporation NCD (MD 26/12/2019)           8.49% NTPC Ltd Bonus NCD Part Redemption Md (25/03/2025) (Fv	42.50           7.47           5.50           4.33           4.12           3.86           3.78           3.76           2.53           1.59           1.25           1.01           1.00           0.50           0.37           0.17           0.12
Corporate Debt           HDFC Ltd. ZCB (MD 15/01/2020) Series N-003           8.18% NABARD NCD (MD 10/02/2020)           8.37% NABARD NCD (MD 10/02/2020)           8.68% Grasim Industries Ltd. NCD (MD 02/02/2020)           8.68% LIC Housing Finance Ltd. NCD (MD 02/02/2020)           8.68% LIC Housing Finance Ltd. NCD (MD 02/02/2020)           8.65% Larsen & Tubro Ltd. Reset 8.95% (MD 26/05/2020)           7.93% Power Grid Corporation NCD (MD 20/05/2020) [D]           9.30% Power Grid Corporation NCD (MD 15/12/2020)           8.78% NTPC Ltd NCD (MD 03/02/2020)           8.55% IRFC NCD (MD 03/02/2020)           8.55% IRFC NCD (MD 03/02/2020)           8.55% Indiabulls Housing Finance Ltd NCD Sr I-010 (MD 27/03/           8.95% Bajaj Finance Limited NCD (MD 10/04/2020)           9.25% Power Grid Corporation NCD (MD 26/12/2019)           8.49% NTPC Ltd Bonus NCD Part Redemption Md (25/03/2025) (Fv	42.50           7.47           5.50           4.33           4.12           3.86           3.78           3.76           2.53           1.59           1.25           1.01           1.00           0.50           0.37           0.17           0.12
Corporate Debt HDFC Ltd. ZCB (MD 15/01/2020) Series N-003 8.18% NABARD NCD (MD 10/02/2020) 8.37% NABARD NCD (MD 10/02/2020) 8.68% Grasim Industries Ltd. NCD (MD 02/02/2020) 8.68% LIC Housing Finance Ltd. NCD (MD 02/02/2020) 8.65% Larsen & Tubro Ltd. Reset 8.95% (MD 26/05/2020) 7.93% Power Grid Corporation NCD (MD 20/05/2020) [D] 9.30% Power Grid Corporation NCD (MD 15/12/2020) 8.75% Reliance Industries Ltd NCD (MD 15/12/2020) 8.55% IRFC NCD (MD 03/02/2020) 8.55% IRFC NCD (MD 03/02/2020) 8.55% Indiabulls Housing Finance Ltd NCD Sr I-010 (MD 27/03/ 8.95% Bajaj Finance Limited NCD (MD 10/04/2020) 9.25% Power Grid Corporation NCD (MD 26/12/2019) 8.49% NTPC Ltd Bonus NCD Part Redemption Md (25/03/2025) (Fv Equity 6% Zee Entertainment Enterprises Ltd Cum Red Non Con Pref Share MMI, Deposits, CBL0 & Others	42.50           7.47           5.50           4.33           4.12           3.86           3.78           3.76           2.53           1.59           1.25           1.01           1.00           0.50           0.37           0.17           0.12           0.12           24.39
Corporate Debt           HDFC Ltd. ZCB (MD 15/01/2020) Series N-003           8.18% NABARD NCD (MD 10/02/2020)           8.37% NABARD NCD (MD 12/06/2020) 16C           8.68% Grasim Industries Ltd. NCD (MD 02/02/2020)           8.68% Grasim Industries Ltd. NCD (MD 02/02/2020)           8.68% LIC Housing Finance Ltd. NCD (MD 02/02/2020)           8.65% Larsen & Tubro Ltd. Reset 8.95% (MD 26/05/2020)           9.30% Power Grid Corporation NCD (MD 20/05/2020) [D]           9.30% Power Grid Corporation NCD (MD 15/12/2020)           8.78% NTPC Ltd NCD (MD 09/03/2020)           8.55% IRFC NCD (MD 03/02/2020)           8.55% Reliance Industries Ltd NCD (MD 07/05/2020)           8.55% Reliance Industries Ltd NCD (MD 10/04/2020)           9.25% Power Grid Corporation NCD (MD 10/04/2020)           9.25% Power Grid Corporation NCD (MD 26/12/2019)           8.49% NTPC Ltd Bonus NCD Part Redemption Md (25/03/2025) (Fv           Equity           6% Zee Entertainment Enterprises Ltd Cum Red Non Con Pref Share           MMI, Deposits, CBLO & Others           MMI, Deposits, CBLO & Others           TREP - 01 Nov 2019	42.50           7.47           5.50           4.33           4.12           3.86           3.78           3.76           2.53           1.59           1.25           1.25           1.01           1.00           0.50           0.37           0.17           0.12           24.39           6.86
Corporate Debt           HDFC Ltd. ZCB (MD 15/01/2020) Series N-003           8.18% NABARD NCD (MD 10/02/2020)           8.37% NABARD NCD (MD 10/02/2020)           8.37% NABARD NCD (MD 22/06/2020) 16C           8.68% Grasim Industries Ltd. NCD (MD 02/02/2020)           8.68% Grasim Industries Ltd. NCD (MD 02/02/2020)           8.65% Larsen & Tubro Ltd. Reset 8.95% (MD 26/05/2020)           7.93% Power Grid Corporation NCD (MD 20/05/2020) [D]           9.30% Power Grid Corpon Of India Ltd. NCD (MD 20/05/2020)           8.78% NTPC Ltd NCD (MD 09/03/2020)           8.75% Reliance Industries Ltd NCD (MD 15/12/2020)           8.75% Reliance Industries Ltd NCD (MD 07/05/2020)           8.55% IRFC NCD (MD 03/02/2020)           8.55% Bajaj Finance Limited NCD (MD 10/04/2020)           9.25% Power Grid Corporation NCD MM 10/04/2020)           9.25% Power Grid Corporation NCD (MD 10/04/2020)	42.50           7.47           5.50           4.33           4.12           3.86           3.78           3.76           2.53           1.59           1.25           1.25           1.01           1.00           0.50           0.37           0.17           0.12           24.39           6.86           6.10
Corporate Debt           HDFC Ltd. ZCB (MD 15/01/2020) Series N-003           8.18% NABARD NCD (MD 10/02/2020)           8.37% NABARD NCD (MD 22/06/2020) 16C           8.68% Grasim Industries Ltd. NCD (MD 02/02/2020)           8.68% LIC Housing Finance Ltd. NCD (MD 02/02/2020)           8.68% LIC Housing Finance Ltd. NCD (MD 02/02/2020)           8.65% Larsen & Tubro Ltd. Reset 8.95% (MD 26/05/2020)           7.93% Power Grid Corporation NCD (MD 20/05/2020) [D]           9.30% Power Grid Corporation NCD (MD 20/05/2020) [D]           9.30% Power Grid Corporation NCD (MD 15/12/2020)           8.75% Reliance Industries Ltd NCD (MD 15/12/2020)           8.55% IRFC NCD (MD 03/02/2020)           8.55% IRFC NCD (MD 03/02/2020)           8.55% Reliance Industries Ltd NCD (MD 10/04/2020)           9.25% Power Grid Corporation NCD NCD NCD Part Redemption Md (25/03/2025) (Fv           Equita <t< td=""><td>42.50 7.47 5.50 4.33 4.12 3.86 3.78 3.76 2.53 1.59 1.25 1.25 1.25 1.25 1.01 1.00 0.50 0.37 0.17 0.12 0.12 24.39 6.86 6.10 3.64</td></t<>	42.50 7.47 5.50 4.33 4.12 3.86 3.78 3.76 2.53 1.59 1.25 1.25 1.25 1.25 1.01 1.00 0.50 0.37 0.17 0.12 0.12 24.39 6.86 6.10 3.64
Corporate Debt           HDFC Ltd. ZCB (MD 15/01/2020) Series N-003           8.18% NABARD NCD (MD 10/02/2020)           8.37% NABARD NCD (MD 12/02/2020)           8.37% NABARD NCD (MD 22/06/2020) 16C           8.68% Grasim Industries Ltd. NCD (MD 02/02/2020)           8.68% Grasim Industries Ltd. NCD (MD 02/02/2020)           8.65% LIC Housing Finance Ltd. NCD (MD 02/02/2020)           8.65% Larsen & Tubro Ltd. Reset 8.95% (MD 26/05/2020)           26/05/2020)           7.93% Power Grid Corporation NCD (MD 20/05/2020) [D]           9.30% Power Grid Corpn Of India Ltd. NCD (MD 28/06/2020)           8.78% NTPC Ltd NCD (MD 09/03/2020)           8.75% Reliance Industries Ltd NCD (MD 07/05/2020)           8.75% Reliance Industries Ltd NCD (MD 07/05/2020)           8.50% Indiabulls Housing Finance Ltd NCD Sr I-010 (MD 27/03/02)           9.25% Power Grid Corporation NCD (MD 10/04/2020)           <	42.50           7.47           5.50           4.33           4.12           3.86           3.78           3.76           2.53           1.59           1.25           1.25           1.01           1.00           0.50           0.37           0.17           0.12           24.39           6.86           6.10           3.64           2.49
Corporate Debt           HDFC Ltd. ZCB (MD 15/01/2020) Series N-003           8.18% NABARD NCD (MD 10/02/2020)           8.37% NABARD NCD (MD 22/06/2020) 16C           8.68% Grasim Industries Ltd. NCD (MD 02/02/2020)           8.68% LIC Housing Finance Ltd. NCD (MD 02/02/2020)           8.68% LIC Housing Finance Ltd. NCD (MD 02/02/2020)           8.65% Larsen & Tubro Ltd. Reset 8.95% (MD 26/05/2020)           7.93% Power Grid Corporation NCD (MD 20/05/2020) [D]           9.30% Power Grid Corporation NCD (MD 20/05/2020) [D]           9.30% Power Grid Corporation NCD (MD 15/12/2020)           8.75% NETC Ltd NCD (MD 03/02/2020)           8.55% IRFC NCD (MD 03/02/2020)           8.55% IRFC NCD (MD 03/02/2020)           8.55% IRFC NCD (MD 03/02/2020)           8.55% Reliance Industries Ltd NCD (MD 10/04/2020)           9.25% Power Grid Corporation NCD NCM 10/02/201)           8.49% NTPC Ltd Bo	42.50           7.47           5.50           4.33           4.12           3.86           3.78           3.76           2.53           1.59           1.25           1.25           1.01           1.00           0.50           0.37           0.17           0.12           24.39           6.86           6.10           3.64
Corporate Debt           HDFC Ltd. ZCB (MD 15/01/2020) Series N-003           8.18% NABARD NCD (MD 10/02/2020)           8.37% NABARD NCD (MD 10/02/2020)           8.37% NABARD NCD (MD 22/06/2020) 16C           8.68% Grasim Industries Ltd. NCD (MD 02/02/2020)           8.68% Grasim Industries Ltd. NCD (MD 02/02/2020)           8.68% LIC Housing Finance Ltd. NCD (MD 02/02/2020)           8.65% Larsen & Tubro Ltd. Reset 8.95% (MD 26/05/2020)           26/05/2020)           7.93% Power Grid Corporation NCD (MD 20/05/2020) [D]           9.30% Power Grid Corpn tol India Ltd. NCD (MD 20/05/2020)           8.78% NTPC Ltd NCD (MD 09/03/2020)           8.75% Reliance Industries Ltd NCD (MD 07/05/2020)           8.75% Reliance Industries Ltd NCD (MD 07/05/2020)           8.55% IRFC NCD (MD 03/02/2020)           8.55% Reliance Industries Ltd NCD (MD 10/04/2020)           9.25% Power Grid Corporation	42.50 7.47 5.50 4.33 4.12 3.86 3.78 3.76 2.53 1.59 1.25 1.25 1.25 1.01 1.00 0.50 0.37 0.17 0.12 0.12 0.12 0.12 0.12 24.39 6.86 6.10 3.64 2.49 2.23
Corporate Debt           HDFC Ltd. ZCB (MD 15/01/2020) Series N-003           8.18% NABARD NCD (MD 10/02/2020)           8.37% NABARD NCD (MD 12/06/2020) 16C           8.68% Grasim Industries Ltd. NCD (MD 02/02/2020)           8.68% Grasim Industries Ltd. NCD (MD 02/02/2020)           8.65% LIC Housing Finance Ltd. NCD (MD 02/02/2020)           8.65% Larsen & Tubro Ltd. Reset 8.95% (MD 26/05/2020)           9.30% Power Grid Corporation NCD (MD 20/05/2020) [D]           9.30% Power Grid Corporation NCD (MD 12/05/2020) [D]           9.30% Power Grid Corpor Ltd ZCB (MD 15/12/2020)           8.75% Reliance Industries Ltd NCD (MD 07/05/2020)           8.55% IRFC NCD (MD 03/02/2020)           8.55% Reliance Industries Ltd NCD (MD 07/05/2020)           8.50% Indiabulls Housing Finance Ltd NCD Sr I-010 (MD 27/03/0           9.55% Power Grid Corporation NCD (MD 10/04/2020)           9.25% Power Grid Corporation NCD (MD 10/04/2020)           9.25% Power Grid Corporation NCD (MD 10/04/2020)           9.25% Power Grid Corporation NCD (MD 12/1/2019)           8.49% NTPC Ltd Bonus NCD Part Redemption Md (25/03/2025) (Fv                    MII, Deposits, CBLO & Others           TREP - 01 Nov 2019           Kotak Mahindra Bank Cd (MD 07/02/2020)           Federal Bank Ltd Cd (MD 06/03/2020) <td>42.50 7.47 5.50 4.33 4.12 3.86 3.78 3.76 2.53 1.59 1.25 1.25 1.25 1.25 1.25 1.25 1.25 1.25</td>	42.50 7.47 5.50 4.33 4.12 3.86 3.78 3.76 2.53 1.59 1.25 1.25 1.25 1.25 1.25 1.25 1.25 1.25
Corporate Debt         HDFC Ltd. ZCB (MD 15/01/2020) Series N-003         8.18% NABARD NCD (MD 10/02/2020)         8.37% NABARD NCD (MD 12/06/2020) 16C         8.68% Grasim Industries Ltd. NCD (MD 02/02/2020)         8.68% Grasim Industries Ltd. NCD (MD 02/02/2020)         8.65% LCH Housing Finance Ltd. NCD (MD 02/02/2020)         8.65% Larsen & Tubro Ltd. Reset 8.95% (MD 26/05/2020)         9.30% Power Grid Corporation NCD (MD 20/05/2020) [D]         9.30% Power Grid Corporation NCD (MD 12/05/2020) [D]         9.30% Power Grid Corpor Ltd ZCB (MD 15/12/2020)         8.78% NTPC Ltd NCD (MD 03/02/2020)         8.55% IRFC NCD (MD 03/02/2020)         8.55% Reliance Industries Ltd NCD (MD 07/05/2020)         8.50% Indiabulls Housing Finance Ltd NCD Sr I-010 (MD 27/03/)         8.95% Bajaj Finance Limited NCD (MD 10/04/2020)         9.25% Power Grid Corporation NCD (MD 26/12/2019)         8.49% NTPC Ltd Bonus NCD Part Redemption Md (25/03/2025) (Fv         Equity         6% Zee Entertainment Enterprises Ltd Cum Red Non Con Pref Share         TREP - 01 Nov 2019         Kotak Mahindra Bank Cd (MD 07/02/2020)         Federal Bank Ltd Cd (MD 06/03/2020)         9.00% Corp Bank FD QTR Comp (MD 12/02/2020)         (Fv. Scr)         Export Import Bank Of India Cd (MD 18/11/2019)         Cash & Cash Equivale	42.50           7.47           5.50           4.33           4.12           3.86           3.78           3.76           2.53           1.59           1.25           1.25           1.01           1.00           0.50           0.37           0.12           24.39           6.86           6.10           3.64           2.43           2.23           3.07           22.45
Corporate Debt           HDFC Ltd. ZCB (MD 15/01/2020) Series N-003           8.18% NABARD NCD (MD 10/02/2020)           8.37% NABARD NCD (MD 12/06/2020) 16C           8.68% Grasim Industries Ltd. NCD (MD 02/02/2020)           8.68% Grasim Industries Ltd. NCD (MD 02/02/2020)           8.65% LIC Housing Finance Ltd. NCD (MD 02/02/2020)           8.65% Larsen & Tubro Ltd. Reset 8.95% (MD 26/05/2020)           9.30% Power Grid Corporation NCD (MD 20/05/2020) [D]           9.30% Power Grid Corporation NCD (MD 12/05/2020) [D]           9.30% Power Grid Corpor Ltd ZCB (MD 15/12/2020)           8.75% Reliance Industries Ltd NCD (MD 07/05/2020)           8.55% IRFC NCD (MD 03/02/2020)           8.55% Reliance Industries Ltd NCD (MD 07/05/2020)           8.50% Indiabulls Housing Finance Ltd NCD Sr I-010 (MD 27/03/0           9.55% Power Grid Corporation NCD (MD 10/04/2020)           9.25% Power Grid Corporation NCD (MD 10/04/2020)           9.25% Power Grid Corporation NCD (MD 10/04/2020)           9.25% Power Grid Corporation NCD (MD 12/1/2019)           8.49% NTPC Ltd Bonus NCD Part Redemption Md (25/03/2025) (Fv                    MII, Deposits, CBLO & Others           TREP - 01 Nov 2019           Kotak Mahindra Bank Cd (MD 07/02/2020)           Federal Bank Ltd Cd (MD 06/03/2020) <td>42.50 7.47 5.50 4.33 4.12 3.86 3.78 3.76 2.53 1.59 1.25 1.25 1.25 1.25 1.25 1.25 1.25 1.25</td>	42.50 7.47 5.50 4.33 4.12 3.86 3.78 3.76 2.53 1.59 1.25 1.25 1.25 1.25 1.25 1.25 1.25 1.25
Corporate Debt           HDFC Ltd. ZCB (MD 15/01/2020) Series N-003           8.18% NABARD NCD (MD 10/02/2020)           8.37% NABARD NCD (MD 12/02/2020) 16C           8.68% Grasim Industries Ltd. NCD (MD 02/02/2020)           8.68% Grasim Industries Ltd. NCD (MD 02/02/2020)           8.65% LIC Housing Finance Ltd. NCD (MD 02/02/2020)           8.65% Larsen & Tubro Ltd. Reset 8.95% (MD 26/05/2020)           7.93% Power Grid Corporation NCD (MD 20/05/2020) [D]           9.30% Power Grid Corpon. Of India Ltd. NCD (MD 28/06/2020)           Rural Electrification Corpn Ltd ZCB (MD 15/12/2020)           8.78% NTPC Ltd NCD (MD 03/02/2020)           8.55% Reliance Industries Ltd NCD (MD 07/05/2020)           8.55% Reliance Industries Ltd NCD (MD 10/04/2020)           9.27/03/           8.95% Bajaj Finance Limited NCD (MD 10/04/2020)           9.25% Power Grid Corporation NCD (MD 26/12/2019)           8.49% NTPC Ltd Bonus NCD Part Redemption Md (25/03/2025) (Fv           Equity           6% Zee Entertainment Enterprises Ltd Cum Red Non Con Pref Share           MMI, Deposits, CBLO & Others           REP - 01 Nov 2019           Kotak Mahindra Bank Cd (MD 07/02/2020)           Federal Bank Ltd Cd MD 06/03/2020)           9.00% Corp Bank FD QTR Comp (MD 12/02/2020)           (Fv. Scr)           Export Import Bank Of India Cd (	42.50           7.47           5.50           4.33           4.12           3.86           3.78           3.76           2.53           1.59           1.25           1.25           1.25           1.01           1.00           0.50           0.37           0.17           0.12           24.39           6.86           6.10           3.64           2.49           2.23           3.07           22.45           12.07

8.42% State Developement -Andhra Pradesh 2020 (MD	0.86
25/08/2020 0% Strips GOI 2033(MD 10/11/2019)	0.69
0% Strips GOI 2033(MD 10/05/2020)	0.68
0% Strips GOI 2033(MD 10/11/2020)	0.66
Corporate Debt	54.22
8.85% Power Grid Corpn. Of India Ltd. NCD (MD	
19/10/2020)	4.53
8.78% Power Finance Corpn. Ltd. NCD (MD 15/11/2020) 8.93% Power Grid Corporation Of India Ltd NCD (MD	4.32
20/10/2020	4.32
8.67% LIC Housing Finance Ltd. NCD (MD 26/08/2020)	4.29
8.40% Larsen & Toubro Ltd NCD (MD 24/09/2020)	4.29
Rural Electrification Corpn Ltd ZCB (MD 15/12/2020)	4.27
6.98% NABARD NCD (MD 30/09/2020) 186 8.35% LIC Housing Finance Ltd. NCD (MD 23/10/2020)	4.24 3.69
7.50% ICICI Home Finance Company Ltd NCD (MD	
26/06/2020)	3.40
8.18% NTPC Ltd NCD (MD 31/12/2020)-Series 58	2.58
8.49% NHPC Ltd NCD (MD 26/11/2020) (Sr S1) 8.80% Rural Electrification Corporation Limited NCD	2.24
(MD 25/1	1.72
8.88% LIC Housing Finance Ltd. NCD (MD 13/10/2020)	1.72
6.95% Reliance Industries Ltd NCD (MD 14/12/2020)	1.70
HDFC Ltd. ZCB (MD 15/01/2020) Series N-003	1.27
7.68% Fullerton India Credit Co. Ltd. NCD (MD 14/08/2020) Sr	0.94
8.50% NHPC Ltd NCD Sr-T Strrp B (MD 14/07/2020)	0.85
7.63% PNB Housing Finance Ltd NCD (MD 15/12/2020)	0.85
7.55% Tube Investments Of India Ltd NCD (MD	0.85
20/02/2020) 8.36% Rural Electrification Corpn. Ltd. NCD (MD	
22/09/2020)	0.60
7.17%Reliance Industries Ltd NCD Ppd Series-D(MD	0.34
08/11/2022) 8.37% NABARD NCD (MD 22/06/2020) 16C	0.27
8.36% Power Finance Corpn. Ltd. NCD (MD 04/09/2020)	0.27
8.80% Larsen & Toubro Ltd NCD (MD 13/04/2020)	0.17
9.20% Power Grid Corpn. Of India Ltd. NCD (MD	0.17
12/03/2020) 8.49% NTPC Ltd Bonus NCD Part Redemption Md	0.17
(25/03/2025) (Fv	0.16
9.90 HDFC Ltd. NCD (MD 10/06/2021)	0.12
9.90 HDFC Ltd. NCD (MD 10/06/2021) 8.50% IRFC NCD (MD 22/06/2020)	0.12
9.90 HDFC Ltd. NCD (MD 10/06/2021)	
9.90 HDFC Ltd. NCD (MD 10/06/2021) 8.50% IRFC NCD (MD 22/06/2020) 8.75% Reliance Industries Ltd NCD (MD 07/05/2020) Equity	0.12 0.03 10.04
9.90 HDFC Ltd. NCD (MD 10/06/2021) 8.50% IRFC NCD (MD 22/06/2020) 8.75% Reliance Industries Ltd NCD (MD 07/05/2020) Equity HDFC Bank Limited	0.12 0.03 10.04 1.19
9.90 HDFC Ltd. NCD (MD 10/06/2021) 8.50% IRFC NCD (MD 22/06/2020) 8.75% Reliance Industries Ltd NCD (MD 07/05/2020) Equity HDFC Bank Limited Reliance Industries Limited	0.12 0.03 <b>10.04</b> 1.19 1.04
9.90 HDFC Ltd. NCD (MD 10/06/2021) 8.50% IRFC NCD (MD 22/06/2020) 8.75% Reliance Industries Ltd NCD (MD 07/05/2020) Equity HDFC Bank Limited Reliance Industries Limited ICICI Bank Limited	0.12 0.03 <b>10.04</b> 1.19 1.04 0.98
9.90 HDFC Ltd. NCD (MD 10/06/2021) 8.50% IRFC NCD (MD 22/06/2020) 8.75% Reliance Industries Ltd NCD (MD 07/05/2020) Equity HDFC Bank Limited Reliance Industries Limited	0.12 0.03 <b>10.04</b> 1.19 1.04
9.90 HDFC Ltd. NCD (MD 10/06/2021) 8.50% IRFC NCD (MD 22/06/2020) 8.75% Reliance Industries Ltd NCD (MD 07/05/2020) Equity HDFC Bank Limited Reliance Industries Limited ICICI Bank Limited Housing Development Finance Corporation ITC Limited Infosys Limited	0.12 0.03 <b>10.04</b> 1.19 1.04 0.98 0.74 0.71 0.61
9.90 HDFC Ltd. NCD (MD 10/06/2021) 8.50% IRFC NCD (MD 22/06/2020) 8.75% Reliance Industries Ltd NCD (MD 07/05/2020) Equity HDFC Bank Limited Reliance Industries Limited ICICI Bank Limited Housing Development Finance Corporation ITC Limited Infosys Limited Tata Consultancy Services Limited	0.12 0.03 <b>10.04</b> 1.19 1.04 0.98 0.74 0.71 0.61 0.57
9.90 HDFC Ltd. NCD (MD 10/06/2021) 8.50% IRFC NCD (MD 22/06/2020) 8.75% Reliance Industries Ltd NCD (MD 07/05/2020) Equity HDFC Bank Limited Reliance Industries Limited ICICI Bank Limited Housing Development Finance Corporation ITC Limited Infosys Limited Tata Consultancy Services Limited Larsen & Toubro Limited	0.12 0.03 <b>10.04</b> 1.19 1.04 0.98 0.74 0.71 0.61 0.57 0.43
9.90 HDFC Ltd. NCD (MD 10/06/2021) 8.50% IRFC NCD (MD 22/06/2020) 8.75% Reliance Industries Ltd NCD (MD 07/05/2020) Equity HDFC Bank Limited Reliance Industries Limited ICICI Bank Limited Housing Development Finance Corporation ITC Limited Infosys Limited Infosys Limited Larsen & Toubro Limited Kotak Mahindra Bank Limited	0.12 0.03 10.04 1.19 1.04 0.98 0.74 0.71 0.61 0.57 0.43 0.40
9.90 HDFC Ltd. NCD (MD 10/06/2021) 8.50% IRFC NCD (MD 22/06/2020) 8.75% Reliance Industries Ltd NCD (MD 07/05/2020) Equity HDFC Bank Limited Reliance Industries Limited ICICI Bank Limited Housing Development Finance Corporation ITC Limited Infosys Limited Tata Consultancy Services Limited Larsen & Toubro Limited	0.12 0.03 <b>10.04</b> 1.19 1.04 0.98 0.74 0.71 0.61 0.57 0.43
9.90 HDFC Ltd. NCD (MD 10/06/2021) 8.50% IRFC NCD (MD 22/06/2020) 8.75% Reliance Industries Ltd NCD (MD 07/05/2020) Equity HDFC Bank Limited Reliance Industries Limited ICICI Bank Limited Housing Development Finance Corporation ITC Limited Infosys Limited Tata Consultancy Services Limited Larsen & Toubro Limited Kotak Mahindra Bank Limited Hindustan Unilever Limited	0.12 0.03 <b>10.04</b> 1.19 1.04 0.98 0.74 0.71 0.61 0.57 0.43 0.40 0.38
9.90 HDFC Ltd. NCD (MD 10/06/2021) 8.50% IRFC NCD (MD 22/06/2020) 8.75% Reliance Industries Ltd NCD (MD 07/05/2020) Equity HDFC Bank Limited Reliance Industries Limited ICICI Bank Limited Housing Development Finance Corporation ITC Limited Infosys Limited Tata Consultancy Services Limited Larsen & Toubro Limited Kotak Mahindra Bank Limited Hindustan Unilever Limited Asian Paints Limited State Bank of India Dr Reddy Laboratories	0.12 0.03 10.04 1.19 1.04 0.98 0.74 0.71 0.61 0.57 0.43 0.43 0.38 0.38 0.38 0.36 0.31
9.90 HDFC Ltd. NCD (MD 10/06/2021) 8.50% IRFC NCD (MD 22/06/2020) 8.75% Reliance Industries Ltd NCD (MD 07/05/2020) Equity HDFC Bank Limited Reliance Industries Limited ICICI Bank Limited Housing Development Finance Corporation ITC Limited Infosys Limited Tata Consultancy Services Limited Larsen & Toubro Limited Kotak Mahindra Bank Limited Hindustan Unilever Limited Asian Paints Limited State Bank of India Dr Reddy Laboratories NTPC Limited	0.12 0.03 10.04 1.19 1.04 0.98 0.74 0.71 0.61 0.57 0.43 0.40 0.38 0.38 0.38 0.36 0.31 0.26
9.90 HDFC Ltd. NCD (MD 10/06/2021) 8.50% IRFC NCD (MD 22/06/2020) 8.75% Reliance Industries Ltd NCD (MD 07/05/2020) Equity HDFC Bank Limited Reliance Industries Limited ICICI Bank Limited Housing Development Finance Corporation ITC Limited Infosys Limited Infosys Limited Tata Consultancy Services Limited Larsen & Toubro Limited Kotak Mahindra Bank Limited Hindustan Unilever Limited State Bank of India Dr Reddy Laboratories NTPC Limited Bajaj Finance Limited	0.12 0.03 10.04 1.19 1.04 0.98 0.74 0.71 0.61 0.57 0.43 0.40 0.38 0.38 0.38 0.38 0.31 0.26 0.25
9.90 HDFC Ltd. NCD (MD 10/06/2021) 8.50% IRFC NCD (MD 22/06/2020) 8.75% Reliance Industries Ltd NCD (MD 07/05/2020) Equity HDFC Bank Limited Reliance Industries Limited ICICI Bank Limited Housing Development Finance Corporation ITC Limited Infosys Limited Tata Consultancy Services Limited Larsen & Toubro Limited Kotak Mahindra Bank Limited Hindustan Unilever Limited Asian Paints Limited State Bank of India Dr Reddy Laboratories NTPC Limited	0.12 0.03 10.04 1.19 1.04 0.98 0.74 0.71 0.61 0.57 0.43 0.40 0.38 0.38 0.36 0.36 0.36 0.25 0.24
9.90 HDFC Ltd. NCD (MD 10/06/2021)     8.50% IRFC NCD (MD 22/06/2020)     8.75% Reliance Industries Ltd NCD (MD 07/05/2020)     Equity     HDFC Bank Limited     Reliance Industries Limited     ICICI Bank Limited     Infosys Limited     Infosys Limited     Infosys Limited     Infosys Limited     Larsen & Toubro Limited     Kotak Mahindra Bank Limited     Hindustan Unilever Limited     Asian Paints Limited     State Bank of India     Dr Reddy Laboratories     NTPC Limited     Bajaj Finance Limited     Axis Bank Limited	0.12 0.03 10.04 1.19 1.04 0.98 0.74 0.71 0.61 0.57 0.43 0.40 0.38 0.38 0.38 0.38 0.31 0.26 0.25
9.90 HDFC Ltd. NCD (MD 10/06/2021)     8.50% IRFC NCD (MD 22/06/2020)     8.75% Reliance Industries Ltd NCD (MD 07/05/2020)     Equity HDFC Bank Limited Reliance Industries Limited ICICI Bank Limited Housing Development Finance Corporation ITC Limited Infosys Limited Larsen & Toubro Limited Kotak Mahindra Bank Limited Hindustan Unilever Limited Asian Paints Limited State Bank of India Dr Reddy Laboratories NTPC Limited Bajaj Finance Limited Bharti Airtel Limited	0.12 0.03 10.04 1.19 1.04 0.98 0.74 0.71 0.61 0.57 0.43 0.40 0.38 0.38 0.38 0.36 0.31 0.26 0.25 0.24 0.23
9.90 HDFC Ltd. NCD (MD 10/06/2021)     8.50% IRFC NCD (MD 22/06/2020)     8.75% Reliance Industries Ltd NCD (MD 07/05/2020)     Equity HDFC Bank Limited Reliance Industries Limited ICICI Bank Limited Housing Development Finance Corporation ITC Limited Infosys Limited Tata Consultancy Services Limited Larsen & Toubro Limited Kotak Mahindra Bank Limited Hindustan Unilever Limited Asian Paints Limited State Bank of India Dr Reddy Laboratories NTPC Limited Bajaj Finance Limited Maruti Suzuki India Limited GAIL (India) Limited Bajaj Auto Limited Bajaj Auto Limited	0.12 0.03 10.04 1.19 1.04 0.98 0.74 0.71 0.61 0.57 0.43 0.40 0.38 0.38 0.36 0.31 0.26 0.25 0.24 0.23 0.21 0.15
9.90 HDFC Ltd. NCD (MD 10/06/2021)     8.50% IRFC NCD (MD 22/06/2020)     8.75% Reliance Industries Ltd NCD (MD 07/05/2020)     Equity HDFC Bank Limited Reliance Industries Limited ICICI Bank Limited Housing Development Finance Corporation ITC Limited Infosys Limited Larsen & Toubro Limited Larsen & Toubro Limited Kotak Mahindra Bank Limited Hindustan Unilever Limited State Bank of India Dr Reddy Laboratories NTPC Limited Bajaj Finance Limited Bajai Kinated Maruti Suzuki India Limited GAIL (India) Limited Bajaj Limited Bajai Limited Bajai Limited Bajai Limited Haruti Suzuki India Limited Bajai Limited Bajai Limited Maruti Suzuki India Limited Bajai Limited Bajai Limited Bajai Limited Bajai And Mahindra Limited Mahindra And Mahindra Limited	0.12 0.03 10.04 1.19 1.04 0.98 0.74 0.71 0.61 0.57 0.43 0.40 0.38 0.36 0.38 0.38 0.38 0.31 0.26 0.25 0.24 0.23 0.23 0.21 0.15 0.13
9.90 HDFC Ltd. NCD (MD 10/06/2021)     8.50% IRFC NCD (MD 22/06/2020)     8.75% Reliance Industries Ltd NCD (MD 07/05/2020)     Equity HDFC Bank Limited Reliance Industries Limited ICICI Bank Limited ICICI Bank Limited Infosys Limited Asian Paints Limited State Bank of India Dr Reddy Laboratories NTPC Limited Bajaj Finance Limited Axis Bank Limited Bharti Airtel Limited Manuti Suzuki India Limited GAIL (India) Limited Bajaj Auto Limited Mahindra And Mahindra Limited Oil And Natural Gas Corporation Limited	0.12 0.03 10.04 1.19 1.04 0.98 0.74 0.71 0.61 0.57 0.43 0.40 0.38 0.38 0.38 0.38 0.33 0.31 0.26 0.25 0.24 0.23 0.21 0.23 0.21 0.15 0.13 0.10
9.90 HDFC Ltd. NCD (MD 10/06/2021)     8.50% IRFC NCD (MD 22/06/2020)     8.75% Reliance Industries Ltd NCD (MD 07/05/2020)     Equity HDFC Bank Limited Reliance Industries Limited ICICI Bank Limited Housing Development Finance Corporation ITC Limited Infosys Limited Larsen & Toubro Limited Larsen & Toubro Limited Kotak Mahindra Bank Limited Hindustan Unilever Limited State Bank of India Dr Reddy Laboratories NTPC Limited Bajaj Finance Limited Bajai Kinated Maruti Suzuki India Limited GAIL (India) Limited Bajaj Limited Bajai Limited Bajai Limited Bajai Limited Haruti Suzuki India Limited Bajai Limited Bajai Limited Maruti Suzuki India Limited Bajai Limited Bajai Limited Bajai Limited Bajai And Mahindra Limited Mahindra And Mahindra Limited	0.12 0.03 10.04 1.19 1.04 0.98 0.74 0.71 0.61 0.57 0.43 0.40 0.38 0.36 0.38 0.38 0.38 0.38 0.31 0.26 0.25 0.24 0.23 0.23 0.21 0.15 0.13 0.10 0.08
9.90 HDFC Ltd. NCD (MD 10/06/2021)     8.50% IRFC NCD (MD 22/06/2020)     8.75% Reliance Industries Ltd NCD (MD 07/05/2020)     Equity HDFC Bank Limited Reliance Industries Limited ICICI Bank Limited Housing Development Finance Corporation ITC Limited Infosys Limited Larsen & Toubro Limited Kotak Mahindra Bank Limited Asian Paints Limited State Bank of India Dr Reddy Laboratories NTPC Limited Bajaj Finance Limited Bharti Airtel Limited Bharti Airtel Limited Mahindra Bank Limited Infold Mahindra Add Mahindra Limited Oil And Natural Gas Corporation Limited	0.12 0.03 10.04 1.19 1.04 0.98 0.74 0.71 0.61 0.57 0.43 0.40 0.38 0.38 0.38 0.38 0.33 0.31 0.26 0.25 0.24 0.23 0.21 0.23 0.21 0.15 0.13 0.10
9.90 HDFC Ltd. NCD (MD 10/06/2021)     8.50% IRFC NCD (MD 22/06/2020)     8.75% Reliance Industries Ltd NCD (MD 07/05/2020)     Equity HDFC Bank Limited Reliance Industries Limited ICICI Bank Limited Housing Development Finance Corporation ITC Limited Infosys Limited Larsen & Toubro Limited Kotak Mahindra Bank Limited Kotak Mahindra Bank Limited Asian Paints Limited Asian Paints Limited State Bank of India Dr Reddy Laboratories NTPC Limited Bajaj Finance Limited Maruti Suzuki India Limited Maruti Suzuki India Limited Mahindra And Mahindra Limited Ida Natural Gas Corporation Limited Lakshmi Vilas Bank Limited	0.12 0.03 10.04 1.19 1.04 0.98 0.74 0.71 0.61 0.57 0.43 0.40 0.38 0.36 0.38 0.38 0.38 0.38 0.31 0.26 0.25 0.24 0.23 0.23 0.21 0.15 0.13 0.10 0.08
9.90 HDFC Ltd. NCD (MD 10/06/2021)     8.50% IRFC NCD (MD 22/06/2020)     8.75% Reliance Industries Ltd NCD (MD 07/05/2020)     Equity HDFC Bank Limited Reliance Industries Limited ICICI Bank Limited Housing Development Finance Corporation ITC Limited Infosys Limited Larsen & Toubro Limited Kotak Mahindra Bank Limited Kotak Mahindra Bank Limited Asian Paints Limited State Bank of India Dr Reddy Laboratories NTPC Limited Bajaj Finance Limited Bharti Airtel Limited Maruti Suzuki India Limited Mahindra Bank Limited Of AlL (India) Limited Mahindra Bank Limited Oil And Natural Gas Corporation Limited Lakshmi Vilas Bank Limited	0.12 0.03 <b>10.04</b> 1.19 1.04 0.98 0.74 0.71 0.61 0.57 0.43 0.40 0.38 0.36 0.31 0.26 0.25 0.24 0.23 0.23 0.23 0.23 0.21 0.15 0.10 0.08 0.05
9.90 HDFC Ltd. NCD (MD 10/06/2021) 8.50% IRFC NCD (MD 22/06/2020) 8.75% Reliance Industries Ltd NCD (MD 07/05/2020) Equity HDFC Bank Limited Reliance Industries Limited ICICI Bank Limited Housing Development Finance Corporation ITC Limited Infosys Limited Tata Consultancy Services Limited Larsen & Toubro Limited Kotak Mahindra Bank Limited Hindustan Unilever Limited Asian Paints Limited State Bank of India Dr Reddy Laboratories NTPC Limited Bajaj Finance Limited Axis Bank Limited Bharti Airtel Limited Bharti Airtel Limited GAIL (India) Limited GAIL (India) Limited Oil And Natural Gas Corporation Limited Lakshmi Vilas Bank Limited 6% Zee Entertainment Enterprises Ltd Cum Red Non Con Pref Share MMI, Deposits, CBLO & Others	0.12 0.03 10.04 1.19 1.04 0.98 0.74 0.71 0.61 0.57 0.43 0.40 0.38 0.36 0.31 0.26 0.25 0.25 0.23 0.23 0.23 0.23 0.23 0.23 0.23 0.21 0.15 0.10 0.08 0.05 13.30
9.90 HDFC Ltd. NCD (MD 10/06/2021) 8.50% IRFC NCD (MD 22/06/2020) 8.75% Reliance Industries Ltd NCD (MD 07/05/2020) Equity HDFC Bank Limited Reliance Industries Limited ICICI Bank Limited Housing Development Finance Corporation ITC Limited Infosys Limited Tata Consultancy Services Limited Larsen & Toubro Limited Kotak Mahindra Bank Limited Hindustan Unilever Limited Asian Paints Limited State Bank of India Dr Reddy Laboratories NTPC Limited Bajaj Finance Limited Axis Bank Limited Bharti Airtel Limited Maruti Suzuki India Limited GAIL (India) Limited Bajaj Auto Limited GAIL Scorporation Limited Cil And Natural Gas Corporation Limited Cil And Natural Gas Corporation Limited G% Zee Entertainment Enterprises Ltd Cum Red Non Con Pref Share MMI, Deposits, CBLO & Others TREP - 01 Nov 2019	0.12 0.03 10.04 1.19 1.04 0.98 0.74 0.71 0.61 0.57 0.43 0.40 0.38 0.38 0.36 0.31 0.26 0.25 0.24 0.23 0.21 0.15 0.13 0.10 0.08 0.05 <b>13.30</b>
9.90 HDFC Ltd. NCD (MD 10/06/2021) 8.50% IRFC NCD (MD 22/06/2020) 8.75% Reliance Industries Ltd NCD (MD 07/05/2020) Equity HDFC Bank Limited Reliance Industries Limited ICICI Bank Limited Housing Development Finance Corporation ITC Limited Infosys Limited Tata Consultancy Services Limited Larsen & Toubro Limited Kotak Mahindra Bank Limited Hindustan Unilever Limited Asian Paints Limited State Bank of India Dr Reddy Laboratories NTPC Limited Bajaj Finance Limited Maruti Suzuki India Limited Maruti Suzuki India Limited GAIL (India) Limited Mahindra And Mahindra Limited Oil And Natural Gas Corporation Limited Lakshmi Vilas Bank Limited 6% Zee Entertainment Enterprises Ltd Cum Red Non Con Pref Share MMI, Deposits, CBLO & Others TREP - 01 Nov 2019 Cash & Cash Equivalent	0.12 0.03 10.04 1.19 1.04 0.98 0.74 0.71 0.61 0.57 0.43 0.40 0.38 0.38 0.36 0.31 0.26 0.25 0.24 0.23 0.21 0.15 0.13 0.10 0.08 0.05 <b>13.30</b>
9.90 HDFC Ltd. NCD (MD 10/06/2021) 8.50% IRFC NCD (MD 22/06/2020) 8.75% Reliance Industries Ltd NCD (MD 07/05/2020) Equity HDFC Bank Limited Reliance Industries Limited ICICI Bank Limited Infosys Development Finance Corporation ITC Limited Infosys Limited Tata Consultancy Services Limited Larsen & Toubro Limited Kotak Mahindra Bank Limited Hindustan Unilever Limited Asian Paints Limited State Bank of India Dr Reddy Laboratories NTPC Limited Bajaj Finance Limited Axis Bank Limited Bajati Airtel Limited Maruti Suzuki India Limited GAIL (India) Limited Bajaj Auto Limited Mahindra And Mahindra Limited 0il And Natural Gas Corporation Limited Lakshmi Vilas Bank Limited 6% Zee Entertainment Enterprises Ltd Cum Red Non Con Pref Share MMI, Deposits, CBLO & Others TREP - 01 Nov 2019 Cash & Cash Equivalent Titanium 1 Fund Government Securities 6.35%G0I 2020 (MD 2/01/2020 )	0.12 0.03 10.04 1.19 1.04 0.98 0.74 0.71 0.61 0.57 0.43 0.43 0.38 0.36 0.38 0.36 0.31 0.26 0.25 0.24 0.23 0.21 0.13 0.23 0.21 0.13 0.10 0.08 0.05 11.26 2.04 22.85 18.15
9.90 HDFC Ltd. NCD (MD 10/06/2021)     8.50% IRFC NCD (MD 22/06/2020)     8.75% Reliance Industries Ltd NCD (MD 07/05/2020)     Equity HDFC Bank Limited Reliance Industries Limited ICICI Bank Limited ICICI Bank Limited Infosys Limited Infosys Limited Infosys Limited Infosys Limited Infosys Limited Larsen & Toubro Limited Kotak Mahindra Bank Limited Hindustan Unilever Limited Asian Paints Limited Bajaj Finance Limited Bajai Finance Limited Bajai Limited Maruti Suzuki India Limited Mahindra And Mahindra Limited Oil And Natural Gas Corporation Limited Lakshmi Vilas Bank Limited Mahindra And Mahindra Limited Coll Limited Mahindra Corporation Limited Infosys Limited Infosys Limited TEC Limited Mahindra And Mahindra Limited Coll And Natural Gas Corporation Limited Covernment Securities Covernment Securities	0.12 0.03 10.04 1.19 1.04 0.98 0.74 0.71 0.61 0.57 0.43 0.40 0.38 0.36 0.38 0.36 0.31 0.26 0.25 0.24 0.23 0.21 0.15 0.13 0.10 0.08 0.05 13.30 11.26 2.04

Corporate Debt 25.43

9.25% Power Grid Corporation NCD (MD 26/12/2019) 8.50% Nuclear Power Corpn NCD (MD 16/11/2019)	9.08
8.70% Power Finance Corpn Ltd NCD (MD 15/01/2020)	5.00
8.37% NABARD NCD (MD 22/06/2020) 16C	2.29
Equity	0.12
6% Zee Entertainment Enterprises Ltd Cum Red Non Con Pref Share	0.12
MMI, Deposits, CBLO & Others	51.6
TREP - 01 Nov 2019	45.02
Export Import Bank Of India Cd (MD 18/11/2019) Cash & Cash Equivalent	4.51 2.07
	2.07
Titanium 2 Fund	38.3
Government Securities 8.27% GOI 2020 (MD 09/06/2020)	19.24
7.80% GOI (MD 03/05/2020)	19.24
	17.3
Corporate Debt 8.49% NHPC Ltd NCD (MD 26/11/2020) (Sr S1)	9.65
8.37% NABARD NCD (MD 22/06/2020) 16C	7.65
Equity 6% Zee Entertainment Enterprises Ltd Cum Red Non Con	0.15
Pref Share	0.15
MMI, Deposits, CBLO & Others TREP - 01 Nov 2019	44.1
Cash & Cash Equivalent	2.43
Titanium 3 Fund	
Government Securities	27.0
7.80% GOI (MD 03/05/2020)	15.97
8.27% GOI 2020 (MD 09/06/2020)	11.07
Corporate Debt	12.8
8.95% LIC Housing Finance Ltd NCD (MD 15/09/2020)	6.44
8.37% NABARD NCD (MD 22/06/2020) 16C	6.38
Equity	12.9
Reliance Industries Limited	1.50
HDFC Bank Limited	1.42
ICICI Bank Limited	1.36
Housing Development Finance Corporation	1.10 0.79
ITC Limited Tata Consultancy Services Limited	0.79
Infosys Limited	0.72
Hindustan Unilever Limited	0.54
Asian Paints Limited	0.53
State Bank of India	
	0.51
Larsen & Toubro Limited	0.51 0.48
	0.51 0.48 0.44
Larsen & Toubro Limited Kotak Mahindra Bank Limited	0.51 0.48
Larsen & Toubro Limited Kotak Mahindra Bank Limited Bharti Airtel Limited Dr Reddy Laboratories NTPC Limited	0.51 0.48 0.44 0.41
Larsen & Toubro Limited Kotak Mahindra Bank Limited Bharti Airtel Limited Dr Reddy Laboratories NTPC Limited Mahindra And Mahindra Limited	0.51 0.48 0.44 0.41 0.32 0.29 0.27
Larsen & Toubro Limited Kotak Mahindra Bank Limited Bharti Airtel Limited Dr Reddy Laboratories NTPC Limited Mahindra And Mahindra Limited Bajaj Finance Limited	0.51 0.48 0.44 0.41 0.32 0.29 0.27 0.27
Larsen & Toubro Limited Kotak Mahindra Bank Limited Bharti Airtel Limited Dr Reddy Laboratories NTPC Limited Mahindra And Mahindra Limited Bajaj Finance Limited Axis Bank Limited	0.51 0.48 0.44 0.41 0.32 0.29 0.27 0.27 0.27
Larsen & Toubro Limited Kotak Mahindra Bank Limited Bharti Airtel Limited Dr Reddy Laboratories NTPC Limited Mahindra And Mahindra Limited Bajaj Finance Limited	0.51 0.48 0.44 0.41 0.32 0.29 0.27 0.27
Larsen & Toubro Limited Kotak Mahindra Bank Limited Bharti Airtel Limited Dr Reddy Laboratories NTPC Limited Mahindra And Mahindra Limited Bajaj Finance Limited Axis Bank Limited Maruti Suzuki India Limited	0.51 0.48 0.44 0.41 0.32 0.29 0.27 0.27 0.26 0.21
Larsen & Toubro Limited Kotak Mahindra Bank Limited Bharti Airtel Limited Dr Reddy Laboratories NTPC Limited Mahindra And Mahindra Limited Bajaj Finance Limited Axis Bank Limited Maruti Suzuki India Limited GAlL (India) Limited Bajaj Auto Limited Oil And Natural Gas Corporation Limited	0.51 0.48 0.44 0.41 0.32 0.29 0.27 0.27 0.27 0.26 0.21
Larsen & Toubro Limited Kotak Mahindra Bank Limited Bharti Airtel Limited Dr Reddy Laboratories NTPC Limited Mahindra And Mahindra Limited Bajaj Finance Limited Axis Bank Limited Maruti Suzuki India Limited GAIL (India) Limited Bajaj Auto Limited	0.51 0.48 0.44 0.41 0.32 0.29 0.27 0.27 0.26 0.21 0.21 0.21
Larsen & Toubro Limited Kotak Mahindra Bank Limited Bharti Airtel Limited Dr Reddy Laboratories NTPC Limited Mahindra And Mahindra Limited Bajaj Finance Limited GAIL (India) Limited GAIL (India) Limited Bajaj Auto Limited Oil And Natural Gas Corporation Limited 6% Zee Entertainment Enterprises Ltd Cum Red Non Con	0.51 0.48 0.44 0.41 0.32 0.29 0.27 0.27 0.26 0.21 0.21 0.18 0.11
Larsen & Toubro Limited Kotak Mahindra Bank Limited Bharti Airtel Limited Dr Reddy Laboratories NTPC Limited Mahindra And Mahindra Limited Bajaj Finance Limited Axis Bank Limited Maruti Suzuki India Limited GAL (India) Limited Bajaj Auto Limited Oil And Natural Gas Corporation Limited 6% Zee Entertainment Enterprises Ltd Cum Red Non Con Pref Share Lakshmi Vilas Bank Limited MMI, Deposits, CBLO & Others	0.51 0.48 0.44 0.41 0.32 0.29 0.27 0.26 0.21 0.21 0.21 0.18 0.11 0.10 0.09 47.2
Larsen & Toubro Limited Kotak Mahindra Bank Limited Bharti Airtel Limited Dr Reddy Laboratories NTPC Limited Mahindra And Mahindra Limited Bajaj Finance Limited Axis Bank Limited Maruti Suzuki India Limited GAIL (India) Limited Bajaj Auto Limited Bajaj Auto Limited Oil And Natural Gas Corporation Limited G% Zee Entertainment Enterprises Ltd Cum Red Non Con Pref Share Lakshmi Vilas Bank Limited MMI, Deposits, CBLO & Others TREP - 01 Nov 2019	0.51 0.48 0.44 0.41 0.32 0.29 0.27 0.26 0.21 0.21 0.21 0.18 0.11 0.10 0.09 <b>47.2</b> 45.93
Larsen & Toubro Limited Kotak Mahindra Bank Limited Bharti Airtel Limited Dr Reddy Laboratories NTPC Limited Mahindra And Mahindra Limited Bajaj Finance Limited Maruti Suzuki India Limited GALL (India) Limited GALL (India) Limited Bajaj Auto Limited Oil And Natural Gas Corporation Limited G% Zee Entertainment Enterprises Ltd Cum Red Non Con Pref Share Lakshmi Vilas Bank Limited MMI, Deposits, CBLO & Others TREP - 01 Nov 2019 Cash & Cash Equivalent	0.51 0.48 0.44 0.41 0.32 0.29 0.27 0.26 0.21 0.21 0.21 0.18 0.11 0.10 0.09 47.2
Larsen & Toubro Limited Kotak Mahindra Bank Limited Bharti Airtel Limited Dr Reddy Laboratories NTPC Limited Mahindra And Mahindra Limited Bajaj Finance Limited Maruti Suzuki India Limited GAIL (India) Limited Bajaj Auto Limited Oil And Natural Gas Corporation Limited G% Zee Entertainment Enterprises Ltd Cum Red Non Con Pref Share Lakshmi Vilas Bank Limited MMI, Deposits, CBL0 & Others TREP - 01 Nov 2019 Cash & Cash Equivalent Foresight Fund - SP	0.511 0.48 0.44 0.41 0.32 0.27 0.27 0.27 0.27 0.27 0.27 0.27 0.2
Larsen & Toubro Limited Kotak Mahindra Bank Limited Bharti Airtel Limited Dr Reddy Laboratories NTPC Limited Mahindra And Mahindra Limited Bajaj Finance Limited Maruti Suzuki India Limited GAIL (India) Limited GAIL (India) Limited Bajaj Auto Limited Oil And Natural Gas Corporation Limited G% Zee Entertainment Enterprises Ltd Cum Red Non Con Pref Share Lakshmi Vilas Bank Limited MMI, Deposits, CBL0 & Others TREP - 01 Nov 2019 Cash & Cash Equivalent Foresight Fund - SP Government Securities	0.511 0.48 0.44 0.41 0.32 0.27 0.27 0.27 0.27 0.27 0.27 0.27 0.2
Larsen & Toubro Limited Kotak Mahindra Bank Limited Bharti Airtel Limited Dr Reddy Laboratories NTPC Limited Mahindra And Mahindra Limited Bajaj Finance Limited Maruti Suzuki India Limited GAIL (India) Limited GAIL (India) Limited Bajaj Auto Limited Oil And Natural Gas Corporation Limited G% Zee Entertainment Enterprises Ltd Cum Red Non Con Pref Share Lakshmi Vilas Bank Limited MMI, Deposits, CBLO & Others TREP - 01 Nov 2019 Cash & Cash Equivalent Foresight Fund - SP Government Securities 0% Strips 60I 2033(MD 10/05/2021)	0.51 0.48 0.44 0.41 0.32 0.27 0.27 0.27 0.27 0.27 0.27 0.27 0.2
Larsen & Toubro Limited Kotak Mahindra Bank Limited Bharti Airtel Limited Dr Reddy Laboratories NTPC Limited Mahindra And Mahindra Limited Bajaj Finance Limited Maruti Suzuki India Limited GAIL (India) Limited GAIL (India) Limited Bajaj Auto Limited Oil And Natural Gas Corporation Limited G% Zee Entertainment Enterprises Ltd Cum Red Non Con Pref Share Lakshmi Vilas Bank Limited MMI, Deposits, CBL0 & Others TREP - 01 Nov 2019 Cash & Cash Equivalent Foresight Fund - SP Government Securities	0.511 0.48 0.44 0.41 0.32 0.27 0.27 0.27 0.27 0.27 0.27 0.27 0.2
Larsen & Toubro Limited Kotak Mahindra Bank Limited Bharti Airtel Limited Dr Reddy Laboratories NTPC Limited Mahindra And Mahindra Limited Bajaj Finance Limited Axis Bank Limited Maruti Suzuki India Limited GAIL (India) Limited Bajaj Auto Limited Oil And Natural Gas Corporation Limited GAIL (India) Limited Bajaj Auto Limited Oil And Natural Gas Corporation Limited G% Zee Entertainment Enterprises Ltd Cum Red Non Con Pref Share Lakshmi Vilas Bank Limited MMI, Deposits, CBLO & Others TREP - 01 Nov 2019 Cash & Cash Equivalent Foresight Fund - SP Government Securities 0% Strips G01 2033 (MD 10/05/2021) 7.80% G01 (MD 11/04/2021) 8.79% G01 2021 (MD 08/11/2021) 8.66% State Developement -Andhra Pradesh 2021 (MD	0.511 0.48 0.44 0.41 0.322 0.29 0.27 0.27 0.26 0.21 0.21 0.21 0.21 0.21 0.21 0.21 0.21
Larsen & Toubro Limited Kotak Mahindra Bank Limited Bharti Airtel Limited Dr Reddy Laboratories NTPC Limited Mahindra And Mahindra Limited Bajaj Finance Limited Axis Bank Limited Maruti Suzuki India Limited GALL (India) Limited Bajaj Auto Limited Bajaj Auto Limited Oil And Natural Gas Corporation Limited GALL (India) Limited Bajaj Auto Limited Bajaj Auto Limited GALL (India) Limited Bajaj Auto Limited GALL (India) Limited Bajaj Auto Limited GALL (India) Limited Bajaj Auto Limited Composition Limited MML, Deposits, CBLO & Others TREP - 01 Nov 2019 Cash & Cash Equivalent Foresight Fund - SP Government Securities 0% Strips GOI 2033(MD 10/05/2021) 7.80% GOI (MD 11/04/2021) 8.66% State Developement -Andhra Pradesh 2021 (MD 06/07/2021	0.511 0.48 0.44 0.41 0.32 0.27 0.27 0.27 0.27 0.27 0.27 0.27 0.2
Larsen & Toubro Limited Kotak Mahindra Bank Limited Bharti Airtel Limited Dr Reddy Laboratories NTPC Limited Mahindra And Mahindra Limited Bajaj Finance Limited Axis Bank Limited Maruti Suzuki India Limited GAIL (India) Limited Bajaj Auto Limited Oil And Natural Gas Corporation Limited GAIL (India) Limited Bajaj Auto Limited Oil And Natural Gas Corporation Limited G% Zee Entertainment Enterprises Ltd Cum Red Non Con Pref Share Lakshmi Vilas Bank Limited MMI, Deposits, CBLO & Others TREP - 01 Nov 2019 Cash & Cash Equivalent Foresight Fund - SP Government Securities 0% Strips G01 2033 (MD 10/05/2021) 7.80% G01 (MD 11/04/2021) 8.79% G01 2021 (MD 08/11/2021) 8.66% State Developement -Andhra Pradesh 2021 (MD	0.51 0.48 0.44 0.41 0.32 0.29 0.27 0.27 0.27 0.27 0.27 0.27 0.27 0.27

### Figures in percentage (%)

8.44% Rural Electrification Corpn. Ltd. NCD (MD	8.57
04/12/2021)	
7.48% Benett Coleman & Co Ltd NCD (MD 26/04/2021) 8.93% Power Grid Corporation Of India Ltd NCD (MD	8.37
20/10/2021	7.76
8.60% India Infradebt Ltd NCD (MD 08/01/2021) Series I	7.10
9.36% Power Finance Corpn. Ltd. NCD (MD 01/08/2021)	6.05
9.57% IRFC NCD (MD 31/05/2021)	5.19
9.15% Export Import Bank Of India NCD (MD 08/03/2021)	3.41
8.39% NABARD NCD (MD 19/07/2021) Series 19D 7.17% NHAI NCD Md (23/12/2021)	3.35
6.70% IRFC NCD (MD 24/11/2021)	3.32
8.33% NTPC Ltd NCD (MD 24/02/2021)-Series 59	0.34
8.49% NTPC Ltd Bonus NCD Part Redemption Md	0.12
(25/03/2025) (Fv	
Equity	11.82
HDFC Bank Limited	1.32
Reliance Industries Limited	1.17
ICICI Bank Limited	1.01
Housing Development Finance Corporation	0.89
Kotak Mahindra Bank Limited	0.83
Infosys Limited	0.69
ITC Limited	0.68
Tata Consultancy Services Limited Larsen & Toubro Limited	0.64
Bajaj Finance Limited	0.61
Hindustan Unilever Limited	0.40
Asian Paints Limited	0.43
State Bank of India	0.41
Maruti Suzuki India Limited	0.29
GAIL (India) Limited	0.29
Axis Bank Limited	0.27
NTPC Limited	0.27
Bharti Airtel Limited Oil And Natural Gas Corporation Limited	0.27
Dr Reddy Laboratories	0.24
Mahindra And Mahindra Limited	0.15
Bajaj Auto Limited	0.13
Lakshmi Vilas Bank Limited	0.08
6% Zee Entertainment Enterprises Ltd Cum Red Non Con	0.07
Pref Share	0.07
Pref Share MMI, Deposits, CBLO & Others	0.07
Pref Share MMI, Deposits, CBLO & Others TREP - 01 Nov 2019	0.07 6.48 3.82
Pref Share MMI, Deposits, CBLO & Others TREP - 01 Nov 2019 Cash & Cash Equivalent	0.07
Pref Share MMI, Deposits, CBLO & Others TREP - 01 Nov 2019	0.07 6.48 3.82
Pref Share MMI, Deposits, CBLO & Others TREP - 01 Nov 2019 Cash & Cash Equivalent	0.07 6.48 3.82
Pref Share MMI, Deposits, CBLO & Others TREP - 01 Nov 2019 Cash & Cash Equivalent Foresight Fund - FP	0.07 6.48 3.82 2.66
Pref Share MMI, Deposits, CBLO & Others TREP - 01 Nov 2019 Cash & Cash Equivalent Foresight Fund - FP Government Securities 8.79% GOI 2021 (MD 08/11/2021) 7.94% GOI Bond 24-05-2021	0.07 6.48 3.82 2.66 23.70 4.60 3.74
Been           MMI, Deposits, CBL0 & Others           TREP - 01 Nov 2019           Cash & Cash Equivalent           Foresight Fund - FP           Government Securities           8.79% GOI 2021 (MD 08/11/2021)           7.94% GOI Bond 24-05-2021           7.80% GOI (MD 11/04/2021)	0.07 6.48 3.82 2.66 23.70 4.60 3.74 3.48
Been state           MMI, Deposits, CBL0 & Others           TREP - 01 Nov 2019           Cash & Cash Equivalent           Foresight Fund - FP           Government Securities           8.79% GOI 2021 (MD 08/11/2021)           7.94% GOI sond 24-05-2021           7.94% GOI (MD 11/04/2021)           8.12% GOI 2020 (MD 10/12/2020)	0.07 6.48 3.82 2.66 23.70 4.60 3.74
Been State           MMI, Deposits, CBL0 & Others           TREP - 01 Nov 2019           Cash & Cash Equivalent           Foresight Fund - FP           Government Securities           8.79% GOI 2021 (MD 08/11/2021)           7.94% GOI Bond 24-05-2021           7.80% GOI 2020 (MD 11/04/2021)           8.12% GOI 2020 (MD 10/12/2020)           8.66% State Developement -Andhra Pradesh 2021 (MD	0.07 6.48 3.82 2.66 23.70 4.60 3.74 3.48
Been state           MMI, Deposits, CBL0 & Others           TREP - 01 Nov 2019           Cash & Cash Equivalent           Foresight Fund - FP           Government Securities           8.79% GOI 2021 (MD 08/11/2021)           7.94% GOI sond 24-05-2021           7.94% GOI (MD 11/04/2021)           8.12% GOI 2020 (MD 10/12/2020)	0.07 6.48 3.82 2.66 23.70 4.60 3.74 3.48 3.04
Been           MMI, Deposits, CBLO & Others           TREP - 01 Nov 2019           Cash & Cash Equivalent           Foresight Fund - FP           Government Securities           8.79% GOI 2021 (MD 08/11/2021)           7.84% GOI Bond 24-05-2021           7.80% GOI (MD 11/04/2021)           8.12% GOI 2020 (MD 10/12/2020)           8.66% State Developement -Andhra Pradesh 2021 (MD 06/07/2021)	0.07 6.48 3.82 2.66 23.70 4.60 3.74 3.48 3.04 1.35
Been state           MMI, Deposits, CBL0 & Others           TREP - 01 Nov 2019           Cash & Cash Equivalent <b>Foresight Fund - FP Government Securities</b> 8.79% G01 2021 (MD 08/11/2021)           7.84% G01 Bond 24-05-2021           7.80% G01 (MD 11/04/2021)           8.12% G01 2020 (MD 10/12/2020)           8.66% State Developement -Andhra Pradesh 2021 (MD 06/07/2021)           8.20% G01 (MD 15/02/2022)           6.65% Fertiliser G0I Bond 2023 (MD 29/01/2023)           8.15% G01 2022 (MD 11/06/2022)	0.07 6.48 3.82 2.66 23.70 4.60 3.74 3.48 3.04 1.35 0.91
Beef Share           MMI, Deposits, CBL0 & Others           TREP - 01 Nov 2019           Cash & Cash Equivalent           Foresight Fund - FP           Government Securities           8.79% GOI 2021 (MD 08/11/2021)           7.84% GOI Bond 24-05-2021           7.80% GOI 2020 (MD 10/12/2020)           8.12% GOI 2020 (MD 10/12/2020)           8.66% State Developement -Andhra Pradesh 2021 (MD 06/07/2021)           8.20% GOI (MD 15/02/2022)           8.15% GOI 2022 (MD 11/06/2022)           8.56% State Developement -Andhra Pradesh 2021 (MD 29/01/2023)	0.07 6.48 3.82 2.66 23.70 4.60 3.74 3.48 3.04 1.35 0.91 0.70
Pref Share           MMI, Deposits, CBLO & Others           TREP - 01 Nov 2019           Cash & Cash Equivalent           Boresight Fund - FP           Government Securities           8.79% GOI 2021 (MD 08/11/2021)           7.84% GOI Bond 24-05-2021           7.80% GOI (MD 11/04/2021)           8.12% GOI 2020 (MD 10/12/2020)           8.66% State Developement -Andhra Pradesh 2021 (MD 06/07/2021           8.20% GOI (MD 15/02/2022)           6.65% Fertiliser GOI Bond 2023 (MD 29/01/2023)           8.15% G01 2022 (MD 11/06/2022)           8.56% State Developement -Andhra Pradesh 2021 (MD 10/08/2021)	0.07 6.48 3.82 2.66 23.70 4.60 3.74 3.74 3.04 1.35 0.91 0.70 0.57 0.56
Pref Share           MMI, Deposits, CBL0 & Others           TREP - 01 Nov 2019           Cash & Cash Equivalent           Boresight Fund - FP           Government Securities           8.79% 601 2021 (MD 08/11/2021)           7.94% 601 Bond 24-05-2021           7.80% 601 (MD 11/04/2021)           8.12% 601 2020 (MD 10/12/2020)           8.66% State Developement -Andhra Pradesh 2021 (MD 06/07/2021           8.20% 601 (MD 15/02/2022)           6.65% Fertiliser Gol Bond 2023 (MD 29/01/2023)           8.15% Gol 2022 (MD 11/06/2022)           8.56% State Developement -Andhra Pradesh 2021 (MD 10/08/2021)           8.15% Gol 2022 (MD 11/06/2022)           8.56% State Developement -Andhra Pradesh 2021 (MD 10/08/2021)           8.15% Gol 2022 (MD 11/06/2022)           8.56% State Developement -Andhra Pradesh 2021 (MD 10/08/2021)           8.15% Gol 2022 (MD 11/06/2022)	0.07 6.48 3.82 2.66 23.70 4.60 3.74 3.48 3.04 1.35 0.91 0.70 0.57
Pref Share           MMI, Deposits, CBLO & Others           TREP - 01 Nov 2019           Cash & Cash Equivalent           Boresight Fund - FP           Government Securities           8.79% GOI 2021 (MD 08/11/2021)           7.84% GOI Bond 24-05-2021           7.80% GOI (MD 11/04/2021)           8.12% GOI 2020 (MD 10/12/2020)           8.66% State Developement -Andhra Pradesh 2021 (MD 06/07/2021           8.20% GOI (MD 15/02/2022)           6.65% Fertiliser GOI Bond 2023 (MD 29/01/2023)           8.15% G01 2022 (MD 11/06/2022)           8.56% State Developement -Andhra Pradesh 2021 (MD 10/08/2021)	0.07 6.48 3.82 2.66 23.70 4.60 3.74 3.48 3.04 1.35 0.91 0.70 0.57 0.56 0.37
Pref Share           MMI, Deposits, CBLO & Others           TREP - 01 Nov 2019           Cash & Cash Equivalent           Erresight Fund - FP           Government Securities           8.79% G01 2021 (MD 08/11/2021)           7.94% G01 Bond 24-05-2021           7.80% G01 (MD 11/04/2021)           8.12% G01 2020 (MD 10/12/2020)           8.65% State Developement -Andhra Pradesh 2021 (MD 06/07/2021           8.65% G01 (MD 15/02/2022)           6.65% Fertiliser G01 Bond 2023 (MD 29/01/2023)           8.15% G01 2022 (MD 11/06/2022)           8.56% State Developement -Andhra Pradesh 2021 (MD 10/08/2021)           7.80% G01 (MD 03/05/2020)           9.95% Food Corporation 0f India NCD (MD 07/03/2022)	0.07 6.48 3.82 2.66 23.70 4.60 3.74 3.48 3.04 1.35 0.91 0.70 0.57 0.56 0.37 0.29
Pref Share           MMI, Deposits, CBL0 & Others           TREP - 01 Nov 2019           Cash & Cash Equivalent           Foresight Fund - FP           Government Securities           8.79% GOI 2021 (MD 08/11/2021)           7.80% GOI 2021 (MD 08/11/2021)           8.12% GOI Bond 24-05-2021           7.80% GOI 2020 (MD 10/12/2020)           8.12% GOI 2020 (MD 10/12/2020)           8.15% GOI 2022 (MD 11/06/2022)           8.15% GOI 2022 (MD 11/06/2022)           8.15% GOI 2022 (MD 11/06/2022)           8.15% GOI (MD 03/05/2020)           9.95% Food Corporation Of India NCD (MD 07/03/2022)           10.25% GOI (MD 30/05/2021)           0% Strips GOI 2041 (MD 12/12/2019)           0% Strips GOI 2041 (MD 12/106/2020)	0.07 6.48 3.82 2.66 23.70 4.60 3.74 3.74 3.74 3.04 1.35 0.91 0.70 0.57 0.56 0.37 0.29 0.27 0.24 0.23
Pref Share           MMI, Deposits, CBL0 & Others           TREP - 01 Nov 2019           Cash & Cash Equivalent           Eoresight Fund - FP           Government Securities           8.79% G01 2021 (MD 08/11/2021)           7.84% G01 Bond 24-05-2021           7.80% G01 2021 (MD 08/11/2021)           8.12% G01 Dod 24-05-2021           8.12% G01 Q020 (MD 10/12/2020)           8.66% State Developement -Andhra Pradesh 2021 (MD 06/07/2021)           8.20% G01 (MD 15/02/2022)           8.65% State Developement -Andhra Pradesh 2021 (MD 10/08/2021)           8.15% G01 2022 (MD 11/06/2022)           8.56% State Developement -Andhra Pradesh 2021 (MD 10/08/2021)           9.95% Food Corporation of India NCD (MD 07/03/2022)           9.35% Food Corporation of India NCD (MD 07/03/2022)           10.25% G01 (MD 30/05/2021)           0% Strips G01 2041 (MD 12/12/2019)           0% Strips G01 2041 (MD 12/12/2020)	0.07 6.48 3.82 2.66 23.70 4.60 3.74 3.48 3.04 1.35 0.91 0.70 0.57 0.56 0.37 0.29 0.27 0.24 0.23 0.22
Pref Share           MMI, Deposits, CBLO & Others           TREP - 01 Nov 2019           Cash & Cash Equivalent           Eash & Cash Equivalent           Bovernment Securities           8.79% 601 2021 (MD 08/11/2021)           7.94% 601 Bond 24-05-2021           7.80% 601 2020 (MD 10/12/2020)           8.12% 601 2020 (MD 10/12/2020)           8.65% State Developement -Andhra Pradesh 2021 (MD 06/07/2021           8.20% 601 (MD 15/02/2022)           6.65% Fertiliser G0I Bond 2023 (MD 29/01/2023)           8.15% 601 2022 (MD 11/06/2022)           8.56% State Developement -Andhra Pradesh 2021 (MD 10/08/2021)           10/08/2021           7.80% 601 (MD 03/05/2020)           9.95% Food Corporation 0f India NCD (MD 07/03/2022)           10.25% 601 (MD 13/05/2021)           0% Strips 601 2041 (MD 12/12/2019)           0% Strips 601 2041 (MD 12/12/2020)	0.07 6.48 3.82 2.66 23.70 4.60 3.74 3.48 3.04 1.35 0.91 0.70 0.57 0.56 0.37 0.29 0.27 0.24 0.22 0.22 0.22
Pref Share           MMI, Deposits, CBL0 & Others           TREP - 01 Nov 2019           Cash & Cash Equivalent           Eash & Cash Equivalent           Bovernment Securities           8.79% G01 2021 (MD 08/11/2021)           7.94% G01 Bond 24-05-2021           7.80% G01 (MD 11/04/2021)           8.12% G01 2020 (MD 10/12/2020)           8.66% State Developement -Andhra Pradesh 2021 (MD 06/07/2021           8.20% G01 (MD 15/02/2022)           6.65% Fertiliser G0I Bond 2023 (MD 29/01/2023)           8.15% G01 2022 (MD 11/06/2022)           8.56% State Developement -Andhra Pradesh 2021 (MD 10/08/2021)           10/08/2021           7.80% G01 (MD 03/05/2020)           9.95% Food Corporation 0f India NCD (MD 07/03/2022)           10.25% G01 (MD 30/05/2021)           0% Strips G01 2041 (MD 12/12/2019)           0% Strips G01 2041 (MD 12/12/2020)           0% Strips G01 2041 (MD 12/12/2021)           0% Strips G01 2041 (MD 12/12/2021)	0.07 6.48 3.82 2.66 23.70 4.60 3.74 3.48 3.04 1.35 0.91 0.70 0.57 0.56 0.37 0.56 0.37 0.29 0.27 0.24 0.23 0.22 0.22 0.21
Pref Share           MMI, Deposits, CBL0 & Others           TREP - 01 Nov 2019           Cash & Cash Equivalent           Eash & Cash Equivalent           Broresight Fund - FP           Government Securities           8.79% GOI 2021 (MD 08/11/2021)           7.89% GOI 2021 (MD 08/11/2021)           8.76% GOI 2021 (MD 10/12/2020)           8.66% State Developement -Andhra Pradesh 2021 (MD 06/07/2021           8.20% GOI 2022 (MD 11/06/2022)           8.55% Fertiliser GOI Bond 2023 (MD 29/01/2023)           8.15% GOI 2022 (MD 11/06/2022)           8.56% State Developement -Andhra Pradesh 2021 (MD 10/08/2021           7.80% GOI 2022 (MD 11/06/2022)           8.55% State Developement -Andhra Pradesh 2021 (MD 10/08/2021           9.95% Food Corporation Of India NCD (MD 07/03/2022)           10.25% GOI (MD 30/05/2020)           9.95% Food Corporation Of India NCD (MD 07/03/2022)           10.25% GOI 2041 (MD 12/12/2019)           0% Strips GOI 2041 (MD 12/12/2020)           0% Strips GOI 2041 (MD 12/06/2021           0% Strips GOI 2041 Md 12/06/2021	0.07 6.48 3.82 2.66 23.70 4.60 3.74 3.48 3.04 1.35 0.91 0.70 0.57 0.56 0.37 0.29 0.27 0.24 0.23 0.22 0.21 0.20
Pref Share           MMI, Deposits, CBL0 & Others           TREP - 01 Nov 2019           Cash & Cash Equivalent           Eash & Cash Equivalent           Bovernment Securities           8.79% G01 2021 (MD 08/11/2021)           7.94% G01 Bond 24-05-2021           7.80% G01 (MD 11/04/2021)           8.12% G01 2020 (MD 10/12/2020)           8.66% State Developement -Andhra Pradesh 2021 (MD 06/07/2021           8.20% G01 (MD 15/02/2022)           6.65% Fertiliser G0I Bond 2023 (MD 29/01/2023)           8.15% G01 2022 (MD 11/06/2022)           8.56% State Developement -Andhra Pradesh 2021 (MD 10/08/2021)           10/08/2021           7.80% G01 (MD 03/05/2020)           9.95% Food Corporation 0f India NCD (MD 07/03/2022)           10.25% G01 (MD 30/05/2021)           0% Strips G01 2041 (MD 12/12/2019)           0% Strips G01 2041 (MD 12/12/2020)           0% Strips G01 2041 (MD 12/12/2021)           0% Strips G01 2041 (MD 12/12/2021)	0.07 6.48 3.82 2.66 23.70 4.60 3.74 3.48 3.04 1.35 0.91 0.70 0.57 0.56 0.37 0.56 0.37 0.29 0.27 0.24 0.23 0.22 0.22 0.21
Pref Share           MMI, Deposits, CBL0 & Others           TREP - 01 Nov 2019           Cash & Cash Equivalent           Eash & Cash Equivalent           Broresight Fund - FP           Government Securities           8.79% GOI 2021 (MD 08/11/2021)           7.80% GOI 2021 (MD 08/11/2021)           8.12% GOI 2020 (MD 10/12/2020)           8.66% State Developement -Andhra Pradesh 2021 (MD 06/07/2021)           8.20% GOI 2020 (MD 10/12/2020)           8.56% State Developement -Andhra Pradesh 2021 (MD 06/07/2021)           8.15% GOI 2022 (MD 11/06/2022)           8.56% State Developement -Andhra Pradesh 2021 (MD 10/08/2021)           7.80% GOI (MD 03/05/2020)           9.95% Food Corporation Of India NCD (MD 07/03/2022)           10.25% GOI (MD 30/05/2021)           0% Strips GOI 2041 (MD 12/12/2019)           0% Strips GOI 2041 (MD 12/12/2021)           0% Strips GOI 2041 (MD 12/12/2021)<	0.07 6.48 3.82 2.66 23.70 4.60 3.74 4.60 3.74 1.35 0.91 0.70 0.57 0.56 0.37 0.56 0.37 0.29 0.27 0.24 0.23 0.22 0.22 0.21 0.20 0.20
Pref Share           MMI, Deposits, CBL0 & Others           TREP - 01 Nov 2019           Cash & Cash Equivalent           Foresight Fund - FP           Government Securities           8.79% GOI 2021 (MD 08/11/2021)           7.80% GOI 2021 (MD 08/11/2021)           8.812% GOI Bond 24-05-2021           7.80% GOI 2020 (MD 10/12/2020)           8.12% GOI 2020 (MD 10/12/2020)           8.66% State Developement -Andhra Pradesh 2021 (MD 06/07/2021           8.50% GOI 2022 (MD 11/06/2022)           8.15% GOI 2022 (MD 11/06/2022)           8.56% State Developement -Andhra Pradesh 2021 (MD 10/08/2021           7.80% GOI (MD 03/05/2020)           9.95% Food Corporation Of India NCD (MD 07/03/2022)           10.25% GOI (MD 30/05/2021)           0% Strips GOI 2041 (MD 12/12/2019)           0% Strips GOI 2041 (MD 12/12/2020)           0% Strips GOI 2041 (MD 12/12/2021)           0% Strips GOI 2041 Md 12/06/2022           0% Strips GOI 2041 Md 12/06/2022           0% Strips GOI 2041 Md 12/12/2021           0% Strips GOI 2041 Md 12/12/2021           0% Strips GOI	0.07 6.48 3.82 2.66 23.70 4.60 3.74 3.48 3.04 1.35 0.91 0.70 0.57 0.56 0.37 0.57 0.56 0.37 0.27 0.24 0.23 0.22 0.22 0.21 0.20 0.20 0.20
Pref Share           MMI, Deposits, CBL0 & Others           TREP - 01 Nov 2019           Cash & Cash Equivalent           Eash & Cash Equivalent           Broresight Fund - FP           Government Securities           8.79% GOI 2021 (MD 08/11/2021)           7.80% GOI 2021 (MD 08/11/2021)           8.12% GOI 2020 (MD 10/12/2020)           8.66% State Developement -Andhra Pradesh 2021 (MD 06/07/2021           8.20% GOI (MD 15/02/2022)           6.65% Fertiliser GOI Bond 2023 (MD 29/01/2023)           8.15% GOI 2022 (MD 11/06/2022)           8.56% State Developement -Andhra Pradesh 2021 (MD 10/08/2021)           10/08/2021           9.56% Food Corporation Of India NCD (MD 07/03/2022)           10.25% GOI (MD 30/05/2020)           9.95% Food Corporation Of India NCD (MD 07/03/2022)           10.25% GOI 2041 (MD 12/12/2019)           0% Strips GOI 2041 (MD 12/12/2020)           0% Strips GOI 2041 (MD 12/12/2021)           0% Strips GOI 2041 Md 12/12/2021           0% Strips GOI 2041 Md 12/12/2021           0% Strips GOI 2041 Md 12/12/2022           0% Strips GOI 2041 Md 12/12/2022           0% Strips GOI 2041 Md 12/12/2022           0% Strips GOI 2033 (MD 10/11/2021)           0% Strips GOI 2033 (MD 10/15/2022)	0.07 6.48 3.82 2.66 23.70 4.60 3.74 3.48 3.04 1.35 0.91 0.70 0.57 0.56 0.37 0.29 0.27 0.24 0.23 0.22 0.22 0.21 0.20 0.20 0.20 0.19 0.19 0.19
Pref Share           MMI, Deposits, CBL0 & Others           TREP - 01 Nov 2019           Cash & Cash Equivalent           Eash & Cash Equivalent           Broresight Fund - FP           Government Securities           8.79% GOI 2021 (MD 08/11/2021)           7.89% GOI 2021 (MD 08/11/2021)           8.12% GOI 2020 (MD 10/12/2020)           8.66% State Developement -Andhra Pradesh 2021 (MD 06/07/2021           8.20% GOI 2022 (MD 11/06/2022)           8.55% Fertiliser GOI Bond 2023 (MD 29/01/2023)           8.15% GOI 2022 (MD 11/06/2022)           8.56% State Developement -Andhra Pradesh 2021 (MD 10/08/2021)           7.80% GOI 2022 (MD 11/06/2022)           8.55% State Developement -Andhra Pradesh 2021 (MD 10/08/2021)           9.95% Food Corporation Of India NCD (MD 07/03/2022)           10.25% GOI (MD 30/05/2021)           0% Strips GOI 2041 (MD 12/12/2019)           0% Strips GOI 2041 (MD 12/12/2021)           0% Strips GOI 2041 (MD 12/12/2021)           0% Strips GOI 2041 Md 12/12/2022           0% Strips GOI 2033(MD 10/11/2021)           0% Strips GOI 2033(MD 10/05/2022)           0% Strips GOI 2041 Md 12/12/2022           0% Strips GOI 2041 Md 12/12/2022           0% Strips GOI 2041 Md 12/12/2022           0% Strips GOI 2041 (MD 12/06/	0.07 6.48 3.82 2.66 23.70 4.60 3.74 3.48 3.04 1.35 0.91 0.70 0.57 0.56 0.37 0.29 0.27 0.24 0.23 0.22 0.21 0.20 0.20 0.20 0.19 0.19 0.19 0.18
Pref Share           MMI, Deposits, CBL0 & Others           TREP - 01 Nov 2019           Cash & Cash Equivalent           Ecosystem Strain Stra	0.07 6.48 3.82 2.66 23.70 4.60 3.74 3.48 3.04 1.35 0.91 0.70 0.57 0.56 0.37 0.57 0.56 0.37 0.29 0.27 0.24 0.23 0.22 0.22 0.22 0.21 0.20 0.20 0.19 0.19 0.19 0.18 0.18 0.18
Pref Share           MMI, Deposits, CBL0 & Others           TREP - 01 Nov 2019           Cash & Cash Equivalent           Foresight Fund - FP           Government Securities           8.79% GOI 2021 (MD 08/11/2021)           7.80% GOI 2021 (MD 08/11/2021)           8.12% GOI 2020 (MD 10/12/2020)           8.66% State Developement -Andhra Pradesh 2021 (MD 06/07/2021)           8.20% GOI (MD 15/02/2022)           8.56% State Developement -Andhra Pradesh 2021 (MD 10/08/2021)           8.15% GOI 2022 (MD 11/06/2022)           8.56% State Developement -Andhra Pradesh 2021 (MD 10/08/2021)           10.25% GOI (MD 30/05/2020)           9.95% Food Corporation Of India NCD (MD 07/03/2022)           10.25% GOI (MD 30/05/2021)           0% Strips GOI 2041 (MD 12/12/2019)           0% Strips GOI 2041 (MD 12/12/2020)           0% Strips GOI 2041 (MD 12/12/2021)           0% Strips GOI 2033(MD 10/11/2021)           0% Strips GOI 2033(MD 10/11/2022)           0% Strips GOI 2033(MD 10/05/2022)           0% Strips GOI 2033(MD 10/11/2022)           0% Strips GOI 2033(MD 10/11/2022)           0% Strips GOI 2033(MD 10/11/2023) </td <td>0.07 6.48 3.82 2.66 23.70 4.60 3.74 3.48 3.04 1.35 0.91 0.70 0.57 0.56 0.37 0.29 0.27 0.24 0.23 0.22 0.21 0.20 0.20 0.20 0.20 0.19 0.19 0.18 0.18 0.18</td>	0.07 6.48 3.82 2.66 23.70 4.60 3.74 3.48 3.04 1.35 0.91 0.70 0.57 0.56 0.37 0.29 0.27 0.24 0.23 0.22 0.21 0.20 0.20 0.20 0.20 0.19 0.19 0.18 0.18 0.18
Pref Share           MMI, Deposits, CBL0 & Others           TREP - 01 Nov 2019           Cash & Cash Equivalent           Ecosystem Strain Stra	0.07 6.48 3.82 2.66 23.70 4.60 3.74 3.48 3.04 1.35 0.91 0.70 0.57 0.56 0.37 0.57 0.56 0.37 0.29 0.27 0.24 0.23 0.22 0.22 0.22 0.21 0.20 0.20 0.19 0.19 0.19 0.18 0.18 0.18

0% Strips GOI 2033(MD 10/05/2024)

0% Strips GOI 2033(MD 10/11/2024)

0.17

8.20% GOI Oil Spl Bond 2023 (MD - 10/11/2023)	0.13
8.13% GOI (MD 21/09/2022)	0.08
8.27% GOI 2020 (MD 09/06/2020)	0.06
8.19% GOI 2020 (MD 16/01/2020)	0.03
8.83% GOI 2023 (MD 25/11/2023)	0.02
Corporate Debt	51.17
9.57% IRFC NCD (MD 31/05/2021)	4.83
8.33% NTPC Ltd NCD (MD 24/02/2021)-Series 59	2.74
7.48% Benett Coleman & Co Ltd NCD (MD 26/04/2021)	2.45
8.44% Rural Electrification Corpn. Ltd. NCD (MD 04/12/2021)	2.23
8.55% Power Finance Corpn. Ltd. NCD (09/12/2021)	
Series 124	2.18
8.54% NHPC Ltd NCD (MD 26/11/2021) (Sr S2)	1.95
9.75% Larsen & Toubro Ltd NCD (MD 11/04/2022) Stepup	1.44
LIC Housing Finance Ltd. ZCB Opt-1 (MD 25/03/2021)	1.38
9.61% Power Finance Corporation Ltd (MD 29/06/2021) 8.39% NABARD NCD (MD 19/07/2021) Series 19D	1.32 1.27
Rural Electrification Corpn Ltd ZCB (MD 15/12/2020)	1.25
8.49% NHPC Ltd NCD (MD 26/11/2021) (Sr S1)	1.11
8.75% HDFC Ltd. NCD (04/03/2021)(Series P-002) (Put	
Opt 14/0	1.10
8.38608%Indiabulls Housing Finance Ltd	1.08
NCD(15/03/2020)Si-017	
7.17% NHAI NCD Md (23/12/2021)	0.98
9.90% HDFC Ltd. (MD 11/11/2021) 9.60% LIC Housing Finance Ltd NCD (MD 07/03/2021)	0.86
8.10% NTPC Ltd NCD (MD 27/05/2021) Sr 61 STRPP A	0.82
7.46% PNB Housing Finance Ltd NCD (MD 30/04/2020)	0.81
9.36% Power Finance Corpn. Ltd. NCD (MD 01/08/2021)	0.78
9.15% Export Import Bank Of India NCD (MD 05/09/2022)	0.61
8.93% Power Grid Corporation Of India Ltd NCD (MD	0.59
20/10/2021	
9.30% L&T Infra Debt Fund NCD Opt:2 (MD 26/06/2024)	0.59
7.89% Can Fin Homes Ltd. NCD Md (18/05/2022) Series 6 9.15% Axis Bank NCD (MD 31/12/2022)	0.58
9.30% LIC Housing Finance Ltd NCD (MD 14/09/2022)	0.57
9.25% Power Grid Corporation NCD (MD 26/12/2021)	0.57
9.15% Export Import Bank Of India NCD (MD 25/02/2021)	0.55
8.7110% HDB Financial Services Limited NCD (MD	0.55
18/02/2021)	
8.40% Larsen & Toubro Ltd NCD (MD 24/09/2020)	0.52
8.68% Grasim Industries Ltd. NCD (MD 02/02/2020) 8.64% IRFC NCD (MD 17/05/2021) (Series 52 B)	0.49
9.95% State Bank of India NCD (MD 16/03/2026) Call	
16/03/202	0.45
9.02% Rural Electrification Corpn. Ltd. NCD (MD	0.45
19/11/2022)	0.45
9.35% Power Grid Corporation NCD (MD 29/08/2020)	0.41
8.49% NHPC Ltd NCD (MD 26/11/2020) (Sr S1)	0.36
9.35% Rural Electrification Corpn. Ltd. NCD (MD	0.32
15/06/2022) 8.95% LIC Housing Finance Ltd NCD (MD 15/09/2020)	0.31
9.18% Nuclear Power Corporation Of India Limited (A)	
(MD 23/	0.29
9.25% Power Grid Corporation NCD (MD 26/12/2022)	0.29
9.10 L&T Shipbuilding Limited Sr I Call 25/10/22 (MD	0.29
25/10/2	
9.04% Export Import Bank Of India NCD (MD 21/09/2022)	0.29
8.85% Power Grid Corpn. Of India Ltd. NCD (MD 19/10/2022)	0.28
8.50% NHPC Ltd NCD Sr-T Strrp D (MD 14/07/2022)	0.28
9.64% Power Grid Corporation NCD (MD 31/05/2021)	0.28
9.30% Power Grid Corpn. Of India Ltd. NCD (MD	
28/06/2021)	0.28
8.85% Power Grid Corpn. Of India Ltd. NCD (MD	0.28
19/10/2021) 0.15% Expert Import Papk Of India NCD (MD 20/02/2021)	
9.15% Export Import Bank Of India NCD (MD 30/03/2021) 9.15% Export Import Bank Of India NCD (MD 18/03/2021)	0.28
9.15% Export Import Bank Of India NCD (MD 18/03/2021) 7.93% Power Grid Corporation NCD (MD 20/05/2022) [F]	0.28
8.85% Bajaj Finance Limited NCD (MD 23/03/2021)	
	0.28
(Series 159-	
(Series 159- 8.40% Power Grid Corporation NCD (MD 27/05/2021) [C]	0.28
	0.28
8.40% Power Grid Corporation NCD (MD 27/05/2021) [C]	

7.58% PNB Housing Finance Ltd NCD (MD 15/03/2021) 6.99% Ultratech Cement Ltd NCD (MD 24/11/2021)	0.27
7.60% HDFC Ltd NCD-Series R 014 (MD 26/06/2020)	0.27
8.85% NHPC Ltd NCD (MD 11/02/2020) (Sr R2)	0.27
7.50% ICICI Home Finance Company Ltd NCD (MD 26/06/2020)	0.27
9.35% Power Grid Corporation NCD (MD 29/08/2021) 9.27% IRFC NCD (MD 10/05/2021)	0.25 0.25
9.18% Power Finance Corporation Ltd NCD (MD 15/04/2021)	0.25
8.37% NABARD NCD (MD 22/06/2020) 16C	0.25
8.36% Power Finance Corpn. Ltd. NCD (MD 04/09/2020)	0.22
9.90 HDFC Ltd. NCD (MD 10/06/2021)	0.19
8.60% ONGC Petro Additions Limited NCD (MD 11/03/2022)	0.17
9.15% Export Import Bank Of India NCD (MD 08/03/2021)	0.17
7.17%Reliance Industries Ltd NCD Ppd Series-D(MD 08/11/2022)	0.16
6.70% IRFC NCD (MD 24/11/2021)	0.16
8.80% REC Ltd. 29/11/2020	0.15
9.50 HDFC Ltd. NCD (MD 04/07/2022)	0.14
8.40% Power Grid Corporation NCD (MD 27/05/2023) [E]	0.14
10.10% Power Grid Corporation Ltd NCD (MD 12/06/2021)	0.13
9.75% Rural Electrification Corpn. Ltd. NCD (MD 11/11/2021)	0.13
8.70% Power Finance Corporation Ltd. NCD (MD 14/05/2020)	0.12
9.45% LIC Housing Finance Ltd NCD (MD 30/01/2022)	0.11
9.70% Power Finance Corpn. Ltd. NCD (MD 09/06/2021)	0.11
7.63% PNB Housing Finance Ltd NCD (MD 15/12/2020) 9.20% Power Grid Corpn. Of India Ltd. NCD (MD	0.11
12/03/2020)	0.11
7.40% GRUH Finance Ltd NCD (MD 30/09/20) F-010	0.11
8.82% Power Finance Corporation Ltd NCD (MD 20/02/2020)	0.11
7.90% Nirma Ltd NCD Sr Iii (MD 28/02/2020)	0.11
9.25% Power Grid Corporation NCD (MD 26/12/2019) 8.70% Power Finance Corpn Ltd NCD (MD 15/01/2020)	0.11
9.29% LIC Housing Finance Ltd NCD (MD 05/07/2024)	0.10
8.35% LIC Housing Finance Ltd. NCD (MD 23/10/2020)	0.08
7.74% IRFC NCD (MD 22/12/2020)	0.08
9.45% State Bank of India NCD (MD 16/03/2026) Call 16/03/202	0.08
9.25% LIC Housing Finance Ltd NCD (MD 12/11/2022)	0.07
10.10% Power Grid Corporation NCD (12/06/2022)	0.06
9.00% Export Import Bank Of India NCD (MD 07/02/2022)	0.06
8.79% HDFC Ltd NCD-Series 204 (MD 21/07/2020) 8.49% NTPC Ltd Bonus NCD Part Redemption Md	0.05
(25/03/2025) (Fv	
8.75% Reliance Industries Ltd NCD (MD 07/05/2020)	0.04
8.49% L&T Infra Debt Fund Ltd NCD (MD 28/01/2025) 8.88% Export Import Bank 0f India NCD (MD 18/10/2022)	0.04
8.60% India Infradebt Ltd NCD (MD 08/01/2021) Series I	0.03
9.48% REC Ltd. NCD (MD 10/08/2021)	0.03
8.60% LIC Housing Finance Ltd. NCD (MD 22/07/2020)	0.03
Equity	20.58
HDFC Bank Limited	2.31
Reliance Industries Limited	2.03
ICICI Bank Limited	1.90
ITC Limited Housing Development Finance Corporation	1.67
Larsen & Toubro Limited	1.48
Infosys Limited	1.20
Kotak Mahindra Bank Limited	1.18
Tata Consultancy Services Limited	1.11
Hindustan Unilever Limited Asian Paints Limited	0.74
Asian Paints Limited State Bank of India	0.74
Bajaj Finance Limited	0.69
Axis Bank Limited	0.66
Maruti Suzuki India Limited	0.51
Bajaj Auto Limited	0.44
GAIL (India) Limited NTPC Limited	0.37
Bharti Airtel Limited	0.33
Oil And Natural Gas Corporation Limited	0.29
Mahindra And Mahindra Limited	0.25

# Figures in percentage (%)

Dr Reddy Laboratories	0.25
Lakshmi Vilas Bank Limited 6% Zee Entertainment Enterprises Ltd Cum Red Non Con	0.12
Pref Share	0.03
MMI, Deposits, CBL0 & Others	4.54
TREP - 01 Nov 2019	2.00
Cash & Cash Equivalent	2.54
Pension Nourish Fund	
Government Securities	43.8
8.33% GOI 2026 (MD 09/07/2026)	18.41
8.28% GOI 2027 (MD 21/09/2027)	7.37
9.95% Food Corporation Of India NCD (MD 07/03/2022)	6.05
7.50% GOI 2034 (10.08.2034)	5.87
8.30% GOI 2040 (MD 02/07/2040)	2.54
7.59% GOI 2026 (MD 11/01/2026)	2.31
8.24% GOI 2033 (MD 10/11/2033)	1.24
Corporate Debt	43.69
8.40% Nuclear Power Corp Of India Ltd (D) (MD 28/11/2028) Se	9.60
8.55% HDFC Ltd NCD (MD 27/03/2029)	8.40
9.05% Reliance Industries Ltd NCD (MD 17/10/2028)	7.41
8.00% Reliance Jio Infocomm Limited NCD (MD	5.89
16/04/2023) 9.37% Power Finance Corporation Ltd NCD (MD	0.00
19/08/2024)	4.96
10.70% IRFC NCD (MD 11/09/2023)	3.84
9.15% Export Import Bank Of India NCD (MD 05/09/2022)	2.41
8.02% BPCL Ltd NCD (MD 11/03/2024)	1.18
8.49% NTPC Ltd Bonus NCD Part Redemption Md (25/03/2025) (Fv	0.01
Equity	9.59
HDFC Bank Limited	1.18
Reliance Industries Limited	1.03
Housing Development Finance Corporation	0.83
ICICI Bank Limited	0.72
ITC Limited	0.57
Infosys Limited Tata Consultancy Services Limited	0.49
Kotak Mahindra Bank Limited	0.49
Larsen & Toubro Limited	0.38
Axis Bank Limited	0.33
Asian Paints Limited	0.31
Bandhan Bank Ltd	0.30
Crompton Greaves Consumer Electricals Limited Marico Limited	0.28
State Bank of India	0.23
Mahindra And Mahindra Limited	0.21
Dr Reddy Laboratories	0.19
ACC Limited	0.18
Bharti Airtel Limited	0.17
Maruti Suzuki India Limited	0.15
GAIL (India) Limited Bajaj Finance Limited	0.14
Tech Mahindra Limited	0.14
Majesco Limited	0.10
NTPC Limited	0.10
Ultratech Cement Limited	0.09
Bajaj Finserv Limited	0.09
CD4 111 11 1	0.07
S.P.Apparels Limited	
Dabur India Limited	0.05
Dabur India Limited Welspun India Limited	0.05 0.05
	0.05
Dabur India Limited Welspun India Limited 6% Zee Entertainment Enterprises Ltd Cum Red Non Con	0.05 0.05
Dabur India Limited Welspun India Limited 6% Zee Entertainment Enterprises Ltd Cum Red Non Con Pref Share MMI, Deposits, CBLO & Others TREP - 01 Nov 2019	0.05 0.05 0.01 2.91 0.57
Dabur India Limited Welspun India Limited 6% Zee Entertainment Enterprises Ltd Cum Red Non Con Pref Share MMI, Deposits, CBLO & Others	0.05 0.05 0.01 2.91
Dabur India Limited Welspun India Limited 6% Zee Entertainment Enterprises Ltd Cum Red Non Con Pref Share MMI, Deposits, CBLO & Others TREP - 01 Nov 2019	0.05 0.05 0.01 2.91 0.57
Dabur India Limited Welspun India Limited 6% Zee Entertainment Enterprises Ltd Cum Red Non Con Pref Share MMI, Deposits, CBLO & Others TREP - 01 Nov 2019 Cash & Cash Equivalent Pension Growth Fund Government Securities	0.05 0.05 0.01 2.91 0.57 2.35 33.11
Dabur India Limited Welspun India Limited 6% Zee Entertainment Enterprises Ltd Cum Red Non Con Pref Share MMI, Deposits, CBLO & Others TREP - 01 Nov 2019 Cash & Cash Equivalent Pension Growth Fund Government Securities 7.50% GOI 2034 (10.08.2034)	0.05 0.05 0.01 2.91 0.57 2.35 33.11 12.20
Dabur India Limited Welspun India Limited 6% Zee Entertainment Enterprises Ltd Cum Red Non Con Pref Share MMI, Deposits, CBLO & Others TREP - 01 Nov 2019 Cash & Cash Equivalent Pension Growth Fund Government Securities 7.50% GOI 2034 (10.08.2034) 7.59% GOI 2029 (MD 20/03/2029)	0.05 0.05 0.01 2.91 0.57 2.35 33.15 12.20 9.82
Dabur India Limited Welspun India Limited 6% Zee Entertainment Enterprises Ltd Cum Red Non Con Pref Share MMI, Deposits, CBLO & Others TREP - 01 Nov 2019 Cash & Cash Equivalent Pension Growth Fund Government Securities 7.50% 601 2034 (10.08.2034) 7.59% 601 2029 (MD 20/03/2029) 8.24% 601 2033 (MD 10/11/2033)	0.05 0.05 0.01 2.91 0.57 2.35 33.11 12.20 9.82 6.87
Dabur India Limited Welspun India Limited 6% Zee Entertainment Enterprises Ltd Cum Red Non Con Pref Share MMI, Deposits, CBLO & Others TREP - 01 Nov 2019 Cash & Cash Equivalent Pension Growth Fund Government Securities 7.50% GOI 2029 (MD 20/03/2029) 8.24% GOI 2023 (MD 10/11/2033) 8.28% GOI 2027 (MD 21/09/2027)	0.05 0.05 0.01 2.91 0.57 2.35 33.11 12.20 9.82 6.87 1.21
Dabur India Limited Welspun India Limited 6% Zee Entertainment Enterprises Ltd Cum Red Non Con Pref Share MMI, Deposits, CBLO & Others TREP - 01 Nov 2019 Cash & Cash Equivalent Pension Growth Fund Government Securities 7.50% 601 2034 (10.08.2034) 7.59% 601 2029 (MD 20/03/2029) 8.24% 601 2033 (MD 10/11/2033)	0.05 0.05 0.01 2.91 0.57 2.35 33.11 12.20 9.82 6.87

Corporate Debt	32.01
9.37% Power Finance Corporation Ltd NCD (MD	6.86
19/08/2024)	0.00
7.52% NHPC Ltd NCD Sr-V2 Strrp A (MD 06/06/2023)	5.97
HDFC Ltd. ZCB (MD 10/05/2021)Series P-010	5.66
9.24% LIC Housing Finance Ltd NCD (MD 30/09/2024)	4.56
8.30% Rural Electrification Corpn. Ltd. NCD (MD	2.60
10/04/2025)	
7.89% Can Fin Homes Ltd. NCD Md (18/05/2022) Series 6	2.56
8.51% NABARD NCD (MD 19/12/2033) Series LTIF 3C	1.34
8.70% Power Finance Corporation Ltd. NCD (MD	1.31
14/05/2025)	
9.70% L&T Infra Debt Fund Ltd NCD (MD 10/06/2024)	1.15
Option	
Equity	18.98
Reliance Industries Limited	2.17
HDFC Bank Limited	2.13
Housing Development Finance Corporation	1.81
Infosys Limited	1.19
ICICI Bank Limited	1.05
Kotak Mahindra Bank Limited	1.04
Larsen & Toubro Limited	0.99
Asian Paints Limited	0.94
Tata Consultancy Services Limited	0.90
Nestle India Limited	0.81
Axis Bank Limited	0.65
Hindustan Unilever Limited	0.61
ITC Limited	0.58
Marico Limited	0.49
Mahindra And Mahindra Limited	0.44
Bharti Airtel Limited	0.42
State Bank of India	0.41
Maruti Suzuki India Limited	0.38
Tech Mahindra Limited	0.33
Delta Corp Limited	0.31
Divis Laboratories Limited	0.24
NTPC Limited	0.22
Ambuja Cements Limited	0.20
GAIL (India) Limited	0.18
Chambal Fertilisers N Chemicals Limited	0.17
Hindustan Petroleum Corporation Limited Fv10	0.13
Coal India Limited	0.12
Tata Steel Limited	0.06
6% Zee Entertainment Enterprises Ltd Cum Red Non Con	0.02
Pref Share	
MMI, Deposits, CBLO & Others	15.86
TREP - 01 Nov 2019	14.39
Cash & Cash Equivalent	1 4 7

#### Cash & Cash Equivalent

### Pension Enrich Fund

1.47

Government Securities	25.71
8.28% GOI 2027 (MD 21/09/2027)	10.18
8.30% GOI 2042 (MD 31/12/2042)	5.08
7.59% GOI 2026 (MD 11/01/2026)	4.71
9.95% Food Corporation Of India NCD (MD 07/03/2022)	2.41
9.15% GOI 2024 (MD 14/11/2024)	1.67
8.60% GOI 2028 (MD 02/06/2028)	1.67
Corporate Debt	28.01
9.25% Power Grid Corporation Ltd NCD (MD 09/03/2027)	8.17
8.12% Export Import Bank Of India NCD (MD 25/04/2031) Sr-T02	3.74
9.55% Hindalco Industries Ltd. NCD (MD 25/04/2022)	2.37
9.37% Power Finance Corporation Ltd NCD (MD 19/08/2024)	1.64
8.51% NABARD NCD (MD 19/12/2033) Series LTIF 3C	1.61
8.05% NTPC Ltd NCD (MD 05/05/2026)-Series 60	1.53
8.40% Larsen & Toubro Ltd NCD (MD 24/09/2020)	1.52
10.70% IRFC NCD (MD 11/09/2023)	1.27
9.02% Rural Electrification Corpn. Ltd. NCD (MD 19/11/2022)	0.96
8.55% HDFC Ltd NCD (MD 27/03/2029)	0.80
8.49% L&T Infra Debt Fund Ltd NCD (MD 28/01/2025)	0.79
8.25% Indian Railway Fin Corp NCD (MD 28/02/2024)	0.79
8.72% Kotak Mahindra Bank Ltd NCD (MD 14/01/2022)	0.78
8.02% BPCL Ltd NCD (MD 11/03/2024)	0.78
9.15% Export Import Bank Of India NCD (MD 05/09/2022)	0.64
9.70% L&T Infra Debt Fund Ltd NCD (MD 10/06/2024) Option	0.62
9.70% L&T Infra Debt Fund Ltd NCD (MD 10/06/2024) Option	0.62

Equity	35.03
HDFC Bank Limited	3.57
Reliance Industries Limited	3.27
ICICI Bank Limited	2.24
Housing Development Finance Corporation	1.94
Infosys Limited	1.72
ITC Limited	1.58
Larsen & Toubro Limited	1.39
Tata Consultancy Services Limited	1.28
Kotak Mahindra Bank Limited	1.14
Axis Bank Limited	1.07
Hindustan Unilever Limited	1.07
State Bank of India	0.81
Bajaj Finance Limited	0.78
Maruti Suzuki India Limited	0.73
Bharti Airtel Limited	0.72
Divis Laboratories Limited	0.56
Chambal Fertilisers N Chemicals Limited	0.53
Mahindra And Mahindra Limited	0.46
Hindustan Petroleum Corporation Limited Fv10	0.45
Colgate Palmolive India Limited	0.45
Fedral Bank Limited	0.44
Nestle India Limited	0.44
Majesco Limited	0.43
KEC International Limited	0.42
Delta Corp Limited	0.42
United Breweries Limited	0.40
Marico Limited	0.39
HCL Technologies Limited	0.39
Indian Hotels Co. Limited	0.38
City Union Bank	0.37
Ultratech Cement Limited	0.37
ACC Limited	0.37
Dabur India Limited	0.36
Asian Paints Limited	0.35
Dr Reddy Laboratories	0.35
Mphasis Limited	0.35
Jubilant Foodworks Limited	0.32
NTPC Limited	0.32
Hero Motocorp Limited	0.31
ICICI Lombard General Insurance Company Limited	0.30
GAIL (India) Limited	0.28
Bandhan Bank Ltd	0.28
Bajaj Finserv Limited	0.26
Container Corporation Of India Limited	0.25
HG Infra Engineering Ltd	0.25
Tata Global Beverages Limited	0.24
NCC Limited	0.21
6% Zee Entertainment Enterprises Ltd Cum Red Non Con	0.02
Pref Share	0.02
MMI, Deposits, CBLO & Others	11.25
TREP - 01 Nov 2019	9.55
Cash & Cash Equivalent	1.70

For any service related queries, please contact us:

<u>ि</u> 1800 270 7000

care.lifeinsurance@adityabirlacapital.com

adityabirlasunlifeinsurance.com

#### Aditya Birla Sun Life Insurance Company Limited

(Formerly known as Birla Sun Life Insurance Company Limited) Write to us at: Customer Service, Aditya Birla Sun Life Insurance Company Limited, G Corp Tech Park, 6th Floor, Kasar Wadavali, Ghodbunder Road, Thane - 400601. Registered office: Aditya Birla Sun Life Insurance Company Limited, One Indiabulls Centre, Tower 1, 16th Floor, Jupiter Mill Compound, 841, Senapati Bapat Marg, Elphinstone Road, Mumbai - 400 013 Tel. No. +91 22 6723 9100 | CIN: U99999MH2000PLC128110 | Reg. No. 109



adityabirlacapital.com

All Rights Reserved. No part of this publication may be reproduced or transmitted in any form or by any means, electronic or mechanical, including photocopy, recording or any information storage and retrieval system, without permission in writing from Aditya Birla Sun Life Insurance Company Limited.