### Individual fund factsheet

November 2016





#### Index



Market Outlook	Pg 1
Investment Performance	Pg 3
Liquid Plus	Pg 5
Assure Fund	Pg 6
Income Advantage Fund	Pg 7
Income Advantage Guaranteed Fund	Pg 8
Protector Fund	Pg 9
Builder Fund	Pg 10
Balancer Fund	Pg 11
Enhancer Fund	Pg 12
Creator Fund	Pg 13
Magnifier Fund	Pg 14
Maximiser Fund	Pg 15
Maximiser Guaranteed Fund	Pg 16
Super 20 Fund	Pg 17
Multiplier Fund	Pg 18
Pure Equity Fund	Pg 19
Value & Momentum Fund	Pg 20
Asset Allocation Fund	Pg 21
Capped Nifty Index Fund	Pg 22
Platinum Plus I Fund	Pg 23
Platinum Plus II Fund	Pg 24
Platinum Plus III Fund	Pg 25
Platinum Plus IV Fund	Pg 26
Platinum Premier Fund	Pg 27
Platinum Advantage Fund	Pg 28
Foresight Single Pay Fund	Pg 29
Foresight 5 Pay Fund	Pg 30
Titanium I Fund	Pg 31
Titanium II Fund	Pg 32
Titanium III Fund	Pg 33
Pension Nourish Fund	Pg 34
Pension Growth Fund	Pg 35
Pension Enrich Fund	Pg 36
Annexure	Pa 37

#### Market Update



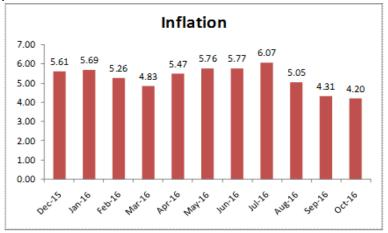
#### **Economy Review**

The two major events which impacted the markets in November were -

- 1.Government demonetization move The Indian Government demonetized Rs 500 and Rs 1000 on 8th November 2016. This means that the old Rs 500 and Rs 1000 note are no longer considered as a legal tender. The above two denominations constituted 86.4% of overall notes in circulation as on end-March 2016. In absolute terms, as much as Rs 14trn of Rs 500 and Rs 1000 notes as of end-March 2016 were in circulation. These two denominations were the most important source of transactions in the economy.
- 2. Victory of Donald Trump in the US presidential elections Global markets had factored in the win of candidate Hillary Clinton in the US presidential elections. Markets reacted negatively after victory of Donald Trump. The prominent focus of Trump's economic policy framework is protecting US jobs and re-establishing US economic supremacy. The broader implication would emerge in the form of restricted access to US market for global trade of goods and services. A chain of adverse reciprocal trade policies could diminish growth impetus attributable to external trade for other countries. This can lead to risks of global slowdown and potential financial market volatility.

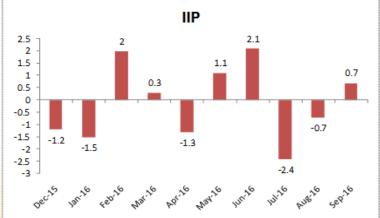
Other key events for the month were -

1. Inflation continues decline – Retail inflation (CPI) for October-16 was recorded at 4.2 per cent compared to 4.32 per cent in September-16.



Source: Tradingeconomics

2. IIP was back in positive zone – IIP for the September-16 was recorded at 0.7 per cent compared to (-)0.7 per cent in August-16 signaling growth.



Source: Tradingeconomics

3. GST Updates – GST Council has decided on 4 tier structure – 5, 12, 18 and 28 per cent. Tax rate of 5 per cent will be applicable to the necessary household items. 12 and 18 per cent will be applicable for most of the goods and services. The 28 per cent slab will be applicable for high end luxury and white goods. Finer details are still awaited in the December meet of the GST Council.

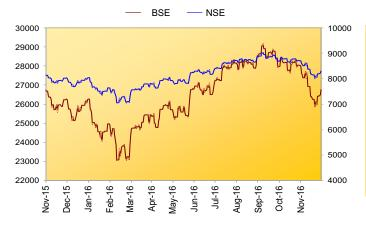
#### **Market Update**



#### **Outlook for Equities**

Indian equity markets lost 4.6 per cent in November 2016. FIIs continued to be seller in November. They sold \$2.6bn in November. Cumulatively, they are net buyers of \$4.1bn for the year. Domestic institutions remained net buyers for the month. They bought \$2.7bn in November. Cumulatively, they are net buyer of \$4.1bn for the year.

At a 14.6 multiple of FY18 earnings, markets are trading below their 15 year average. Investors in equity funds can expect significant gains in long-term with higher growth in corporate earnings.

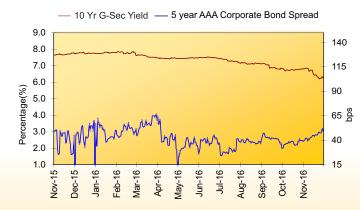


INDEX	30-Nov-16	28-Oct-16	% Change
Nifty	8224.50	8638.00	-4.79%
Sensex	26652.81	27941.51	-4.61%
BSE 100	8479.68	8925.39	-4.99%
Dow Jones	19123.58	18161.19	5.30%
Nikkei	18308.48	17446.41	4.94%
Hang Seng	22789.77	22954.81	-0.72%
Nasdaq	5323.68	5190.10	2.57%

#### **Outlook for Debt**

The 10 year government bond yield moved from 6.79 per cent to 6.25 per cent in the month.

We expect the 10 year G-sec yield to be in the range of 6 per cent to 6.5 per cent in the near term. The corporate bond yields are expected to trail the G-sec market with a spread of 30-50 basis points. Investors in bond funds will gain significantly with bond yields coming down further.



Key Indices	30-Nov-16	28-Oct-16	% Change	
10 year G-Sec	6.25%	6.79%	-8.64%	
5 Year G-Sec	6.20%	6.71%	-8.23%	
91 Day T Bill	1 Day T Bill 5.86%		-8.70%	
364 day T-Bill	6.05%	6.44%	-6.45%	
Call Rates	6.26%	6.07%	3.04%	

#### Performance at a glance as on 30th November 2016



10.71

12.86

12.69

7.79

9.78

12.03

Individual F	unds											F	figures in pe	rcentage (%
Returns	Period	Liqu Plu		ВМ	Ass	ure	В	1 1 1	Income dvantage	:		Income Advantage Guaranteed	Protector	ВМ
	1 month	0.62	2	0.56	1.2	27	1.	50	3.50		2.51	2.86	2.19	1.94
Abaaluta	3 months	1.77	7	1.43	2.5	54	2.8	84	5.32		4.23	4.42	3.85	3.44
Absolute	6 months	3.71	l	3.03	5.1	13	5.4	48	11.09		8.07	9.14	9.40	7.99
	1 Year	7.46	6	6.45	9.2	21	9.3	36	15.80		12.24	13.46	13.97	12.07
	2 Years	7.61		6.76	8.7	70	8.4	48	12.17		10.01	10.96	10.58	9.19
	3 Years	7.99	)	7.19	9.0	)4	8.7	73	12.30		10.48	-	12.40	10.68
CAGR	4 Years	8.03	3	7.39	8.9	92	8.3	36	10.43		8.96	-	10.29	9.10
	5 Years	-		-	9.1	15	8.4	45	10.72		9.04	-	10.56	9.38
	Since Inception	7.89	)	7.49	9.2	22	7.2	28	11.23		8.21	11.56	8.88	7.79
Returns	Period	Builder	ВМ	Ва	lancer	В	М	Enhan	cer [	ВМ	Creato	or BM	Magnifier	- ВМ
	1 month	1.32	1.12	2 0	.50	0.6	69	0.33	0.	28	-1.19	-1.34	-4.54	-4.28
Alaaaliika	3 months	3.30	2.30	ე 2	.05	1.6	66	1.54	1.	10	0.32	-1.15	-3.78	-5.21
Absolute	6 months	10.01	7.2	7 7	.95	6.7	75	7.72	6.	38	8.16	4.90	4.19	1.91
	1 Year	14.37	11.1	3 1	2.95	10.	34	11.84	J 9.	87	11.64	7.91	6.29	3.89
	2 Years	10.74	8.03	3 9	.51	7.′	15	8.07	6.	56	7.02	4.20	2.26	-0.73
	3 Years	13.66	10.6	2 1	3.21	10.	28	11.84	10	.24	13.87	10.03	13.11	9.05

Returns	Period	Maximiser	ВМ	Maximiser Guaranteed	Super 20	ВМ	Multiplier	ВМ	Pure Equity	Value Momentum	ВМ	Asset Allocation	Capped Nifty Index
Absolute	1 month	-5.35	-4.56	-5.43	-5.96	-4.22	-6.14	-5.37	-5.05	-2.11	-4.56	-0.15	-4.66
	3 months	-5.33	-5.59	-5.71	-4.76	-5.89	-2.60	-2.87	-4.89	0.58	-5.59	0.82	-6.15
Absolute	6 months	4.08	1.83	2.52	2.14	-0.42	14.57	10.49	6.55	18.14	1.83	9.33	1.70
	1 Year	5.09	3.71	5.98	2.92	1.05	17.65	10.48	9.07	18.93	3.71	14.53	4.40
	2 Years	0.25	-1.49	0.92	-0.79	-3.87	13.37	7.99	7.24	8.24	-1.49	-	-
	3 Years	13.51	9.28	-	10.91	7.06	30.01	21.27	21.09	24.07	9.27	-	-
CAGR	4 Years	9.87	7.83	-	9.85	6.85	20.59	13.94	17.27	14.61	7.83	-	-
	5 Years	12.41	10.02	-	12.30	8.84	21.61	15.03	-	-	-	-	-
	Since Inception	8.49	6.40	11.30	10.54	7.44	11.38	6.61	17.80	15.20	9.20	13.69	4.27

8.73

9.34

8.26

9.96

10.72

11.47

8.69

9.42

9.50

11.19

12.33

12.38

8.51

9.67

9.37

10.94

11.59

10.40

Fund Name				Benchmark Composition			SFIN	
T did ivallic	Weightage	Index	Weightage	Index	Weightage	Index	OI IIV	
Liquid Plus	-	-	-	-	100%	Crisil Liquid Fund Index	ULIF02807/10/11BSLLIQPLUS109	
Assure	-	-	100%	Crisil Short Term Bond Fund Index	-	-	ULIF01008/07/05BSLIASSURE109	
Income Advantage	-	-	80%	Crisil Composite Bond Fund Index	20%	Crisil Liquid Fund Index	ULIF01507/08/08BSLIINCADV109	
Income Advantage Guaranteed	-	-	-	-	-	-	ULIF03127/08/13BSLIINADGT109	
Protector	10%	BSE 100	80%	Crisil Composite Bond Fund Index	10%	Crisil Liquid Fund Index	ULIF00313/03/01BSLPROTECT109	
Builder	20%	BSE 100	70%	Crisil Composite Bond Fund Index	10%	Crisil Liquid Fund Index	ULIF00113/03/01BSLBUILDER109	
Balancer	25%	BSE 100	65%	Crisil Composite Bond Fund Index	10%	Crisil Liquid Fund Index	ULIF00931/05/05BSLBALANCE109	
Enhancer	30%	BSE 100	60%	Crisil Composite Bond Fund Index	10%	Crisil Liquid Fund Index	ULIF00213/03/01BSLENHANCE109	
Creator	50%	BSE 100	40%	Crisil Composite Bond Fund Index	10%	Crisil Liquid Fund Index	ULIF00704/02/04BSLCREATOR109	
Magnifier	85%	BSE 100	-	-	15%	Crisil Liquid Fund Index	ULIF00826/06/04BSLIIMAGNI109	
Maximiser	90%	BSE 100	-	-	10%	Crisil Liquid Fund Index	ULIF01101/06/07BSLIINMAXI109	
Maximiser Guaranteed	-	-	-	-	-	-	ULIF03027/08/13BSLIMAXGT109	
Super 20	90%	BSE Sensex	-	-	10%	Crisil Liquid Fund Index	ULIF01723/06/09BSLSUPER20109	
Multiplier	90%	Nifty Free Float Midcap 100	-	-	10%	Crisil Liquid Fund Index	ULIF01217/10/07BSLINMULTI109	
Pure Equity	-	-	-	-	-	-	ULIF02707/10/11BSLIPUREEQ109	
Value & Momentum	90%	BSE 100	-	-	10%	Crisil Liquid Fund Index	ULIF02907/10/11BSLIVALUEM109	
Asset Allocation	-	-	-	-	-	-	ULIF03430/10/14BSLIASTALC109	
Capped Nifty Index	-	-	-	-	-	-	ULIF03530/10/14BSLICNFIDX109	

4 Years

5 Years

Since Inception

11.37

11.83

10.63

9.06

9.56

8.63

CAGR

Disclaimer:
This document is issued by BSLI. While all reasonable care has been taken in preparing this document, no responsibility or liability is accepted for errors of fact or for any opinion expressed herein. This document is for information purposes only. It does not constitute any offer, recommendation or solicitation to any person to enter into any transaction or adopt any investment strategy, nor does it constitute any prediction of likely future movements in NAVs. Past performance is not necessarily indicative of future performance. We have reviewed the report, and in so far as it includes current or historical information, it is believed to be reliable though its accuracy or completeness cannot be quaranteed. Neither Birla Sun Life Insurance Company Limited, nor any person connected with it, accepts any liability arising from the use of this document. You are advised to make your own independent judgment with respect to any matter contained herein. The investment risk in investment portfolio is borne by the policyholder. The name of the funds do not in any way indicate their quality, future prospects or returns. The premium paid in unit linked life insurance policies are subject to investment risk associated with expectations. The premium paid in unit linked life insurance policies are subject to investment risk associated with decisions Insurance is the subject matter of solicitation.

\*\*EWMAPE CS SELIPOLIC SUCCESSELIPOLIC SUCCESSELIPO

BEWARE OF SPURIOUS PHONE CALLS AND FICTITIOUS/FRAUDULENT OFFERS: IRDA clarifies to public that IRDA or its officials do not involve inactivities like sale of any kind of insurance or financial products nor invest premiums. IRDA does not announce any bonus. Public receiving such phone calls are requested to lodge a police complaint along with details of phone call, number.

#### Performance at a glance as on 30th November 2016



Guaranteed N	Guaranteed Nav Funds Figures in percentage (%)											
Returns	Period	Platinum Plus	Platinum Plus II	Platinum Plus III	Platinum Plus IV	Platinum Premier						
	1 month	-0.86	-0.78	-0.69	-0.59	-0.82						
Absolute	3 months	-0.53	-0.50	-0.39	-0.30	-0.59						
Absolute	6 months	3.32	3.49	3.94	4.34	4.22						
	1 Year	5.93	6.07	6.58	6.86	5.93						
	2 Years	4.00	3.42	3.03	2.85	2.14						
	3 Years	12.26	12.68	12.66	12.90	12.81						
CAGR	4 Years	9.88	10.09	10.24	10.30	10.37						
	5 Years	11.16	11.16	11.37	11.32	11.48						
	Since Inception	6.75	11.96	9.27	8.03	8.38						

Returns	Period	Platinum Advantage	Foresight - Single Pay	Foresight - 5 Pay	Titanium I	Titanium II	Titanium III
	1 month	-1.14	-1.22	-0.57	-1.30	-1.49	-1.88
Absolute	3 months	-1.01	-1.12	-0.13	-1.26	-1.51	-1.98
Absolute	6 months	4.04	4.60	5.08	3.91	3.80	3.71
	1 Year	5.97	6.83	7.68	6.27	6.30	6.89
	2 Years	1.57	1.18	3.60	3.17	2.86	2.97
	3 Years	13.33	12.19	11.45	13.03	12.68	11.41
CAGR	4 Years	10.98	10.45	9.16	10.62	10.42	9.67
	5 Years	12.87	12.27	10.73	11.81	11.69	10.67
	Since Inception	7.05	8.62	7.32	8.43	8.30	6.76

#### **Pension Funds** Figures in percentage (%)

Returns	Period	Pension - Nourish	BM	Pension Growth	ВМ	Pension - Enrich	ВМ
	1 month	2.16	1.94	1.48	1.12	-0.16	-0.12
Alexadada	3 months	3.76	3.44	3.14	2.30	2.06	0.53
Absolute	6 months	9.07	7.99	9.94	7.27	10.25	6.01
	1 Year	13.61	12.07	14.30	11.13	14.30	9.38
	2 Years	10.55	9.19	10.27	8.03	9.81	5.97
	3 Years	12.49	10.68	13.17	10.62	14.46	10.20
CAGR	4 Years	10.18	9.10	11.07	9.06	11.48	8.65
	5 Years	10.40	9.38	11.41	9.56	12.18	9.49
	Since Inception	8.74	7.77	10.58	8.81	11.93	10.13

Fund Name				SFIN			
T dila ivallie	Weightage	Index	Weightage	Index	Weightage	Index	OI IIV
Platinum Plus I	-	-	-	-	-	-	ULIF01325/02/08BSLIIPLAT1109
Platinum Plus II	-	-	-	-	-	-	ULIF01425/02/08BSLIIPLAT2109
Platinum Plus III	-	-	-	-	-	-	ULIF01628/04/09BSLIIPLAT3109
Platinum Plus IV	-	-	-	-	-	-	ULIF01816/09/09BSLIIPLAT4109
Platinum Premier	-	-	-	-	-	-	ULIF02203/02/10BSLPLATPR1109
Platinum Advantage	-	-	-	-	-	-	ULIF02408/09/10BSLPLATADV109
Foresight - Single Pay	-	-	-	-	-	-	ULIF02610/02/11BSLFSITSP1109
Foresight - 5 Pay	-	-	-	-	-	-	ULIF02510/02/11BSLFSIT5P1109
Titanium I	-	-	-	-	-	-	ULIF01911/12/09BSLITITAN1109
Titanium II	-	-	-	-	-	-	ULIF02011/12/09BSLITITAN2109
Titanium III	-	-	-	-	-	-	ULIF02111/12/09BSLITITAN3109
Pension Nourish	10%	BSE 100	80%	Crisil Composite Bond Fund Index	10%	Crisil Liquid Fund Index	ULIF00604/03/03BSLNOURISH109
Pension Growth	20%	BSE 100	70%	Crisil Composite Bond Fund Index	10%	Crisil Liquid Fund Index	ULIF00504/03/03BSLIGROWTH109
Pension Enrich	35%	BSE 100	55%	Crisil Composite Bond Fund Index	10%	Crisil Liquid Fund Index	ULIF00404/03/03BSLIENRICH109

#### Disclaimer:

This document is issued by BSLI. While all reasonable care has been taken in preparing this document, no responsibility or liability is accepted for errors of fact or for any opinion expressed herein. This document is for information purposes only. It does not constitute any offer, recommendation or solicitation to any person to enter into any transaction or adopt any investment strategy, nor does it constitute any prediction of likely future movements in NAVs. Past performance is not necessarily indicative of future performance. We have reviewed the report, and in so far as it includes current or historical information, it is believed to be reliable though its accuracy or completeness cannot be guaranteed. Neither Birla Sun Life Insurance Company Limited, nor any person connected with it, accepts any liability arising from the use of this document. You are advised to make your own independent judgment with respect to any matter contained herein. The investment risk in investment portfolio is borne by the policyholder. The name of the funds do not in any way indicate their quality, future prospects or returns. The premium paid in unit linked life insurance policies are subject to investment risk associated with capital markets and the unit price of the units may go up or down based on the performance of investment fund and factors influencing the capital market and the policyholder is responsible for his/her decisions Insurance is the subject matter of solicitation.

BEWARE OF SPURIOUS PHONE CALLS AND FICTITIOUS/FRAUDULENT OFFERS: IRDA clarifies to public that IRDA or its officials do not involve inactivities like sale of any kind of insurance or financial products nor invest premiums. IRDA does not announce any bonus. Public receiving such phone calls are requested to lodge a police complaint along with details of phone call, number.

#### Liquid Plus

SFIN No.ULIF02807/10/11BSLLIQPLUS109




About The Fund Date of Inception: 09-Mar-12

**OBJECTIVE:** To provide superior risk-adjusted returns with low volatility at a high level of safety and liquidity through investments in high quality short term fixed income instruments – upto one year maturity.

**STRATEGY:** Fund will invest in high quality short-term fixed income instruments – upto one year maturity. The endeavour will be to optimize returns while providing liquidity and safety with very low risk profile.

**NAV as on 30th November 2016:** ₹ 14.32 **BENCHMARK:** Crisil Liquid Fund Index Asset held as on 30th November 2016: ₹ 82.69 Cr FUND MANAGER: Mr. Ajit Kumar PPB -Liquid Plus - BM Aug-14 Nov-14 Feb-15 May-15 Aug-15 Nov-15 Nov-13 May-14 Holding **SECURITIES CORPORATE DEBT** 5.44% 9% ICICI Home Finance Co. Ltd. 2016 3.02% 9.06% HDB Financial Services Ltd 2016 2.42% MMI, Deposits, CBLO & Others 94.56%



#### **Fund Update:**

The average maturity of the fund has slightly decreased to 0.39 years from 0.41 years on a MOM basis.

Liquid plus fund continues to be predominantly invested in highest rated fixed income instruments.

#### Assure Fund

SFIN No.ULIF01008/07/05BSLIASSURE109



Rating Profile

AA+ 5.45%

3.16

7.58%

1.87%

6.21%

Sovereign

AΑ

11.32%

8.88%

AAA

**About The Fund** Date of Inception: 12-Sep-05

OBJECTIVE: To provide capital conservation at a high level of safety and liquidity through judicious investments in high quality short-term debt. STRATEGY: To generate better return with low level of risk through investment into fixed interest securities having short-term maturity profile.

**NAV as on 30th November 2016:** ₹ 26.90

**BENCHMARK:** Crisil Short Term Bond Fund Index

G-Secs

6.79%

Maturity (in years)

**Yield to Maturity** 

Asset held as on 30th November 2016: ₹ 179.48 Cr

FUND MANAGER: Mr. Ajit Kumar PPB

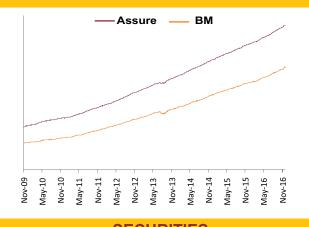
MMI, Deposits,

CBLO & Others

27.65%

**Asset Allocation** 

NCD 65.56%



#### **SECURITIES**

#### **Government Securities**

9.2% Government of India 2030

0			

6.79%

65.56%

27.65%

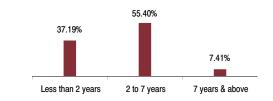
#### **CORPORATE DEBT**

9.81% Power Finance Corpn. Ltd. 2018	5.45%
8.12% ONGC Mangalore Petrochemicals Limited 2019	3.44%
8.37% Rural Electrification Corpn. Ltd. 2020	2.93%
8.4% Power Grid Corpn. of India Ltd. 2020	2.92%
8.4% Larsen And Toubro Ltd. 2020	2.92%
8.5% NHPC Ltd. 2019	2.90%
8.13% Power Grid Corpn. of India Ltd. 2020	2.90%
8.95% Power Finance Corpn. Ltd. 2018	2.86%
8.85% Axis Finance Limited 2019	2.85%
9.13% Cholamandalam Investment And Finance Co. Ltd. 2019	2.85%
Other Corporate Debt	33.53%

#### MMI, Deposits, CBLO & Others

6.79%

#### **Maturity Profile**



#### **Fund Update:**

The average maturity of the fund has increased to 3.16 years from 2.00 years on a MOM basis.

Assure fund continues to be predominantly invested in highest rated fixed income instruments.

#### **Income Advantage Fund**

SFIN No.ULIF01507/08/08BSLIINCADV109



About The Fund Date of Inception: 22-Aug-08

**OBJECTIVE:** To provide capital preservation and regular income, at a high level of safety over a medium term horizon by investing in high quality debt instruments.

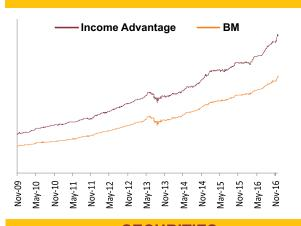
**STRATEGY:** To actively manage the fund by building a portfolio of fixed income instruments with medium term duration. The fund will invest in government securities, high rated corporate bonds, high quality money market instruments and other fixed income securities. The quality of the assets purchased would aim to minimize the credit risk and liquidity risk of the portfolio. The fund will maintain reasonable level of liquidity.

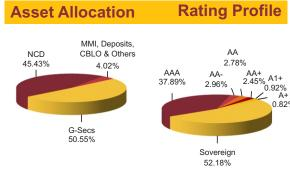
**NAV** as on 30th November 2016: ₹ 24.13

**BENCHMARK:** Crisil Composite Bond Fund Index & Crisil Liquid Fund Index

Asset held as on 30th November 2016: ₹ 647.76 Cr

FUND MANAGER: Mr. Ajit Kumar PPB






	SECURITIES
	GOVERNMENT SECURITIES
7.59%	Government of India 2029
6.97%	Government of India 2026
8.17%	Government of India 2044
8.24%	Government of India 2033
7.88%	Government of India 2030
7.61%	Government of India 2030
8.21%	State Government of Rajasthan 2026
8.13%	Government of India 2045
7.59%	Government of India 2026
8.83%	Government of India 2041


Other Government Securities

11111111	
50.55%	
11.90% 9.75% 5.15% 4.62% 4.33%	•
4.25% 4.17% 2.38% 1.67% 0.96% 1.36%	

**Holding** 



CORPORATE DEBT
8.05% NTPC Ltd. 2026
8.85% Tata Capital Financial Services Limited 2019
8.12% ONGC Mangalore Petrochemicals Limited 2019
8.2% Power Grid Corpn. of India Ltd. 2025
8.72% Kotak Mahindra Bank Ltd. 2022
9.6% Hindalco Industries Ltd. 2022
8.45% Housing Development Finance Corpn. Ltd. 2026
8.75% Housing Development Finance Corpn. Ltd. 2021
9.13% Cholamandalam Investment And Finance Co. Ltd. 2019
9.55% Hindalco Industries Ltd. 2022
Other Corporate Debt
MMI, Deposits, CBLO & Others



#### **Fund Update:**

Exposure to G-secs has increased to 50.55% from 41.22% and MMI has decreased to 4.02% from 11.55% on a MOM basis.

Income Advantage fund continues to be predominantly invested in highest rated fixed income instruments.

#### **Income Advantage Guaranteed Fund**

SFIN No.ULIF03127/08/13BSLIINADGT109



Date of Inception: 01-Jan-14 **About The Fund** 

OBJECTIVE: To provide capital preservation and regular income, at a high level of safety over a medium term horizon by investing in high quality debt instruments.

STRATEGY: To actively manage the fund by building a portfolio of fixed income instruments with medium term duration. The fund will invest in government securities, high rated corporate bonds, high quality money market instruments and other fixed income securities. The quality of the assets purchased would aim to minimize the credit risk and liquidity risk of the portfolio. The fund will maintain reasonable level of liquidity.

3.15%

3.11%

2.89%

2.37%

2.26%

26.40%

6.62%

**NAV as on 30th November 2016:** ₹ 13.76

9.13% Cholamandalam Investment And Finance Co. Ltd. 2019

MMI, Deposits, CBLO & Others

8.5% Repco Home Finance Ltd 2019

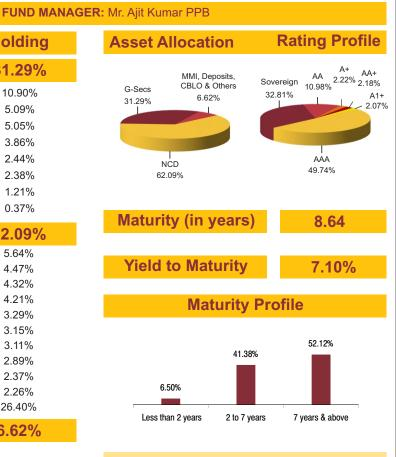
9.25% Power Grid Corpn. of India Ltd. 2027

9.4% Rural Electrification Corpn. Ltd. 2021

8.5% NHPC Ltd. 2030

Other Corporate Debt

Asset held as on 30th November 2016: ₹ 97.32 Cr Holding **SECURITIES GOVERNMENT SECURITIES** 31.29% 7.35% Government of India 2024 10.90% 8.83% Government of India 2041 5.09% 7.59% Government of India 2029 5.05% 8.79% Government of India 2021 3.86% 8.13% Government of India 2045 2.44% 8.6% Government of India 2028 2.38% 8.3% Government of India 2040 1.21% 8.17% Government of India 2044 0.37% **CORPORATE DEBT** 62.09% 8.12% Export Import Bank of India 2031 5.64% 8.14% Nuclear Power Corpn. of India Ltd. 2026 4.47% 8.13% Power Grid Corpn. of India Ltd. 2022 4.32% 9.2% Cholamandalam Investment And Finance Co. Ltd. 2019 4.21% 8.72% Kotak Mahindra Bank Ltd. 2022 3.29%



#### **Fund Update:**

Exposure to G-secs has increased to 31.29% from 30.03% and MMI has increased to 6.62% from 5.84% on a MOM basis.

Income Advantage Guaranteed fund continues to be predominantly invested in highest rated fixed income instruments.



Date of Inception: 22-Mar-01 **About The Fund** 

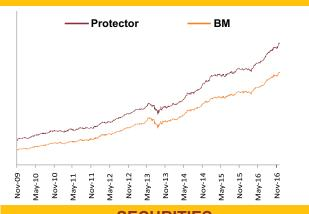
OBJECTIVE: To generate consistent returns through active management of a fixed income portfolio and focus on creating a long-term equity portfolio, which will enhance the yield of the composite portfolio with minimum risk appetite.

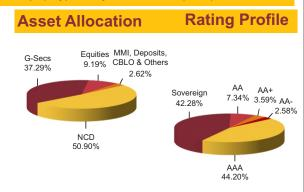
STRATEGY: To invest in fixed income securities with marginal exposure to equity up to 10% at low level of risk. This investment fund is suitable for those who want to preserve their capital and earn a steady return on investment through higher exposure to debt securities.

**NAV** as on 30th November 2016: ₹ 38.04

BENCHMARK: BSE 100, Crisil Composite Bond Fund Index & Crisil Liquid Fund Index

Asset held as on 30th November 2016: ₹ 423.53 Cr FUND MANAGER: Mr. Dhrumil Shah (Equity), Mr. Ajit Kumar PPB (Debt)





#### **SECURITIES**

#### **GOVERNMENT SECURITIES**

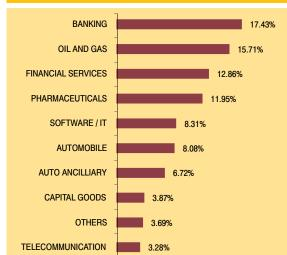
7.88%	Government of India	2030
7.59%	Government of India	2029
7.59%	Government of India	2026
8.33%	Government of India	2026
9.23%	Government of India	2043
8.28%	Government of India	2027
8.24%	Government of India	2027
7.5% (	Government of India 2	2034
7.95%	Government of India	2032
8.3% (	Government of India 2	2042

Other Government Securities

#### **Holding**







#### CORPORATE DEBT

2% Tata Steel Ltd. 2022
9.57% Indian Railway Finance Corpn. Ltd. 2021
10.85% Rural Electrification Corpn. Ltd. 2018
8.9% Steel Authority of India Ltd. 2019
8.51% India Infradebt Ltd 2021
8.7% Sundaram Finance Ltd. 2017
9.25% Power Grid Corpn. of India Ltd. 2027
9.61% Power Finance Corpn. Ltd. 2021
9.25% Power Grid Corpn. of India Ltd. 2021
9.4% Rural Electrification Corpn. Ltd. 2021
Other Corporate Debt





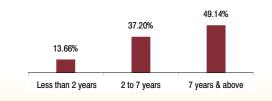
Maturity (in years)



Yield to Maturity



#### **Maturity Profile**



#### **EQUITY**

Infosys Ltd.
ICICI Bank Ltd.
GAIL (India) Ltd.
Reliance Industries Ltd.
Indusind Bank Ltd.
Divis Laboratories Ltd.
Tata Communications Ltd.
ITC Ltd.
Housing Development Finance Corpn. Ltd.
Tata Motors Ltd.
Other Equity

#### MMI, Deposits, CBLO & Others

#### 9.19% 0.52% 0.37% 0.36% 0.34% 0.31% 0.31% 0.30% 0.27% 0.27% 0.26% 5.89%

#### **Fund Update:**

Exposure to G-secs has increased to 37.29% from 36.21% and MMI has slightly decreased to 2.62% from 2.78% on a MOM basis.

Protector fund continues to be predominantly invested in highest rated fixed income instruments.

2.62%

SFIN No.ULIF00113/03/01BSLBUILDER109



Date of Inception: 22-Mar-01 **About The Fund** 

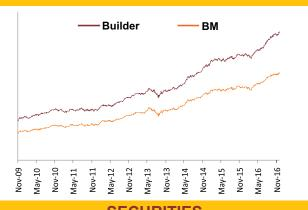
OBJECTIVE: To build capital and generate better returns at moderate level of risk, over a medium or long-term period through a balance of investments in equity and debt.

STRATEGY: To generate better returns with moderate level of risk through active management of a fixed income portfolio and focus on creating a long-term equity portfolio, which will enhance the yield of the composite portfolio with low level of risk appetite.

**NAV as on 30th November 2016:** ₹ 48.288

BENCHMARK: BSE 100, Crisil Composite Bond Fund Index & Crisil Liquid Fund Index

Asset held as on 30th November 2016: ₹ 294.25 Cr FUND MANAGER: Mr. Dhrumil Shah (Equity), Mr. Ajit Kumar PPB (Debt)

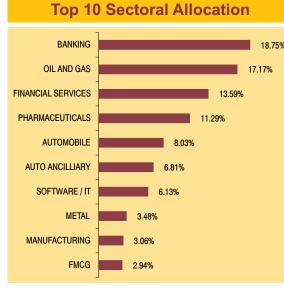


ES



	OLCONTILO
	GOVERNMENT SECURITIE
8.28%	Government of India 2027
7.59%	Government of India 2026
8.17%	Government of India 2044
7.88%	Government of India 2030
7.61%	Government of India 2030
8.32%	Government of India 2032
6.97%	Government of India 2026
8.79%	Government of India 2021
7.95%	Government of India 2032
8.3% (	Government of India 2040

Holding	
33.84%	
6.25%	
5.52%	
4.04%	
3.81%	
3.75%	
3.05%	
1.79%	
1.69%	
1.63%	
1.30%	
1.02%	
45.06%	



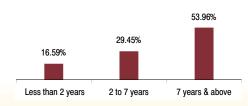
Other Government Securities	
CORPORATE DEBT	
8.76% HDB Financial Services Ltd 2017 9.25% Power Grid Corpn. of India Ltd. 2027 8.65% Rural Electrification Corpn. Ltd. 2019 9.81% Power Finance Corpn. Ltd. 2018 8.5% Indian Railway Finance Corpn. Ltd. 2020 8.12% Export Import Bank of India 2031 8.85% Axis Bank Ltd. 2024 8.5% NHPC Ltd. 2022 8.65% India Infradebt Ltd 2020 8.042% Bajaj Finance Ltd. 2021 Other Corporate Debt	
EQUITY	

1.02 /0
45.06%
3.43%
3.14%
2.89%
2.86%
1.91%
1.86%
1.85%
1.82%
1.75%
1.73%
21.83%
18.53%

Maturity (in years)	8.58
Yield to Maturity	6.87%

**Maturity Profile** 

Other Corporate Debt	21.03%
EQUITY	18.53%
Infosys Ltd.	1.02%
ICICI Bank Ltd.	0.75%
GAIL (India) Ltd.	0.71%
Reliance Industries Ltd.	0.68%
Indusind Bank Ltd.	0.62%
Divis Laboratories Ltd.	0.61%
State Bank of India	0.61%
Housing Development Finance Corpn. Ltd.	0.55%
ITC Ltd.	0.55%
Tata Motors Ltd.	0.53%
Other Equity	11.91%
MMI, Deposits, CBLO & Others	2.58%



**Fund Update:** Exposure to NCD has increased to 45.06% from 44.78% and MMI has slightly decreased to 2.58% from 2.77% on a MOM basis.

Builder fund continues to be predominantly invested in highest rated fixed income instruments.

#### **Balancer Fund**

SFIN No.ULIF00931/05/05BSLBALANCE109



**Rating Profile** 

Date of Inception: 18-Jul-05 **About The Fund** 

OBJECTIVE: The objective of this investment fund is to achieve value creation of the policyholder at an average risk level over medium to longterm period.

STRATEGY: The strategy is to invest predominantly in debt securities with an additional exposure to equity, maintaining medium term duration profile of the portfolio.

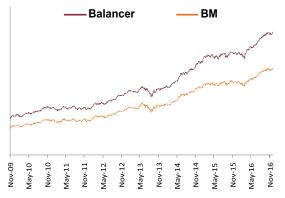
**NAV as on 30th November 2016:** ₹ 30.83

BENCHMARK: BSE 100, Crisil Composite Bond Fund Index & Crisil Liquid Fund Index

**Asset Allocation** 

Asset held as on 30th November 2016: ₹ 31.14 Cr

FUND MANAGER: Mr. Sumit Poddar (Equity), Mr. Deven Sangoi (Debt)



#### MMI, Deposits, NCD CBLO & Others AAA A1+ Equities 15.56% 7.14% 19.54% 4.41% 24.56% 2.25% G-sec Sovereign 52.74% 73.81%

#### **SECURITIES**

#### **GOVERNMENT SECURITIES**

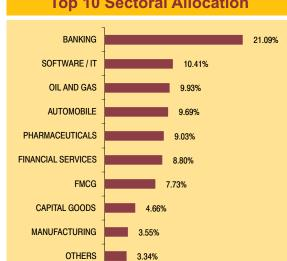
8.33% Government of India 2026
8.97% Government of India 2030
8.2% Government of India 2022
8.6% Government of India 2028
8.17% Government of India 2044
7.95% Government of India 2032
5.64% Government of India 2019
7.46% Government of India 2017
8.32% Government of India 2032
8.3% Government of India 2042

Other Government Securities



9% Export Import Bank of India 2019 9.39% Power Finance Corpn. Ltd. 2019 9.47% Power Grid Corpn. of India Ltd. 2022 9.35% Power Grid Corpn. of India Ltd. 2021 8.9% Steel Authority of India Ltd. 2019 10.85% Rural Electrification Corpn. Ltd. 2018 9.36% Power Finance Corpn. Ltd. 2021

### **Top 10 Sectoral Allocation**



Maturity (in years) 8.93

Yield to Maturity 6.61%

**Maturity Profile** 

44.51%

44.07%

7 years & above

#### **Equity**

HDFC Bank Ltd. Infosys Ltd. ICICI Bank Ltd. Larsen And Toubro Ltd. Housing Development Finance Corpn. Ltd. ITC Ltd.

Tata Motors Ltd. Kotak Mahindra Bank Ltd.

Reliance Industries Ltd. Sun Pharmaceutical Inds. Ltd.

Other Equity

MMI, Deposits, CBLO & Others

#### 24.56%

**Holding** 

52.74%

7.23%

6.77% 5.92%

5.57%

4 39%

3.26%

3.03% 2.43%

2.23% 1.90%

10.02%

15.56%

4.37%

3.41% 2.67%

1.77%

1.61%

1.03%

0.71%

1.73% 1.72% 1.16% 1.15% 0.99% 0.91% 0.86% 0.85% 0.84% 0.72% 13.64% 7.14%

Exposure to equities has increased to 24.56% from 23.85% and MMI has decreased to 7.14% from 15.85% on a MOM basis.

2 to 7 years

Balancer fund continues to be predominantly invested in highest rated fixed income instruments.

#### **Fund Update:**

11 43%

Less than 2 years



Date of Inception: 22-Mar-01 **About The Fund** 

OBJECTIVE: To grow capital through enhanced returns over a medium to long-term period through investments in equity and debt instruments, thereby providing a good balance between risk and return. It is suitable for individuals seeking, higher returns with a balanced equity-debt exposure.

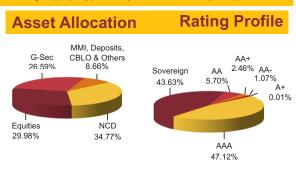
STRATEGY: To earn capital appreciation by maintaining a diversified equity portfolio and seek to earn regular returns on the fixed income portfolio by active management resulting in wealth creation for policy owners.

**NAV as on 30th November 2016:** ₹ 55.00

BENCHMARK: BSE 100, Crisil Composite Bond Fund Index & Crisil Liquid Fund Index

Asset held as on 30th November 2016: ₹ 6922.72 Cr FUND MANAGER: Mr. Deven Sangoi (Equity), Mr. Ajit Kumar PPB (Debt)





#### **GOVERNMENT SECURITIES**

9.23% Government of India 2043
8.6% Government of India 2028
9.2% Government of India 2030
8.83% Government of India 2023
8.17% Government of India 2044
7.88% Government of India 2030
7.95% Government of India 2032
8.13% Government of India 2045
8.26% Government of India 2027
8.28% Government of India 2032
Other Government Securities

2% Tata Steel Ltd. 2022

#### Holding

26.59%
3.61% 3.12% 2.38% 1.94% 1.62%
1.38% 1.34% 1.06% 1.05% 0.80% 8.29%
34.77%
0.98%

0.84%

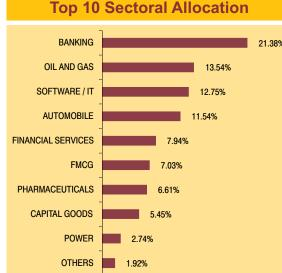
0.72% 0.46%

0.45%

0.44% 0.44%

0.41% 0.40%

0.39%



#### **CORPORATE DEBT**

10.75% Reliance Industries Ltd. 2018
9.05% State Bank of India 2020
9.1% State Bank of Mysore 2019
9.48% Rural Electrification Corpn. Ltd. 2021
8.55% Indian Railway Finance Corpn. Ltd. 2019
7.5% Apollo Tyres Ltd. 2023
10.85% Punjab National Bank 2023
9.02% Rural Electrification Corpn. Ltd. 2022
8.27% Rural Electrification Corpn. Ltd. 2025
Other Corporate Debt

OTHERS 1.92%
Maturity (in years
Viold to Maturity
Yield to Maturity



9.15

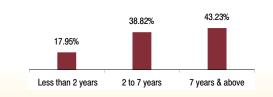
MMI, Deposits, CBLO & Others

Equity
Infosys Ltd.
HDFC Bank Ltd.
ITC Ltd.
Reliance Industries Ltd.
Housing Development Finance Corpn. Ltd.
Larsen And Toubro Ltd.
Tata Motors Ltd.
Maruti Suzuki India Ltd.
ICICI Bank Ltd.
State Bank of India
Other Equity

29.24%	
29.98%	
1.83%	
1.81%	
1.75%	
1.59%	
1.25%	
1.25%	
1.19%	
1.12%	
1.08%	
1.06%	
16.05%	
8.66%	

#### **Maturity Profile**

years



#### **Fund Update:**

Exposure to equities has decreased to 29.98% from 30.88% and MMI has increased to 8.66% from 6.76% on a MOM basis.

Enhancer fund continues to be predominantly invested in highest rated fixed income instruments.

#### Creator Fund

SFIN No.ULIF00704/02/04BSLCREATOR109



Date of Inception: 23-Feb-04 **About The Fund** 

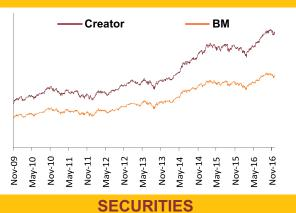
OBJECTIVE: To achieve optimum balance between growth and stability to provide long-term capital appreciation with balanced level of risk by investing in fixed income securities and high quality equity security. This fund option is for those who are willing to take average to high level of risk to earn attractive returns over a long period of time.

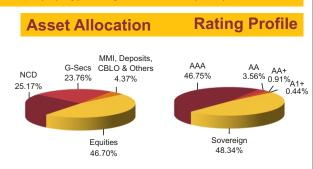
STRATEGY: To invest into fixed income securities & maintaining diversified equity portfolio along with active fund management of the policyholder's wealth in long run.

NAV as on 30th November 2016: ₹ 44.42

BENCHMARK: BSE 100, Crisil Composite Bond Fund Index & Crisil Liquid Fund Index

Asset held as on 30th November 2016: ₹ 455.13 Cr FUND MANAGER: Mr. Dhrumil Shah (Equity), Mr. Ajit Kumar PPB (Debt)





#### **GOVERNMENT SECURITIES** 9.23% Government of India 2043 7.61% Government of India 2030 8.28% Government of India 2027 7.88% Government of India 2030 8.6% Government of India 2028 8.2% Government of India 2025 7.59% Government of India 2026 8.24% Government of India 2027

8.13% Government of India 2022

8.28% Government of India 2032

#### 23.76% 5.69% 3.63% 3.11% 2.46% 1.27% 1.22% 1.07% 1.01% 0.77% 0.76% 2.77% 25.17% 4.36% 2.30%

1.59% 1.29%

1.20% 1.20%

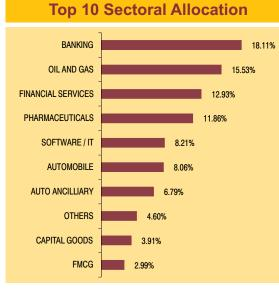
1.18% 1.17% 1.15%

1.14%

4.37%

13

Holding

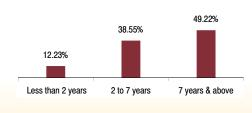


Other Government Securities
CORPORATE DEBT
9.4% Rural Electrification Corpn. Ltd. 2021
8.75% Housing Development Finance Corpn. Ltd. 2021
8.51% India Infradebt Ltd 2021
11% Power Finance Corpn. Ltd. 2018
8.12% Export Import Bank of India 2031
8.85% Axis Bank Ltd. 2024
8.5% NHPC Ltd. 2023
8.72% Kotak Mahindra Bank Ltd. 2022
8.85% Bajaj Finance Ltd. 2021
8.45% Indian Railway Finance Corpn. Ltd. 2018
Other Corporate Debt

FMCG 2.99%
Maturity (in years)
Yield to Maturity
Maturity Pr
20.550

Other Corporate Debt	8.60%
EQUITY	46.70%
Infosys Ltd.	2.65%
ICICI Bank Ltd.	1.92%
GAIL (India) Ltd.	1.82%
Reliance Industries Ltd.	1.74%
Divis Laboratories Ltd.	1.58%
Indusind Bank Ltd.	1.53%
ITC Ltd.	1.39%
Tata Communications Ltd.	1.39%
Housing Development Finance Corpn. Ltd.	1.37%
Larsen And Toubro Ltd.	1.34%
Other Equity	29.96%

MMI, Deposits, CBLO & Others



9.98

6.91%

ofile

#### **Fund Update:**

Exposure to equities has increased to 46.70% from 45.81% and MMI has decreased to 4.37% from 5.53% on a MOM basis.

Creator fund continues to be predominantly invested in large cap stocks and maintains a well diversified portfolio with investments made across various sectors.



About The Fund Date of Inception: 12-Aug-04

**OBJECTIVE:** To maximize wealth by actively managing a diversified equity portfolio.

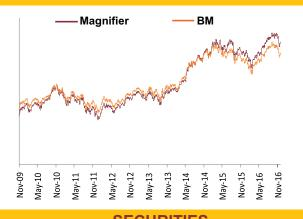
**STRATEGY:** To invest in high quality equity security to provide long-term capital appreciation with high level of risk. This fund is suitable for those who want to have wealth maximization over long-term period with equity market dynamics.

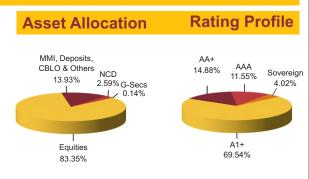
**NAV as on 30th November 2016:** ₹ 43.51

**BENCHMARK:** BSE 100 & Crisil Liquid Fund Index

Asset held as on 30th November 2016: ₹ 1030.58 Cr

FUND MANAGER: Mr. Deven Sangoi (Equity), Mr. Ajit Kumar PPB (Debt)





#### SECURITIES

#### **GOVERNMENT SECURITIES**

7.49% Government of India 2017

#### **CORPORATE DEBT**

8.6% Tata Motors Ltd. 2018
9.6% Housing Development Finance Corpn. Ltd. 2017
10.05% Bajaj Finance Ltd. 2017
9.5% Housing Development Finance Corpn. Ltd. 2017
9.5% Housing Development Finance Corpn. Ltd. 2017
8.64% Power Grid Corpn. of India Ltd. 2017

#### **EQUITY**

Infosys Ltd.
ITC Ltd.
HDFC Bank Ltd.
Reliance Industries Ltd.
Larsen And Toubro Ltd.
Housing Development Finance Corpn. Ltd.
Tata Motors Ltd.
ICICI Bank Ltd.
Maruti Suzuki India Ltd.
State Bank of India
Other Equity

#### MMI, Deposits, CBLO & Others

#### Holding

0.14%

0.14%

#### 2.59%

0.97% 0.49% 0.49% 0.35% 0.20% 0.10% **83.35%** 

4.95% 4.85% 4.58% 4.35% 3.41% 3.21% 3.02% 2.93% 2.91% 2.86% 46.28%

#### 13.93%

#### **Top 10 Sectoral Allocation**



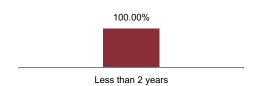
Maturity (in years)

0.22

**Yield to Maturity** 

6.94%

#### **Maturity Profile**



#### **Fund Update:**

Exposure to equities has increased to 83.35% from 82.73% and MMI has decreased to 13.93% from 14.89% a MOM basis

Magnifier fund continues to be predominantly invested in large cap stocks and maintains a well diversified portfolio with investments made across various sectors.



About The Fund Date of Inception: 12-Jun-07

**OBJECTIVE:** To provide long term capital appreciation by actively managing a well-diversified equity portfolio of fundamentally strong blue chip companies. Further, the fund seeks to provide a cushion against the sudden volatility in the equities through some investments in short-term money market instruments.

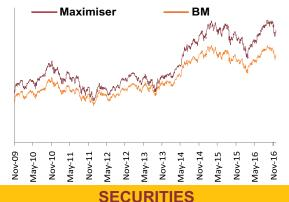
**STRATEGY:** To build and actively manage a well-diversified equity portfolio of value and growth driven stocks by following a research focused investment approach. While appreciating the high risk associated with equities, the fund would attempt to maximize the risk-return pay off for the long-term advantage of the policyholders. The fund will also explore the option of having exposure to quality mid cap stocks. The non-equity portion of the fund will be invested in good rated (P1/A1 & above) money market instruments and fixed deposits. The fund will also maintain a reasonable level of liquidity.

**NAV as on 30th November 2016:** ₹ 21.65

BENCHMARK: BSE 100 & Crisil Liquid Fund Index

Asset held as on 30th November 2016: ₹ 1671.24 Cr

FUND MANAGER: Mr. Sameer Mistry



#### IRITIES Holding

#### EQUITY

HDFC Bank Ltd.
Reliance Industries Ltd.
Maruti Suzuki India Ltd.
Larsen And Toubro Ltd.

ICICI Bank Ltd.
Tata Motors Ltd.

Housing Development Finance Corpn. Ltd.

Tata Communications Ltd.

Other Equity

Infosys Ltd.

ITC Ltd.

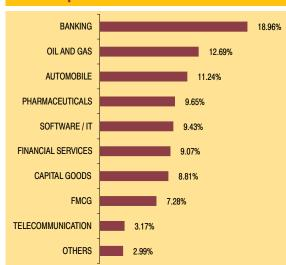
#### MMI, Deposits, CBLO & Others

# 93.06% 5.39% 5.22% 5.20% 4.37% 4.16% 4.13% 3.59% 3.21% 3.05% 2.95% 51.80%

6.94%



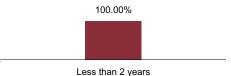
#### **Top 10 Sectoral Allocation**



Yield to Maturity

6.09%

#### **Maturity Profile**



#### Fund Update:

Exposure to equities has slightly increased to 93.06% from 93.01% and MMI has slightly decreased to 6.94% from 6.99% on a MOM basis.

Maximiser fund is predominantly invested in large cap stocks and maintains a well diversified portfolio with investments made across various sectors.

#### **Maximiser Guaranteed Fund**

SFIN No.ULIF03027/08/13BSLIMAXGT109

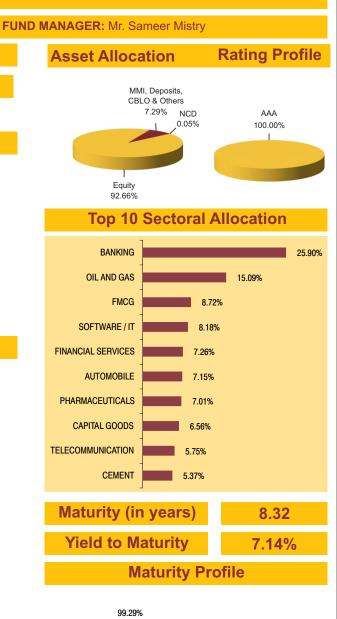


About The Fund Date of Inception: 01-Jan-14

**OBJECTIVE:** To provide long term capital appreciation by actively managing a well-diversified equity portfolio of fundamentally strong blue chip companies. Further, the fund seeks to provide a cushion against the sudden volatility in the equities through some investments in short-term money market instruments.

**STRATEGY:** To build and actively manage a well-diversified equity portfolio of value and growth driven stocks by following a research focused investment approach. While appreciating the high risk associated with equities, the fund would attempt to maximise the risk-return pay off for the long-term advantage of the policyholders. The fund will also explore the option of having exposure to quality mid-cap stocks. The non-equity portion of the fund will be nvested in good rated (P1/A1 & above) money market instruments and fixed deposits. The fund will also maintain a reasonable level of liquidity.

#### **NAV as on 30th November 2016:** ₹ 13.66 Asset held as on 30th November 2016: ₹ 4.36 Cr **Holding SECURITIES CORPORATE DEBT** 0.05% 8.49% NTPC Ltd. 2025 0.05% **EQUITY** 92.66% HDFC Bank Ltd. 7.83% ICICI Bank Ltd. 5.36% Tata Communications Ltd. 5.33% Reliance Industries Ltd. 5.26% Infosys Ltd. 5.21% Larsen And Toubro Ltd. 4.85% ITC Ltd. 4.21% Ultratech Cement Ltd. 3.53% State Bank of India 3.29% Maruti Suzuki India Ltd. 2 49% 45.30% Other Equity MMI, Deposits, CBLO & Others 7.29%



#### **Fund Update:**

Less than 2 years

Exposure to equities has decreased to 92.66% from 96.41% and MMI has increased to 7.29% from 3.54% on a MOM basis.

0.71%

7 years & above

Maximiser Guaranteed fund is predominantly invested in large cap stocks and maintains a well diversified portfolio with investments made across various sectors.



**Rating Profile** 

Sovereign

100.00%

Date of Inception: 06-Jul-09 **About The Fund** 

OBJECTIVE: To generate long-term capital appreciation for policyholders by making investments in fundamentally strong and liquid large cap

STRATEGY: To build and actively manage an equity portfolio of 20 fundamentally strong large cap stocks in terms of market capitalization by following an in-depth research-focused investment approach. The fund will attempt to adequately diversify across sectors. The fund will invest in companies having financial strength, robust, efficient & visionary management, enjoying competitive advantage along with good growth prospects & adequate market liquidity. The fund will adopt a disciplined yet flexible long-term approach towards investing with a focus on generating long-term capital appreciation. The non-equity portion of the fund will be invested in high rated money market instruments and fixed deposits. The fund will also maintain reasonable level of liquidity.

**NAV** as on 30th November 2016: ₹ 21.01

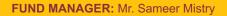
BENCHMARK: BSE Sensex & Crisil Liquid Fund Index

MMI Denosits CBLO & Others

1.50%

**Top Sectoral Allocation** 

Asset held as on 30th November 2016: ₹ 749.32 Cr



**Asset Allocation** 

Fauities 98.50%

BANKING

**FMCG** 

OIL AND GAS

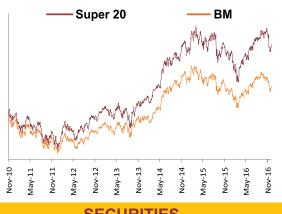
**AUTOMOBILE** 

SOFTWARE / IT

CAPITAL GOODS

TELECOMMUNICATION

**PHARMACEUTICALS** 



## SECURITIES **Equity**

#### Infosys Ltd. HDFC Bank Ltd. ITC Ltd. ICICI Bank Ltd. Maruti Suzuki India Ltd. Reliance Industries Ltd.

Larsen And Toubro Ltd. GAIL (India) Ltd. Tata Motors Ltd. Kotak Mahindra Bank Ltd.

Other Equity

MMI, Deposits, CBLO & Others

#### **Holding**



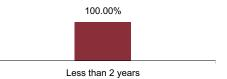
#### **FERTILISERS** 3.18% FINANCIAL SERVICES 3.06%



23.61%

**Yield to Maturity** 6.09%

#### **Maturity Profile**



#### Fund Update:

Exposure to equities has slightly increased to 98.50% from 98.40% and MMI has slightly decreased to 1.50% from 1.60% on a MOM basis.

Super 20 fund is predominantly invested in large cap stocks and maintains a concentrated portfolio.



Date of Inception: 30-Oct-07 **About The Fund** 

OBJECTIVE: To provide long-term wealth maximization by actively managing a well-diversified equity portfolio, predominantly comprising of companies whose market capitalisation is close to Rs. 1000 crores and above.

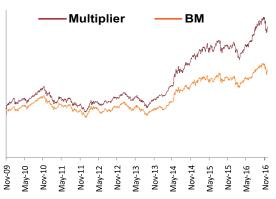
STRATEGY: To build and actively manage a well-diversified equity portfolio of value and growth driven stocks by following a research driven investment approach. The investments would be predominantly made in mid-cap stocks, with an option to invest 30% in large-cap stocks as well. While appreciating the high risk associated with equities, the fund would attempt to maximize the risk-return pay-off for the long-term advantage of the policyholders. The fund will also maintain reasonable level of liquidity.

**NAV as on 30th November 2016:** ₹ 26.65

BENCHMARK: Nifty Free Float Midcap 100 & Crisil Liquid Fund Index

Asset held as on 30th November 2016: ₹ 518.38 Cr

FUND MANAGER: Mr. Dhrumil Shah



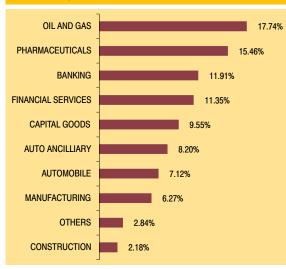
## **SECURITIES**

#### **Holding**

Equity	92.83%
Divis Laboratories Ltd.	5.37%
Indian Oil Corpn. Ltd.	4.51%
GAIL (India) Ltd.	3.78%
Engineers India Ltd.	3.68%
Bharat Forge Ltd.	3.59%
State Bank of India	3.06%
Indusind Bank Ltd.	3.00%
Petronet LNG Ltd.	2.98%
AIA Engineering Ltd.	2.77%
Tata Motors Ltd.	2.76%
Other Equity	57.33%
MMI, Deposits, CBLO & Others	7.17%

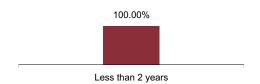
#### **Rating Profile Asset Allocation** A1+ MMI, Deposits, 39.68% CBLO & Others 7.17% Sovereign Equities 60.32% 92.83%

#### **Top 10 Sectoral Allocation**



Maturity (in years) 0.24 Yield to Maturity 6.88%

#### **Maturity Profile**



**Fund Update:** 

Exposure to equities has decreased to 92.83% from 93.94% and MMI has increased to 7.17% from 6.06% on MOM basis.

Multiplier fund is predominantly invested in high quality mid cap stocks and maintains a well diversified portfolio with investments made across various sectors.

#### Pure Equity Fund

SFIN No.ULIF02707/10/11BSLIPUREEQ109



About The Fund Date of Inception: 09-Mar-12

**OBJECTIVE:** To provide long-term wealth creation by actively managing portfolio through investment in selective businesses. Fund will not invest in businesses that provide goods or services in gambling, lottery /contests, animal produce, liquor, tobacco, entertainment like films or hotels, banks and financial institutions.

**STRATEGY:** To build and actively manage a well-diversified equity portfolio of value and growth driven fundamentally strong companies by following a research-focused investment approach. Equity investments in companies will be made in strict compliance with the objective of the fund. The fund will not invest in banks and financial institutions and companies whose interest income exceeds 3% of total revenues. Investment in leveraged-firms is restrained on the provision that heavily indebted companies ought to serve a considerable amount of their revenue in interest payments.

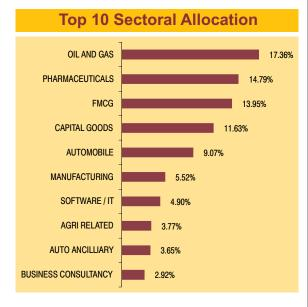
**NAV** as on 30th November 2016: ₹ 21.71

Asset held as on 30th November 2016: ₹ 63.07 Cr

FUND MANAGER: Mr. Trilok Agarwal

SECURITIES	Holding
Equity	91.81%
Reliance Industries Ltd.	3.98%
Indian Oil Corpn. Ltd.	3.98%
Maruti Suzuki India Ltd.	3.71%
Sun Pharmaceutical Inds. Ltd.	3.02%
Nestle India Ltd.	2.96%
Hindustan Unilever Ltd.	2.89%
Larsen And Toubro Ltd.	2.88%
AIA Engineering Ltd.	2.88%
Crisil Ltd.	2.68%
GAIL (India) Ltd.	2.66%
Other Equity	60.16%
MMI Denosits CBLO & Others	2 10%







#### Fund Update:

Exposure to equities has slightly increased to 91.81% from 91.80% and MMI has slightly decreased to 8.19% from 8.20% on a MOM basis.

Pure Equity fund maintains a diversified portfolio across various sectors excluding Media, Financial and Liquor sector.

#### Value & Momentum Fund

SFIN No.ULIF02907/10/11BSLIVALUEM109



Date of Inception: 09-Mar-12 **About The Fund** 

OBJECTIVE: To provide long-term wealth maximization by managing a well-diversified equity portfolio predominantly comprising of deep value stocks with strong price and earnings momentum.

STRATEGY: To build and manage a well-diversified equity portfolio of value and momentum driven stocks by following a prudent mix of qualitative and quantitative investment factors. This strategy has outperformed the broader market indices over long-term. The fund would seek to identify companies, which have attractive business fundamentals, competent management and prospects of robust future growth and are yet available at a discount to their intrinsic value and display good momentum. The fund will also maintain reasonable levels of liquidity.

Holding

0.12%


**NAV as on 30th November 2016:** ₹ 19.53

BENCHMARK: BSE 100 & Crisil Liquid Fund Index

FUND MANAGER: Mr. Sumit poddar

Asset held as on 30th November 2016: ₹ 125.99 Cr

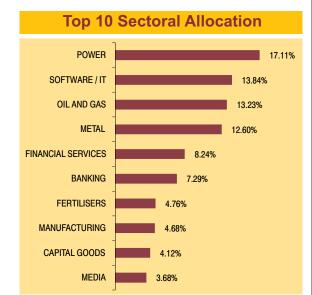




#### **SECURITIES**

#### **Corporate Debt**

8.49% NTPC Ltd. 2025	0.12%
Equity	88.22%
Coal India Ltd	5.68%
NHPC Ltd.	3.75%
Greaves Cotton Ltd.	3.64%
Oracle Financial Services Software Ltd.	3.42%
Power Finance Corpn. Ltd.	3.28%
Gujarat Industries Power Company Limited	3.14%
Bajaj Corp Ltd.	3.09%
Karnataka Bank Ltd.	3.06%
Mphasis Ltd.	3.05%
PTC India Financial Services	3.00%
Other Equity	53.11%
MMI, Deposits, CBLO & Others	11.66%



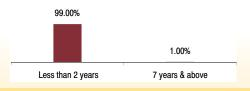
Maturity (in years)

0.24

Yield to Maturity

6.12%

#### **Maturity Profile**



#### **Fund Update:**

Exposure to equities has increased to 88.22% from 83.69% and MMI has decreased to 11.66% from 16.20% on a MOM basis.

Value & Momentum fund is predominantly invested in quality midcap stocks complying with value criteria.

#### **Asset Allocation Fund**

SFIN No.ULIF03430/10/14BSLIASTALC109



**Rating Profile** 

Date of Inception: 24-Sept-15 **About The Fund** 

OBJECTIVE: To provide capital appreciation by investing in a suitable mix of cash, debt and equities. The investment strategy will involve a flexible policy for allocating assets among equities, bonds and cash.

STRATEGY: To appropriately allocate money between equity, debt and money market instruments, to take advantage of the movement of asset prices resulting from changing financial and economic conditions.

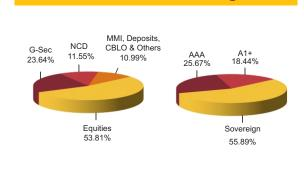
**NAV** as on 30th November 2016: ₹ 11.64

Asset held as on 30th November 2016: ₹ 35.11 Cr


FUND MANAGER: Mr. Trilok Agarwal

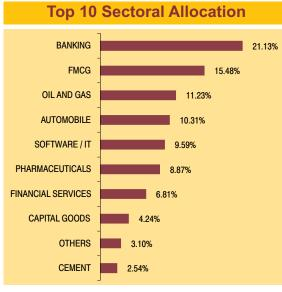
**Asset Allocation** 


SECURITIES	Holding
GOVERNMENT SECURITIES	23.64%
<ul><li>9.16% State Government of Rajasthan 2028</li><li>8.24% Government of India 2033</li><li>8.28% Government of India 2032</li><li>7.88% Government of India 2030</li></ul>	16.64% 3.62% 2.75% 0.64%
CORPORATE DEBT	11.55%
<ul> <li>8.4% Power Grid Corpn. of India Ltd. 2030</li> <li>8.4% Nuclear Power Corpn. of India Ltd. 2026</li> <li>8.45% Housing Development Finance Corpn. Ltd. 2026</li> <li>8.32% Power Grid Corpn. of India Ltd. 2030</li> </ul>	3.79% 3.16% 3.02% 1.57%
EQUITY	53.81%



#### HDFC Bank Ltd. Infosys Ltd. ITC Ltd. Reliance Industries Ltd. Housing Development Finance Corpn. Ltd. State Bank of India Larsen And Toubro Ltd. Maruti Suzuki India Ltd. ICICI Bank Ltd. Tata Motors Ltd. Other Equity MMI, Deposits, CBLO & Others







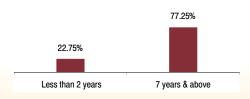
Maturity (in years)

9.92

Yield to Maturity

6.96%

#### **Maturity Profile**



Exposure to equities has increased to 53.81% from 36.24% and MMI has decreased to 10.99% from 29.05% on a MOM basis.

Asset Allocation fund continues to be predominantly invested in large cap stocks and highest rated fixed income instruments.

21

#### **Capped Nifty Index Fund**

SFIN No.ULIF03530/10/14BSLICNFIDX109



About The Fund Date of Inception: 24-Sep-15

OBJECTIVE: To provide capital appreciation by investing in a portfolio of equity shares that form part of a capped nifty Index


**STRATEGY:** To invest in all the equity shares that form part of the Capped Nifty in the same proportion as the Capped Nifty. The Capped Nifty Index will have all 50 companies that form part of Nifty index and will be rebalanced on a quarterly basis. The index composition will change with every change in the price of Nifty constituents. Rebalancing to meet the capping requirements will be done on a quarterly basis.

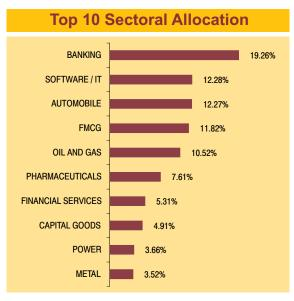
**NAV as on 30th November 2016:** ₹ 10.51

Asset held as on 30th November 2016: ₹ 22.55 Cr

FUND MANAGER: Mr. Deven Sangoi

SECURITIES	Holding
Equity	98.71%
ITC Ltd.	7.65%
Reliance Industries Ltd.	6.33%
HDFC Bank Ltd.	6.25%
Infosys Ltd.	5.65%
Housing Development Finance Corpn. Ltd.	5.24%
Larsen And Toubro Ltd.	4.39%
ICICI Bank Ltd.	4.07%
Tata Motors Ltd.	3.81%
Tata Consultancy Services Ltd.	3.46%
Sun Pharmaceutical Inds. Ltd.	2.99%
Other Equity	48.87%
MMI, Deposits, CBLO & Others	1.29%







6.09%

**Yield to Maturity** 

#### Fund Update:

Exposure to equities has increased to 98.71% from 94.83% and MMI has decreased to 1.29% from 5.17% on a MOM basis.

Capped Nifty Index fund continues to be invested in all equity shares forming part of the nifty index.

#### Platinum Plus I Fund

SFIN No.ULIF01325/02/08BSLIIPLAT1109



About The Fund Date of Inception: 17-Mar-08

**OBJECTIVE:** To optimize the participation in an actively managed well diversified equity portfolio of fundamentally strong blue chip companies while using debt instruments & derivatives to lock incapital appreciations.

**STRATEGY:** The strategy of the fund is to have an optimum mix of equities & fixed income instruments, with up to 100% exposure in both equities & fixed income assets & up to 40% in Money Market Instruments. The equity investment strategy will revolve around building and actively managing a welldiversified equity portfolio of value & growth driven fundamentally strong blue chip companies by following a research focused investment approach. On the fixed income side, investments will be made in government securities, high rated corporate bonds and money market instruments. At inception, 80% 100% of the assets will be invested in equities. However, subsequently and particularly in case of a market decline, the assets may be more heavily reallocated in debt. instruments and money market funds. As a result, the future returns of Platinum Plus Fund IV may be lower than those of the equity market.

**NAV as on 30th November 2016:** ₹ 17.67

Maruti Suzuki India I td.

Other Equity


Kotak Mahindra Bank Ltd.

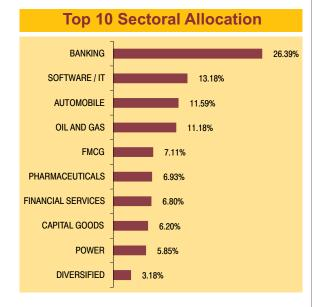
MMI, Deposits, CBLO & Others

Asset held as on 30th November 2016: ₹ 254.39 Cr

FUND MANAGER: Mr. Sumit Poddar (Equity), Mr. Devendra Singhvi (Debt)

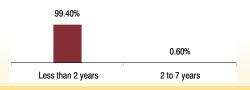
#### **SECURITIES Holding GOVERNMENT SECURITIES** 4.84% 8.24% Government of India 2018 2.67% 7.83% Government of India 2018 2.16% 0.01% 5.69% Government of India 2018 CORPORATE DEBT 51.21% National Bank For Agri. And Rural Development 2017 7.12% 9.05% Sundaram Finance Ltd. 2018 6.00% 9.3% Power Grid Corpn. of India Ltd. 2018 5.82% 9.43% Indian Railway Finance Corpn. Ltd. 2018 4.09% 8.95% Power Finance Corpn. Ltd. 2018 3.63% 8.3% National Bank For Agri. And Rural Development 2018 3.62% 9.18% Housing Development Finance Corpn. Ltd. 2018 3.49% 8.71% HDB Financial Services Ltd 2018 2.01% 8.39% Gruh Finance Ltd. 2018 2.00% 8.96% Hero Fincorp Ltd 2018 1.99% 11.44% Other Corporate Debt **Equity** 27.62% HDFC Bank Ltd. 2.42% Infosys Ltd. 2.10% ITC Ltd. 1.96% Housing Development Finance Corpn. Ltd. 1 88% Reliance Industries Ltd. 1.85% ICICI Bank Ltd. 1.81% Larsen And Toubro Ltd. 1.71% State Bank of India 1.43%







#### **Maturity Profile**



#### **Fund Update:**

Exposure to equities has decreased to 27.62% from 32.49% and MMI has increased to 16.33% from 12.96% on a MOM basis.

Platinum Plus I fund continues to be predominantly invested in large cap stocks and highest rated fixed income instruments.

1.20%

1.17%

10.08%

16.33%

#### **Platinum Plus II Fund**

SFIN No.ULIF01425/02/08BSLIIPLAT2109



About The Fund Date of Inception: 08-Sep-08

**OBJECTIVE:** To optimize the participation in an actively managed well diversified equity portfolio of fundamentally strong blue chip companies while using debt instruments & derivatives to lock incapital appreciations.

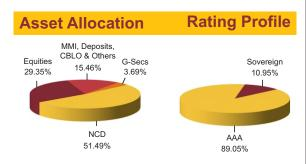
**STRATEGY:** To have an optimum mix of equities & fixed income instruments, with up to 100% exposure in both equities & fixed income assets & up to 40% in Money Market Instruments (MMI). At inception, 80%-100% of investible amount to be invested in equities with dynamic rebalancing of asset allocation thereafter. Utmost thrust to be laid on building a good quality portfolio. The fund would be managed within internal & regulatory guidelines


**NAV as on 30th November 2016**: ₹ 25.34

Asset held as on 30th November 2016: ₹ 484.40 Cr

FUND MANAGER: Mr. Deven Sangoi (Equity), Mr. Devendra Singhvi (Debt)

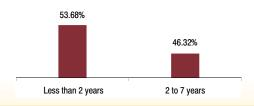
SECURITIES	Holding
GOVERNMENT SECURITIES	3.69%
5.69% Government of India 2018	1.46%
6.05% Government of India 2019	0.83%
7.83% Government of India 2018	0.70%
6.05% Government of India 2019	0.52%
8.24% Government of India 2018	0.19%
CORPORATE DEBT	51.49%
National Bank For Agri. And Rural Development 2019	6.21%
National Housing Bank 2018	5.94%
9.7% Power Finance Corpn. Ltd. 2018	4.58%
National Bank For Agri. And Rural Development 2018	3.24%
8.55% Indian Railway Finance Corpn. Ltd. 2019	2.15%
8.93% Power Grid Corpn. of India Ltd. 2018	2.15%
7.57% Ultratech Cement Ltd. 2019 9.35% Power Grid Corpn. of India Ltd. 2018	2.11% 1.83%
9.43% Indian Railway Finance Corpn. Ltd. 2018	1.74%
10.85% Rural Electrification Corpn. Ltd. 2018	1.67%
Other Corporate Debt	19.89%
Equity	29.35%
HDFC Bank Ltd.	2.56%
Infosys Ltd.	2.20%
ITC Ltd.	2.07%
Housing Development Finance Corpn. Ltd.	1.98%
Reliance Industries Ltd.	1.95%
ICICI Bank Ltd. Larsen And Toubro Ltd.	1.91% 1.80%
State Bank of India	1.51%
Maruti Suzuki India I td.	1.27%
Kotak Mahindra Bank Ltd.	1.24%
Other Equity	10.87%
MMI, Deposits, CBLO & Others	15.46%







#### **Maturity Profile**



#### **Fund Update:**

Exposure to equities has decreased to 29.35% from 34.65% and MMI has increased to 15.46% from 12.43% on a MOM basis.

Platinum Plus II fund continues to be predominantly invested in large cap stocks and highest rated fixed income instruments.

#### **Platinum Plus III Fund**

SFIN No. ULIF01628/04/09BSLIIPLAT3109



About The Fund Date of Inception: 15-May-09

**OBJECTIVE**: To optimize the participation in an actively managed well-diversified equity portfolio of fundamentally strong blue chip companies while using debt instruments and derivatives to lockin capital appreciations. The use of derivatives will be for hedging purposes & and as approved by the IRDA.

**STRATEGY:** To have an optimum mix of equities & fixed income instruments, with up to 100% exposure in both equities & fixed income assets & up to 40% in Money Market Instruments (MMI). At inception, 80%-100% of investible amount to be invested in equities with dynamic rebalancing of asset allocation thereafter. Utmost thrust to be laid on building a good quality portfolio. The fund would be managed within internal & regulatory guidelines

NAV as on 30th November 2016: ₹ 19.54

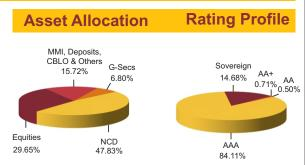
Other Equity

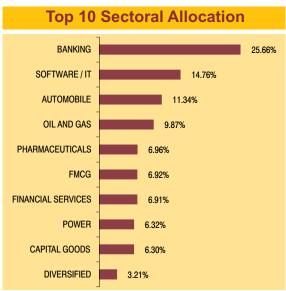
Asset held	as on	30th N	lovember	2016:	₹ 550.47 C	r
------------	-------	--------	----------	-------	------------	---

MMI, Deposits, CBLO & Others

#### FUND MANAGER: Mr. Deven Sangoi (Equity), Mr. Devendra Singhvi (Debt)

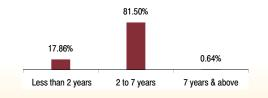
SECURITIES	Holding
GOVERNMENT SECURITIES	6.80%
6.9% Government of India 2019 6.05% Government of India 2019 5.64% Government of India 2019 6.05% Government of India 2019 7.8% Government of India 2020	5.26% 1.08% 0.23% 0.13% 0.11%
CORPORATE DEBT	47.83%
8.33% Indian Railway Finance Corpn. Ltd. 2019 National Housing Bank 2019 8.97% LIC Housing Finance Ltd. 2019 8.65% NTPC Ltd. 2019 8.2% Small Industries Development Bank of India 2018 7.57% Ultratech Cement Ltd. 2019 9.39% Power Finance Corpn. Ltd. 2019 National Bank For Agri. And Rural Development 2019 8.85% Power Grid Corpn. of India Ltd. 2019 8.6% Indian Railway Finance Corpn. Ltd. 2019 Other Corporate Debt	4.14% 3.92% 3.40% 2.83% 2.79% 2.78% 2.12% 2.11% 1.92% 1.90%
Equity	29.65%
HDFC Bank Ltd. Infosys Ltd. ITC Ltd. Housing Development Finance Corpn. Ltd. ICICI Bank Ltd. Larsen And Toubro Ltd. Reliance Industries Ltd. State Bank of India Maruti Suzuki India Ltd.	2.52% 2.36% 2.05% 2.05% 1.89% 1.87% 1.59% 1.48%
Kotak Mahindra Bank Ltd.	1.22%











#### **Fund Update:**

Exposure to equities has decreased to 29.65% from 35.50% and MMI has been increased to 15.72% from 12.39% on a MOM basis.

Platinum Plus III fund continues to be predominantly invested in large cap stocks and highest rated fixed income instruments.

11.35%

15.72%

#### Platinum Plus IV Fund

SFIN No.ULIF01816/09/09BSLIIPLAT4109



Rating Profile

About The Fund Date of Inception: 15-Sep-09

**OBJECTIVE:** To optimize the participation in an actively managed well diversified equity portfolio of fundamentally strong blue chip companies while using debt instruments & derivatives to lock-in capital appreciations

**STRATEGY:** To have an optimum mix of equities & fixed income instruments, with up to 100% exposure in both equities & fixed income assets & up to 40% in Money Market Instruments (MMI). At inception, 80%-100% of investible amount to be invested in equities with dynamic rebalancing of asset allocation thereafter. Utmost thrust to be laid on building a good quality portfolio. The fund would be managed within internal & regulatory guidelines

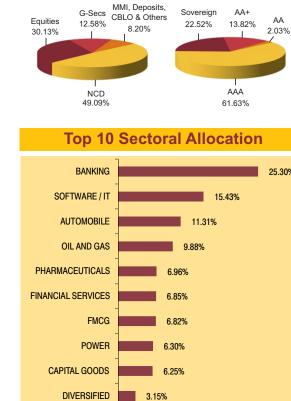
**NAV as on 30th November 2016**: ₹ 17.46

Asset held as on 30th November 2016: ₹ 415.72 Cr

FUND MANAGER: Mr. Deven Sangoi (Equity), Mr. Devendra Singhvi (Debt)

**Asset Allocation** 

SECURITIES	Holding
GOVERNMENT SECURITIES	12.58%
8.19% Government of India 2020 6.9% Government of India 2019 6.35% Government of India 2020 6.05% Government of India 2019 8.24% Government of India 2018	6.35% 3.08% 2.42% 0.48% 0.25%
CORPORATE DEBT	49.09%
9.04% Rural Electrification Corpn. Ltd. 2019 9.32% Power Finance Corpn. Ltd. 2019 9.05% Petronet LNG Ltd. 2019 National Bank For Agri. And Rural Development 2019 8.68% Aditya Birla Nuvo Ltd. 2020 9.4% Housing Development Finance Corpn. Ltd. 2019 9.63% Rural Electrification Corpn. Ltd. 2019 8.68% LIC Housing Finance Ltd. 2020 8.93% Power Grid Corpn. of India Ltd. 2019 8.37% National Bank For Agri. And Rural Development 2020 Other Corporate Debt	5.09% 5.01% 4.79% 4.21% 3.97% 3.78% 3.66% 2.74% 2.54% 2.53% 10.78%
Equity	30.13%
Infosys Ltd. HDFC Bank Ltd. Housing Development Finance Corpn. Ltd.	2.57% 2.52% 2.06%



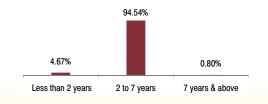




#### Yield to Maturity



#### **Maturity Profile**



#### **Fund Update:**

Exposure to equities has decreased to 30.13% from 35.87% and MMI has decreased to 8.20% from 10.24% on a MOM basis.

Platinum Plus IV fund is continues to be predominantly invested in large cap stocks and highest rated fixed income instruments.

#### Platinum Premier Fund

SFIN No.ULIF02203/02/10BSLPLATPR1109



Date of Inception: 15-Feb-10 **About The Fund** 

OBJECTIVE: To optimise the participation in an actively managed well-diversified equity portfolio of fundamentally strong blue chip companies while using debt instruments and derivatives to lock-in capital appreciations. The use of derivatives will be for hedging purposes only and as approved by the IRDA.

STRATEGY: To dynamically manage the allocation between equities and fixed income instruments, while using derivatives when necessary and for hedging purposes only. The equity investment strategy will revolve around building and actively managing a well-diversified equity portfolio of value & growth driven fundamentally strong blue chip companies by following a research-focused investment approach. On the fixed income side, investments will be made in government securities, high rated corporate bonds and money market instruments.

1.19%

0.48%

**NAV** as on 30th November 2016: ₹ 17.28

Asset held as on 30th November 2016: ₹ 568.62 Cr FUND MANAGER: Mr. Deven Sangoi (Equity), Mr. Devendra Singhvi (Debt) **SECURITIES Holding** 10.83% **GOVERNMENT SECURITIES** 6.35% Government of India 2020 5.54% 8.19% Government of India 2020 3.62%

7.8% Government of India 2020 8.15% Government of India 2022


CORPORATE DEBT 48.49% 5.84% 8.37% National Bank For Agri. And Rural Development 2020 8.18% National Bank For Agri. And Rural Development 2020 4.58% Housing Development Finance Corpn. Ltd. 2020 4.28% 8.68% Aditya Birla Nuvo Ltd. 2020 3.95% 8.3% Steel Authority of India Ltd. 2020 3.60% 8.95% Larsen And Toubro Ltd. 2020 2.80% 8.87% Rural Electrification Corpn. Ltd. 2020 2.79% 8.7% Power Finance Corpn. Ltd. 2020 2.78% 8.97% Tata Sons Ltd. 2020 2.75% 2.73% 7.93% Power Grid Corpn. of India Ltd. 2020 12.39% Other Corporate Debt

#### **Equity** 34.12% 2.95% HDFC Bank Ltd. Infosys Ltd. 2.90% 2.35% ITC I td. Housing Development Finance Corpn. Ltd. 2.19% ICICI Bank Ltd. 2.17% Larsen And Toubro Ltd. 1.99% Reliance Industries Ltd. 1.82% State Bank of India 1.69% Maruti Suzuki India Ltd. 1.48% Kotak Mahindra Bank Ltd. 1.41% Other Equity 13.17% MMI, Deposits, CBLO & Others

#### Rating Profile **Asset Allocation** G-Secs MMI, Deposits, Sovereign AA AA+ 19.12% 7.55% 7.19% Fauities 10.83% CBI O & Others 34.12% 6.56% AAA NCD

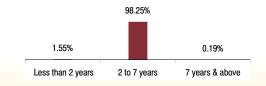
48.49%

66.15%





#### **Maturity Profile**



#### **Fund Update:**

Exposure to equities has decreased to 34.12% from 40.89% and MMI has decreased to 6.56% from 8.18% on a MOM basis.

Platinum Premier fund continues to be predominantly invested in large cap stocks and highest rated fixed income instruments.

6.56%

#### Platinum Advantage Fund

SFIN No.ULIF02408/09/10BSLPLATADV109



About The Fund Date of Inception: 20-Sep-10

**OBJECTIVE:** To optimize the participation in an actively managed well-diversified equity portfolio of fundamentally strong blue chip companies while using debt instruments and derivatives to lock-in capital appreciations. The use of derivatives will be for hedgingpurposes only and as approved by the IRDA.

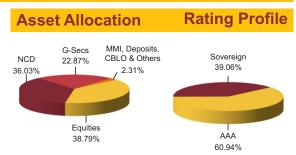
**STRATEGY:** To dynamically manage the allocation between equities and fixed income instruments, while using derivatives when necessary and for hedging purposes only. The equity investment strategy will revolve around building and actively managing awell-diversified equity portfolio of value & growth driven fundamentally strong blue-chipcompanies by following a research-focused investment approach. On the fixed income side, investments will be made in government securities, high rated corporate bonds and money market instruments.

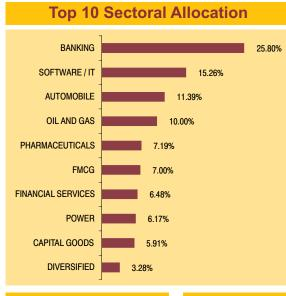
**NAV as on 30th November 2016**: ₹ 15.26

**Asset held as on 30th November 2016:** ₹ 917.31 Cr

FUND MANAGER: Mr. Deven Sangoi (Equity), Mr. Devendra Singhvi (Debt)

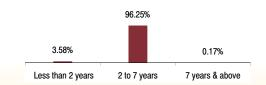
SECURITIES	Holding
GOVERNMENT SECURITIES	22.87%
<ul> <li>8.12% Government of India 2020</li> <li>8.27% Government of India 2020</li> <li>8.43% State Government of Kerala 2020</li> <li>8.42% State Government of Andhra Pradesh 2020</li> </ul>	19.09% 2.62% 0.58% 0.58%
CORPORATE DEBT	36.03%
8.35% LIC Housing Finance Ltd. 2020 8.93% Power Grid Corpn. of India Ltd. 2020 8.85% Power Grid Corpn. of India Ltd. 2020 8.78% Power Finance Corpn. Ltd. 2020 8.4% Larsen And Toubro Ltd. 2020 8.67% LIC Housing Finance Ltd. 2020 Rural Electrification Corpn. Ltd. 2020 8.18% NTPC Ltd. 2020 8.88% LIC Housing Finance Ltd. 2020 8.5% Housing Development Finance Corpn. Ltd. 2020 Other Corporate Debt	3.93% 2.92% 2.92% 2.90% 2.86% 2.83% 2.27% 1.72% 1.71% 1.69% 10.27%
Equity	38.79%
HDFC Bank Ltd. Infosys Ltd. ITC Ltd. Housing Development Finance Corpn. Ltd. ICICI Bank Ltd. Larsen And Toubro Ltd. Reliance Industries Ltd. State Bank of India Maruti Suzuki India Ltd. Kotak Mahindra Bank Ltd. Other Equity	3.29% 3.26% 2.72% 2.51% 2.50% 2.29% 2.07% 1.94% 1.66% 1.62%
MMI, Deposits, CBLO & Others	2.31%







#### **Maturity Profile**



#### **Fund Update:**

Exposure to equities has decreased to 38.79% from 46.92% and MMI has decreased to 2.31% from 6.10% on a MOM basis.

Platinum advantage fund continues to be predominantly invested in large cap stocks and highest rated fixed income instruments.

#### Foresight Single Pay Fund

SFIN No.ULIF02610/02/11BSLFSITSP1109



About The Fund Date of Inception: 22-Feb-11

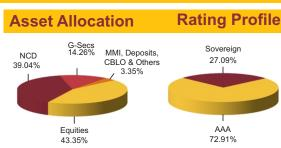
**OBJECTIVE:** To optimise the participation in an actively managed well-diversified equity portfolio of fundamentally strong blue chip companies while using debt instruments and derivatives tolock-in capital appreciations. The use of derivatives will be for hedging purposes only and as approved by the IRDA.

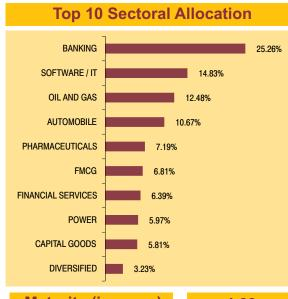
**STRATEGY:** To optimise the participation in an actively managed well-diversified equity portfolio of fundamentally strong blue chip companies while using debt instruments and derivatives to lock-in capital appreciations. The use of derivatives will be for hedging purposes only and as approved by the IRDA.

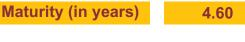
**NAV as on 30th November 2016:** ₹ 16.12

Asset held as on 30th November 2016: ₹ 85.19 Cr FUND MANAGER: Mr. Dhrumil Shah (Equity), Mr. Devendra Singhvi (Debt)

SECURITIES	Holding
GOVERNMENT SECURITIES	14.26%
7.8% Government of India 2021	10.07%
8.79% Government of India 2021	2.92%
8.66% State Government of Andhra Pradesh 2021	1.27%
CORPORATE DEBT	39.04%
9.36% Power Finance Corpn. Ltd. 2021	6.44%
8.54% NHPC Ltd. 2021	6.32%
8.44% Rural Electrification Corpn. Ltd. 2021	6.28%
8.93% Power Grid Corpn. of India Ltd. 2021	5.75%
8.6% India Infradebt Ltd 2021	5.31%
9.57% Indian Railway Finance Corpn. Ltd. 2021	3.93%
9.15% Export Import Bank of India 2021	2.55%
8.33% NTPC Ltd. 2021	2.36%
8.49% NTPC Ltd. 2025	0.09%
Equity	43.35%
HDFC Bank Ltd.	3.60%
Infosys Ltd.	3.29%
ITC Ltd.	2.95%
Housing Development Finance Corpn. Ltd.	2.77%
ICICI Bank Ltd.	2.73% 2.52%
Larsen And Toubro Ltd.  Reliance Industries Ltd.	2.52% 2.29%
State Bank of India	2.29%
Maruti Suzuki India Ltd.	1.84%
Kotak Mahindra Bank Ltd.	1.77%
Other Equity	17.46%
MMI, Deposits, CBLO & Others	3.35%



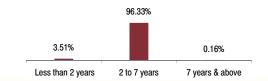




**Yield to Maturity** 

#### **Maturity Profile**

6.69%



#### **Fund Update:**

Exposure to equities has decreased to 43.35% from 51.84% and MMI has decreased to 3.35% from 5.94% on a MOM basis.

Foresight single pay fund continues to be predominantly invested in large cap stocks and highest rated fixed income instruments.

#### Foresight 5 Pay Fund

SFIN No.ULIF02510/02/11BSLFSIT5P1109



About The Fund Date of Inception: 22-Feb-11

**OBJECTIVE:** To optimise the participation in an actively managed well-diversified equity portfolio of fundamentally strong blue chip companies while using debt instruments and derivatives tolock-in capital appreciations. The use of derivatives will be for hedging purposes only and as approved by the IRDA.

**STRATEGY:** To optimise the participation in an actively managed well-diversified equity portfolio of fundamentally strong blue chip companies while using debt instruments and derivatives to lock-in capital appreciations. The use of derivatives will be for hedging purposes only and as approved by the IRDA.

**NAV as on 30th November 2016:** ₹ 15.04

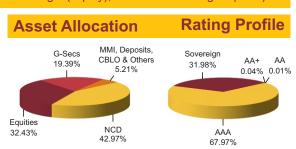
Kotak Mahindra Bank Ltd.

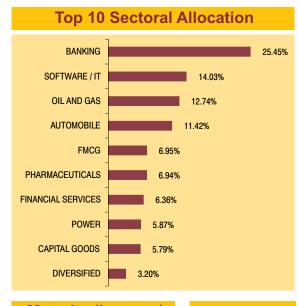
MMI, Deposits, CBLO & Others

Other Equity

FUND MANAGER: Mr. Deven Sangoi (Equity), Mr. Devendra Singhvi (Debt)

Asset held as on 30th November 2016: ₹ 2556.95 Cr	FUND MANAGER: Mr
SECURITIES	Holding
GOVERNMENT SECURITIES	19.39%
7.8% Government of India 2021 8.79% Government of India 2021 7.94% Government of India 2021 8.66% State Government of Andhra Pradesh 2021 6.65% Government of India 2023 8.56% State Government of Andhra Pradesh 2021 7.8% Government of India 2020 10.25% Government of India 2021 8.15% Government of India 2022 8.24% Government of India 2018	9.69% 4.49% 1.56% 1.01% 0.51% 0.42% 0.28% 0.21% 0.19%
Other Government Securities  CORPORATE DEBT	0.85% <b>42.97%</b>
9.57% Indian Railway Finance Corpn. Ltd. 2021 8.33% NTPC Ltd. 2021 8.44% Rural Electrification Corpn. Ltd. 2021 8.55% Power Finance Corpn. Ltd. 2021 8.54% NHPC Ltd. 2021 9.3% Power Grid Corpn. of India Ltd. 2021 9% Export Import Bank of India 2019 9.75% Larsen And Toubro Ltd. 2022 7.5% Power Finance Corpn. Ltd. 2021 9.61% Power Finance Corpn. Ltd. 2021 Other Corporate Debt	3.66% 1.99% 1.67% 1.63% 1.48% 1.29% 1.29% 1.09% 1.00% 0.93% 26.94%
Equity	32.43%
HDFC Bank Ltd. Infosys Ltd. ITC Ltd. ICICI Bank Ltd. Housing Development Finance Corpn. Ltd. Larsen And Toubro Ltd. Reliance Industries Ltd. State Bank of India Maruti Suzuki India Ltd.	2.70% 2.48% 2.25% 2.07% 2.06% 1.88% 1.72% 1.59% 1.42%

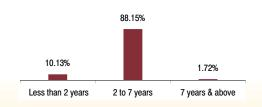








**Maturity Profile** 



#### Fund Update:

Exposure to equities has decreased to 32.43% from 40.06% and MMI has increased to 5.21% from 4.69% a MOM basis.

Foresight 5 pay fund continues to be predominantly invested in large cap stocks and highest rated fixed income instruments.

1.34%

12.90%

5.21%

#### Titanium I Fund

SFIN No.ULIF01911/12/09BSLITITAN1109



About The Fund Date of Inception: 16-Dec-09

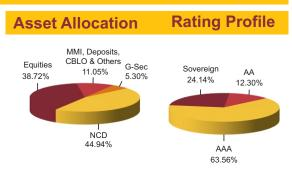
**OBJECTIVE:** To optimize the participation in an actively managed well-diversified equity portfolio of fundamentally strong blue chip companies which using debt instruments and derivatives to ensure capital protection after five years. The use of derivatives will be for hedging purposes only and as approved by the IRDA.

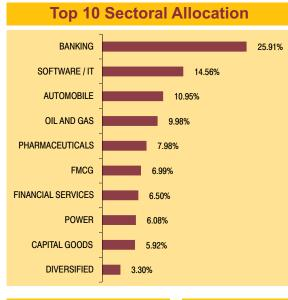
**STRATEGY:** To dynamically manage the allocation between equities and fixed income instruments, while using derivatives when necessary and for hedging purposes only. The equity investment strategy will revolve around building and actively managing a well-diversified equity portfolio of value & growth driven fundamentally strong blue chip companies by following a research-focused investment approach. On the fixed income side, investments will be made in government securities, high rated corporate bonds and money market instruments.

**NAV** as on 30th November 2016: ₹ 17.57

Asset held as on 30th November 2016: ₹ 28.22 Cr FUND MANAGER: Mr. Sumit Poddar (Equity), Mr. Devendra Singhvi (Debt)

Asset held as on 30th November 2016: ₹ 28.22 Cr	FUND MANAGER: Mr.
SECURITIES	Holding
GOVERNMENT SECURITIES	5.30%
7.8% Government of India 2020	5.30%
CORPORATE DEBT	44.94%
8.7% Power Finance Corpn. Ltd. 2020	9.31%
9.25% Power Grid Corpn. of India Ltd. 2019	7.57%
9.4% Housing Development Finance Corpn. Ltd. 2019	7.42%
8.6% Steel Authority of India Ltd. 2019	7.29%
8.55% Tata Sons Ltd. 2020	4.02%
8.76% Power Finance Corpn. Ltd. 2019	3.73%
8.37% National Bank For Agri. And Rural Development 2020	3.72%
9.63% Rural Electrification Corpn. Ltd. 2019	1.87%
Equity	38.72%
HDFC Bank Ltd.	3.31%
Infosys Ltd.	3.14%
ITC Ltd.	2.71%
Housing Development Finance Corpn. Ltd.	2.52%
ICICI Bank Ltd.	2.49%
Larsen And Toubro Ltd. Reliance Industries Ltd.	2.29% 2.09%
State Bank of India	2.09% 1.95%
Maruti Suzuki India Ltd.	1.71%
Kotak Mahindra Bank Ltd.	1.62%
Other Equity	14.89%
MMI, Deposits, CBLO & Others	11.05%



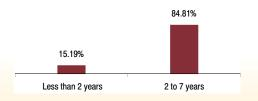






#### 6.83%

#### **Maturity Profile**



#### **Fund Update:**

Exposure to equities has decreased to 38.72% from 47.35% and MMI has increased to 11.05% from 4.89% on a MOM basis.

Titanium I fund continues to be predominantly invested in large cap stocks and highest rated fixed income instruments.

#### Titanium II Fund

SFIN No.ULIF02011/12/09BSLITITAN2109



Date of Inception: 16-Mar-10 **About The Fund** 

OBJECTIVE: To optimize the participation in an actively managed well-diversified equity portfolio of fundamentally strong blue chip companies which using debt instruments and derivatives to ensure capital protection after five years. The use of derivatives will be for hedging purposes only and as approved by the IRDA.

STRATEGY: To dynamically manage the allocation between equities and fixed incomeinstruments, while using derivatives when necessary and for hedging purposes only. The equity investment strategy will revolve around building and actively managing a well-diversified equity portfolio of value & growth driven fundamentally strong bluechip companies by following a research-focused investment approach. On the fixed income side, investments will be made in government securities, high rated corporate bonds and money market instruments.

**NAV as on 30th November 2016:** ₹ 17.08

Asset held as on 30th November 2016: ₹ 7.63 Cr

FUND MANAGER: Mr. Sumit Poddar (Equity), Mr. Devendra Singhvi (Debt)

#### **SECURITIES**

#### **GOVERNMENT SECURITIES**

8.27% Government of India 2020 7.8% Government of India 2020

#### CORPORATE DEBT

8.37% National Bank For Agri. And Rural Development 2020

8.49% NHPC Ltd. 2020

8.75% Reliance Industries Ltd. 2020

#### **Equity**

HDFC Bank Ltd.

Infosys Ltd.

ITC Ltd.

Housing Development Finance Corpn. Ltd.

ICICI Bank Ltd.

Larsen And Toubro Ltd.

Reliance Industries Ltd.

State Bank of India

Maruti Suzuki India Ltd.

Kotak Mahindra Bank Ltd.

Other Equity

#### MMI, Deposits, CBLO & Others

#### Holding

#### 21.55%

13.98% 7.56%

#### 22.14%

9.64% 6.95%

5.55%

#### 41.32%

3.47% 3.45% 2.86% 2.67% 2.63% 2.42% 2.18%

2.04%

1.79% 1.70%

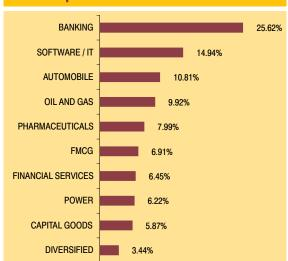
16.12%

14.98%

#### **Rating Profile Asset Allocation** MMI, Deposits, G-Secs CBLO & Others



#### **Top 10 Sectoral Allocation**



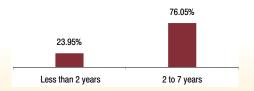
Maturity (in years)

2.71

Yield to Maturity

6.35%

#### **Maturity Profile**



#### **Fund Update:**

Exposure to equities has decreased to 41.32% from 50.42% and MMI has increased to 14.98% from 8.79% on a MOM basis.

Titanium II fund continues to be predominantly invested in large cap stocks and highest rated fixed income instruments.

#### Titanium III Fund

SFIN No.ULIF02111/12/09BSLITITAN3109



About The Fund Date of Inception: 16-Jun-10

**OBJECTIVE:** To optimize the participation in an actively managed well-diversified equity portfolio of fundamentally strong blue chip companies which using debt instruments and derivatives to ensure capital protection after five years. The use of derivatives will be for hedging purposes only and as approved by the IRDA.

**STRATEGY:** To dynamically manage the allocation between equities and fixed income instruments, while using derivatives when necessary and for hedging purposes only. The equity investment strategy will revolve around building and actively managing a well-diversified equity portfolio of value & growth driven fundamentally strong bluechip companies by following a research-focused investment approach. On the fixed income side, investments will be made in government securities, high rated corporate bonds and money market instruments.

1.89%

17.40%

15.55%

#### **NAV as on 30th November 2016:** ₹ 15.26

Kotak Mahindra Bank Ltd.

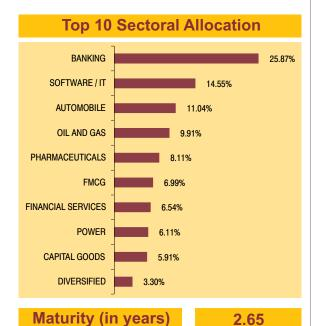
MMI, Deposits, CBLO & Others

Other Equity

A 41 11 000 N 1 0040 TO 70 0	FUND MANAGER: Mr
Asset held as on 30th November 2016: ₹ 3.78 Cr	FOND WANAGER. WI
SECURITIES	Holding
GOVERNMENT SECURITIES	14.13%
8.27% Government of India 2020	14.13%
CORPORATE DEBT	24.95%
<ul> <li>8.95% LIC Housing Finance Ltd. 2020</li> <li>8.75% Reliance Industries Ltd. 2020</li> <li>8.37% National Bank For Agri. And Rural Development 2020</li> <li>8.55% Tata Sons Ltd. 2020</li> </ul>	8.31% 5.61% 5.56% 5.47%
Equity	45.38%
HDFC Bank Ltd. Infosys Ltd. ITC Ltd. Housing Development Finance Corpn. Ltd. ICICI Bank Ltd. Larsen And Toubro Ltd. Reliance Industries Ltd. State Bank of India Maruti Suzuki India Ltd.	3.87% 3.69% 3.17% 2.97% 2.92% 2.68% 2.44% 2.27% 2.08%

## Asset Allocation Rating Profile MMI, Deposits, CBLO & Others NCD 15.55% G-Secs 14.13% Equities 45.38% Sovereign 53.02%

r. Sumit Poddar (Equity), Mr. Devendra Singhvi (Debt)





6.60%

#### Fund Update:

**Yield to Maturity** 

Exposure to equities has decreased to 45.38% from 56.71% and MMI has increased to 15.55% from 5.55% on a MOM basis.

Titanium III fund continues to be predominantly invested in large cap stocks and highest rated fixed income instruments.

#### **Pension Nourish Fund**

SFIN No.ULIF00604/03/03BSLNOURISH109



Date of Inception: 12-Mar-03 **About The Fund** 

OBJECTIVE: The objective of this Investment Fund Option is to generate consistent returns through active management of fixed income portfolio and focus on creating long-term equity portfolio, which will enhance yield of composite portfolio with minimum risk.

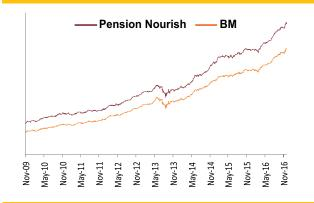
STRATEGY: To invest in fixed income securities with marginal exposure to equity up to 10% at low level of risk. This product is suitable for those who want to preserve their capital and earn steady return on investment through higher exposure to debt securities.

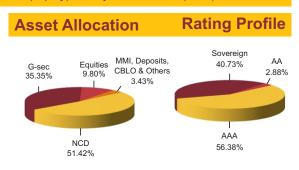
**NAV as on 30th November 2016:** ₹ 31.61

BENCHMARK: BSE 100, Crisil Composite Bond Fund Index & Crisil Liquid Fund Index

Asset held as on 30th November 2016: ₹ 12.00 Cr

FUND MANAGER: Mr. Sumit Poddar (Equity), Mr. Ajit Kumar PPB (Debt)





#### **SECURITIES**

#### **GOVERNMENT SECURITIES**

8.33% Government of India 2026 8.28% Government of India 2027 8.3% Government of India 2040

7.59% Government of India 2026

Other Corporate Debt

HDFC Bank Ltd.

#### **CORPORATE DEBT**

8.4% Nuclear Power Corpn. of India Ltd. 2028 9.04% Rural Electrification Corpn. Ltd. 2019 8.12% ONGC Mangalore Petrochemicals Limited 2019 9.81% Power Finance Corpn. Ltd. 2018 9.95% Food Corporation of India 2022 9.37% Power Finance Corpn. Ltd. 2024 10.7% Indian Railway Finance Corpn. Ltd. 2023 8.9% Steel Authority of India Ltd. 2019 9.74% Tata Sons Ltd. 2024 9.15% Export Import Bank of India 2022

Equity

Infosys Ltd. ICICI Bank I td. Larsen And Toubro Ltd. Housing Development Finance Corpn. Ltd. ITC I td. Tata Motors Ltd Kotak Mahindra Bank Ltd. Reliance Industries Ltd. Sun Pharmaceutical Inds. Ltd. Other Equity

MMI, Deposits, CBLO & Others

#### **Holding**

35.35% 14.05% 9.42% 7.35% 4.51%

51.42%

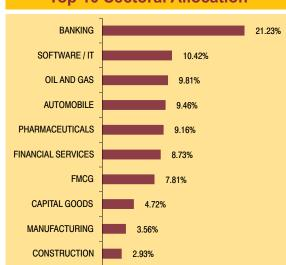
9.32% 8.82% 8.56% 5.26% 4.68% 3.75% 3.01% 2.50% 1.86% 1.84% 1.83%

9.80%

0.69% 0.68% 0.47% 0.46% 0.40% 0.37% 0.35% 0.34% 0.34% 0.29% 5.41%

3.43%

#### **Top 10 Sectoral Allocation**



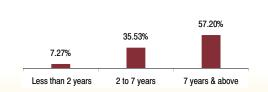
Maturity (in years)

8.44

Yield to Maturity

6.83%

#### **Maturity Profile**



#### **Fund Update:**

Exposure to equities has slightly decreased to 9.80% from 9.84% and MMI has slightly decreased to 3.43% from 3.77% on a MOM basis.

Pension nourish fund continues to be predominantly invested in highest rated fixed income instruments.

#### **Pension Growth Fund**

SFIN No.ULIF00504/03/03BSLIGROWTH109



About The Fund Date of Inception: 18-Mar-03

**OBJECTIVE:** This Investment Fund Option helps you grow your capital through enhanced returns over a medium to long term period through investments in equity and debt instruments, thereby providing a good balance between risk and return. This Investment Fund Option is suitable for those who want to earn a higher return on investment through balanced exposure to equity and debt securities.

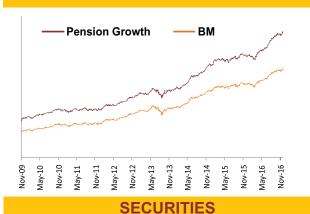
**STRATEGY:** To earn capital appreciation by maintaining diversified equity portfolio and seek to earn regular return on the fixed income portfolio by active management resulting in wealth creation for policyholders

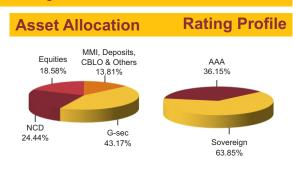
**NAV as on 30th November 2016:** ₹ 39.71

BENCHMARK: BSE 100, Crisil Composite Bond Fund Index & Crisil Liquid Fund Index

Asset held as on 30th November 2016: ₹ 29.69 Cr

FUND MANAGER: Mr. Devendra Singhvi





# GOVERNMENT SECURITIES 6.97% Government of India 2026

8.33%	Government of India	2026
8.97%	Government of India	2030
8.17%	Government of India	2044
8.24%	Government of India	2033
8.3% (	Government of India 2	2042
8.83%	Government of India	2023



43.17%
17.72%
9.47%
6.08%
6.00%
1.95%
1.00%
0.96%
24.44%
7.58%
7.40%

3.58%

2.17%

1.69%

1.10%

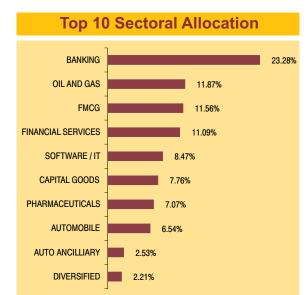
0.91%

18.58%

1.48%

1.13%

1.09%



#### **CORPORATE DEBT**

9.37% Power Finance Corpn. Ltd., 2024

9% Indiabulls Housing Finance Ltd 20198.7% Power Finance Corpn. Ltd. 20259.7% L&T Infra Debt Fund Limited 2024

Maturity (in years)



#### Yield to Maturity



#### Equity

Infosys Ltd.
Housing Development Finance Corpn. Ltd.
ITC Ltd.

Reliance Industries Ltd.
ICICI Bank Ltd.
State Bank of India
Larsen And Toubro Ltd.
Maruti Suzuki India Ltd.
Indian Oil Corpn. Ltd.

Other Equity

HDFC Bank Ltd.

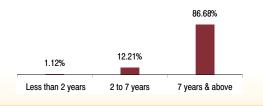
0.95%
0.91%
0.87%

0.73% 0.72% 0.67% 0.61%

9.40%

13.81%

### **Maturity Profile**



#### MMI, Deposits, CBLO & Others

#### Fund Update:

Exposure to equities has decreased to 18.58% from 20.07% and MMI has decreased to 13.81% from 18.24% on a MOM basis.

Pension growth fund continues to be predominantly invested in highest rated fixed income instruments.

#### **Pension Enrich Fund**

SFIN No.ULIF00404/03/03BSLIENRICH109



Rating Profile

19.50%

15.92%

.10%

13.25%

Date of Inception: 12-Mar-03 **About The Fund** 

OBJECTIVE: This Investment Fund Option helps build your capital and generate better returns at moderate level of risk, over a medium or long-term period through a proper balance of investment in equity and debt.

STRATEGY: To generate better return with moderate level of risk through active management of fixed income portfolio and focus on creating a long-term equity portfolio, which will enhance yield of the composite portfolio with low level of risk.

**NAV** as on 30th November 2016: ₹ 47.00

BENCHMARK: BSE 100, Crisil Composite Bond Fund Index & Crisil Liquid Fund Index

**Asset Allocation** 

BANKING

OIL AND GAS

**AUTOMOBILE** 

FINANCIAL SERVICES

**PHARMACEUTICALS** 

**AUTO ANCILLIARY** 

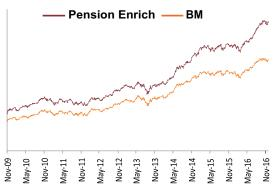
SOFTWARE / IT

MANUFACTURING

METAL

FMCG

Asset held as on 30th November 2016: ₹ 154.17 Cr FUND MANAGER: Mr. Dhrumil Shah (Equity), Mr. Ajit Kumar PPB (Debt)



#### 10.70% AA- 3.05% MMI. Deposits. Sovereign G-sec 3.18% CBLO & Others 37.98% 24.57% 3 33% 0.96% Equities NCD 44.12% 32.60% 39.50%

Holding

#### **GOVERNMENT SECURITIES** 8.28% Government of India 2027 7.59% Government of India 2026 8.3% Government of India 2042 9.15% Government of India 2024 8.6% Government of India 2028

**SECURITIES** 

24.57%
9.17%
7.03%
5.37%
1.50%
1.50%



**CBLO & Others** 

1.50%	
39.50%	
7.48%	
4.98%	
3.56%	
2.53%	
2.18%	
2.06%	
1.98%	
1.97%	
1.95%	
1.46%	
9.35%	
32.60%	
4.040/	

J		
Maturity (in	years)	8.90
Yield to Mat	turity	7.10
Ma	turity Pro	file
10.86%	28.48%	60.66%
Less than 2 years	2 to 7 years	7 years & above

**Top 10 Sectoral Allocation** 

3.09%

2.98%

	Eq
Infosys Ltd.	
ICICI Bank Ltd.	
GAIL (India) Ltd.	
Reliance Industries Ltd.	
Divis Laboratories Ltd.	
State Bank of India	
Indusind Bank Ltd.	
HDFC Bank Ltd.	
ITC Ltd.	
Tata Motors Ltd.	
Other Equity	
MMI. Depos	its

1.81% 1.34% 1.27% 1.20% 1.11% 1.09% 1.08% 0.99% 0.97% 0.95% 20.78% 3.33%

#### **Fund Update:**

Exposure to equities has decreased to 32.60% from 33.69% and MMI has decreased to 3.33% from 4.39% on a MOM basis.

Pension enrich fund continues to be predominantly invested in large cap stocks and highest rated fixed income instruments.

Figures in percentage(%)

8.01% Corporation Bank 2017

8% Axis Bank Ltd. 2017

Bharat Financial Inclusion Ltd 2017

5.57

4.17

2.23



		0.759/ State Book of Bikaner And Jainur 2010	0.55	8.95% HDFC Bank Ltd. 2022	0.55
Birla Liquid Plus Fund		9.75% State Bank of Bikaner And Jaipur 2019 9.75% State Bank of Bikaner And Jaipur 2018	0.55 0.55	9.74% Tata Sons Ltd. 2024	0.52
Corporate Debt	5.44	9.75% State Bank of Bikaner And Jaipur 2019	0.55	8.4% Power Grid Corpn. Of India Ltd. 2030	0.51
9% ICICI Home Finance Co. Ltd. 2016	3.02	9.75% State Bank of Bikaner And Jaipur 2018	0.55	8.87% Export Import Bank Of India 2022	0.51
9.06% HDB Financial Services Ltd 2016	2.42	9.75% State Bank of Bikaner And Jaipur 2018	0.55	8.2% Power Finance Corpn. Ltd. 2025	0.49
MMI, Deposits, CBLO & Others State Bank of Hyderabad 2017	<b>94.56</b> 8.30	9.75% State Bank of Bikaner And Jaipur 2019	0.55	8.14% Nuclear Power Corpn. Of India Ltd. 2027	0.42
Indusind Bank Ltd. 2017	8.29	9.75% State Bank of Bikaner And Jaipur 2020	0.55	9.37% Power Finance Corpn. Ltd. 2024	0.35
Bharat Financial Inclusion Ltd 2017	7.94	9.75% State Bank of Bikaner And Jaipur 2018	0.55	8.85% Axis Bank Ltd. 2024	0.34
L&T Infrastructure Finance Ltd. 2017	6.96	9.75% State Bank of Bikaner And Jaipur 2018	0.55	9.25% LIC Housing Finance Ltd. 2022	0.33
L&T Fincorp Ltd 2017	6.35	9.75% State Bank of Bikaner And Jaipur 2018	0.55	9.45% LIC Housing Finance Ltd. 2022	0.33
8.05% DCB Bank Limited 2017	6.05	9.75% State Bank of Bikaner And Jaipur 2018	0.55	9.5% Housing Development Finance Corpn. Ltd. 2	
7.25% HDFC Bank Ltd. 2017	6.05	9.75% State Bank of Bikaner And Jaipur 2018	0.55	10.1% Power Grid Corpn. Of India Ltd. 2022	0.11
Sundaram BNP Paribas Home Finance Ltd. 2016 Can Fin Homes Ltd. 2017	6.04 4.13	9.75% State Bank of Bikaner And Jaipur 2019	0.55	2% Tata Steel Ltd. 2022	0.08
7.9% Axis Bank Ltd. 2017	3.63	UTI Mutual Fund	0.06	MMI, Deposits, CBLO & Others	4.02
Corporation Bank 2017	3.56	SBI Mutual Fund	0.05	HDB Financial Services Ltd 2017	0.89
Kotak Mahindra Invsts. Ltd. 2017	3.49	Cash & Cash Equivalent	8.40	Birla Sunlife Mutual Fund	0.39
Bank of Maharashtra 2017	3.32	Birla Income Advantage Fund		UTI Mutual Fund	0.04
Cholamandalam Investment And Finance Co. Ltd.	2017 2.37	Billa ilicolle Advantage i ulid		Cash & Cash Equivalent	2.71
Cholamandalam Investment And Finance Co. Ltd.		Government Securities	50.55		=
HDFC Bank Ltd. 2017	2.05	7.59% Government Of India 2029	11.90	Birla Income Advantage Guarante	ed
Kotak Mahindra Invsts. Ltd. 2017 Equitas Finance Limited 2017	1.79 1.70	6.97% Government Of India 2026	9.75	Government Securities	31.29
7.9% Axis Bank Ltd. 2017	1.21	8.17% Government Of India 2044	5.15	7.35% Government Of India 2024	10.90
8% Axis Bank Ltd. 2017	1.21	8.24% Government Of India 2033 7.88% Government Of India 2030	4.62 4.33	8.83% Government Of India 2041	5.09
8% Axis Bank Ltd. 2017	1.21	7.61% Government Of India 2030	4.33	7.59% Government Of India 2029	5.05
HDB Financial Services Ltd 2017	1.16	8.21% State Government Of Rajasthan 2026	4.17	8.79% Government Of India 2021	3.86
7.4% Corporation Bank 2017	1.15	8.13% Government Of India 2045	2.38	8.13% Government Of India 2045	2.44
7.65% Corporation Bank 2017	1.15	7.59% Government Of India 2026	1.67	8.6% Government Of India 2028	2.38
SBI Mutual Fund Birla Sunlife Mutual Fund	0.69 0.64	8.83% Government Of India 2041	0.96	8.3% Government Of India 2040	1.21
UTI Mutual Fund	0.62	8.97% Government Of India 2030	0.56	8.17% Government Of India 2044	0.37
DSP Blackrock Mutual Fund	0.31	8.3% Government Of India 2040 8.28% Government Of India 2027	0.55 0.26	Corporate Debt	62.09
Cash & Cash Equivalent	1.15	Corporate Debt	<b>45.43</b>	8.12% Export Import Bank Of India 2031	5.64
Birla Assure Fund			45.45	8.14% Nuclear Power Corpn. Of India Ltd. 2026	4.47
		8.05% NTPC Ltd 2026	2 48	·	
Dilla Assare Faria		8.05% NTPC Ltd. 2026 8.85% Tata Capital Financial Services Limited 20	2.48 19 2.37	8.13% Power Grid Corpn. Of India Ltd. 2022	4.32
Government Securities	6.79		19 2.37	<ul><li>8.13% Power Grid Corpn. Of India Ltd. 2022</li><li>9.2% Cholamandalam Investment And Finance</li></ul>	4.32
	<b>6.79</b> 6.79	8.85% Tata Capital Financial Services Limited 20	19 2.37	8.13% Power Grid Corpn. Of India Ltd. 2022	
Government Securities  9.2% Government Of India 2030  Corporate Debt	6.79 <b>65.56</b>	8.85% Tata Capital Financial Services Limited 20 8.12% ONGC Mangalore Petrochemicals Limited 8.2% Power Grid Corpn. Of India Ltd. 2025 8.72% Kotak Mahindra Bank Ltd. 2022	19 2.37 2019 1.90 1.65 1.65	8.13% Power Grid Corpn. Of India Ltd. 2022 9.2% Cholamandalam Investment And Finance Co. Ltd. 2019	4.32 4.21
Government Securities  9.2% Government Of India 2030  Corporate Debt  9.81% Power Finance Corpn. Ltd. 2018	6.79 <b>65.56</b> 5.45	8.85% Tata Capital Financial Services Limited 20 8.12% ONGC Mangalore Petrochemicals Limited 8.2% Power Grid Corpn. Of India Ltd. 2025 8.72% Kotak Mahindra Bank Ltd. 2022 9.6% Hindalco Industries Ltd. 2022	19 2.37 2019 1.90 1.65 1.65 1.64	8.13% Power Grid Corpn. Of India Ltd. 2022 9.2% Cholamandalam Investment And Finance Co. Ltd. 2019 8.72% Kotak Mahindra Bank Ltd. 2022 9.13% Cholamandalam Investment And Finance Co. Ltd. 2019	4.21 3.29 3.15
Government Securities  9.2% Government Of India 2030  Corporate Debt  9.81% Power Finance Corpn. Ltd. 2018 8.12% ONGC Mangalore Petrochemicals Limited	6.79 65.56 5.45 2019 3.44	8.85% Tata Capital Financial Services Limited 20 8.12% ONGC Mangalore Petrochemicals Limited 8.2% Power Grid Corpn. Of India Ltd. 2025 8.72% Kotak Mahindra Bank Ltd. 2022 9.6% Hindalco Industries Ltd. 2022 8.45% Housing Development Finance Corpn. Ltd.	19 2.37 2019 1.90 1.65 1.65 1.64 2026 1.64	8.13% Power Grid Corpn. Of India Ltd. 2022 9.2% Cholamandalam Investment And Finance Co. Ltd. 2019 8.72% Kotak Mahindra Bank Ltd. 2022 9.13% Cholamandalam Investment And Finance Co. Ltd. 2019 8.5% Repco Home Finance Ltd 2019	4.32 4.21 3.29 3.15 3.11
Government Securities  9.2% Government Of India 2030  Corporate Debt  9.81% Power Finance Corpn. Ltd. 2018	6.79 <b>65.56</b> 5.45	8.85% Tata Capital Financial Services Limited 20 8.12% ONGC Mangalore Petrochemicals Limited 8.2% Power Grid Corpn. Of India Ltd. 2025 8.72% Kotak Mahindra Bank Ltd. 2022 9.6% Hindalco Industries Ltd. 2022 8.45% Housing Development Finance Corpn. Ltd. 8.75% Housing Development Finance Corpn. Ltd.	19 2.37 2019 1.90 1.65 1.65 1.64 2026 1.64	8.13% Power Grid Corpn. Of India Ltd. 2022 9.2% Cholamandalam Investment And Finance Co. Ltd. 2019 8.72% Kotak Mahindra Bank Ltd. 2022 9.13% Cholamandalam Investment And Finance Co. Ltd. 2019 8.5% Repco Home Finance Ltd 2019 8.5% NHPC Ltd. 2030	4.32 4.21 3.29 3.15 3.11 2.89
Government Securities 9.2% Government Of India 2030  Corporate Debt  9.81% Power Finance Corpn. Ltd. 2018 8.12% ONGC Mangalore Petrochemicals Limited 8.37% Rural Electrification Corpn. Ltd. 2020	6.79 <b>65.56</b> 5.45 2019 3.44 2.93	8.85% Tata Capital Financial Services Limited 20 8.12% ONGC Mangalore Petrochemicals Limited 8.2% Power Grid Corpn. Of India Ltd. 2025 8.72% Kotak Mahindra Bank Ltd. 2022 9.6% Hindalco Industries Ltd. 2022 8.45% Housing Development Finance Corpn. Ltd.	19 2.37 2019 1.90 1.65 1.65 1.64 2026 1.64	8.13% Power Grid Corpn. Of India Ltd. 2022 9.2% Cholamandalam Investment And Finance Co. Ltd. 2019 8.72% Kotak Mahindra Bank Ltd. 2022 9.13% Cholamandalam Investment And Finance Co. Ltd. 2019 8.5% Repco Home Finance Ltd 2019	4.32 4.21 3.29 3.15 3.11
Government Securities  9.2% Government Of India 2030  Corporate Debt  9.81% Power Finance Corpn. Ltd. 2018 8.12% ONGC Mangalore Petrochemicals Limited 8.37% Rural Electrification Corpn. Ltd. 2020 8.4% Power Grid Corpn. Of India Ltd. 2020 8.4% Larsen & Toubro Ltd. 2020 8.5% NHPC Ltd. 2019	6.79 65.56 5.45 2019 3.44 2.93 2.92 2.92 2.90	8.85% Tata Capital Financial Services Limited 20 8.12% ONGC Mangalore Petrochemicals Limited 8.2% Power Grid Corpn. Of India Ltd. 2025 8.72% Kotak Mahindra Bank Ltd. 2022 9.6% Hindalco Industries Ltd. 2022 8.45% Housing Development Finance Corpn. Ltd. 8.75% Housing Development Finance Corpn. Ltd. 9.13% Cholamandalam Investment And Finance	19 2.37 2019 1.90 1.65 1.65 1.64 2026 1.64 2021 1.62	8.13% Power Grid Corpn. Of India Ltd. 2022 9.2% Cholamandalam Investment And Finance Co. Ltd. 2019 8.72% Kotak Mahindra Bank Ltd. 2022 9.13% Cholamandalam Investment And Finance Co. Ltd. 2019 8.5% Repco Home Finance Ltd 2019 8.5% NHPC Ltd. 2030 9.25% Power Grid Corpn. Of India Ltd. 2027	4.32 4.21 3.29 3.15 3.11 2.89 2.37
Government Securities  9.2% Government Of India 2030  Corporate Debt  9.81% Power Finance Corpn. Ltd. 2018 8.12% ONGC Mangalore Petrochemicals Limited 8.37% Rural Electrification Corpn. Ltd. 2020 8.4% Power Grid Corpn. Of India Ltd. 2020 8.4% Larsen & Toubro Ltd. 2020 8.5% NHPC Ltd. 2019 8.13% Power Grid Corpn. Of India Ltd. 2020	6.79 65.56 5.45 2019 3.44 2.93 2.92 2.92 2.90 2.90	8.85% Tata Capital Financial Services Limited 20 8.12% ONGC Mangalore Petrochemicals Limited 8.2% Power Grid Corpn. Of India Ltd. 2025 8.72% Kotak Mahindra Bank Ltd. 2022 9.6% Hindalco Industries Ltd. 2022 8.45% Housing Development Finance Corpn. Ltd. 8.75% Housing Development Finance Corpn. Ltd. 9.13% Cholamandalam Investment And Finance Co. Ltd. 2019	19 2.37 2019 1.90 1.65 1.65 1.64 2026 1.64 2021 1.62	8.13% Power Grid Corpn. Of India Ltd. 2022 9.2% Cholamandalam Investment And Finance Co. Ltd. 2019 8.72% Kotak Mahindra Bank Ltd. 2022 9.13% Cholamandalam Investment And Finance Co. Ltd. 2019 8.5% Repco Home Finance Ltd 2019 8.5% NHPC Ltd. 2030 9.25% Power Grid Corpn. Of India Ltd. 2027 9.4% Rural Electrification Corpn. Ltd. 2021 8.2% Power Finance Corpn. Ltd. 2025 10.5% AU Financiers (India) Limited 2019	4.32 4.21 3.29 3.15 3.11 2.89 2.37 2.26 2.18 2.11
Government Securities  9.2% Government Of India 2030  Corporate Debt  9.81% Power Finance Corpn. Ltd. 2018 8.12% ONGC Mangalore Petrochemicals Limited 8.37% Rural Electrification Corpn. Ltd. 2020 8.4% Power Grid Corpn. Of India Ltd. 2020 8.4% Larsen & Toubro Ltd. 2020 8.5% NHPC Ltd. 2019	6.79 65.56 5.45 2019 3.44 2.93 2.92 2.92 2.90 2.90 2.86	8.85% Tata Capital Financial Services Limited 20 8.12% ONGC Mangalore Petrochemicals Limited 8.2% Power Grid Corpn. Of India Ltd. 2025 8.72% Kotak Mahindra Bank Ltd. 2022 9.6% Hindalco Industries Ltd. 2022 8.45% Housing Development Finance Corpn. Ltd. 8.75% Housing Development Finance Corpn. Ltd. 9.13% Cholamandalam Investment And Finance Co. Ltd. 2019 9.55% Hindalco Industries Ltd. 2022 8.83% Export Import Bank Of India 2023 6.99% Ultratech Cement Ltd. 2021	19 2.37 2019 1.90 1.65 1.65 1.64 2026 1.64 2021 1.62 1.26 1.23 1.18 0.93	8.13% Power Grid Corpn. Of India Ltd. 2022 9.2% Cholamandalam Investment And Finance Co. Ltd. 2019 8.72% Kotak Mahindra Bank Ltd. 2022 9.13% Cholamandalam Investment And Finance Co. Ltd. 2019 8.5% Repco Home Finance Ltd 2019 8.5% NHPC Ltd. 2030 9.25% Power Grid Corpn. Of India Ltd. 2027 9.4% Rural Electrification Corpn. Ltd. 2021 8.2% Power Finance Corpn. Ltd. 2025 10.5% AU Financiers (India) Limited 2019 8.74% Mahindra Rural Housing Finance Ltd 2019	4.32 4.21 3.29 3.15 3.11 2.89 2.37 2.26 2.18 2.11 2.08
Government Securities  9.2% Government Of India 2030  Corporate Debt  9.81% Power Finance Corpn. Ltd. 2018 8.12% ONGC Mangalore Petrochemicals Limited 8.37% Rural Electrification Corpn. Ltd. 2020 8.4% Power Grid Corpn. Of India Ltd. 2020 8.4% Larsen & Toubro Ltd. 2020 8.5% NHPC Ltd. 2019 8.13% Power Grid Corpn. Of India Ltd. 2020 8.95% Power Finance Corpn. Ltd. 2018	6.79 65.56 5.45 2019 3.44 2.93 2.92 2.92 2.90 2.90	8.85% Tata Capital Financial Services Limited 20 8.12% ONGC Mangalore Petrochemicals Limited 8.2% Power Grid Corpn. Of India Ltd. 2025 8.72% Kotak Mahindra Bank Ltd. 2022 9.6% Hindalco Industries Ltd. 2022 8.45% Housing Development Finance Corpn. Ltd. 8.75% Housing Development Finance Corpn. Ltd. 9.13% Cholamandalam Investment And Finance Co. Ltd. 2019 9.55% Hindalco Industries Ltd. 2022 8.83% Export Import Bank Of India 2023 6.99% Ultratech Cement Ltd. 2021 9.34% Rural Electrification Corpn. Ltd. 2024	19 2.37 2019 1.90 1.65 1.65 1.64 2026 1.64 2021 1.62 1.26 1.23 1.18 0.93 0.87	8.13% Power Grid Corpn. Of India Ltd. 2022 9.2% Cholamandalam Investment And Finance Co. Ltd. 2019 8.72% Kotak Mahindra Bank Ltd. 2022 9.13% Cholamandalam Investment And Finance Co. Ltd. 2019 8.5% Repco Home Finance Ltd 2019 8.5% NHPC Ltd. 2030 9.25% Power Grid Corpn. Of India Ltd. 2027 9.4% Rural Electrification Corpn. Ltd. 2021 8.2% Power Finance Corpn. Ltd. 2025 10.5% AU Financiers (India) Limited 2019 8.74% Mahindra Rural Housing Finance Ltd 2019 8.8% ICICI Home Finance Co. Ltd. 2017	4.32 4.21 3.29 3.15 3.11 2.89 2.37 2.26 2.18 2.11 2.08 2.06
Government Securities  9.2% Government Of India 2030  Corporate Debt  9.81% Power Finance Corpn. Ltd. 2018 8.12% ONGC Mangalore Petrochemicals Limited 8.37% Rural Electrification Corpn. Ltd. 2020 8.4% Power Grid Corpn. Of India Ltd. 2020 8.4% Larsen & Toubro Ltd. 2020 8.5% NHPC Ltd. 2019 8.13% Power Grid Corpn. Of India Ltd. 2020 8.95% Power Finance Corpn. Ltd. 2018 8.85% Axis Finance Limited 2019 9.13% Cholamandalam Investment And Finance Co. Ltd. 2019	6.79 65.56 5.45 2019 3.44 2.93 2.92 2.92 2.90 2.90 2.86 2.85	8.85% Tata Capital Financial Services Limited 20 8.12% ONGC Mangalore Petrochemicals Limited 8.2% Power Grid Corpn. Of India Ltd. 2025 8.72% Kotak Mahindra Bank Ltd. 2022 9.6% Hindalco Industries Ltd. 2022 8.45% Housing Development Finance Corpn. Ltd. 8.75% Housing Development Finance Corpn. Ltd. 9.13% Cholamandalam Investment And Finance Co. Ltd. 2019 9.55% Hindalco Industries Ltd. 2022 8.83% Export Import Bank Of India 2023 6.99% Ultratech Cement Ltd. 2021 9.34% Rural Electrification Corpn. Ltd. 2024 8.4% Nuclear Power Corpn. Of India Ltd. 2029	19 2.37 2019 1.90 1.65 1.65 1.64 2026 1.64 2021 1.62 1.26 1.23 1.18 0.93 0.87 0.87	8.13% Power Grid Corpn. Of India Ltd. 2022 9.2% Cholamandalam Investment And Finance Co. Ltd. 2019 8.72% Kotak Mahindra Bank Ltd. 2022 9.13% Cholamandalam Investment And Finance Co. Ltd. 2019 8.5% Repco Home Finance Ltd 2019 8.5% NHPC Ltd. 2030 9.25% Power Grid Corpn. Of India Ltd. 2027 9.4% Rural Electrification Corpn. Ltd. 2021 8.2% Power Finance Corpn. Ltd. 2025 10.5% AU Financiers (India) Limited 2019 8.74% Mahindra Rural Housing Finance Ltd 2019	4.32 4.21 3.29 3.15 3.11 2.89 2.37 2.26 2.18 2.11 2.08
Government Securities  9.2% Government Of India 2030  Corporate Debt  9.81% Power Finance Corpn. Ltd. 2018 8.12% ONGC Mangalore Petrochemicals Limited 8.37% Rural Electrification Corpn. Ltd. 2020 8.4% Power Grid Corpn. Of India Ltd. 2020 8.4% Larsen & Toubro Ltd. 2020 8.5% NHPC Ltd. 2019 8.13% Power Grid Corpn. Of India Ltd. 2020 8.95% Power Finance Corpn. Ltd. 2018 8.85% Axis Finance Limited 2019 9.13% Cholamandalam Investment And Finance Co. Ltd. 2019 8.58% Housing Development Finance Corpn. Ltd.	6.79 65.56 5.45 2019 3.44 2.93 2.92 2.92 2.90 2.90 2.86 2.85 2.85 2018 2.83	8.85% Tata Capital Financial Services Limited 20 8.12% ONGC Mangalore Petrochemicals Limited 8.2% Power Grid Corpn. Of India Ltd. 2025 8.72% Kotak Mahindra Bank Ltd. 2022 9.6% Hindalco Industries Ltd. 2022 8.45% Housing Development Finance Corpn. Ltd. 8.75% Housing Development Finance Corpn. Ltd. 9.13% Cholamandalam Investment And Finance Co. Ltd. 2019 9.55% Hindalco Industries Ltd. 2022 8.83% Export Import Bank Of India 2023 6.99% Ultratech Cement Ltd. 2021 9.34% Rural Electrification Corpn. Ltd. 2024 8.4% Nuclear Power Corpn. Of India Ltd. 2029 8.93% Power Grid Corpn. Of India Ltd. 2025	19 2.37 2019 1.90 1.65 1.65 1.64 2026 1.64 2021 1.62 1.26 1.23 1.18 0.93 0.87 0.87 0.86	8.13% Power Grid Corpn. Of India Ltd. 2022 9.2% Cholamandalam Investment And Finance Co. Ltd. 2019 8.72% Kotak Mahindra Bank Ltd. 2022 9.13% Cholamandalam Investment And Finance Co. Ltd. 2019 8.5% Repco Home Finance Ltd 2019 8.5% NHPC Ltd. 2030 9.25% Power Grid Corpn. Of India Ltd. 2027 9.4% Rural Electrification Corpn. Ltd. 2021 8.2% Power Finance Corpn. Ltd. 2025 10.5% AU Financiers (India) Limited 2019 8.74% Mahindra Rural Housing Finance Ltd 2019 8.8% ICICI Home Finance Co. Ltd. 2017 8.14% Nuclear Power Corpn. Of India Ltd. 2027	4.32 4.21 3.29 3.15 3.11 2.89 2.37 2.26 2.18 2.11 2.08 2.06 1.68
Government Securities  9.2% Government Of India 2030  Corporate Debt  9.81% Power Finance Corpn. Ltd. 2018 8.12% ONGC Mangalore Petrochemicals Limited 8.37% Rural Electrification Corpn. Ltd. 2020 8.4% Power Grid Corpn. Of India Ltd. 2020 8.4% Larsen & Toubro Ltd. 2020 8.5% NHPC Ltd. 2019 8.13% Power Grid Corpn. Of India Ltd. 2020 8.95% Power Finance Corpn. Ltd. 2018 8.85% Axis Finance Limited 2019 9.13% Cholamandalam Investment And Finance Co. Ltd. 2019	6.79 65.56 5.45 2019 3.44 2.93 2.92 2.92 2.90 2.90 2.86 2.85	8.85% Tata Capital Financial Services Limited 20 8.12% ONGC Mangalore Petrochemicals Limited 8.2% Power Grid Corpn. Of India Ltd. 2025 8.72% Kotak Mahindra Bank Ltd. 2022 9.6% Hindalco Industries Ltd. 2022 8.45% Housing Development Finance Corpn. Ltd. 8.75% Housing Development Finance Corpn. Ltd. 9.13% Cholamandalam Investment And Finance Co. Ltd. 2019 9.55% Hindalco Industries Ltd. 2022 8.83% Export Import Bank Of India 2023 6.99% Ultratech Cement Ltd. 2021 9.34% Rural Electrification Corpn. Ltd. 2024 8.4% Nuclear Power Corpn. Of India Ltd. 2029	19 2.37 2019 1.90 1.65 1.65 1.64 2026 1.64 2021 1.62 1.26 1.23 1.18 0.93 0.87 0.87	8.13% Power Grid Corpn. Of India Ltd. 2022 9.2% Cholamandalam Investment And Finance Co. Ltd. 2019 8.72% Kotak Mahindra Bank Ltd. 2022 9.13% Cholamandalam Investment And Finance Co. Ltd. 2019 8.5% Repco Home Finance Ltd 2019 8.5% NHPC Ltd. 2030 9.25% Power Grid Corpn. Of India Ltd. 2027 9.4% Rural Electrification Corpn. Ltd. 2021 8.2% Power Finance Corpn. Ltd. 2025 10.5% AU Financiers (India) Limited 2019 8.74% Mahindra Rural Housing Finance Ltd 2019 8.8% ICICI Home Finance Co. Ltd. 2017 8.14% Nuclear Power Corpn. Of India Ltd. 2027 9.36% Power Finance Corpn. Ltd. 2021 9.25% Reliance Jio Infocomm Limited 2024 8.85% Axis Bank Ltd. 2024	4.32 4.21 3.29 3.15 3.11 2.89 2.37 2.26 2.18 2.11 2.08 2.06 1.68 1.13 1.12 1.12
Government Securities  9.2% Government Of India 2030  Corporate Debt  9.81% Power Finance Corpn. Ltd. 2018 8.12% ONGC Mangalore Petrochemicals Limited 8.37% Rural Electrification Corpn. Ltd. 2020 8.4% Power Grid Corpn. Of India Ltd. 2020 8.4% Larsen & Toubro Ltd. 2020 8.5% NHPC Ltd. 2019 8.13% Power Grid Corpn. Of India Ltd. 2020 8.95% Power Finance Corpn. Ltd. 2018 8.85% Axis Finance Limited 2019 9.13% Cholamandalam Investment And Finance Co. Ltd. 2019 8.58% Housing Development Finance Corpn. Ltd. 8.5% Repco Home Finance Ltd 2019	6.79 65.56 5.45 2019 3.44 2.93 2.92 2.92 2.90 2.90 2.86 2.85 2018 2.83 2.81	8.85% Tata Capital Financial Services Limited 20 8.12% ONGC Mangalore Petrochemicals Limited 8.2% Power Grid Corpn. Of India Ltd. 2025 8.72% Kotak Mahindra Bank Ltd. 2022 9.6% Hindalco Industries Ltd. 2022 8.45% Housing Development Finance Corpn. Ltd. 8.75% Housing Development Finance Corpn. Ltd. 9.13% Cholamandalam Investment And Finance Co. Ltd. 2019 9.55% Hindalco Industries Ltd. 2022 8.83% Export Import Bank Of India 2023 6.99% Ultratech Cement Ltd. 2021 9.34% Rural Electrification Corpn. Ltd. 2024 8.4% Nuclear Power Corpn. Of India Ltd. 2029 8.93% Power Grid Corpn. Of India Ltd. 2025 8.5% NHPC Ltd. 2026	19 2.37 2019 1.90 1.65 1.65 1.64 2026 1.64 2021 1.62 1.26 1.23 1.18 0.93 0.87 0.87 0.86 0.85	8.13% Power Grid Corpn. Of India Ltd. 2022 9.2% Cholamandalam Investment And Finance Co. Ltd. 2019 8.72% Kotak Mahindra Bank Ltd. 2022 9.13% Cholamandalam Investment And Finance Co. Ltd. 2019 8.5% Repco Home Finance Ltd 2019 8.5% NHPC Ltd. 2030 9.25% Power Grid Corpn. Of India Ltd. 2027 9.4% Rural Electrification Corpn. Ltd. 2021 8.2% Power Finance Corpn. Ltd. 2021 8.2% Power Finance Corpn. Ltd. 2021 8.74% Mahindra Rural Housing Finance Ltd 2019 8.74% Mahindra Rural Housing Finance Ltd 2019 8.8% ICICI Home Finance Co. Ltd. 2017 8.14% Nuclear Power Corpn. Of India Ltd. 2027 9.36% Power Finance Corpn. Ltd. 2021 9.25% Reliance Jio Infocomm Limited 2024 8.85% Axis Bank Ltd. 2024 8.84% Power Finance Corpn. Ltd. 2023	4.32 4.21 3.29 3.15 3.11 2.89 2.37 2.26 2.18 2.11 2.08 2.06 1.68 1.13 1.12 1.11
Government Securities  9.2% Government Of India 2030  Corporate Debt  9.81% Power Finance Corpn. Ltd. 2018 8.12% ONGC Mangalore Petrochemicals Limited 8.37% Rural Electrification Corpn. Ltd. 2020 8.4% Power Grid Corpn. Of India Ltd. 2020 8.4% Larsen & Toubro Ltd. 2020 8.5% NHPC Ltd. 2019 8.13% Power Grid Corpn. Of India Ltd. 2020 8.95% Power Finance Corpn. Ltd. 2018 8.85% Axis Finance Limited 2019 9.13% Cholamandalam Investment And Finance Co. Ltd. 2019 8.58% Housing Development Finance Corpn. Ltd. 8.5% Repco Home Finance Ltd 2019 8.9% Indiabulls Housing Finance Ltd 2021 9.63% Rural Electrification Corpn. Ltd. 2019 8.7% Sundaram Finance Ltd. 2017	6.79 65.56 5.45 2019 3.44 2.93 2.92 2.92 2.90 2.90 2.86 2.85 2018 2.83 2.81 2.78	8.85% Tata Capital Financial Services Limited 20 8.12% ONGC Mangalore Petrochemicals Limited 8.2% Power Grid Corpn. Of India Ltd. 2025 8.72% Kotak Mahindra Bank Ltd. 2022 9.6% Hindalco Industries Ltd. 2022 8.45% Housing Development Finance Corpn. Ltd. 8.75% Housing Development Finance Corpn. Ltd. 9.13% Cholamandalam Investment And Finance Co. Ltd. 2019 9.55% Hindalco Industries Ltd. 2022 8.83% Export Import Bank Of India 2023 6.99% Ultratech Cement Ltd. 2021 9.34% Rural Electrification Corpn. Ltd. 2024 8.4% Nuclear Power Corpn. Of India Ltd. 2029 8.93% Power Grid Corpn. Of India Ltd. 2025 8.5% NHPC Ltd. 2026 8.4% Power Grid Corpn. Of India Ltd. 2029 8.14% Nuclear Power Corpn. Of India Ltd. 2020 8.14% Nuclear Power Corpn. Of India Ltd. 2020 8.14% Power Grid Corpn. Of India Ltd. 2020 8.4% Power Grid Corpn. Of India Ltd. 2020 8.4% Power Grid Corpn. Of India Ltd. 2020	19 2.37 2019 1.90 1.65 1.65 1.64 2026 1.64 2021 1.62 1.26 1.23 1.18 0.93 0.87 0.87 0.86 0.85 0.85 0.85 0.85	8.13% Power Grid Corpn. Of India Ltd. 2022 9.2% Cholamandalam Investment And Finance Co. Ltd. 2019 8.72% Kotak Mahindra Bank Ltd. 2022 9.13% Cholamandalam Investment And Finance Co. Ltd. 2019 8.5% Repco Home Finance Ltd 2019 8.5% NHPC Ltd. 2030 9.25% Power Grid Corpn. Of India Ltd. 2027 9.4% Rural Electrification Corpn. Ltd. 2021 8.2% Power Finance Corpn. Ltd. 2025 10.5% AU Financiers (India) Limited 2019 8.74% Mahindra Rural Housing Finance Ltd 2019 8.8% ICICI Home Finance Co. Ltd. 2017 8.14% Nuclear Power Corpn. Of India Ltd. 2027 9.36% Power Finance Corpn. Ltd. 2021 9.25% Reliance Jio Infocomm Limited 2024 8.85% Axis Bank Ltd. 2024 8.84% Power Finance Corpn. Ltd. 2023 8.37% NABARD 2020	4.32 4.21 3.29 3.15 3.11 2.89 2.37 2.26 2.18 2.11 2.08 2.06 1.68 1.13 1.12 1.12 1.11 1.08
Government Securities  9.2% Government Of India 2030  Corporate Debt  9.81% Power Finance Corpn. Ltd. 2018 8.12% ONGC Mangalore Petrochemicals Limited 8.37% Rural Electrification Corpn. Ltd. 2020 8.4% Power Grid Corpn. Of India Ltd. 2020 8.4% Larsen & Toubro Ltd. 2020 8.5% NHPC Ltd. 2019 8.13% Power Grid Corpn. Of India Ltd. 2020 8.95% Power Finance Corpn. Ltd. 2018 8.85% Axis Finance Limited 2019 9.13% Cholamandalam Investment And Finance Co. Ltd. 2019 8.58% Housing Development Finance Corpn. Ltd. 8.5% Repco Home Finance Ltd 2019 8.9% Indiabulls Housing Finance Ltd 2021 9.63% Rural Electrification Corpn. Ltd. 2019 8.7% Sundaram Finance Ltd. 2017 9.2% Cholamandalam Investment And Finance	6.79 65.56 5.45 2019 3.44 2.93 2.92 2.90 2.90 2.86 2.85 2.85 2018 2.83 2.81 2.78 2.65 2.08	8.85% Tata Capital Financial Services Limited 20 8.12% ONGC Mangalore Petrochemicals Limited 8.2% Power Grid Corpn. Of India Ltd. 2025 8.72% Kotak Mahindra Bank Ltd. 2022 9.6% Hindalco Industries Ltd. 2022 8.45% Housing Development Finance Corpn. Ltd. 8.75% Housing Development Finance Corpn. Ltd. 9.13% Cholamandalam Investment And Finance Co. Ltd. 2019 9.55% Hindalco Industries Ltd. 2022 8.83% Export Import Bank Of India 2023 6.99% Ultratech Cement Ltd. 2021 9.34% Rural Electrification Corpn. Ltd. 2024 8.4% Nuclear Power Corpn. Of India Ltd. 2029 8.93% Power Grid Corpn. Of India Ltd. 2025 8.5% NHPC Ltd. 2026 8.4% Power Grid Corpn. Of India Ltd. 2029 8.14% Nuclear Power Corpn. Of India Ltd. 2020 8.4% Power Grid Corpn. Of India Ltd. 202	19 2.37 2019 1.90 1.65 1.65 1.64 2026 1.64 2021 1.62 1.26 1.23 1.18 0.93 0.87 0.87 0.86 0.85 0.85 0.85 0.85 0.85	8.13% Power Grid Corpn. Of India Ltd. 2022 9.2% Cholamandalam Investment And Finance Co. Ltd. 2019 8.72% Kotak Mahindra Bank Ltd. 2022 9.13% Cholamandalam Investment And Finance Co. Ltd. 2019 8.5% Repco Home Finance Ltd 2019 8.5% NHPC Ltd. 2030 9.25% Power Grid Corpn. Of India Ltd. 2027 9.4% Rural Electrification Corpn. Ltd. 2021 8.2% Power Finance Corpn. Ltd. 2021 8.2% Power Finance Corpn. Ltd. 2021 8.74% Mahindra Rural Housing Finance Ltd 2019 8.74% Mahindra Rural Housing Finance Ltd 2019 8.8% ICICI Home Finance Co. Ltd. 2017 8.14% Nuclear Power Corpn. Of India Ltd. 2027 9.36% Power Finance Corpn. Ltd. 2021 9.25% Reliance Jio Infocomm Limited 2024 8.85% Axis Bank Ltd. 2024 8.84% Power Finance Corpn. Ltd. 2023	4.32 4.21 3.29 3.15 3.11 2.89 2.37 2.26 2.18 2.11 2.08 2.06 1.68 1.13 1.12 1.11
Government Securities  9.2% Government Of India 2030  Corporate Debt  9.81% Power Finance Corpn. Ltd. 2018 8.12% ONGC Mangalore Petrochemicals Limited 8.37% Rural Electrification Corpn. Ltd. 2020 8.4% Power Grid Corpn. Of India Ltd. 2020 8.4% Larsen & Toubro Ltd. 2020 8.5% NHPC Ltd. 2019 8.13% Power Grid Corpn. Of India Ltd. 2020 8.95% Power Finance Corpn. Ltd. 2018 8.85% Axis Finance Limited 2019 9.13% Cholamandalam Investment And Finance Co. Ltd. 2019 8.58% Housing Development Finance Corpn. Ltd. 8.5% Repco Home Finance Ltd 2019 8.9% Indiabulls Housing Finance Ltd 2021 9.63% Rural Electrification Corpn. Ltd. 2019 8.7% Sundaram Finance Ltd. 2017	6.79 65.56 5.45 2019 3.44 2.93 2.92 2.92 2.90 2.90 2.86 2.85 2018 2.83 2.81 2.78 2.65	8.85% Tata Capital Financial Services Limited 20 8.12% ONGC Mangalore Petrochemicals Limited 8.2% Power Grid Corpn. Of India Ltd. 2025 8.72% Kotak Mahindra Bank Ltd. 2022 9.6% Hindalco Industries Ltd. 2022 9.6% Housing Development Finance Corpn. Ltd. 8.75% Housing Development Finance Corpn. Ltd. 9.13% Cholamandalam Investment And Finance Co. Ltd. 2019 9.55% Hindalco Industries Ltd. 2022 8.83% Export Import Bank Of India 2023 6.99% Ultratech Cement Ltd. 2021 9.34% Rural Electrification Corpn. Ltd. 2024 8.4% Nuclear Power Corpn. Of India Ltd. 2029 8.93% Power Grid Corpn. Of India Ltd. 2025 8.5% NHPC Ltd. 2026 8.4% Power Grid Corpn. Of India Ltd. 2029 8.14% Nuclear Power Corpn. Of India Ltd. 2020 8.4% Power Grid Corpn. Of India Ltd. 2027 8.4% Power Grid Corpn. Of India Ltd. 2027 8.4% Power Grid Corpn. Of India Ltd. 2026	19 2.37 2019 1.90 1.65 1.65 1.64 2026 1.64 2021 1.62 1.26 1.23 1.18 0.93 0.87 0.86 0.85 0.85 0.85 0.85 0.84 0.84	8.13% Power Grid Corpn. Of India Ltd. 2022 9.2% Cholamandalam Investment And Finance Co. Ltd. 2019 8.72% Kotak Mahindra Bank Ltd. 2022 9.13% Cholamandalam Investment And Finance Co. Ltd. 2019 8.5% Repco Home Finance Ltd 2019 8.5% Repco Home Finance Ltd 2019 8.5% NHPC Ltd. 2030 9.25% Power Grid Corpn. Of India Ltd. 2027 9.4% Rural Electrification Corpn. Ltd. 2021 8.2% Power Finance Corpn. Ltd. 2025 10.5% AU Financiers (India) Limited 2019 8.74% Mahindra Rural Housing Finance Ltd 2019 8.8% ICICI Home Finance Co. Ltd. 2017 8.14% Nuclear Power Corpn. Of India Ltd. 2027 9.36% Power Finance Corpn. Ltd. 2021 9.25% Reliance Jio Infocomm Limited 2024 8.85% Axis Bank Ltd. 2024 8.84% Power Finance Corpn. Ltd. 2023 8.37% NABARD 2020 8.4% Larsen & Toubro Ltd. 2020 9.44% LIC Housing Finance Ltd. 2019 8.51% India Infradebt Ltd. 2021	4.32 4.21 3.29 3.15 3.11 2.89 2.37 2.26 2.18 2.11 2.08 2.06 1.68 1.13 1.12 1.11 1.08 1.08 1.08 1.08
Government Securities  9.2% Government Of India 2030  Corporate Debt  9.81% Power Finance Corpn. Ltd. 2018 8.12% ONGC Mangalore Petrochemicals Limited 8.37% Rural Electrification Corpn. Ltd. 2020 8.4% Power Grid Corpn. Of India Ltd. 2020 8.4% Larsen & Toubro Ltd. 2020 8.5% NHPC Ltd. 2019 8.13% Power Grid Corpn. Of India Ltd. 2020 8.95% Power Finance Corpn. Ltd. 2018 8.85% Axis Finance Limited 2019 9.13% Cholamandalam Investment And Finance Co. Ltd. 2019 8.58% Housing Development Finance Corpn. Ltd. 8.5% Repco Home Finance Ltd 2019 9.63% Rural Electrification Corpn. Ltd. 2019 8.7% Sundaram Finance Ltd. 2017 9.2% Cholamandalam Investment And Finance Co. Ltd. 2019	6.79 65.56 5.45 2019 3.44 2.93 2.92 2.90 2.90 2.86 2.85 2018 2.83 2.81 2.78 2.65 2.08 2.00 1.76	8.85% Tata Capital Financial Services Limited 20 8.12% ONGC Mangalore Petrochemicals Limited 8.2% Power Grid Corpn. Of India Ltd. 2025 8.72% Kotak Mahindra Bank Ltd. 2022 9.6% Hindalco Industries Ltd. 2022 9.6% Housing Development Finance Corpn. Ltd. 8.75% Housing Development Finance Corpn. Ltd. 9.13% Cholamandalam Investment And Finance Co. Ltd. 2019 9.55% Hindalco Industries Ltd. 2022 8.83% Export Import Bank Of India 2023 6.99% Ultratech Cement Ltd. 2021 9.34% Rural Electrification Corpn. Ltd. 2024 8.4% Nuclear Power Corpn. Of India Ltd. 2029 8.93% Power Grid Corpn. Of India Ltd. 2025 8.5% NHPC Ltd. 2026 8.4% Power Grid Corpn. Of India Ltd. 2029 8.14% Nuclear Power Corpn. Of India Ltd. 2020 8.4% Power Grid Corpn. Of India Ltd. 2021 8.5% NHPC Ltd. 2025	19 2.37 2019 1.90 1.65 1.65 1.64 2026 1.64 2021 1.62 1.26 1.23 1.18 0.93 0.87 0.86 0.85 0.85 0.85 0.85 0.84 0.84	8.13% Power Grid Corpn. Of India Ltd. 2022 9.2% Cholamandalam Investment And Finance Co. Ltd. 2019 8.72% Kotak Mahindra Bank Ltd. 2022 9.13% Cholamandalam Investment And Finance Co. Ltd. 2019 8.5% Repco Home Finance Ltd 2019 8.5% NHPC Ltd. 2030 9.25% Power Grid Corpn. Of India Ltd. 2027 9.4% Rural Electrification Corpn. Ltd. 2021 8.2% Power Finance Corpn. Ltd. 2025 10.5% AU Financiers (India) Limited 2019 8.74% Mahindra Rural Housing Finance Ltd 2019 8.8% ICICI Home Finance Co. Ltd. 2017 8.14% Nuclear Power Corpn. Of India Ltd. 2027 9.36% Power Finance Corpn. Ltd. 2021 9.25% Reliance Jio Infocomm Limited 2024 8.85% Axis Bank Ltd. 2024 8.85% Axis Bank Ltd. 2024 8.84% Power Finance Corpn. Ltd. 2023 8.37% NABARD 2020 8.4% Larsen & Toubro Ltd. 2020 9.44% LIC Housing Finance Ltd. 2019 8.51% India Infradebt Ltd 2021 8.49% L&T Infra Debt Fund Limited 2025	4.32 4.21 3.29 3.15 3.11 2.89 2.37 2.26 2.18 2.11 2.08 2.06 1.68 1.13 1.12 1.11 1.08 1.08 1.08 1.08 1.06 1.05
Government Securities  9.2% Government Of India 2030  Corporate Debt  9.81% Power Finance Corpn. Ltd. 2018 8.12% ONGC Mangalore Petrochemicals Limited 8.37% Rural Electrification Corpn. Ltd. 2020 8.4% Power Grid Corpn. Of India Ltd. 2020 8.4% Larsen & Toubro Ltd. 2020 8.5% NHPC Ltd. 2019 8.13% Power Grid Corpn. Of India Ltd. 2020 8.95% Power Finance Corpn. Ltd. 2018 8.85% Axis Finance Limited 2019 9.13% Cholamandalam Investment And Finance Co. Ltd. 2019 8.58% Housing Development Finance Corpn. Ltd. 8.5% Repco Home Finance Ltd 2019 8.9% Indiabulls Housing Finance Ltd 2021 9.63% Rural Electrification Corpn. Ltd. 2019 8.7% Sundaram Finance Ltd. 2017 9.2% Cholamandalam Investment And Finance Co. Ltd. 2019 8.37% NABARD 2020 8.74% Mahindra Rural Housing Finance Ltd 2015 6.99% Ultratech Cement Ltd. 2021	6.79 65.56 5.45 2019 3.44 2.93 2.92 2.90 2.90 2.86 2.85 2018 2.83 2.81 2.78 2.65 2.08 2.00 1.76 9 1.68	8.85% Tata Capital Financial Services Limited 20 8.12% ONGC Mangalore Petrochemicals Limited 8.2% Power Grid Corpn. Of India Ltd. 2025 8.72% Kotak Mahindra Bank Ltd. 2022 9.6% Hindalco Industries Ltd. 2022 9.6% Housing Development Finance Corpn. Ltd. 8.75% Housing Development Finance Corpn. Ltd. 9.13% Cholamandalam Investment And Finance Co. Ltd. 2019 9.55% Hindalco Industries Ltd. 2022 8.83% Export Import Bank Of India 2023 6.99% Ultratech Cement Ltd. 2021 9.34% Rural Electrification Corpn. Ltd. 2024 8.4% Nuclear Power Corpn. Of India Ltd. 2029 8.93% Power Grid Corpn. Of India Ltd. 2025 8.5% NHPC Ltd. 2026 8.4% Power Grid Corpn. Of India Ltd. 2029 8.14% Nuclear Power Corpn. Of India Ltd. 2020 8.4% Power Grid Corpn. Of India Ltd. 2027 8.4% Power Grid Corpn. Of India Ltd. 2027 8.4% Power Grid Corpn. Of India Ltd. 2026	19 2.37 2019 1.90 1.65 1.65 1.64 2026 1.64 2021 1.62 1.26 1.23 1.18 0.93 0.87 0.86 0.85 0.85 0.85 0.85 0.84 0.84	8.13% Power Grid Corpn. Of India Ltd. 2022 9.2% Cholamandalam Investment And Finance Co. Ltd. 2019 8.72% Kotak Mahindra Bank Ltd. 2022 9.13% Cholamandalam Investment And Finance Co. Ltd. 2019 8.5% Repco Home Finance Ltd 2019 8.5% NHPC Ltd. 2030 9.25% Power Grid Corpn. Of India Ltd. 2027 9.4% Rural Electrification Corpn. Ltd. 2021 8.2% Power Finance Corpn. Ltd. 2025 10.5% AU Financiers (India) Limited 2019 8.74% Mahindra Rural Housing Finance Ltd 2019 8.8% ICICI Home Finance Co. Ltd. 2017 8.14% Nuclear Power Corpn. Of India Ltd. 2027 9.36% Power Finance Corpn. Ltd. 2021 9.25% Reliance Jio Infocomm Limited 2024 8.85% Axis Bank Ltd. 2024 8.84% Power Finance Corpn. Ltd. 2023 8.37% NABARD 2020 8.4% Larsen & Toubro Ltd. 2020 9.44% LIC Housing Finance Ltd. 2019 8.51% India Infradebt Ltd. 2021 8.49% L&T Infra Debt Fund Limited 2025 9% Indiabulls Housing Finance Ltd. 2019	4.32 4.21 3.29 3.15 3.11 2.89 2.37 2.26 2.18 2.11 2.08 2.06 1.68 1.13 1.12 1.11 1.08 1.08 1.08 1.08 1.06 1.05 1.03
Government Securities  9.2% Government Of India 2030  Corporate Debt  9.81% Power Finance Corpn. Ltd. 2018 8.12% ONGC Mangalore Petrochemicals Limited 8.37% Rural Electrification Corpn. Ltd. 2020 8.4% Power Grid Corpn. Of India Ltd. 2020 8.4% Larsen & Toubro Ltd. 2020 8.5% NHPC Ltd. 2019 8.13% Power Grid Corpn. Of India Ltd. 2020 8.95% Power Finance Corpn. Ltd. 2018 8.85% Axis Finance Limited 2019 9.13% Cholamandalam Investment And Finance Co. Ltd. 2019 8.58% Housing Development Finance Corpn. Ltd. 8.5% Repco Home Finance Ltd 2019 8.9% Indiabulls Housing Finance Ltd 2021 9.63% Rural Electrification Corpn. Ltd. 2019 8.7% Sundaram Finance Ltd. 2017 9.2% Cholamandalam Investment And Finance Co. Ltd. 2019 8.37% NABARD 2020 8.74% Mahindra Rural Housing Finance Ltd 2015 6.99% Ultratech Cement Ltd. 2021 9.3% Power Grid Corpn. Of India Ltd. 2018	6.79 65.56 5.45 2019 3.44 2.93 2.92 2.90 2.90 2.86 2.85 2018 2.83 2.81 2.78 2.65 2.08 2.00 1.76 1.69 1.68 1.45	8.85% Tata Capital Financial Services Limited 20 8.12% ONGC Mangalore Petrochemicals Limited 8.2% Power Grid Corpn. Of India Ltd. 2025 8.72% Kotak Mahindra Bank Ltd. 2022 9.6% Hindalco Industries Ltd. 2022 9.6% Housing Development Finance Corpn. Ltd. 8.75% Housing Development Finance Corpn. Ltd. 9.13% Cholamandalam Investment And Finance Co. Ltd. 2019 9.55% Hindalco Industries Ltd. 2022 8.83% Export Import Bank Of India 2023 6.99% Ultratech Cement Ltd. 2021 9.34% Rural Electrification Corpn. Ltd. 2024 8.4% Nuclear Power Corpn. Of India Ltd. 2029 8.93% Power Grid Corpn. Of India Ltd. 2025 8.5% NHPC Ltd. 2026 8.4% Power Grid Corpn. Of India Ltd. 2029 8.14% Nuclear Power Corpn. Of India Ltd. 2020 8.4% Power Grid Corpn. Of India Ltd. 2021 8.4% Power Grid Corpn. Of India Ltd. 2020 8.4% Power Grid Corpn. Of India Ltd. 2020 8.5% NHPC Ltd. 2025 9.25% Reliance Jio Infocomm Limited 2024	19 2.37 2019 1.90 1.65 1.65 1.64 2026 1.64 2021 1.62 1.26 1.23 1.18 0.93 0.87 0.87 0.85 0.85 0.85 0.85 0.84 0.84 0.84	8.13% Power Grid Corpn. Of India Ltd. 2022 9.2% Cholamandalam Investment And Finance Co. Ltd. 2019 8.72% Kotak Mahindra Bank Ltd. 2022 9.13% Cholamandalam Investment And Finance Co. Ltd. 2019 8.5% Repco Home Finance Ltd 2019 8.5% NHPC Ltd. 2030 9.25% Power Grid Corpn. Of India Ltd. 2027 9.4% Rural Electrification Corpn. Ltd. 2021 8.2% Power Finance Corpn. Ltd. 2025 10.5% AU Financiers (India) Limited 2019 8.74% Mahindra Rural Housing Finance Ltd 2019 8.8% ICICI Home Finance Co. Ltd. 2017 8.14% Nuclear Power Corpn. Of India Ltd. 2027 9.36% Power Finance Corpn. Ltd. 2021 9.25% Reliance Jio Infocomm Limited 2024 8.85% Axis Bank Ltd. 2024 8.85% Axis Bank Ltd. 2024 8.84% Power Finance Corpn. Ltd. 2023 8.37% NABARD 2020 8.4% Larsen & Toubro Ltd. 2020 9.44% LIC Housing Finance Ltd. 2019 8.51% India Infradebt Ltd 2021 8.49% L&T Infra Debt Fund Limited 2025	4.32 4.21 3.29 3.15 3.11 2.89 2.37 2.26 2.18 2.11 2.08 2.06 1.68 1.13 1.12 1.11 1.08 1.08 1.08 1.08 1.06 1.05
Government Securities  9.2% Government Of India 2030  Corporate Debt  9.81% Power Finance Corpn. Ltd. 2018 8.12% ONGC Mangalore Petrochemicals Limited 8.37% Rural Electrification Corpn. Ltd. 2020 8.4% Power Grid Corpn. Of India Ltd. 2020 8.4% Larsen & Toubro Ltd. 2020 8.5% NHPC Ltd. 2019 8.13% Power Grid Corpn. Of India Ltd. 2020 8.95% Power Finance Corpn. Ltd. 2018 8.85% Axis Finance Limited 2019 9.13% Cholamandalam Investment And Finance Co. Ltd. 2019 8.58% Housing Development Finance Corpn. Ltd. 8.5% Repco Home Finance Ltd 2019 8.9% Indiabulls Housing Finance Ltd 2021 9.63% Rural Electrification Corpn. Ltd. 2019 8.7% Sundaram Finance Ltd. 2017 9.2% Cholamandalam Investment And Finance Co. Ltd. 2019 8.37% NABARD 2020 8.74% Mahindra Rural Housing Finance Ltd 2015 6.99% Ultratech Cement Ltd. 2021	6.79 65.56 5.45 2019 3.44 2.93 2.92 2.90 2.90 2.86 2.85 2018 2.83 2.81 2.78 2.65 2.08 2.00 1.76 9 1.68	8.85% Tata Capital Financial Services Limited 20 8.12% ONGC Mangalore Petrochemicals Limited 8.2% Power Grid Corpn. Of India Ltd. 2025 8.72% Kotak Mahindra Bank Ltd. 2022 9.6% Hindalco Industries Ltd. 2022 8.45% Housing Development Finance Corpn. Ltd. 8.75% Housing Development Finance Corpn. Ltd. 9.13% Cholamandalam Investment And Finance Co. Ltd. 2019 9.55% Hindalco Industries Ltd. 2022 8.83% Export Import Bank Of India 2023 6.99% Ultratech Cement Ltd. 2021 9.34% Rural Electrification Corpn. Ltd. 2024 8.4% Nuclear Power Corpn. Of India Ltd. 2029 8.93% Power Grid Corpn. Of India Ltd. 2025 8.5% NHPC Ltd. 2026 8.4% Power Grid Corpn. Of India Ltd. 2029 8.14% Nuclear Power Corpn. Of India Ltd. 2020 8.4% Power Grid Corpn. Of India Ltd. 2021 8.5% NHPC Ltd. 2025 9.25% Reliance Jio Infocomm Limited 2024 9.39% Power Finance Corpn. Ltd. 2024 8.44% Housing Development Finance Corpn. Ltd.	19 2.37 2019 1.90 1.65 1.65 1.64 2026 1.64 2021 1.62 1.26 1.23 1.18 0.93 0.87 0.87 0.85 0.85 0.85 0.85 0.85 0.84 0.84 0.84 0.84	8.13% Power Grid Corpn. Of India Ltd. 2022 9.2% Cholamandalam Investment And Finance Co. Ltd. 2019 8.72% Kotak Mahindra Bank Ltd. 2022 9.13% Cholamandalam Investment And Finance Co. Ltd. 2019 8.5% Repco Home Finance Ltd 2019 8.5% NHPC Ltd. 2030 9.25% Power Grid Corpn. Of India Ltd. 2027 9.4% Rural Electrification Corpn. Ltd. 2021 8.2% Power Finance Corpn. Ltd. 2025 10.5% AU Financiers (India) Limited 2019 8.74% Mahindra Rural Housing Finance Ltd 2019 8.8% ICICI Home Finance Co. Ltd. 2017 8.14% Nuclear Power Corpn. Of India Ltd. 2027 9.36% Power Finance Corpn. Ltd. 2021 9.25% Reliance Jio Infocomm Limited 2024 8.85% Axis Bank Ltd. 2024 8.84% Power Finance Corpn. Ltd. 2023 8.37% NABARD 2020 8.4% Larsen & Toubro Ltd. 2020 9.44% LIC Housing Finance Ltd. 2019 8.51% India Infradebt Ltd. 2021 8.49% L&T Infra Debt Fund Limited 2025 9% Indiabulls Housing Finance Ltd. 2019 9.23% LIC Housing Finance Ltd. 2029	4.32 4.21 3.29 3.15 3.11 2.89 2.37 2.26 2.18 2.11 2.08 2.06 1.68 1.13 1.12 1.11 1.08 1.08 1.08 1.08 1.08 1.06 1.05 1.03 0.78
Government Securities  9.2% Government Of India 2030  Corporate Debt  9.81% Power Finance Corpn. Ltd. 2018 8.12% ONGC Mangalore Petrochemicals Limited 8.37% Rural Electrification Corpn. Ltd. 2020 8.4% Power Grid Corpn. Of India Ltd. 2020 8.4% Larsen & Toubro Ltd. 2020 8.5% NHPC Ltd. 2019 8.13% Power Grid Corpn. Of India Ltd. 2020 8.95% Power Finance Corpn. Ltd. 2018 8.85% Axis Finance Limited 2019 9.13% Cholamandalam Investment And Finance Co. Ltd. 2019 8.58% Housing Development Finance Corpn. Ltd. 8.5% Repco Home Finance Ltd 2019 8.5% Rylindiabulls Housing Finance Ltd 2021 9.63% Rural Electrification Corpn. Ltd. 2019 8.7% Sundaram Finance Ltd. 2017 9.2% Cholamandalam Investment And Finance Co. Ltd. 2019 8.37% NABARD 2020 8.74% Mahindra Rural Housing Finance Ltd 2015 6.99% Ultratech Cement Ltd. 2021 9.3% Power Grid Corpn. Of India Ltd. 2018 10.5% AU Financiers (India) Limited 2019 9.48% Rural Electrification Corpn. Ltd. 2021	6.79 65.56 5.45 2019 3.44 2.93 2.92 2.90 2.90 2.86 2.85 2018 2.85 2018 2.83 2.81 2.78 2.65 2.08 2.00 1.76 1.69 1.68 1.45 1.43 1.23 1.17	8.85% Tata Capital Financial Services Limited 20 8.12% ONGC Mangalore Petrochemicals Limited 8.2% Power Grid Corpn. Of India Ltd. 2025 8.72% Kotak Mahindra Bank Ltd. 2022 9.6% Hindalco Industries Ltd. 2022 8.45% Housing Development Finance Corpn. Ltd. 8.75% Housing Development Finance Corpn. Ltd. 9.13% Cholamandalam Investment And Finance Co. Ltd. 2019 9.55% Hindalco Industries Ltd. 2022 8.83% Export Import Bank Of India 2023 6.99% Ultratech Cement Ltd. 2021 9.34% Rural Electrification Corpn. Ltd. 2024 8.4% Nuclear Power Corpn. Of India Ltd. 2029 8.93% Power Grid Corpn. Of India Ltd. 2025 8.5% NHPC Ltd. 2026 8.4% Power Grid Corpn. Of India Ltd. 2029 8.14% Nuclear Power Corpn. Of India Ltd. 2020 8.4% Power Grid Corpn. Of India Ltd. 2020 8.4% Power Grid Corpn. Of India Ltd. 2021 8.5% NHPC Ltd. 2025 9.25% Reliance Jio Infocomm Limited 2024 9.39% Power Finance Corpn. Ltd. 2029 8.65% Power Finance Corpn. Ltd. 2024 8.44% Housing Development Finance Corpn. Ltd. 8.65% India Infradebt Ltd. 2026	19 2.37 2019 1.90 1.65 1.65 1.64 2026 1.64 2021 1.62 1.26 1.23 1.18 0.93 0.87 0.87 0.86 0.85 0.85 0.85 0.85 0.84 0.84 0.84 0.84 0.84 0.84 2026 0.82 0.82	8.13% Power Grid Corpn. Of India Ltd. 2022 9.2% Cholamandalam Investment And Finance Co. Ltd. 2019 8.72% Kotak Mahindra Bank Ltd. 2022 9.13% Cholamandalam Investment And Finance Co. Ltd. 2019 8.5% Repco Home Finance Ltd 2019 8.5% NHPC Ltd. 2030 9.25% Power Grid Corpn. Of India Ltd. 2027 9.4% Rural Electrification Corpn. Ltd. 2021 8.2% Power Finance Corpn. Ltd. 2025 10.5% AU Financiers (India) Limited 2019 8.74% Mahindra Rural Housing Finance Ltd 2019 8.8% ICICI Home Finance Co. Ltd. 2017 8.14% Nuclear Power Corpn. Of India Ltd. 2027 9.36% Power Finance Corpn. Ltd. 2021 9.25% Reliance Jio Infocomm Limited 2024 8.85% Axis Bank Ltd. 2024 8.84% Power Finance Corpn. Ltd. 2023 8.37% NABARD 2020 8.4% Larsen & Toubro Ltd. 2020 9.44% LIC Housing Finance Ltd. 2019 8.51% India Infradebt Ltd 2021 8.49% L&T Infra Debt Fund Limited 2025 9% Indiabulls Housing Finance Ltd. 2019 9.23% LIC Housing Finance Ltd. 2022 9.81% Power Finance Corpn. Ltd. 2023 9.81% Power Finance Corpn. Ltd. 2023 9.48% Rural Electrification Corpn. Ltd. 2023	4.32  4.21 3.29  3.15 3.11 2.89 2.37 2.26 2.18 2.11 2.08 2.06 1.68 1.13 1.12 1.11 1.08 1.08 1.08 1.06 1.05 1.03 0.78 0.76 0.62 0.57
Government Securities  9.2% Government Of India 2030  Corporate Debt  9.81% Power Finance Corpn. Ltd. 2018 8.12% ONGC Mangalore Petrochemicals Limited 8.37% Rural Electrification Corpn. Ltd. 2020 8.4% Power Grid Corpn. Of India Ltd. 2020 8.4% Larsen & Toubro Ltd. 2020 8.5% NHPC Ltd. 2019 8.13% Power Grid Corpn. Of India Ltd. 2020 8.95% Power Finance Corpn. Ltd. 2018 8.85% Axis Finance Limited 2019 9.13% Cholamandalam Investment And Finance Co. Ltd. 2019 8.58% Housing Development Finance Corpn. Ltd. 8.5% Repco Home Finance Ltd 2019 8.9% Indiabulls Housing Finance Ltd 2021 9.63% Rural Electrification Corpn. Ltd. 2019 8.7% Sundaram Finance Ltd. 2017 9.2% Cholamandalam Investment And Finance Co. Ltd. 2019 8.37% NABARD 2020 8.74% Mahindra Rural Housing Finance Ltd 2015 6.99% Ultratech Cement Ltd. 2021 9.3% Power Grid Corpn. Of India Ltd. 2018 10.5% AU Financiers (India) Limited 2019 9.48% Rural Electrification Corpn. Ltd. 2021 9% LIC Housing Finance Ltd. 2020 9.97% HDB Financial Services Ltd 2018	6.79 65.56 5.45 2019 3.44 2.93 2.92 2.90 2.90 2.86 2.85 2018 2.85 2018 2.81 2.78 2.65 2.08 2.00 1.76 1.69 1.68 1.45 1.43 1.23 1.17 1.17	8.85% Tata Capital Financial Services Limited 20 8.12% ONGC Mangalore Petrochemicals Limited 8.2% Power Grid Corpn. Of India Ltd. 2025 8.72% Kotak Mahindra Bank Ltd. 2022 9.6% Hindalco Industries Ltd. 2022 9.6% Housing Development Finance Corpn. Ltd. 8.75% Housing Development Finance Corpn. Ltd. 9.13% Cholamandalam Investment And Finance Co. Ltd. 2019 9.55% Hindalco Industries Ltd. 2022 8.83% Export Import Bank Of India 2023 6.99% Ultratech Cement Ltd. 2021 9.34% Rural Electrification Corpn. Ltd. 2024 8.4% Nuclear Power Corpn. Of India Ltd. 2029 8.93% Power Grid Corpn. Of India Ltd. 2025 8.5% NHPC Ltd. 2026 8.4% Power Grid Corpn. Of India Ltd. 2029 8.14% Nuclear Power Corpn. Of India Ltd. 2029 8.4% Power Grid Corpn. Of India Ltd. 2020 8.4% Power Grid Corpn. Of India Ltd. 2021 8.4% Power Grid Corpn. Of India Ltd. 2021 8.4% Power Grid Corpn. Of India Ltd. 2021 8.5% NHPC Ltd. 2025 9.25% Reliance Jio Infocomm Limited 2024 9.39% Power Finance Corpn. Ltd. 2024 8.44% Housing Development Finance Corpn. Ltd. 8.65% India Infradebt Ltd. 2026 8.13% Power Grid Corpn. Of India Ltd. 2021	19 2.37 2019 1.90 1.65 1.65 1.64 2026 1.64 2021 1.62 1.26 1.23 1.18 0.93 0.87 0.87 0.86 0.85 0.85 0.85 0.85 0.84 0.84 0.84 0.84 0.84 0.84 2026 0.82 0.82 0.81	8.13% Power Grid Corpn. Of India Ltd. 2022 9.2% Cholamandalam Investment And Finance Co. Ltd. 2019 8.72% Kotak Mahindra Bank Ltd. 2022 9.13% Cholamandalam Investment And Finance Co. Ltd. 2019 8.5% Repco Home Finance Ltd 2019 8.5% NHPC Ltd. 2030 9.25% Power Grid Corpn. Of India Ltd. 2027 9.4% Rural Electrification Corpn. Ltd. 2021 8.2% Power Finance Corpn. Ltd. 2025 10.5% AU Financiers (India) Limited 2019 8.74% Mahindra Rural Housing Finance Ltd 2019 8.74% Mahindra Rural Housing Finance Ltd 2019 8.8% ICICI Home Finance Co. Ltd. 2017 9.14% Nuclear Power Corpn. Of India Ltd. 2027 9.36% Power Finance Corpn. Ltd. 2021 9.25% Reliance Jio Infocomm Limited 2024 8.85% Axis Bank Ltd. 2024 8.84% Power Finance Corpn. Ltd. 2023 8.37% NABARD 2020 8.4% Larsen & Toubro Ltd. 2020 9.44% LIC Housing Finance Ltd. 2019 8.51% India Infradebt Ltd 2021 8.49% L&T Infra Debt Fund Limited 2025 9% Indiabulls Housing Finance Ltd. 2019 9.23% LIC Housing Finance Ltd. 2019 9.23% LIC Housing Finance Ltd. 2022 9.81% Power Finance Corpn. Ltd. 2023 9.48% Rural Electrification Corpn. Ltd. 2023 9.48% Rural Electrification Corpn. Ltd. 2021 8.7% Power Grid Corpn. Of India Ltd. 2023	4.32 4.21 3.29 3.15 3.11 2.89 2.37 2.26 2.18 2.11 2.08 2.06 1.68 1.13 1.12 1.11 1.08 1.08 1.08 1.06 1.05 1.03 0.78 0.76 0.62 0.57 0.56
Government Securities  9.2% Government Of India 2030  Corporate Debt  9.81% Power Finance Corpn. Ltd. 2018 8.12% ONGC Mangalore Petrochemicals Limited 8.37% Rural Electrification Corpn. Ltd. 2020 8.4% Power Grid Corpn. Of India Ltd. 2020 8.4% Power Grid Corpn. Of India Ltd. 2020 8.5% NHPC Ltd. 2019 8.13% Power Grid Corpn. Of India Ltd. 2020 8.95% Power Finance Corpn. Ltd. 2018 8.85% Axis Finance Limited 2019 9.13% Cholamandalam Investment And Finance Co. Ltd. 2019 8.58% Housing Development Finance Corpn. Ltd. 8.5% Repco Home Finance Ltd 2019 8.9% Indiabulls Housing Finance Ltd 2021 9.63% Rural Electrification Corpn. Ltd. 2019 8.7% Sundaram Finance Ltd. 2017 9.2% Cholamandalam Investment And Finance Co. Ltd. 2019 8.37% NABARD 2020 8.74% Mahindra Rural Housing Finance Ltd 2015 6.99% Ultratech Cement Ltd. 2021 9.3% Power Grid Corpn. Of India Ltd. 2018 10.5% AU Financiers (India) Limited 2019 9.48% Rural Electrification Corpn. Ltd. 2021 9% LIC Housing Finance Ltd. 2020 9.97% HDB Financial Services Ltd 2018 8.33% Indian Railway Finance Corpn. Ltd. 2019	6.79 65.56 5.45 2019 3.44 2.93 2.92 2.90 2.90 2.86 2.85 2018 2.85 2018 2.81 2.78 2.65 2.08 2.00 1.76 1.69 1.68 1.45 1.43 1.23 1.17 1.15	8.85% Tata Capital Financial Services Limited 20 8.12% ONGC Mangalore Petrochemicals Limited 8.2% Power Grid Corpn. Of India Ltd. 2025 8.72% Kotak Mahindra Bank Ltd. 2022 9.6% Hindalco Industries Ltd. 2022 9.6% Housing Development Finance Corpn. Ltd. 8.75% Housing Development Finance Corpn. Ltd. 9.13% Cholamandalam Investment And Finance Co. Ltd. 2019 9.55% Hindalco Industries Ltd. 2022 8.83% Export Import Bank Of India 2023 6.99% Ultratech Cement Ltd. 2021 9.34% Rural Electrification Corpn. Ltd. 2024 8.4% Nuclear Power Corpn. Of India Ltd. 2029 8.93% Power Grid Corpn. Of India Ltd. 2025 8.5% NHPC Ltd. 2026 8.4% Power Grid Corpn. Of India Ltd. 2029 8.14% Nuclear Power Corpn. Of India Ltd. 2020 8.4% Power Grid Corpn. Of India Ltd. 2021 8.5% NHPC Ltd. 2025 9.25% Reliance Jio Infocomm Limited 2024 9.39% Power Finance Corpn. Ltd. 2024 8.44% Housing Development Finance Corpn. Ltd. 8.65% India Infradebt Ltd 2026 8.13% Power Grid Corpn. Of India Ltd. 2021 10.5% AU Financiers (India) Limited 2019	19 2.37 2019 1.90 1.65 1.65 1.64 2026 1.64 2021 1.62  1.26 1.23 1.18 0.93 0.87 0.87 0.86 0.85 0.85 0.85 0.84 0.84 0.84 0.84 0.84 2026 0.82 0.82 0.81 0.79	8.13% Power Grid Corpn. Of India Ltd. 2022 9.2% Cholamandalam Investment And Finance Co. Ltd. 2019 8.72% Kotak Mahindra Bank Ltd. 2022 9.13% Cholamandalam Investment And Finance Co. Ltd. 2019 8.5% Repco Home Finance Ltd 2019 8.5% NHPC Ltd. 2030 9.25% Power Grid Corpn. Of India Ltd. 2027 9.4% Rural Electrification Corpn. Ltd. 2021 8.2% Power Finance Corpn. Ltd. 2025 10.5% AU Financiers (India) Limited 2019 8.74% Mahindra Rural Housing Finance Ltd 2019 8.74% Mahindra Rural Housing Finance Ltd 2019 8.8% ICICI Home Finance Co. Ltd. 2017 8.14% Nuclear Power Corpn. Of India Ltd. 2027 9.36% Power Finance Corpn. Ltd. 2021 9.25% Reliance Jio Infocomm Limited 2024 8.85% Axis Bank Ltd. 2024 8.84% Power Finance Corpn. Ltd. 2023 8.37% NABARD 2020 8.4% Larsen & Toubro Ltd. 2020 9.44% LIC Housing Finance Ltd. 2019 8.51% India Infradebt Ltd 2021 8.49% L&T Infra Debt Fund Limited 2025 9% Indiabulls Housing Finance Ltd. 2019 9.23% LIC Housing Finance Ltd. 2022 9.81% Power Finance Corpn. Ltd. 2023 9.81% Power Finance Corpn. Ltd. 2023 9.48% Rural Electrification Corpn. Ltd. 2023 7.93% Power Grid Corpn. Of India Ltd. 2023 7.93% Power Grid Corpn. Of India Ltd. 2023	4.32 4.21 3.29 3.15 3.11 2.89 2.37 2.26 2.18 2.11 2.08 2.06 1.68 1.13 1.12 1.11 1.08 1.08 1.08 1.08 1.06 1.05 1.03 0.78 0.76 0.62 0.57 0.56 0.55
Government Securities  9.2% Government Of India 2030  Corporate Debt  9.81% Power Finance Corpn. Ltd. 2018 8.12% ONGC Mangalore Petrochemicals Limited 8.37% Rural Electrification Corpn. Ltd. 2020 8.4% Power Grid Corpn. Of India Ltd. 2020 8.4% Larsen & Toubro Ltd. 2020 8.5% NHPC Ltd. 2019 8.13% Power Grid Corpn. Of India Ltd. 2020 8.95% Power Finance Corpn. Ltd. 2018 8.85% Axis Finance Limited 2019 9.13% Cholamandalam Investment And Finance Co. Ltd. 2019 8.58% Housing Development Finance Corpn. Ltd. 8.5% Repco Home Finance Ltd 2019 8.9% Indiabulls Housing Finance Ltd 2021 9.63% Rural Electrification Corpn. Ltd. 2019 8.7% Sundaram Finance Ltd. 2017 9.2% Cholamandalam Investment And Finance Co. Ltd. 2019 8.37% NABARD 2020 8.74% Mahindra Rural Housing Finance Ltd 2015 6.99% Ultratech Cement Ltd. 2021 9.3% Power Grid Corpn. Of India Ltd. 2018 10.5% AU Financiers (India) Limited 2019 9.48% Rural Electrification Corpn. Ltd. 2021 9% LIC Housing Finance Ltd. 2020 9.97% HDB Financial Services Ltd 2018	6.79 65.56 5.45 2019 3.44 2.93 2.92 2.90 2.90 2.86 2.85 2018 2.85 2018 2.81 2.78 2.65 2.08 2.00 1.76 1.69 1.68 1.45 1.43 1.23 1.17 1.17	8.85% Tata Capital Financial Services Limited 20 8.12% ONGC Mangalore Petrochemicals Limited 8.2% Power Grid Corpn. Of India Ltd. 2025 8.72% Kotak Mahindra Bank Ltd. 2022 9.6% Hindalco Industries Ltd. 2022 9.6% Housing Development Finance Corpn. Ltd. 8.75% Housing Development Finance Corpn. Ltd. 9.13% Cholamandalam Investment And Finance Co. Ltd. 2019 9.55% Hindalco Industries Ltd. 2022 8.83% Export Import Bank Of India 2023 6.99% Ultratech Cement Ltd. 2021 9.34% Rural Electrification Corpn. Ltd. 2024 8.4% Nuclear Power Corpn. Of India Ltd. 2029 8.93% Power Grid Corpn. Of India Ltd. 2025 8.5% NHPC Ltd. 2026 8.4% Power Grid Corpn. Of India Ltd. 2029 8.14% Nuclear Power Corpn. Of India Ltd. 2020 8.4% Power Grid Corpn. Of India Ltd. 2020 8.4% Power Grid Corpn. Of India Ltd. 2021 8.4% Power Grid Corpn. Of India Ltd. 2021 8.4% Power Grid Corpn. Of India Ltd. 2021 8.5% NHPC Ltd. 2025 9.25% Reliance Jio Infocomm Limited 2024 9.39% Power Finance Corpn. Ltd. 2029 8.65% Power Finance Corpn. Ltd. 2024 8.44% Housing Development Finance Corpn. Ltd. 8.65% India Infradebt Ltd 2026 8.13% Power Grid Corpn. Of India Ltd. 2021 10.5% AU Financiers (India) Limited 2019 8.49% L&T Infra Debt Fund Limited 2025	19 2.37 2019 1.90 1.65 1.65 1.64 2026 1.64 2021 1.62  1.26 1.23 1.18 0.93 0.87 0.87 0.86 0.85 0.85 0.85 0.84 0.84 0.84 0.84 0.84 2026 0.82 0.82 0.81 0.79 0.79	8.13% Power Grid Corpn. Of India Ltd. 2022 9.2% Cholamandalam Investment And Finance Co. Ltd. 2019 8.72% Kotak Mahindra Bank Ltd. 2022 9.13% Cholamandalam Investment And Finance Co. Ltd. 2019 8.5% Repco Home Finance Ltd 2019 8.5% NHPC Ltd. 2030 9.25% Power Grid Corpn. Of India Ltd. 2027 9.4% Rural Electrification Corpn. Ltd. 2021 8.2% Power Finance Corpn. Ltd. 2025 10.5% AU Financiers (India) Limited 2019 8.74% Mahindra Rural Housing Finance Ltd 2019 8.74% Mahindra Rural Housing Finance Ltd 2019 8.8% ICICI Home Finance Co. Ltd. 2017 9.14% Nuclear Power Corpn. Of India Ltd. 2027 9.36% Power Finance Corpn. Ltd. 2021 9.25% Reliance Jio Infocomm Limited 2024 8.85% Axis Bank Ltd. 2024 8.84% Power Finance Corpn. Ltd. 2023 8.37% NABARD 2020 8.4% Larsen & Toubro Ltd. 2020 9.44% LIC Housing Finance Ltd. 2019 8.51% India Infradebt Ltd 2021 8.49% L&T Infra Debt Fund Limited 2025 9% Indiabulls Housing Finance Ltd. 2019 9.23% LIC Housing Finance Ltd. 2019 9.23% LIC Housing Finance Ltd. 2022 9.81% Power Finance Corpn. Ltd. 2023 9.48% Rural Electrification Corpn. Ltd. 2023 9.48% Rural Electrification Corpn. Ltd. 2021 8.7% Power Grid Corpn. Of India Ltd. 2023	4.32 4.21 3.29 3.15 3.11 2.89 2.37 2.26 2.18 2.11 2.08 2.06 1.68 1.13 1.12 1.11 1.08 1.08 1.08 1.06 1.05 1.03 0.78 0.76 0.62 0.57 0.56
Government Securities  9.2% Government Of India 2030  Corporate Debt  9.81% Power Finance Corpn. Ltd. 2018 8.12% ONGC Mangalore Petrochemicals Limited 8.37% Rural Electrification Corpn. Ltd. 2020 8.4% Power Grid Corpn. Of India Ltd. 2020 8.4% Larsen & Toubro Ltd. 2020 8.5% NHPC Ltd. 2019 8.13% Power Grid Corpn. Of India Ltd. 2020 8.95% Power Finance Corpn. Ltd. 2018 8.85% Axis Finance Limited 2019 9.13% Cholamandalam Investment And Finance Co. Ltd. 2019 8.58% Housing Development Finance Corpn. Ltd. 8.5% Repco Home Finance Ltd 2019 8.9% Indiabulls Housing Finance Ltd 2021 9.63% Rural Electrification Corpn. Ltd. 2019 8.7% Sundaram Finance Ltd. 2017 9.2% Cholamandalam Investment And Finance Co. Ltd. 2019 8.37% NABARD 2020 8.74% Mahindra Rural Housing Finance Ltd 2018 6.99% Ultratech Cement Ltd. 2021 9.3% Power Grid Corpn. Of India Ltd. 2018 10.5% AU Financiers (India) Limited 2019 9.48% Rural Electrification Corpn. Ltd. 2021 9% LIC Housing Finance Ltd. 2020 9.97% HDB Financial Services Ltd 2018 8.33% Indian Railway Finance Corpn. Ltd. 2019 9% Indiabulls Housing Finance Ltd 2019 10.1% HDB Financial Services Ltd 2019 10.1% HDB Financial Services Ltd 2017 9.75% Tata Motors Ltd. 2020	6.79 65.56 5.45 2019 3.44 2.93 2.92 2.90 2.90 2.86 2.85 2018 2.83 2.81 2.78 2.65 2.08 2.00 1.76 1.69 1.68 1.45 1.43 1.23 1.17 1.17 1.15 1.15 1.12 1.07 1.01	8.85% Tata Capital Financial Services Limited 20 8.12% ONGC Mangalore Petrochemicals Limited 8.2% Power Grid Corpn. Of India Ltd. 2025 8.72% Kotak Mahindra Bank Ltd. 2022 9.6% Hindalco Industries Ltd. 2022 9.6% Housing Development Finance Corpn. Ltd. 8.75% Housing Development Finance Corpn. Ltd. 9.13% Cholamandalam Investment And Finance Co. Ltd. 2019 9.55% Hindalco Industries Ltd. 2022 8.83% Export Import Bank Of India 2023 6.99% Ultratech Cement Ltd. 2021 9.34% Rural Electrification Corpn. Ltd. 2024 8.4% Nuclear Power Corpn. Of India Ltd. 2029 8.93% Power Grid Corpn. Of India Ltd. 2025 8.5% NHPC Ltd. 2026 8.4% Power Grid Corpn. Of India Ltd. 2029 8.14% Nuclear Power Corpn. Of India Ltd. 2020 8.4% Power Grid Corpn. Of India Ltd. 2021 8.5% NHPC Ltd. 2025 9.25% Reliance Jio Infocomm Limited 2024 9.39% Power Finance Corpn. Ltd. 2024 8.44% Housing Development Finance Corpn. Ltd. 8.65% India Infradebt Ltd 2026 8.13% Power Grid Corpn. Of India Ltd. 2021 10.5% AU Financiers (India) Limited 2019	19 2.37 2019 1.90 1.65 1.65 1.64 2026 1.64 2021 1.62  1.26 1.23 1.18 0.93 0.87 0.87 0.86 0.85 0.85 0.85 0.84 0.84 0.84 0.84 0.84 2026 0.82 0.82 0.81 0.79	8.13% Power Grid Corpn. Of India Ltd. 2022 9.2% Cholamandalam Investment And Finance Co. Ltd. 2019 8.72% Kotak Mahindra Bank Ltd. 2022 9.13% Cholamandalam Investment And Finance Co. Ltd. 2019 8.5% Repco Home Finance Ltd 2019 8.5% NHPC Ltd. 2030 9.25% Power Grid Corpn. Of India Ltd. 2027 9.4% Rural Electrification Corpn. Ltd. 2021 8.2% Power Finance Corpn. Ltd. 2025 10.5% AU Financiers (India) Limited 2019 8.74% Mahindra Rural Housing Finance Ltd 2019 8.84% ICICI Home Finance Co. Ltd. 2017 8.14% Nuclear Power Corpn. Of India Ltd. 2027 9.36% Power Finance Corpn. Ltd. 2021 9.25% Reliance Jio Infocomm Limited 2024 8.85% Axis Bank Ltd. 2024 8.84% Power Finance Corpn. Ltd. 2023 8.37% NABARD 2020 8.4% Larsen & Toubro Ltd. 2020 9.44% LIC Housing Finance Ltd. 2019 8.51% India Infradebt Ltd 2021 8.49% L&T Infra Debt Fund Limited 2025 9% Indiabulls Housing Finance Ltd. 2019 9.23% LIC Housing Finance Ltd. 2021 9.281% Power Finance Corpn. Ltd. 2023 9.81% Power Finance Corpn. Ltd. 2023 9.84% Rural Electrification Corpn. Ltd. 2023 7.93% Power Grid Corpn. Of India Ltd. 2023 7.93% Power Grid Corpn. Of India Ltd. 2028 9.04% Rural Electrification Corpn. Ltd. 2028	4.32 4.21 3.29 3.15 3.11 2.89 2.37 2.26 2.18 2.11 2.08 2.06 1.68 1.13 1.12 1.11 1.08 1.08 1.08 1.06 1.05 1.03 0.78 0.76 0.62 0.57 0.56 0.55 0.54
Government Securities  9.2% Government Of India 2030  Corporate Debt  9.81% Power Finance Corpn. Ltd. 2018 8.12% ONGC Mangalore Petrochemicals Limited 8.37% Rural Electrification Corpn. Ltd. 2020 8.4% Power Grid Corpn. Of India Ltd. 2020 8.4% Larsen & Toubro Ltd. 2020 8.5% NHPC Ltd. 2019 8.13% Power Grid Corpn. Of India Ltd. 2020 8.95% Power Finance Corpn. Ltd. 2018 8.85% Axis Finance Limited 2019 9.13% Cholamandalam Investment And Finance Co. Ltd. 2019 8.58% Housing Development Finance Corpn. Ltd. 8.5% Repco Home Finance Ltd 2019 8.9% Indiabulls Housing Finance Ltd 2021 9.63% Rural Electrification Corpn. Ltd. 2019 8.7% Sundaram Finance Ltd. 2017 9.2% Cholamandalam Investment And Finance Co. Ltd. 2019 8.37% NABARD 2020 8.74% Mahindra Rural Housing Finance Ltd 2015 6.99% Ultratech Cement Ltd. 2021 9.3% Power Grid Corpn. Of India Ltd. 2018 10.5% AU Financiers (India) Limited 2019 9.48% Rural Electrification Corpn. Ltd. 2021 9% LIC Housing Finance Ltd. 2020 9.97% HDB Financial Services Ltd 2018 8.33% Indian Railway Finance Corpn. Ltd. 2019 9% Indiabulls Housing Finance Ltd. 2019 9.10.1% HDB Financial Services Ltd. 2017 9.75% Tata Motors Ltd. 2020 9.057% L&T Infrastructure Finance Ltd. 2017	6.79 65.56 5.45 2019 3.44 2.93 2.92 2.90 2.90 2.86 2.85 2.85 2.85 2.85 2.08 2.00 1.76 1.69 1.68 1.43 1.23 1.17 1.17 1.15 1.12 1.07 1.01 0.98	8.85% Tata Capital Financial Services Limited 20 8.12% ONGC Mangalore Petrochemicals Limited 8.2% Power Grid Corpn. Of India Ltd. 2025 8.72% Kotak Mahindra Bank Ltd. 2022 9.6% Hindalco Industries Ltd. 2022 9.6% Housing Development Finance Corpn. Ltd. 8.75% Housing Development Finance Corpn. Ltd. 9.13% Cholamandalam Investment And Finance Co. Ltd. 2019 9.55% Hindalco Industries Ltd. 2022 8.83% Export Import Bank Of India 2023 6.99% Ultratech Cement Ltd. 2021 9.34% Rural Electrification Corpn. Ltd. 2024 8.4% Nuclear Power Corpn. Of India Ltd. 2029 8.93% Power Grid Corpn. Of India Ltd. 2025 8.5% NHPC Ltd. 2026 8.4% Power Grid Corpn. Of India Ltd. 2029 8.14% Nuclear Power Corpn. Of India Ltd. 2029 8.14% Nuclear Power Corpn. Of India Ltd. 2029 8.4% Power Grid Corpn. Of India Ltd. 2028 8.4% Power Grid Corpn. Of India Ltd. 2028 8.4% Power Grid Corpn. Of India Ltd. 2027 8.5% NHPC Ltd. 2025 9.25% Reliance Jio Infocomm Limited 2024 9.39% Power Finance Corpn. Ltd. 2029 8.65% Power Finance Corpn. Ltd. 2029 8.65% Power Finance Corpn. Ltd. 2024 8.44% Housing Development Finance Corpn. Ltd. 8.65% India Infradebt Ltd 2026 8.13% Power Grid Corpn. Of India Ltd. 2021 10.5% AU Financiers (India) Limited 2019 8.49% L&T Infra Debt Fund Limited 2025 7.6% Axis Bank Ltd. 2023	19 2.37 2019 1.90 1.65 1.65 1.64 2026 1.64 2021 1.62  1.26 1.23 1.18 0.93 0.87 0.87 0.86 0.85 0.85 0.85 0.84 0.84 0.84 0.84 0.84 2026 0.82 0.81 0.79 0.79 0.78	8.13% Power Grid Corpn. Of India Ltd. 2022 9.2% Cholamandalam Investment And Finance Co. Ltd. 2019 8.72% Kotak Mahindra Bank Ltd. 2022 9.13% Cholamandalam Investment And Finance Co. Ltd. 2019 8.5% Repco Home Finance Ltd 2019 8.5% NHPC Ltd. 2030 9.25% Power Grid Corpn. Of India Ltd. 2027 9.4% Rural Electrification Corpn. Ltd. 2021 8.2% Power Finance Corpn. Ltd. 2025 10.5% AU Financiers (India) Limited 2019 8.74% Mahindra Rural Housing Finance Ltd 2019 8.8% ICICI Home Finance Co. Ltd. 2017 8.14% Nuclear Power Corpn. Of India Ltd. 2027 9.36% Power Finance Corpn. Ltd. 2021 9.25% Reliance Jio Infocomm Limited 2024 8.85% Axis Bank Ltd. 2024 8.85% Axis Bank Ltd. 2024 8.84% Power Finance Corpn. Ltd. 2023 8.37% NABARD 2020 8.4% Larsen & Toubro Ltd. 2020 9.44% LIC Housing Finance Ltd. 2019 8.51% India Infradebt Ltd 2021 8.49% L&T Infra Debt Fund Limited 2025 9% Indiabulls Housing Finance Ltd. 2019 9.23% LIC Housing Finance Ltd. 2018 10.7% Indian Railway Finance Corpn. Ltd. 2023 9.48% Rural Electrification Corpn. Ltd. 2023 7.93% Power Grid Corpn. Of India Ltd. 2023 7.93% Power Grid Corpn. Of India Ltd. 2023 7.93% Power Grid Corpn. Of India Ltd. 2028 9.04% Rural Electrification Corpn. Ltd. 2021 8.85% NHPC Ltd. 2019	4.32 4.21 3.29 3.15 3.11 2.89 2.37 2.26 2.18 2.11 2.08 2.06 1.68 1.13 1.12 1.11 1.08 1.08 1.08 1.08 1.06 1.05 1.03 0.78 0.76 0.62 0.57 0.56 0.55 0.54 0.54
Government Securities  9.2% Government Of India 2030  Corporate Debt  9.81% Power Finance Corpn. Ltd. 2018 8.12% ONGC Mangalore Petrochemicals Limited 8.37% Rural Electrification Corpn. Ltd. 2020 8.4% Power Grid Corpn. Of India Ltd. 2020 8.4% Larsen & Toubro Ltd. 2020 8.5% NHPC Ltd. 2019 8.13% Power Grid Corpn. Of India Ltd. 2020 8.95% Power Finance Corpn. Ltd. 2018 8.85% Axis Finance Limited 2019 9.13% Cholamandalam Investment And Finance Co. Ltd. 2019 8.58% Housing Development Finance Corpn. Ltd. 8.5% Repco Home Finance Ltd 2019 8.9% Indiabulls Housing Finance Ltd 2021 9.63% Rural Electrification Corpn. Ltd. 2019 8.7% Sundaram Finance Ltd. 2017 9.2% Cholamandalam Investment And Finance Co. Ltd. 2019 8.37% NABARD 2020 8.74% Mahindra Rural Housing Finance Ltd 2015 6.99% Ultratech Cement Ltd. 2021 9.3% Power Grid Corpn. Of India Ltd. 2018 10.5% AU Financiers (India) Limited 2019 9.48% Rural Electrification Corpn. Ltd. 2021 99.48% Rural Electrification Corpn. Ltd. 2021 99.49% Ildian Railway Finance Corpn. Ltd. 2019 90.40% HDB Financial Services Ltd 2018 8.33% Indian Railway Finance Corpn. Ltd. 2019 9% Indiabulls Housing Finance Ltd. 2019 9% Indiabulls Housing Finance Ltd. 2017 9.75% Tata Motors Ltd. 2020 9.057% L&T Infrastructure Finance Ltd. 2017 8.71% Can Fin Homes Ltd. 2018	6.79 65.56 5.45 2019 3.44 2.93 2.92 2.90 2.90 2.86 2.85 2018 2.85 2018 2.83 2.81 2.78 2.65 2.08 2.00 1.76 1.69 1.68 1.45 1.43 1.23 1.17 1.17 1.15 1.12 1.07 1.01 0.98 0.85	8.85% Tata Capital Financial Services Limited 20 8.12% ONGC Mangalore Petrochemicals Limited 8.2% Power Grid Corpn. Of India Ltd. 2025 8.72% Kotak Mahindra Bank Ltd. 2022 9.6% Hindalco Industries Ltd. 2022 9.6% Hindalco Industries Ltd. 2022 8.45% Housing Development Finance Corpn. Ltd. 8.75% Housing Development Finance Corpn. Ltd. 9.13% Cholamandalam Investment And Finance Co. Ltd. 2019 9.55% Hindalco Industries Ltd. 2022 8.83% Export Import Bank Of India 2023 6.99% Ultratech Cement Ltd. 2021 9.34% Rural Electrification Corpn. Ltd. 2024 8.4% Nuclear Power Corpn. Of India Ltd. 2029 8.93% Power Grid Corpn. Of India Ltd. 2025 8.5% NHPC Ltd. 2026 8.4% Power Grid Corpn. Of India Ltd. 2029 8.14% Nuclear Power Corpn. Of India Ltd. 2029 8.4% Power Grid Corpn. Of India Ltd. 2020 8.4% Power Grid Corpn. Of India Ltd. 2020 8.4% Power Grid Corpn. Of India Ltd. 2020 8.5% NHPC Ltd. 2025 9.25% Reliance Jio Infocomm Limited 2024 9.39% Power Finance Corpn. Ltd. 2024 8.44% Housing Development Finance Corpn. Ltd. 2024 8.44% Housing Development Finance Corpn. Ltd. 8.65% India Infradebt Ltd 2026 8.13% Power Grid Corpn. Of India Ltd. 2021 10.5% AU Financiers (India) Limited 2019 8.49% L&T Infra Debt Fund Limited 2025 7.6% Axis Bank Ltd. 2023 9.2% Cholamandalam Investment And Finance Co. Ltd. 2023	19 2.37 2019 1.90 1.65 1.65 1.64 2026 1.64 2021 1.62 1.26 1.23 1.18 0.93 0.87 0.87 0.86 0.85 0.85 0.85 0.85 0.84 0.84 0.84 0.84 0.84 0.84 0.84 0.84	8.13% Power Grid Corpn. Of India Ltd. 2022 9.2% Cholamandalam Investment And Finance Co. Ltd. 2019 8.72% Kotak Mahindra Bank Ltd. 2022 9.13% Cholamandalam Investment And Finance Co. Ltd. 2019 8.5% Repco Home Finance Ltd 2019 8.5% Repco Home Finance Ltd 2019 8.5% NHPC Ltd. 2030 9.25% Power Grid Corpn. Of India Ltd. 2027 9.4% Rural Electrification Corpn. Ltd. 2021 8.2% Power Finance Corpn. Ltd. 2025 10.5% AU Financiers (India) Limited 2019 8.74% Mahindra Rural Housing Finance Ltd 2019 8.84% ICICI Home Finance Co. Ltd. 2017 8.14% Nuclear Power Corpn. Of India Ltd. 2027 9.36% Power Finance Corpn. Ltd. 2021 9.25% Reliance Jio Infocomm Limited 2024 8.85% Axis Bank Ltd. 2024 8.84% Power Finance Corpn. Ltd. 2023 8.37% NABARD 2020 8.4% Larsen & Toubro Ltd. 2020 9.44% LIC Housing Finance Ltd. 2019 8.51% India Infradebt Ltd 2021 8.49% L&T Infra Debt Fund Limited 2025 9% Indiabulls Housing Finance Ltd. 2019 9.23% LIC Housing Finance Ltd. 2019 9.23% LIC Housing Finance Ltd. 2021 9.48% Rural Electrification Corpn. Ltd. 2023 9.48% Rural Electrification Corpn. Ltd. 2023 9.48% Rural Electrification Corpn. Ltd. 2023 9.93% Power Grid Corpn. Of India Ltd. 2023 9.94% Rural Electrification Corpn. Ltd. 2028 9.04% Rural Electrification Corpn. Ltd. 2028 9.04% Rural Electrification Corpn. Ltd. 2028 9.04% Rural Electrification Corpn. Ltd. 2019 8.85% NHPC Ltd. 2019 7.6% Axis Bank Ltd. 2023	4.32 4.21 3.29 3.15 3.11 2.89 2.37 2.26 2.18 2.11 2.08 2.06 1.68 1.13 1.12 1.11 1.08 1.08 1.08 1.06 1.05 1.03 0.78 0.76 0.62 0.57 0.56 0.55 0.54 0.54 0.52
Government Securities  9.2% Government Of India 2030  Corporate Debt  9.81% Power Finance Corpn. Ltd. 2018 8.12% ONGC Mangalore Petrochemicals Limited 8.37% Rural Electrification Corpn. Ltd. 2020 8.4% Power Grid Corpn. Of India Ltd. 2020 8.4% Larsen & Toubro Ltd. 2020 8.5% NHPC Ltd. 2019 8.13% Power Grid Corpn. Of India Ltd. 2020 8.95% Power Finance Corpn. Ltd. 2018 8.85% Axis Finance Limited 2019 9.13% Cholamandalam Investment And Finance Co. Ltd. 2019 8.58% Housing Development Finance Corpn. Ltd. 8.5% Repco Home Finance Ltd 2019 8.9% Indiabulls Housing Finance Ltd 2021 9.63% Rural Electrification Corpn. Ltd. 2019 8.7% Sundaram Finance Ltd. 2017 9.2% Cholamandalam Investment And Finance Co. Ltd. 2019 8.37% NABARD 2020 8.74% Mahindra Rural Housing Finance Ltd 2015 6.99% Ultratech Cement Ltd. 2021 9.3% Power Grid Corpn. Of India Ltd. 2018 10.5% AU Financiers (India) Limited 2019 9.48% Rural Electrification Corpn. Ltd. 2021 9% LIC Housing Finance Ltd. 2020 9.97% HDB Financial Services Ltd 2018 8.33% Indian Railway Finance Corpn. Ltd. 2019 9% Indiabulls Housing Finance Ltd. 2019 9.10.1% HDB Financial Services Ltd. 2017 9.75% Tata Motors Ltd. 2020 9.057% L&T Infrastructure Finance Ltd. 2017	6.79 65.56 5.45 2019 3.44 2.93 2.92 2.90 2.90 2.86 2.85 2.85 2.85 2.85 2.08 2.00 1.76 1.69 1.68 1.43 1.23 1.17 1.17 1.15 1.12 1.07 1.01 0.98	8.85% Tata Capital Financial Services Limited 20 8.12% ONGC Mangalore Petrochemicals Limited 8.2% Power Grid Corpn. Of India Ltd. 2025 8.72% Kotak Mahindra Bank Ltd. 2022 9.6% Hindalco Industries Ltd. 2022 9.6% Hindalco Industries Ltd. 2022 8.45% Housing Development Finance Corpn. Ltd. 8.75% Housing Development Finance Corpn. Ltd. 9.13% Cholamandalam Investment And Finance Co. Ltd. 2019 9.55% Hindalco Industries Ltd. 2022 8.83% Export Import Bank Of India 2023 6.99% Ultratech Cement Ltd. 2021 9.34% Rural Electrification Corpn. Ltd. 2024 8.4% Nuclear Power Corpn. Of India Ltd. 2029 8.93% Power Grid Corpn. Of India Ltd. 2025 8.5% NHPC Ltd. 2026 8.4% Power Grid Corpn. Of India Ltd. 2029 8.14% Nuclear Power Corpn. Of India Ltd. 2029 8.14% Nuclear Power Corpn. Of India Ltd. 2029 8.14% Power Grid Corpn. Of India Ltd. 2020 8.4% Power Grid Corpn. Of India Ltd. 2020 8.5% NHPC Ltd. 2025 9.25% Reliance Jio Infocomm Limited 2024 9.39% Power Finance Corpn. Ltd. 2024 8.44% Housing Development Finance Corpn. Ltd. 8.65% India Infradebt Ltd 2026 8.13% Power Grid Corpn. Of India Ltd. 2021 10.5% AU Financiers (India) Limited 2019 8.49% L&T Infra Debt Fund Limited 2025 7.6% Axis Bank Ltd. 2023 7.6% ICICI Bank Ltd. 2023 9.2% Cholamandalam Investment And Finance	19 2.37 2019 1.90 1.65 1.65 1.64 2026 1.64 2021 1.62 1.26 1.23 1.18 0.93 0.87 0.87 0.86 0.85 0.85 0.85 0.85 0.84 0.84 0.84 0.84 0.84 0.84 0.84 0.84	8.13% Power Grid Corpn. Of India Ltd. 2022 9.2% Cholamandalam Investment And Finance Co. Ltd. 2019 8.72% Kotak Mahindra Bank Ltd. 2022 9.13% Cholamandalam Investment And Finance Co. Ltd. 2019 8.5% Repco Home Finance Ltd 2019 8.5% NHPC Ltd. 2030 9.25% Power Grid Corpn. Of India Ltd. 2027 9.4% Rural Electrification Corpn. Ltd. 2021 8.2% Power Finance Corpn. Ltd. 2025 10.5% AU Financiers (India) Limited 2019 8.74% Mahindra Rural Housing Finance Ltd 2019 8.74% Mahindra Rural Housing Finance Ltd 2019 8.8% ICICI Home Finance Co. Ltd. 2017 9.14% Nuclear Power Corpn. Of India Ltd. 2027 9.36% Power Finance Corpn. Ltd. 2021 9.25% Reliance Jio Infocomm Limited 2024 8.85% Axis Bank Ltd. 2024 8.84% Power Finance Corpn. Ltd. 2023 8.37% NABARD 2020 8.4% Larsen & Toubro Ltd. 2020 9.44% LIC Housing Finance Ltd. 2019 8.51% India Infradebt Ltd 2021 8.49% L&T Infra Debt Fund Limited 2025 9% Indiabulls Housing Finance Ltd. 2019 9.23% LIC Housing Finance Ltd. 2019 9.23% LIC Housing Finance Ltd. 2022 9.81% Power Finance Corpn. Ltd. 2023 9.48% Rural Electrification Corpn. Ltd. 2023 9.48% Rural Electrification Corpn. Ltd. 2023 7.93% Power Grid Corpn. Of India Ltd. 2023 7.93% Power Grid Corpn. Of India Ltd. 2028 9.04% Rural Electrification Corpn. Ltd. 2019 8.85% NHPC Ltd. 2019 7.6% Axis Bank Ltd. 2023  MMI, Deposits, CBLO & Others	4.32  4.21 3.29  3.15 3.11 2.89 2.37 2.26 2.18 2.11 2.08 2.06 1.68 1.13 1.12 1.11 1.08 1.08 1.08 1.08 1.06 1.05 1.03 0.78 0.76 0.62 0.57 0.56 0.55 0.54 0.54 0.52  6.62

8.14% Nuclear Power Corpn. Of India Ltd. 2028

8.37% Rural Electrification Corpn. Ltd. 2020

7.53% Ultratech Cement Ltd. 2026

9.7% Tata Sons Ltd. 2022

9.75% Tata Motors Ltd. 2020

0.63

0.59

0.58

0.57

Birla Sunlife Mutual Fund

Cash & Cash Equivalent

UTI Mutual Fund

SBI Mutual Fund

0.57

0.49

0.45

3.14

Figures in percentage(%)

# Birla Sun Life Insurance

D 1	. D			
RIF	іа Р	ro	ICTO	Fund

Billa Flotector Fullu	
Government Securities 37	<b>7.29</b>
7.88% Government Of India 2030	9.26
7.59% Government Of India 2029	5.16
7.59% Government Of India 2026	3.84
8.33% Government Of India 2026	3.05
9.23% Government Of India 2043 8.28% Government Of India 2027	2.90
8.24% Government Of India 2027	2.00 1.94
7.5% Government Of India 2034	1.74
7.95% Government Of India 2032	1.72
8.3% Government Of India 2042	1.40
8.6% Government Of India 2028	1.37
8.32% Government Of India 2032	1.23
8.83% Government Of India 2041	1.17
8.13% Government Of India 2022	0.42
7.8% Government Of India 2020	0.10
	3.09
2% Tata Steel Ltd. 2022 9.57% Indian Railway Finance Corpn. Ltd. 2021	2.63
10.85% Rural Electrification Corpn. Ltd. 2018	2.27
8.9% Steel Authority Of India Ltd. 2019	1.89
8.51% India Infradebt Ltd 2021	1.71
8.7% Sundaram Finance Ltd. 2017	1.50 1.36
9.25% Power Grid Corpn. Of India Ltd. 2027 9.61% Power Finance Corpn. Ltd. 2021	1.31
9.25% Power Grid Corpn. Of India Ltd. 2021	1.31
9.4% Rural Electrification Corpn. Ltd. 2021	1.30
8.88% Export Import Bank Of India 2022	1.29
8.85% Axis Bank Ltd. 2024 8.5% NHPC Ltd. 2021	1.28 1.26
9.32% Power Finance Corpn. Ltd. 2019	1.25
8.45% Housing Development Finance Corpn. Ltd. 2026	1.25
9.55% Hindalco Industries Ltd. 2022	1.25
8.96% Power Finance Corpn. Ltd. 2019 8.85% Bajaj Finance Ltd. 2021	1.25 1.23
8.042% Bajaj Finance Ltd. 2021	1.20
8.76% HDB Financial Services Ltd 2017	1.19
8.8% ICICI Home Finance Co. Ltd. 2017	1.18
7.6% Axis Bank Ltd. 2023 9.55% Hindalco Industries Ltd. 2022	1.08
9.35% Rural Electrification Corpn. Ltd. 2022	1.02
9.34% Rural Electrification Corpn. Ltd. 2024	1.01
9.057% L&T Infrastructure Finance Ltd. 2017	0.95
9.95% Food Corporation Of India 2022 8.05% NTPC Ltd. 2026	0.93 0.76
9.95% Tata Motors Ltd. 2020	0.76
9.5% Housing Development Finance Corpn. Ltd. 2017	0.72
10.1% HDB Financial Services Ltd 2017	0.72
8.74% Mahindra Rural Housing Finance Ltd 2019 10.85% Rural Electrification Corpn. Ltd. 2018	0.72
9.35% Power Grid Corpn. Of India Ltd. 2018	0.62
8.84% Axis Finance Limited 2018	0.60
8.85% Power Grid Corpn. Of India Ltd. 2022	0.51
9.25% LIC Housing Finance Ltd. 2022 8.72% Kotak Mahindra Bank Ltd. 2022	0.51
8.48% LIC Housing Finance Ltd. 2026	0.50
9.65% Cholamandalam Investment And Finance	
Co. Ltd. 2018	0.48
9.57% LIC Housing Finance Ltd. 2017 8.68% National Capital Region Planning Board 2020	0.48
8.8% Power Grid Corpn. Of India Ltd. 2019	0.44
9.7% Power Finance Corpn. Ltd. 2018	0.42
8.65% Rural Electrification Corpn. Ltd. 2020	0.40
<ul><li>8.7% Power Finance Corpn. Ltd. 2020</li><li>11% Power Finance Corpn. Ltd. 2018</li></ul>	0.37
8.3% Rural Electrification Corpn. Ltd. 2025	0.25
9.75% Tata Motors Ltd. 2020	0.25
8.37% NABARD 2020	0.25
8.19% Indian Railway Finance Corpn. Ltd. 2019	0.24
8.33% Indian Railway Finance Corpn. Ltd. 2019 8.95% HDFC Bank Ltd. 2022	0.24
8.71% Can Fin Homes Ltd. 2018	0.24
8.4% Power Grid Corpn. Of India Ltd. 2030	0.21

Equity	9.19
Infosys Ltd.	0.52
ICICI Bank Ltd.	0.37
GAIL (India) Ltd. Reliance Industries Ltd.	0.36 0.34
Industries Ltd.	0.34
Divis Laboratories Ltd.	0.31
Tata Communications Ltd.	0.30
ITC Ltd.	0.27
Housing Development Finance Corpn. Ltd.	0.27
Tata Motors Ltd.	0.26
Larsen & Toubro Ltd. Sun Pharmaceutical Inds. Ltd.	0.26 0.25
Bharat Forge Ltd.	0.23
Bosch Ltd.	0.23
HDFC Bank Ltd.	0.23
State Bank Of India	0.23
Cipla Ltd.	0.21
Maruti Suzuki India Ltd.	0.21
Petronet LNG Ltd.	0.19
Mahanagar Gas Ltd Axis Bank Ltd.	0.19 0.17
Ujjivan Financial Services Ltd	0.17
Kotak Mahindra Bank Ltd.	0.16
Castrol India Ltd.	0.16
L&T Finance Holdings Ltd	0.15
Bharat Financial Inclusion Ltd	0.15
Bajaj Auto Ltd.	0.15
Aurobindo Pharma Ltd.	0.14
MRF Ltd. Glenmark Pharmaceuticals Ltd.	0.14 0.14
Indian Oil Corpn. Ltd.	0.14
Federal Bank Ltd.	0.13
Ashok Leyland Ltd.	0.13
HCL Technologies Ltd.	0.12
PNB Housing Finance Limited	0.12
Finolex Cables	0.12
Ultratech Cement Ltd. Grasim Industries Ltd.	0.10 0.10
S.P. Apparels Limited	0.10
Engineers India Ltd.	0.10
Nbcc India Limited	0.09
${\bf Cholamandalam\ Investment\ And\ Finance\ Co.\ Ltd.}$	0.09
Mahindra And Mahindra Financial Services Ltd.	0.08
Hindustan Petroleum Corpn. Ltd.	0.08
IDFC Ltd Persistent Systems Ltd.	0.07 0.07
Tech Mahindra Ltd.	0.06
Capital First Limited	0.06
Tata Steel Ltd.	0.06
Shoppers Stop Ltd.	0.05
Escorts Limited	0.05
UPL Limited Sanofi India Limited.	0.05
Sun Tv Network Ltd.	0.05 0.04
PTC India Financial Services	0.04
Sonata Software Ltd	0.02
Ratnamani Metals & Tubes Limited	0.02
6% Zee Telefilms 2022	0.01
Indraprastha Gas Ltd.	0.001
MMI, Deposits, CBLO & Others	2.62
Birla Sunlife Mutual Fund	0.15
Cash & Cash Equivalent	2.46
Birla Builder Fund	
Government Securities	33.84
8.28% Government Of India 2027	6.25
7.59% Government Of India 2026	5.52
8.17% Government Of India 2044	4.04
7.88% Government Of India 2030 7.61% Government Of India 2030	3.81 3.75
8.32% Government Of India 2030	3.75
6.97% Government Of India 2026	1.79
8.79% Government Of India 2021	1.69

7.95% Government Of India 2032

1.63

Petronet LNG Ltd.

9.20/ Covernment Of India 2040	1 20
8.3% Government Of India 2040 8.08% Government Of India 2022	1.30 0.92
7.8% Government Of India 2021	0.10
Oursell Bild	
Corporate Debt 45 8.76% HDB Financial Services Ltd 2017	3.43
9.25% Power Grid Corpn. Of India Ltd. 2027	3.14
8.65% Rural Electrification Corpn. Ltd. 2019	2.89
9.81% Power Finance Corpn. Ltd. 2018	2.86
8.5% Indian Railway Finance Corpn. Ltd. 2020	1.91
8.12% Export Import Bank Of India 2031	1.86
8.85% Axis Bank Ltd. 2024	1.85
8.5% NHPC Ltd. 2022	1.82
8.65% India Infradebt Ltd 2020	1.75
8.042% Bajaj Finance Ltd. 2021	1.73
8.8% ICICI Home Finance Co. Ltd. 2017	1.70
8.45% Housing Development Finance Corpn. Ltd. 2026	1.44
<ul><li>8.4% Larsen &amp; Toubro Ltd. 2020</li><li>8.19% Indian Railway Finance Corpn. Ltd. 2019</li></ul>	1.43
8.9% Steel Authority Of India Ltd. 2019	1.36
9.057% L&T Infrastructure Finance Ltd. 2017	1.02
9.39% Power Finance Corpn. Ltd. 2029	1.00
9.35% Rural Electrification Corpn. Ltd. 2022	0.94
8.7% Power Finance Corpn. Ltd. 2020	0.93
9.35% Power Grid Corpn. Of India Ltd. 2018	0.89
8.84% Axis Finance Limited 2018	0.86
10.85% Rural Electrification Corpn. Ltd. 2018	0.84
8.3% Rural Electrification Corpn. Ltd. 2025	0.73
9.95% Tata Motors Ltd. 2020	0.73
8.72% Kotak Mahindra Bank Ltd. 2022 8.48% LIC Housing Finance Ltd. 2026	0.72
8.64% Power Grid Corpn. Of India Ltd. 2018	0.72
8.74% Mahindra Rural Housing Finance Ltd 2019	0.69
9.39% Power Finance Corpn. Ltd. 2024	0.57
9.7% Power Finance Corpn. Ltd. 2018	0.54
9.61% Power Finance Corpn. Ltd. 2021	0.38
8.85% Power Grid Corpn. Of India Ltd. 2022	0.37
9.75% Tata Motors Ltd. 2020	0.36
8.12% ONGC Mangalore Petrochemicals Limited 2019	0.35
8.49% L&T Infra Debt Fund Limited 2025	0.35
<ul><li>8.5% Repco Home Finance Ltd 2019</li><li>7.6% Housing Development Finance Corpn. Ltd. 2017</li></ul>	0.34
11.95% Housing Development Finance Corpn. Ltd. 2017	
NABARD 2017	0.06
9.74% Tata Sons Ltd. 2024	0.04
8.6% Steel Authority Of India Ltd. 2019	0.03
	.53
Infosys Ltd. ICICI Bank Ltd.	1.02 0.75
GAIL (India) Ltd.	0.73
Reliance Industries Ltd.	0.68
Indusind Bank Ltd.	0.62
Divis Laboratories Ltd.	0.61
State Bank Of India Housing Development Finance Corpn. Ltd.	0.61
ITC Ltd.	0.55
Tata Motors Ltd.	0.53
Larsen & Toubro Ltd.	0.52
Bharat Forge Ltd.	0.51
Sun Pharmaceutical Inds. Ltd. Bosch Ltd.	0.50
HDFC Bank Ltd.	0.47
Cipla Ltd.	0.43
Mahanagar Gas Ltd	0.42
Kotak Mahindra Bank Ltd.	0.42
Maruti Suzuki India Ltd. Hindustan Zinc Ltd.	0.41
Cholamandalam Investment And Finance Co. Ltd.	0.37
Axis Bank Ltd.	0.33

Birla Sun Life
Insurance

Castrol India Ltd.	0.32	Aurobindo Pharma Ltd.	0.38	8.2% Government Of India 2024	0.01
L&T Finance Holdings Ltd	0.31	Divis Laboratories Ltd.	0.38	7.8% Government Of India 2020	0.01
•		Mahanagar Gas Ltd	0.37		000001
Bharat Financial Inclusion Ltd	0.30	Tata Chemicals Ltd.	0.36		
Bajaj Auto Ltd.	0.30	Bajaj Auto Ltd.	0.35	·	34.77
MRF Ltd.	0.29	Indusind Bank Ltd. Bosch Ltd.	0.33 0.33	2% Tata Steel Ltd. 2022	0.98
Aurobindo Pharma Ltd.	0.29	PNB Housing Finance Limited	0.29	10.75% Reliance Industries Ltd. 2018	0.84
Ultratech Cement Ltd.	0.28	Britannia Industries Ltd.	0.27	9.05% State Bank Of India 2020	0.72 0.46
Federal Bank Ltd.	0.28	Tech Mahindra Ltd.	0.26	9.1% State Bank Of Mysore 2019	0.46
Glenmark Pharmaceuticals Ltd.	0.27	Escorts Limited	0.26	9.48% Rural Electrification Corpn. Ltd. 2021	0.43
Indian Oil Corpn. Ltd.	0.27	Tata Steel Ltd. Sanofi India Limited.	0.26	8.55% Indian Railway Finance Corpn. Ltd. 2019	0.44
·	0.27	Indian Oil Corpn. Ltd.	0.26 0.25	7.5% Apollo Tyres Ltd. 2023	0.44
Finolex Cables		Dabur India Ltd.	0.25	10.85% Punjab National Bank 2023	
Muthoot Finance Ltd.	0.26	Bharat Forge Ltd.	0.25	9.02% Rural Electrification Corpn. Ltd. 2022	0.40
Ujjivan Financial Services Ltd	0.26	HCL Technologies Ltd.	0.25	8.27% Rural Electrification Corpn. Ltd. 2025	0.39
Ashok Leyland Ltd.	0.25	Nestle India Ltd.	0.24	9.15% Larsen & Toubro Ltd. 2020	0.39
Cairn India Ltd.	0.24	Cipla Ltd.	0.24	8.03% Power Finance Corpn. Ltd. 2026	0.38
PNB Housing Finance Limited	0.23	Grasim Industries Ltd.	0.24	9.02% Tata Motors Ltd. 2021	0.38
Tata Steel Ltd.	0.23	Bharat Financial Inclusion Ltd Glenmark Pharmaceuticals Ltd.	0.24 0.24	8.95% Larsen & Toubro Ltd. 2020	0.38
	0.22	Pidilite Industries Ltd.	0.22	8.525% LIC Housing Finance Ltd. 2020 8.15% Tata Steel Ltd. 2026	0.36
Hindustan Petroleum Corpn. Ltd.		Niit Technolgies Ltd	0.22	9.35% Rural Electrification Corpn. Ltd. 2022	0.34
ITD Cementation India Limited	0.21	Mahindra And Mahindra Financial Services Ltd.	0.22	·	0.34
S.P. Apparels Limited	0.20	NBCC India Limited	0.22	8.14% Nuclear Power Corpn. Of India Ltd. 2026 8.57% Rural Electrification Corpn. Ltd. 2024	0.31
NBCC India Limited	0.17	Teamlease Services Ltd	0.21	9.75% Tata Motors Ltd. 2020	0.31
Mahindra And Mahindra Financial Services Ltd.	0.17	NIIT Ltd. Shoppers Stop Ltd.	0.20 0.20	10.7% Indian Railway Finance Corpn. Ltd. 2023	0.31
Tech Mahindra Ltd.	0.12	UPL Limited	0.15	8.7% Power Finance Corpn. Ltd. 2020	0.30
Grasim Industries Ltd.	0.11	Mphasis Ltd.	0.13	8.37% NABARD 2020	0.30
		Sonata Software Ltd	0.13		0.30
Shoppers Stop Ltd.	0.11	Sunteck Realty Limited	0.10	8.36% Power Finance Corpn. Ltd. 2020	
Escorts Limited	0.10	6% Zee Telefilms 2022	0.03	9.9% Housing Development Finance Corpn. Ltd. 2018 8.63% L&T Infra Debt Fund Limited 2026	0.30
Sonata Software Ltd	0.09	MMI, Deposits, CBLO & Others	7.14	8.39% Housing Development Finance Corpn. Ltd. 201	
Sun Tv Network Ltd.	0.09	State Bank of Hyderabad 2017	3.15	7.6% Axis Bank Ltd. 2023	0.29
PTC India Financial Services	0.07	Birla Sunlife Mutual Fund	1.13	11.95% Housing Development Finance Corpn. Ltd. 20	
6% Zee Telefilms 2022	0.04	UTI Mutual Fund	0.28	9.55% Hindalco Industries Ltd. 2022	0.28
Ratnamani Metals & Tubes Limited	0.03	DSP Blackrock Mutual Fund	0.17		0.26
Tatilatilati Wetais & Tubes Elitited	0.00	SBI Mutual Fund Cash & Cash Equivalent	0.17 2.24	9% Export Import Bank Of India 2019 9.15% Larsen & Toubro Ltd. 2019	0.27
MMI, Deposits, CBLO & Others	2.58	Cash & Cash Equivalent	2.24	8.5% Indian Railway Finance Corpn. Ltd. 2020	0.26
Birla Sunlife Mutual Fund	0.44	Birla Enhancer Fund		9.15% State Bank Of Patiala 2020	0.24
UTI Mutual Fund	0.04			9.25% LIC Housing Finance Ltd. 2023	0.24
		Government Securities	26.59	8.48% Power Finance Corpn. Ltd. 2024	0.23
Cash & Cash Equivalent	2.10	9.23% Government Of India 2043	3.61	8.78% Power Finance Corpn. Ltd. 2020	0.23
		8.6% Government Of India 2028	3.12	9.3% Housing Development Finance Corpn. Ltd. 2021	
Birla Balancer Fund		9.2% Government Of India 2030	2.38	8.65% Power Finance Corpn. Ltd. 2024	0.23
		8.83% Government Of India 2023	1.94	8.97% Tata Sons Ltd. 2020	0.23
Government Securities	52.74	8.17% Government Of India 2044	1.62	8.65% India Infradebt Ltd 2020	0.22
	OZ.17	or in 70 Government or initial 2011	1.02	0.00% IIIdia IIIIIadebi Lid 2020	0.22
		7.88% Government Of India 2030	1.38	8.44% Can Fin Homes Ltd. 2018	0.22
8.33% Government Of India 2026 8.97% Government Of India 2030	7.23 6.77				
8.33% Government Of India 2026	7.23	7.88% Government Of India 2030	1.38	8.44% Can Fin Homes Ltd. 2018	0.22
8.33% Government Of India 2026 8.97% Government Of India 2030	7.23 6.77	7.88% Government Of India 2030 7.95% Government Of India 2032 8.13% Government Of India 2045 8.26% Government Of India 2027	1.38 1.34 1.06 1.05	8.44% Can Fin Homes Ltd. 2018 7.6% ICICI Bank Ltd. 2023	0.22 0.22
8.33% Government Of India 2026 8.97% Government Of India 2030 8.2% Government Of India 2022 8.6% Government Of India 2028 8.17% Government Of India 2044	7.23 6.77 5.92 5.57 4.39	<ul> <li>7.88% Government Of India 2030</li> <li>7.95% Government Of India 2032</li> <li>8.13% Government Of India 2045</li> <li>8.26% Government Of India 2027</li> <li>8.28% Government Of India 2032</li> </ul>	1.38 1.34 1.06 1.05 0.80	<ul><li>8.44% Can Fin Homes Ltd. 2018</li><li>7.6% ICICI Bank Ltd. 2023</li><li>8.8% Power Grid Corpn. Of India Ltd. 2019</li></ul>	0.22 0.22 0.21 0.21
8.33% Government Of India 2026 8.97% Government Of India 2030 8.2% Government Of India 2022 8.6% Government Of India 2028 8.17% Government Of India 2044 7.95% Government Of India 2032	7.23 6.77 5.92 5.57 4.39 3.26	7.88% Government Of India 2030 7.95% Government Of India 2032 8.13% Government Of India 2045 8.26% Government Of India 2027 8.28% Government Of India 2032 8.24% Government Of India 2027	1.38 1.34 1.06 1.05 0.80 0.69	<ul><li>8.44% Can Fin Homes Ltd. 2018</li><li>7.6% ICICI Bank Ltd. 2023</li><li>8.8% Power Grid Corpn. Of India Ltd. 2019</li><li>9.1% HDFC Bank Ltd. 2022</li></ul>	0.22 0.22 0.21 0.21
8.33% Government Of India 2026 8.97% Government Of India 2030 8.2% Government Of India 2022 8.6% Government Of India 2028 8.17% Government Of India 2044 7.95% Government Of India 2032 5.64% Government Of India 2019	7.23 6.77 5.92 5.57 4.39 3.26 3.03	7.88% Government Of India 2030 7.95% Government Of India 2032 8.13% Government Of India 2045 8.26% Government Of India 2027 8.28% Government Of India 2032 8.24% Government Of India 2027 7.06% Government Of India 2046	1.38 1.34 1.06 1.05 0.80 0.69	<ul> <li>8.44% Can Fin Homes Ltd. 2018</li> <li>7.6% ICICI Bank Ltd. 2023</li> <li>8.8% Power Grid Corpn. Of India Ltd. 2019</li> <li>9.1% HDFC Bank Ltd. 2022</li> <li>8.58% Housing Development Finance Corpn. Ltd. 201</li> </ul>	0.22 0.22 0.21 0.21 18 0.20
8.33% Government Of India 2026 8.97% Government Of India 2030 8.2% Government Of India 2022 8.6% Government Of India 2028 8.17% Government Of India 2044 7.95% Government Of India 2032 5.64% Government Of India 2019 7.46% Government Of India 2017	7.23 6.77 5.92 5.57 4.39 3.26 3.03 2.43	7.88% Government Of India 2030 7.95% Government Of India 2032 8.13% Government Of India 2045 8.26% Government Of India 2027 8.28% Government Of India 2027 7.06% Government Of India 2027 7.06% Government Of India 2046 8.28% Government Of India 2027	1.38 1.34 1.06 1.05 0.80 0.69 0.69	<ul> <li>8.44% Can Fin Homes Ltd. 2018</li> <li>7.6% ICICI Bank Ltd. 2023</li> <li>8.8% Power Grid Corpn. Of India Ltd. 2019</li> <li>9.1% HDFC Bank Ltd. 2022</li> <li>8.58% Housing Development Finance Corpn. Ltd. 2019</li> <li>9.43% Indian Railway Finance Corpn. Ltd. 2018</li> </ul>	0.22 0.22 0.21 0.21 0.21 18 0.20 0.20
8.33% Government Of India 2026 8.97% Government Of India 2030 8.2% Government Of India 2022 8.6% Government Of India 2028 8.17% Government Of India 2044 7.95% Government Of India 2032 5.64% Government Of India 2019 7.46% Government Of India 2017 8.32% Government Of India 2032	7.23 6.77 5.92 5.57 4.39 3.26 3.03 2.43 2.23	7.88% Government Of India 2030 7.95% Government Of India 2032 8.13% Government Of India 2045 8.26% Government Of India 2027 8.28% Government Of India 2032 8.24% Government Of India 2027 7.06% Government Of India 2046 8.28% Government Of India 2047 8.3% Government Of India 2042	1.38 1.34 1.06 1.05 0.80 0.69 0.69 0.65 0.64	<ul> <li>8.44% Can Fin Homes Ltd. 2018</li> <li>7.6% ICICI Bank Ltd. 2023</li> <li>8.8% Power Grid Corpn. Of India Ltd. 2019</li> <li>9.1% HDFC Bank Ltd. 2022</li> <li>8.58% Housing Development Finance Corpn. Ltd. 2019</li> <li>9.43% Indian Railway Finance Corpn. Ltd. 2018</li> <li>8.9% Steel Authority Of India Ltd. 2019</li> </ul>	0.22 0.22 0.21 0.21 0.20 0.20 0.19
8.33% Government Of India 2026 8.97% Government Of India 2030 8.2% Government Of India 2022 8.6% Government Of India 2028 8.17% Government Of India 2044 7.95% Government Of India 2032 5.64% Government Of India 2019 7.46% Government Of India 2017 8.32% Government Of India 2032 8.3% Government Of India 2042	7.23 6.77 5.92 5.57 4.39 3.26 3.03 2.43 2.23 1.90	7.88% Government Of India 2030 7.95% Government Of India 2032 8.13% Government Of India 2045 8.26% Government Of India 2027 8.28% Government Of India 2027 7.06% Government Of India 2027 7.06% Government Of India 2046 8.28% Government Of India 2042 8.15% Government Of India 2042	1.38 1.34 1.06 1.05 0.80 0.69 0.69 0.65 0.64	<ul> <li>8.44% Can Fin Homes Ltd. 2018</li> <li>7.6% ICICI Bank Ltd. 2023</li> <li>8.8% Power Grid Corpn. Of India Ltd. 2019</li> <li>9.1% HDFC Bank Ltd. 2022</li> <li>8.58% Housing Development Finance Corpn. Ltd. 2019</li> <li>9.43% Indian Railway Finance Corpn. Ltd. 2018</li> <li>8.9% Steel Authority Of India Ltd. 2019</li> <li>9.15% ICICI Bank Ltd. 2022</li> </ul>	0.22 0.22 0.21 0.21 18 0.20 0.20 0.19 0.19
8.33% Government Of India 2026 8.97% Government Of India 2030 8.2% Government Of India 2022 8.6% Government Of India 2028 8.17% Government Of India 2044 7.95% Government Of India 2032 5.64% Government Of India 2019 7.46% Government Of India 2017 8.32% Government Of India 2032 8.3% Government Of India 2042 8.79% Government Of India 2042	7.23 6.77 5.92 5.57 4.39 3.26 3.03 2.43 2.23 1.90	7.88% Government Of India 2030 7.95% Government Of India 2032 8.13% Government Of India 2045 8.26% Government Of India 2027 8.28% Government Of India 2027 7.06% Government Of India 2027 7.06% Government Of India 2046 8.28% Government Of India 2027 8.3% Government Of India 2042 8.15% Government Of India 2022 8.2% Government Of India 2022	1.38 1.34 1.06 1.05 0.80 0.69 0.69 0.65 0.64	<ul> <li>8.44% Can Fin Homes Ltd. 2018</li> <li>7.6% ICICI Bank Ltd. 2023</li> <li>8.8% Power Grid Corpn. Of India Ltd. 2019</li> <li>9.1% HDFC Bank Ltd. 2022</li> <li>8.58% Housing Development Finance Corpn. Ltd. 2019</li> <li>9.43% Indian Railway Finance Corpn. Ltd. 2018</li> <li>8.9% Steel Authority Of India Ltd. 2019</li> <li>9.15% ICICI Bank Ltd. 2022</li> <li>8.93% Power Grid Corpn. Of India Ltd. 2025</li> </ul>	0.22 0.22 0.21 0.21 18 0.20 0.20 0.19 0.19 0.19
8.33% Government Of India 2026 8.97% Government Of India 2030 8.2% Government Of India 2022 8.6% Government Of India 2028 8.17% Government Of India 2044 7.95% Government Of India 2032 5.64% Government Of India 2019 7.46% Government Of India 2017 8.32% Government Of India 2032 8.3% Government Of India 2032 8.3% Government Of India 2042 8.79% Government Of India 2021 8.15% Government Of India 2021	7.23 6.77 5.92 5.57 4.39 3.26 3.03 2.43 2.23 1.90 1.78	7.88% Government Of India 2030 7.95% Government Of India 2032 8.13% Government Of India 2045 8.26% Government Of India 2027 8.28% Government Of India 2032 8.24% Government Of India 2027 7.06% Government Of India 2046 8.28% Government Of India 2027 8.3% Government Of India 2022 8.15% Government Of India 2022 8.2% Government Of India 2022 8.3% Government Of India 2025 8.33% Government Of India 2026	1.38 1.34 1.06 1.05 0.80 0.69 0.65 0.64 0.55 0.40	<ul> <li>8.44% Can Fin Homes Ltd. 2018</li> <li>7.6% ICICI Bank Ltd. 2023</li> <li>8.8% Power Grid Corpn. Of India Ltd. 2019</li> <li>9.1% HDFC Bank Ltd. 2022</li> <li>8.58% Housing Development Finance Corpn. Ltd. 2019</li> <li>9.43% Indian Railway Finance Corpn. Ltd. 2018</li> <li>8.9% Steel Authority Of India Ltd. 2019</li> <li>9.15% ICICI Bank Ltd. 2022</li> <li>8.93% Power Grid Corpn. Of India Ltd. 2025</li> <li>8.72% Kotak Mahindra Bank Ltd. 2022</li> </ul>	0.22 0.22 0.21 0.21 18 0.20 0.20 0.19 0.19 0.19 0.18
8.33% Government Of India 2026 8.97% Government Of India 2030 8.2% Government Of India 2022 8.6% Government Of India 2028 8.17% Government Of India 2044 7.95% Government Of India 2032 5.64% Government Of India 2019 7.46% Government Of India 2017 8.32% Government Of India 2032 8.3% Government Of India 2042 8.79% Government Of India 2042	7.23 6.77 5.92 5.57 4.39 3.26 3.03 2.43 2.23 1.90	7.88% Government Of India 2030 7.95% Government Of India 2032 8.13% Government Of India 2045 8.26% Government Of India 2027 8.28% Government Of India 2032 8.24% Government Of India 2027 7.06% Government Of India 2027 7.06% Government Of India 2027 8.3% Government Of India 2042 8.15% Government Of India 2042 8.15% Government Of India 2022 8.2% Government Of India 2025 8.33% Government Of India 2026 7.59% Government Of India 2026	1.38 1.34 1.06 1.05 0.80 0.69 0.65 0.64 0.55 0.40 0.40	<ul> <li>8.44% Can Fin Homes Ltd. 2018</li> <li>7.6% ICICI Bank Ltd. 2023</li> <li>8.8% Power Grid Corpn. Of India Ltd. 2019</li> <li>9.1% HDFC Bank Ltd. 2022</li> <li>8.58% Housing Development Finance Corpn. Ltd. 2019</li> <li>9.43% Indian Railway Finance Corpn. Ltd. 2018</li> <li>8.9% Steel Authority Of India Ltd. 2019</li> <li>9.15% ICICI Bank Ltd. 2022</li> <li>8.93% Power Grid Corpn. Of India Ltd. 2025</li> <li>8.72% Kotak Mahindra Bank Ltd. 2022</li> <li>9.1% State Bank Of India 2019</li> </ul>	0.22 0.22 0.21 0.21 18 0.20 0.20 0.19 0.19 0.19 0.18 0.18
8.33% Government Of India 2026 8.97% Government Of India 2030 8.2% Government Of India 2022 8.6% Government Of India 2028 8.17% Government Of India 2044 7.95% Government Of India 2032 5.64% Government Of India 2019 7.46% Government Of India 2017 8.32% Government Of India 2032 8.3% Government Of India 2042 8.79% Government Of India 2021 8.15% Government Of India 2021 8.15% Government Of India 2022 7% Government Of India 2022	7.23 6.77 5.92 5.57 4.39 3.26 3.03 2.43 2.23 1.90 1.78 1.74	7.88% Government Of India 2030 7.95% Government Of India 2032 8.13% Government Of India 2045 8.26% Government Of India 2027 8.28% Government Of India 2027 7.06% Government Of India 2027 7.06% Government Of India 2027 8.28% Government Of India 2027 8.3% Government Of India 2042 8.15% Government Of India 2042 8.15% Government Of India 2022 8.2% Government Of India 2025 8.33% Government Of India 2026 7.59% Government Of India 2026 8.22% State Government Of Punjab 2026	1.38 1.34 1.06 1.05 0.80 0.69 0.65 0.64 0.55 0.40 0.40 0.39	8.44% Can Fin Homes Ltd. 2018 7.6% ICICI Bank Ltd. 2023 8.8% Power Grid Corpn. Of India Ltd. 2019 9.1% HDFC Bank Ltd. 2022 8.58% Housing Development Finance Corpn. Ltd. 2019 9.43% Indian Railway Finance Corpn. Ltd. 2018 8.9% Steel Authority Of India Ltd. 2019 9.15% ICICI Bank Ltd. 2022 8.93% Power Grid Corpn. Of India Ltd. 2025 8.72% Kotak Mahindra Bank Ltd. 2022 9.1% State Bank Of India 2019 8.71% Can Fin Homes Ltd. 2018 9.7% Tata Sons Ltd. 2022	0.22 0.22 0.21 0.21 18 0.20 0.20 0.19 0.19 0.19 0.18 0.18
8.33% Government Of India 2026 8.97% Government Of India 2030 8.2% Government Of India 2022 8.6% Government Of India 2028 8.17% Government Of India 2044 7.95% Government Of India 2044 7.95% Government Of India 2019 7.46% Government Of India 2019 7.46% Government Of India 2017 8.32% Government Of India 2032 8.3% Government Of India 2042 8.79% Government Of India 2021 8.15% Government Of India 2022 7% Government Of India 2022 6.9% Government Of India 2019 8.08% Government Of India 2022 8.28% Government Of India 2022	7.23 6.77 5.92 5.57 4.39 3.26 3.03 2.43 2.23 1.90 1.78 1.74 1.64 1.64 1.39 0.92	7.88% Government Of India 2030 7.95% Government Of India 2032 8.13% Government Of India 2045 8.26% Government Of India 2027 8.28% Government Of India 2022 7.06% Government Of India 2027 7.06% Government Of India 2046 8.28% Government Of India 2042 8.15% Government Of India 2042 8.15% Government Of India 2022 8.2% Government Of India 2025 8.33% Government Of India 2025 8.33% Government Of India 2026 7.55% Government Of India 2026 8.22% State Government Of Punjab 2026 8.08% Government Of India 2022	1.38 1.34 1.06 1.05 0.80 0.69 0.65 0.64 0.55 0.40 0.39 0.39	8.44% Can Fin Homes Ltd. 2018 7.6% ICICI Bank Ltd. 2023 8.8% Power Grid Corpn. Of India Ltd. 2019 9.1% HDFC Bank Ltd. 2022 8.58% Housing Development Finance Corpn. Ltd. 2019 9.43% Indian Railway Finance Corpn. Ltd. 2018 8.9% Steel Authority Of India Ltd. 2019 9.15% ICICI Bank Ltd. 2022 8.93% Power Grid Corpn. Of India Ltd. 2025 8.72% Kotak Mahindra Bank Ltd. 2022 9.1% State Bank Of India 2019 8.71% Can Fin Homes Ltd. 2018 9.7% Tata Sons Ltd. 2022 9.18% Tata Sons Ltd. 2020 9.9% NABARD 2017	0.22 0.22 0.21 0.21 18 0.20 0.20 0.19 0.19 0.18 0.18 0.18 0.18
8.33% Government Of India 2026 8.97% Government Of India 2030 8.2% Government Of India 2022 8.6% Government Of India 2028 8.17% Government Of India 2044 7.95% Government Of India 2044 7.95% Government Of India 2019 7.46% Government Of India 2019 7.46% Government Of India 2017 8.32% Government Of India 2032 8.3% Government Of India 2032 8.79% Government Of India 2021 8.15% Government Of India 2022 7% Government Of India 2022 6.9% Government Of India 2019 8.08% Government Of India 2019 8.08% Government Of India 2022 8.28% Government Of India 2032 8.83% Government Of India 2032	7.23 6.77 5.92 5.57 4.39 3.26 3.03 2.43 2.23 1.90 1.78 1.74 1.64 1.39 0.92 0.91	7.88% Government Of India 2030 7.95% Government Of India 2032 8.13% Government Of India 2045 8.26% Government Of India 2027 8.28% Government Of India 2027 7.06% Government Of India 2027 7.06% Government Of India 2046 8.28% Government Of India 2027 8.3% Government Of India 2022 8.15% Government Of India 2022 8.2% Government Of India 2022 8.33% Government Of India 2026 7.59% Government Of India 2026 8.22% State Government Of India 2026 8.22% State Government Of India 2022 8.2% Government Of India 2022 8.2% Government Of India 2022	1.38 1.34 1.06 1.05 0.80 0.69 0.65 0.64 0.55 0.40 0.40 0.39 0.39	8.44% Can Fin Homes Ltd. 2018 7.6% ICICI Bank Ltd. 2023 8.8% Power Grid Corpn. Of India Ltd. 2019 9.1% HDFC Bank Ltd. 2022 8.58% Housing Development Finance Corpn. Ltd. 2019 9.43% Indian Railway Finance Corpn. Ltd. 2018 8.9% Steel Authority Of India Ltd. 2019 9.15% ICICI Bank Ltd. 2022 8.93% Power Grid Corpn. Of India Ltd. 2025 8.72% Kotak Mahindra Bank Ltd. 2022 9.1% State Bank Of India 2019 8.71% Can Fin Homes Ltd. 2018 9.7% Tata Sons Ltd. 2022 9.18% Tata Sons Ltd. 2020 9.9% NABARD 2017 9.9% Tata Sons Ltd. 2024	0.22 0.22 0.21 0.21 18 0.20 0.20 0.19 0.19 0.18 0.18 0.18 0.18 0.17 0.17
8.33% Government Of India 2026 8.97% Government Of India 2030 8.2% Government Of India 2022 8.6% Government Of India 2028 8.17% Government Of India 2044 7.95% Government Of India 2044 7.95% Government Of India 2019 7.46% Government Of India 2019 7.46% Government Of India 2017 8.32% Government Of India 2032 8.3% Government Of India 2032 8.79% Government Of India 2021 8.15% Government Of India 2022 7% Government Of India 2022 6.9% Government Of India 2022 6.9% Government Of India 2022 8.28% Government Of India 2032 8.28% Government Of India 2032 8.28% Government Of India 2032 8.28% Government Of India 2023 8.28% Government Of India 2023 8.28% Government Of India 2023	7.23 6.77 5.92 5.57 4.39 3.26 3.03 2.43 2.23 1.90 1.78 1.74 1.64 1.64 1.39 0.92 0.91	7.88% Government Of India 2030 7.95% Government Of India 2032 8.13% Government Of India 2045 8.26% Government Of India 2027 8.28% Government Of India 2022 7.06% Government Of India 2027 7.06% Government Of India 2046 8.28% Government Of India 2042 8.15% Government Of India 2042 8.15% Government Of India 2022 8.2% Government Of India 2025 8.33% Government Of India 2025 8.33% Government Of India 2026 7.55% Government Of India 2026 8.22% State Government Of Punjab 2026 8.08% Government Of India 2022	1.38 1.34 1.06 1.05 0.80 0.69 0.65 0.64 0.55 0.40 0.39 0.39	8.44% Can Fin Homes Ltd. 2018 7.6% ICICI Bank Ltd. 2023 8.8% Power Grid Corpn. Of India Ltd. 2019 9.1% HDFC Bank Ltd. 2022 8.58% Housing Development Finance Corpn. Ltd. 2019 9.43% Indian Railway Finance Corpn. Ltd. 2018 8.9% Steel Authority Of India Ltd. 2019 9.15% ICICI Bank Ltd. 2022 8.93% Power Grid Corpn. Of India Ltd. 2025 8.72% Kotak Mahindra Bank Ltd. 2022 9.1% State Bank Of India 2019 8.71% Can Fin Homes Ltd. 2018 9.7% Tata Sons Ltd. 2020 9.9% NABARD 2017 9.9% Tata Sons Ltd. 2024 8.5% NHPC Ltd. 2029	0.22 0.22 0.21 0.21 18 0.20 0.20 0.19 0.19 0.18 0.18 0.18 0.17 0.16 0.16
8.33% Government Of India 2026 8.97% Government Of India 2030 8.2% Government Of India 2022 8.6% Government Of India 2028 8.17% Government Of India 2024 7.95% Government Of India 2044 7.95% Government Of India 2019 7.46% Government Of India 2019 7.46% Government Of India 2017 8.32% Government Of India 2032 8.3% Government Of India 2032 8.79% Government Of India 2021 8.15% Government Of India 2022 7% Government Of India 2022 6.9% Government Of India 2019 8.08% Government Of India 2022 8.28% Government Of India 2032 8.83% Government Of India 2032 8.83% Government Of India 2023 Corporate Debt 9% Export Import Bank Of India 2019	7.23 6.77 5.92 5.57 4.39 3.26 3.03 2.43 2.23 1.90 1.78 1.74 1.64 1.39 0.92 0.91	7.88% Government Of India 2030 7.95% Government Of India 2032 8.13% Government Of India 2045 8.26% Government Of India 2027 8.28% Government Of India 2032 8.24% Government Of India 2027 7.06% Government Of India 2027 7.06% Government Of India 2027 8.3% Government Of India 2022 8.15% Government Of India 2022 8.2% Government Of India 2022 8.33% Government Of India 2026 7.59% Government Of India 2026 8.22% State Government Of India 2026 8.28% Government Of India 2022	1.38 1.34 1.06 1.05 0.80 0.69 0.65 0.64 0.55 0.40 0.39 0.39 0.38 0.32	8.44% Can Fin Homes Ltd. 2018 7.6% ICICI Bank Ltd. 2023 8.8% Power Grid Corpn. Of India Ltd. 2019 9.1% HDFC Bank Ltd. 2022 8.58% Housing Development Finance Corpn. Ltd. 2019 9.43% Indian Railway Finance Corpn. Ltd. 2018 8.9% Steel Authority Of India Ltd. 2019 9.15% ICICI Bank Ltd. 2022 8.93% Power Grid Corpn. Of India Ltd. 2025 8.72% Kotak Mahindra Bank Ltd. 2022 9.11% State Bank Of India 2019 8.71% Can Fin Homes Ltd. 2019 9.7% Tata Sons Ltd. 2022 9.18% Tata Sons Ltd. 2020 9.9% NABARD 2017 9.9% Tata Sons Ltd. 2024 8.5% NHPC Ltd. 2029 8.7% Power Finance Corpn. Ltd. 2020	0.22 0.22 0.21 0.21 18 0.20 0.20 0.19 0.19 0.18 0.18 0.18 0.17 0.17 0.16 0.16
8.33% Government Of India 2026 8.97% Government Of India 2030 8.2% Government Of India 2022 8.6% Government Of India 2028 8.17% Government Of India 2044 7.95% Government Of India 2032 5.64% Government Of India 2019 7.46% Government Of India 2017 8.32% Government Of India 2017 8.32% Government Of India 2022 8.79% Government Of India 2042 8.79% Government Of India 2022 8.15% Government Of India 2022 7% Government Of India 2022 6.9% Government Of India 2022 6.9% Government Of India 2019 8.08% Government Of India 2023 8.83% Government Of India 2023 Corporate Debt  9% Export Import Bank Of India 2019 9.39% Power Finance Corpn. Ltd. 2019	7.23 6.77 5.92 5.57 4.39 3.26 3.03 2.43 2.23 1.90 1.78 1.74 1.64 1.64 1.39 0.92 0.91 15.56 4.37 3.41	7.88% Government Of India 2030 7.95% Government Of India 2032 8.13% Government Of India 2045 8.26% Government Of India 2027 8.28% Government Of India 2027 7.06% Government Of India 2027 7.06% Government Of India 2027 8.3% Government Of India 2027 8.3% Government Of India 2022 8.15% Government Of India 2022 8.15% Government Of India 2022 8.28% Government Of India 2026 8.29% State Government Of Punjab 2026 8.28% Government Of India 2022 8.29% Government Of India 2022 8.39% Government Of India 2019 8.32% Government Of India 2032	1.38 1.34 1.06 1.05 0.80 0.69 0.69 0.65 0.64 0.55 0.40 0.40 0.39 0.39 0.38 0.32 0.26 0.25	8.44% Can Fin Homes Ltd. 2018 7.6% ICICI Bank Ltd. 2023 8.8% Power Grid Corpn. Of India Ltd. 2019 9.1% HDFC Bank Ltd. 2022 8.58% Housing Development Finance Corpn. Ltd. 2019 9.43% Indian Railway Finance Corpn. Ltd. 2018 8.9% Steel Authority Of India Ltd. 2019 9.15% ICICI Bank Ltd. 2022 8.93% Power Grid Corpn. Of India Ltd. 2025 8.72% Kotak Mahindra Bank Ltd. 2022 9.1% State Bank Of India 2019 8.71% Can Fin Homes Ltd. 2018 9.7% Tata Sons Ltd. 2022 9.18% Tata Sons Ltd. 2020 9.9% NABARD 2017 9.9% Tata Sons Ltd. 2024 8.5% NHPC Ltd. 2029 8.7% Power Finance Corpn. Ltd. 2020 8.5% NHPC Ltd. 2028	0.22 0.21 0.21 18 0.20 0.19 0.19 0.19 0.18 0.18 0.18 0.17 0.17 0.17 0.16 0.16 0.16
8.33% Government Of India 2026 8.97% Government Of India 2030 8.2% Government Of India 2022 8.6% Government Of India 2028 8.17% Government Of India 2044 7.95% Government Of India 2044 7.95% Government Of India 2019 7.46% Government Of India 2017 8.32% Government Of India 2017 8.32% Government Of India 2032 8.3% Government Of India 2022 8.79% Government Of India 2021 8.15% Government Of India 2021 8.15% Government Of India 2022 7% Government Of India 2022 6.9% Government Of India 2019 8.08% Government Of India 2019 8.08% Government Of India 2023 Corporate Debt  9% Export Import Bank Of India 2019 9.39% Power Finance Corpn. Ltd. 2019 9.47% Power Grid Corpn. Of India Ltd. 2022	7.23 6.77 5.92 5.57 4.39 3.26 3.03 2.43 2.23 1.90 1.78 1.74 1.64 1.39 0.92 0.91 15.56 4.37 3.41 2.67	7.88% Government Of India 2030 7.95% Government Of India 2032 8.13% Government Of India 2045 8.26% Government Of India 2027 7.828% Government Of India 2032 8.24% Government Of India 2027 7.06% Government Of India 2027 7.06% Government Of India 2027 8.38% Government Of India 2042 8.15% Government Of India 2042 8.15% Government Of India 2022 8.29% Government Of India 2025 8.33% Government Of India 2026 7.59% Government Of India 2026 8.22% State Government Of Punjab 2026 8.22% Government Of India 2022 8.2% Government Of India 2022 8.2% Government Of India 2022 8.2% Government Of India 2022 8.3% Government Of India 2032 8.4% Government Of India 2032 8.4% Government Of India 2024	1.38 1.34 1.06 1.05 0.80 0.69 0.69 0.65 0.64 0.55 0.40 0.40 0.39 0.39 0.38 0.32 0.26 0.25 0.24	8.44% Can Fin Homes Ltd. 2018 7.6% ICICI Bank Ltd. 2023 8.8% Power Grid Corpn. Of India Ltd. 2019 9.1% HDFC Bank Ltd. 2022 8.58% Housing Development Finance Corpn. Ltd. 2019 9.43% Indian Railway Finance Corpn. Ltd. 2019 9.15% ICICI Bank Ltd. 2022 8.93% Power Grid Corpn. Of India Ltd. 2025 8.72% Kotak Mahindra Bank Ltd. 2022 9.1% State Bank Of India 2019 8.71% Can Fin Homes Ltd. 2018 9.7% Tata Sons Ltd. 2022 9.18% Tata Sons Ltd. 2022 9.18% Tata Sons Ltd. 2020 9.9% NABARD 2017 9.9% Tata Sons Ltd. 2024 8.5% NHPC Ltd. 2029 8.7% Power Finance Corpn. Ltd. 2020 8.5% NHPC Ltd. 2028 9.35% Power Grid Corpn. Of India Ltd. 2021	0.22 0.21 0.21 18 0.20 0.20 0.19 0.19 0.18 0.18 0.18 0.17 0.17 0.16 0.16 0.16 0.16
8.33% Government Of India 2026 8.97% Government Of India 2030 8.2% Government Of India 2022 8.6% Government Of India 2028 8.17% Government Of India 2024 7.95% Government Of India 2032 5.64% Government Of India 2019 7.46% Government Of India 2017 8.32% Government Of India 2032 8.3% Government Of India 2032 8.39% Government Of India 2022 8.15% Government Of India 2021 8.15% Government Of India 2022 7% Government Of India 2022 6.9% Government Of India 2022 8.28% Government Of India 2022 8.29% Fovernment Of India 2023 Corporate Debt 9% Export Import Bank Of India 2019 9.39% Power Finance Corpn. Ltd. 2019 9.47% Power Grid Corpn. Of India Ltd. 2022 9.35% Power Grid Corpn. Of India Ltd. 2021	7.23 6.77 5.92 5.57 4.39 3.26 3.03 2.43 2.23 1.90 1.78 1.74 1.64 1.64 1.39 0.92 0.91 15.56 4.37 3.41 2.67	7.88% Government Of India 2030 7.95% Government Of India 2032 8.13% Government Of India 2045 8.26% Government Of India 2027 8.28% Government Of India 2027 7.06% Government Of India 2027 7.06% Government Of India 2027 8.38% Government Of India 2027 8.39% Government Of India 2022 8.29% Government Of India 2022 8.29% Government Of India 2022 8.29% Government Of India 2026 7.59% Government Of India 2026 8.22% State Government Of Punjab 2026 8.22% State Government Of India 2022 8.29% Government Of India 2021 8.32% Government Of India 2024 8.79% Government Of India 2024 8.79% Government Of India 2024	1.38 1.34 1.06 1.05 0.80 0.69 0.69 0.65 0.64 0.55 0.40 0.40 0.39 0.39 0.38 0.32 0.26 0.25 0.24 0.20	8.44% Can Fin Homes Ltd. 2018 7.6% ICICI Bank Ltd. 2023 8.8% Power Grid Corpn. Of India Ltd. 2019 9.1% HDFC Bank Ltd. 2022 8.58% Housing Development Finance Corpn. Ltd. 2019 9.43% Indian Railway Finance Corpn. Ltd. 2018 8.9% Steel Authority Of India Ltd. 2019 9.15% ICICI Bank Ltd. 2022 8.93% Power Grid Corpn. Of India Ltd. 2025 8.72% Kotak Mahindra Bank Ltd. 2022 9.1% State Bank Of India 2019 8.71% Can Fin Homes Ltd. 2018 9.7% Tata Sons Ltd. 2022 9.18% Tata Sons Ltd. 2022 9.18% Tata Sons Ltd. 2020 9.9% NABARD 2017 9.9% Tata Sons Ltd. 2024 8.5% NHPC Ltd. 2029 8.7% Power Finance Corpn. Ltd. 2020 8.5% NHPC Ltd. 2028 9.35% Power Grid Corpn. Of India Ltd. 2021 8.83% Export Import Bank Of India 2023	0.22 0.21 0.21 18 0.20 0.20 0.19 0.19 0.18 0.18 0.18 0.17 0.17 0.16 0.16 0.16 0.16 0.16
8.33% Government Of India 2026 8.97% Government Of India 2030 8.2% Government Of India 2022 8.6% Government Of India 2028 8.17% Government Of India 2044 7.95% Government Of India 2044 7.95% Government Of India 2019 7.46% Government Of India 2019 7.46% Government Of India 2017 8.32% Government Of India 2032 8.39% Government Of India 2042 8.79% Government Of India 2021 8.15% Government Of India 2022 7% Government Of India 2022 6.9% Government Of India 2022 6.9% Government Of India 2022 8.28% Government Of India 2022 8.28% Government Of India 2032 8.83% Government Of India 2032 8.83% Government Of India 2023 Corporate Debt 9% Export Import Bank Of India 2019 9.39% Power Finance Corpn. Ltd. 2019 9.47% Power Grid Corpn. Of India Ltd. 2022 9.35% Power Grid Corpn. Of India Ltd. 2021 8.9% Steel Authority Of India Ltd. 2019	7.23 6.77 5.92 5.57 4.39 3.26 3.03 2.43 2.23 1.90 1.78 1.74 1.64 1.64 1.39 0.92 0.91 15.56 4.37 3.41 2.67 1.77	7.88% Government Of India 2030 7.95% Government Of India 2032 8.13% Government Of India 2045 8.26% Government Of India 2027 8.28% Government Of India 2027 7.06% Government Of India 2027 7.06% Government Of India 2027 7.06% Government Of India 2046 8.28% Government Of India 2022 8.3% Government Of India 2022 8.15% Government Of India 2022 8.2% Government Of India 2022 8.33% Government Of India 2026 7.59% Government Of India 2026 8.22% State Government Of India 2022 8.2% Government Of India 2022 8.2% Government Of India 2022 8.2% Government Of India 2022 8.4% Government Of India 2032 8.4% Government Of India 2032 8.4% Government Of India 2024 8.79% Government Of India 2021 8.35% Government Of India 2021	1.38 1.34 1.06 1.05 0.80 0.69 0.69 0.65 0.64 0.55 0.40 0.40 0.39 0.38 0.32 0.26 0.25 0.24 0.20 0.19	8.44% Can Fin Homes Ltd. 2018 7.6% ICICI Bank Ltd. 2023 8.8% Power Grid Corpn. Of India Ltd. 2019 9.1% HDFC Bank Ltd. 2022 8.58% Housing Development Finance Corpn. Ltd. 2019 9.43% Indian Railway Finance Corpn. Ltd. 2018 8.9% Steel Authority Of India Ltd. 2019 9.15% ICICI Bank Ltd. 2022 8.93% Power Grid Corpn. Of India Ltd. 2025 8.72% Kotak Mahindra Bank Ltd. 2022 9.1% State Bank Of India 2019 8.71% Can Fin Homes Ltd. 2018 9.7% Tata Sons Ltd. 2022 9.18% Tata Sons Ltd. 2022 9.9% NABARD 2017 9.9% Tata Sons Ltd. 2024 8.5% NHPC Ltd. 2029 8.7% Power Finance Corpn. Ltd. 2020 8.5% NHPC Ltd. 2028 9.35% Power Grid Corpn. Of India Ltd. 2021 8.83% Export Import Bank Of India 2023 8.14% Nuclear Power Corpn. Of India Ltd. 2027	0.22 0.22 0.21 0.21 18 0.20 0.20 0.19 0.19 0.18 0.18 0.17 0.17 0.16 0.16 0.16 0.16 0.16 0.16
8.33% Government Of India 2026 8.97% Government Of India 2030 8.2% Government Of India 2022 8.6% Government Of India 2028 8.17% Government Of India 2044 7.95% Government Of India 2044 7.95% Government Of India 2019 7.46% Government Of India 2019 7.46% Government Of India 2017 8.32% Government Of India 2032 8.3% Government Of India 2022 8.79% Government Of India 2021 8.15% Government Of India 2022 7% Government Of India 2022 6.9% Government Of India 2022 6.9% Government Of India 2022 8.28% Government Of India 2023 Corporate Debt 9% Export Import Bank Of India 2019 9.39% Power Finance Corpn. Ltd. 2019 9.47% Power Grid Corpn. Of India Ltd. 2022 8.9% Steel Authority Of India Ltd. 2021 8.9% Steel Authority Of India Ltd. 2019	7.23 6.77 5.92 5.57 4.39 3.26 3.03 2.43 2.23 1.90 1.78 1.74 1.64 1.64 1.39 0.92 0.91 <b>15.56</b> 4.37 3.41 2.67 1.77 1.61	7.88% Government Of India 2030 7.95% Government Of India 2032 8.13% Government Of India 2045 8.26% Government Of India 2027 8.28% Government Of India 2027 7.06% Government Of India 2027 7.06% Government Of India 2027 8.3% Government Of India 2027 8.3% Government Of India 2022 8.15% Government Of India 2022 8.2% Government Of India 2022 8.2% Government Of India 2026 7.59% Government Of India 2026 8.22% State Government Of India 2026 8.28% Government Of India 2022 8.2% Government Of India 2022 8.4% Government Of India 2021 8.35% Government Of India 2024 8.79% Government Of India 2024 8.79% Government Of India 2024 8.79% Government Of India 2021 8.35% Government Of India 2021 8.35% Government Of India 2021	1.38 1.34 1.06 1.05 0.80 0.69 0.69 0.65 0.64 0.55 0.40 0.39 0.39 0.38 0.32 0.26 0.25 0.24 0.20 0.19 0.19	8.44% Can Fin Homes Ltd. 2018 7.6% ICICI Bank Ltd. 2023 8.8% Power Grid Corpn. Of India Ltd. 2019 9.1% HDFC Bank Ltd. 2022 8.58% Housing Development Finance Corpn. Ltd. 2019 9.43% Indian Railway Finance Corpn. Ltd. 2018 8.9% Steel Authority Of India Ltd. 2019 9.15% ICICI Bank Ltd. 2022 8.93% Power Grid Corpn. Of India Ltd. 2025 8.72% Kotak Mahindra Bank Ltd. 2022 9.1% State Bank Of India 2019 8.71% Can Fin Homes Ltd. 2019 9.7% Tata Sons Ltd. 2022 9.18% Tata Sons Ltd. 2022 9.9% NABARD 2017 9.9% Tata Sons Ltd. 2024 8.5% NHPC Ltd. 2029 8.7% Power Finance Corpn. Ltd. 2020 8.5% NHPC Ltd. 2029 9.35% Power Grid Corpn. Of India Ltd. 2021 8.83% Export Import Bank Of India 2023 8.14% Nuclear Power Corpn. Of India Ltd. 2027 8.82% Rural Electrification Corpn. Ltd. 2023	0.22 0.22 0.21 18 0.20 0.19 0.19 0.18 0.18 0.18 0.17 0.17 0.16 0.16 0.16 0.16 0.16 0.16
8.33% Government Of India 2026 8.97% Government Of India 2030 8.2% Government Of India 2022 8.6% Government Of India 2028 8.17% Government Of India 2044 7.95% Government Of India 2044 7.95% Government Of India 2019 7.46% Government Of India 2019 7.46% Government Of India 2017 8.32% Government Of India 2021 8.3% Government Of India 2022 8.79% Government Of India 2022 7% Government Of India 2022 7% Government Of India 2022 6.9% Government Of India 2022 8.28% Government Of India 2022 8.28% Government Of India 2022 8.28% Government Of India 2032 8.83% Government Of India 2022 8.28% Government Of India 2022 8.28% Government Of India 2022 8.28% Government Of India 2022 8.35% Power Finance Corpn. Ltd. 2019 9.37% Power Grid Corpn. Of India Ltd. 2022 9.35% Power Grid Corpn. Of India Ltd. 2021 8.9% Steel Authority Of India Ltd. 2019 10.85% Rural Electrification Corpn. Ltd. 2018 9.36% Power Finance Corpn. Ltd. 2021	7.23 6.77 5.92 5.57 4.39 3.26 3.03 2.43 2.23 1.90 1.78 1.74 1.64 1.39 0.92 0.91 15.56 4.37 3.41 2.67 1.77 1.61 1.03 0.71	7.88% Government Of India 2030 7.95% Government Of India 2032 8.13% Government Of India 2045 8.26% Government Of India 2027 8.28% Government Of India 2027 7.06% Government Of India 2027 7.06% Government Of India 2027 8.3% Government Of India 2027 8.3% Government Of India 2022 8.15% Government Of India 2022 8.2% Government Of India 2022 8.2% Government Of India 2026 7.59% Government Of India 2026 8.22% State Government Of Punjab 2026 8.28% Government Of India 2022 8.2% Government Of India 2022 8.2% Government Of India 2022 8.2% Government Of India 2022 8.28% Government Of India 2022 8.28% Government Of India 2022 8.35% Government Of India 2024 8.35% Government Of India 2024 8.35% Government Of India 2021 8.35% Government Of India 2021 8.35% Government Of India 2022 8.83% Government Of India 2026 8.83% Government Of India 2026	1.38 1.34 1.06 1.05 0.80 0.69 0.65 0.64 0.39 0.39 0.38 0.32 0.26 0.25 0.24 0.20 0.19 0.19 0.14	8.44% Can Fin Homes Ltd. 2018 7.6% ICICI Bank Ltd. 2023 8.8% Power Grid Corpn. Of India Ltd. 2019 9.1% HDFC Bank Ltd. 2022 8.58% Housing Development Finance Corpn. Ltd. 2019 9.43% Indian Railway Finance Corpn. Ltd. 2018 8.9% Steel Authority Of India Ltd. 2019 9.15% ICICI Bank Ltd. 2022 8.93% Power Grid Corpn. Of India Ltd. 2025 8.72% Kotak Mahindra Bank Ltd. 2022 9.1% State Bank Of India 2019 8.71% Can Fin Homes Ltd. 2018 9.7% Tata Sons Ltd. 2022 9.18% Tata Sons Ltd. 2022 9.18% Tata Sons Ltd. 2020 9.9% NABARD 2017 9.9% NABARD 2017 9.9% Tata Sons Ltd. 2024 8.5% NHPC Ltd. 2029 8.7% Power Finance Corpn. Ltd. 2020 8.5% NHPC Ltd. 2028 9.35% Power Grid Corpn. Of India Ltd. 2021 8.83% Export Import Bank Of India 2023 8.14% Nuclear Power Corpn. Of India Ltd. 2027 8.82% Rural Electrification Corpn. Ltd. 2023 8.32% Power Grid Corpn. Of India Ltd. 2025	0.22 0.21 0.21 18 0.20 0.19 0.19 0.19 0.18 0.18 0.17 0.17 0.16 0.16 0.16 0.16 0.16 0.16
8.33% Government Of India 2026 8.97% Government Of India 2030 8.2% Government Of India 2022 8.6% Government Of India 2022 8.6% Government Of India 2044 7.95% Government Of India 2032 5.64% Government Of India 2019 7.46% Government Of India 2017 8.32% Government Of India 2017 8.32% Government Of India 2022 8.3% Government Of India 2042 8.79% Government Of India 2022 8.15% Government Of India 2022 6.9% Government Of India 2022 6.9% Government Of India 2022 6.9% Government Of India 2022 8.28% Government Of India 2022 8.28% Government Of India 2023 8.33% Government Of India 2023 8.83% Fover Import Bank Of India 2019 9.39% Power Finance Corpn. Ltd. 2019 9.47% Power Grid Corpn. Of India Ltd. 2021 8.9% Steel Authority Of India Ltd. 2021 8.9% Steel Authority Of India Ltd. 2019 9.36% Power Finance Corpn. Ltd. 2018 9.36% Power Finance Corpn. Ltd. 2018	7.23 6.77 5.92 5.57 4.39 3.26 3.03 2.43 2.23 1.90 1.78 1.74 1.64 1.39 0.92 0.91 15.56 4.37 3.41 2.67 1.77 1.61 1.03 0.71 24.56	7.88% Government Of India 2030 7.95% Government Of India 2032 8.13% Government Of India 2045 8.26% Government Of India 2027 7.26% Government Of India 2027 7.06% Government Of India 2027 7.06% Government Of India 2027 7.06% Government Of India 2027 8.3% Government Of India 2042 8.15% Government Of India 2022 8.2% Government Of India 2022 8.2% Government Of India 2026 8.23% Government Of India 2026 8.22% State Government Of India 2026 8.22% State Government Of Punjab 2026 8.22% Government Of India 2022 8.2% Government Of India 2022 8.2% Government Of India 2022 8.4% Government Of India 2032 8.4% Government Of India 2024 8.79% Government Of India 2024 8.79% Government Of India 2021 8.35% Government Of India 2022 6.97% Government Of India 2022 8.83% Government Of India 2024 8.83% Government Of India 2024 8.83% Government Of India 2024 8.83% Government Of India 2021	1.38 1.34 1.06 1.05 0.80 0.69 0.69 0.65 0.64 0.55 0.40 0.39 0.39 0.38 0.32 0.26 0.25 0.24 0.20 0.19 0.19 0.14 0.14	8.44% Can Fin Homes Ltd. 2018 7.6% ICICI Bank Ltd. 2023 8.8% Power Grid Corpn. Of India Ltd. 2019 9.1% HDFC Bank Ltd. 2022 8.58% Housing Development Finance Corpn. Ltd. 2019 9.43% Indian Railway Finance Corpn. Ltd. 2018 8.9% Steel Authority Of India Ltd. 2019 9.15% ICICI Bank Ltd. 2022 8.93% Power Grid Corpn. Of India Ltd. 2025 8.72% Kotak Mahindra Bank Ltd. 2022 9.1% State Bank Of India 2019 8.71% Can Fin Homes Ltd. 2018 9.7% Tata Sons Ltd. 2022 9.18% Tata Sons Ltd. 2022 9.18% Tata Sons Ltd. 2020 9.9% NABARD 2017 9.9% Tata Sons Ltd. 2024 8.5% NHPC Ltd. 2029 8.7% Power Finance Corpn. Ltd. 2020 8.5% NHPC Ltd. 2028 9.35% Power Grid Corpn. Of India Ltd. 2021 8.83% Export Import Bank Of India 2023 8.14% Nuclear Power Corpn. Of India Ltd. 2027 8.82% Rural Electrification Corpn. Ltd. 2023 8.32% Power Grid Corpn. Of India Ltd. 2025 9.6% LIC Housing Finance Ltd. 2021	0.22 0.21 0.21 18 0.20 0.19 0.19 0.19 0.18 0.18 0.17 0.17 0.16 0.16 0.16 0.16 0.16 0.16 0.16
8.33% Government Of India 2026 8.97% Government Of India 2030 8.2% Government Of India 2022 8.6% Government Of India 2028 8.17% Government Of India 2024 7.95% Government Of India 2044 7.95% Government Of India 2019 7.46% Government Of India 2019 7.46% Government Of India 2012 8.32% Government Of India 2032 8.39% Government Of India 2022 8.79% Government Of India 2021 8.15% Government Of India 2021 8.15% Government Of India 2022 7% Government Of India 2022 6.9% Government Of India 2022 8.28% Government Of India 2019 8.08% Government Of India 2032 8.28% Government Of India 2032 8.38% Government Of India 2023 Corporate Debt  9% Export Import Bank Of India 2019 9.39% Power Finance Corpn. Ltd. 2019 9.47% Power Grid Corpn. Of India Ltd. 2022 9.35% Power Grid Corpn. Of India Ltd. 2019 10.85% Rural Electrification Corpn. Ltd. 2018 9.36% Power Finance Corpn. Ltd. 2018 9.36% Power Finance Corpn. Ltd. 2018	7.23 6.77 5.92 5.57 4.39 3.26 3.03 2.43 2.23 1.90 1.78 1.74 1.64 1.64 1.39 0.92 0.91 15.56 4.37 3.41 2.67 1.77 1.61 1.03 0.71 24.56 1.73	7.88% Government Of India 2030 7.95% Government Of India 2032 8.13% Government Of India 2045 8.26% Government Of India 2027 7.828% Government Of India 2027 7.06% Government Of India 2027 7.06% Government Of India 2027 7.06% Government Of India 2027 8.38% Government Of India 2022 8.39% Government Of India 2022 8.29% Government Of India 2022 8.29% Government Of India 2026 7.59% Government Of India 2026 8.22% State Government Of India 2026 8.22% State Government Of India 2022 8.29% Government Of India 2022 8.39% Government Of India 2032 8.49% Government Of India 2024 8.79% Government Of India 2021 8.35% Government Of India 2021 8.35% Government Of India 2022 6.97% Government Of India 2022 6.839% Government Of India 2022 8.24% Government Of India 2022 8.24% Government Of India 2022	1.38 1.34 1.06 1.05 0.80 0.69 0.69 0.65 0.64 0.55 0.40 0.40 0.39 0.39 0.38 0.32 0.26 0.25 0.24 0.20 0.19 0.19 0.14 0.14 0.13	8.44% Can Fin Homes Ltd. 2018 7.6% ICICI Bank Ltd. 2023 8.8% Power Grid Corpn. Of India Ltd. 2019 9.1% HDFC Bank Ltd. 2022 8.58% Housing Development Finance Corpn. Ltd. 2019 9.43% Indian Railway Finance Corpn. Ltd. 2019 9.15% ICICI Bank Ltd. 2022 8.93% Power Grid Corpn. Of India Ltd. 2025 8.72% Kotak Mahindra Bank Ltd. 2022 9.1% State Bank Of India 2019 8.71% Can Fin Homes Ltd. 2018 9.7% Tata Sons Ltd. 2022 9.18% Tata Sons Ltd. 2022 9.18% Tata Sons Ltd. 2020 9.9% NABARD 2017 9.9% Tata Sons Ltd. 2024 8.5% NHPC Ltd. 2029 8.7% Power Finance Corpn. Ltd. 2020 8.5% NHPC Ltd. 2028 9.35% Power Grid Corpn. Of India Ltd. 2021 8.83% Export Import Bank Of India 2023 8.14% Nuclear Power Corpn. Of India Ltd. 2027 8.82% Rural Electrification Corpn. Ltd. 2025 9.6% LIC Housing Finance Ltd. 2021	0.22 0.21 0.21 18 0.20 0.20 0.19 0.19 0.18 0.18 0.17 0.17 0.16 0.16 0.16 0.16 0.16 0.16 0.16 0.16
8.33% Government Of India 2026 8.97% Government Of India 2030 8.2% Government Of India 2022 8.6% Government Of India 2028 8.17% Government Of India 2044 7.95% Government Of India 2044 7.95% Government Of India 2019 7.46% Government Of India 2019 7.46% Government Of India 2017 8.32% Government Of India 2032 8.3% Government Of India 2022 8.79% Government Of India 2021 8.15% Government Of India 2022 7% Government Of India 2022 6.9% Government Of India 2022 6.9% Government Of India 2022 8.28% Government Of India 2022 8.28% Government Of India 2032 8.83% Government Of India 2023 Corporate Debt 9% Export Import Bank Of India 2019 9.39% Power Finance Corpn. Ltd. 2019 9.47% Power Grid Corpn. Of India Ltd. 2022 9.35% Power Grid Corpn. Of India Ltd. 2021 8.9% Steel Authority Of India Ltd. 2019 10.85% Rural Electrification Corpn. Ltd. 2018 9.36% Power Finance Corpn. Ltd. 2021 Equity HDFC Bank Ltd. Infosys Ltd.	7.23 6.77 5.92 5.57 4.39 3.26 3.03 2.43 2.23 1.90 1.78 1.74 1.64 1.64 1.39 0.92 0.91 15.56 4.37 3.41 2.67 1.77 1.61 1.03 0.71 24.56 1.73 1.72	7.88% Government Of India 2030 7.95% Government Of India 2032 8.13% Government Of India 2045 8.26% Government Of India 2027 8.28% Government Of India 2027 7.06% Government Of India 2027 7.06% Government Of India 2027 8.3% Government Of India 2027 8.3% Government Of India 2022 8.15% Government Of India 2022 8.2% Government Of India 2022 8.2% Government Of India 2026 7.59% Government Of India 2026 8.22% State Government Of India 2026 8.22% State Government Of India 2022 8.2% Government Of India 2022 8.2% Government Of India 2022 8.2% Government Of India 2022 8.28% Government Of India 2022 8.28% Government Of India 2022 8.28% Government Of India 2022 8.35% Government Of India 2024 8.79% Government Of India 2021 8.35% Government Of India 2021 8.35% Government Of India 2022 8.83% Government Of India 2021 8.83% Government Of India 2021 8.83% Government Of India 2022 8.24% Government Of India 2021 8.83% Government Of India 2023 8.24% Government Of India 2023 8.24% Government Of India 2023 8.25% Government Of India 2023 8.26% Government Of India 2023 8.27% Government Of India 2023 8.28% Government Of India 2023 8.29% Government Of India 2023	1.38 1.34 1.06 1.05 0.80 0.69 0.69 0.65 0.64 0.55 0.40 0.40 0.39 0.38 0.32 0.26 0.25 0.24 0.20 0.19 0.19 0.14 0.14 0.13 0.13	8.44% Can Fin Homes Ltd. 2018 7.6% ICICI Bank Ltd. 2023 8.8% Power Grid Corpn. Of India Ltd. 2019 9.1% HDFC Bank Ltd. 2022 8.58% Housing Development Finance Corpn. Ltd. 2019 9.43% Indian Railway Finance Corpn. Ltd. 2018 8.9% Steel Authority Of India Ltd. 2019 9.15% ICICI Bank Ltd. 2022 8.93% Power Grid Corpn. Of India Ltd. 2025 8.72% Kotak Mahindra Bank Ltd. 2022 9.1% State Bank Of India 2019 8.71% Can Fin Homes Ltd. 2018 9.7% Tata Sons Ltd. 2022 9.18% Tata Sons Ltd. 2022 9.18% Tata Sons Ltd. 2020 9.9% NABARD 2017 9.9% Tata Sons Ltd. 2024 8.5% NHPC Ltd. 2029 8.7% Power Finance Corpn. Ltd. 2020 8.5% NHPC Ltd. 2028 9.35% Power Grid Corpn. Of India Ltd. 2021 8.83% Export Import Bank Of India 2023 8.14% Nuclear Power Corpn. Of India Ltd. 2027 8.82% Rural Electrification Corpn. Ltd. 2025 9.6% LIC Housing Finance Ltd. 2021 8.3% Rural Electrification Corpn. Ltd. 2025 8.29% Mahanagar Telephone Nigam Ltd. 2024	0.22 0.21 0.21 18 0.20 0.20 0.19 0.19 0.18 0.18 0.17 0.17 0.16 0.16 0.16 0.16 0.16 0.16 0.16 0.16
8.33% Government Of India 2026 8.97% Government Of India 2030 8.2% Government Of India 2022 8.6% Government Of India 2028 8.17% Government Of India 2044 7.95% Government Of India 2044 7.95% Government Of India 2019 7.46% Government Of India 2019 7.46% Government Of India 2017 8.32% Government Of India 2022 8.3% Government Of India 2022 8.79% Government Of India 2022 7% Government Of India 2022 6.9% Government Of India 2022 6.9% Government Of India 2022 8.28% Government Of India 2023 8.83% Government Of India 2023 Corporate Debt 9% Export Import Bank Of India 2019 9.39% Power Finance Corpn. Ltd. 2019 9.47% Power Grid Corpn. Of India Ltd. 2022 8.9% Steel Authority Of India Ltd. 2021 8.9% Steel Authority Of India Ltd. 2019 10.85% Rural Electrification Corpn. Ltd. 2018 9.36% Power Finance Corpn. Ltd. 2018 9.36% Power Finance Corpn. Ltd. 2021 Equity HDFC Bank Ltd. Infosys Ltd. ICICI Bank Ltd.	7.23 6.77 5.92 5.57 4.39 3.26 3.03 2.43 2.23 1.90 1.78 1.74 1.64 1.39 0.92 0.91 15.56 4.37 3.41 2.67 1.77 1.61 1.03 0.71 24.56 1.73 1.72 1.16	7.88% Government Of India 2030 7.95% Government Of India 2032 8.13% Government Of India 2045 8.26% Government Of India 2027 8.28% Government Of India 2027 7.06% Government Of India 2027 7.06% Government Of India 2027 7.06% Government Of India 2027 8.3% Government Of India 2022 8.3% Government Of India 2022 8.15% Government Of India 2022 8.2% Government Of India 2022 8.2% Government Of India 2026 7.59% Government Of India 2026 8.22% State Government Of Punjab 2026 8.22% Government Of India 2022 8.2% Government Of India 2022 8.2% Government Of India 2022 8.2% Government Of India 2022 8.4% Government Of India 2032 8.4% Government Of India 2024 8.79% Government Of India 2024 8.79% Government Of India 2021 8.35% Government Of India 2022 8.83% Government Of India 2024 8.79% Government Of India 2024 8.79% Government Of India 2024 8.83% Government Of India 2021 8.83% Government Of India 2023 8.24% Government Of India 2021 8.25% Government Of India 2021 8.26% Government Of India 2021 8.27% Government Of India 2021	1.38 1.34 1.06 1.05 0.80 0.69 0.69 0.65 0.64 0.55 0.40 0.39 0.39 0.38 0.32 0.26 0.25 0.24 0.20 0.19 0.19 0.14 0.14 0.13 0.13 0.13 0.13 0.12 0.09 0.08	8.44% Can Fin Homes Ltd. 2018 7.6% ICICI Bank Ltd. 2023 8.8% Power Grid Corpn. Of India Ltd. 2019 9.1% HDFC Bank Ltd. 2022 8.58% Housing Development Finance Corpn. Ltd. 2019 9.43% Indian Railway Finance Corpn. Ltd. 2018 8.9% Steel Authority Of India Ltd. 2019 9.15% ICICI Bank Ltd. 2022 8.93% Power Grid Corpn. Of India Ltd. 2025 8.72% Kotak Mahindra Bank Ltd. 2022 9.1% State Bank Of India 2019 8.71% Can Fin Homes Ltd. 2018 9.7% Tata Sons Ltd. 2020 9.9% NABARD 2017 9.9% Tata Sons Ltd. 2020 9.9% NABARD 2017 9.9% Tata Sons Ltd. 2024 8.5% NHPC Ltd. 2029 8.7% Power Finance Corpn. Ltd. 2020 8.5% NHPC Ltd. 2028 9.35% Power Grid Corpn. Of India Ltd. 2021 8.83% Export Import Bank Of India 2023 8.14% Nuclear Power Corpn. Of India Ltd. 2027 8.82% Rural Electrification Corpn. Ltd. 2025 9.6% LIC Housing Finance Ltd. 2021 8.39% Rural Electrification Corpn. Ltd. 2025 9.6% LIC Housing Finance Ltd. 2021 8.29% Mahanagar Telephone Nigam Ltd. 2024 9.9% Tata Motors Ltd. 2020	0.22 0.22 0.21 0.21 18 0.20 0.19 0.19 0.18 0.18 0.18 0.17 0.16 0.16 0.16 0.16 0.16 0.16 0.16 0.16
8.33% Government Of India 2026 8.97% Government Of India 2030 8.2% Government Of India 2022 8.6% Government Of India 2028 8.17% Government Of India 2024 7.95% Government Of India 2044 7.95% Government Of India 2019 7.46% Government Of India 2017 8.32% Government Of India 2017 8.32% Government Of India 2032 8.3% Government Of India 2032 8.79% Government Of India 2021 8.15% Government Of India 2021 8.15% Government Of India 2022 6.9% Government Of India 2022 6.9% Government Of India 2022 8.28% Government Of India 2032 8.28% Government Of India 2022 9.35% Power Finance Corpn. Ltd. 2019 9.47% Power Grid Corpn. Of India Ltd. 2022 9.35% Power Grid Corpn. Of India Ltd. 2019 10.85% Rural Electrification Corpn. Ltd. 2018 9.36% Power Finance Corpn. Ltd. 2018 9.36% Power Finance Corpn. Ltd. 2021  Equity  HDFC Bank Ltd. Infosys Ltd. ICICI Bank Ltd. Larsen & Toubro Ltd.	7.23 6.77 5.92 5.57 4.39 3.26 3.03 2.43 2.23 1.90 1.78 1.74 1.64 1.39 0.92 0.91 15.56 4.37 3.41 2.67 1.77 1.61 1.03 0.71 24.56 1.73 1.72 1.16 1.15	7.88% Government Of India 2030 7.95% Government Of India 2032 8.13% Government Of India 2045 8.26% Government Of India 2027 8.28% Government Of India 2027 7.06% Government Of India 2027 7.06% Government Of India 2027 7.06% Government Of India 2046 8.28% Government Of India 2042 8.15% Government Of India 2042 8.15% Government Of India 2022 8.2% Government Of India 2026 8.28% Government Of India 2026 8.28% Government Of India 2026 8.29% Government Of India 2026 8.29% Government Of India 2026 8.29% Government Of India 2022 8.2% Government Of India 2022 8.4% Government Of India 2022 8.4% Government Of India 2032 8.4% Government Of India 2024 8.79% Government Of India 2024 8.79% Government Of India 2024 8.35% Government Of India 2024 8.35% Government Of India 2024 8.36% Government Of India 2024 8.37% Government Of India 2024 8.38% Government Of India 2024 8.38% Government Of India 2024 8.24% Government Of India 2033 9.63% State Government Of Maharashtra 2024 8.29% Government Of India 2023 7.94% Government Of India 2021 10.45% Government Of India 2018 8.19% Government Of India 2018	1.38 1.34 1.06 1.05 0.80 0.69 0.69 0.65 0.64 0.55 0.40 0.39 0.39 0.38 0.32 0.26 0.25 0.24 0.20 0.19 0.14 0.14 0.13 0.13 0.12 0.09 0.08 0.07	8.44% Can Fin Homes Ltd. 2018 7.6% ICICI Bank Ltd. 2023 8.8% Power Grid Corpn. Of India Ltd. 2019 9.1% HDFC Bank Ltd. 2022 8.58% Housing Development Finance Corpn. Ltd. 2019 9.43% Indian Railway Finance Corpn. Ltd. 2018 8.9% Steel Authority Of India Ltd. 2019 9.15% ICICI Bank Ltd. 2022 8.93% Power Grid Corpn. Of India Ltd. 2025 8.72% Kotak Mahindra Bank Ltd. 2022 9.11% State Bank Of India 2019 8.71% Can Fin Homes Ltd. 2018 9.7% Tata Sons Ltd. 2022 9.18% Tata Sons Ltd. 2022 9.18% Tata Sons Ltd. 2020 9.9% NABARD 2017 9.9% NABARD 2017 9.9% Tata Sons Ltd. 2024 8.5% NHPC Ltd. 2029 8.7% Power Finance Corpn. Ltd. 2020 8.5% NHPC Ltd. 2028 9.35% Power Grid Corpn. Of India Ltd. 2021 8.83% Export Import Bank Of India 2023 8.14% Nuclear Power Corpn. Of India Ltd. 2027 8.82% Rural Electrification Corpn. Ltd. 2025 9.6% LIC Housing Finance Ltd. 2021 8.39% Rural Electrification Corpn. Ltd. 2025 9.9% Mahanagar Telephone Nigam Ltd. 2024 9.9% Tata Motors Ltd. 2020 8.23% Rural Electrification Corpn. Ltd. 2025	0.22 0.21 0.21 18 0.20 0.19 0.19 0.19 0.18 0.18 0.17 0.17 0.16 0.16 0.16 0.16 0.16 0.16 0.16 0.16
8.33% Government Of India 2026 8.97% Government Of India 2030 8.2% Government Of India 2022 8.6% Government Of India 2028 8.17% Government Of India 2044 7.95% Government Of India 2044 7.95% Government Of India 2019 7.46% Government Of India 2019 7.46% Government Of India 2017 8.32% Government Of India 2032 8.3% Government Of India 2022 8.79% Government Of India 2021 8.15% Government Of India 2022 7% Government Of India 2022 6.9% Government Of India 2022 6.9% Government Of India 2022 8.28% Government Of India 2022 8.28% Government Of India 2023 8.83% Government Of India 2023 Corporate Debt 9% Export Import Bank Of India 2019 9.39% Power Finance Corpn. Ltd. 2019 9.37% Power Grid Corpn. Of India Ltd. 2021 8.9% Steel Authority Of India Ltd. 2021 8.9% Steel Authority Of India Ltd. 2019 10.85% Rural Electrification Corpn. Ltd. 2018 9.36% Power Finance Corpn. Ltd. 2018 9.36% Power Finance Corpn. Ltd. 2021 Equity HDFC Bank Ltd. Infosys Ltd. ICICI Bank Ltd. Larsen & Toubro Ltd. HOusing Development Finance Corpn. Ltd. ITC Ltd.	7.23 6.77 5.92 5.57 4.39 3.26 3.03 2.43 2.23 1.90 1.78 1.74 1.64 1.64 1.39 0.92 0.91 15.56 4.37 3.41 2.67 1.77 1.61 1.03 0.71 24.56 1.73 1.72 1.16 1.15 0.99 0.91	7.88% Government Of India 2030 7.95% Government Of India 2032 8.13% Government Of India 2045 8.26% Government Of India 2027 8.28% Government Of India 2027 7.06% Government Of India 2027 7.06% Government Of India 2027 7.06% Government Of India 2027 8.3% Government Of India 2022 8.3% Government Of India 2022 8.2% Government Of India 2022 8.2% Government Of India 2022 8.2% Government Of India 2026 7.59% Government Of India 2026 8.22% State Government Of India 2022 8.2% Government Of India 2022 8.2% Government Of India 2022 8.2% Government Of India 2022 8.4% Government Of India 2022 8.4% Government Of India 2024 8.79% Government Of India 2024 8.79% Government Of India 2021 8.35% Government Of India 2021 8.35% Government Of India 2021 8.35% Government Of India 2022 8.24% Government Of India 2022 8.24% Government Of India 2021 8.25% Government Of India 2023 7.94% Government Of India 2023 7.94% Government Of India 2021 8.19% Government Of India 2020 9.10.18% Government Of India 2020	1.38 1.34 1.06 1.05 0.80 0.69 0.69 0.65 0.64 0.55 0.40 0.40 0.39 0.38 0.32 0.26 0.25 0.24 0.20 0.19 0.19 0.14 0.14 0.13 0.13 0.12 0.09 0.08 0.07 0.06	8.44% Can Fin Homes Ltd. 2018 7.6% ICICI Bank Ltd. 2023 8.8% Power Grid Corpn. Of India Ltd. 2019 9.1% HDFC Bank Ltd. 2022 8.58% Housing Development Finance Corpn. Ltd. 2019 9.43% Indian Railway Finance Corpn. Ltd. 2018 8.9% Steel Authority Of India Ltd. 2019 9.15% ICICI Bank Ltd. 2022 8.93% Power Grid Corpn. Of India Ltd. 2025 8.72% Kotak Mahindra Bank Ltd. 2022 9.19% State Bank Of India 2019 8.71% Can Fin Homes Ltd. 2018 9.7% Tata Sons Ltd. 2022 9.18% Tata Sons Ltd. 2022 9.18% Tata Sons Ltd. 2020 9.9% NABARD 2017 9.9% Tata Sons Ltd. 2024 8.5% NHPC Ltd. 2029 8.7% Power Finance Corpn. Ltd. 2020 8.5% NHPC Ltd. 2028 9.35% Power Grid Corpn. Of India Ltd. 2021 8.83% Export Import Bank Of India 2023 8.14% Nuclear Power Corpn. Of India Ltd. 2027 8.82% Rural Electrification Corpn. Ltd. 2025 9.6% LIC Housing Finance Ltd. 2021 8.39% Mahanagar Telephone Nigam Ltd. 2024 9.99% Tata Motors Ltd. 2020 8.23% Rural Electrification Corpn. Ltd. 2025 9.6% Hindalco Industries Ltd. 2022	0.22 0.21 0.21 18 0.20 0.19 0.19 0.19 0.18 0.18 0.17 0.17 0.16 0.16 0.16 0.16 0.16 0.16 0.16 0.16
8.33% Government Of India 2026 8.97% Government Of India 2030 8.2% Government Of India 2022 8.6% Government Of India 2028 8.17% Government Of India 2024 7.95% Government Of India 2032 5.64% Government Of India 2019 7.46% Government Of India 2017 8.32% Government Of India 2017 8.32% Government Of India 2032 8.3% Government Of India 2042 8.79% Government Of India 2021 8.15% Government Of India 2021 8.15% Government Of India 2022 6.9% Government Of India 2022 6.9% Government Of India 2022 8.28% Government Of India 2023 8.28% Government Of India 2032 8.28% Government Of India 2032 8.28% Government Of India 2032 8.28% Government Of India 2022 9.35% Power Finance Corpn. Ltd. 2019 9.47% Power Grid Corpn. Of India Ltd. 2022 9.35% Power Grid Corpn. Of India Ltd. 2021 8.9% Steel Authority Of India Ltd. 2019 10.85% Rural Electrification Corpn. Ltd. 2018 9.36% Power Finance Corpn. Ltd. 2018 9.36% Power Finance Corpn. Ltd. 2021  Equity  HDFC Bank Ltd. Infosys Ltd. ICICI Bank Ltd. Larsen & Toubro Ltd. Housing Development Finance Corpn. Ltd. ITC Ltd. Tata Motors Ltd.	7.23 6.77 5.92 5.57 4.39 3.26 3.03 2.43 2.23 1.90 1.78 1.74 1.64 1.39 0.92 0.91 15.56 4.37 3.41 2.67 1.77 1.61 1.03 0.71 24.56 1.73 1.72 1.16 1.15 0.99 0.91 0.86	7.88% Government Of India 2030 7.95% Government Of India 2032 8.13% Government Of India 2045 8.26% Government Of India 2027 8.28% Government Of India 2027 7.06% Government Of India 2027 7.06% Government Of India 2027 7.06% Government Of India 2046 8.28% Government Of India 2027 8.3% Government Of India 2022 8.15% Government Of India 2022 8.2% Government Of India 2022 8.2% Government Of India 2026 7.59% Government Of India 2026 8.22% State Government Of India 2026 8.22% State Government Of India 2022 8.2% Government Of India 2022 8.2% Government Of India 2022 8.4% Government Of India 2022 8.4% Government Of India 2021 8.35% Government Of India 2024 8.79% Government Of India 2024 8.35% Government Of India 2024 8.35% Government Of India 2022 8.24% Government Of India 2021 8.35% Government Of India 2021 8.36% Government Of India 2021 8.28% Government Of India 2021 8.29% Government Of India 2023 7.94% Government Of India 2023 7.94% Government Of India 2021 10.45% Government Of India 2020 10.18% Government Of India 2020 10.18% Government Of India 2026 9.15% Government Of India 2026	1.38 1.34 1.06 1.05 0.80 0.69 0.69 0.65 0.64 0.55 0.40 0.40 0.39 0.38 0.32 0.26 0.25 0.24 0.20 0.19 0.19 0.14 0.14 0.14 0.13 0.13 0.12 0.09 0.08 0.07 0.06 0.06	8.44% Can Fin Homes Ltd. 2018 7.6% ICICI Bank Ltd. 2023 8.8% Power Grid Corpn. Of India Ltd. 2019 9.1% HDFC Bank Ltd. 2022 8.58% Housing Development Finance Corpn. Ltd. 2019 9.43% Indian Railway Finance Corpn. Ltd. 2018 8.9% Steel Authority Of India Ltd. 2019 9.15% ICICI Bank Ltd. 2022 8.93% Power Grid Corpn. Of India Ltd. 2025 8.72% Kotak Mahindra Bank Ltd. 2022 9.1% State Bank Of India 2019 8.71% Can Fin Homes Ltd. 2018 9.7% Tata Sons Ltd. 2022 9.18% Tata Sons Ltd. 2022 9.18% Tata Sons Ltd. 2020 9.9% NABARD 2017 9.9% Tata Sons Ltd. 2024 8.5% NHPC Ltd. 2029 8.7% Power Finance Corpn. Ltd. 2020 8.5% NHPC Ltd. 2028 9.35% Power Grid Corpn. Of India Ltd. 2021 8.83% Export Import Bank Of India 2023 8.14% Nuclear Power Corpn. Of India Ltd. 2027 8.82% Rural Electrification Corpn. Ltd. 2025 9.6% LIC Housing Finance Ltd. 2021 8.39% Rural Electrification Corpn. Ltd. 2025 9.6% LIC Housing Finance Nigam Ltd. 2024 9.9% Tata Motors Ltd. 2020 8.23% Rural Electrification Corpn. Ltd. 2025 9.6% Hindalco Industries Ltd. 2022 9.05% State Bank Of Hyderabad 2020	0.22 0.21 0.21 18 0.20 0.29 0.19 0.19 0.19 0.18 0.18 0.17 0.17 0.16 0.16 0.16 0.16 0.16 0.16 0.16 0.16
8.33% Government Of India 2026 8.97% Government Of India 2030 8.2% Government Of India 2022 8.6% Government Of India 2028 8.17% Government Of India 2044 7.95% Government Of India 2032 5.64% Government Of India 2019 7.46% Government Of India 2019 7.46% Government Of India 2012 8.32% Government Of India 2032 8.33% Government Of India 2022 8.79% Government Of India 2021 8.15% Government Of India 2022 7% Government Of India 2022 7% Government Of India 2022 8.28% Government Of India 2022 8.28% Government Of India 2022 8.28% Government Of India 2032 8.83% Government Of India 2032 8.83% Government Of India 2022 9.35% Power Finance Corpn. Ltd. 2019 9.47% Power Grid Corpn. Of India Ltd. 2022 9.35% Power Grid Corpn. Of India Ltd. 2021 8.9% Steel Authority Of India Ltd. 2019 10.85% Rural Electrification Corpn. Ltd. 2018 9.36% Power Finance Corpn. Ltd. 2021 Equity HDFC Bank Ltd. Larsen & Toubro Ltd. Housing Development Finance Corpn. Ltd. ITC Ltd. Tata Motors Ltd. Kotak Mahindra Bank Ltd.	7.23 6.77 5.92 5.57 4.39 3.26 3.03 2.43 2.23 1.90 1.78 1.74 1.64 1.64 1.39 0.92 0.91 15.56 4.37 3.41 2.67 1.77 1.61 1.03 0.71 24.56 1.73 1.72 1.16 1.15 0.99 0.91 0.86 0.85	7.88% Government Of India 2030 7.95% Government Of India 2032 8.13% Government Of India 2045 8.26% Government Of India 2027 8.28% Government Of India 2027 7.06% Government Of India 2027 7.06% Government Of India 2027 8.3% Government Of India 2027 8.3% Government Of India 2022 8.15% Government Of India 2022 8.2% Government Of India 2022 8.2% Government Of India 2026 7.59% Government Of India 2026 8.22% State Government Of India 2026 8.22% State Government Of India 2022 8.2% Government Of India 2022 8.3% Government Of India 2022 8.4% Government Of India 2024 8.79% Government Of India 2024 8.79% Government Of India 2021 8.35% Government Of India 2021 8.35% Government Of India 2022 8.24% Government Of India 2021 8.35% Government Of India 2033 9.63% State Government Of India 2033 9.63% State Government Of India 2021 10.45% Government Of India 2021 10.45% Government Of India 2020 10.18% Government Of India 2024 8.13% Government Of India 2024 8.13% Government Of India 2024 8.13% Government Of India 2024	1.38 1.34 1.06 1.05 0.80 0.69 0.69 0.65 0.64 0.39 0.39 0.38 0.32 0.26 0.25 0.24 0.20 0.19 0.19 0.14 0.14 0.13 0.13 0.12 0.09 0.08 0.07 0.06 0.06	8.44% Can Fin Homes Ltd. 2018 7.6% ICICI Bank Ltd. 2023 8.8% Power Grid Corpn. Of India Ltd. 2019 9.1% HDFC Bank Ltd. 2022 8.58% Housing Development Finance Corpn. Ltd. 2019 9.43% Indian Railway Finance Corpn. Ltd. 2019 9.15% ICICI Bank Ltd. 2022 8.93% Power Grid Corpn. Of India Ltd. 2025 8.72% Kotak Mahindra Bank Ltd. 2022 9.1% State Bank Of India 2019 8.71% Can Fin Homes Ltd. 2018 9.7% Tata Sons Ltd. 2022 9.18% Tata Sons Ltd. 2022 9.18% Tata Sons Ltd. 2020 9.9% NABARD 2017 9.9% Tata Sons Ltd. 2024 8.5% NHPC Ltd. 2029 8.7% Power Finance Corpn. Ltd. 2020 8.5% NHPC Ltd. 2028 9.35% Power Grid Corpn. Of India Ltd. 2021 8.83% Export Import Bank Of India 2023 8.14% Nuclear Power Corpn. Of India Ltd. 2027 8.82% Rural Electrification Corpn. Ltd. 2025 9.6% LIC Housing Finance Ltd. 2021 8.39% Mahanagar Telephone Nigam Ltd. 2024 9.9% Tata Motors Ltd. 2020 8.23% Rural Electrification Corpn. Ltd. 2025 9.6% Lich Housing Finance Ltd. 2021 8.29% Mahanagar Telephone Nigam Ltd. 2024 9.9% Tata Motors Ltd. 2020 8.23% Rural Electrification Corpn. Ltd. 2025 9.6% Hindalco Industries Ltd. 2022 9.05% State Bank Of Hyderabad 2020 8.78% NTPC Ltd. 2020	0.22 0.21 0.21 18 0.20 0.20 0.19 0.19 0.19 0.18 0.18 0.18 0.17 0.16 0.16 0.16 0.16 0.16 0.16 0.16 0.16
8.33% Government Of India 2026 8.97% Government Of India 2030 8.2% Government Of India 2022 8.6% Government Of India 2028 8.17% Government Of India 2044 7.95% Government Of India 2032 5.64% Government Of India 2019 7.46% Government Of India 2017 8.32% Government Of India 2017 8.32% Government Of India 2032 8.3% Government Of India 2022 8.79% Government Of India 2021 8.15% Government Of India 2022 7% Government Of India 2022 6.9% Government Of India 2022 6.9% Government Of India 2022 8.28% Government Of India 2022 8.28% Government Of India 2032 8.83% Government Of India 2023 Corporate Debt 9% Export Import Bank Of India 2019 9.39% Power Finance Corpn. Ltd. 2019 9.47% Power Grid Corpn. Of India Ltd. 2022 9.35% Power Grid Corpn. Of India Ltd. 2021 8.9% Steel Authority Of India Ltd. 2019 10.85% Rural Electrification Corpn. Ltd. 2018 9.36% Power Finance Corpn. Ltd. 2021 Equity HDFC Bank Ltd. Infosys Ltd. ICICI Bank Ltd. Larsen & Toubro Ltd. Housing Development Finance Corpn. Ltd. ITC Ltd. Tata Motors Ltd. Kotak Mahindra Bank Ltd. Reliance Industries Ltd.	7.23 6.77 5.92 5.57 4.39 3.26 3.03 2.43 2.23 1.90 1.78 1.74 1.64 1.64 1.39 0.92 0.91 15.56 4.37 3.41 2.67 1.77 1.61 1.03 0.71 24.56 1.73 1.72 1.16 1.15 0.99 0.91 0.86 0.85 0.84	7.88% Government Of India 2030 7.95% Government Of India 2032 8.13% Government Of India 2045 8.26% Government Of India 2027 8.28% Government Of India 2027 7.06% Government Of India 2027 7.06% Government Of India 2027 8.3% Government Of India 2027 8.3% Government Of India 2022 8.15% Government Of India 2022 8.2% Government Of India 2022 8.2% Government Of India 2026 8.28% Government Of India 2026 8.28% Government Of India 2026 8.22% State Government Of Punjab 2026 8.28% Government Of India 2022 8.2% Government Of India 2022 8.35% Government Of India 2024 8.79% Government Of India 2024 8.79% Government Of India 2024 8.35% Government Of India 2022 8.24% Government Of India 2022 8.24% Government Of India 2021 8.35% Government Of India 2021 8.35% Government Of India 2021 8.36% Government Of India 2021 8.29% Government Of India 2021 8.49% Government Of India 2021 8.49% Government Of India 2020 8.15% Government Of India 2020 9.15% Government Of India 2022 8.13% Government Of India 2020 9.15% Government Of India 2022 8.13% Government Of India 2022 8.13% Government Of India 2022 8.13% Government Of India 2022	1.38 1.34 1.06 1.05 0.80 0.69 0.69 0.65 0.64 0.39 0.39 0.38 0.32 0.26 0.25 0.24 0.20 0.19 0.19 0.14 0.14 0.13 0.13 0.12 0.09 0.08 0.07 0.06 0.06 0.05 0.05	8.44% Can Fin Homes Ltd. 2018 7.6% ICICI Bank Ltd. 2023 8.8% Power Grid Corpn. Of India Ltd. 2019 9.1% HDFC Bank Ltd. 2022 8.58% Housing Development Finance Corpn. Ltd. 2019 9.43% Indian Railway Finance Corpn. Ltd. 2019 9.15% ICICI Bank Ltd. 2022 8.93% Power Grid Corpn. Of India Ltd. 2025 8.72% Kotak Mahindra Bank Ltd. 2022 9.1% State Bank Of India 2019 8.71% Can Fin Homes Ltd. 2018 9.7% Tata Sons Ltd. 2022 9.18% Tata Sons Ltd. 2022 9.18% Tata Sons Ltd. 2022 9.19% NABARD 2017 9.9% NABARD 2017 9.9% Tata Sons Ltd. 2024 8.5% NHPC Ltd. 2029 8.7% Power Finance Corpn. Ltd. 2020 8.5% NHPC Ltd. 2028 9.35% Power Grid Corpn. Of India Ltd. 2021 8.83% Export Import Bank Of India 2023 8.14% Nuclear Power Corpn. Of India Ltd. 2027 8.82% Rural Electrification Corpn. Ltd. 2025 9.6% LIC Housing Finance Ltd. 2021 8.39% Rural Electrification Corpn. Ltd. 2025 9.6% LIC Housing Finance Ltd. 2021 8.29% Mahanagar Telephone Nigam Ltd. 2024 9.9% Tata Motors Ltd. 2020 8.23% Rural Electrification Corpn. Ltd. 2025 9.6% Hindalco Industries Ltd. 2022 9.05% State Bank Of Hyderabad 2020 8.78% NTPC Ltd. 2020 8.32% Power Grid Corpn. Of India Ltd. 2025 9.6% State Bank Of Hyderabad 2020 8.78% NTPC Ltd. 2020	0.22 0.22 0.21 0.21 18 0.20 0.19 0.19 0.18 0.18 0.18 0.16 0.16 0.16 0.16 0.16 0.16 0.16 0.16
8.33% Government Of India 2026 8.97% Government Of India 2030 8.2% Government Of India 2022 8.6% Government Of India 2028 8.17% Government Of India 2044 7.95% Government Of India 2032 5.64% Government Of India 2019 7.46% Government Of India 2017 8.32% Government Of India 2017 8.32% Government Of India 2022 8.3% Government Of India 2022 8.7% Government Of India 2022 8.7% Government Of India 2022 6.9% Government Of India 2022 6.9% Government Of India 2022 8.88% Government Of India 2022 8.88% Government Of India 2032 8.83% Government Of India 2032 8.83% Government Of India 2022 8.28% Government Of India 2021 8.9% Export Import Bank Of India 2019 9.39% Power Finance Corpn. Ltd. 2019 9.47% Power Grid Corpn. Of India Ltd. 2022 9.35% Power Grid Corpn. Of India Ltd. 2021 8.9% Steel Authority Of India Ltd. 2019 9.36% Power Finance Corpn. Ltd. 2018 9.36% Power Finance Corpn. Ltd. 2018 9.36% Power Finance Corpn. Ltd. 2018 1. ICICI Bank Ltd. 1. Infosys Ltd. 1. ICICI Bank Ltd. 1. Larsen & Toubro Ltd. 1. Housing Development Finance Corpn. Ltd. 1. ITC Ltd. 1. Tata Motors Ltd. 1. Kotak Mahindra Bank Ltd. 8. Reliance Industries Ltd. 8. Sun Pharmaceutical Inds. Ltd.	7.23 6.77 5.92 5.57 4.39 3.26 3.03 2.43 2.23 1.90 1.78 1.74 1.64 1.39 0.92 0.91 15.56 4.37 3.41 2.67 1.77 1.61 1.03 0.71 24.56 1.73 1.72 1.16 1.15 0.99 0.91 0.86 0.85 0.84 0.72	7.88% Government Of India 2030 7.95% Government Of India 2032 8.13% Government Of India 2045 8.26% Government Of India 2027 8.28% Government Of India 2027 7.06% Government Of India 2027 7.06% Government Of India 2027 7.06% Government Of India 2027 8.3% Government Of India 2022 8.15% Government Of India 2022 8.15% Government Of India 2022 8.2% Government Of India 2026 8.28% Government Of India 2026 8.28% Government Of India 2026 8.22% State Government Of Punjab 2026 8.22% Government Of India 2022 8.2% Government Of India 2022 8.2% Government Of India 2022 8.2% Government Of India 2022 8.4% Government Of India 2032 8.4% Government Of India 2032 8.4% Government Of India 2024 8.79% Government Of India 2024 8.79% Government Of India 2024 8.83% Government Of India 2024 8.83% Government Of India 2024 8.83% Government Of India 2021 8.83% Government Of India 2022 8.24% Government Of India 2021 8.29% Government Of India 2023 7.94% Government Of India 2021 10.45% Government Of India 2021 10.45% Government Of India 2020 10.18% Government Of India 2020 10.18% Government Of India 2024 8.13% Government Of India 2022 8.13% Government Of India 2020 10.18% Government Of India 2021 10.45% Government Of India 2020 10.5% Government Of India 2019 7.46% Government Of India 2019	1.38 1.34 1.06 1.05 0.80 0.69 0.69 0.65 0.64 0.55 0.40 0.40 0.39 0.38 0.32 0.26 0.25 0.24 0.20 0.19 0.19 0.14 0.13 0.13 0.13 0.12 0.09 0.08 0.07 0.06 0.06 0.06 0.05 0.05	8.44% Can Fin Homes Ltd. 2018 7.6% ICICI Bank Ltd. 2023 8.8% Power Grid Corpn. Of India Ltd. 2019 9.1% HDFC Bank Ltd. 2022 8.58% Housing Development Finance Corpn. Ltd. 2019 9.43% Indian Railway Finance Corpn. Ltd. 2018 8.9% Steel Authority Of India Ltd. 2019 9.15% ICICI Bank Ltd. 2022 8.93% Power Grid Corpn. Of India Ltd. 2025 8.72% Kotak Mahindra Bank Ltd. 2022 9.11% State Bank Of India 2019 8.71% Can Fin Homes Ltd. 2019 9.7% Tata Sons Ltd. 2022 9.18% Tata Sons Ltd. 2022 9.18% Tata Sons Ltd. 2020 9.9% NABARD 2017 9.9% Tata Sons Ltd. 2024 8.5% NHPC Ltd. 2029 8.7% Power Finance Corpn. Ltd. 2020 8.5% NHPC Ltd. 2029 8.7% Power Grid Corpn. Of India Ltd. 2021 8.83% Export Import Bank Of India 2023 8.14% Nuclear Power Corpn. Of India Ltd. 2027 8.82% Rural Electrification Corpn. Ltd. 2023 8.32% Power Grid Corpn. Of India Ltd. 2025 9.6% LIC Housing Finance Ltd. 2021 8.39% Rural Electrification Corpn. Ltd. 2025 9.9% Mahanagar Telephone Nigam Ltd. 2024 9.9% Tata Motors Ltd. 2020 8.23% Rural Electrification Corpn. Ltd. 2025 9.6% Hindalco Industries Ltd. 2022 9.05% State Bank Of Hyderabad 2020 8.78% NTPC Ltd. 2020 8.32% Power Grid Corpn. Of India Ltd. 2025 9.05% State Bank Of Hyderabad 2020 8.78% NTPC Ltd. 2020 8.32% Power Grid Corpn. Of India Ltd. 2020	0.22 0.22 0.21 0.21 18 0.20 0.19 0.19 0.18 0.18 0.17 0.17 0.16 0.16 0.16 0.16 0.16 0.16 0.16 0.16
8.33% Government Of India 2026 8.97% Government Of India 2030 8.2% Government Of India 2022 8.6% Government Of India 2028 8.17% Government Of India 2044 7.95% Government Of India 2032 5.64% Government Of India 2019 7.46% Government Of India 2019 7.46% Government Of India 2017 8.32% Government Of India 2032 8.3% Government Of India 2022 8.79% Government Of India 2021 8.15% Government Of India 2022 7% Government Of India 2022 7% Government Of India 2022 8.28% Government Of India 2022 8.28% Government Of India 2022 8.28% Government Of India 2032 8.83% Government Of India 2023 Corporate Debt 9% Export Import Bank Of India 2019 9.39% Power Finance Corpn. Ltd. 2019 9.47% Power Grid Corpn. Of India Ltd. 2022 9.35% Power Grid Corpn. Of India Ltd. 2021 8.9% Steel Authority Of India Ltd. 2019 10.85% Rural Electrification Corpn. Ltd. 2018 9.36% Power Finance Corpn. Ltd. 2018 9.36% Power Finance Corpn. Ltd. 2018 10.85% Rural Electrification Corpn. Ltd. 2018 9.36% Power Finance Corpn. Ltd. 2018 10.85% Rural Electrification Corpn. L	7.23 6.77 5.92 5.57 4.39 3.26 3.03 2.43 2.23 1.90 1.78 1.74 1.64 1.64 1.39 0.92 0.91 15.56 4.37 3.41 2.67 1.77 1.61 1.03 0.71 24.56 1.73 1.72 1.16 1.15 0.99 0.91 0.86 0.85 0.84 0.72 0.63 0.62	7.88% Government Of India 2030 7.95% Government Of India 2032 8.13% Government Of India 2027 8.26% Government Of India 2027 8.28% Government Of India 2027 7.06% Government Of India 2027 7.06% Government Of India 2027 7.06% Government Of India 2027 8.3% Government Of India 2022 8.3% Government Of India 2022 8.15% Government Of India 2022 8.2% Government Of India 2022 8.2% Government Of India 2026 7.59% Government Of India 2026 7.59% Government Of India 2026 8.22% State Government Of India 2022 8.2% Government Of India 2022 8.2% Government Of India 2022 8.4% Government Of India 2022 8.4% Government Of India 2022 8.4% Government Of India 2024 8.79% Government Of India 2024 8.79% Government Of India 2021 8.35% Government Of India 2022 6.97% Government Of India 2022 8.24% Government Of India 2023 7.94% Government Of India 2033 9.63% State Government Of India 2023 7.94% Government Of India 2023 7.94% Government Of India 2021 10.45% Government Of India 2020 10.18% Government Of India 2020 10.18% Government Of India 2024 8.13% Government Of India 2020 10.18% Government Of India 2024 8.13% Government Of India 2020 10.18% Government Of India 2024 8.13% Government Of India 2024 8.13% Government Of India 2024 8.13% Government Of India 2020 10.18% Government Of India 2020 10.18% Government Of India 2021 7.46% Government Of India 2021	1.38 1.34 1.06 1.05 0.80 0.69 0.69 0.65 0.64 0.40 0.39 0.38 0.32 0.26 0.25 0.24 0.20 0.19 0.19 0.14 0.14 0.14 0.13 0.13 0.12 0.09 0.09 0.06 0.05 0.05 0.05	8.44% Can Fin Homes Ltd. 2018 7.6% ICICI Bank Ltd. 2023 8.8% Power Grid Corpn. Of India Ltd. 2019 9.1% HDFC Bank Ltd. 2022 8.58% Housing Development Finance Corpn. Ltd. 2019 9.43% Indian Railway Finance Corpn. Ltd. 2018 8.9% Steel Authority Of India Ltd. 2019 9.15% ICICI Bank Ltd. 2022 8.93% Power Grid Corpn. Of India Ltd. 2025 8.72% Kotak Mahindra Bank Ltd. 2022 9.13% State Bank Of India 2019 8.71% Can Fin Homes Ltd. 2018 9.7% Tata Sons Ltd. 2022 9.18% Tata Sons Ltd. 2020 9.9% NABARD 2017 9.9% NABARD 2017 9.9% Tata Sons Ltd. 2024 8.5% NHPC Ltd. 2029 8.7% Power Finance Corpn. Ltd. 2020 8.5% NHPC Ltd. 2028 9.35% Power Grid Corpn. Of India Ltd. 2021 8.83% Export Import Bank Of India 2023 8.14% Nuclear Power Corpn. Of India Ltd. 2027 8.82% Rural Electrification Corpn. Ltd. 2023 8.32% Power Grid Corpn. Of India Ltd. 2025 9.6% LIC Housing Finance Ltd. 2021 8.39% Rural Electrification Corpn. Ltd. 2025 9.6% LIC Housing Finance Ltd. 2021 8.29% Mahanagar Telephone Nigam Ltd. 2024 9.9% Tata Motors Ltd. 2020 8.23% Rural Electrification Corpn. Ltd. 2025 9.6% Hindalco Industries Ltd. 2022 9.05% State Bank Of Hyderabad 2020 8.78% NTPC Ltd. 2020 8.32% Power Grid Corpn. Of India Ltd. 2025 9.6% Hindalco Industries Ltd. 2022 9.05% State Bank Of Hyderabad 2020 8.78% NTPC Ltd. 2020 8.32% Power Grid Corpn. Of India Ltd. 2020 10.7% HDFC Bank Ltd. 2018 9.28% Export Import Bank Of India 2018	0.22 0.21 0.21 18 0.20 0.19 0.19 0.19 0.18 0.18 0.17 0.17 0.16 0.16 0.16 0.16 0.16 0.16 0.16 0.15 0.15 0.15 0.15 0.15
8.33% Government Of India 2026 8.97% Government Of India 2030 8.2% Government Of India 2022 8.6% Government Of India 2028 8.17% Government Of India 2024 7.95% Government Of India 2032 5.64% Government Of India 2019 7.46% Government Of India 2017 8.32% Government Of India 2017 8.32% Government Of India 2022 8.3% Government Of India 2022 8.79% Government Of India 2022 8.79% Government Of India 2022 8.79% Government Of India 2022 6.9% Government Of India 2022 6.9% Government Of India 2022 8.28% Government Of India 2023 8.83% Government Of India 2021 8.9% Export Import Bank Of India 2019 9.39% Power Finance Corpn. Ltd. 2019 9.47% Power Grid Corpn. Of India Ltd. 2021 8.9% Steel Authority Of India Ltd. 2021 8.9% Steel Authority Of India Ltd. 2019 9.36% Power Finance Corpn. Ltd. 2018	7.23 6.77 5.92 5.57 4.39 3.26 3.03 2.43 2.23 1.90 1.78 1.74 1.64 1.39 0.92 0.91 15.56 4.37 3.41 2.67 1.77 1.61 1.03 0.71 24.56 1.73 1.72 1.16 1.15 0.99 0.91 0.86 0.85 0.84 0.72 0.63 0.62 0.61	7.88% Government Of India 2030 7.95% Government Of India 2032 8.13% Government Of India 2027 8.26% Government Of India 2027 8.28% Government Of India 2027 7.06% Government Of India 2027 7.06% Government Of India 2027 8.3% Government Of India 2027 8.3% Government Of India 2022 8.15% Government Of India 2022 8.2% Government Of India 2022 8.2% Government Of India 2026 7.59% Government Of India 2026 8.22% State Government Of India 2026 8.22% State Government Of India 2022 8.2% Government Of India 2022 8.3% Government Of India 2022 8.4% Government Of India 2024 8.79% Government Of India 2024 8.35% Government Of India 2024 8.35% Government Of India 2022 8.24% Government Of India 2024 8.38% Government Of India 2023 7.94% Government Of India 2023 7.94% Government Of India 2023 7.94% Government Of India 2021 10.45% Government Of India 2020 10.18% Government Of India 2021 10.45% Government Of India 2020 10.5% Government Of India 2021 10.45% Government Of India 2021 10.45% Government Of India 2021 10.5% Government Of India 2021	1.38 1.34 1.06 1.05 0.80 0.69 0.69 0.65 0.64 0.55 0.40 0.40 0.39 0.38 0.32 0.26 0.25 0.24 0.20 0.19 0.19 0.14 0.14 0.13 0.13 0.12 0.09 0.08 0.07 0.06 0.06 0.05 0.05 0.05 0.05	8.44% Can Fin Homes Ltd. 2018 7.6% ICICI Bank Ltd. 2023 8.8% Power Grid Corpn. Of India Ltd. 2019 9.1% HDFC Bank Ltd. 2022 8.58% Housing Development Finance Corpn. Ltd. 2019 9.43% Indian Railway Finance Corpn. Ltd. 2018 8.9% Steel Authority Of India Ltd. 2019 9.15% ICICI Bank Ltd. 2022 8.93% Power Grid Corpn. Of India Ltd. 2025 8.72% Kotak Mahindra Bank Ltd. 2022 9.19% State Bank Of India 2019 8.71% Can Fin Homes Ltd. 2018 9.7% Tata Sons Ltd. 2020 9.18% Tata Sons Ltd. 2020 9.9% NABARD 2017 9.9% Tata Sons Ltd. 2020 8.5% NHPC Ltd. 2029 8.7% Power Finance Corpn. Ltd. 2020 8.5% NHPC Ltd. 2028 9.35% Power Grid Corpn. Of India Ltd. 2021 8.83% Export Import Bank Of India 2023 8.14% Nuclear Power Corpn. Of India Ltd. 2027 8.82% Rural Electrification Corpn. Ltd. 2025 9.6% LIC Housing Finance Ltd. 2021 8.39% Rural Electrification Corpn. Ltd. 2025 9.6% LIC Housing Finance Nigam Ltd. 2024 9.99% Tata Motors Ltd. 2020 8.23% Rural Electrification Corpn. Ltd. 2025 9.6% Hindalco Industries Ltd. 2022 9.05% State Bank Of Hyderabad 2020 8.78% NTPC Ltd. 2020 8.32% Power Grid Corpn. Of India Ltd. 2025 9.6% Hindalco Industries Ltd. 2022 9.05% State Bank Of Hyderabad 2020 8.78% NTPC Ltd. 2020 8.32% Power Grid Corpn. Of India Ltd. 2020 10.7% HDFC Bank Ltd. 2018 9.28% Export Import Bank Of India 2018 8.2% Power Grid Corpn. Of India Ltd. 2020	0.22 0.21 0.21 18 0.20 0.19 0.19 0.19 0.18 0.18 0.18 0.17 0.17 0.16 0.16 0.16 0.16 0.16 0.16 0.16 0.15 0.15 0.15 0.15 0.15 0.15
8.33% Government Of India 2026 8.97% Government Of India 2030 8.2% Government Of India 2022 8.6% Government Of India 2028 8.17% Government Of India 2044 7.95% Government Of India 2044 7.95% Government Of India 2019 7.46% Government Of India 2017 8.32% Government Of India 2017 8.32% Government Of India 2022 8.3% Government Of India 2022 8.79% Government Of India 2021 8.15% Government Of India 2022 7% Government Of India 2022 6.9% Government Of India 2022 8.28% Government Of India 2022 8.28% Government Of India 2032 8.38% Government Of India 2022 8.28% Fower Finance Corpn. Ltd. 2019 9.39% Power Finance Corpn. Itd. 2019 9.39% Power Grid Corpn. Of India Ltd. 2022 9.35% Power Grid Corpn. Of India Ltd. 2021 8.9% Steel Authority Of India Ltd. 2019 10.85% Rural Electrification Corpn. Ltd. 2018 9.36% Power Finance Corpn. Ltd. 2018 9.36% Power Finance Corpn. Ltd. 2018 10.85% Rural Electrification Corpn. Ltd. 2018 10.85% Power Finance Corpn. Ltd. 2018	7.23 6.77 5.92 5.57 4.39 3.26 3.03 2.43 2.23 1.90 1.78 1.74 1.64 1.39 0.92 0.91 15.56 4.37 3.41 2.67 1.77 1.61 1.03 0.71 24.56 1.73 1.72 1.16 1.15 0.99 0.91 0.86 0.85 0.84 0.72 0.63 0.62 0.61 0.57	7.88% Government Of India 2030 7.95% Government Of India 2032 8.13% Government Of India 2045 8.26% Government Of India 2027 8.28% Government Of India 2027 7.06% Government Of India 2027 7.06% Government Of India 2027 8.3% Government Of India 2027 8.3% Government Of India 2022 8.15% Government Of India 2022 8.2% Government Of India 2022 8.2% Government Of India 2026 7.59% Government Of India 2026 8.22% State Government Of India 2026 8.22% State Government Of India 2022 8.0% Government Of India 2022 8.2% Government Of India 2022 8.3% Government Of India 2022 8.4% Government Of India 2021 8.35% Government Of India 2024 8.79% Government Of India 2024 8.79% Government Of India 2021 8.35% Government Of India 2022 8.24% Government Of India 2021 8.35% Government Of India 2033 9.63% State Government Of India 2033 9.63% State Government Of India 2021 10.45% Government Of India 2021 10.45% Government Of India 2020 10.18% Government Of India 2021 10.45% Government Of India 2020 10.18% Government Of India 2020 10.18% Government Of India 2020 10.18% Government Of India 2021 10.25% Government Of India 2019 7.46% Government Of India 2011 8.3% Government Of India 2021 6.25% Government Of India 2021	1.38 1.34 1.06 1.05 0.80 0.69 0.69 0.65 0.64 0.39 0.39 0.39 0.38 0.32 0.26 0.25 0.24 0.20 0.19 0.19 0.14 0.14 0.13 0.13 0.12 0.09 0.08 0.07 0.06 0.05 0.05 0.05 0.05 0.05	8.44% Can Fin Homes Ltd. 2018 7.6% ICICI Bank Ltd. 2023 8.8% Power Grid Corpn. Of India Ltd. 2019 9.1% HDFC Bank Ltd. 2022 8.58% Housing Development Finance Corpn. Ltd. 2019 9.43% Indian Railway Finance Corpn. Ltd. 2019 9.15% ICICI Bank Ltd. 2022 8.93% Power Grid Corpn. Of India Ltd. 2019 9.15% ICICI Bank Ltd. 2022 8.93% Power Grid Corpn. Of India Ltd. 2025 8.72% Kotak Mahindra Bank Ltd. 2022 9.1% State Bank Of India 2019 8.71% Can Fin Homes Ltd. 2018 9.7% Tata Sons Ltd. 2022 9.18% Tata Sons Ltd. 2022 9.18% Tata Sons Ltd. 2020 9.9% NABARD 2017 9.9% Tata Sons Ltd. 2024 8.5% NHPC Ltd. 2029 8.7% Power Finance Corpn. Ltd. 2020 8.5% NHPC Ltd. 2029 8.35% Power Grid Corpn. Of India Ltd. 2021 8.83% Export Import Bank Of India 2023 8.14% Nuclear Power Corpn. Of India Ltd. 2027 8.82% Rural Electrification Corpn. Ltd. 2025 9.6% LIC Housing Finance Ltd. 2021 8.39% Rural Electrification Corpn. Ltd. 2025 9.6% LIC Housing Finance Nigam Ltd. 2024 9.9% Tata Motors Ltd. 2020 8.23% Rural Electrification Corpn. Ltd. 2025 9.6% Hindalco Industries Ltd. 2022 9.05% State Bank Of Hyderabad 2020 8.78% NTPC Ltd. 2020 8.32% Power Grid Corpn. Of India Ltd. 2020 9.28% Export Import Bank Of India 2018 8.2% Power Grid Corpn. Of India Ltd. 2020 9.28% Export Import Bank Of India Ltd. 2020 9.28% Export Import Bank Of India Ltd. 2020 9.28% L&T Housing Finance 2020	0.22 0.21 0.21 18 0.20 0.29 0.19 0.19 0.19 0.18 0.18 0.17 0.17 0.16 0.16 0.16 0.16 0.16 0.16 0.16 0.16
8.33% Government Of India 2026 8.97% Government Of India 2030 8.2% Government Of India 2022 8.6% Government Of India 2028 8.17% Government Of India 2024 7.95% Government Of India 2032 5.64% Government Of India 2019 7.46% Government Of India 2019 7.46% Government Of India 2017 8.32% Government Of India 2032 8.3% Government Of India 2022 8.79% Government Of India 2021 8.15% Government Of India 2022 7% Government Of India 2022 7% Government Of India 2022 8.28% Government Of India 2022 8.28% Government Of India 2022 8.28% Government Of India 2023 8.83% Government Of India 2023 Corporate Debt 9% Export Import Bank Of India 2019 9.39% Power Finance Corpn. Ltd. 2019 9.47% Power Grid Corpn. Of India Ltd. 2022 9.35% Power Grid Corpn. Of India Ltd. 2021 8.9% Steel Authority Of India Ltd. 2019 10.85% Rural Electrification Corpn. Ltd. 2018 9.36% Power Finance Corpn. Ltd. 2018 9.36% Power Finance Corpn. Ltd. 2021 Equity HDFC Bank Ltd. Infosys Ltd. ICICI Bank Ltd. Larsen & Toubro Ltd. Housing Development Finance Corpn. Ltd. ITC Ltd. Tata Motors Ltd. Kotak Mahindra Bank Ltd. Reliance Industries Ltd. Sun Pharmaceutical Inds. Ltd. Tata Communications Ltd. Mahindra And Mahindra Ltd. S.P. Apparels Limited State Bank Of India Axis Bank Ltd.	7.23 6.77 5.92 5.57 4.39 3.26 3.03 2.43 2.23 1.90 1.78 1.74 1.64 1.64 1.64 1.64 1.39 0.92 0.91 15.56 4.37 3.41 2.67 1.77 1.61 1.03 0.71 24.56 1.73 1.72 1.16 1.15 0.99 0.91 0.86 0.85 0.84 0.72 0.63 0.62 0.63 0.62 0.61 0.57 0.55	7.88% Government Of India 2030 7.95% Government Of India 2032 8.13% Government Of India 2045 8.26% Government Of India 2027 8.28% Government Of India 2027 7.06% Government Of India 2027 7.06% Government Of India 2027 7.06% Government Of India 2027 8.3% Government Of India 2022 8.3% Government Of India 2022 8.15% Government Of India 2022 8.2% Government Of India 2026 8.28% Government Of India 2022 8.2% Government Of India 2022 8.2% Government Of India 2022 8.2% Government Of India 2022 8.28% Government Of India 2022 8.28% Government Of India 2022 8.29% Government Of India 2024 8.79% Government Of India 2024 8.79% Government Of India 2021 8.35% Government Of India 2022 8.24% Government Of India 2022 8.24% Government Of India 2021 8.36% Government Of India 2021 8.37% Government Of India 2021 8.29% Government Of India 2020 8.29% Government Of India 2020 8.29% Government Of India 2021 8.29% Government Of India 2022 8.29% Government Of India 2022 8.29% Government Of India 2021 8.39% Government Of India 2021	1.38 1.34 1.06 1.05 0.80 0.69 0.69 0.65 0.64 0.39 0.39 0.38 0.32 0.26 0.25 0.24 0.20 0.19 0.19 0.14 0.14 0.13 0.13 0.12 0.09 0.08 0.07 0.06 0.05 0.05 0.05 0.05 0.05 0.04 0.04	8.44% Can Fin Homes Ltd. 2018 7.6% ICICI Bank Ltd. 2023 8.8% Power Grid Corpn. Of India Ltd. 2019 9.1% HDFC Bank Ltd. 2022 8.58% Housing Development Finance Corpn. Ltd. 2019 9.43% Indian Railway Finance Corpn. Ltd. 2019 9.15% ICICI Bank Ltd. 2022 8.93% Power Grid Corpn. Of India Ltd. 2025 8.72% Kotak Mahindra Bank Ltd. 2022 9.1% State Bank Of India 2019 8.71% Can Fin Homes Ltd. 2018 9.7% Tata Sons Ltd. 2022 9.18% Tata Sons Ltd. 2022 9.18% Tata Sons Ltd. 2020 9.9% NABARD 2017 9.9% Tata Sons Ltd. 2024 8.5% NHPC Ltd. 2029 8.7% Power Finance Corpn. Ltd. 2020 8.5% NHPC Ltd. 2028 9.35% Power Grid Corpn. Of India Ltd. 2021 8.83% Export Import Bank Of India 2023 8.14% Nuclear Power Corpn. Of India Ltd. 2027 8.82% Rural Electrification Corpn. Ltd. 2025 9.6% LIC Housing Finance Ltd. 2021 8.33% Rural Electrification Corpn. Ltd. 2025 9.6% LIC Housing Finance Ltd. 2021 8.29% Mahanagar Telephone Nigam Ltd. 2024 9.9% Tata Motors Ltd. 2020 8.23% Rural Electrification Corpn. Ltd. 2025 9.6% Hindalco Industries Ltd. 2022 9.05% State Bank Of Hyderabad 2020 8.78% NTPC Ltd. 2020 8.32% Power Grid Corpn. Of India Ltd. 2020 9.7% Hopped Bank Ltd. 2020 9.83% Power Grid Corpn. Of India Ltd. 2020 9.87% NTPC Ltd. 2020 8.32% Power Grid Corpn. Of India Ltd. 2020 9.88% Export Import Bank Of India 2018 9.28% Export Import Bank Of India 2018	0.22 0.21 0.21 18 0.20 0.20 0.19 0.19 0.19 0.18 0.18 0.17 0.16 0.16 0.16 0.16 0.16 0.16 0.16 0.15 0.15 0.15 0.15 0.15 0.15 0.15 0.15
8.33% Government Of India 2026 8.97% Government Of India 2030 8.2% Government Of India 2022 8.6% Government Of India 2028 8.17% Government Of India 2044 7.95% Government Of India 2044 7.95% Government Of India 2019 7.46% Government Of India 2017 8.32% Government Of India 2017 8.32% Government Of India 2022 8.3% Government Of India 2022 8.79% Government Of India 2021 8.15% Government Of India 2022 7% Government Of India 2022 6.9% Government Of India 2022 8.28% Government Of India 2022 8.28% Government Of India 2032 8.38% Government Of India 2022 8.28% Fower Finance Corpn. Ltd. 2019 9.39% Power Finance Corpn. Itd. 2019 9.39% Power Grid Corpn. Of India Ltd. 2022 9.35% Power Grid Corpn. Of India Ltd. 2021 8.9% Steel Authority Of India Ltd. 2019 10.85% Rural Electrification Corpn. Ltd. 2018 9.36% Power Finance Corpn. Ltd. 2018 9.36% Power Finance Corpn. Ltd. 2018 10.85% Rural Electrification Corpn. Ltd. 2018 10.85% Power Finance Corpn. Ltd. 2018	7.23 6.77 5.92 5.57 4.39 3.26 3.03 2.43 2.23 1.90 1.78 1.74 1.64 1.39 0.92 0.91 15.56 4.37 3.41 2.67 1.77 1.61 1.03 0.71 24.56 1.73 1.72 1.16 1.15 0.99 0.91 0.86 0.85 0.84 0.72 0.63 0.62 0.61 0.57	7.88% Government Of India 2030 7.95% Government Of India 2032 8.13% Government Of India 2045 8.26% Government Of India 2027 8.28% Government Of India 2027 7.06% Government Of India 2027 7.06% Government Of India 2027 7.06% Government Of India 2027 8.3% Government Of India 2022 8.3% Government Of India 2022 8.15% Government Of India 2022 8.2% Government Of India 2022 8.2% Government Of India 2026 8.22% State Government Of India 2026 8.22% State Government Of India 2022 8.2% Government Of India 2022 8.3% Government Of India 2022 8.4% Government Of India 2024 8.79% Government Of India 2024 8.79% Government Of India 2024 8.35% Government Of India 2022 8.83% Government Of India 2024 8.79% Government Of India 2022 8.24% Government Of India 2021 8.35% Government Of India 2021 8.35% Government Of India 2021 8.29% Government Of India 2021 8.29% Government Of India 2021 8.29% Government Of India 2021 10.45% Government Of India 2021 10.45% Government Of India 2020 10.18% Government Of India 2020 10.18% Government Of India 2020 10.18% Government Of India 2022 6.05% Government Of India 2021 6.25% Government Of India 2024 6.25% Government Of India	1.38 1.34 1.06 1.05 0.80 0.69 0.69 0.65 0.64 0.55 0.40 0.40 0.39 0.38 0.32 0.26 0.25 0.24 0.20 0.19 0.14 0.14 0.13 0.13 0.12 0.09 0.08 0.07 0.06 0.06 0.05 0.05 0.05 0.05 0.04 0.04 0.04	8.44% Can Fin Homes Ltd. 2018 7.6% ICICI Bank Ltd. 2023 8.8% Power Grid Corpn. Of India Ltd. 2019 9.1% HDFC Bank Ltd. 2022 8.58% Housing Development Finance Corpn. Ltd. 2019 9.43% Indian Railway Finance Corpn. Ltd. 2018 8.9% Steel Authority Of India Ltd. 2019 9.15% ICICI Bank Ltd. 2022 8.93% Power Grid Corpn. Of India Ltd. 2025 8.72% Kotak Mahindra Bank Ltd. 2022 9.1% State Bank Of India 2019 8.71% Can Fin Homes Ltd. 2018 9.7% Tata Sons Ltd. 2022 9.18% Tata Sons Ltd. 2022 9.9% NABARD 2017 9.9% NABARD 2017 9.9% Tata Sons Ltd. 2024 8.5% NHPC Ltd. 2029 8.7% Power Finance Corpn. Ltd. 2020 8.5% NHPC Ltd. 2028 9.35% Power Grid Corpn. Of India Ltd. 2021 8.83% Export Import Bank Of India 2023 8.14% Nuclear Power Corpn. Of India Ltd. 2027 8.82% Rural Electrification Corpn. Ltd. 2025 9.6% LIC Housing Finance Ltd. 2021 8.39% Rural Electrification Corpn. Ltd. 2025 9.29% Mahanagar Telephone Nigam Ltd. 2024 9.9% Tata Motors Ltd. 2020 8.23% Rural Electrification Corpn. Ltd. 2025 9.6% Hindalco Industries Ltd. 2022 9.05% State Bank Of Hyderabad 2020 8.78% NTPC Ltd. 2020 8.32% Power Grid Corpn. Of India Ltd. 2020 9.7% HDFC Bank Ltd. 2018 9.28% Export Import Bank Of India 2018 8.2% Power Grid Corpn. Of India Ltd. 2020 9.2% L&T Housing Finance 2020 9.4% Blue Dart Express Limited 2018 8.75% Aditya Birla Finance Ltd. 2021	0.22 0.21 0.21 18 0.20 0.19 0.19 0.19 0.18 0.18 0.18 0.16 0.16 0.16 0.16 0.16 0.16 0.16 0.15 0.15 0.15 0.15 0.15 0.15 0.15 0.15
8.33% Government Of India 2026 8.97% Government Of India 2030 8.2% Government Of India 2022 8.6% Government Of India 2028 8.17% Government Of India 2044 7.95% Government Of India 2032 5.64% Government Of India 2019 7.46% Government Of India 2019 7.46% Government Of India 2017 8.32% Government Of India 2032 8.3% Government Of India 2042 8.79% Government Of India 2021 8.15% Government Of India 2022 7% Government Of India 2022 6.9% Government Of India 2022 8.28% Government Of India 2022 8.28% Government Of India 2032 8.83% Government Of India 2032 8.83% Government Of India 2032 8.83% Government Of India 2022 8.28% Government Of India 2022 8.88% Government Of India 2022 8.88% Government Of India 2021 9.39% Power Finance Corpn. Ltd. 2019 9.39% Power Finance Corpn. Of India Ltd. 2022 9.35% Power Grid Corpn. Of India Ltd. 2021 8.9% Steel Authority Of India Ltd. 2019 10.85% Rural Electrification Corpn. Ltd. 2018 9.36% Power Finance Corpn. Ltd. 2018 9.36% Power Finance Corpn. Ltd. 2021 Equity HDFC Bank Ltd. Larsen & Toubro Ltd. Housing Development Finance Corpn. Ltd. ITC Ltd. Tata Motors Ltd. Kotak Mahindra Bank Ltd. Reliance Industries Ltd. Sun Pharmaceutical Inds. Ltd. Tata Communications Ltd. Mahindra And Mahindra Ltd. S.P. Apparels Limited State Bank Of India Axis Bank Ltd. Maruti Suzuki India Ltd. Hindustan Petroleum Corpn. Ltd. GAIL (India) Ltd.	7.23 6.77 5.92 5.57 4.39 3.26 3.03 2.43 2.23 1.90 1.78 1.74 1.64 1.64 1.39 0.92 0.91 15.56 4.37 3.41 2.67 1.77 1.61 1.03 0.71 24.56 1.73 1.72 1.16 1.15 0.99 0.91 0.86 0.85 0.84 0.72 0.63 0.62 0.61 0.57 0.55 0.54 0.51 0.47	7.88% Government Of India 2030 7.95% Government Of India 2032 8.13% Government Of India 2045 8.26% Government Of India 2027 8.28% Government Of India 2027 7.06% Government Of India 2027 7.06% Government Of India 2027 7.06% Government Of India 2027 8.3% Government Of India 2022 8.15% Government Of India 2022 8.28% Government Of India 2022 8.29% Government Of India 2022 8.29% Government Of India 2026 7.59% Government Of India 2026 7.59% Government Of India 2026 8.22% State Government Of India 2022 8.20% Government Of India 2024 8.379% Government Of India 2024 8.38% Government Of India 2021 8.35% Government Of India 2022 8.24% Government Of India 2022 8.24% Government Of India 2023 7.94% Government Of India 2023 7.94% Government Of India 2023 7.94% Government Of India 2021 10.45% Government Of India 2020 10.18% Government Of India 2020 10.18% Government Of India 2024 8.13% Government Of India 2024 8.13% Government Of India 2024 8.13% Government Of India 2021 10.45% Government Of India 2021 10.45% Government Of India 2021 8.25% Government Of India 2021 8.26% Government Of India 2021 8.27% Government Of India 2024 8.28% Government Of India 2024 8.29% Government Of India 2024 8.39% Government Of India 2024	1.38 1.34 1.06 1.05 0.80 0.69 0.69 0.65 0.64 0.40 0.39 0.38 0.32 0.26 0.25 0.24 0.20 0.19 0.19 0.14 0.14 0.13 0.13 0.12 0.09 0.08 0.07 0.06 0.06 0.05 0.05 0.05 0.05 0.05 0.04 0.04 0.04	8.44% Can Fin Homes Ltd. 2018 7.6% ICICI Bank Ltd. 2023 8.8% Power Grid Corpn. Of India Ltd. 2019 9.1% HDFC Bank Ltd. 2022 8.58% Housing Development Finance Corpn. Ltd. 2019 9.43% Indian Railway Finance Corpn. Ltd. 2018 8.9% Steel Authority Of India Ltd. 2019 9.15% ICICI Bank Ltd. 2022 8.93% Power Grid Corpn. Of India Ltd. 2025 8.72% Kotak Mahindra Bank Ltd. 2022 9.11% State Bank Of India 2019 8.71% Can Fin Homes Ltd. 2018 9.7% Tata Sons Ltd. 2022 9.18% Tata Sons Ltd. 2022 9.18% Tata Sons Ltd. 2020 9.9% NABARD 2017 9.9% NABARD 2017 9.9% NAPC Ltd. 2029 8.7% Power Finance Corpn. Ltd. 2020 8.5% NHPC Ltd. 2029 8.7% Power Grid Corpn. Of India Ltd. 2021 8.83% Export Import Bank Of India 2023 8.14% Nuclear Power Corpn. Of India Ltd. 2027 8.82% Rural Electrification Corpn. Ltd. 2023 8.32% Power Grid Corpn. Of India Ltd. 2025 9.6% LIC Housing Finance Ltd. 2021 8.39% Rural Electrification Corpn. Ltd. 2024 9.9% Tata Motors Ltd. 2020 8.23% Rural Electrification Corpn. Ltd. 2025 9.6% Hindalco Industries Ltd. 2022 9.05% State Bank Of Hyderabad 2020 8.78% NTPC Ltd. 2020 8.32% Power Grid Corpn. Of India Ltd. 2020 9.37% NTPC Ltd. 2020 8.38% Export Import Bank Of India 2018 8.29% Power Grid Corpn. Of India Ltd. 2020 9.4% Blue Dart Express Limited 2018 8.75% Aditya Birla Finance Ltd. 2021 9.75% LIC Housing Finance Ltd. 2021	0.22 0.21 0.21 18 0.20 0.20 0.19 0.19 0.19 0.18 0.18 0.17 0.16 0.16 0.16 0.16 0.16 0.16 0.16 0.15 0.15 0.15 0.15 0.15 0.15 0.15 0.15
8.33% Government Of India 2026 8.97% Government Of India 2030 8.2% Government Of India 2022 8.6% Government Of India 2028 8.17% Government Of India 2044 7.95% Government Of India 2032 5.64% Government Of India 2019 7.46% Government Of India 2017 8.32% Government Of India 2017 8.32% Government Of India 2022 8.3% Government Of India 2042 8.79% Government Of India 2022 8.15% Government Of India 2022 6.9% Government Of India 2022 6.9% Government Of India 2022 6.9% Government Of India 2022 8.28% Government Of India 2022 8.28% Government Of India 2032 8.33% Government Of India 2032 8.33% Government Of India 2022 8.28% Government Of India 2022 8.28% Government Of India 2022 8.28% Government Of India 2023 8.33% Government Of India 2023 8.33% Government Of India 2021 8.39% Export Import Bank Of India 2019 9.39% Power Grid Corpn. Of India Ltd. 2019 9.35% Power Grid Corpn. Of India Ltd. 2021 8.9% Steel Authority Of India Ltd. 2019 10.85% Rural Electrification Corpn. Ltd. 2018 9.36% Power Finance Corpn. Ltd. 2018	7.23 6.77 5.92 5.57 4.39 3.26 3.03 2.43 2.23 1.90 1.78 1.74 1.64 1.69 0.91 15.56 4.37 3.41 2.67 1.77 1.61 1.03 0.71 24.56 1.73 1.72 1.16 1.15 0.99 0.91 0.86 0.85 0.84 0.72 0.63 0.62 0.61 0.57 0.55 0.54 0.51 0.47 0.43	7.88% Government Of India 2030 7.95% Government Of India 2032 8.13% Government Of India 2045 8.26% Government Of India 2027 8.28% Government Of India 2027 7.06% Government Of India 2027 7.06% Government Of India 2027 7.06% Government Of India 2027 8.3% Government Of India 2022 8.3% Government Of India 2022 8.15% Government Of India 2022 8.2% Government Of India 2022 8.2% Government Of India 2026 8.22% State Government Of India 2026 8.22% State Government Of India 2022 8.2% Government Of India 2022 8.3% Government Of India 2022 8.4% Government Of India 2024 8.79% Government Of India 2024 8.79% Government Of India 2024 8.35% Government Of India 2022 8.83% Government Of India 2024 8.79% Government Of India 2022 8.24% Government Of India 2021 8.35% Government Of India 2021 8.35% Government Of India 2021 8.29% Government Of India 2021 8.29% Government Of India 2021 8.29% Government Of India 2021 10.45% Government Of India 2021 10.45% Government Of India 2020 10.18% Government Of India 2020 10.18% Government Of India 2020 10.18% Government Of India 2022 6.05% Government Of India 2021 6.25% Government Of India 2024 6.25% Government Of India	1.38 1.34 1.06 1.05 0.80 0.69 0.69 0.65 0.64 0.55 0.40 0.40 0.39 0.38 0.32 0.26 0.25 0.24 0.20 0.19 0.14 0.14 0.13 0.13 0.12 0.09 0.08 0.07 0.06 0.06 0.05 0.05 0.05 0.05 0.04 0.04 0.04	8.44% Can Fin Homes Ltd. 2018 7.6% ICICI Bank Ltd. 2023 8.8% Power Grid Corpn. Of India Ltd. 2019 9.1% HDFC Bank Ltd. 2022 8.58% Housing Development Finance Corpn. Ltd. 2019 9.43% Indian Railway Finance Corpn. Ltd. 2018 8.9% Steel Authority Of India Ltd. 2019 9.15% ICICI Bank Ltd. 2022 8.93% Power Grid Corpn. Of India Ltd. 2025 8.72% Kotak Mahindra Bank Ltd. 2022 9.1% State Bank Of India 2019 8.71% Can Fin Homes Ltd. 2018 9.7% Tata Sons Ltd. 2022 9.18% Tata Sons Ltd. 2022 9.9% NABARD 2017 9.9% NABARD 2017 9.9% Tata Sons Ltd. 2024 8.5% NHPC Ltd. 2029 8.7% Power Finance Corpn. Ltd. 2020 8.5% NHPC Ltd. 2028 9.35% Power Grid Corpn. Of India Ltd. 2021 8.83% Export Import Bank Of India 2023 8.14% Nuclear Power Corpn. Of India Ltd. 2027 8.82% Rural Electrification Corpn. Ltd. 2025 9.6% LIC Housing Finance Ltd. 2021 8.39% Rural Electrification Corpn. Ltd. 2025 9.29% Mahanagar Telephone Nigam Ltd. 2024 9.9% Tata Motors Ltd. 2020 8.23% Rural Electrification Corpn. Ltd. 2025 9.6% Hindalco Industries Ltd. 2022 9.05% State Bank Of Hyderabad 2020 8.78% NTPC Ltd. 2020 8.32% Power Grid Corpn. Of India Ltd. 2020 9.7% HDFC Bank Ltd. 2018 9.28% Export Import Bank Of India 2018 8.2% Power Grid Corpn. Of India Ltd. 2020 9.2% L&T Housing Finance 2020 9.4% Blue Dart Express Limited 2018 8.75% Aditya Birla Finance Ltd. 2021	0.22 0.21 0.21 18 0.20 0.19 0.19 0.19 0.18 0.18 0.17 0.16 0.16 0.16 0.16 0.16 0.16 0.16 0.15 0.15 0.15 0.15 0.15 0.15 0.15 0.15
8.33% Government Of India 2026 8.97% Government Of India 2030 8.2% Government Of India 2022 8.6% Government Of India 2028 8.17% Government Of India 2044 7.95% Government Of India 2032 5.64% Government Of India 2019 7.46% Government Of India 2017 8.32% Government Of India 2012 8.3% Government Of India 2032 8.3% Government Of India 2022 8.3% Government Of India 2021 8.15% Government Of India 2022 7% Government Of India 2022 6.9% Government Of India 2022 8.28% Government Of India 2022 8.28% Government Of India 2032 8.83% Government Of India 2032 8.83% Government Of India 2023 Corporate Debt  9% Export Import Bank Of India 2019 9.39% Power Finance Corpn. Ltd. 2019 9.47% Power Grid Corpn. Of India Ltd. 2022 9.35% Power Grid Corpn. Of India Ltd. 2021 8.9% Steel Authority Of India Ltd. 2019 10.85% Rural Electrification Corpn. Ltd. 2018 9.36% Power Finance Corpn. Ltd. 2021 Equity  HDFC Bank Ltd. Infosys Ltd. ICICI Bank Ltd. Larsen & Toubro Ltd. Housing Development Finance Corpn. Ltd. ITC Ltd. Tata Motors Ltd. Kotak Mahindra Bank Ltd. Reliance Industries Ltd. Sun Pharmaceutical Inds. Ltd. Tata Communications Ltd. Mahindra And Mahindra Ltd. S.P. Apparels Limited State Bank Of India Axis Bank Ltd. Maruti Suzuki India Ltd. Hindustan Petroleum Corpn. Ltd. GAIL (India) Ltd.	7.23 6.77 5.92 5.57 4.39 3.26 3.03 2.43 2.23 1.90 1.78 1.74 1.64 1.64 1.39 0.92 0.91 15.56 4.37 3.41 2.67 1.77 1.61 1.03 0.71 24.56 1.73 1.72 1.16 1.15 0.99 0.91 0.86 0.85 0.84 0.72 0.63 0.62 0.61 0.57 0.55 0.54 0.51 0.47	7.88% Government Of India 2030 7.95% Government Of India 2032 8.13% Government Of India 2027 8.26% Government Of India 2027 8.28% Government Of India 2027 7.06% Government Of India 2027 7.06% Government Of India 2027 7.06% Government Of India 2027 8.3% Government Of India 2022 8.3% Government Of India 2022 8.15% Government Of India 2022 8.2% Government Of India 2026 7.59% Government Of India 2026 7.59% Government Of India 2026 8.22% State Government Of India 2022 8.2% Government Of India 2022 8.4% Government Of India 2022 8.4% Government Of India 2024 8.79% Government Of India 2024 8.35% Government Of India 2024 8.35% Government Of India 2024 8.38% Government Of India 2022 8.24% Government Of India 2023 7.94% Government Of India 2033 9.63% State Government Of India 2023 7.94% Government Of India 2021 10.45% Government Of India 2021 10.45% Government Of India 2020 10.18% Government Of India 2021 10.45% Government Of India 2020 10.18% Government Of India 2020 10.5% Government Of India 2020 10.5% Government Of India 2021 10.45% Government Of India 2024 10.45% Government Of India 2021 10.45% Government Of India 2024 10.45% Government Of India 2024 10.45% Government Of India 2024 10.45% Government Of India 2021 10.45% Government Of India 2023 10.45% Government Of India 2024	1.38 1.34 1.06 1.05 0.80 0.69 0.69 0.65 0.64 0.55 0.40 0.40 0.39 0.38 0.32 0.26 0.25 0.24 0.20 0.19 0.19 0.14 0.14 0.14 0.13 0.13 0.12 0.09 0.08 0.07 0.06 0.06 0.05 0.05 0.05 0.05 0.05 0.05	8.44% Can Fin Homes Ltd. 2018 7.6% ICICI Bank Ltd. 2023 8.8% Power Grid Corpn. Of India Ltd. 2019 9.1% HDFC Bank Ltd. 2022 8.58% Housing Development Finance Corpn. Ltd. 2019 9.43% Indian Railway Finance Corpn. Ltd. 2018 8.9% Steel Authority Of India Ltd. 2019 9.15% ICICI Bank Ltd. 2022 8.93% Power Grid Corpn. Of India Ltd. 2025 8.72% Kotak Mahindra Bank Ltd. 2022 9.11% State Bank Of India 2019 8.71% Can Fin Homes Ltd. 2018 9.7% Tata Sons Ltd. 2020 9.18% Tata Sons Ltd. 2020 9.9% NABARD 2017 9.9% Tata Sons Ltd. 2020 8.5% NHPC Ltd. 2029 8.7% Power Finance Corpn. Ltd. 2020 8.5% NHPC Ltd. 2028 9.35% Power Grid Corpn. Of India Ltd. 2021 8.83% Export Import Bank Of India 2023 8.14% Nuclear Power Corpn. Of India Ltd. 2027 8.82% Rural Electrification Corpn. Ltd. 2025 9.6% LIC Housing Finance Ltd. 2021 8.39% Mahanagar Telephone Nigam Ltd. 2024 9.9% Tata Motors Ltd. 2020 8.23% Rural Electrification Corpn. Ltd. 2025 9.6% Hindalco Industries Ltd. 2022 9.05% State Bank Of Hyderabad 2020 8.78% NTPC Ltd. 2020 8.32% Power Grid Corpn. Of India Ltd. 2025 9.6% Hindalco Industries Ltd. 2022 9.05% State Bank Of Hyderabad 2020 8.78% NTPC Ltd. 2020 8.32% Power Grid Corpn. Of India Ltd. 2020 9.75% Ltd. Housing Finance Ltd. 2021 9.28% Export Import Bank Of India 2018 8.29 Power Grid Corpn. Of India Ltd. 2020 9.29% L&T Housing Finance Ltd. 2021 9.75% LIC Housing Finance Ltd. 2018 9.8% State Bank Of Mysore 2017	0.22 0.21 0.21 18 0.20 0.19 0.19 0.19 0.18 0.18 0.18 0.17 0.16 0.16 0.16 0.16 0.16 0.16 0.15 0.15 0.15 0.15 0.15 0.15 0.15 0.15



10.1% HDB Financial Services Ltd 2017	0.15	8.49% NHPC Ltd. 2019	0.08	8.93% Power Grid Corpn. Of India Ltd. 2018	0.02
9.75% Punjab National Bank 2017	0.15	10.15% Kotak Mahindra Prime Ltd. 2017	0.08	9.65% Cholamandalam Investment And Finance	
8.35% Petronet L N G Ltd. 2018	0.15	8.15% Power Grid Corpn. Of India Ltd. 2020	0.08	Co. Ltd. 2018	0.02
8.9% Sundaram Finance Ltd. 2018	0.15	8.54% NHPC Ltd. 2018	0.07	8.49% L&T Infra Debt Fund Limited 2025	0.02
9.4% Vedanta Limited 2022	0.15	9.25% Power Grid Corpn. Of India Ltd. 2020	0.07	9.057% L&T Infrastructure Finance Ltd. 2017	0.02
8.96% Hero Fincorp Ltd 2018	0.15	9.07% Rural Electrification Corpn. Ltd. 2018	0.07	10.1% Power Grid Corpn. Of India Ltd. 2021	0.02
9.23% LIC Housing Finance Ltd. 2022	0.15	8.55% India Infradebt Ltd 2020	0.07	9.25% Power Grid Corpn. Of India Ltd. 2019	0.02
8.8% ICICI Home Finance Co. Ltd. 2017	0.14		0.07	9.5% Housing Development Finance Corpn. Ltd. 2	
	0.14		0.07		0.01
9.7% Power Finance Corpn. Ltd. 2018		7.93% Power Grid Corpn. Of India Ltd. 2018		9.36% Power Finance Corpn. Ltd. 2021	
9% ICICI Home Finance Co. Ltd. 2016	0.14	10.4% Punjab National Bank 2017	0.07	9.9% Housing Development Finance Corpn. Ltd. 2	
8.81% HDB Financial Services Ltd 2018	0.14	· · · · · · · · · · · · · · · · · · ·	0.07	National Housing Bank 2019	0.01
8.95% HDFC Bank Ltd. 2022	0.14	9.33% NABARD 2017	0.07	NABARD 2017	0.01
9.85% State Bank Of Bikaner And Jaipur 2018	0.14	9.64% Power Grid Corpn. Of India Ltd. 2019	0.07	NABARD 2018	0.01
9.44% Power Finance Corpn. Ltd. 2021	0.13	8.99% Tata Capital Financial Services Limited 2017	0.07	8.65% NTPC Ltd. 2019	0.01
9% Punjab National Bank 2019	0.13	7.93% Power Grid Corpn. Of India Ltd. 2017	0.07	10.5% AU Financiers (India) Limited 2019	0.01
9.75% Rural Electrification Corpn. Ltd. 2021	0.13	10.6% Indian Railway Finance Corpn. Ltd. 2018	0.07	9.25% Power Grid Corpn. Of India Ltd. 2017	0.01
9.45% LIC Housing Finance Ltd. 2022	0.13	8.85% NHPC Ltd. 2017	0.07	9.96% Power Finance Corpn. Ltd. 2017	0.01
8.84% Power Grid Corpn. Of India Ltd. 2019	0.12	10.05% Can Fin Homes Ltd. 2017	0.07	9.04% Rural Electrification Corpn. Ltd. 2019	0.003
·	0.12		0.07	·	
9.2% Housing Development Finance Corpn. Ltd. 2018		10.05% Bajaj Finance Ltd. 2017		9.57% LIC Housing Finance Ltd. 2017	0.003
8.68% National Capital Region Planning Board 2020	0.12	9.18% Housing Development Finance Corpn. Ltd. 2018		8.4% Power Grid Corpn. Of India Ltd. 2023	0.002
8.34% LIC Housing Finance Ltd. 2018	0.12	8.32% Power Grid Corpn. Of India Ltd. 2030	0.07		
8.13% Power Grid Corpn. Of India Ltd. 2026	0.12	9.39% Rural Electrification Corpn. Ltd. 2019	0.07	Equity	29.98
9.06% HDB Financial Services Ltd 2016	0.12	9.95% State Bank Of Hyderabad 2018	0.07	Infosys Ltd.	1.83
8.13% Power Grid Corpn. Of India Ltd. 2025	0.12	7.93% Power Grid Corpn. Of India Ltd. 2028	0.07	HDFC Bank Ltd.	1.81
8.13% Power Grid Corpn. Of India Ltd. 2024	0.11	10% HDB Financial Services Ltd 2019	0.07	ITC Ltd.	1.75
8.13% Power Grid Corpn. Of India Ltd. 2023	0.11	8% Mahindra Vehicle Manufacturers Limited 2017	0.07	Reliance Industries Ltd.	1.59
Housing Development Finance Corpn. Ltd. 2017	0.11	8.4% Nuclear Power Corpn. Of India Ltd. 2028	0.06	Housing Development Finance Corpn. Ltd.	1.25
8.85% Axis Bank Ltd. 2024	0.11	10.25% LIC Housing Finance Ltd. 2017	0.06	Larsen & Toubro Ltd.	1.25
	0.11	9.61% Power Finance Corpn. Ltd. 2021	0.06	Tata Motors Ltd.	1.19
9.3% Housing Development Finance Corpn. Ltd. 2017		·			
10.85% Power Finance Corpn. Ltd. 2018	0.11	11% Power Finance Corpn. Ltd. 2018	0.06	Maruti Suzuki India Ltd.	1.12
9.78% State Bank Of Bikaner And Jaipur 2022	0.11		0.06	ICICI Bank Ltd.	1.08
9.35% State Bank Of Hyderabad 2023	0.10	9.25% LIC Housing Finance Ltd. 2022	0.06	State Bank Of India	1.06
9.39% Power Finance Corpn. Ltd. 2029	0.10	11.08% LIC Housing Finance Ltd. 2018	0.06	Kotak Mahindra Bank Ltd.	1.02
8% Housing Development Finance Corpn. Ltd. 2017	0.10	9.25% Power Grid Corpn. Of India Ltd. 2018	0.06	Sun Pharmaceutical Inds. Ltd.	0.82
NABARD 2018	0.10	10.32% Sundaram Finance Ltd. 2018	0.06	Mahindra And Mahindra Ltd.	0.82
7.6% Housing Development Finance Corpn. Ltd. 2017	0.09	9.35% Punjab National Bank 2023	0.06	Tech Mahindra Ltd.	0.77
8.46% Housing Development Finance Corpn. Ltd. 2026		9.95% State Bank Of Travancore 2018	0.06	GAIL (India) Ltd.	0.77
9.55% Hindalco Industries Ltd. 2022	0.08	8.9% Power Finance Corpn. Ltd. 2018	0.05	Tata Consultancy Services Ltd.	0.61
				HCL Technologies Ltd.	0.60
9.25% Power Grid Corpn. Of India Ltd. 2027	80.0	9% Canara Bank 2018	0.05	Indian Oil Corpn. Ltd.	0.56
8.6% Power Finance Corpn. Ltd. 2019	0.08	9.15% Export Import Bank Of India 2022	0.05	Hindustan Petroleum Corpn. Ltd.	0.55
9.3% State Bank Of Patiala 2022	0.08	10.05% Can Fin Homes Ltd. 2017	0.05		0.53
8.54% NHPC Ltd. 2029	0.08	8.85% Power Grid Corpn. Of India Ltd. 2020	0.05	Lakshmi Vilas Bank Ltd.	
8.54% NHPC Ltd. 2028	0.08	9.95% Food Corporation Of India 2022	0.05	Tata Communications Ltd.	0.52
8.54% NHPC Ltd. 2026	80.0	9.74% Tata Sons Ltd. 2024	0.05	Axis Bank Ltd.	0.50
8.54% NHPC Ltd. 2027	0.08	9.68% Power Finance Corpn. Ltd. 2018	0.05	Divis Laboratories Ltd.	0.49
8.4% Nuclear Power Corpn. Of India Ltd. 2026	0.08	8.55% Power Finance Corpn. Ltd. 2021	0.05	Power Grid Corpn. Of India Ltd.	0.47
9.7% Power Finance Corpn. Ltd. 2021	0.08	8.82% Power Finance Corpn. Ltd. 2020	0.05	Grasim Industries Ltd.	0.44
9.34% Housing Development Finance Corpn. Ltd. 2024		8.4% Nuclear Power Corpn. Of India Ltd. 2029	0.05	Indusind Bank Ltd.	0.41
		·		Engineers India Ltd.	0.39
8.5% NHPC Ltd. 2026	0.08	9.05% Petronet LNG Ltd. 2019	0.05	Bharat Forge Ltd.	0.37
9.3% Power Grid Corpn. Of India Ltd. 2022	0.08	9.97% HDB Financial Services Ltd 2018	0.05	Petronet LNG Ltd.	0.36
8.14% Nuclear Power Corpn. Of India Ltd. 2030	0.08	8.78% Power Finance Corpn. Ltd. 2016	0.04	Hindustan Unilever Ltd.	0.36
8.14% Nuclear Power Corpn. Of India Ltd. 2029	0.08	11.15% Housing Development Finance Corpn. Ltd. 2018		NTPC Ltd.	0.35
8.54% NHPC Ltd. 2025	0.08	8.5% NHPC Ltd. 2030	0.04	Ultratech Cement Ltd.	0.34
8.12% Export Import Bank Of India 2031	0.08	9.75% LIC Housing Finance Ltd. 2017	0.04	Cipla Ltd.	0.33
9.71% Tata Sons Ltd. 2022	0.08	8.13% Power Grid Corpn. Of India Ltd. 2031	0.04	Zee Entertainment Enterprises Ltd.	0.33
9.67% Tata Sons Ltd. 2022	0.08	8.13% Power Grid Corpn. Of India Ltd. 2030	0.04	Glenmark Pharmaceuticals Ltd.	0.33
8.14% Nuclear Power Corpn. Of India Ltd. 2028	0.08	8.13% Power Grid Corpn. Of India Ltd. 2029	0.04	Bajaj Auto Ltd.	0.33
9.15% Axis Bank Ltd. 2022	0.08	8.13% Power Grid Corpn. Of India Ltd. 2028	0.04	Cholamandalam Investment And Finance Co. Ltd.	0.33
8.85% NHPC Ltd. 2023	0.08	8.13% Power Grid Corpn. Of India Ltd. 2027	0.04		
8.8% Power Grid Corpn. Of India Ltd. 2023	0.08	8.13% Power Grid Corpn. Of India Ltd. 2021	0.04	Ujjivan Financial Services Ltd	0.31
8.54% NHPC Ltd. 2024	0.08	8.13% Power Grid Corpn. Of India Ltd. 2022	0.04	Mahindra And Mahindra Financial Services Ltd.	0.30
	0.08	8.13% Power Grid Corpn. Of India Ltd. 2022	0.04	Tata Chemicals Ltd.	0.29
8.15% Power Grid Corpn. Of India Ltd. 2030		•		Indraprastha Gas Ltd.	0.24
9.18% Power Finance Corpn. Ltd. 2021	80.0	9.47% Power Grid Corpn. Of India Ltd. 2022	0.04	Tata Steel Ltd.	0.21
8.49% NHPC Ltd. 2024	80.0	9.3% Power Grid Corpn. Of India Ltd. 2018	0.03	S.P. Apparels Limited	0.19
8.54% NHPC Ltd. 2023	0.08	9.95% State Bank Of India 2026	0.03	LIC Housing Finance Ltd.	0.19
8.6% Power Finance Corpn. Ltd. 2024	0.08	9.45% State Bank Of India 2026	0.03	Coal India Ltd	0.18
8.54% Nuclear Power Corpn. Of India Ltd. 2023	0.08	9.57% Indian Railway Finance Corpn. Ltd. 2021	0.03	NBCC India Limited	0.15
8.49% NHPC Ltd. 2023	0.08	NABARD 2019	0.03	Asian Hotels (East) Ltd.	0.13
8.93% NTPC Ltd. 2021	0.08	8.87% Export Import Bank Of India 2022	0.03	Welspun India Limited	0.12
8.54% NHPC Ltd. 2021	80.0	9% Export Import Bank Of India 2022	0.03	6% Zee Telefilms 2022	0.03
8.54% NHPC Ltd. 2022	0.08	9.63% Rural Electrification Corpn. Ltd. 2019	0.03	MMI Donosito CDI O 9 Others	0.00
8.49% NHPC Ltd. 2022	0.08	9.81% Power Finance Corpn. Ltd. 2018	0.03	MMI, Deposits, CBLO & Others	8.66
8.15% Power Grid Corpn. Of India Ltd. 2025	0.08	9.51% LIC Housing Finance Ltd. 2019	0.03	Birla Sunlife Mutual Fund	1.72
8.54% NHPC Ltd. 2020	0.08	9.7% LIC Housing Finance Ltd. 2017	0.03	Goldman Sachs Mutual Fund	1.46
7.93% Power Grid Corpn. Of India Ltd. 2026	0.08	8.64% Power Grid Corpn. Of India Ltd. 2017	0.03	UTI Mutual Fund	1.00
·		•		SBI Mutual Fund	0.67
7.93% Power Grid Corpn. Of India Ltd. 2027	80.0	8.93% Power Grid Corpn. Of India Ltd. 2029	0.02	DSP Blackrock Mutual Fund	0.39
8.64% Power Grid Corpn. Of India Ltd. 2020	0.08	8.93% Power Grid Corpn. Of India Ltd. 2028	0.02	Clearing Corporation of India Ltd. 2016	0.32
8.75% Reliance Industries Ltd. 2020	0.08	8.93% Power Grid Corpn. Of India Ltd. 2027	0.02	9.2% Axis Bank Ltd. 2019	0.14
9.2% State Bank Of Hyderabad 2020	80.0	8.93% Power Grid Corpn. Of India Ltd. 2026	0.02	9.5% Canara Bank 2019	0.17
7.93% Power Grid Corpn. Of India Ltd. 2025	80.0	8.93% Power Grid Corpn. Of India Ltd. 2024	0.02	9.75% State Bank of Bikaner And Jaipur 2019	0.07
8.5% Nuclear Power Corpn. Of India Ltd. 2019	0.08	8.93% Power Grid Corpn. Of India Ltd. 2023	0.02		
8.6% Indian Railway Finance Corpn. Ltd. 2019	0.08	8.93% Power Grid Corpn. Of India Ltd. 2022	0.02	9.11% Corporation Bank 2018	0.01
9.15% Bank Of Baroda 2019	0.08	8.93% Power Grid Corpn. Of India Ltd. 2021	0.02	9.11% Corporation Bank 2017	0.01
8.54% NHPC Ltd. 2019	0.08	8.93% Power Grid Corpn. Of India Ltd. 2020	0.02	9.11% Corporation Bank 2018	0.01
7.93% Power Grid Corpn. Of India Ltd. 2023	0.08	8.85% Tata Sons Ltd. 2023	0.02	9.11% Corporation Bank 2018	0.01
7.93% Power Grid Corpn. Of India Ltd. 2023 7.93% Power Grid Corpn. Of India Ltd. 2024	0.08	8.93% Power Grid Corpn. Of India Ltd. 2019	0.02	9.11% Corporation Bank 2017	0.01
Tono. One outpin of maid Eta. 2027	5.50	1.11.0 Total on one of the or main Eta. 2010	5.5 <u>L</u>	Cash & Cash Equivalent	2.80

Figures in percentage(%)



· ·garoo ··· por contago(/e/				IIIsulalice	
Birla Creator Fund			1.37	Birla Maximiser Fund	
Government Securities	23.76	UTI Mutual Fund	1.31	Equity	93.06
9.23% Government Of India 2043	5.69	Birla Sunlife Mutual Fund	0.82 0.63	Infosys Ltd.	5.39
7.61% Government Of India 2030	3.63	DSP Blackrock Mutual Fund SBI Mutual Fund	0.65	ITC Ltd.	5.22
8.28% Government Of India 2027	3.11	Canara Bank 2017	0.43	HDFC Bank Ltd.	5.20
7.88% Government Of India 2030 8.6% Government Of India 2028	2.46 1.27	Cash & Cash Equivalent	0.95	Reliance Industries Ltd. Maruti Suzuki India Ltd.	4.37 4.16
8.2% Government Of India 2025	1.22			Larsen & Toubro Ltd.	4.13
7.59% Government Of India 2026	1.07	Birla Magnifier Fund		ICICI Bank Ltd.	3.59
8.24% Government Of India 2027 8.13% Government Of India 2022	1.01 0.77	Government Securities 0	).14	Tata Motors Ltd.  Housing Development Finance Corpn. Ltd.	3.21 3.05
8.28% Government Of India 2032	0.76	7.49% Government Of India 2017	0.14	Tata Communications Ltd.	2.95
8.83% Government Of India 2041	0.68		2.59	Sun Pharmaceutical Inds. Ltd.	2.50
5.64% Government Of India 2019 8.3% Government Of India 2040	0.68 0.49	8.6% Tata Motors Ltd. 2018	0.97	State Bank Of India Kotak Mahindra Bank Ltd.	2.47 2.47
8.79% Government Of India 2021	0.49	9.6% Housing Development Finance Corpn. Ltd. 2017	0.49	GAIL (India) Ltd.	2.47
8.2% Government Of India 2022	0.32	10.05% Bajaj Finance Ltd. 2017	0.49	Indian Oil Corpn. Ltd.	2.04
8.08% Government Of India 2022	0.24	9.5% Housing Development Finance Corpn. Ltd. 2017		Divis Laboratories Ltd.	1.98
Corporate Debt 2	5.17	<ul><li>9.5% Housing Development Finance Corpn. Ltd. 2017</li><li>8.64% Power Grid Corpn. Of India Ltd. 2017</li></ul>	0.20	Mahindra And Mahindra Ltd. Lakshmi Vilas Bank Ltd.	1.85 1.56
9.4% Rural Electrification Corpn. Ltd. 2021	4.36	<u> </u>	3.35	Nestle India Ltd.	1.56
<ul><li>8.75% Housing Development Finance Corpn. Ltd. 202</li><li>8.51% India Infradebt Ltd 2021</li></ul>	1 2.30 1.59	Infosys Ltd.	4.95	LIC Housing Finance Ltd.	1.54
11% Power Finance Corpn. Ltd. 2018	1.29	ITC Ltd.	4.85	Engineers India Ltd. Indusind Bank Ltd.	1.49 1.46
8.12% Export Import Bank Of India 2031	1.20	HDFC Bank Ltd.	4.58	Grasim Industries Ltd.	1.45
8.85% Axis Bank Ltd. 2024 8.5% NHPC Ltd. 2023	1.20 1.18	Reliance Industries Ltd.	4.35	Ge Power India Limited	1.38
8.72% Kotak Mahindra Bank Ltd. 2022	1.18	Larsen & Toubro Ltd. Housing Development Finance Corpn. Ltd.	3.41 3.21	Cipla Ltd.	1.30
8.85% Bajaj Finance Ltd. 2021	1.15	Tata Motors Ltd.	3.02	HCL Technologies Ltd. Bajaj Auto Ltd.	1.30 1.23
8.45% Indian Railway Finance Corpn. Ltd. 2018	1.14	ICICI Bank Ltd.	2.93 2.91	Bharat Electronics Ltd.	1.20
<ul><li>8.12% ONGC Mangalore Petrochemicals Limited 2019</li><li>8.9% Steel Authority Of India Ltd. 2019</li></ul>	0.99	Maruti Suzuki India Ltd. State Bank Of India	2.91	Hindustan Petroleum Corpn. Ltd.	1.19
9.39% Power Finance Corpn. Ltd. 2024	0.87	Kotak Mahindra Bank Ltd.	2.63	Tata Chemicals Ltd. Sanofi India Limited.	1.17 1.13
8.4% Larsen & Toubro Ltd. 2020	0.69	Sun Pharmaceutical Inds. Ltd.	2.24	Bharat Forge Ltd.	1.13
8.95% HDFC Bank Ltd. 2022 8.8% ICICI Home Finance Co. Ltd. 2017	0.67 0.66	Mahindra And Mahindra Ltd. GAIL (India) Ltd.	2.24 2.10	Petronet L N G Ltd.	1.08
9.39% Power Finance Corpn. Ltd. 2029	0.65	Tata Communications Ltd.	2.07	Aurobindo Pharma Ltd.	1.08
10.6% Indian Railway Finance Corpn. Ltd. 2018	0.59	Tech Mahindra Ltd.	2.00	Glenmark Pharmaceuticals Ltd. NBCC India Limited	1.00 0.99
9.95% Tata Motors Ltd. 2020 8.48% LIC Housing Finance Ltd. 2026	0.47 0.47	HCL Technologies Ltd. Tata Consultancy Services Ltd.	1.62 1.61	Ultratech Cement Ltd.	0.99
8.74% Mahindra Rural Housing Finance Ltd 2019	0.45	Indian Oil Corpn. Ltd.	1.52	Cholamandalam Investment And Finance Co. Ltd.	0.94
8% Housing Development Finance Corpn. Ltd. 2017	0.44	Hindustan Petroleum Corpn. Ltd.	1.47	Axis Bank Ltd. Indraprastha Gas Ltd.	0.89 0.85
8.85% Power Grid Corpn. Of India Ltd. 2022 8.5% Repco Home Finance Ltd 2019	0.24 0.22	Lakshmi Vilas Bank Ltd. Axis Bank Ltd.	1.40 1.35	Tech Mahindra Ltd.	0.83
9.75% Tata Motors Ltd. 2020	0.07	Divis Laboratories Ltd.	1.34	Tata Steel Ltd.	0.79
Equity 4	6.70	Power Grid Corpn. Of India Ltd.	1.30	L&T Finance Holdings Ltd	0.77 0.77
Infosys Ltd.	2.65	Grasim Industries Ltd. Indusind Bank Ltd.	1.19 1.11	Mphasis Ltd. Ujjivan Financial Services Ltd	0.77
ICICÍ Bank Ltd. GAIL (India) Ltd.	1.92 1.82	Engineers India Ltd.	1.07	Shoppers Stop Ltd.	0.73
Reliance Industries Ltd.	1.74	Bharat Forge Ltd.	1.00	Mahindra And Mahindra Financial Services Ltd.	0.70
Divis Laboratories Ltd. Indusind Bank Ltd.	1.58 1.53	Petronet L N G Ltd. NTPC Ltd.	0.98 0.96	Bharat Financial Inclusion Ltd UPL Limited	0.68 0.62
ITC Ltd. Tata Communications Ltd.	1.39 1.39	Hindustan Unilever Ltd.	0.95	Ambuja Cements Ltd.	0.52
Housing Development Finance Corpn. Ltd.	1.37	Ultratech Cement Ltd.	0.94	Zee Entertainment Enterprises Ltd.	0.50
Larsen & Toubro Ltd. Tata Motors Ltd.	1.34 1.34	Glenmark Pharmaceuticals Ltd.	0.90	Quick Heal Technologies Ltd 6% Zee Telefilms 2022	0.49 0.13
State Bank Of India	1.30	Cipla Ltd. Bajaj Auto Ltd.	0.90 0.89	MMI, Deposits, CBLO & Others	6.94
Sun Pharmaceutical Inds. Ltd. Bharat Forge Ltd.	1.26 1.26	Zee Entertainment Enterprises Ltd.	0.86	Goldman Sachs Mutual Fund	5.98
Bosch Ltd.	1.19 1.17	Indraprastha Gas Ltd.	0.86	Clearing Corporation of India Ltd. 2016	0.28
HDFC Bank Ltd. Maruti Suzuki India Ltd.	1.03	Cholamandalam Investment And Finance Co. Ltd. Ujjivan Financial Services Ltd	0.85 0.83	SBI Mutual Fund UTI Mutual Fund	0.20 0.13
Kotak Mahindra Bank Ltd. Cipla Ltd.	1.01 1.00	Mahindra And Mahindra Financial Services Ltd.	0.81	Birla Sunlife Mutual Fund	0.13
Mahanagar Gas Ltd Petronet LNG Ltd.	0.98	Tata Chemicals Ltd.	0.79	DSP Blackrock Mutual Fund	0.004
Axis Bank Ltd.	0.89	GE Power India Limited UPL Limited	0.69 0.65	Cash & Cash Equivalent	0.24
Ujjivan Financial Services Ltd L&T Finance Holdings Ltd	0.82 0.78	Sunteck Realty Limited	0.62	Birla Maximiser Guaranteed Fun	d
Castrol India Ltd.	0.78	Tata Steel Ltd.	0.55	Corporate Debt	0.05
Bharat Financial Inclusion Ltd Bajaj Auto Ltd.	0.76 0.75	Welspun India Limited Coal India Ltd	0.55 0.50	•	
Aurobindo Pharma Ltd. MRF Ltd.	0.73 0.72	LIC Housing Finance Ltd.	0.49	8.49% NTPC Ltd. 2025	0.05
MRF Ltd. Glenmark Pharmaceuticals Ltd. Indian Oil Corpn. Ltd.	0.72 0.71 0.68	L&T Finance Holdings Ltd	0.48	Equity	92.66
Indian Oil Corpn. Ltd. Ashok Leyland Ltd.	0.68 0.65	Mphasis Ltd. NBCC India Limited	0.47 0.42	HDFC Bank Ltd.	7.83
Federal Bank Ltd.	0.64	6% Zee Telefilms 2022	0.09	ICICI Bank Ltd.	5.36
PNB Housing Finance Limited Finolex Cables	0.60 0.59	MMI Danasita CDI O 9 Otherna	2.00	Tata Communications Ltd. Reliance Industries Ltd.	5.33 5.26
HCL Technologies Ltd. Ultratech Cement Ltd.	0.57	MMI, Deposits, CBLO & Others	3.93	Infosys Ltd.	5.21
S.P. Apparels Limited	0.53 0.51	Goldman Sachs Mutual Fund	4.12	Larsen & Toubro Ltd.	4.85
Engineers India Ltd. Grasim Industries Ltd.	0.48 0.46	Corporation Bank 2017	1.81	ITC Ltd.	4.21
NBCC India Limited	0.44	Axis Bank Ltd. 2017 State Bank of Hyderahad 2017	1.62 1.00	Ultratech Cement Ltd.	3.53
Cholamandalam Investment And Finance Co. Ltd. Mahindra And Mahindra Financial Services Ltd.	0.44 0.43	State Bank of Hyderabad 2017 Canara Bank 2017	0.95	State Bank Of India	3.29 2.49
IDFC Ltd Hindustan Petroleum Corpn. Ltd.	0.37 0.36	Birla Sunlife Mutual Fund	0.52	Maruti Suzuki India Ltd. Tata Consultancy Services Ltd.	2.49
Persistent Systems Ltd.	0.32	8.05% DCB Bank Limited 2017	0.49	Kotak Mahindra Bank Ltd.	2.32
Tech Mahindra Ltd. Capital First Limited	0.30 0.29	State Bank of Hyderabad 2017	0.48	Sun Pharmaceutical Inds. Ltd.	2.29
Tata Steel Ltd.	0.28	Export Import Bank of India 2017	0.48	Mahindra And Mahindra Ltd.	2.22
Escorts Limited UPL Limited	0.26 0.26	DSP Blackrock Mutual Fund	0.43	Divis Laboratories Ltd.	2.15
Sanofi India Limited.	0.26		0.29	Nestle India Ltd.	2.10
Shoppers Stop Ltd. Sun Tv Network Ltd.	0.25 0.23	Clearing Corporation of India Ltd. 2016	0.26	Indusind Bank Ltd. Hindustan Petroleum Corpn. Ltd.	2.09 2.06
PTC India Financial Services Sonata Software Ltd	0.18	Export Import Bank of India 2016 SBI Mutual Fund	0.19 0.15	Axis Bank Ltd.	2.06
Ratnamani Metals & Tubes Limited	0.08	7.4% Corporation Bank 2018	0.13	GAIL (India) Ltd.	1.96
6% Zee Telefilms 2022 Indraprastha Gas Ltd.	0.03	Cash & Cash Equivalent	1.07	Grasim Industries Ltd.	1.92
	2.301				

Birla Sun Life
Insurance

Tata Motors Ltd.	1.92	Aurobindo Pharma Ltd.	1.50	Gujarat State Fertilizers & Chemicals Ltd	0.94
Hindustan Unilever Ltd.	1.77	Bharat Financial Inclusion Ltd	1.50	Ashok Leyland Ltd.	0.93
ACC Ltd.	1.45	MRF Ltd.	1.49	Pidilite Industries Ltd.	0.92
Indraprastha Gas Ltd.	1.24	Federal Bank Ltd.	1.47	Glenmark Pharmaceuticals Ltd.	0.91
Engineers India Ltd.	1.23	Glenmark Pharmaceuticals Ltd.	1.47	Petronet LNG Ltd.	0.89
Oil And Natural Gas Corpn. Ltd.	1.22	Sun Tv Network Ltd.	1.40	Wipro Ltd.	0.86
Petronet L N G Ltd.	1.17	Ujjivan Financial Services Ltd	1.30	Finolex Cables	0.85
Yes Bank Ltd.	1.08	2		Mphasis Ltd.	0.84
Indian Oil Corpn. Ltd.	1.07	Pnb Housing Finance Limited	1.21	Oil And Natural Gas Corpn. Ltd.	0.76
L&T Finance Holdings Ltd	1.06	Tech Mahindra Ltd.	1.19	Motherson Sumi Systems Ltd.	0.76
LIC Housing Finance Ltd.	1.06	United Spirits Ltd.	1.18	Greaves Cotton Ltd.	0.72
Glenmark Pharmaceuticals Ltd.	1.06	Hindustan Petroleum Corpn. Ltd.	1.18	Grindwell Norton	0.71
Muthoot Finance Ltd.	1.00	Sunteck Realty Limited	1.10	Wonderla Holidays Ltd	0.68
Cipla Ltd.	1.00	Mahindra And Mahindra Financial Services Ltd.	1.08	Siemens Ltd.	0.66
Bharat Financial Inclusion Ltd	0.94	Ramco Cements Limited	1.06	Blue Star Ltd.	0.63
Cholamandalam Investment And Finance Co. Ltd.	0.89	S.P. Apparels Limited	1.03	MMI Danasita CDI O 9 Othana	0.40
Ujjivan Financial Services Ltd	0.88	Muthoot Finance Ltd.	0.99	MMI, Deposits, CBLO & Others	8.19
Mahindra And Mahindra Financial Services Ltd.	0.88	Axis Bank Ltd.	0.99	Clearing Corporation of India Ltd. 2016	12.61
Power Grid Corpn. Of India Ltd.	0.87	Kotak Mahindra Bank Ltd.	0.98	Cash & Cash Equivalent	-4.41
Fower Grid Corpii. Of Ilidia Ltd.	0.07	Ge Power India Limited	0.97	Oddin d Oddin Equivalent	-7.71
MMI, Deposits, CBLO & Others	7.29	Nbcc India Limited	0.93	Birla Value & Momentum Fund	
		Bajaj Electricals Ltd.	0.90	Birla Value & Momentam Fana	
Birla Sunlife Mutual Fund	4.65	Grasim Industries Ltd.	0.72	Corporate Debt	0.12
DSP Blackrock Mutual Fund	1.64	Shoppers Stop Ltd.	0.67	-	
UTI Mutual Fund	0.51			8.49% NTPC Ltd. 2025	0.12
SBI Mutual Fund	0.49	Sonata Software Ltd	0.56	Equity	88.22
Cash & Cash Equivalent	0.01	Bharat Electronics Ltd.	0.54		
		Bajaj Finance Ltd.	0.53	Coal India Ltd	5.68
Birla Super 20 Fund		Tata Steel Ltd.	0.52	NHPC Ltd.	3.75
2a dapor 20 r a.na		Escorts Limited	0.51	Greaves Cotton Ltd.	3.64
Equity	98.50	PTC India Financial Services	0.37		
		Somany Ceramics Limited	0.29	Oracle Financial Services Software Ltd.	3.42
Infosys Ltd.	9.11	Cairn India Ltd.	0.23	Power Finance Corpn. Ltd.	3.28
HDFC Bank Ltd. ITC Ltd.	8.33 7.76	Ratnamani Metals & Tubes Limited	0.16	·	
ICICI Bank Ltd.	6.65	Ramkrishna Forgings Limited	0.05	Gujarat Industries Power Company Limited	3.14
Maruti Suzuki India Ltd.	5.97			Bajaj Corp Ltd.	3.09
Reliance Industries Ltd.	5.95	MMI, Deposits, CBLO & Others	7.17	Karnataka Bank Ltd.	3.06
Larsen & Toubro Ltd.	5.54	Birla Sunlife Mutual Fund	2.75		
GAIL (India) Ltd.	5.10	Clearing Corporation of India Ltd. 2016	2.10	Mphasis Ltd.	3.05
Tata Motors Ltd.	4.90	UTI Mutual Fund	1.45	PTC India Financial Services	3.00
Kotak Mahindra Bank Ltd.	4.64	Equitas Finance Limited 2017	0.91	Oil India Ltd.	2.93
Nestle India Ltd.	4.62	State Bank of Hyderabad 2017 DSP Blackrock Mutual Fund	0.47 0.01	Oil India Ltd.	2.93
Indian Oil Corpn. Ltd.	4.53	SBI Mutual Fund	0.01	NLC India Limited	2.91
State Bank Of India	3.64	Cash & Cash Equivalent	-0.53	PTC India Ltd.	2.90
Divis Laboratories Ltd.	3.60	outil a outil Equitation	0.00		
Tata Communications Ltd.	3.34	Birla Pure Equity Fund		Sonata Software Ltd	2.89
Glenmark Pharmaceuticals Ltd.	3.27	. ,		Tata Chemicals Ltd.	2.87
Tata Chemicals Ltd.	3.13	Equity	91.81	Oil And Natural Gas Corpn. Ltd.	2.60
LIC Housing Finance Ltd.	3.01	Reliance Industries Ltd.	3.98	'	
Sun Pharmaceutical Inds. Ltd.	2.84	Indian Oil Corpn. Ltd.	3.98	Gujarat State Fertilizers & Chemicals Ltd	2.52
Aurobindo Pharma Ltd.	2.57	Maruti Suzuki India Ltd.	3.71	Infosys Ltd.	2.44
MMI, Deposits, CBLO & Others	1.50	Sun Pharmaceutical Inds. Ltd.	3.02	Hindustan Zinc Ltd.	2.42
UTI Mutual Fund	0.27	Nestle India Ltd.	2.96	Hindustan Zinc Ltd.	2.42
Birla Sunlife Mutual Fund	0.22	Hindustan Unilever Ltd.	2.89	NTPC Ltd.	2.40
DSP Blackrock Mutual Fund	0.21	Larsen & Toubro Ltd.	2.88	Indian Oil Corpn. Ltd.	2.32
SBI Mutual Fund	0.17	AIA Engineering Ltd.	2.88	<b>'</b>	
Clearing Corporation of India Ltd. 2016	0.12	Crisil Ltd.	2.68	Gujarat Mineral Develpmenmt Corportaion	2.04
Cash & Cash Equivalent	0.51	GAIL (India) Ltd.	2.66	Sun Tv Network Ltd.	2.01
D14. M 10. H = 1		S.P. Apparels Limited	2.57	Hindustan Petroleum Corpn. Ltd.	1.97
Birla Multiplier Fund		Sanofi India Limited.	2.53		
Equity	00.00	Divis Laboratories Ltd.	2.42	Castrol India Ltd.	1.86
Equity	92.83	Mahindra And Mahindra Ltd.	2.23	ICICI Bank Ltd.	1.85
Divis Laboratories Ltd.	5.37	UPL Limited	2.07	Hexaware Technologies Ltd.	1.70
Indian Oil Corpn. Ltd.	4.51	Britannia Industries Ltd.	1.93		
GAIL (India) Ltd.	3.78	Cipla Ltd.	1.92	Swaraj Engines Limited	1.61
Engineers India Ltd.	3.68	Tata Consultancy Services Ltd.	1.81	HCL Technologies Ltd.	1.59
Bharat Forge Ltd.	3.59	Tata Chemicals Ltd.	1.68		
State Bank Of India	3.06	Jubilant Foodworks Ltd.	1.55	Lakshmi Vilas Bank Ltd.	1.52
Indusind Bank Ltd.	3.00	Asian Paints Ltd.	1.54	Deepak Fertilizers And Petrochemicals Corpn. Ltd.	1.33
Petronet L N G Ltd.	2.98	SKF India Ltd.	1.54	DB Corp Ltd.	1.23
AIA Engineering Ltd.	2.77	V-Mart Retail Ltd	1.54	·	
Tata Motors Ltd.	2.76	Bharat Electronics Ltd. Aurobindo Pharma Ltd.	1.53 1.48	Gateway Distriparks Ltd.	1.14
Bosch Ltd.			1.40	Hero Motocorp Limited	1.12
	2.48	Ratnamani Metals & Tubes Limited	1 /12		
Sanofi India Limited.		Ratnamani Metals & Tubes Limited Rajai Auto I td	1.48 1.46		0.00
	2.47	Bajaj Auto Ltd.	1.46	Muthoot Finance Ltd.	0.98
Finolex Cables	2.47 2.41	Bajaj Auto Ltd. Rallis India Ltd.	1.46 1.39		0.98 0.98
Finolex Cables Mahanagar Gas Ltd	2.47 2.41 2.27	Bajaj Auto Ltd. Rallis India Ltd. GE Power India Limited	1.46 1.39 1.38	Muthoot Finance Ltd. Credit Analysis And Research Ltd	0.98
Finolex Cables Mahanagar Gas Ltd Nestle India Ltd.	2.47 2.41 2.27 2.01	Bajaj Auto Ltd. Rallis India Ltd. GE Power India Limited NBCC India Limited	1.46 1.39 1.38 1.37	Muthoot Finance Ltd. Credit Analysis And Research Ltd NMDC Ltd	0.98 0.97
Finolex Cables Mahanagar Gas Ltd Nestle India Ltd. Bajaj Auto Ltd.	2.47 2.41 2.27 2.01 2.00	Bajaj Auto Ltd. Rallis India Ltd. GE Power India Limited	1.46 1.39 1.38	Muthoot Finance Ltd. Credit Analysis And Research Ltd	0.98
Finolex Cables Mahanagar Gas Ltd Nestle India Ltd. Bajaj Auto Ltd. Cholamandalam Investment And Finance Co. Ltd.	2.47 2.41 2.27 2.01 2.00 1.96	Bajaj Auto Ltd. Rallis India Ltd. GE Power India Limited NBCC India Limited Grasim Industries Ltd.	1.46 1.39 1.38 1.37 1.33	Muthoot Finance Ltd. Credit Analysis And Research Ltd NMDC Ltd MMI, Deposits, CBLO & Others	0.98 0.97
Finolex Cables Mahanagar Gas Ltd Nestle India Ltd. Bajaj Auto Ltd. Cholamandalam Investment And Finance Co. Ltd. Sun Pharmaceutical Inds. Ltd.	2.47 2.41 2.27 2.01 2.00 1.96 1.93	Bajaj Auto Ltd. Rallis India Ltd. GE Power India Limited NBCC India Limited Grasim Industries Ltd. Eclerx Services Limited	1.46 1.39 1.38 1.37 1.33	Muthoot Finance Ltd. Credit Analysis And Research Ltd NMDC Ltd MMI, Deposits, CBLO & Others Clearing Corporation of India Ltd. 2016	0.98 0.97 <b>11.66</b> 4.03
Finolex Cables Mahanagar Gas Ltd Nestle India Ltd. Bajaj Auto Ltd. Cholamandalam Investment And Finance Co. Ltd. Sun Pharmaceutical Inds. Ltd. Ashok Leyland Ltd.	2.47 2.41 2.27 2.01 2.00 1.96 1.93 1.85	Bajaj Auto Ltd. Rallis India Ltd. GE Power India Limited NBCC India Limited Grasim Industries Ltd. Eclerx Services Limited Indraprastha Gas Ltd.	1.46 1.39 1.38 1.37 1.33 1.32 1.31	Muthoot Finance Ltd. Credit Analysis And Research Ltd NMDC Ltd MMI, Deposits, CBLO & Others	0.98 0.97 <b>11.66</b>
Finolex Cables Mahanagar Gas Ltd Nestle India Ltd. Bajaj Auto Ltd. Cholamandalam Investment And Finance Co. Ltd. Sun Pharmaceutical Inds. Ltd. Ashok Leyland Ltd. Cipla Ltd.	2.47 2.41 2.27 2.01 2.00 1.96 1.93 1.85 1.61	Bajaj Auto Ltd. Rallis India Ltd. GE Power India Limited NBCC India Limited Grasim Industries Ltd. Eclerx Services Limited Indraprastha Gas Ltd. Unichem Laboratories Limited	1.46 1.39 1.38 1.37 1.33 1.32 1.31	Muthoot Finance Ltd. Credit Analysis And Research Ltd NMDC Ltd MMI, Deposits, CBLO & Others Clearing Corporation of India Ltd. 2016 Birla Sunlife Mutual Fund	0.98 0.97 <b>11.66</b> 4.03 2.80
Finolex Cables Mahanagar Gas Ltd Nestle India Ltd. Bajaj Auto Ltd. Cholamandalam Investment And Finance Co. Ltd. Sun Pharmaceutical Inds. Ltd. Ashok Leyland Ltd. Cipla Ltd. L&T Finance Holdings Ltd	2.47 2.41 2.27 2.01 2.00 1.96 1.93 1.85 1.61	Bajaj Auto Ltd. Rallis India Ltd. GE Power India Limited NBCC India Limited Grasim Industries Ltd. Eclerx Services Limited Indraprastha Gas Ltd. Unichem Laboratories Limited Mahanagar Gas Ltd	1.46 1.39 1.38 1.37 1.33 1.32 1.31 1.29	Muthoot Finance Ltd. Credit Analysis And Research Ltd NMDC Ltd MMI, Deposits, CBLO & Others Clearing Corporation of India Ltd. 2016	0.98 0.97 <b>11.66</b> 4.03
Finolex Cables Mahanagar Gas Ltd Nestle India Ltd. Bajaj Auto Ltd. Cholamandalam Investment And Finance Co. Ltd. Sun Pharmaceutical Inds. Ltd. Ashok Leyland Ltd. Cipla Ltd. L&T Finance Holdings Ltd Welspun India Limited	2.47 2.41 2.27 2.01 2.00 1.96 1.93 1.85 1.61 1.61	Bajaj Auto Ltd. Rallis India Ltd. GE Power India Limited NBCC India Limited Grasim Industries Ltd. Eclerx Services Limited Indraprastha Gas Ltd. Unichem Laboratories Limited Mahanagar Gas Ltd Castrol India Ltd.	1.46 1.39 1.38 1.37 1.33 1.32 1.31 1.29 1.22 1.14 1.05 1.02	Muthoot Finance Ltd. Credit Analysis And Research Ltd NMDC Ltd MMI, Deposits, CBLO & Others Clearing Corporation of India Ltd. 2016 Birla Sunlife Mutual Fund	0.98 0.97 <b>11.66</b> 4.03 2.80
Finolex Cables Mahanagar Gas Ltd Nestle India Ltd. Bajaj Auto Ltd. Cholamandalam Investment And Finance Co. Ltd. Sun Pharmaceutical Inds. Ltd. Ashok Leyland Ltd. Cipla Ltd. L&T Finance Holdings Ltd	2.47 2.41 2.27 2.01 2.00 1.96 1.93 1.85 1.61 1.61 1.59	Bajaj Auto Ltd. Rallis India Ltd. GE Power India Limited NBCC India Limited Grasim Industries Ltd. Eclerx Services Limited Indraprastha Gas Ltd. Unichem Laboratories Limited Mahanagar Gas Ltd Castrol India Ltd. Exide Industries Ltd.	1.46 1.39 1.38 1.37 1.33 1.32 1.31 1.29 1.22 1.14 1.05 1.02	Muthoot Finance Ltd. Credit Analysis And Research Ltd NMDC Ltd MMI, Deposits, CBLO & Others Clearing Corporation of India Ltd. 2016 Birla Sunlife Mutual Fund UTI Mutual Fund SBI Mutual Fund	0.98 0.97 <b>11.66</b> 4.03 2.80 2.42 2.42
Finolex Cables Mahanagar Gas Ltd Nestle India Ltd. Bajaj Auto Ltd. Cholamandalam Investment And Finance Co. Ltd. Sun Pharmaceutical Inds. Ltd. Ashok Leyland Ltd. Cipla Ltd. L&T Finance Holdings Ltd Welspun India Limited	2.47 2.41 2.27 2.01 2.00 1.96 1.93 1.85 1.61 1.61	Bajaj Auto Ltd. Rallis India Ltd. GE Power India Limited NBCC India Limited Grasim Industries Ltd. Eclerx Services Limited Indraprastha Gas Ltd. Unichem Laboratories Limited Mahanagar Gas Ltd Castrol India Ltd. Exide Industries Ltd. Dabur India Ltd.	1.46 1.39 1.38 1.37 1.33 1.32 1.31 1.29 1.22 1.14 1.05 1.02	Muthoot Finance Ltd. Credit Analysis And Research Ltd NMDC Ltd MMI, Deposits, CBLO & Others Clearing Corporation of India Ltd. 2016 Birla Sunlife Mutual Fund UTI Mutual Fund	0.98 0.97 <b>11.66</b> 4.03 2.80 2.42

Figures in percentage(%)



Divis Asset Allers Gran E		Axis Bank Ltd.	2.06	Equity	07.00
Birla Asset Allocation Fund		Oil And Natural Gas Corpn. Ltd.	2.01	Equity  HDFC Bank Ltd.	<b>27.62</b> 2.42
Government Securities	23.64	Kotak Mahindra Bank Ltd.	1.99	Infosys Ltd.	2.42
9.16% State Government Of Rajasthan 2028	16.64	State Bank Of India	1.90	ITC Ltd.	1.96
8.24% Government Of India 2033 8.28% Government Of India 2032	3.62 2.75	Bharti Airtel Ltd.	1.71	Housing Development Finance Corpn. Ltd.	1.88
7.88% Government Of India 2032	0.64	Asian Paints Ltd.	1.69	Reliance Industries Ltd.	1.85
Corporate Debt	11.55	Power Grid Corpn. Of India Ltd.	1.63 1.54	ICICI Bank Ltd.	1.81 1.71
	3.79	Dr. Reddys Laboratories Ltd. Coal India Ltd	1.54	Larsen & Toubro Ltd. State Bank Of India	1.71
8.4% Power Grid Corpn. Of India Ltd. 2030 8.4% Nuclear Power Corpn. Of India Ltd. 2026	3.16	Hero Motocorp Limited	1.50	Maruti Suzuki India Ltd.	1.20
8.45% Housing Development Finance Corpn. Ltd. 8.32% Power Grid Corpn. Of India Ltd. 2030	1.57	NTPC Ltd.	1.46	Kotak Mahindra Bank Ltd.	1.17
Equity	53.81	Ultratech Cement Ltd.	1.40	Sun Pharmaceutical Inds. Ltd.	1.08
HDFC Bank Ltd.	4.00	Bajaj Auto Ltd.	1.40	Tata Motors Ltd.	1.06
Infosys Ltd. ITC Ltd.	3.50 3.22	Indusind Bank Ltd.	1.39	Grasim Industries Ltd. GAIL (India) Ltd.	0.88 0.86
Reliance Industries Ltd.	2.54	Lupin Ltd.	1.38	Power Grid Corpn. Of India Ltd.	0.81
Housing Development Finance Corpn. Ltd. State Bank Of India	2.02 2.00	HCL Technologies Ltd.	1.30	NTPC Ltd.	0.81
Larsen & Toubro Ltd.	1.93	Bharat Petroleum Corpn. Ltd.	1.28	Mahindra And Mahindra Ltd.	0.79
Maruti Suzuki India Ltd. ICICI Bank Ltd.	1.83 1.68	Cipla Ltd. Tata Steel Ltd.	1.11	Tata Consultancy Services Ltd.	0.62
Tata Motors Ltd.	1.55	Grasim Industries Ltd.	1.08 1.04	HCL Technologies Ltd.  Axis Bank Ltd.	0.59
Kotak Mahindra Bank Ltd. Sun Pharmaceutical Inds. Ltd.	1.54 1.47	Adani Ports And Special Economic Zone Ltd	0.98	Cipla Ltd.	0.46 0.43
GAIL (India) Ltd.	1.46 1.18	Zee Entertainment Enterprises Ltd.	0.97	Divis Laboratories Ltd.	0.41
Indian Oil Corpn. Ltd. Axis Bank Ltd.	1.14	Yes Bank Ltd.	0.95	Hindustan Petroleum Corpn. Ltd.	0.38
Divis Laboratories Ltd.	1.14	Hindalco Industries Ltd.	0.87	Bharti Airtel Ltd.	0.38
Hindustan Unilever Ltd. Asian Paints Ltd.	1.12 1.07	Wipro Ltd.	0.86	Tech Mahindra Ltd.	0.33
Cipla Ltd. Indusind Bank Ltd.	1.03 1.01	Tech Mahindra Ltd.	0.86	Bajaj Auto Ltd.	0.16
Mahindra And Mahindra Ltd.	0.97	GAIL (India) Ltd.	0.77	6% Zee Telefilms 2022	0.06
Bajaj Finance Ltd. Tata Consultancy Services Ltd.	0.92 0.91	Bosch Ltd.	0.67	MMI, Deposits, CBLO & Others	16.33
Bajaj Auto Ltd.	0.88	Ambuja Cements Ltd.	0.63	9% Corporation Bank 2018 8.5% Bank of Baroda 2018	3.93 3.57
Nestle India Ltd. HCL Technologies Ltd.	0.76 0.75	Eicher Motors Ltd.	0.62	Birla Sunlife Mutual Fund	1.57
Britannia Industries Ltd.	0.73	Tata Power Co. Ltd.	0.52	Clearing Corporation of India Ltd. 2016 UTI Mutual Fund	1.47 0.72
Tata Chemicals Ltd. Tata Steel Ltd.	0.63 0.63	Bharti Infratel Ltd	0.50	8.75% Bank of India 2018	0.39
Motherson Sumi Systems Ltd.	0.62	Aurobindo Pharma Ltd.	0.49	8.75% Corporation Bank 2018 8.75% Corporation Bank 2018	0.39 0.39
NTPC Ltd. Hindustan Petroleum Corpn. Ltd.	0.60 0.60	ACC Ltd.	0.47 0.46	9% State Bank of Bikaner And Jaipur 2018	0.20 0.003
Pidilite Industries Ltd.	0.59	Bharat Heavy Electricals Ltd. Bank Of Baroda	0.46	SBI Mutual Fund Cash & Cash Equivalent	3.69
Aurobindo Pharma Ltd. Dabur India Ltd.	0.59 0.59	Idea Cellular Ltd.	0.41	Birla Platinum Plus 2 Fund	
Glenmark Pharmaceuticals Ltd.	0.56			Billa Flatiliulii Flus 2 Fullu	
Ultratech Cement Ltd. Ambuja Cements Ltd.	0.54 0.53	MMI, Deposits, CBLO & Others	1.29	Government Securities	3.69
Crisil Ltd.	0.48	Clearing Corporation of India Ltd. 2016	1.29 -0.001	5.69% Government Of India 2018	1.46
Grasim Industries Ltd. MRF Ltd.	0.45 0.43	Cash & Cash Equivalent	-0.001	6.05% Government Of India 2019 7.83% Government Of India 2018	0.83 0.70
UPL Limited	0.42	Birla Platinum Plus 1 Fund		6.05% Government Of India 2019	0.70
Power Grid Corpn. Of India Ltd. PNB Housing Finance Limited	0.41 0.41	Government Securities	4.84	8.24% Government Of India 2018	0.19
Engineers India Ltd. Ashok Leyland Ltd.	0.36 0.32	8.24% Government Of India 2018	2.67	Corporate Debt	51.49
L&T Finance Holdings Ltd	0.32	7.83% Government Of India 2018	2.16	NABARD 2019	6.21
NBCC India Limited ACC Ltd.	0.32 0.30	5.69% Government Of India 2018	0.01	National Housing Bank 2018 9.7% Power Finance Corpn. Ltd. 2018	5.94 4.58
Hindalco Industries Ltd.	0.28	Corporate Debt	51.21	NABARD 2018	3.24
Oil And Natural Gas Corpn. Ltd. Jubilant Foodworks Ltd.	0.27 0.26	NABARD 2017	7.12	8.55% Indian Railway Finance Corpn. Ltd. 2019 8.93% Power Grid Corpn. Of India Ltd. 2018	2.15 2.15
MMI, Deposits, CBLO & Others	10.99	9.05% Sundaram Finance Ltd. 2018	6.00	7.57% Ultratech Cement Ltd. 2019	2.11
				9.35% Power Grid Corpn. Of India Ltd. 2018 9.43% Indian Railway Finance Corpn. Ltd. 2018	1.83 1.74
ICICI Bank Ltd. 2017 Clearing Corporation of India Ltd. 2016	6.88 1.51	9.3% Power Grid Corpn. Of India Ltd. 2018	5.82	10.85% Rural Electrification Corpn. Ltd. 2018	1.67
Export Import Bank of India 2016	1.42	9.43% Indian Railway Finance Corpn. Ltd. 2018	4.09	LIC Housing Finance Ltd. 2018 9.65% Housing Development Finance Corpn. Ltd.	1.43 2019 1.14
Birla Sunlife Mutual Fund UTI Mutual Fund	0.48 0.02	8.95% Power Finance Corpn. Ltd. 2018	3.63	10.6% Indian Railway Finance Corpn. Ltd. 2018 9.63% Export Import Bank Of India 2018	1.10 1.09
DSP Blackrock Mutual Fund	0.02	8.3% NABARD 2018	3.62	9.81% Power Finance Corpn. Ltd. 2018	1.09
SBI Mutual Fund	0.02	9.18% Housing Development Finance Corpn. Ltd		9.63% LIC Housing Finance Ltd. 2019 8.8% Power Grid Corpn. Of India Ltd. 2018	1.08 1.07
Cash & Cash Equivalent	0.63	8.71% HDB Financial Services Ltd 2018	2.01	8.49% NHPC Ltd. 2018	1.07
Birla Capped Nifty Index Fund		8.39% Gruh Finance Ltd. 2018	2.00	8.85% Axis Finance Limited 2019 8.71% HDB Financial Services Ltd 2018	1.06 1.05
Equity	00.74	8.96% Hero Fincorp Ltd 2018	1.99	8.39% Housing Development Finance Corpn. Ltd.	. 2019 1.05
Equity	98.71	8.34% LIC Housing Finance Ltd. 2018	1.99	8.5% HDB Financial Services Ltd 2018 11.25% Power Finance Corpn. Ltd. 2018	1.05 0.96
ITC Ltd.	7.65	11.25% Power Finance Corpn. Ltd. 2018	1.91	9% Export Import Bank Of India 2019	0.86
Reliance Industries Ltd.  HDFC Bank Ltd.	6.33	10.85% Rural Electrification Corpn. Ltd. 2018	1.43	9.15% Larsen & Toubro Ltd. 2019 NABARD 2019	0.80 0.70
Infosys Ltd.	6.25 5.65	8.6% LIC Housing Finance Ltd. 2018	0.80	9.25% Power Grid Corpn. Of India Ltd. 2018	0.65
Housing Development Finance Corpn. Ltd.	5.24	NABARD 2018	0.80	<ul><li>9.18% Housing Development Finance Corpn. Ltd.</li><li>9.63% Rural Electrification Corpn. Ltd. 2019</li></ul>	. 2018 0.53 0.39
Larsen & Toubro Ltd.	4.39	8.58% Housing Development Finance Corpn. Ltd	. 2018 0.80	7.93% Power Grid Corpn. Of India Ltd. 2019	0.36
ICICI Bank Ltd.	4.07	10.85% Rural Electrification Corpn. Ltd. 2018	0.75	NABARD 2019 10.85% Rural Electrification Corpn. Ltd. 2018	0.30 0.24
Tata Motors Ltd.		9.81% Power Finance Corpn. Ltd. 2018	0.74	10.75% Reliance Industries Ltd. 2018 9.04% Rural Electrification Corpn. Ltd. 2019	0.20 0.11
rata motoro Eta.	3.81				11 11
Tata Consultancy Services Ltd.	3.81	9.68% Power Finance Corpn. Ltd. 2018	0.74	8.65% Rural Electrification Corpn. Ltd. 2019	0.11
		<ul><li>9.68% Power Finance Corpn. Ltd. 2018</li><li>8.64% Power Grid Corpn. Of India Ltd. 2018</li></ul>	0.74 0.66	8.65% Rural Electrification Corpn. Ltd. 2019 8.81% HDB Financial Services Ltd 2018	0.11 0.11
Tata Consultancy Services Ltd.	3.46	·		8.65% Rural Electrification Corpn. Ltd. 2019	0.11
Tata Consultancy Services Ltd. Sun Pharmaceutical Inds. Ltd.	3.46 2.99	8.64% Power Grid Corpn. Of India Ltd. 2018	0.66	8.65% Rural Electrification Corpn. Ltd. 2019 8.81% HDB Financial Services Ltd 2018 NABARD 2019 8.9% Power Finance Corpn. Ltd. 2018 9.3% Power Grid Corpn. Of India Ltd. 2018	0.11 0.11 0.09 0.08 0.05
Tata Consultancy Services Ltd. Sun Pharmaceutical Inds. Ltd. Maruti Suzuki India Ltd.	3.46 2.99 2.66	8.64% Power Grid Corpn. Of India Ltd. 2018 9.25% Power Grid Corpn. Of India Ltd. 2018	0.66 0.41	8.65% Rural Electrification Corpn. Ltd. 2019 8.81% HDB Financial Services Ltd 2018 NABARD 2019 8.9% Power Finance Corpn. Ltd. 2018	0.11 0.11 0.09 0.08



Equity	29.35			Equity	30.13
HDFC Bank Ltd.	2.56				2.57
Infosys Ltd.	2.30	9% Export Import Bank Of India 2019 10% HDB Financial Services Ltd 2019	0.17 0.10	Infosys Ltd. HDFC Bank Ltd.	2.57
•	2.20	9.35% Power Grid Corpn. Of India Ltd. 2018	0.10	Housing Development Finance Corpn. Ltd.	2.06
ITC Ltd.	1.98	9.44% Power Finance Corpn. Ltd. 2021	0.04	ITC Ltd.	2.05
Housing Development Finance Corpn. Ltd. Reliance Industries Ltd.	1.95	9.45% State Bank Of India 2026	0.02	ICICI Bank Ltd.	1.89
ICICI Bank Ltd.	1.95	11.25% Power Finance Corpn. Ltd. 2018	0.02	Larsen & Toubro Ltd.	1.88
Larsen & Toubro Ltd.	1.80	Equity	29.65	Reliance Industries Ltd.	1.60
State Bank Of India	1.51	HDFC Bank Ltd.	2.52	State Bank Of India	1.49
Maruti Suzuki India Ltd.	1.27	Infosys Ltd.	2.36	Maruti Suzuki India Ltd.	1.31
Kotak Mahindra Bank Ltd.	1.24	ITC Ltd.	2.05	Kotak Mahindra Bank Ltd.	1.23
Sun Pharmaceutical Inds. Ltd.	1.15	Housing Development Finance Corpn. Ltd.	2.05	Sun Pharmaceutical Inds. Ltd.	1.16
Tata Motors Ltd.	1.13	ICICI Bank Ltd.	1.89	Tata Motors Ltd.	1.09
Grasim Industries Ltd.	0.94	Larsen & Toubro Ltd.	1.87	Power Grid Corpn. Of India Ltd.	0.99
GAIL (India) Ltd.	0.94	Reliance Industries Ltd.	1.59	Grasim Industries Ltd.	0.95 0.92
Power Grid Corpn. Of India Ltd.	0.91	State Bank Of India	1.48	GAIL (India) Ltd. NTPC Ltd.	0.92
NTPC Ltd.	0.87	Maruti Suzuki India Ltd.	1.27	Mahindra And Mahindra Ltd.	0.84
Mahindra And Mahindra Ltd.	0.83	Kotak Mahindra Bank Ltd.	1.22	HCL Technologies Ltd.	0.76
Tata Consultancy Services Ltd.	0.65	Sun Pharmaceutical Inds. Ltd.	1.16	Tech Mahindra Ltd.	0.66
HCL Technologies Ltd.	0.65	Tata Motors Ltd.	1.09	Tata Consultancy Services Ltd.	0.66
Tech Mahindra Ltd.		NTPC Ltd.	0.97	Axis Bank Ltd.	0.49
Axis Bank Ltd.	0.56 0.49	Grasim Industries Ltd.	0.95	Cipla Ltd.	0.47
Cipla Ltd.		GAIL (India) Ltd.	0.91	Divis Laboratories Ltd.	0.46
- P	0.45	Power Grid Corpn. Of India Ltd.	0.90	Hindustan Petroleum Corpn. Ltd.	0.46
Hindustan Petroleum Corpn. Ltd.	0.41	Mahindra And Mahindra Ltd.	0.83	Bharti Airtel Ltd.	0.40
Bharti Airtel Ltd.	0.40	HCL Technologies Ltd.	0.73	Bajaj Auto Ltd.	0.17
Divis Laboratories Ltd.	0.39	Tata Consultancy Services Ltd.	0.65	6% Zee Telefilms 2022	0.13
Bajaj Auto Ltd.	0.17	Tech Mahindra Ltd.	0.63	MMI, Deposits, CBLO & Others	8.20
6% Zee Telefilms 2022	0.06	Axis Bank Ltd.	0.49	9% Corporation Bank 2019	2.41
MMI, Deposits, CBLO & Others	15.46	Cipla Ltd.	0.46	Clearing Corporation of India Ltd. 2016	1.69
8.5% Corporation Bank 2018	4.17	Divis Laboratories Ltd.	0.45	UTI Mutual Fund	1.01
Clearing Corporation of India Ltd. 2016	2.64	Hindustan Petroleum Corpn. Ltd.	0.42	8.75% Bank of Baroda 2019	0.24
9% Corporation Bank 2018	2.06	Bharti Airtel Ltd.	0.42	9.75% State Bank of Bikaner And Jaipur 2019	0.24
8.5% Bank of Baroda 2018 SBI Mutual Fund	1.88 0.96	Bajaj Auto Ltd.	0.40	SBI Mutual Fund	0.05
UTI Mutual Fund	0.90	6% Zee Telefilms 2022	0.17	DSP Blackrock Mutual Fund	0.02
8.75% Corporation Bank 2019	0.20		0.12	Cash & Cash Equivalent	2.54
Cash & Cash Equivalent	2.77	MMI, Deposits, CBLO & Others	15.72	Odon & Odon Equivalent	2.04
Birla Platinum Plus 3 Fund		8.5% Corporation Bank 2019	3.67	Birla Platinum Premier Fund	
		UTI Mutual Fund 9% Corporation Bank 2019	2.53 1.82		40.00
Government Securities	6.80	Clearing Corporation of India Ltd. 2016	1.42	Government Securities	10.83
6.9% Government Of India 2019	5.26	SBI Mutual Fund	0.98	6.35% Government Of India 2020	5.54
6.05% Government Of India 2019	1.08	9.75% State Bank of Bikaner And Jaipur 2019 9.75% State Bank of Bikaner And Jaipur 2019	0.18 0.18	8.19% Government Of India 2020 7.8% Government Of India 2020	3.62 1.19
5.64% Government Of India 2019	0.23	9.75% State Bank of Bikaner And Jaipur 2019	0.18	8.15% Government Of India 2022	0.48
6.05% Government Of India 2019	0.13	9.75% State Bank of Bikaner And Jaipur 2019 9.75% State Bank of Bikaner And Jaipur 2019	0.18 0.18	Corporate Debt	48.49
7.8% Government Of India 2020	0.11	9.75% State Bank of Bikaner And Jaipur 2019	0.18	8.37% NABARD 2020	5.84
Corporate Debt	47.83	9.75% State Bank of Bikaner And Jaipur 2019	0.18 0.18	8.18% NABARD 2020	4.58
8.33% Indian Railway Finance Corpn. Ltd. 2019		9.75% State Bank of Bikaner And Jaipur 2019 9.75% State Bank of Bikaner And Jaipur 2019	0.18	Housing Development Finance Corpn. Ltd. 2020	4.28
National Housing Bank 2019 8.97% LIC Housing Finance Ltd. 2019	3.92 3.40	DSP Blackrock Mutual Fund	0.12	8.68% Aditya Birla Nuvo Ltd. 2020	3.95
8.65% NTPC Ltd. 2019	2.83	9.75% State Bank of Bikaner And Jaipur 2019 Cash & Cash Equivalent	0.01 3.55	8.3% Steel Authority Of India Ltd. 2020	3.60
8.2% Small Industries Development Bank Of Ind			0.00	8.95% Larsen & Toubro Ltd. 2020	2.80
7.57% Ultratech Cement Ltd. 2019	2.78	Birla Platinum Plus 4 Fund		8.87% Rural Electrification Corpn. Ltd. 2020	2.79
9.39% Power Finance Corpn. Ltd. 2019	2.12	Government Securities	12.58	8.7% Power Finance Corpn. Ltd. 2020	2.78
NABARD 2019 8.85% Power Grid Corpn. Of India Ltd. 2019	2.11 1.92	8.19% Government Of India 2020	6.35	8.97% Tata Sons Ltd. 2020 7.93% Power Grid Corpn. Of India Ltd. 2020	2.75 2.73
8.6% Indian Railway Finance Corpn. Ltd. 2019	1.90	6.9% Government Of India 2019	3.08	9.3% Power Grid Corpn. Of India Ltd. 2020	1.90
9.43% Tata Sons Ltd. 2019	1.90	6.35% Government Of India 2020 6.05% Government Of India 2019	2.42 0.48	8.55% India Infradebt Ltd 2020	1.80
8.76% Power Finance Corpn. Ltd. 2019	1.72	8.24% Government Of India 2018	0.25	8.68% LIC Housing Finance Ltd. 2020	1.46
9.44% LIC Housing Finance Ltd. 2019	1.62	Corporate Debt	49.09	8.78% NTPC Ltd. 2020	0.93
9.35% Power Grid Corpn. Of India Ltd. 2019 9.63% Rural Electrification Corpn. Ltd. 2019	1.55 1.02	9.04% Rural Electrification Corpn. Ltd. 2019	5.09	8.55% Indian Railway Finance Corpn. Ltd. 2020	0.93
NABARD 2019	0.99	9.32% Power Finance Corpn. Ltd. 2019	5.01	Rural Electrification Corpn. Ltd. 2020	0.93
NABARD 2019	0.96	9.05% Petronet L N G Ltd. 2019	4.79	9.3% Steel Authority Of India Ltd. 2020	0.93
9.81% Power Finance Corpn. Ltd. 2018	0.96	NABARD 2019	4.21	8.99% Tata Sons Ltd. 2020	0.92
8.19% Indian Railway Finance Corpn. Ltd. 2019	0.94 0.92	<ul><li>8.68% Aditya Birla Nuvo Ltd. 2020</li><li>9.4% Housing Development Finance Corpn. Ltd.</li></ul>	3.97 2019 3.78	<ul><li>8.5% Housing Development Finance Corpn. Ltd.</li><li>8.75% Reliance Industries Ltd. 2020</li></ul>	2020 0.91 0.74
8.39% Gruh Finance Ltd. 2018 NABARD 2018	0.84	9.63% Rural Electrification Corpn. Ltd. 2019	3.66	9.2% Power Grid Corpn. Of India Ltd. 2020	0.74
7.93% Power Grid Corpn. Of India Ltd. 2019	0.62	8.68% LIC Housing Finance Ltd. 2020	2.74	8.95% Bajaj Finance Ltd. 2020	0.36
9.51% LIC Housing Finance Ltd. 2019	0.57	8.93% Power Grid Corpn. Of India Ltd. 2019	2.54	8.49% NTPC Ltd. 2025	0.12
NABARD 2019	0.53	8.37% NABARD 2020	2.53	8.49% NHPC Ltd. 2020	0.09
9.3% Power Grid Corpn. Of India Ltd. 2019 8.64% Power Grid Corpn. Of India Ltd. 2019	0.48 0.47	9.39% Power Finance Corpn. Ltd. 2019	2.05	Equity	34.12
9.95% State Bank Of India 2026	0.40	8.97% LIC Housing Finance Ltd. 2019	1.75	HDFC Bank Ltd.	2.95
8.68% Aditya Birla Nuvo Ltd. 2020	0.40	8.49% NHPC Ltd. 2019 8.65% Steel Authority Of India Ltd. 2019	1.26 1.24		2.90
8.4% Power Grid Corpn. Of India Ltd. 2019	0.38	8.8% Larsen & Toubro Ltd. 2020	1.04	Infosys Ltd.	
9.18% Housing Development Finance Corpn. Ltd.		9.15% Larsen & Toubro Ltd. 2019	0.98	ITC Ltd.	2.35
9.25% Power Grid Corpn. Of India Ltd. 2019 8.6% Steel Authority Of India Ltd. 2019	0.29 0.28	9.95% State Bank Of India 2026	0.54	Housing Development Finance Corpn. Ltd.	2.19
9.25% Power Grid Corpn. Of India Ltd. 2018	0.19	9.2% Power Grid Corpn. Of India Ltd. 2020	0.51	ICICI Bank Ltd.	2.17
9.15% Larsen & Toubro Ltd. 2019	0.19	8.64% Indian Railway Finance Corpn. Ltd. 2021	0.47	Larsen & Toubro Ltd.	1.99
8.64% Power Grid Corpn. Of India Ltd. 2018	0.19	8.85% NHPC Ltd. 2019	0.35	Reliance Industries Ltd.	1.82
8.3% NABARD 2018	0.19 0.18	8.7% Power Finance Corpn. Ltd. 2020 8.96% Power Finance Corpn. Ltd. 2019	0.25 0.18	State Bank Of India	1.69
<ul><li>9.57% LIC Housing Finance Ltd. 2017</li><li>9.5% Housing Development Finance Corpn. Ltd.</li></ul>		8.34% LIC Housing Finance Ltd. 2018	0.10	Maruti Suzuki India Ltd.	1.48
9.7% LIC Housing Finance Ltd. 2017	0.18	8.6% Steel Authority Of India Ltd. 2019	0.05	Kotak Mahindra Bank Ltd.	1.41



Birla Sun Life
Insurance

Sun Pharmaceutical Inds. Ltd.					
our marriadoution made eta:	1.34	Tata Consultancy Services Ltd.	0.87	State Bank Of India	2.04
Tata Motors Ltd.	1.24	•		Maruti Suzuki India Ltd.	1.79
		Tech Mahindra Ltd.	0.84		1.70
Power Grid Corpn. Of India Ltd.	1.11	Axis Bank Ltd.	0.66	Kotak Mahindra Bank Ltd.	
Grasim Industries Ltd.	1.10	Cipla Ltd.	0.62	Sun Pharmaceutical Inds. Ltd.	1.67
GAIL (India) Ltd.	1.06	Divis Laboratories Ltd.	0.61	Tata Motors Ltd.	1.50
NTPC Ltd.	1.01	Hindustan Petroleum Corpn. Ltd.	0.58	Grasim Industries Ltd.	1.42
		Bharti Airtel Ltd.	0.53	Power Grid Corpn. Of India Ltd.	1.32
Mahindra And Mahindra Ltd.	0.96	Bajaj Auto Ltd.	0.22	GAIL (India) Ltd.	1.30
HCL Technologies Ltd.	0.84	* *		NTPC Ltd.	1.25
Tech Mahindra Ltd.	0.77	6% Zee Telefilms 2022	0.06	HCL Technologies Ltd.	1.22
Tata Consultancy Services Ltd.	0.75	MMI, Deposits, CBLO & Others	2.31	Mahindra And Mahindra Ltd.	1.18
Axis Bank Ltd.	0.57	Birla Sunlife Mutual Fund	0.27		
		DSP Blackrock Mutual Fund	0.25	Divis Laboratories Ltd.	0.96
Cipla Ltd.	0.54		0.23	Tata Consultancy Services Ltd.	0.93
Divis Laboratories Ltd.	0.54	Clearing Corporation of India Ltd. 2016		Axis Bank Ltd.	0.74
Hindustan Petroleum Corpn. Ltd.	0.52	SBI Mutual Fund	0.09	Cipla Ltd.	0.67
Bharti Airtel Ltd.	0.46	UTI Mutual Fund	0.05	Hindustan Petroleum Corpn. Ltd.	0.62
Bajaj Auto Ltd.	0.19	Cash & Cash Equivalent	1.43	Tech Mahindra Ltd.	0.58
		Birla Titanium 1 Fund		Bharti Airtel Ltd.	0.57
6% Zee Telefilms 2022	0.16			6% Zee Telefilms 2022	0.19
MMI, Deposits, CBLO & Others	6.56	Government Securities	5.30	MMI Danasita CDI O 9 Others	44.00
9% Corporation Bank 2020	2.64	7.8% Government Of India 2020	5.30	MMI, Deposits, CBLO & Others	14.98
Clearing Corporation of India Ltd. 2016	0.63			Clearing Corporation of India Ltd. 2016	13.76
DSP Blackrock Mutual Fund	0.17	Corporate Debt	44.94	Cash & Cash Equivalent	1.22
SBI Mutual Fund	0.17	8.7% Power Finance Corpn. Ltd. 2020	9.31		
UTI Mutual Fund Cash & Cash Equivalent	0.003 2.94	9.25% Power Grid Corpn. Of India Ltd. 2019	7.57	Birla Titanium 3 Fund	
·		9.4% Housing Development Finance Corpn. Ltd.	. 2019 7.42	Covernment Convities	14.12
Birla Platinum Advantage Fund		8.6% Steel Authority Of India Ltd. 2019	7.29	Government Securities	14.13
0	00.05	8.55% Tata Sons Ltd. 2020	4.02	8.27% Government Of India 2020	14.13
Government Securities	22.87	8.76% Power Finance Corpn. Ltd. 2019	3.73	Corporate Debt	24.95
8.12% Government Of India 2020	19.09	8.37% NABARD 2020	3.72	8.95% LIC Housing Finance Ltd. 2020	8.31
8.27% Government Of India 2020	2.62			8.75% Reliance Industries Ltd. 2020	5.61
8.43% State Government Of Kerala 2020	0.58	9.63% Rural Electrification Corpn. Ltd. 2019	1.87	8.37% NABARD 2020	5.56
8.42% State Government Of Andhra Pradesh 2020	0.58	Equity	38.72	8.55% Tata Sons Ltd. 2020	5.47
Corporate Debt	36.03	HDFC Bank Ltd.	3.31		
·		Infosys Ltd.	3.14	Equity	45.38
8.35% LIC Housing Finance Ltd. 2020	3.93	ITC Ltd.	2.71	HDFC Bank Ltd.	3.87
8.93% Power Grid Corpn. Of India Ltd. 2020	2.92			Infosys Ltd.	3.69
8.85% Power Grid Corpn. Of India Ltd. 2020	2.92	Housing Development Finance Corpn. Ltd.	2.52	ITC Ltd.	3.17
8.78% Power Finance Corpn. Ltd. 2020	2.90	ICICI Bank Ltd.	2.49	Housing Development Finance Corpn. Ltd.	2.97
8.4% Larsen & Toubro Ltd. 2020	2.86	Larsen & Toubro Ltd.	2.29	ICICI Bank Ltd.	2.92
8.67% LIC Housing Finance Ltd. 2020	2.83	Reliance Industries Ltd.	2.09	Larsen & Toubro Ltd.	2.68
Rural Electrification Corpn. Ltd. 2020	2.27	State Bank Of India	1.95		
8.18% NTPC Ltd. 2020	1.72	Maruti Suzuki India Ltd.	1.71	Reliance Industries Ltd.	2.44
8.88% LIC Housing Finance Ltd. 2020	1.71	Kotak Mahindra Bank Ltd.	1.62	State Bank Of India	2.27
8.5% Housing Development Finance Corpn. Ltd. 2	2020 1.69	Sun Pharmaceutical Inds. Ltd.	1.56	Maruti Suzuki India Ltd.	2.08
8.49% NHPC Ltd. 2020	1.50	Tata Motors Ltd.	1.43	Kotak Mahindra Bank Ltd.	1.89
9.81% Power Finance Corpn. Ltd. 2018	1.26	Grasim Industries Ltd.	1.28	Sun Pharmaceutical Inds. Ltd.	1.86
8.8% Rural Electrification Corpn. Ltd. 2020	1.16			Tata Motors Ltd.	1.67
8.6% India Infradebt Ltd 2021	1.12	GAIL (India) Ltd.	1.21	Grasim Industries Ltd.	1.50
		Power Grid Corpn. Of India Ltd.	1.19	Power Grid Corpn. Of India Ltd.	1.42
Housing Development Finance Corpn. Ltd. 2020	0.66	NTPC Ltd.	1.16		
					1 41
8.8% Rural Electrification Corpn. Ltd. 2020	0.58	Mahindra And Mahindra Ltd.	1.10	GAIL (India) Ltd.	1.41
8.95% LIC Housing Finance Ltd. 2020	0.58			NTPC Ltd.	1.36
8.95% LIC Housing Finance Ltd. 2020 8.5% NHPC Ltd. 2020	0.58 0.58	Mahindra And Mahindra Ltd.	1.10	NTPC Ltd. HCL Technologies Ltd.	1.36 1.28
8.95% LIC Housing Finance Ltd. 2020 8.5% NHPC Ltd. 2020 8.95% Housing Development Finance Corpn. Ltd.	0.58 0.58 2020 0.57	Mahindra And Mahindra Ltd. HCL Technologies Ltd.	1.10 1.10	NTPC Ltd. HCL Technologies Ltd. Mahindra And Mahindra Ltd.	1.36 1.28 1.26
8.95% LIC Housing Finance Ltd. 2020 8.5% NHPC Ltd. 2020 8.95% Housing Development Finance Corpn. Ltd. 9.1% Tata Sons Ltd. 2020	0.58 0.58 2020 0.57 0.57	Mahindra And Mahindra Ltd. HCL Technologies Ltd. Divis Laboratories Ltd.	1.10 1.10 0.91	NTPC Ltd. HCL Technologies Ltd. Mahindra And Mahindra Ltd. Divis Laboratories Ltd.	1.36 1.28 1.26 1.08
8.95% LIC Housing Finance Ltd. 2020 8.5% NHPC Ltd. 2020 8.95% Housing Development Finance Corpn. Ltd.	0.58 0.58 2020 0.57 0.57	Mahindra And Mahindra Ltd. HCL Technologies Ltd. Divis Laboratories Ltd. Tata Consultancy Services Ltd. Axis Bank Ltd.	1.10 1.10 0.91 0.87 0.66	NTPC Ltd. HCL Technologies Ltd. Mahindra And Mahindra Ltd.	1.36 1.28 1.26
<ul> <li>8.95% LIC Housing Finance Ltd. 2020</li> <li>8.5% NHPC Ltd. 2020</li> <li>8.95% Housing Development Finance Corpn. Ltd.</li> <li>9.1% Tata Sons Ltd. 2020</li> <li>8.9% Housing Development Finance Corpn. Ltd. 2</li> <li>9.25% Power Grid Corpn. Of India Ltd. 2020</li> </ul>	0.58 0.58 2020 0.57 0.57 0.20 0.57 0.36	Mahindra And Mahindra Ltd. HCL Technologies Ltd. Divis Laboratories Ltd. Tata Consultancy Services Ltd. Axis Bank Ltd. Cipla Ltd.	1.10 1.10 0.91 0.87 0.66 0.62	NTPC Ltd. HCL Technologies Ltd. Mahindra And Mahindra Ltd. Divis Laboratories Ltd.	1.36 1.28 1.26 1.08
<ul> <li>8.95% LIC Housing Finance Ltd. 2020</li> <li>8.5% NHPC Ltd. 2020</li> <li>8.95% Housing Development Finance Corpn. Ltd.</li> <li>9.1% Tata Sons Ltd. 2020</li> <li>8.9% Housing Development Finance Corpn. Ltd. 2</li> </ul>	0.58 0.58 2020 0.57 0.57 2020 0.57	Mahindra And Mahindra Ltd. HCL Technologies Ltd. Divis Laboratories Ltd. Tata Consultancy Services Ltd. Axis Bank Ltd. Cipla Ltd. Hindustan Petroleum Corpn. Ltd.	1.10 1.10 0.91 0.87 0.66 0.62 0.57	NTPC Ltd. HCL Technologies Ltd. Mahindra And Mahindra Ltd. Divis Laboratories Ltd. Tata Consultancy Services Ltd.	1.36 1.28 1.26 1.08 1.02
<ul> <li>8.95% LIC Housing Finance Ltd. 2020</li> <li>8.5% NHPC Ltd. 2020</li> <li>8.95% Housing Development Finance Corpn. Ltd.</li> <li>9.1% Tata Sons Ltd. 2020</li> <li>8.9% Housing Development Finance Corpn. Ltd. 2</li> <li>9.25% Power Grid Corpn. Of India Ltd. 2020</li> </ul>	0.58 0.58 2020 0.57 0.57 0.20 0.57 0.36	Mahindra And Mahindra Ltd. HCL Technologies Ltd. Divis Laboratories Ltd. Tata Consultancy Services Ltd. Axis Bank Ltd. Cipla Ltd. Hindustan Petroleum Corpn. Ltd. Bharti Airtel Ltd.	1.10 1.10 0.91 0.87 0.66 0.62 0.57	NTPC Ltd. HCL Technologies Ltd. Mahindra And Mahindra Ltd. Divis Laboratories Ltd. Tata Consultancy Services Ltd. Axis Bank Ltd.	1.36 1.28 1.26 1.08 1.02 0.79
8.95% LIC Housing Finance Ltd. 2020 8.5% NHPC Ltd. 2020 8.95% Housing Development Finance Corpn. Ltd. 9.1% Tata Sons Ltd. 2020 8.9% Housing Development Finance Corpn. Ltd. 2 9.25% Power Grid Corpn. Of India Ltd. 2020 9.15% Larsen & Toubro Ltd. 2019	0.58 0.58 2020 0.57 0.57 0.20 0.57 0.36 0.35	Mahindra And Mahindra Ltd. HCL Technologies Ltd. Divis Laboratories Ltd. Tata Consultancy Services Ltd. Axis Bank Ltd. Cipla Ltd. Hindustan Petroleum Corpn. Ltd. Bharti Airtel Ltd. Tech Mahindra Ltd.	1.10 1.10 0.91 0.87 0.66 0.62 0.57 0.53	NTPC Ltd. HCL Technologies Ltd. Mahindra And Mahindra Ltd. Divis Laboratories Ltd. Tata Consultancy Services Ltd. Axis Bank Ltd. Cipla Ltd.	1.36 1.28 1.26 1.08 1.02 0.79
8.95% LIC Housing Finance Ltd. 2020 8.5% NHPC Ltd. 2020 8.95% Housing Development Finance Corpn. Ltd. 9.1% Tata Sons Ltd. 2020 8.9% Housing Development Finance Corpn. Ltd. 2 9.25% Power Grid Corpn. Of India Ltd. 2020 9.15% Larsen & Toubro Ltd. 2019 8.8% Larsen & Toubro Ltd. 2020	0.58 0.58 2020 0.57 0.57 0.20 0.57 0.36 0.35 0.12	Mahindra And Mahindra Ltd. HCL Technologies Ltd. Divis Laboratories Ltd. Tata Consultancy Services Ltd. Axis Bank Ltd. Cipla Ltd. Hindustan Petroleum Corpn. Ltd. Bharti Airtel Ltd. Tech Mahindra Ltd. 6% Zee Telefilms 2022	1.10 1.10 0.91 0.87 0.66 0.62 0.57 0.53 0.52	NTPC Ltd. HCL Technologies Ltd. Mahindra And Mahindra Ltd. Divis Laboratories Ltd. Tata Consultancy Services Ltd. Axis Bank Ltd. Cipla Ltd. Hindustan Petroleum Corpn. Ltd.	1.36 1.28 1.26 1.08 1.02 0.79 0.74 0.66
8.95% LIC Housing Finance Ltd. 2020 8.5% NHPC Ltd. 2020 8.95% Housing Development Finance Corpn. Ltd. 9.1% Tata Sons Ltd. 2020 8.9% Housing Development Finance Corpn. Ltd. 2 9.25% Power Grid Corpn. Of India Ltd. 2020 9.15% Larsen & Toubro Ltd. 2019 8.8% Larsen & Toubro Ltd. 2020 8.36% Power Finance Corpn. Ltd. 2020	0.58 0.58 2020 0.57 0.57 0.20 0.57 0.36 0.35 0.12 0.11	Mahindra And Mahindra Ltd. HCL Technologies Ltd. Divis Laboratories Ltd. Tata Consultancy Services Ltd. Axis Bank Ltd. Cipla Ltd. Hindustan Petroleum Corpn. Ltd. Bharti Airtel Ltd. Tech Mahindra Ltd.	1.10 1.10 0.91 0.87 0.66 0.62 0.57 0.53	NTPC Ltd. HCL Technologies Ltd. Mahindra And Mahindra Ltd. Divis Laboratories Ltd. Tata Consultancy Services Ltd. Axis Bank Ltd. Cipla Ltd. Hindustan Petroleum Corpn. Ltd. Tech Mahindra Ltd. Bharti Airtel Ltd.	1.36 1.28 1.26 1.08 1.02 0.79 0.74 0.66 0.61
8.95% LIC Housing Finance Ltd. 2020 8.5% NHPC Ltd. 2020 8.95% Housing Development Finance Corpn. Ltd. 9.1% Tata Sons Ltd. 2020 8.9% Housing Development Finance Corpn. Ltd. 2 9.25% Power Grid Corpn. Of India Ltd. 2020 9.15% Larsen & Toubro Ltd. 2019 8.8% Larsen & Toubro Ltd. 2020 8.36% Power Finance Corpn. Ltd. 2020 8.49% NTPC Ltd. 2025	0.58 0.58 2020 0.57 0.57 0.20 0.57 0.36 0.35 0.12 0.11	Mahindra And Mahindra Ltd. HCL Technologies Ltd. Divis Laboratories Ltd. Tata Consultancy Services Ltd. Axis Bank Ltd. Cipla Ltd. Hindustan Petroleum Corpn. Ltd. Bharti Airtel Ltd. Tech Mahindra Ltd. 6% Zee Telefilms 2022	1.10 1.10 0.91 0.87 0.66 0.62 0.57 0.53 0.52	NTPC Ltd. HCL Technologies Ltd. Mahindra And Mahindra Ltd. Divis Laboratories Ltd. Tata Consultancy Services Ltd. Axis Bank Ltd. Cipla Ltd. Hindustan Petroleum Corpn. Ltd. Tech Mahindra Ltd. Bharti Airtel Ltd. 6% Zee Telefilms 2022	1.36 1.28 1.26 1.08 1.02 0.79 0.74 0.66 0.61 0.61
8.95% LIC Housing Finance Ltd. 2020 8.5% NHPC Ltd. 2020 8.95% Housing Development Finance Corpn. Ltd. 9.1% Tata Sons Ltd. 2020 8.9% Housing Development Finance Corpn. Ltd. 2020 9.25% Power Grid Corpn. Of India Ltd. 2020 9.15% Larsen & Toubro Ltd. 2019 8.8% Larsen & Toubro Ltd. 2020 8.36% Power Finance Corpn. Ltd. 2020 8.49% NTPC Ltd. 2025 9% Export Import Bank Of India 2019	0.58 0.58 2020 0.57 0.57 0.20 0.57 0.36 0.35 0.12 0.11 0.10 0.05	Mahindra And Mahindra Ltd. HCL Technologies Ltd. Divis Laboratories Ltd. Tata Consultancy Services Ltd. Axis Bank Ltd. Cipla Ltd. Hindustan Petroleum Corpn. Ltd. Bharti Airtel Ltd. Tech Mahindra Ltd. 6% Zee Telefilms 2022 MMI, Deposits, CBLO & Others	1.10 1.10 0.91 0.87 0.66 0.62 0.57 0.53 0.52 0.18	NTPC Ltd. HCL Technologies Ltd. Mahindra And Mahindra Ltd. Divis Laboratories Ltd. Tata Consultancy Services Ltd. Axis Bank Ltd. Cipla Ltd. Hindustan Petroleum Corpn. Ltd. Tech Mahindra Ltd. Bharti Airtel Ltd.	1.36 1.28 1.26 1.08 1.02 0.79 0.74 0.66 0.61
8.95% LIC Housing Finance Ltd. 2020 8.5% NHPC Ltd. 2020 8.95% Housing Development Finance Corpn. Ltd. 9.1% Tata Sons Ltd. 2020 8.9% Housing Development Finance Corpn. Ltd. 2020 9.25% Power Grid Corpn. Of India Ltd. 2020 9.15% Larsen & Toubro Ltd. 2019 8.8% Larsen & Toubro Ltd. 2020 8.36% Power Finance Corpn. Ltd. 2020 8.49% NTPC Ltd. 2025 9% Export Import Bank Of India 2019 9.32% Power Finance Corpn. Ltd. 2019 Equity	0.58 0.58 2020 0.57 0.57 0.20 0.57 0.36 0.35 0.12 0.11 0.10 0.05 0.01	Mahindra And Mahindra Ltd. HCL Technologies Ltd. Divis Laboratories Ltd. Tata Consultancy Services Ltd. Axis Bank Ltd. Cipla Ltd. Hindustan Petroleum Corpn. Ltd. Bharti Airtel Ltd. Tech Mahindra Ltd. 6% Zee Telefilms 2022  MMI, Deposits, CBLO & Others Clearing Corporation of India Ltd. 2016	1.10 1.10 0.91 0.87 0.66 0.62 0.57 0.53 0.52 0.18	NTPC Ltd. HCL Technologies Ltd. Mahindra And Mahindra Ltd. Divis Laboratories Ltd. Tata Consultancy Services Ltd. Axis Bank Ltd. Cipla Ltd. Hindustan Petroleum Corpn. Ltd. Tech Mahindra Ltd. Bharti Airtel Ltd. 6% Zee Telefilms 2022  MMI, Deposits, CBLO & Others	1.36 1.28 1.26 1.08 1.02 0.79 0.74 0.66 0.61 0.61 0.16
8.95% LIC Housing Finance Ltd. 2020 8.5% NHPC Ltd. 2020 8.95% Housing Development Finance Corpn. Ltd. 9.1% Tata Sons Ltd. 2020 8.9% Housing Development Finance Corpn. Ltd. 2020 9.95% Power Grid Corpn. Of India Ltd. 2020 9.15% Larsen & Toubro Ltd. 2019 8.8% Larsen & Toubro Ltd. 2020 8.36% Power Finance Corpn. Ltd. 2020 8.49% NTPC Ltd. 2025 9% Export Import Bank Of India 2019 9.32% Power Finance Corpn. Ltd. 2019 Equity HDFC Bank Ltd.	0.58 0.58 2020 0.57 0.57 0.20 0.57 0.36 0.35 0.12 0.11 0.10 0.05 0.01 38.79 3.29	Mahindra And Mahindra Ltd. HCL Technologies Ltd. Divis Laboratories Ltd. Tata Consultancy Services Ltd. Axis Bank Ltd. Cipla Ltd. Hindustan Petroleum Corpn. Ltd. Bharti Airtel Ltd. Tech Mahindra Ltd. 6% Zee Telefilms 2022  MMI, Deposits, CBLO & Others Clearing Corporation of India Ltd. 2016	1.10 1.10 0.91 0.87 0.66 0.62 0.57 0.53 0.52 0.18	NTPC Ltd. HCL Technologies Ltd. Mahindra And Mahindra Ltd. Divis Laboratories Ltd. Tata Consultancy Services Ltd. Axis Bank Ltd. Cipla Ltd. Hindustan Petroleum Corpn. Ltd. Tech Mahindra Ltd. Bharti Airtel Ltd. 6% Zee Telefilms 2022  MMI, Deposits, CBLO & Others  Clearing Corporation of India Ltd. 2016	1.36 1.28 1.26 1.08 1.02 0.79 0.74 0.66 0.61 0.61 0.16
8.95% LIC Housing Finance Ltd. 2020 8.5% NHPC Ltd. 2020 8.95% Housing Development Finance Corpn. Ltd. 9.1% Tata Sons Ltd. 2020 8.9% Housing Development Finance Corpn. Ltd. 29.25% Power Grid Corpn. Of India Ltd. 2020 9.15% Larsen & Toubro Ltd. 2019 8.8% Larsen & Toubro Ltd. 2020 8.36% Power Finance Corpn. Ltd. 2020 8.49% NTPC Ltd. 2025 9% Export Import Bank Of India 2019 9.32% Power Finance Corpn. Ltd. 2019 Equity HDFC Bank Ltd. Infosys Ltd.	0.58 0.58 2020 0.57 0.57 0.20 0.57 0.36 0.35 0.12 0.11 0.10 0.05 0.01 38.79 3.29 3.26	Mahindra And Mahindra Ltd. HCL Technologies Ltd. Divis Laboratories Ltd. Tata Consultancy Services Ltd. Axis Bank Ltd. Cipla Ltd. Hindustan Petroleum Corpn. Ltd. Bharti Airtel Ltd. Tech Mahindra Ltd. 6% Zee Telefilms 2022  MMI, Deposits, CBLO & Others Clearing Corporation of India Ltd. 2016 Cash & Cash Equivalent  Birla Titanium 2 Fund	1.10 1.10 0.91 0.87 0.66 0.62 0.57 0.53 0.52 0.18 11.05 9.00 2.05	NTPC Ltd. HCL Technologies Ltd. Mahindra And Mahindra Ltd. Divis Laboratories Ltd. Tata Consultancy Services Ltd. Axis Bank Ltd. Cipla Ltd. Hindustan Petroleum Corpn. Ltd. Tech Mahindra Ltd. Bharti Airtel Ltd. 6% Zee Telefilms 2022  MMI, Deposits, CBLO & Others	1.36 1.28 1.26 1.08 1.02 0.79 0.74 0.66 0.61 0.61 0.16
8.95% LIC Housing Finance Ltd. 2020 8.5% NHPC Ltd. 2020 8.95% Housing Development Finance Corpn. Ltd. 9.1% Tata Sons Ltd. 2020 8.9% Housing Development Finance Corpn. Ltd. 29.25% Power Grid Corpn. Of India Ltd. 2020 9.15% Larsen & Toubro Ltd. 2019 8.8% Larsen & Toubro Ltd. 2020 8.36% Power Finance Corpn. Ltd. 2020 8.49% NTPC Ltd. 2025 9% Export Import Bank Of India 2019 9.32% Power Finance Corpn. Ltd. 2019 Equity  HDFC Bank Ltd. Infosys Ltd. ITC Ltd.	0.58 0.58 2020 0.57 0.57 0.36 0.35 0.12 0.11 0.10 0.05 0.01 38.79 3.29 3.26 2.72	Mahindra And Mahindra Ltd. HCL Technologies Ltd. Divis Laboratories Ltd. Tata Consultancy Services Ltd. Axis Bank Ltd. Cipla Ltd. Hindustan Petroleum Corpn. Ltd. Bharti Airtel Ltd. Tech Mahindra Ltd. 6% Zee Telefilms 2022  MMI, Deposits, CBLO & Others Clearing Corporation of India Ltd. 2016 Cash & Cash Equivalent	1.10 1.10 0.91 0.87 0.66 0.62 0.57 0.53 0.52 0.18	NTPC Ltd. HCL Technologies Ltd. Mahindra And Mahindra Ltd. Divis Laboratories Ltd. Tata Consultancy Services Ltd. Axis Bank Ltd. Cipla Ltd. Hindustan Petroleum Corpn. Ltd. Tech Mahindra Ltd. Bharti Airtel Ltd. 6% Zee Telefilms 2022  MMI, Deposits, CBLO & Others  Clearing Corporation of India Ltd. 2016	1.36 1.28 1.26 1.08 1.02 0.79 0.74 0.66 0.61 0.61 0.16
8.95% LIC Housing Finance Ltd. 2020 8.5% NHPC Ltd. 2020 8.95% Housing Development Finance Corpn. Ltd. 9.1% Tata Sons Ltd. 2020 8.9% Housing Development Finance Corpn. Ltd. 29.25% Power Grid Corpn. Of India Ltd. 2020 9.15% Larsen & Toubro Ltd. 2019 8.8% Larsen & Toubro Ltd. 2020 8.36% Power Finance Corpn. Ltd. 2020 8.49% NTPC Ltd. 2025 9% Export Import Bank Of India 2019 9.32% Power Finance Corpn. Ltd. 2019 Equity HDFC Bank Ltd. Infosys Ltd. ITC Ltd. Housing Development Finance Corpn. Ltd.	0.58 0.58 2020 0.57 0.57 0.36 0.35 0.12 0.11 0.10 0.05 0.01 38.79 3.29 3.26 2.72 2.51	Mahindra And Mahindra Ltd. HCL Technologies Ltd. Divis Laboratories Ltd. Tata Consultancy Services Ltd. Axis Bank Ltd. Cipla Ltd. Hindustan Petroleum Corpn. Ltd. Bharti Airtel Ltd. Tech Mahindra Ltd. 6% Zee Telefilms 2022  MMI, Deposits, CBLO & Others Clearing Corporation of India Ltd. 2016 Cash & Cash Equivalent  Birla Titanium 2 Fund	1.10 1.10 0.91 0.87 0.66 0.62 0.57 0.53 0.52 0.18 11.05 9.00 2.05	NTPC Ltd. HCL Technologies Ltd. Mahindra And Mahindra Ltd. Divis Laboratories Ltd. Tata Consultancy Services Ltd. Axis Bank Ltd. Cipla Ltd. Hindustan Petroleum Corpn. Ltd. Tech Mahindra Ltd. Bharti Airtel Ltd. 6% Zee Telefilms 2022  MMI, Deposits, CBLO & Others  Clearing Corporation of India Ltd. 2016 Cash & Cash Equivalent	1.36 1.28 1.26 1.08 1.02 0.79 0.74 0.66 0.61 0.61 0.16
8.95% LIC Housing Finance Ltd. 2020 8.5% NHPC Ltd. 2020 8.95% Housing Development Finance Corpn. Ltd. 9.1% Tata Sons Ltd. 2020 8.9% Housing Development Finance Corpn. Ltd. 2 9.25% Power Grid Corpn. Of India Ltd. 2020 9.15% Larsen & Toubro Ltd. 2019 8.8% Larsen & Toubro Ltd. 2020 8.36% Power Finance Corpn. Ltd. 2020 8.36% Power Finance Corpn. Ltd. 2020 8.49% NTPC Ltd. 2025 9% Export Import Bank Of India 2019 9.32% Power Finance Corpn. Ltd. 2019 Equity  HDFC Bank Ltd. Infosys Ltd. ITC Ltd. Housing Development Finance Corpn. Ltd. ICICI Bank Ltd.	0.58 0.58 0.58 2020 0.57 0.57 0.36 0.35 0.12 0.11 0.10 0.05 0.01 38.79 3.29 3.26 2.72 2.51 2.50	Mahindra And Mahindra Ltd. HCL Technologies Ltd. Divis Laboratories Ltd. Tata Consultancy Services Ltd. Axis Bank Ltd. Cipla Ltd. Hindustan Petroleum Corpn. Ltd. Bharti Airtel Ltd. Tech Mahindra Ltd. 6% Zee Telefilms 2022  MMI, Deposits, CBLO & Others Clearing Corporation of India Ltd. 2016 Cash & Cash Equivalent  Birla Titanium 2 Fund  Government Securities	1.10 1.10 0.91 0.87 0.66 0.62 0.57 0.53 0.52 0.18 11.05 9.00 2.05	NTPC Ltd. HCL Technologies Ltd. Mahindra And Mahindra Ltd. Divis Laboratories Ltd. Tata Consultancy Services Ltd. Axis Bank Ltd. Cipla Ltd. Hindustan Petroleum Corpn. Ltd. Tech Mahindra Ltd. Bharti Airtel Ltd. 6% Zee Telefilms 2022  MMI, Deposits, CBLO & Others  Clearing Corporation of India Ltd. 2016 Cash & Cash Equivalent	1.36 1.28 1.26 1.08 1.02 0.79 0.74 0.66 0.61 0.61 0.16
8.95% LIC Housing Finance Ltd. 2020 8.5% NHPC Ltd. 2020 8.95% Housing Development Finance Corpn. Ltd. 9.1% Tata Sons Ltd. 2020 8.99% Housing Development Finance Corpn. Ltd. 2.20 8.99% Housing Development Finance Corpn. Ltd. 2020 8.9% Housing Development Finance Corpn. Ltd. 2020 9.15% Larsen & Toubro Ltd. 2019 8.8% Larsen & Toubro Ltd. 2020 8.36% Power Finance Corpn. Ltd. 2020 8.49% NTPC Ltd. 2025 9% Export Import Bank Of India 2019 9.32% Power Finance Corpn. Ltd. 2019 Equity  HDFC Bank Ltd. Infosys Ltd. ITC Ltd. Housing Development Finance Corpn. Ltd. ICICI Bank Ltd. Larsen & Toubro Ltd.	0.58 0.58 0.58 2020 0.57 0.57 0.36 0.35 0.12 0.11 0.10 0.05 0.01 38.79 3.29 3.26 2.72 2.51 2.50 2.29	Mahindra And Mahindra Ltd. HCL Technologies Ltd. Divis Laboratories Ltd. Tata Consultancy Services Ltd. Axis Bank Ltd. Cipla Ltd. Hindustan Petroleum Corpn. Ltd. Bharti Airtel Ltd. Tech Mahindra Ltd. 6% Zee Telefilms 2022  MMI, Deposits, CBLO & Others Clearing Corporation of India Ltd. 2016 Cash & Cash Equivalent  Birla Titanium 2 Fund  Government Securities 8.27% Government Of India 2020 7.8% Government Of India 2020	1.10 1.10 0.91 0.87 0.66 0.62 0.57 0.53 0.52 0.18 11.05 9.00 2.05	NTPC Ltd. HCL Technologies Ltd. Mahindra And Mahindra Ltd. Divis Laboratories Ltd. Tata Consultancy Services Ltd. Axis Bank Ltd. Cipla Ltd. Hindustan Petroleum Corpn. Ltd. Tech Mahindra Ltd. Bharti Airtel Ltd. 6% Zee Telefilms 2022  MMI, Deposits, CBLO & Others  Clearing Corporation of India Ltd. 2016 Cash & Cash Equivalent  Birla Foresight Fund - SP	1.36 1.28 1.26 1.08 1.02 0.79 0.74 0.66 0.61 0.61 0.16 <b>15.55</b> 14.03 1.52
8.95% LIC Housing Finance Ltd. 2020 8.5% NHPC Ltd. 2020 8.95% Housing Development Finance Corpn. Ltd. 9.1% Tata Sons Ltd. 2020 8.99% Housing Development Finance Corpn. Ltd. 20.20 8.99% Housing Development Finance Corpn. Ltd. 20.25% Power Grid Corpn. Of India Ltd. 2020 9.15% Larsen & Toubro Ltd. 2019 8.8% Larsen & Toubro Ltd. 2020 8.36% Power Finance Corpn. Ltd. 2020 8.49% NTPC Ltd. 2025 9% Export Import Bank Of India 2019 9.32% Power Finance Corpn. Ltd. 2019 Equity  HDFC Bank Ltd. Infosys Ltd. ITC Ltd. Housing Development Finance Corpn. Ltd. ICICI Bank Ltd. Larsen & Toubro Ltd. Reliance Industries Ltd.	0.58 0.58 0.58 2020 0.57 0.57 0.36 0.35 0.12 0.11 0.10 0.05 0.01 38.79 3.29 3.26 2.72 2.51 2.50 2.29 2.07	Mahindra And Mahindra Ltd. HCL Technologies Ltd. Divis Laboratories Ltd. Tata Consultancy Services Ltd. Axis Bank Ltd. Cipla Ltd. Hindustan Petroleum Corpn. Ltd. Bharti Airtel Ltd. Tech Mahindra Ltd. 6% Zee Telefilms 2022  MMI, Deposits, CBLO & Others Clearing Corporation of India Ltd. 2016 Cash & Cash Equivalent  Birla Titanium 2 Fund  Government Securities 8.27% Government Of India 2020 7.8% Government Of India 2020 Corporate Debt	1.10 1.10 0.91 0.87 0.66 0.62 0.57 0.53 0.52 0.18 11.05 9.00 2.05  21.55 13.98 7.56	NTPC Ltd. HCL Technologies Ltd. Mahindra And Mahindra Ltd. Divis Laboratories Ltd. Tata Consultancy Services Ltd. Axis Bank Ltd. Cipla Ltd. Hindustan Petroleum Corpn. Ltd. Tech Mahindra Ltd. Bharti Airtel Ltd. 6% Zee Telefilms 2022  MMI, Deposits, CBLO & Others  Clearing Corporation of India Ltd. 2016 Cash & Cash Equivalent  Birla Foresight Fund - SP  Government Securities	1.36 1.28 1.26 1.08 1.02 0.79 0.74 0.66 0.61 0.61 0.16 15.55 14.03 1.52
8.95% LIC Housing Finance Ltd. 2020 8.5% NHPC Ltd. 2020 8.95% Housing Development Finance Corpn. Ltd. 9.1% Tata Sons Ltd. 2020 8.9% Housing Development Finance Corpn. Ltd. 29.25% Power Grid Corpn. Of India Ltd. 2020 9.15% Larsen & Toubro Ltd. 2019 8.8% Larsen & Toubro Ltd. 2020 8.36% Power Finance Corpn. Ltd. 2020 8.49% NTPC Ltd. 2025 9% Export Import Bank Of India 2019 9.32% Power Finance Corpn. Ltd. 2019 Equity  HDFC Bank Ltd. Infosys Ltd. ITC Ltd. Housing Development Finance Corpn. Ltd. ICICI Bank Ltd. Larsen & Toubro Ltd. Reliance Industries Ltd. State Bank Of India	0.58 0.58 0.58 2020 0.57 0.57 0.36 0.35 0.12 0.11 0.10 0.05 0.01 38.79 3.29 3.26 2.72 2.51 2.50 2.29 2.07 1.94	Mahindra And Mahindra Ltd. HCL Technologies Ltd. Divis Laboratories Ltd. Tata Consultancy Services Ltd. Axis Bank Ltd. Cipla Ltd. Hindustan Petroleum Corpn. Ltd. Bharti Airtel Ltd. Tech Mahindra Ltd. 6% Zee Telefilms 2022  MMI, Deposits, CBLO & Others Clearing Corporation of India Ltd. 2016 Cash & Cash Equivalent  Birla Titanium 2 Fund  Government Securities 8.27% Government Of India 2020 7.8% Government Of India 2020 Corporate Debt 8.37% NABARD 2020	1.10 1.10 0.91 0.87 0.66 0.62 0.57 0.53 0.52 0.18 11.05 9.00 2.05  21.55 13.98 7.56 22.14 9.64	NTPC Ltd. HCL Technologies Ltd. Mahindra And Mahindra Ltd. Divis Laboratories Ltd. Tata Consultancy Services Ltd. Axis Bank Ltd. Cipla Ltd. Hindustan Petroleum Corpn. Ltd. Tech Mahindra Ltd. Bharti Airtel Ltd. 6% Zee Telefilms 2022  MMI, Deposits, CBLO & Others  Clearing Corporation of India Ltd. 2016 Cash & Cash Equivalent  Birla Foresight Fund - SP  Government Securities 7.8% Government Of India 2021	1.36 1.28 1.26 1.08 1.02 0.79 0.74 0.66 0.61 0.16 <b>15.55</b> 14.03 1.52
8.95% LIC Housing Finance Ltd. 2020 8.5% NHPC Ltd. 2020 8.95% Housing Development Finance Corpn. Ltd. 9.1% Tata Sons Ltd. 2020 8.9% Housing Development Finance Corpn. Ltd. 29.25% Power Grid Corpn. Of India Ltd. 2020 9.15% Larsen & Toubro Ltd. 2019 8.8% Larsen & Toubro Ltd. 2020 8.36% Power Finance Corpn. Ltd. 2020 8.49% NTPC Ltd. 2025 9% Export Import Bank Of India 2019 9.32% Power Finance Corpn. Ltd. 2019 Equity  HDFC Bank Ltd. Infosys Ltd. ITC Ltd. Housing Development Finance Corpn. Ltd. ICICI Bank Ltd. Larsen & Toubro Ltd. Reliance Industries Ltd. State Bank Of India Maruti Suzuki India Ltd.	0.58 0.58 0.58 2020 0.57 0.57 0.36 0.35 0.12 0.11 0.10 0.05 0.01  38.79 3.29 3.26 2.72 2.51 2.50 2.29 2.07 1.94 1.66	Mahindra And Mahindra Ltd. HCL Technologies Ltd. Divis Laboratories Ltd. Tata Consultancy Services Ltd. Axis Bank Ltd. Cipla Ltd. Hindustan Petroleum Corpn. Ltd. Bharti Airtel Ltd. Tech Mahindra Ltd. 6% Zee Telefilms 2022  MMI, Deposits, CBLO & Others Clearing Corporation of India Ltd. 2016 Cash & Cash Equivalent  Birla Titanium 2 Fund  Government Securities 8.27% Government Of India 2020 7.8% Government Of India 2020 Corporate Debt 8.37% NABARD 2020 8.49% NHPC Ltd. 2020	1.10 1.10 0.91 0.87 0.66 0.62 0.57 0.53 0.52 0.18 11.05 9.00 2.05  21.55 13.98 7.56 22.14 9.64 6.95	NTPC Ltd. HCL Technologies Ltd. Mahindra And Mahindra Ltd. Divis Laboratories Ltd. Tata Consultancy Services Ltd. Axis Bank Ltd. Cipla Ltd. Hindustan Petroleum Corpn. Ltd. Tech Mahindra Ltd. Bharti Airtel Ltd. 6% Zee Telefilms 2022  MMI, Deposits, CBLO & Others  Clearing Corporation of India Ltd. 2016 Cash & Cash Equivalent  Birla Foresight Fund - SP  Government Securities 7.8% Government Of India 2021 8.79% Government Of India 2021	1.36 1.28 1.26 1.08 1.02 0.79 0.74 0.66 0.61 0.16 <b>15.55</b> 14.03 1.52
8.95% LIC Housing Finance Ltd. 2020 8.5% NHPC Ltd. 2020 8.95% Housing Development Finance Corpn. Ltd. 9.1% Tata Sons Ltd. 2020 8.9% Housing Development Finance Corpn. Ltd. 29.25% Power Grid Corpn. Of India Ltd. 2020 9.15% Larsen & Toubro Ltd. 2019 8.8% Larsen & Toubro Ltd. 2020 8.36% Power Finance Corpn. Ltd. 2020 8.49% NTPC Ltd. 2025 9% Export Import Bank Of India 2019 9.32% Power Finance Corpn. Ltd. 2019 Equity  HDFC Bank Ltd. Infosys Ltd. ITC Ltd. Housing Development Finance Corpn. Ltd. ICICI Bank Ltd. Larsen & Toubro Ltd. Reliance Industries Ltd. State Bank Of India	0.58 0.58 0.58 2020 0.57 0.57 0.36 0.35 0.12 0.11 0.10 0.05 0.01 38.79 3.29 3.26 2.72 2.51 2.50 2.29 2.07 1.94	Mahindra And Mahindra Ltd. HCL Technologies Ltd. Divis Laboratories Ltd. Tata Consultancy Services Ltd. Axis Bank Ltd. Cipla Ltd. Hindustan Petroleum Corpn. Ltd. Bharti Airtel Ltd. Tech Mahindra Ltd. 6% Zee Telefilms 2022 MMI, Deposits, CBLO & Others Clearing Corporation of India Ltd. 2016 Cash & Cash Equivalent Birla Titanium 2 Fund Government Securities 8.27% Government Of India 2020 7.8% Government Of India 2020 Corporate Debt 8.37% NABARD 2020 8.49% NHPC Ltd. 2020 8.75% Reliance Industries Ltd. 2020	1.10 1.10 0.91 0.87 0.66 0.62 0.57 0.53 0.52 0.18 11.05 9.00 2.05  21.55 13.98 7.56  22.14 9.64 6.95 5.55	NTPC Ltd. HCL Technologies Ltd. Mahindra And Mahindra Ltd. Divis Laboratories Ltd. Tata Consultancy Services Ltd. Axis Bank Ltd. Cipla Ltd. Hindustan Petroleum Corpn. Ltd. Tech Mahindra Ltd. Bharti Airtel Ltd. 6% Zee Telefilms 2022  MMI, Deposits, CBLO & Others  Clearing Corporation of India Ltd. 2016 Cash & Cash Equivalent  Birla Foresight Fund - SP  Government Securities 7.8% Government Of India 2021 8.79% Government Of India 2021 8.66% State Government Of Andhra Pradesh 202 Corporate Debt	1.36 1.28 1.26 1.08 1.02 0.79 0.74 0.66 0.61 0.16 15.55 14.03 1.52  14.26 10.07 2.92 11 1.27 39.04
8.95% LIC Housing Finance Ltd. 2020 8.5% NHPC Ltd. 2020 8.95% Housing Development Finance Corpn. Ltd. 9.1% Tata Sons Ltd. 2020 8.9% Housing Development Finance Corpn. Ltd. 29.25% Power Grid Corpn. Of India Ltd. 2020 9.15% Larsen & Toubro Ltd. 2019 8.8% Larsen & Toubro Ltd. 2020 8.36% Power Finance Corpn. Ltd. 2020 8.49% NTPC Ltd. 2025 9% Export Import Bank Of India 2019 9.32% Power Finance Corpn. Ltd. 2019 Equity  HDFC Bank Ltd. Infosys Ltd. ITC Ltd. Housing Development Finance Corpn. Ltd. ICICI Bank Ltd. Larsen & Toubro Ltd. Reliance Industries Ltd. State Bank Of India Maruti Suzuki India Ltd.	0.58 0.58 0.58 2020 0.57 0.57 0.36 0.35 0.12 0.11 0.10 0.05 0.01  38.79 3.29 3.26 2.72 2.51 2.50 2.29 2.07 1.94 1.66	Mahindra And Mahindra Ltd. HCL Technologies Ltd. Divis Laboratories Ltd. Tata Consultancy Services Ltd. Axis Bank Ltd. Cipla Ltd. Hindustan Petroleum Corpn. Ltd. Bharti Airtel Ltd. Tech Mahindra Ltd. 6% Zee Telefilms 2022 MMI, Deposits, CBLO & Others Clearing Corporation of India Ltd. 2016 Cash & Cash Equivalent Birla Titanium 2 Fund Government Securities 8.27% Government Of India 2020 7.8% Government Of India 2020 7.8% Government Of India 2020 Corporate Debt 8.37% NABARD 2020 8.49% NHPC Ltd. 2020 8.75% Reliance Industries Ltd. 2020 Equity	1.10 1.10 1.10 0.91 0.87 0.66 0.62 0.57 0.53 0.52 0.18 11.05 9.00 2.05  21.55 13.98 7.56 22.14 9.64 6.95 5.55 41.32	NTPC Ltd. HCL Technologies Ltd. Mahindra And Mahindra Ltd. Divis Laboratories Ltd. Tata Consultancy Services Ltd. Axis Bank Ltd. Cipla Ltd. Hindustan Petroleum Corpn. Ltd. Tech Mahindra Ltd. Bharti Airtel Ltd. 6% Zee Telefilms 2022  MMI, Deposits, CBLO & Others  Clearing Corporation of India Ltd. 2016 Cash & Cash Equivalent  Birla Foresight Fund - SP  Government Securities 7.8% Government Of India 2021 8.79% Government Of India 2021 8.66% State Government Of Andhra Pradesh 202 Corporate Debt 9.36% Power Finance Corpn. Ltd. 2021	1.36 1.28 1.26 1.08 1.02 0.79 0.74 0.66 0.61 0.16 15.55 14.03 1.52  14.26 10.07 2.92 11 1.27 39.04 6.44
8.95% LIC Housing Finance Ltd. 2020 8.5% NHPC Ltd. 2020 8.95% Housing Development Finance Corpn. Ltd. 9.1% Tata Sons Ltd. 2020 8.9% Housing Development Finance Corpn. Ltd. 29.25% Power Grid Corpn. Of India Ltd. 2020 9.15% Larsen & Toubro Ltd. 2019 8.8% Larsen & Toubro Ltd. 2020 8.36% Power Finance Corpn. Ltd. 2020 8.36% Power Finance Corpn. Ltd. 2020 8.49% NTPC Ltd. 2025 9% Export Import Bank Of India 2019 9.32% Power Finance Corpn. Ltd. 2019 Equity HDFC Bank Ltd. Infosys Ltd. ITC Ltd. Housing Development Finance Corpn. Ltd. ICICI Bank Ltd. Larsen & Toubro Ltd. Reliance Industries Ltd. State Bank Of India Maruti Suzuki India Ltd. Kotak Mahindra Bank Ltd.	0.58 0.58 0.58 2020 0.57 0.57 0.36 0.35 0.12 0.11 0.10 0.05 0.01  38.79 3.29 3.26 2.72 2.51 2.50 2.29 2.07 1.94 1.66 1.62	Mahindra And Mahindra Ltd. HCL Technologies Ltd. Divis Laboratories Ltd. Tata Consultancy Services Ltd. Axis Bank Ltd. Cipla Ltd. Hindustan Petroleum Corpn. Ltd. Bharti Airtel Ltd. Tech Mahindra Ltd. 6% Zee Telefilms 2022 MMI, Deposits, CBLO & Others Clearing Corporation of India Ltd. 2016 Cash & Cash Equivalent Birla Titanium 2 Fund Government Securities 8.27% Government Of India 2020 7.8% Government Of India 2020 Corporate Debt 8.37% NABARD 2020 8.49% NHPC Ltd. 2020 8.75% Reliance Industries Ltd. 2020	1.10 1.10 0.91 0.87 0.66 0.62 0.57 0.53 0.52 0.18 11.05 9.00 2.05  21.55 13.98 7.56  22.14 9.64 6.95 5.55	NTPC Ltd. HCL Technologies Ltd. Mahindra And Mahindra Ltd. Divis Laboratories Ltd. Tata Consultancy Services Ltd. Axis Bank Ltd. Cipla Ltd. Hindustan Petroleum Corpn. Ltd. Tech Mahindra Ltd. Bharti Airtel Ltd. 6% Zee Telefilms 2022  MMI, Deposits, CBLO & Others  Clearing Corporation of India Ltd. 2016 Cash & Cash Equivalent  Birla Foresight Fund - SP  Government Securities 7.8% Government Of India 2021 8.79% Government Of India 2021 8.66% State Government Of Andhra Pradesh 202  Corporate Debt  9.36% Power Finance Corpn. Ltd. 2021 8.54% NHPC Ltd. 2021	1.36 1.28 1.26 1.08 1.02 0.79 0.74 0.66 0.61 0.16  15.55 14.03 1.52  14.26 10.07 2.92 11 1.27 39.04 6.44 6.32
8.95% LIC Housing Finance Ltd. 2020 8.5% NHPC Ltd. 2020 8.95% Housing Development Finance Corpn. Ltd. 9.1% Tata Sons Ltd. 2020 8.9% Housing Development Finance Corpn. Ltd. 29.25% Power Grid Corpn. Of India Ltd. 2020 9.15% Larsen & Toubro Ltd. 2019 8.8% Larsen & Toubro Ltd. 2020 8.36% Power Finance Corpn. Ltd. 2020 8.36% Power Finance Corpn. Ltd. 2020 8.49% NTPC Ltd. 2025 9% Export Import Bank Of India 2019 9.32% Power Finance Corpn. Ltd. 2019 Equity HDFC Bank Ltd. Infosys Ltd. ITC Ltd. Housing Development Finance Corpn. Ltd. ICICI Bank Ltd. Larsen & Toubro Ltd. Reliance Industries Ltd. State Bank Of India Maruti Suzuki India Ltd. Kotak Mahindra Bank Ltd.	0.58 0.58 0.58 2020 0.57 0.57 0.36 0.35 0.12 0.11 0.10 0.05 0.01  38.79 3.29 3.26 2.72 2.51 2.50 2.29 2.07 1.94 1.66 1.62 1.55	Mahindra And Mahindra Ltd. HCL Technologies Ltd. Divis Laboratories Ltd. Tata Consultancy Services Ltd. Axis Bank Ltd. Cipla Ltd. Hindustan Petroleum Corpn. Ltd. Bharti Airtel Ltd. Tech Mahindra Ltd. 6% Zee Telefilms 2022 MMI, Deposits, CBLO & Others Clearing Corporation of India Ltd. 2016 Cash & Cash Equivalent Birla Titanium 2 Fund Government Securities 8.27% Government Of India 2020 7.8% Government Of India 2020 7.8% Government Of India 2020 Corporate Debt 8.37% NABARD 2020 8.49% NHPC Ltd. 2020 8.75% Reliance Industries Ltd. 2020 Equity	1.10 1.10 1.10 0.91 0.87 0.66 0.62 0.57 0.53 0.52 0.18 11.05 9.00 2.05  21.55 13.98 7.56 22.14 9.64 6.95 5.55 41.32	NTPC Ltd. HCL Technologies Ltd. Mahindra And Mahindra Ltd. Divis Laboratories Ltd. Tata Consultancy Services Ltd. Axis Bank Ltd. Cipla Ltd. Hindustan Petroleum Corpn. Ltd. Tech Mahindra Ltd. Bharti Airtel Ltd. 6% Zee Telefilms 2022  MMI, Deposits, CBLO & Others  Clearing Corporation of India Ltd. 2016 Cash & Cash Equivalent  Birla Foresight Fund - SP  Government Securities 7.8% Government Of India 2021 8.79% Government Of India 2021 8.66% State Government Of Andhra Pradesh 202  Corporate Debt  9.36% Power Finance Corpn. Ltd. 2021 8.54% NHPC Ltd. 2021 8.44% Rural Electrification Corpn. Ltd. 2021	1.36 1.28 1.26 1.08 1.02 0.79 0.74 0.66 0.61 0.16 15.55 14.03 1.52 14.26 10.07 2.92 11 1.27 39.04 6.44 6.32 6.28
8.95% LIC Housing Finance Ltd. 2020 8.5% NHPC Ltd. 2020 8.95% Housing Development Finance Corpn. Ltd. 9.1% Tata Sons Ltd. 2020 8.96% Housing Development Finance Corpn. Ltd. 20.20 8.97% Housing Development Finance Corpn. Ltd. 20.20 9.15% Larsen & Toubro Ltd. 20.19 8.8% Larsen & Toubro Ltd. 2020 8.36% Power Finance Corpn. Ltd. 2020 8.36% Power Finance Corpn. Ltd. 2020 8.49% NTPC Ltd. 2025 9% Export Import Bank Of India 2019 9.32% Power Finance Corpn. Ltd. 2019 Equity HDFC Bank Ltd. Infosys Ltd. ITC Ltd. Housing Development Finance Corpn. Ltd. ICICI Bank Ltd. Larsen & Toubro Ltd. Reliance Industries Ltd. State Bank Of India Maruti Suzuki India Ltd. Kotak Mahindra Bank Ltd. Sun Pharmaceutical Inds. Ltd. Tata Motors Ltd.	0.58 0.58 0.58 2020 0.57 0.57 0.36 0.35 0.12 0.11 0.10 0.05 0.01  38.79 3.29 3.26 2.72 2.51 2.50 2.29 2.07 1.94 1.66 1.62 1.55 1.42	Mahindra And Mahindra Ltd. HCL Technologies Ltd. Divis Laboratories Ltd. Tata Consultancy Services Ltd. Axis Bank Ltd. Cipla Ltd. Hindustan Petroleum Corpn. Ltd. Bharti Airtel Ltd. Tech Mahindra Ltd. 6% Zee Telefilms 2022  MMI, Deposits, CBLO & Others Clearing Corporation of India Ltd. 2016 Cash & Cash Equivalent  Birla Titanium 2 Fund  Government Securities 8.27% Government Of India 2020 7.8% Government Of India 2020 Corporate Debt 8.37% NABARD 2020 8.49% NHPC Ltd. 2020 8.75% Reliance Industries Ltd. 2020 Equity HDFC Bank Ltd.	1.10 1.10 0.91 0.87 0.66 0.62 0.57 0.53 0.52 0.18 11.05 9.00 2.05  21.55 13.98 7.56 22.14 9.64 6.95 5.55 41.32 3.47	NTPC Ltd. HCL Technologies Ltd. Mahindra And Mahindra Ltd. Divis Laboratories Ltd. Tata Consultancy Services Ltd. Axis Bank Ltd. Cipla Ltd. Hindustan Petroleum Corpn. Ltd. Tech Mahindra Ltd. Bharti Airtel Ltd. 6% Zee Telefilms 2022  MMI, Deposits, CBLO & Others  Clearing Corporation of India Ltd. 2016 Cash & Cash Equivalent  Birla Foresight Fund - SP  Government Securities 7.8% Government Of India 2021 8.79% Government Of India 2021 8.66% State Government Of Andhra Pradesh 202  Corporate Debt  9.36% Power Finance Corpn. Ltd. 2021 8.54% NHPC Ltd. 2021 8.44% Rural Electrification Corpn. Ltd. 2021 8.93% Power Grid Corpn. Of India Ltd. 2021	1.36 1.28 1.26 1.08 1.02 0.79 0.74 0.66 0.61 0.16 15.55 14.03 1.52  14.26 10.07 2.92 11.27 39.04 6.44 6.32 6.28 5.75
8.95% LIC Housing Finance Ltd. 2020 8.5% NHPC Ltd. 2020 8.95% Housing Development Finance Corpn. Ltd. 9.1% Tata Sons Ltd. 2020 8.99% Housing Development Finance Corpn. Ltd. 2.20 8.99% Housing Development Finance Corpn. Ltd. 2020 9.25% Power Grid Corpn. Of India Ltd. 2020 9.15% Larsen & Toubro Ltd. 2019 8.8% Larsen & Toubro Ltd. 2020 8.36% Power Finance Corpn. Ltd. 2020 8.49% NTPC Ltd. 2025 9% Export Import Bank Of India 2019 9.32% Power Finance Corpn. Ltd. 2019 Equity  HDFC Bank Ltd. ITC Ltd. Housing Development Finance Corpn. Ltd. ICICI Bank Ltd. Larsen & Toubro Ltd. Reliance Industries Ltd. State Bank Of India Maruti Suzuki India Ltd. Kotak Mahindra Bank Ltd. Sun Pharmaceutical Inds. Ltd. Tata Motors Ltd. Grasim Industries Ltd. Power Grid Corpn. Of India Ltd.	0.58 0.58 0.58 2020 0.57 0.57 0.36 0.35 0.12 0.11 0.10 0.05 0.01  38.79 3.26 2.72 2.51 2.50 2.29 2.07 1.94 1.66 1.62 1.55 1.42 1.27 1.24	Mahindra And Mahindra Ltd. HCL Technologies Ltd. Divis Laboratories Ltd. Tata Consultancy Services Ltd. Axis Bank Ltd. Cipla Ltd. Hindustan Petroleum Corpn. Ltd. Bharti Airtel Ltd. Tech Mahindra Ltd. 6% Zee Telefilms 2022  MMI, Deposits, CBLO & Others Clearing Corporation of India Ltd. 2016 Cash & Cash Equivalent  Birla Titanium 2 Fund  Government Securities 8.27% Government Of India 2020 7.8% Government Of India 2020 7.8% Government Of India 2020 8.37% NABARD 2020 8.49% NHPC Ltd. 2020 8.75% Reliance Industries Ltd. 2020  Equity HDFC Bank Ltd. Infosys Ltd.	1.10 1.10 0.91 0.87 0.66 0.62 0.57 0.53 0.52 0.18 11.05 9.00 2.05  21.55 13.98 7.56 22.14 9.64 6.95 5.55 41.32 3.47 3.45	NTPC Ltd. HCL Technologies Ltd. Mahindra And Mahindra Ltd. Divis Laboratories Ltd. Tata Consultancy Services Ltd. Axis Bank Ltd. Cipla Ltd. Hindustan Petroleum Corpn. Ltd. Tech Mahindra Ltd. Bharti Airtel Ltd. 6% Zee Telefilms 2022  MMI, Deposits, CBLO & Others  Clearing Corporation of India Ltd. 2016 Cash & Cash Equivalent  Birla Foresight Fund - SP  Government Securities 7.8% Government Of India 2021 8.79% Government Of India 2021 8.66% State Government Of Andhra Pradesh 202  Corporate Debt  9.36% Power Finance Corpn. Ltd. 2021 8.54% NHPC Ltd. 2021 8.44% Rural Electrification Corpn. Ltd. 2021 8.93% Power Grid Corpn. Of India Ltd. 2021 8.6% India Infradebt Ltd. 2021	1.36 1.28 1.26 1.08 1.02 0.79 0.74 0.66 0.61 0.16 15.55 14.03 1.52  14.26 10.07 2.92 11.27 39.04 6.44 6.32 6.28 5.75 5.31
8.95% LIC Housing Finance Ltd. 2020 8.5% NHPC Ltd. 2020 8.95% Housing Development Finance Corpn. Ltd. 9.1% Tata Sons Ltd. 2020 8.99% Housing Development Finance Corpn. Ltd. 2.20 8.99% Housing Development Finance Corpn. Ltd. 2.20 8.9% Housing Development Finance Corpn. Ltd. 2020 9.15% Larsen & Toubro Ltd. 2019 8.8% Larsen & Toubro Ltd. 2020 8.36% Power Finance Corpn. Ltd. 2020 8.49% NTPC Ltd. 2025 9% Export Import Bank Of India 2019 9.32% Power Finance Corpn. Ltd. 2019 Equity  HDFC Bank Ltd. Infosys Ltd. ITC Ltd. Housing Development Finance Corpn. Ltd. ICICI Bank Ltd. Larsen & Toubro Ltd. Reliance Industries Ltd. State Bank Of India Maruti Suzuki India Ltd. Kotak Mahindra Bank Ltd. Sun Pharmaceutical Inds. Ltd. Tata Motors Ltd. Grasim Industries Ltd. Power Grid Corpn. Of India Ltd. GAIL (India) Ltd.	0.58 0.58 0.58 0.58 2020 0.57 0.57 0.36 0.35 0.12 0.11 0.10 0.05 0.01 38.79 3.29 3.26 2.72 2.51 2.50 2.29 2.07 1.94 1.66 1.62 1.55 1.42 1.27 1.24 1.22	Mahindra And Mahindra Ltd. HCL Technologies Ltd. Divis Laboratories Ltd. Tata Consultancy Services Ltd. Axis Bank Ltd. Cipla Ltd. Hindustan Petroleum Corpn. Ltd. Bharti Airtel Ltd. Tech Mahindra Ltd. 6% Zee Telefilms 2022  MMI, Deposits, CBLO & Others Clearing Corporation of India Ltd. 2016 Cash & Cash Equivalent  Birla Titanium 2 Fund  Government Securities 8.27% Government Of India 2020 7.8% Government Of India 2020 7.8% Government Of India 2020 8.49% NABARD 2020 8.49% NHPC Ltd. 2020 8.75% Reliance Industries Ltd. 2020  Equity  HDFC Bank Ltd. Infosys Ltd. ITC Ltd.	1.10 1.10 0.91 0.87 0.66 0.62 0.57 0.53 0.52 0.18 11.05 9.00 2.05  21.55 13.98 7.56 22.14 9.64 6.95 5.55 41.32 3.47 3.45 2.86	NTPC Ltd. HCL Technologies Ltd. Mahindra And Mahindra Ltd. Divis Laboratories Ltd. Tata Consultancy Services Ltd. Axis Bank Ltd. Cipla Ltd. Hindustan Petroleum Corpn. Ltd. Tech Mahindra Ltd. Bharti Airtel Ltd. 6% Zee Telefilms 2022  MMI, Deposits, CBLO & Others  Clearing Corporation of India Ltd. 2016 Cash & Cash Equivalent  Birla Foresight Fund - SP  Government Securities 7.8% Government Of India 2021 8.79% Government Of India 2021 8.66% State Government Of Andhra Pradesh 202  Corporate Debt  9.36% Power Finance Corpn. Ltd. 2021 8.54% NHPC Ltd. 2021 8.44% Rural Electrification Corpn. Ltd. 2021 8.93% Power Grid Corpn. Of India Ltd. 2021 8.6% India Infradebt Ltd 2021 9.57% Indian Railway Finance Corpn. Ltd. 2021	1.36 1.28 1.26 1.08 1.02 0.79 0.74 0.66 0.61 0.16 15.55 14.03 1.52  14.26 10.07 2.92 11.27 39.04 6.44 6.32 6.28 5.75 5.31 3.93
8.95% LIC Housing Finance Ltd. 2020 8.5% NHPC Ltd. 2020 8.95% Housing Development Finance Corpn. Ltd. 9.1% Tata Sons Ltd. 2020 8.99% Housing Development Finance Corpn. Ltd. 2.20 8.99% Housing Development Finance Corpn. Ltd. 2.20 8.95% Power Grid Corpn. Of India Ltd. 2020 9.15% Larsen & Toubro Ltd. 2019 8.8% Larsen & Toubro Ltd. 2020 8.36% Power Finance Corpn. Ltd. 2020 8.49% NTPC Ltd. 2025 9% Export Import Bank Of India 2019 9.32% Power Finance Corpn. Ltd. 2019 Equity  HDFC Bank Ltd. Infosys Ltd. ITC Ltd. Housing Development Finance Corpn. Ltd. ICICI Bank Ltd. Larsen & Toubro Ltd. Reliance Industries Ltd. State Bank Of India Maruti Suzuki India Ltd. Kotak Mahindra Bank Ltd. Sun Pharmaceutical Inds. Ltd. Tata Motors Ltd. Grasim Industries Ltd. Power Grid Corpn. Of India Ltd. GAIL (India) Ltd. NTPC Ltd.	0.58 0.58 0.58 0.58 2020 0.57 0.57 0.36 0.35 0.12 0.11 0.10 0.05 0.01 38.79 3.29 3.26 2.72 2.51 2.50 2.29 2.07 1.94 1.66 1.62 1.55 1.42 1.27 1.24 1.22 1.15	Mahindra And Mahindra Ltd. HCL Technologies Ltd. Divis Laboratories Ltd. Tata Consultancy Services Ltd. Axis Bank Ltd. Cipla Ltd. Hindustan Petroleum Corpn. Ltd. Bharti Airtel Ltd. Tech Mahindra Ltd. 6% Zee Telefilms 2022  MMI, Deposits, CBLO & Others Clearing Corporation of India Ltd. 2016 Cash & Cash Equivalent  Birla Titanium 2 Fund  Government Securities 8.27% Government Of India 2020 7.8% Government Of India 2020 7.8% Government Of India 2020 8.37% NABARD 2020 8.49% NHPC Ltd. 2020 8.75% Reliance Industries Ltd. 2020 Equity HDFC Bank Ltd. Infosys Ltd. ITC Ltd. Housing Development Finance Corpn. Ltd.	1.10 1.10 0.91 0.87 0.66 0.62 0.57 0.53 0.52 0.18 11.05 9.00 2.05  21.55 13.98 7.56 22.14 9.64 6.95 5.55 41.32 3.47 3.45 2.86 2.67	NTPC Ltd. HCL Technologies Ltd. Mahindra And Mahindra Ltd. Divis Laboratories Ltd. Tata Consultancy Services Ltd. Axis Bank Ltd. Cipla Ltd. Hindustan Petroleum Corpn. Ltd. Tech Mahindra Ltd. Bharti Airtel Ltd. 6% Zee Telefilms 2022  MMI, Deposits, CBLO & Others  Clearing Corporation of India Ltd. 2016 Cash & Cash Equivalent  Birla Foresight Fund - SP  Government Securities 7.8% Government Of India 2021 8.79% Government Of India 2021 8.66% State Government Of Andhra Pradesh 202  Corporate Debt  9.36% Power Finance Corpn. Ltd. 2021 8.44% Rural Electrification Corpn. Ltd. 2021 8.93% Power Grid Corpn. Of India Ltd. 2021 8.6% India Infradebt Ltd 2021 9.57% Indian Railway Finance Corpn. Ltd. 2021 9.57% Indian Railway Finance Corpn. Ltd. 2021	1.36 1.28 1.26 1.08 1.02 0.79 0.74 0.66 0.61 0.16 15.55 14.03 1.52  14.26 10.07 2.92 11.27 39.04 6.44 6.32 6.28 5.75 5.31 3.93 2.55
8.95% LIC Housing Finance Ltd. 2020 8.5% NHPC Ltd. 2020 8.95% Housing Development Finance Corpn. Ltd. 9.1% Tata Sons Ltd. 2020 8.9% Housing Development Finance Corpn. Ltd. 2.9.25% Power Grid Corpn. Of India Ltd. 2020 9.15% Larsen & Toubro Ltd. 2019 8.8% Larsen & Toubro Ltd. 2020 8.36% Power Finance Corpn. Ltd. 2020 8.36% Power Finance Corpn. Ltd. 2020 8.49% NTPC Ltd. 2025 9% Export Import Bank Of India 2019 9.32% Power Finance Corpn. Ltd. 2019 Equity  HDFC Bank Ltd. Infosys Ltd. ITC Ltd. Housing Development Finance Corpn. Ltd. ICICI Bank Ltd. Larsen & Toubro Ltd. Reliance Industries Ltd. State Bank Of India Maruti Suzuki India Ltd. Kotak Mahindra Bank Ltd. Sun Pharmaceutical Inds. Ltd. Tata Motors Ltd. Grasim Industries Ltd. Power Grid Corpn. Of India Ltd. GAIL (India) Ltd. NTPC Ltd. Mahindra And Mahindra Ltd.	0.58 0.58 0.58 0.58 2020 0.57 0.57 0.36 0.36 0.35 0.12 0.11 0.10 0.05 0.01 38.79 3.29 3.26 2.72 2.51 2.50 2.29 2.07 1.94 1.66 1.62 1.55 1.42 1.27 1.24 1.22 1.15 1.11	Mahindra And Mahindra Ltd. HCL Technologies Ltd. Divis Laboratories Ltd. Tata Consultancy Services Ltd. Axis Bank Ltd. Cipla Ltd. Hindustan Petroleum Corpn. Ltd. Bharti Airtel Ltd. Tech Mahindra Ltd. 6% Zee Telefilms 2022  MMI, Deposits, CBLO & Others Clearing Corporation of India Ltd. 2016 Cash & Cash Equivalent  Birla Titanium 2 Fund  Government Securities 8.27% Government Of India 2020 7.8% Government Of India 2020 7.8% Government Of India 2020  Corporate Debt 8.37% NABARD 2020 8.49% NHPC Ltd. 2020 8.75% Reliance Industries Ltd. 2020  Equity  HDFC Bank Ltd. Infosys Ltd. ITC Ltd. Housing Development Finance Corpn. Ltd. ICICI Bank Ltd.	1.10 1.10 0.91 0.87 0.66 0.62 0.57 0.53 0.52 0.18 11.05 9.00 2.05  21.55 13.98 7.56 22.14 9.64 6.95 5.55 41.32 3.47 3.45 2.86 2.67 2.63	NTPC Ltd. HCL Technologies Ltd. Mahindra And Mahindra Ltd. Divis Laboratories Ltd. Tata Consultancy Services Ltd. Axis Bank Ltd. Cipla Ltd. Hindustan Petroleum Corpn. Ltd. Tech Mahindra Ltd. Bharti Airtel Ltd. 6% Zee Telefilms 2022  MMI, Deposits, CBLO & Others  Clearing Corporation of India Ltd. 2016 Cash & Cash Equivalent  Birla Foresight Fund - SP  Government Securities 7.8% Government Of India 2021 8.79% Government Of India 2021 8.66% State Government Of Andhra Pradesh 202  Corporate Debt  9.36% Power Finance Corpn. Ltd. 2021 8.54% NHPC Ltd. 2021 8.44% Rural Electrification Corpn. Ltd. 2021 8.93% Power Grid Corpn. Of India Ltd. 2021 8.95% India Infradebt Ltd 2021 9.57% Indian Railway Finance Corpn. Ltd. 2021 9.15% Export Import Bank Of India 2021 8.33% NTPC Ltd. 2021	1.36 1.28 1.26 1.08 1.02 0.79 0.74 0.66 0.61 0.61 0.16  15.55 14.03 1.52  14.26 10.07 2.92 11.27 39.04 6.44 6.32 6.28 5.75 5.31 3.93 2.55 2.36
8.95% LIC Housing Finance Ltd. 2020 8.5% NHPC Ltd. 2020 8.95% Housing Development Finance Corpn. Ltd. 9.1% Tata Sons Ltd. 2020 8.9% Housing Development Finance Corpn. Ltd. 2.9.25% Power Grid Corpn. Of India Ltd. 2020 9.15% Larsen & Toubro Ltd. 2019 8.8% Larsen & Toubro Ltd. 2020 8.36% Power Finance Corpn. Ltd. 2020 8.36% Power Finance Corpn. Ltd. 2020 8.49% NTPC Ltd. 2025 9% Export Import Bank Of India 2019 9.32% Power Finance Corpn. Ltd. 2019 Equity  HDFC Bank Ltd. Infosys Ltd. ITC Ltd. Housing Development Finance Corpn. Ltd. ICICI Bank Ltd. Larsen & Toubro Ltd. Reliance Industries Ltd. State Bank Of India Maruti Suzuki India Ltd. Kotak Mahindra Bank Ltd. Sun Pharmaceutical Inds. Ltd. Tata Motors Ltd. Grasim Industries Ltd. Power Grid Corpn. Of India Ltd. GAIL (India) Ltd. NTPC Ltd.	0.58 0.58 0.58 0.58 2020 0.57 0.57 0.36 0.35 0.12 0.11 0.10 0.05 0.01 38.79 3.29 3.26 2.72 2.51 2.50 2.29 2.07 1.94 1.66 1.62 1.55 1.42 1.27 1.24 1.22 1.15	Mahindra And Mahindra Ltd. HCL Technologies Ltd. Divis Laboratories Ltd. Tata Consultancy Services Ltd. Axis Bank Ltd. Cipla Ltd. Hindustan Petroleum Corpn. Ltd. Bharti Airtel Ltd. Tech Mahindra Ltd. 6% Zee Telefilms 2022  MMI, Deposits, CBLO & Others Clearing Corporation of India Ltd. 2016 Cash & Cash Equivalent  Birla Titanium 2 Fund  Government Securities 8.27% Government Of India 2020 7.8% Government Of India 2020 7.8% Government Of India 2020 Corporate Debt 8.37% NABARD 2020 8.49% NHPC Ltd. 2020 8.75% Reliance Industries Ltd. 2020 Equity  HDFC Bank Ltd. Infosys Ltd. ITC Ltd. Housing Development Finance Corpn. Ltd. ICICI Bank Ltd. Larsen & Toubro Ltd.	1.10 1.10 0.91 0.87 0.66 0.62 0.57 0.53 0.52 0.18 11.05 9.00 2.05  21.55 13.98 7.56 22.14 9.64 6.95 5.55 41.32 3.47 3.45 2.86 2.67 2.63 2.42	NTPC Ltd. HCL Technologies Ltd. Mahindra And Mahindra Ltd. Divis Laboratories Ltd. Tata Consultancy Services Ltd. Axis Bank Ltd. Cipla Ltd. Hindustan Petroleum Corpn. Ltd. Tech Mahindra Ltd. Bharti Airtel Ltd. 6% Zee Telefilms 2022  MMI, Deposits, CBLO & Others  Clearing Corporation of India Ltd. 2016 Cash & Cash Equivalent  Birla Foresight Fund - SP  Government Securities 7.8% Government Of India 2021 8.79% Government Of India 2021 8.66% State Government Of Andhra Pradesh 202  Corporate Debt  9.36% Power Finance Corpn. Ltd. 2021 8.44% Rural Electrification Corpn. Ltd. 2021 8.93% Power Grid Corpn. Of India Ltd. 2021 8.6% India Infradebt Ltd 2021 9.57% Indian Railway Finance Corpn. Ltd. 2021 9.57% Indian Railway Finance Corpn. Ltd. 2021	1.36 1.28 1.26 1.08 1.02 0.79 0.74 0.66 0.61 0.16 15.55 14.03 1.52  14.26 10.07 2.92 11.27 39.04 6.44 6.32 6.28 5.75 5.31 3.93 2.55



Equity	43.35			Equity	32.43
HDFC Bank Ltd.	3.60	9.15% Export Import Bank Of India 2022	0.46	HDFC Bank Ltd.	2.70
Infosys Ltd.	3.29	8.34% LIC Housing Finance Ltd. 2018 8.93% Power Grid Corpn. Of India Ltd. 2021	0.46 0.45	Infosys Ltd.	2.48
ITC Ltd.	2.95	9.95% Indian Railway Finance Corpn. Ltd. 2022	0.45	ITC Ltd.	2.25
Housing Development Finance Corpn. Ltd. ICICI Bank Ltd.	2.77	9.25% Power Grid Corpn. Of India Ltd. 2021	0.43	ICICI Bank Ltd.	2.07
Larsen & Toubro Ltd.	2.73 2.52	9.15% Export Import Bank Of India 2021 9.35% Power Grid Corpn. Of India Ltd. 2020	0.43 0.42	Housing Development Finance Corpn. Ltd.	2.06
Reliance Industries Ltd.	2.29	9.3% LIC Housing Finance Ltd. 2022	0.42	Larsen & Toubro Ltd. Reliance Industries Ltd.	1.88 1.72
State Bank Of India	2.12	8.84% Power Grid Corpn. Of India Ltd. 2021 8.5% NHPC Ltd. 2021	0.42 0.42	State Bank Of India	1.72
Maruti Suzuki India Ltd. Kotak Mahindra Bank Ltd.	1.84 1.77	8.2% Power Grid Corpn. Of India Ltd. 2022	0.41	Maruti Suzuki India Ltd.	1.42
Sun Pharmaceutical Inds. Ltd.	1.75	National Housing Bank 2019 7.66% LIC Housing Finance Ltd. 2021	0.41 0.39	Kotak Mahindra Bank Ltd.	1.34
Tata Motors Ltd.	1.57	8.4% Larsen & Toubro Ltd. 2020	0.39	Sun Pharmaceutical Inds. Ltd.	1.27
Grasim Industries Ltd.	1.40	8.55% Tata Sons Ltd. 2020 9.74% Tata Sons Ltd. 2024	0.35 0.35	Tata Motors Ltd.	1.17
Power Grid Corpn. Of India Ltd. GAIL (India) Ltd.	1.38 1.35	9.95% State Bank Of India 2026	0.35	Grasim Industries Ltd.	1.04
Mahindra And Mahindra Ltd.	1.22	8.64% Indian Railway Finance Corpn. Ltd. 2021	0.35	GAIL (India) Ltd. Power Grid Corpn. Of India Ltd.	1.02 1.00
NTPC Ltd.	1.20	8.84% Power Grid Corpn. Of India Ltd. 2018 9.02% Rural Electrification Corpn. Ltd. 2022	0.32 0.28	Mahindra And Mahindra Ltd.	0.93
Tech Mahindra Ltd.	1.13	8.49% NHPC Ltd. 2020	0.25	Indian Oil Corpn. Ltd.	0.92
Indian Oil Corpn. Ltd. HCL Technologies Ltd.	1.12 1.05	9.39% Rural Electrification Corpn. Ltd. 2019 9.18% Nuclear Power Corpn. Of India Ltd. 2025	0.22 0.22	NTPC Ltd.	0.91
Tata Consultancy Services Ltd.	0.96	9.95% Food Corporation Of India 2022	0.22	Tata Consultancy Services Ltd.	0.72
Axis Bank Ltd.	0.73	9.25% Power Grid Corpn. Of India Ltd. 2022 9.64% Power Grid Corpn. Of India Ltd. 2021	0.22 0.22	HCL Technologies Ltd.	0.72
Cipla Ltd.	0.69	9.27% Indian Railway Finance Corpn. Ltd. 2021	0.22	Tech Mahindra Ltd.	0.63
Divis Laboratories Ltd. Hindustan Petroleum Corpn. Ltd.	0.68 0.65	9.04% Export Import Bank Of India 2022 9.81% Power Finance Corpn. Ltd. 2018	0.21 0.21	Axis Bank Ltd.	0.54
Bharti Airtel Ltd.	0.03	9.15% Export Import Bank Of India 2021	0.21	Cipla Ltd. Divis Laboratories Ltd.	0.51 0.47
6% Zee Telefilms 2022	0.10	8.85% Power Grid Corpn. Of India Ltd. 2022	0.21	Hindustan Petroleum Corpn. Ltd.	0.47
MMI, Deposits, CBLO & Others	3.35	9.15% Export Import Bank Of India 2021 9.18% Power Finance Corpn. Ltd. 2021	0.21 0.21	Bharti Airtel Ltd.	0.37
Birla Sunlife Mutual Fund	1.18	8.85% Power Grid Corpn. Of India Ltd. 2021	0.21	Bajaj Auto Ltd.	0.19
UTI Mutual Fund	0.34	9.1% L&T Shipbuilding Ltd 2023 8.5% NHPC Ltd. 2022	0.21 0.21	6% Zee Telefilms 2022	0.04
Clearing Corporation of India Ltd. 2016	0.25	8.85% Tata Sons Ltd. 2023	0.21	MMI Danasita CRI O 9 Others	E 04
DSP Blackrock Mutual Fund	0.17	8.4% Power Grid Corpn. Of India Ltd. 2021 8.5% Indian Railway Finance Corpn. Ltd. 2020	0.21 0.21	MMI, Deposits, CBLO & Others	5.21
Cash & Cash Equivalent	1.41	8.85% NHPC Ltd. 2020	0.21	Birla Sunlife Mutual Fund Clearing Corporation of India Ltd. 2016	1.60 0.81
		8.9% LIC Housing Finance Ltd. 2020	0.20	SBI Mutual Fund	0.31
Birla Foresight Fund - FP		7.93% Power Grid Corpn. Of India Ltd. 2022 8.85% NHPC Ltd. 2018	0.20 0.20	DSP Blackrock Mutual Fund 9.5% Canara Bank 2019	0.25 0.20
Government Securities	19.39	6.99% Ultratech Cement Ltd. 2021	0.20	UTI Mutual Fund	0.17
7.8% Government Of India 2021	9.69	9.35% Power Grid Corpn. Of India Ltd. 2021 8.36% Power Finance Corpn. Ltd. 2020	0.19 0.16	Cash & Cash Equivalent	1.86
8.79% Government Of India 2021	4.49	9.57% LIC Housing Finance Ltd. 2017	0.15	Birla Pension Nourish Fund	
7.94% Government Of India 2021 8.66% State Government Of Andhra Pradesh 202	1.56 1.01	9.35% Rural Electrification Corpn. Ltd. 2022 9.64% Power Grid Corpn. Of India Ltd. 2018	0.15 0.14	Government Securities	35.35
6.65% Government Of India 2023	0.51	9.2% Power Finance Corpn. Ltd. 2021	0.13	8.33% Government Of India 2026	14.05
8.56% State Government Of Andhra Pradesh 202 7.8% Government Of India 2020	0.42 0.28	9.15% Export Import Bank Of India 2021 8.85% NHPC Ltd. 2019	0.13 0.13	8.28% Government Of India 2027	9.42
10.25% Government Of India 2021	0.21	8.6% LIC Housing Finance Ltd. 2018	0.12	8.3% Government Of India 2040	7.35
8.15% Government Of India 2022 8.24% Government Of India 2018	0.19 0.17	9.5% Housing Development Finance Corpn. Ltd. 2017 10.6% Indian Railway Finance Corpn. Ltd. 2018	0.12 0.10	7.59% Government Of India 2026	4.51
6.35% Government Of India 2020	0.13	9.3% Power Grid Corpn. Of India Ltd. 2019	0.10	Corporate Debt	51.42
6.05% Government Of India 2019 8.08% Government Of India 2022	0.11 0.11	<ul><li>8.4% Power Grid Corpn. Of India Ltd. 2023</li><li>9.5% Housing Development Finance Corpn. Ltd. 2017</li></ul>	0.10	<ul><li>8.4% Nuclear Power Corpn. Of India Ltd. 2028</li><li>9.04% Rural Electrification Corpn. Ltd. 2019</li></ul>	9.32 8.82
6.9% Government Of India 2019	0.10	10.1% Power Grid Corpn. Of India Ltd. 2021	0.10	8.12% ONGC Mangalore Petrochemicals Limited	
8.2% Government Of India 2023 8.13% Government Of India 2022	0.09 0.06	8.7% Power Finance Corpn. Ltd. 2020 9.25% Power Grid Corpn. Of India Ltd. 2017	0.09	9.81% Power Finance Corpn. Ltd. 2018	5.26
8.12% Government Of India 2020	0.04	9.25% LIC Housing Finance Ltd. 2022	0.03	9.95% Food Corporation Of India 2022	4.68
8.27% Government Of India 2020 8.19% Government Of India 2020	0.04 0.04	9.25% Power Grid Corpn. Of India Ltd. 2019 9.35% Power Grid Corpn. Of India Ltd. 2019	0.08 0.08	9.37% Power Finance Corpn. Ltd. 2024 10.7% Indian Railway Finance Corpn. Ltd. 2023	3.75 3.01
5.64% Government Of India 2019	0.04	8.82% Power Finance Corpn. Ltd. 2020	0.08	8.9% Steel Authority Of India Ltd. 2019	2.50
8.2% Government Of India 2022 5.69% Government Of India 2018	0.04 0.03	9.15% Larsen & Toubro Ltd. 2019	0.08	9.74% Tata Sons Ltd. 2024	1.86
8.83% Government Of India 2023	0.02	9.29% LIC Housing Finance Ltd. 2024 9.63% Rural Electrification Corpn. Ltd. 2019	0.06 0.06	9.15% Export Import Bank Of India 2022	1.84
6.05% Government Of India 2019 8.35% Government Of India 2022	0.01 0.0004	8.37% Rural Electrification Corpn. Ltd. 2020	0.06	9.36% Power Finance Corpn. Ltd. 2021 8.49% NTPC Ltd. 2025	1.83 0.01
7.16% Government Of India 2023	0.0004	8.7% Power Finance Corpn. Ltd. 2020 8.37% NABARD 2020	0.06 0.06	Equity	9.80
Corporate Debt	42.97	9.45% State Bank Of India 2026	0.06	HDFC Bank Ltd.	0.69
9.57% Indian Railway Finance Corpn. Ltd. 2021 8.33% NTPC Ltd. 2021	3.66	9.5% Housing Development Finance Corpn. Ltd. 2022 9.35% Power Grid Corpn. Of India Ltd. 2018	0.06 0.05	Infosys Ltd.	0.68
8.33% NTPC Ltd. 2021 8.44% Rural Electrification Corpn. Ltd. 2021	1.99 1.67	8.95% LIC Housing Finance Ltd. 2020	0.05	ICICI Bank Ltd. Larsen & Toubro Ltd.	0.47 0.46
8.55% Power Finance Corpn. Ltd. 2021	1.63	11.25% Power Finance Corpn. Ltd. 2018 11.95% Housing Development Finance Corpn. Ltd. 201	0.04 80.04	Housing Development Finance Corpn. Ltd.	0.40
8.54% NHPC Ltd. 2021 9.3% Power Grid Corpn. Of India Ltd. 2021	1.48 1.29	9.2% Power Grid Corpn. Of India Ltd. 2020	0.04	ITC Ltd. Tata Motors Ltd.	0.37 0.35
9% Export Import Bank Of India 2019	1.29	8.65% Rural Electrification Corpn. Ltd. 2019 8.9% Power Finance Corpn. Ltd. 2018	0.04 0.04	Kotak Mahindra Bank Ltd.	0.34
9.75% Larsen & Toubro Ltd. 2022 7.5% Power Finance Corpn. Ltd. 2021	1.09 1.00	8.49% NTPC Ltd. 2025	0.04	Reliance Industries Ltd. Sun Pharmaceutical Inds. Ltd.	0.34 0.29
9.61% Power Finance Corpn. Ltd. 2021	0.93	8.58% Housing Development Finance Corpn. Ltd. 2018		Tata Communications Ltd.	0.25
9.48% Rural Electrification Corpn. Ltd. 2021 9.3% Export Import Bank Of India 2022	0.89 0.86	9.3% Power Grid Corpn. Of India Ltd. 2018 8.49% L&T Infra Debt Fund Limited 2025	0.03	S.P. Apparels Limited State Bank Of India	0.24 0.23
9.9% Housing Development Finance Corpn. Ltd.		8.68% Aditya Birla Nuvo Ltd. 2020	0.02	Mahindra And Mahindra Ltd.	0.23
8.49% NHPC Ltd. 2021	0.84 0.79	8.6% India Infradebt Ltd 2021 9.34% Rural Electrification Corpn. Ltd. 2024	0.02 0.02	Axis Bank Ltd. Maruti Suzuki India Ltd.	0.22 0.22
7.6% Axis Bank Ltd. 2023 Rural Electrification Corpn. Ltd. 2020	0.79	10.85% Rural Electrification Corpn. Ltd. 2018	0.02	GAIL (India) Ltd.	0.19
9.25% Power Grid Corpn. Of India Ltd. 2018	0.66	8.96% Power Finance Corpn. Ltd. 2019 7.74% Indian Railway Finance Corpn. Ltd. 2020	0.02 0.02	Hindustan Petroleum Corpn. Ltd. Ujjivan Financial Services Ltd	0.19 0.17
<ul><li>9.4% Rural Electrification Corpn. Ltd. 2021</li><li>9.9% Housing Development Finance Corpn. Ltd. 2</li></ul>	0.65 2021 0.64	8.64% Power Grid Corpn. Of India Ltd. 2018	0.02	ITD Cementation India Limited	0.16
9.6% LIC Housing Finance Ltd. 2021	0.63	8.75% Reliance Industries Ltd. 2020 9.32% Power Finance Corpn. Ltd. 2019	0.02 0.01	Aurobindo Pharma Ltd. Mahanagar Gas Ltd	0.15 0.15
8.1% NTPC Ltd. 2021 8.75% LIC Housing Finance Ltd. 2021	0.62 0.61	9.04% Rural Electrification Corpn. Ltd. 2019	0.01	Divis Laboratories Ltd.	0.15
9.18% Housing Development Finance Corpn. Ltd.	2018 0.51	8.95% Power Finance Corpn. Ltd. 2018 8.6% Steel Authority Of India Ltd. 2019	0.01 0.01	Tata Chemicals Ltd. Bajaj Auto Ltd.	0.14 0.13
<ul><li>9.2% Housing Development Finance Corpn. Ltd. 2</li><li>9.36% Power Finance Corpn. Ltd. 2021</li></ul>	2018 0.48 0.46	9.75% Rural Electrification Corpn. Ltd. 2021	0.004	Indusind Bank Ltd.	0.13
		10.7% HDFC Bank Ltd. 2018	0.004	Bosch Ltd.	0.12

Figures in percentage(%)



PNB Housing Finance Limited Sanofi India Limited. Grasim Industries Ltd. Tech Mahindra Ltd. Nestle India Ltd. Escorts Limited Tata Steel Ltd. Britannia Industries Ltd. HCL Technologies Ltd. Indian Oil Corpn. Ltd. Dabur India Ltd. Cipla Ltd. Bharat Forge Ltd. Glenmark Pharmaceuticals Ltd. Bharat Financial Inclusion Ltd Pidlite Industries Ltd. NIIT Technologies Ltd. NIIT Technoligies Ltd Mahindra And Mahindra Financial Services Ltd. NBCC India Limited Teamlease Services Ltd NIIT Ltd. Shoppers Stop Ltd. UPL Limited Mphasis Ltd. Sonata Software Ltd	0.11 0.11 0.11 0.11 0.10 0.10 0.10 0.10 0.10 0.10 0.10 0.10 0.10 0.09
Sunteck Realty Limited 6% Zee Telefilms 2022	0.04 0.01
MMI, Deposits, CBLO & Others	3.43
DSP Blackrock Mutual Fund SBI Mutual Fund UTI Mutual Fund Cash & Cash Equivalent	0.63 0.31 0.19 2.30
Birla Pension Growth Fund	
Government Securities	43.17
6.97% Government Of India 2026 8.33% Government Of India 2026 8.97% Government Of India 2030 8.17% Government Of India 2044 8.24% Government Of India 2033 8.3% Government Of India 2042 8.83% Government Of India 2023	17.72 9.47 6.08 6.00 1.95 1.00 0.96

8.83% Government Of India 2023	0.96
Corporate Debt	24.44
<ul> <li>9.37% Power Finance Corpn. Ltd. 2024</li> <li>9.24% LIC Housing Finance Ltd. 2024</li> <li>8.46% Housing Development Finance Corpn. Ltd.</li> <li>8.3% Rural Electrification Corpn. Ltd. 2025</li> <li>9% Indiabulls Housing Finance Ltd 2019</li> <li>8.7% Power Finance Corpn. Ltd. 2025</li> <li>9.7% L&amp;T Infra Debt Fund Limited 2024</li> </ul>	7.58 7.40 2026 3.58 2.17 1.69 1.10 0.91
Equity	18.58
HDFC Bank Ltd. Infosys Ltd. Housing Development Finance Corpn. Ltd. ITC Ltd. Reliance Industries Ltd. ICICI Bank Ltd. State Bank Of India Larsen & Toubro Ltd. Maruti Suzuki India Ltd. Indian Oil Corpn. Ltd. Tata Motors Ltd. Sun Pharmaceutical Inds. Ltd. Kotak Mahindra Bank Ltd. Engineers India Ltd. Tech Mahindra Ltd. Mahanagar Gas Ltd Grasim Industries Ltd. Indusind Bank Ltd. LIC Housing Finance Ltd. Divis Laboratories Ltd. Hindustan Unilever Ltd. Pidilitle Industries Ltd. Nestle India Ltd. Uijivan Financial Services Ltd Bharat Forge Ltd. Axis Bank Ltd. Finolex Cables Multi Commodity Exchange Of India Ltd. Hindustan Petroleum Corpn. Ltd. PNB Housing Finance Limited United Spirits Ltd. Tata Steel Ltd. Ultratech Cement Ltd. GE Power India Limited Cipla Ltd. Glenmark Pharmaceuticals Ltd. NBCC India Limited Bosch Ltd. Jubilant Foodworks Ltd. 6% Zee Telefilms 2022	1.48 1.13 1.09 0.95 0.91 0.87 0.73 0.72 0.67 0.61 0.54 0.53 0.51 0.44 0.43 0.41 0.41 0.40 0.39 0.39 0.35 0.34 0.34 0.33 0.31 0.28 0.26 0.25 0.23 0.22 0.20 0.19 0.19 0.17 0.14 0.12 0.03

MMI, Deposits, CBLO & Others	13.81
9.75% State Bank of Bikaner And Jaipur 2019 9.75% State Bank of Bikaner And Jaipur 2019	3.33 3.17
DSP Blackrock Mutual Fund	0.68
UTI Mutual Fund SBI Mutual Fund	0.14 0.01
Cash & Cash Equivalent	6.47
Birla Pension Enrich Fund	
Government Securities	24.57
8.28% Government Of India 2027	9.17
7.59% Government Of India 2026 8.3% Government Of India 2042	7.03 5.37
9.15% Government Of India 2024	1.50
8.6% Government Of India 2028	1.50
Corporate Debt	39.50
9.25% Power Grid Corpn. Of India Ltd. 2027 9.2% Cholamandalam Investment And Finance	7.48
Co. Ltd. 2019	4.98
8.12% Export Import Bank Of India 2031	3.56
9.81% Power Finance Corpn. Ltd. 2018	2.53
9.95% Food Corporation Of India 2022	2.18
9.55% Hindalco Industries Ltd. 2022	2.06
9.18% Housing Development Finance Corpn. Ltd.	2018 1.98 1.97
<ul><li>8.74% Mahindra Rural Housing Finance Ltd 2019</li><li>8.9% Steel Authority Of India Ltd. 2019</li></ul>	1.97
9.37% Power Finance Corpn. Ltd. 2024	1.46
8.05% NTPC Ltd. 2026	1.39
8.4% Larsen & Toubro Ltd. 2020	1.36
10.15% Kotak Mahindra Prime Ltd. 2017	1.30
10.7% Indian Railway Finance Corpn. Ltd. 2023	1.17
9.02% Rural Electrification Corpn. Ltd. 2022 9.15% Export Import Bank Of India 2022	0.85 0.71
8.72% Kotak Mahindra Bank Ltd. 2022	0.69
8.13% Power Grid Corpn. Of India Ltd. 2022	0.68
8.49% L&T Infra Debt Fund Limited 2025	0.66
9.7% L&T Infra Debt Fund Limited 2024	0.53
Equity	32.60
Infosys Ltd.	1.81
· ·	
Infosys Ltd. ICICI Bank Ltd.	1.81 1.34
Infosys Ltd. ICICI Bank Ltd. GAIL (India) Ltd. Reliance Industries Ltd. Divis Laboratories Ltd.	1.81 1.34 1.27 1.20 1.11
Infosys Ltd. ICICI Bank Ltd. GAIL (India) Ltd. Reliance Industries Ltd. Divis Laboratories Ltd. State Bank Of India	1.81 1.34 1.27 1.20 1.11 1.09
Infosys Ltd. ICICI Bank Ltd. GAIL (India) Ltd. Reliance Industries Ltd. Divis Laboratories Ltd. State Bank Of India Indusind Bank Ltd.	1.81 1.34 1.27 1.20 1.11 1.09 1.08
Infosys Ltd. ICICI Bank Ltd. GAIL (India) Ltd. Reliance Industries Ltd. Divis Laboratories Ltd. State Bank Of India	1.81 1.34 1.27 1.20 1.11 1.09
Infosys Ltd. ICICI Bank Ltd. GAIL (India) Ltd. Reliance Industries Ltd. Divis Laboratories Ltd. State Bank Of India Indusind Bank Ltd. HDFC Bank Ltd. ITC Ltd. Tata Motors Ltd.	1.81 1.34 1.27 1.20 1.11 1.09 1.08 0.99
Infosys Ltd. ICICI Bank Ltd. GAIL (India) Ltd. Reliance Industries Ltd. Divis Laboratories Ltd. State Bank Of India Indusind Bank Ltd. HDFC Bank Ltd. ITC Ltd. Tata Motors Ltd. Larsen & Toubro Ltd.	1.81 1.34 1.27 1.20 1.11 1.09 1.08 0.99 0.97 0.95 0.93
Infosys Ltd. ICICI Bank Ltd. GAIL (India) Ltd. Reliance Industries Ltd. Divis Laboratories Ltd. State Bank Of India Indusind Bank Ltd. HDFC Bank Ltd. ITC Ltd. Tata Motors Ltd. Larsen & Toubro Ltd. Bharat Forge Ltd.	1.81 1.34 1.27 1.20 1.11 1.09 1.08 0.99 0.97 0.95 0.93
Infosys Ltd. ICICI Bank Ltd. GAIL (India) Ltd. Reliance Industries Ltd. Divis Laboratories Ltd. State Bank Of India Indusind Bank Ltd. HDFC Bank Ltd. ITC Ltd. Tata Motors Ltd. Larsen & Toubro Ltd.	1.81 1.34 1.27 1.20 1.11 1.09 1.08 0.99 0.97 0.95 0.93
Infosys Ltd. ICICI Bank Ltd. GAIL (India) Ltd. Reliance Industries Ltd. Divis Laboratories Ltd. State Bank Of India Indusind Bank Ltd. HDFC Bank Ltd. ITC Ltd. Tata Motors Ltd. Larsen & Toubro Ltd. Bharat Forge Ltd. Sun Pharmaceutical Inds. Ltd.	1.81 1.34 1.27 1.20 1.11 1.09 1.08 0.99 0.97 0.95 0.93 0.90 0.89
Infosys Ltd. ICICI Bank Ltd. GAIL (India) Ltd. Reliance Industries Ltd. Divis Laboratories Ltd. State Bank Of India Indusind Bank Ltd. HDFC Bank Ltd. ITC Ltd. Tata Motors Ltd. Larsen & Toubro Ltd. Bharat Forge Ltd. Sun Pharmaceutical Inds. Ltd. Bosch Ltd. Housing Development Finance Corpn. Ltd. Cipla Ltd.	1.81 1.34 1.27 1.20 1.11 1.09 1.08 0.99 0.97 0.95 0.93 0.90 0.89 0.83 0.81
Infosys Ltd. ICICI Bank Ltd. GAIL (India) Ltd. Reliance Industries Ltd. Divis Laboratories Ltd. State Bank Of India Indusind Bank Ltd. HDFC Bank Ltd. ITC Ltd. Tata Motors Ltd. Larsen & Toubro Ltd. Bharat Forge Ltd. Sun Pharmaceutical Inds. Ltd. Bosch Ltd. Housing Development Finance Corpn. Ltd. Cipla Ltd. Kotak Mahindra Bank Ltd.	1.81 1.34 1.27 1.20 1.11 1.09 1.08 0.99 0.97 0.95 0.93 0.90 0.89 0.83 0.81 0.76
Infosys Ltd. ICICI Bank Ltd. GAIL (India) Ltd. Reliance Industries Ltd. Divis Laboratories Ltd. State Bank Of India Indusind Bank Ltd. HDFC Bank Ltd. ITC Ltd. Tata Motors Ltd. Larsen & Toubro Ltd. Bharat Forge Ltd. Sun Pharmaceutical Inds. Ltd. Bosch Ltd. Housing Development Finance Corpn. Ltd. Cipla Ltd.	1.81 1.34 1.27 1.20 1.11 1.09 1.08 0.99 0.97 0.95 0.93 0.90 0.89 0.83 0.81
Infosys Ltd. ICICI Bank Ltd. GAIL (India) Ltd. Reliance Industries Ltd. Divis Laboratories Ltd. State Bank Of India Indusind Bank Ltd. HDFC Bank Ltd. ITC Ltd. Tata Motors Ltd. Larsen & Toubro Ltd. Bharat Forge Ltd. Sun Pharmaceutical Inds. Ltd. Bosch Ltd. Housing Development Finance Corpn. Ltd. Cipla Ltd. Kotak Mahindra Bank Ltd. Maruti Suzuki India Ltd.	1.81 1.34 1.27 1.20 1.11 1.09 1.08 0.99 0.97 0.95 0.93 0.90 0.89 0.83 0.81 0.76 0.76
Infosys Ltd. ICICI Bank Ltd. GAIL (India) Ltd. Reliance Industries Ltd. Divis Laboratories Ltd. State Bank Of India Indusind Bank Ltd. HDFC Bank Ltd. ITC Ltd. Tata Motors Ltd. Larsen & Toubro Ltd. Bharat Forge Ltd. Sun Pharmaceutical Inds. Ltd. Bosch Ltd. Housing Development Finance Corpn. Ltd. Cipla Ltd. Kotak Mahindra Bank Ltd. Maruti Suzuki India Ltd. Hindustan Zinc Ltd. Cholamandalam Investment And Finance Co. Ltd. Petronet L N G Ltd.	1.81 1.34 1.27 1.20 1.11 1.09 1.08 0.99 0.97 0.95 0.93 0.90 0.89 0.83 0.81 0.76 0.76 0.72 0.72
Infosys Ltd. ICICI Bank Ltd. GAIL (India) Ltd. Reliance Industries Ltd. Divis Laboratories Ltd. State Bank Of India Indusind Bank Ltd. HDFC Bank Ltd. ITC Ltd. Tata Motors Ltd. Larsen & Toubro Ltd. Bharat Forge Ltd. Sun Pharmaceutical Inds. Ltd. Bosch Ltd. Housing Development Finance Corpn. Ltd. Cipla Ltd. Kotak Mahindra Bank Ltd. Maruti Suzuki India Ltd. Hindustan Zinc Ltd. Cholamandalam Investment And Finance Co. Ltd. Petronet L N G Ltd.	1.81 1.34 1.27 1.20 1.11 1.09 1.08 0.99 0.97 0.95 0.93 0.90 0.89 0.83 0.81 0.76 0.76 0.72 0.72 0.66 0.61
Infosys Ltd. ICICI Bank Ltd. GAIL (India) Ltd. Reliance Industries Ltd. Divis Laboratories Ltd. State Bank Of India Indusind Bank Ltd. HDFC Bank Ltd. ITC Ltd. Tata Motors Ltd. Larsen & Toubro Ltd. Bharat Forge Ltd. Sun Pharmaceutical Inds. Ltd. Bosch Ltd. Housing Development Finance Corpn. Ltd. Cipla Ltd. Kotak Mahindra Bank Ltd. Maruti Suzuki India Ltd. Hindustan Zinc Ltd. Cholamandalam Investment And Finance Co. Ltd. Petronet L N G Ltd. Axis Bank Ltd. Castrol India Ltd.	1.81 1.34 1.27 1.20 1.11 1.09 1.08 0.99 0.97 0.95 0.93 0.90 0.89 0.83 0.81 0.76 0.76 0.72 0.72
Infosys Ltd. ICICI Bank Ltd. GAIL (India) Ltd. Reliance Industries Ltd. Divis Laboratories Ltd. State Bank Of India Indusind Bank Ltd. HDFC Bank Ltd. ITC Ltd. Tata Motors Ltd. Larsen & Toubro Ltd. Bharat Forge Ltd. Sun Pharmaceutical Inds. Ltd. Bosch Ltd. Housing Development Finance Corpn. Ltd. Cipla Ltd. Kotak Mahindra Bank Ltd. Maruti Suzuki India Ltd. Hindustan Zinc Ltd. Cholamandalam Investment And Finance Co. Ltd. Petronet L N G Ltd.	1.81 1.34 1.27 1.20 1.11 1.09 1.08 0.99 0.97 0.95 0.93 0.90 0.89 0.83 0.81 0.76 0.76 0.72 0.72 0.66 0.61 0.60 0.55
Infosys Ltd. ICICI Bank Ltd. GAIL (India) Ltd. Reliance Industries Ltd. Divis Laboratories Ltd. State Bank Of India Indusind Bank Ltd. HDFC Bank Ltd. ITC Ltd. Tata Motors Ltd. Larsen & Toubro Ltd. Bharat Forge Ltd. Sun Pharmaceutical Inds. Ltd. Bosch Ltd. Housing Development Finance Corpn. Ltd. Cipla Ltd. Kotak Mahindra Bank Ltd. Maruti Suzuki India Ltd. Hindustan Zinc Ltd. Cholamandalam Investment And Finance Co. Ltd. Petronet L N G Ltd. Axis Bank Ltd. Castrol India Ltd. L&T Finance Holdings Ltd Bharat Financial Inclusion Ltd Bajaj Auto Ltd.	1.81 1.34 1.27 1.20 1.11 1.09 1.08 0.99 0.97 0.95 0.93 0.80 0.81 0.76 0.76 0.72 0.72 0.66 0.61 0.60 0.55 0.55
Infosys Ltd. ICICI Bank Ltd. GAIL (India) Ltd. Reliance Industries Ltd. Divis Laboratories Ltd. State Bank Of India Indusind Bank Ltd. HDFC Bank Ltd. ITC Ltd. Tata Motors Ltd. Larsen & Toubro Ltd. Bharat Forge Ltd. Sun Pharmaceutical Inds. Ltd. Bosch Ltd. Housing Development Finance Corpn. Ltd. Cipla Ltd. Kotak Mahindra Bank Ltd. Maruti Suzuki India Ltd. Hindustan Zinc Ltd. Cholamandalam Investment And Finance Co. Ltd. Petronet L N G Ltd. Axis Bank Ltd. Castrol India Ltd. L&T Finance Holdings Ltd Bharat Financial Inclusion Ltd Bajaj Auto Ltd. MRF Ltd.	1.81 1.34 1.27 1.20 1.11 1.09 1.08 0.99 0.97 0.95 0.93 0.90 0.89 0.83 0.81 0.76 0.72 0.72 0.66 0.61 0.60 0.55 0.55 0.53
Infosys Ltd. ICICI Bank Ltd. GAIL (India) Ltd. Reliance Industries Ltd. Divis Laboratories Ltd. State Bank Of India Indusind Bank Ltd. HDFC Bank Ltd. ITC Ltd. Tata Motors Ltd. Larsen & Toubro Ltd. Bharat Forge Ltd. Sun Pharmaceutical Inds. Ltd. Housing Development Finance Corpn. Ltd. Cipla Ltd. Kotak Mahindra Bank Ltd. Maruti Suzuki India Ltd. Hindustan Zinc Ltd. Cholamandalam Investment And Finance Co. Ltd. Petronet L N G Ltd. Axis Bank Ltd. Castrol India Ltd. L&T Finance Holdings Ltd Bharat Financial Inclusion Ltd Bajaj Auto Ltd. MRF Ltd. Aurobindo Pharma Ltd.	1.81 1.34 1.27 1.20 1.11 1.09 1.08 0.99 0.97 0.95 0.93 0.90 0.89 0.83 0.81 0.76 0.76 0.72 0.66 0.61 0.60 0.55 0.55 0.53 0.52 0.52 0.51
Infosys Ltd. ICICI Bank Ltd. GAIL (India) Ltd. Reliance Industries Ltd. Divis Laboratories Ltd. State Bank Of India Indusind Bank Ltd. HDFC Bank Ltd. ITC Ltd. Tata Motors Ltd. Larsen & Toubro Ltd. Bharat Forge Ltd. Sun Pharmaceutical Inds. Ltd. Bosch Ltd. Housing Development Finance Corpn. Ltd. Cipla Ltd. Kotak Mahindra Bank Ltd. Maruti Suzuki India Ltd. Hindustan Zinc Ltd. Cholamandalam Investment And Finance Co. Ltd. Petronet L N G Ltd. Axis Bank Ltd. Castrol India Ltd. L&T Finance Holdings Ltd Bharat Financial Inclusion Ltd Bajaj Auto Ltd. MRF Ltd.	1.81 1.34 1.27 1.20 1.11 1.09 1.08 0.99 0.97 0.95 0.93 0.90 0.89 0.83 0.81 0.76 0.72 0.72 0.66 0.61 0.60 0.55 0.55 0.53
Infosys Ltd. ICICI Bank Ltd. GAIL (India) Ltd. Reliance Industries Ltd. Divis Laboratories Ltd. State Bank Of India Indusind Bank Ltd. HDFC Bank Ltd. ITC Ltd. Tata Motors Ltd. Larsen & Toubro Ltd. Bharat Forge Ltd. Sun Pharmaceutical Inds. Ltd. Housing Development Finance Corpn. Ltd. Cipla Ltd. Kotak Mahindra Bank Ltd. Maruti Suzuki India Ltd. Hindustan Zinc Ltd. Cholamandalam Investment And Finance Co. Ltd. Petronet L N G Ltd. Axis Bank Ltd. Castrol India Ltd. L&T Finance Holdings Ltd Bharat Financial Inclusion Ltd Bajaj Auto Ltd. MRF Ltd. Aurobindo Pharma Ltd. Ultratech Cement Ltd.	1.81 1.34 1.27 1.20 1.11 1.09 1.08 0.99 0.97 0.95 0.93 0.90 0.89 0.83 0.81 0.76 0.76 0.72 0.72 0.66 0.61 0.60 0.55 0.55 0.55 0.55 0.55 0.55 0.55
Infosys Ltd. ICICI Bank Ltd. GAIL (India) Ltd. Reliance Industries Ltd. Divis Laboratories Ltd. State Bank Of India Indusind Bank Ltd. HDFC Bank Ltd. ITC Ltd. Tata Motors Ltd. Larsen & Toubro Ltd. Bharat Forge Ltd. Sun Pharmaceutical Inds. Ltd. Bosch Ltd. Housing Development Finance Corpn. Ltd. Cipla Ltd. Kotak Mahindra Bank Ltd. Maruti Suzuki India Ltd. Hindustan Zinc Ltd. Cholamandalam Investment And Finance Co. Ltd. Petronet L N G Ltd. Axis Bank Ltd. Castrol India Ltd. L&T Finance Holdings Ltd Bharat Financial Inclusion Ltd Bajaj Auto Ltd. MRF Ltd. Aurobindo Pharma Ltd. Ultratech Cement Ltd. Federal Bank Ltd. Glenmark Pharmaceuticals Ltd. Indian Oil Corpn. Ltd.	1.81 1.34 1.27 1.20 1.11 1.09 1.08 0.99 0.97 0.95 0.93 0.90 0.89 0.83 0.81 0.76 0.76 0.72 0.72 0.66 0.61 0.60 0.55 0.55 0.53 0.52 0.52 0.52 0.51 0.50 0.49 0.49
Infosys Ltd. ICICI Bank Ltd. GAIL (India) Ltd. Reliance Industries Ltd. Divis Laboratories Ltd. State Bank Of India Indusind Bank Ltd. HDFC Bank Ltd. ITC Ltd. Tata Motors Ltd. Bharat Forge Ltd. Sun Pharmaceutical Inds. Ltd. Bosch Ltd. Housing Development Finance Corpn. Ltd. Cipla Ltd. Kotak Mahindra Bank Ltd. Maruti Suzuki India Ltd. Hindustan Zinc Ltd. Cholamandalam Investment And Finance Co. Ltd. Petronet L N G Ltd. Axis Bank Ltd. Castrol India Ltd. L&T Finance Holdings Ltd Bharat Financial Inclusion Ltd Bajaj Auto Ltd. MRF Ltd. Aurobindo Pharma Ltd. Ultratech Cement Ltd. Federal Bank Ltd. Glenmark Pharmaceuticals Ltd. Indian Oil Corpn. Ltd. Finolex Cables	1.81 1.34 1.27 1.20 1.11 1.09 1.08 0.99 0.97 0.95 0.93 0.90 0.89 0.83 0.81 0.76 0.76 0.72 0.72 0.66 0.61 0.60 0.55 0.55 0.53 0.52 0.52 0.52 0.52 0.52 0.52 0.54 0.61 0.60 0.49 0.49 0.47 0.47
Infosys Ltd. ICICI Bank Ltd. GAIL (India) Ltd. Reliance Industries Ltd. Divis Laboratories Ltd. State Bank Of India Indusind Bank Ltd. HDFC Bank Ltd. ITC Ltd. Tata Motors Ltd. Larsen & Toubro Ltd. Bharat Forge Ltd. Sun Pharmaceutical Inds. Ltd. Bosch Ltd. Housing Development Finance Corpn. Ltd. Cipla Ltd. Kotak Mahindra Bank Ltd. Maruti Suzuki India Ltd. Hindustan Zinc Ltd. Cholamandalam Investment And Finance Co. Ltd. Petronet L N G Ltd. Axis Bank Ltd. Castrol India Ltd. L&T Finance Holdings Ltd Bharat Financial Inclusion Ltd Bajaj Auto Ltd. MRF Ltd. Aurobindo Pharma Ltd. Ultratech Cement Ltd. Federal Bank Ltd. Glenmark Pharmaceuticals Ltd. Indian Oil Corpn. Ltd.	1.81 1.34 1.27 1.20 1.11 1.09 1.08 0.99 0.97 0.95 0.93 0.90 0.89 0.83 0.81 0.76 0.76 0.72 0.72 0.66 0.61 0.60 0.55 0.55 0.53 0.52 0.52 0.52 0.51 0.50 0.49 0.49
Infosys Ltd. ICICI Bank Ltd. GAIL (India) Ltd. Reliance Industries Ltd. Divis Laboratories Ltd. State Bank Of India Indusind Bank Ltd. HDFC Bank Ltd. ITC Ltd. Tata Motors Ltd. Bharat Forge Ltd. Sun Pharmaceutical Inds. Ltd. Bosch Ltd. Housing Development Finance Corpn. Ltd. Cipla Ltd. Kotak Mahindra Bank Ltd. Maruti Suzuki India Ltd. Hindustan Zinc Ltd. Cholamandalam Investment And Finance Co. Ltd. Petronet L N G Ltd. Axis Bank Ltd. Castrol India Ltd. L&T Finance Holdings Ltd Bharat Financial Inclusion Ltd Bajaj Auto Ltd. MRF Ltd. Aurobindo Pharma Ltd. Ultratech Cement Ltd. Federal Bank Ltd. Glenmark Pharmaceuticals Ltd. Indian Oil Corpn. Ltd. Finolex Cables Muthoot Finance Ltd.	1.81 1.34 1.27 1.20 1.11 1.09 1.08 0.99 0.97 0.95 0.93 0.90 0.89 0.83 0.81 0.76 0.76 0.72 0.72 0.66 0.61 0.60 0.55 0.55 0.53 0.52 0.52 0.52 0.52 0.52 0.51 0.50 0.49 0.49 0.47 0.47

PNB Housing Finance Limited

Tata Steel Ltd.	0.41
ITD Cementation India Limited	0.41
Hindustan Petroleum Corpn. Ltd.	0.39
S.P. Apparels Limited	0.35
Nbcc India Limited	0.31
Mahindra And Mahindra Financial Services Ltd.	0.30
Mahanagar Gas Ltd	0.24
Tech Mahindra Ltd.	0.21
Shoppers Stop Ltd.	0.20
Grasim Industries Ltd.	0.19
Escorts Limited	0.18
Sonata Software Ltd	0.18
Sun Tv Network Ltd.	0.16
PTC India Financial Services	0.12
Ratnamani Metals & Tubes Limited	0.05
6% Zee Telefilms 2022	0.03
MMI, Deposits, CBLO & Others	3.33
HDB Financial Services Ltd 2017	0.62
Birla Sunlife Mutual Fund	0.27
UTI Mutual Fund	0.22
DSP Blackrock Mutual Fund	0.13
SBI Mutual Fund	0.04
Cash & Cash Equivalent	2.05