

LIFE INSURANCE





PROTECTING INVESTING FINANCING ADVISING

Index	Page No.
Market Outlook	1
Fund Management Details	3
Investment Performance	4
Liquid Plus	6
Assure Fund	7
Income Advantage Fund	8
Income Advantage Guaranteed Fund	9
Protector Fund	10
Builder Fund	11
Balancer Fund	12
Enhancer Fund	13
Creator Fund	14
Magnifier Fund	15
Maximiser Fund	16
Maximiser Guaranteed Fund	17
Super 20 Fund	18
Multiplier Fund	19
Pure Equity Fund	20
Value & Momentum Fund	21
Capped Nifty Index Fund	22
Asset Allocation Fund	23
MNC Fund	24
Platinum Plus II Fund	25
Platinum Plus III Fund	26
Platinum Plus IV Fund	27
Platinum Premier Fund	28
Platinum Advantage Fund	29
Foresight Single Pay Fund	30
Foresight 5 Pay Fund	31
Titanium I Fund	32
Titanium II Fund	33
Titanium III Fund	34
Pension Nourish Fund	35
Pension Growth Fund	36
Pension Enrich Fund	37
Annexure	38

Market Update

Economy Review

The key events in the month were -

Domestic Factors

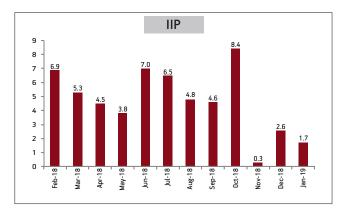
- a) RBI Bi-Monthly Policy: RBI in its bi-monthly policy on 4th April'19 has cut repo rate by 25bps to 6.00%. Reverse repo and MSF cut by 25bps each to 5.75% and 6.25% respectively. RBI has maintained a 'neutral' stance.
- b) Credit Growth: Overall bank credit growth came in at 13.2% in February'19 driven by NBFC and retail segment.
- c) Trade Deficit: Trade deficit in February'19 reduced to US\$9.6 bn from US\$14.7 bn in January'19, best since September'17. Exports grew 2.4% and imports contracted by 5.4% in February'19.
- d) Core Industry Growth: Eight core industries output rises 2.1% in February'19 Vs 1.7% in January'19.
- e) Manufacturing PMI: Manufacturing PMI moderated to 52.6 in March'19 from 54.6 in February'19.

Global Factors

- a) US PMI: The ISM Manufacturing PMI in the US rose to 55.3 in March'19 vs 54.2 in February'19. Faster increases were seen for new orders, production and employment.
- b) US-China trade talks: As per the US President trade talks with China were going very well. The talks are set to resume again in Washington led by Vice Premier Liu He.
- c) China PMI: The Manufacturing Purchasing Managers Index (PMI) came in at 50.8 for March'19. Manufacturing activity in China expanded unexpectedly in March at its fastest pace in eight months.
- d) Crude Oil: Crude oil prices have risen 27% in CYTD on production cuts by OPEC and Russia as well as disruption in supplies due to US sanctions on exports from Venezuela.

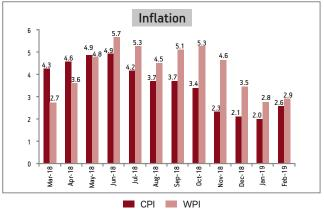
Domestic macro economic data.

On the economy front, IIP slowed down to 1.7% in January'19 vs 2.6% in December'18. This was led by slowdown in manufacturing, electricity and capital goods, whereas construction sector witnessed strong growth.



Source: Tradingeconomics.com

Inflation-CPI rose to 2.6% in February'19 against downward revision of 2.0% in January'19. WPI came in at 2.9% in February'19 vs 2.8% in January'19.



Source: Tradingeconomics.com

Outlook for Equities

In March, Nifty rose 7.7% post Pulwama attack retaliation and also opinion polls indicating that BJP will retain power. On the global front, US-China trade talks continued to show positive undertone with pick up in manufacturing activity in China. On the geo-political front tensions reduced between India and Pakistan. Election Commission announced the polling dates for 17th Lok Sabha to be conducted in 7 phases from 11th April to 19th May with results to be announced on 23rd May. While there has been some slowdown on the consumption front reflecting in Auto and Consumer durables sales, industrial recovery seems to be on track due to government spends in certain pockets like roads, railways, defense, metros and affordable housing.

FIIs remained net buyers in the month of March'19. They bought around \$4.8 bn in March'19 taking the YTD total to \$7.1 bn. While, DIIs remained sellers with total outflow of \$2.0 bn in March'19, the YTD total standing at net outflows of \$1.8 bn.

Markets currently trades at 18.7x, one-year forward earnings, slightly higher than its 10-year average as macro-economic concerns ease with earnings growth recovery in sight. India's economic growth is expected to remain strong with RBI reduced its growth forecast to 7.2% for FY20 and reducing inflation target. We expect earnings growth of over 20% for FY20 driven by traction in core industries like cement, steel, capital goods & construction along-with corporate banks. Investors in equity funds can continue to invest for long-term as corporate earnings are expected to revive from the current levels.



INDEX	29-Mar-19	28-Feb-19	% Change	
Nifty	11623.90	10792.50	7.70%	
Sensex	38672.91	35867.44	7.82%	
BSE 100	11809.19	10988.69	7.47%	
Dow Jones	25928.68	25916.00	0.05%	
Nikkei	21205.81	21385.16	-0.84%	
Hang Seng	29051.36	28633.18	1.46%	
Nasdaq	7729.32	7532.53	2.61%	

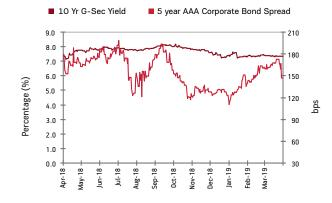
Outlook for Debt

April marks the first MPC of the financial year which just about met the expectations of the market. Given the backdrop of softer growth both domestically and globally room for further easing likely. Rate cuts will be data dependent but RBI has reduced inflation and growth target for FY20.

Durable liquidity measures such as OMO are unlikely to be conducted in H1FY20 which would lead to yields initially remaining under pressure as H1 supply hits market. RBI conducted OMO's of Rs. 2.99 tn in FY19. Liquidity though slipped to a negative of Rs 1.50 tn in end March, Q1FY20 is likely to see lower liquidity deficit.

Growth and inflation mix point towards lower readings in conjunction with global backdrop. Risks though remain in form of crude prices inching higher (up 27% in CYTD) and prediction of below normal monsoon.

Yield on the 10 year Government bond, had declined to 7.35% from 7.41% in the month of March. In the near term, we expect yields to be in the range of 7.20% to 7.50%. Corporate bond spread over G-sec is at 80bps declined from 100bps earlier with likelihood of moving towards 65bps.



Key Indices	29-Mar-19	28-Feb-19	% Change		
10 Year G-Sec	7.35%	7.41%	-0.82%		
5 Year G-Sec	6.93%	7.09%	-2.31%		
90 Day T Bill	6.14%	6.40%	-4.23%		
364 Day T-Bill	6.31%	6.51%	-3.17%		
Call Rates	6.24%	6.26%	-0.32%		

Fund Management Details

Debt Funds	SFIN No	Fund Manager
Liquid Plus	ULIF02807/10/11BSLLIQPLUS109	Ms. Richa Sharma
Assure Fund	ULIF01008/07/05BSLIASSURE109	Ms. Richa Sharma
Income Advantage Fund	ULIF01507/08/08BSLIINCADV109	Ms. Richa Sharma
Income Advantage Guaranteed Fund	ULIF03127/08/13BSLIINADGT109	Ms. Richa Sharma

Balanced Funds	SFIN No	Fund Manager				
Dataneca i anas	SI IIV NO	Equity	Debt			
Protector Fund	ULIF00313/03/01BSLPROTECT109	Mr. Sandeep Jain	Ms. Richa Sharma			
Builder Fund	ULIF00113/03/01BSLBUILDER109	Mr. Sandeep Jain	Ms. Richa Sharma			
Balancer Fund	ULIF00931/05/05BSLBALANCE109	Mr. Sandeep Jain	Ms. Richa Sharma			
Enhancer Fund	ULIF00213/03/01BSLENHANCE109	Mr. Deven Sangoi	Ms. Richa Sharma			
Creator Fund	ULIF00704/02/04BSLCREATOR109	Mr. Trilok Agarwal	Ms. Richa Sharma			

Equity Funds	SFIN No	Fund Manager				
	5 13	Equity	Debt			
Magnifier Fund	ULIF00826/06/04BSLIIMAGNI109	Mr. Deven Sangoi	Ms. Richa Sharma			
Maximiser Fund	ULIF01101/06/07BSLIINMAXI109	Mr. Sameer Mistry	-			
Maximiser Guaranteed Fund	ULIF03027/08/13BSLIMAXGT109	9 Mr. Sameer Mistry				
Super 20 Fund	ULIF01723/06/09BSLSUPER20109	Mr. Sameer Mistry	-			
Multiplier Fund	ULIF01217/10/07BSLINMULTI109	Mr. Bhaumik Bhatia	-			
Pure Equity Fund	ULIF02707/10/11BSLIPUREEQ109	Mr. Trilok Agarwal	-			
Value & Momentum Fund	ULIF02907/10/11BSLIVALUEM109	Mr. Sandeep Jain	-			
Capped Nifty Index Fund	ULIF03530/10/14BSLICNFIDX109	Mr. Deven Sangoi	-			
MNC Fund	ULIF03722/06/18ABSLIMUMNC109	Mr. Trilok Agarwal	Ms. Richa Sharma			

	Asset allocation Fund	SFIN No	Fund Manager			
7.000c anocación i ana	5	Equity	Debt			
	Asset Allocation Fund	ULIF03430/10/14BSLIASTALC109	Mr. Trilok Agarwal	Ms. Richa Sharma		

Pension Funds	SFIN No	Fund Manager			
		Equity	Debt		
Pension Nourish Fund	ULIF00604/03/03BSLNOURISH109	Mr. Sandeep Jain	Ms. Richa Sharma		
Pension Growth Fund	ULIF00504/03/03BSLIGROWTH109	Mr. Deven Sangoi	Ms. Richa Sharma		
Pension Enrich Fund	ULIF00404/03/03BSLIENRICH109	Mr. Trilok Agarwal	Ms. Richa Sharma		

Guaranteed NAV Funds	SFIN No	Fund Manager			
		Equity	Debt		
Platinum Plus II Fund	ULIF01425/02/08BSLIIPLAT2109	Mr. Deven Sangoi	Ms. Richa Sharma		
Platinum Plus III Fund	ULIF01628/04/09BSLIIPLAT3109	Mr. Deven Sangoi	Ms. Richa Sharma		
Platinum Plus IV Fund	ULIF01816/09/09BSLIIPLAT4109	Mr. Deven Sangoi	Ms. Richa Sharma		
Platinum Premier Fund	ULIF02203/02/10BSLPLATPR1109	Mr. Deven Sangoi	Ms. Richa Sharma		
Platinum Advantage Fund	ULIF02408/09/10BSLPLATADV109	Mr. Deven Sangoi	Ms. Richa Sharma		
Foresight Single Pay Fund	ULIF02610/02/11BSLFSITSP1109	Mr. Deven Sangoi	Ms. Richa Sharma		
Foresight 5 Pay Fund	ULIF02510/02/11BSLFSIT5P1109	Mr. Deven Sangoi	Ms. Richa Sharma		
Titanium I Fund	ULIF01911/12/09BSLITITAN1109	Mr. Deven Sangoi	Ms. Richa Sharma		
Titanium II Fund	ULIF02011/12/09BSLITITAN2109	Mr. Deven Sangoi	Ms. Richa Sharma		
Titanium III Fund	ULIF02111/12/09BSLITITAN3109	Mr. Deven Sangoi	Ms. Richa Sharma		

Fund Manager	No. of Funds Managed							
	Debt Fund	Balanced Fund	Equity Fund	Asset allocation fund	Guaranteed NAV Fund	Pension Fund		
Mr. Deven Sangoi	-	1	2	-	10	1		
Mr. Sameer Mistry	-	-	3	-	-	-		
Mr. Trilok Agarwal	-	1	2	1	-	1		
Mr. Sandeep Jain	-	3	1	-	-	1		
Mr. Bhaumik Bhatia	-	-	1	-	-	-		
Ms. Richa Sharma	4 5 2 1		1	10	3			

Performance at a glance as on 31st March 2019

Individual Funds

Figures in percentage (%)

Returns	Period	Liquid Plus	ВМ	Assure	ВМ	Income Advantage	ВМ	Income Advantage Guarantee	вм	Protector	ВМ
	1 month	0.68	0.58	1.19	1.18	2.07	1.43	1.97	1.40	2.21	2.11
Absolute	3 months	1.83	1.57	2.44	2.21	2.36	1.64	2.47	1.56	2.73	2.05
	6 months	3.74	3.25	5.29	4.96	7.54	5.62	7.29	5.43	7.28	5.87
	1 Year	7.11	6.43	7.83	6.35	7.98	5.71	7.62	5.34	7.78	6.27
	2 Years	6.70	6.04	7.14	5.67	6.53	5.00	6.17	4.63	6.62	5.48
	3 Years	6.91	6.00	7.44	6.40	7.74	6.33	7.23	5.96	8.28	7.12
CAGR	4 Years	7.06	6.21	7.56	6.61	7.48	6.49	7.15	6.12	7.53	6.68
	5 Years	7.32	6.52	7.89	7.10	8.88	7.61	8.43	7.23	9.30	8.01
	Since Inception	7.51	6.97	8.79	6.94	9.72	7.30	8.49	7.32	8.46	7.40

Returns	Period	Builder	ВМ	Balancer	ВМ	Enhancer	ВМ	Creator	ВМ	Magnifier	ВМ
	1 month	2.91	2.68	3.08	2.94	3.89	3.23	4.68	4.37	6.79	6.31
Absolute	3 months	3.17	2.44	3.08	2.56	3.25	2.76	4.03	3.53	4.85	4.84
	6 months	7.00	5.81	7.72	5.64	6.36	5.60	6.78	5.46	4.44	4.93
	1 Year	8.35	6.90	9.06	6.90	7.34	7.21	9.61	8.38	7.90	10.17
	2 Years	7.24	6.08	7.94	6.08	6.91	6.37	8.71	7.50	10.03	9.31
CACD	3 Years	9.47	7.86	9.59	7.92	9.20	8.29	11.87	9.70	13.95	11.90
CAGR	4 Years	8.26	6.83	8.21	6.59	7.45	6.65	8.30	6.84	8.38	6.72
	5 Years	10.43	8.38	10.47	8.26	9.57	8.43	11.55	9.08	12.54	9.74
	Since Inception	10.14	8.26	9.94	7.91	10.91	9.12	11.97	9.29	12.86	12.09

Returns	Period	Maximiser		Maximiser Guarantee		вм	Multiplier	вм	Pure Equity	Value Momentum	ВМ	Capped Nifty Index	Asset Allocation	MNC
	1 month	7.65	6.65	7.63	7.78	6.97	9.16	8.20	6.50	8.03	6.65	6.55	3.16	1.59
Absolute	3 months	5.55	5.03	4.67	6.48	6.30	4.50	1.78	3.21	3.81	5.03	5.63	2.94	-
	6 months	6.50	5.02	4.68	6.00	5.70	7.79	5.42	4.02	1.38	5.02	3.59	7.11	-
	1 Year	9.59	10.37	9.57	16.34	14.65	-2.07	-2.93	3.18	-8.99	10.36	12.71	7.99	-
	2 Years	11.08	9.49	10.26	12.60	11.91	8.66	2.06	8.30	-2.56	9.49	11.08	9.19	-
CAGR	3 Years	15.30	12.25	13.26	15.16	12.67	18.00	10.62	14.12	11.48	12.25	13.48	12.86	-
CAGR	4 Years	8.02	6.61	7.82	8.63	6.80	12.92	7.24	9.52	6.63	6.60	-	-	-
	5 Years	13.12	9.95	11.46	12.10	9.58	20.15	13.76	16.59	12.62	9.95	-	-	-
	Since Inception	9.76	7.63	12.17	11.88	9.11	11.82	6.77	16.22	11.52	10.38	10.83	11.44	18.65

E. IN.			OFIN				
Fund Name	Weightage	Index	Weightage	Index	Weightage	Index	SFIN
Liquid Plus	-	-	-	-	100%	Crisil Liquid Fund Index	ULIF02807/10/11BSLLIQPLUS109
Assure	-	-	100%	Crisil Short Term Bond Fund Index	-	-	ULIF01008/07/05BSLIASSURE109
Income Advantage	-	-	80%	Crisil Composite Bond Fund Index	20%	Crisil Liquid Fund Index	ULIF01507/08/08BSLIINCADV109
Income Advantage Guaranteed	-	-	80%	Crisil Composite Bond Fund Index	20%	Crisil Liquid Fund Index	ULIF03127/08/13BSLIINADGT109
Protector	10%	BSE 100	80%	Crisil Composite Bond Fund Index	10%	Crisil Liquid Fund Index	ULIF00313/03/01BSLPROTECT109
Builder	20%	BSE 100	70%	Crisil Composite Bond Fund Index	10%	Crisil Liquid Fund Index	ULIF00113/03/01BSLBUILDER109
Balancer	25%	BSE 100	65%	Crisil Composite Bond Fund Index	10%	Crisil Liquid Fund Index	ULIF00931/05/05BSLBALANCE109
Enhancer	30%	BSE 100	60%	Crisil Composite Bond Fund Index	10%	Crisil Liquid Fund Index	ULIF00213/03/01BSLENHANCE109
Creator	50%	BSE 100	40%	Crisil Composite Bond Fund Index	10%	Crisil Liquid Fund Index	ULIF00704/02/04BSLCREATOR109
Magnifier	85%	BSE 100	-	-	15%	Crisil Liquid Fund Index	ULIF00826/06/04BSLIIMAGNI109
Maximiser	90%	BSE 100	-	-	10%	Crisil Liquid Fund Index	ULIF01101/06/07BSLIINMAXI109
Maximiser Guaranteed	-	-	-	-	-	-	ULIF03027/08/13BSLIMAXGT109
Super 20	90%	BSE Sensex	-	-	10%	Crisil Liquid Fund Index	ULIF01723/06/09BSLSUPER20109
Multiplier	90%	Nifty Midcap 100	-	-	10%	Crisil Liquid Fund Index	ULIF01217/10/07BSLINMULTI109
Pure Equity	-	-	-	-	-	-	ULIF02707/10/11BSLIPUREEQ109
Value & Momentum	90%	BSE 100	-	-	10%	Crisil Liquid Fund Index	ULIF02907/10/11BSLIVALUEM109
Asset Allocation	-	-	-	-	-	-	ULIF03430/10/14BSLIASTALC109
MNC	-	-	-	-	-	-	ULIF03722/06/18ABSLIMUMNC109
Capped Nifty Index	-	-	-	-	-	-	ULIF03530/10/14BSLICNFIDX109

Disclaimer:

This document is issued by ABSLI. While all reasonable care has been taken in preparing this document, no responsibility or liability is accepted for errors of fact or for any opinion expressed herein. This document is for information purposes only. It does not constitute any offer, recommendation or solicitation to any person to enter into any transaction or adopt any investment strategy, nor does it constitute any prediction of likely future movements in NAVs. Past performance is not necessarily indicative of future performance. We have reviewed the report, and in so far as it includes current or historical information, it is believed to be reliable though its accuracy or completeness cannot be guaranteed. Neither Aditya Birla Sun Life Insurance Company Limited, nor any person connected with it, accepts any liability arising from the use of this document. You are advised to make your own independent judgment with respect to any matter contained herein. The investment risk in investment portfolio is borne by the policyholder. The name of the funds do not in any way indicate their quality, future prospects or returns. The premium paid in unit linked life insurance policies are subject to investment risk associated with capital markets and the unit price of the units may go up or down based on the performance of investment find and factors influencing the capital market and the policyholder is responsible for his/her decisions Insurance is the subject matter of solicitation.

BEWARE OF SPURIOUS PHONE CALLS AND FICTITIOUS/FRAUDULENT OFFERS: IRDA clarifies to public that IRDA or its officials do not involve inactivities like sale of any kind of insurance or financial products nor invest premiums. IRDA does not announce any bonus. Public receiving such phone calls are requested to lodge a police complaint along with details of phone call, number.

Performance at a glance as on 31st March 2019

Guaranteed NAV Funds

Figures in percentage (%)

Returns	Period	Platinum Plus II	Platinum Plus III	Platinum Plus IV	Platinum Premier	Platinum Advantage
	1 month	0.39	0.49	1.31	1.64	2.50
Absolute	3 months	1.20	1.46	1.94	1.82	2.99
	6 months	-0.99	0.13	1.11	1.85	3.79
	1 Year	4.09	4.93	5.71	5.75	7.17
	2 Years	5.31	5.77	6.15	6.11	6.95
04.00	3 Years	7.24	7.69	8.05	8.06	8.80
CAGR	4 Years	5.09	5.23	5.29	4.94	5.30
	5 Years	8.96	9.14	9.35	9.30	9.97
	Since Inception	10.76	8.72	7.83	8.11	7.37

Returns	Period	Foresight - Single Pay	Foresight - 5 Pay	Titanium I	Titanium II	Titanium III
	1 month	2.77	3.05	2.01	2.91	3.77
Absolute	3 months	3.18	3.30	2.38	2.72	3.51
	6 months	4.80	4.78	1.59	1.89	2.33
	1 Year	7.83	7.52	7.06	7.23	8.42
	2 Years	7.58	7.00	6.93	6.95	7.90
0400	3 Years	9.75	8.88	8.74	8.83	9.74
CAGR	4 Years	5.71	5.96	5.94	5.75	6.53
	5 Years	9.71	9.12	10.11	9.97	9.96
	Since Inception	8.71	7.47	8.40	8.31	7.48

Pension Funds

Figures in percentage (%)

Returns	Period	Pension - Nourish	ВМ	Pension - Growth	вм	Pension - Enrich	вм
	1 month	2.29	2.11	2.86	2.68	3.81	3.51
Absolute	3 months	2.82	2.05	2.94	2.44	3.46	2.95
	6 months	6.98	5.87	6.65	5.81	6.82	5.57
	1 Year	7.98	6.27	8.55	6.90	8.50	7.51
	2 Years	6.77	5.48	8.02	6.08	7.69	6.66
CAGR	3 Years	8.27	7.12	10.02	7.86	10.76	8.64
CAGR	4 Years	7.68	6.68	8.60	6.83	8.58	6.71
	5 Years	9.45	8.01	10.52	8.38	11.34	8.60
	Since Inception	8.33	7.35	10.12	8.40	11.37	9.71

Fund Name			o Elvi				
rund Name	Weightage	Index	Weightage	Index	Weightage	Index	SFIN
Platinum Plus II	- 1	-	- 1	-	-	-	ULIF01425/02/08BSLIIPLAT2109
Platinum Plus III	-	-	-	-	-	-	ULIF01628/04/09BSLIIPLAT3109
Platinum Plus IV	-	-	-	-	-	-	ULIF01816/09/09BSLIIPLAT4109
Platinum Premier	-	-	-	-	-	-	ULIF02203/02/10BSLPLATPR1109
Platinum Advantage	-	-	-	-	-	-	ULIF02408/09/10BSLPLATADV109
Foresight - Single Pay	-	-	-	-	-	-	ULIF02610/02/11BSLFSITSP1109
Foresight - 5 Pay	-	-	-	-	-	-	ULIF02510/02/11BSLFSIT5P1109
Titanium I	-	-	-	-	-	-	ULIF01911/12/09BSLITITAN1109
Titanium II	-	-	-	-	-	-	ULIF02011/12/09BSLITITAN2109
Titanium III	-	-	-	-	-	-	ULIF02111/12/09BSLITITAN3109
Pension Nourish	10%	BSE 100	80%	Crisil Composite Bond Fund Index	10%	Crisil Liquid Fund Index	ULIF00604/03/03BSLNOURISH109
Pension Growth	20%	BSE 100	70%	Crisil Composite Bond Fund Index	10%	Crisil Liquid Fund Index	ULIF00504/03/03BSLIGROWTH109
Pension Enrich	35%	BSE 100	55%	Crisil Composite Bond Fund Index	10%	Crisil Liquid Fund Index	ULIF00404/03/03BSLIENRICH109

Disclaimer

This document is issued by ABSLI. While all reasonable care has been taken in preparing this document, no responsibility or liability is accepted for errors of fact or for any opinion expressed herein. This document is for information purposes only, It does not constitute any offer, recommendation or solicitation to any person to enter into any transaction or adopt any investment strategy, nor does it constitute any prediction of likely future movements in NAVs. Past performance is not necessarily indicative of future performance. We have reviewed the report, and in so far as it includes current or historical information, it is believed to be reliable though its accuracy or completeness cannot be guaranteed. Neither Aditya Birla Sun Life Insurance Company Limited, nor any person connected with it, accepts any liability arising from the use of this document. You are advised to make your own independent judgment with respect to any matter contained herein. The investment risk in investment portfolio is bome by the policyholder. The name of the funds do not in any way indicate their quality, future prospects or returns. The premium paid in unit linked life insurance policies are subject to investment risk associated with capital markets and the unit price of the units may go up or down based on the performance of investment fund and factors influencing the capital market and the policyholder is responsible for his/her decisions Insurance is the subject matter of solicitation.

BEWARE OF SPURIOUS PHONE CALLS AND FICTITIOUS/FRAJUDILENT OFFERS: IRDA clarifies to public that IRDA or its officials do not involve inactivities like sale of any kind of insurance or financial products nor invest premiums. IRDA does not announce any bonus. Public receiving such phone calls are requested to lodge a police complaint along with details of phone call, number.

Date of Inception: 09-Mar-12

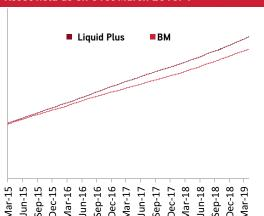
OBJECTIVE: To provide superior risk-adjusted returns with low volatility at a high level of safety and liquidity through investments in high quality short term fixed income instruments – upto one year maturity.

STRATEGY: Fund will invest in high quality short-term fixed income instruments – upto one year maturity. The endeavour will be to optimize returns while providing liquidity and safety with very low risk profile.

NAV as on 31st March 2019: ₹16.6747

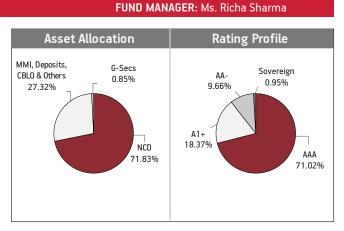
BENCHMARK: Crisil Liquid Fund Index

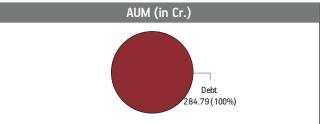
Asset held as on 31st March 2019: ₹284.79 Cr



2 , 0, 0, 5 , 0, 0, 5 , 0, 0, 5	
SECURITIES	Holding
GOVERNMENT SECURITIES	0.85%
364 Days Tbill (MD 10/10/2019)	0.85%

CORPORATE DEBT	71.83%
8.90% Steel Authority Of India (MD 01/05/2019)	
Call FR 01/05	7.05%
8.12% ONGC Mangalore Petrochemicals Limited	
NCD (MD 10/06/2019)	6.18%
8.50% Nuclear Power Corpn NCD (MD 16/11/2019)	6.02%
7.65% IRFC NCD (MD 30/07/2019)	4.56%
7.85% NABARD NCD (MD 31/05/2019)	4.56%
9.30% Power Grid Corp (04/09/19)	3.88%
8.7110% HDB Financial Services Limited NCD	
(MD 18/02/2021)	3.58%
8.35% LIC Housing Finance Ltd.NCD (MD 18/10/2019)	
NCD TR 272	3.53%
7.85% Power Finance Corporation Ltd NCD (MD 15/04/2019)	3.51%
7.57% Ultratech Cement Ltd NCD (MD 13/08/2019)	3.51%
Other Corporate Debt	25.46%
MMI, Deposits, CBLO & Others	27.32%





Maturity (in years)	0.42				
Yield to Maturity	7.85%				
Modified Duration	0.17				
Maturity Profile					
100.00 %					

Fund Update:

The average maturity of the fund has slightly increased at $0.42~\rm years$ from $0.38~\rm years$ on a MOM basis.

Less than 2 years

Liquid plus fund continues to be predominantly invested in highest rated fixed income instruments.

About The Fund Date of Inception: 12-Sep-05

OBJECTIVE: To provide capital conservation at a high level of safety and liquidity through judicious investments in high quality short-term debt.

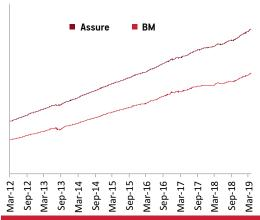
STRATEGY: To generate better return with low level of risk through investment into fixed interest securities having short-term maturity profile.

NAV as on 31st March 2019: ₹ 31.3217

BENCHMARK: Crisil Short Term Bond Fund Index

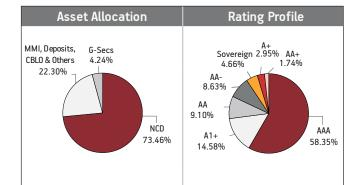
FUND MANAGER: Ms. Richa Sharma

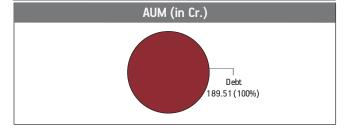
Asset held as on 31st March 2019: ₹189.51 Cr



SECURITIES	Holding
GOVERNMENT SECURITIES	4.24%
364 Days TBill (MD 20/09/2019) 9.23% State Developement -Gujrat 2022 (MD 30/03/2022) 9.14% State Developement -Andhra Pradesh 2022	2.56% 1.03%
(MD 25/04/2022)	0.65%

CORPORATE DEBT	73.46%
8.90% Steel Authority Of India (MD 01/05/2019)	
Call FR 01/05	5.01%
7.90% Nirma Ltd NCD SR III (MD 28/02/2020)	4.22%
8.12% ONGC Mangalore Petrochemicals Ltd	
NCD (MD 10/06/2019)	3.69%
HDB Financial Services Ltd SRS 124 ZCB MD 29/10/2021	2.87%
10.90% AU Small Finance Bank Ltd NCD (MD 30/05/2025)	2.84%
9.10% Fullerton India Credit Co.Ltd.NCD (15/12/2021)	
S-68 Opt-II	2.73%
8.60% ONGC Petro Additions Ltd NCD (MD 11/03/2022)	2.71%
8.25% Indian Railway Fin Corp NCD (MD 28/02/2024)	2.69%
9.75% U.P.Power Corp Series B (MD 20/10/20)	2.69%
8.30% GAIL (India) Ltd. NCD 2015-SRS-1(A) (MD 23/02/20)	2.68%
Other Corporate Debt	41.33%
MMI. Deposits. CBLO & Others	22.30%





Maturity (iii years)	1.01
Yield to Maturity	7.77%
Modified Duration	1.26



Fund Update:

The average maturity of the fund has slightly decreased to 1.61 years from $1.76\,\mathrm{years}$ on a MOM basis.

Assure fund continues to be predominantly invested in highest rated fixed income instruments.

About The Fund Date of Inception: 22-Aug-08

OBJECTIVE: To provide capital preservation and regular income, at a high level of safety over a medium term horizon by investing in high quality debt instruments

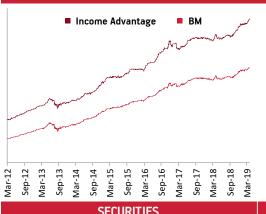
STRATEGY: To actively manage the fund by building a portfolio of fixed income instruments with medium term duration. The fund will invest in government securities, high rated corporate bonds, high quality money market instruments and other fixed income securities. The quality of the assets purchased would aim to minimize the credit risk and liquidity risk of the portfolio. The fund will maintain reasonable level of liquidity.

NAV as on 31st March 2019: ₹ 26.7642

BENCHMARK: Crisil Composite Bond Fund Index & Crisil Liquid Fund Index

Asset held as on 31st March 2019: ₹ 663.55 Cr

FUND MANAGER: Ms. Richa Sharma



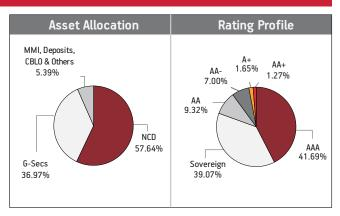
Mar-12	Sep-12 -	Mar-13 -	Sep-13 -	Mar-14 -	Sep-14 -	Mar-15 -	Sep-15 -	Mar-16	Sep-16 -	Mar-17 -	Sep-17 -	Mar-18 -	Sep-18 -	Mar-19 -	
					9	SEC	URI	TIE	S						Holding
	GOVERNMENT SECURITIES						36.97%								
7	.95%	6 GO	I 20	32 (28/0	08/2	032)							6.97%
7	.61%	6 GO	1 20	30 (MD	09/0	15/2	030))						5.30%
7	.88%	6 GO	120	30 (MD	19/0	3/2	030))						3.86%
8	8.15% State Developement Loan-Tamilnadu 2028														
(1	(MD 09/05/2028)					3.79%									
٧.			6.79% GOI 2027 (MD 15/05/2027)												
,	.79%	6 GO	1 20	27 (MD	15/0	15/2	027)						3.62%
6	.79% 64 D)						3.62% 3.22%

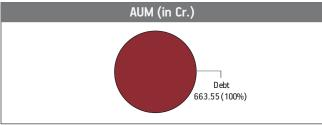
8.24% GOI 2033 (MD 10/11/2033)

7.59% GOI 2029 (MD 20/03/2029)

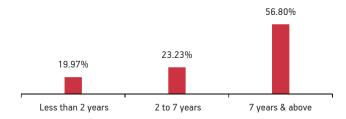
7.17% GOI 2028 (MD 08/01/2028)

MMI, Deposits, CBLO & Others	5.39%
Other Corporate Debt	22.34%
8.05% NTPC Ltd NCD (MD 05/05/2026)-Series 60	2.24%
LIC Housing Finance Ltd. TR 363 ZCB (MD 25/02/2020)	2.37%
10.90% AU Small Finance Bank Ltd NCD (MD 30/05/2025)	2.43%
HDFC Ltd. ZCB (MD 10/05/2021)Series P-010	2.90%
LIC Housing Finance Ltd. ZCB Opt-1 (MD 25/03/2021)	3.15%
8.30% NTPC Ltd NCD (MD 15/01/2029) Series 67	3.79%
8.45% IRFC NCD (MD 04/12/2028)	3.82%
9.05 HDFC Ltd. NCD Series U-001 (MD 16/10/2028)	3.97%
2% Tata Steel Ltd NCD (MD 23/04/2022)	4.30%
9.05% Reliance Industries Ltd NCD (MD 17/10/2028)	6.35%
CORPORATE DEBT	57.64%
Other Government Securities	3.75%





Maturity (in years)	7.09
Yield to Maturity	7.88%
Modified Duration	4.73
Maturity Profi	le



Fund Update:

Exposure to G-secs has slightly increased to 36.97% from 36.16% and MMI has slightly increased to 5.39% from 5.06% on a MOM basis.

Income Advantage fund continues to be predominantly invested in highest rated fixed income instruments.

Refer annexure for complete portfolio details.

1.73%

1.51%

1.48%

Holding

About The Fund Date of Inception: 01-Jan-14

OBJECTIVE: To provide capital preservation and regular income, at a high level of safety over a medium term horizon by investing in high quality debt

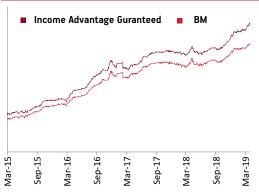
STRATEGY: To actively manage the fund by building a portfolio of fixed income instruments with medium term duration. The fund will invest in government securities, high rated corporate bonds, high quality money market instruments and other fixed income securities. The quality of the assets purchased would aim to minimize the credit risk and liquidity risk of the portfolio. The fund will maintain reasonable level of liquidity.

NAV as on 31st March 2019: ₹15.3320

BENCHMARK: Crisil Composite Bond Fund Index & Crisil Liquid Fund Index

Asset held as on 31st March 2019: ₹160.43 Cr

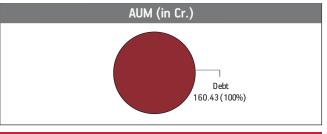
FUND MANAGER: Ms. Richa Sharma



			لكرا	\-_\ \-_\		mar Au		gund.
Mar-15	Sep-15-	Mar-16	Sep-16-	Mar-17	Sep-17-	Mar-18	Sep-18	Mar-19
	SECURITIES							

Asset Allocation	Rating Profile
MMI, Deposits, CBLO & Others 2.54% NCD 57.88% 6-Secs 39.58%	AA- 3.44% 1.28% AA 15.56% Sovereign 40.63%

GOVERNMENT SECURITIES	39.58%
7.35% GOI (MD 22/06/2024) 7.59% GOI 2029 (MD 20/03/2029) 8.17% GOI 2044 (MD 01/12/2044) 8.35% State Developement -Gujrat 2029 (MD 06/03/2029) 7.59% GOI 2026 (MD 11/01/2026) 7.61% GOI 2030 (MD 09/05/2030) 8.83% GOI 2041 (MD 12/12/2041) 7.95% GOI 2032 (28/08/2032) 8.13% GOI 2045 (MD 22/06/2045) 8.24% GOI 2033 (MD 10/11/2033) Other Government Securities	6.33% 5.94% 3.50%) 3.18% 3.16% 3.13% 2.81% 2.56% 1.98% 1.90% 5.07%



CORPORATE DEBT	57.88%
7.50% Tata Motors Ltd NCD (MD 22/06/2022)	6.12%
2% Tata Steel Ltd NCD (MD 23/04/2022)	5.73%
8.51% NABARD NCD (MD 19/12/2033) Series LTIF 3C	3.82%
10.90% AU Small Finance Bank Ltd NCD (MD 30/05/2025)	3.35%
9.475% Aditya Birla Finance Ltd NCD G-8 (MD 18/03/2022)	3.27%
8.29% MTNL NCD (MD 28/11/2024) Series IV-D 2014	3.15%
7.89% Can Fin Homes Ltd. NCD MD (18/05/2022) Series 6	3.14%
8.12% Export Import Bank Of India NCD (MD 25/04/2031) SR-T02	3.09%
8.14% Nuclear Power Corpn Of India Ltd	
(MD 25/03/2026) SR-X	2.50%
8.72% Kotak Mahindra Bank Ltd NCD (MD 14/01/2022)	1.92%
Other Corporate Debt	21.79%
MMI, Deposits, CBLO & Others	2.54%





Fund Update:

Exposure to G-secs has increased to 39.58% from 32.14% and MMI has decreased to 2.54% from 7.31% on a MOM basis.

Income Advantage Guaranteed fund continues to be predominantly invested in highest rated fixed income instruments.

Date of Inception: 22-Mar-01 **About The Fund**

OBJECTIVE: To generate consistent returns through active management of a fixed income portfolio and focus on creating a long-term equity portfolio, which will enhance the yield of the composite portfolio with minimum risk appetite.

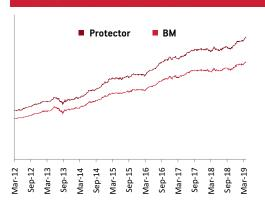
STRATEGY: To invest in fixed income securities with marginal exposure to equity up to 10% at low level of risk. This investment fund is suitable for those who want to preserve their capital and earn steady return on investment through higher exposure to debt securities.

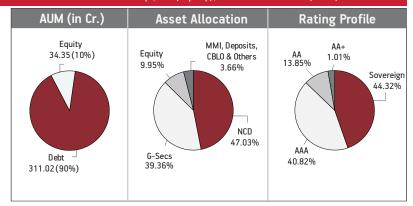
NAV as on 31st March 2019: ₹43.2821

BENCHMARK: BSE 100, Crisil Composite Bond Fund Index & Crisil Liquid Fund Index

Asset held as on 31st March 2019: ₹ 345.37 Cr





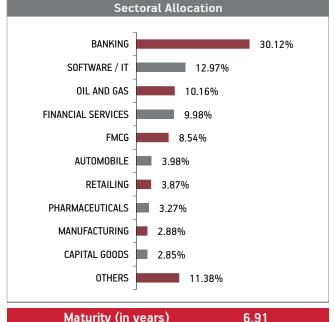


SECURITIES	Holding
GOVERNMENT SECURITIES	39.36%
7.88% GOI 2030 (MD 19/03/2030)	10.38%
7.59% GOI 2029 (MD 20/03/2029)	5.80%
9.23% GOI 2043 (MD 23/12/2043)	3.23%
7.59% GOI 2026 (MD 11/01/2026)	2.94%
8.28% GOI 2027 (MD 21/09/2027)	2.28%
8.24% GOI (MD 15/02/2027)	2.21%
8.33% GOI 2026 (MD 09/07/2026)	1.98%
8.30% GOI 2042 (MD 31/12/2042)	1.55%
8.60% GOI 2028 (MD 02/06/2028)	1.55%
7.50% GOI 2034 (10/08/2034)	1.45%
Other Government Securities	6.00%
CODDODATE DEPT	47.020/

	CORPORATE DEBT	47.03%
29	% Tata Steel Ltd NCD (MD 23/04/2022)	4.37%
9.	57% IRFC NCD (MD 31/05/2021)	3.02%
9.	55% Hindalco Industries Ltd. NCD (MD 25/04/2022)	3.00%
Н	ousing Developement Finance Corp ZCB SR-Q 013	
(N	MD 09/03/2020)	2.73%
8.	51% India Infradebt Ltd NCD (MD 10/05/2021) SR I	2.07%
7.	99% Tata Motors Fin Ltd NCD. Zero Coupon	
(7	.99% XIRR) NCD	1.68%
9.	25% Power Grid Corporation Ltd NCD (MD 09/03/2027)	1.53%
9.	61% Power Finance Corporation Ltd (MD 29/06/2021)	1.50%
8.	88% Export Import Bank Of India NCD (MD 18/10/2022)	1.50%
9.	40% REC. Ltd. NCD (MD 17/07/2021)	1.50%
Ot	her Corporate Debt	24.13%
	FOULTY	O OFO

FOULTV	
EQUITY	9.95%
HDFC Bank Limited	1.03%
Reliance Industries Limited	0.92%
ICICI Bank Limited	0.59%
Housing Development Finance Corporation	0.58%
Infosys Limited	0.56%
Tata Consultancy Services Limited	0.44%
ITC Limited	0.39%
Bandhan Bank Ltd	0.35%
Larsen & Toubro Limited	0.28%
Axis Bank Limited	0.26%
Other Equity	4.54%
MMI, Deposits, CBLO & Others	3.66%

Refer annexure for complete portfolio details.



Maturity (i	n years)	6.91
Yield to M	aturity	7.65%
Modified D	uration	4.42
	Maturity Profile	
	37.01%	44.23%
18.76%		
Less than 2 years	2 to 7 years	7 years & above

Exposure to G-secs has slightly decreased to 39.36% from 39.53% and MMI has slightly decreased to 3.66% from 3.89% on a MOM basis.

Protector fund continues to be predominantly invested in highest rated fixed income instruments.

About The Fund Date of Inception: 22-Mar-01

OBJECTIVE: To build your capital and generate better returns at moderate level of risk, over a medium or long-term period through a balance of investment in equity and debt.

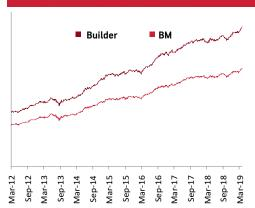
STRATEGY: To generate better return with moderate level of risk through active management of fixed income portfolio and focus on creating long term equity portfolio, which will enhance yield of composite portfolio with low level of risk appetite.


NAV as on 31st March 2019: ₹57.0378

BENCHMARK: BSE 100, Crisil Composite Bond Fund Index & Crisil Liquid Fund Index

Asset held as on 31st March 2019: ₹ 269.19 Cr

FUND MANAGER: Mr. Sandeep Jain (Equity), Ms. Richa Sharma (Debt)



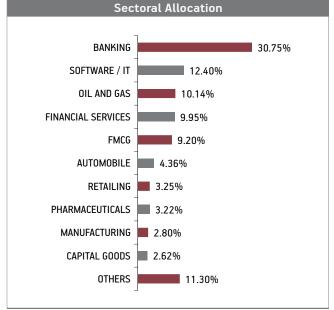


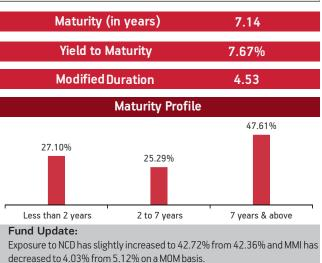
SECURITIES	Holaing
GOVERNMENT SECURITIES	33.60%
8.28% GOI 2027 (MD 21/09/2027)	6.33%
6.97% GOI 2026 (MD 06/09/2026)	5.09%
8.17% GOI 2044 (MD 01/12/2044)	3.94%
7.88% GOI 2030 (MD 19/03/2030)	3.80%
8.24% GOI (MD 15/02/2027)	3.10%
8.32% GOI (MD 02/08/2032)	3.05%
7.59% GOI 2026 (MD 11/01/2026)	2.64%
8.24% GOI 2033 (MD 10/11/2033)	1.96%
8.30% GOI 2040 (MD 02/07/2040)	1.38%
7.95% GOI 2032 (28/08/2032)	1.24%
Other Government Securities	1.07%
CORPORATE DEBT	42.72%

CURPURATE DEDI	42.72%
Housing Developement Finance Corp ZCB SR-Q 013	
(MD09/03/2020)	4.38%
9.25% Power Grid Corporation Ltd NCD (MD 09/03/2027)	3.14%
9.475% Aditya Birla Finance Ltd NCD G-8 (MD 18/03/2022)	3.11%
7.99% Tata Motors Fin Ltd NCD. Zero Coupon	
(7.99% XIRR) NCD	2.15%
8.50% IRFC NCD (MD 22/06/2020)	1.99%
8.85% Axis Bank NCD (MD 05/12/2024)	1.91%
8.50% NHPC Ltd NCD SR-T STRRP D (MD 14/07/2022)	1.90%
8.65% India Infradebt Ltd NCD (MD 21/08/2020)	1.88%
8.29% MTNL NCD (MD 28/11/2024) Series IV-D 2014	1.88%
8.042% Bajaj Finance Ltd NCD (Option I) (MD 10/05/2021)	1.87%
Other Corporate Debt	18.49%

EQUITY	19.64%
HDFC Bank Limited	2.03%
Reliance Industries Limited	1.82%
ICICI Bank Limited	1.20%
Housing Development Finance Corporation	1.14%
Infosys Limited	1.06%
ITC Limited	0.90%
Tata Consultancy Services Limited	0.87%
Bandhan Bank Ltd	0.70%
Kotak Mahindra Bank Limited	0.58%
Larsen & Toubro Limited	0.52%
Other Equity	8.84%
MMI, Deposits, CBLO & Others	4.03%

Refer annexure for complete portfolio details.





Builder fund continues to be predominantly invested in highest rated fixed

income instruments.

About The Fund Date of Inception: 18-Jul-05

OBJECTIVE: The objective of this investment fund is to achieve value creation of the policyholder at an average risk level over medium to long-term period.

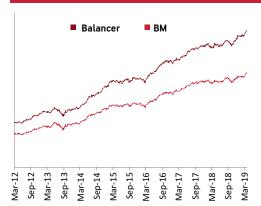
STRATEGY: The strategy is to invest predominantly in debt securities with an additional exposure to equity, maintaining medium term duration profile of the portfolio.

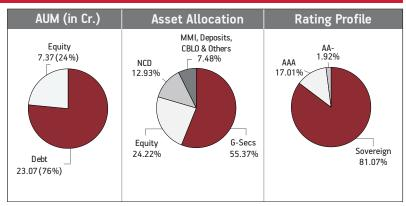
NAV as on 31st March 2019: ₹ 36.6561

BENCHMARK: BSE 100, Crisil Composite Bond Fund Index & Crisil Liquid Fund Index

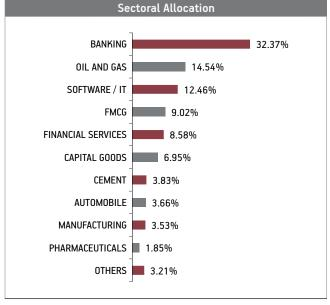
Asset held as on 31st March 2019: ₹30.45 Cr


FUND MANAGER: Mr. Sandeep Jain (Equity), Ms. Richa Sharma (Debt)





SECURITIES	Holding
SECURITIES	Hotaling
GOVERNMENT SECURITIES	55.37%
8.17% GOI 2044 (MD 01/12/2044)	8.54%
8.33% GOI 2026 (MD 09/07/2026)	6.92%
8.97% GOI 2030 (MD 05/12/2030) 8.20% GOI (MD 15/02/2022)	6.36% 5.80%
9.23% GOI 2043 (MD 23/12/2043)	5.78%
8.60% GOI 2028 (MD 02/06/2028)	5.27%
7.95% GOI 2032 (28/08/2032)	3.04%
8.32% GOI (MD 02/08/2032)	2.09%
8.30% GOI 2042 (MD 31/12/2042) 8.79% GOI 2021 (MD 08/11/2021)	1.76% 1.72%
Other Government Securities	8.10%
CORPORATE DEBT	12.93%
8.25% Indian Railway Fin Corp NCD (MD 28/02/2024)	3.35%
9.39% Power Finance Corporation Ltd NCD (MD 27/08/2019)	
9.47% Power Grid Corporation Ltd NCD (MD 31/03/2022)	2.58%
9.35% Power Grid Corporation NCD (MD 29/08/2021) 8.90% Steel Authority Of India (MD 01/05/2019)	1.70%
Call FR 01/05	1.31%
9.36% Power Finance Corpn. Ltd. NCD (MD 01/08/2021)	0.68%
EQUITY	24.22%
HDFC Bank Limited	2.60%
Reliance Industries Limited	2.48%
Housing Development Finance Corporation ITC Limited	1.78% 1.52%
ICICI Bank Limited	1.46%
Infosys Limited	1.24%
Larsen & Toubro Limited	1.08%
Kotak Mahindra Bank Limited	1.07%
Tata Consultancy Services Limited Axis Bank Limited	1.03% 0.81%
Other Equity	9.15%





Fund Update:

Exposure to equities has increased to 24.22% from 23.45% and MMI has slightly increased to 7.48% from 7.35% on a M0M basis.

Balancer fund continues to be predominantly invested in highest rated fixed income instruments.

Refer annexure for complete portfolio details.

MMI, Deposits, CBLO & Others

7.48%

About The Fund Date of Inception: 22-Mar-01

OBJECTIVE: To grow capital through enhanced returns over a medium to long-term period through investments in equity and debt instruments, thereby providing a good balance between risk and return. This investment fund is suitable for those who want to earn higher return on investment through balanced exposure to equity and debt securities.

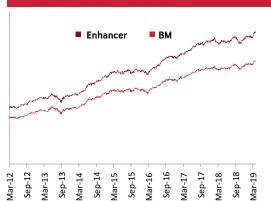
STRATEGY: To earn capital appreciation by maintaining a diversified equity portfolio and seek to earn regular returns on the fixed income portfolio by active management resulting in wealth creation for policy owners.

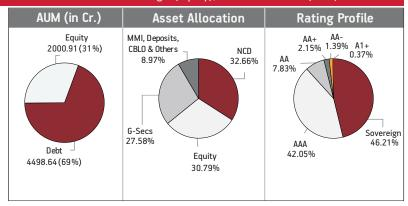
NAV as on 31st March 2019: ₹ 64.7629

BENCHMARK: BSE 100, Crisil Composite Bond Fund Index & Crisil Liquid Fund Index

Asset held as on 31st March 2019: ₹ 6499.54 Cr

FUND MANAGER: Mr. Deven Sangoi (Equity), Ms. Richa Sharma (Debt)



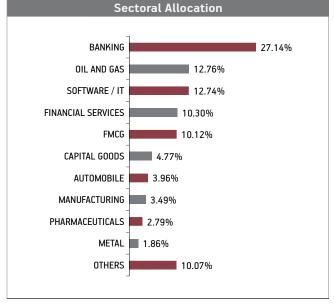


SECURITIES	Holding
GOVERNMENT SECURITIES	27.58%
9.23% GOI 2043 (MD 23/12/2043)	3.21%
8.60% GOI 2028 (MD 02/06/2028)	2.41%
8.24% GOI (MD 15/02/2027)	1.68%
7.06% GOI 2046 (MD 10/10/2046)	1.64%
9.20% GOI 2030 (MD 30/09/2030)	1.64%
8.13% GOI 2045 (MD 22/06/2045)	1.59%
7.88% GOI 2030 (MD 19/03/2030)	1.34%
6.97% GOI 2026 (MD 06/09/2026)	1.25%
8.17% GOI 2044 (MD 01/12/2044)	1.13%
8.28% GOI (MD 15/02/2032)	0.96%
Other Government Securities	10.72%

CORPORATE DEBT	32.66%
2% Tata Steel Ltd NCD (MD 23/04/2022)	1.32%
8.90% SBI 10 Year Basel 3 Compliant Tier 2	
SR 1(02/11/28)	0.80%
9.55% Hindalco Industries Ltd. NCD (MD 25/04/2022)	0.77%
9.05% SBI Perpetual NCD (Call- 27/01/2020)	
Step Up Rate 9.55	0.74%
7.23% Power Finance Corpn. Ltd. NCD	
(MD 05/01/2027) (SR:155)	0.58%
9.475% Aditya Birla Finance Ltd NCD G-8 (MD 18/03/2022)	0.52%
9.10% SBI Perpetual NCD Call/Step-Up 25/11/2019	0.47%
7.50% Apollo Tyres Limited Maturity 20Th Oct 2023	0.45%
9.39% Power Finance Corporation Ltd NCD (MD 27/08/2029	0.42%
Aditya Birla Fashion & Retail Ltd ZCB (MD 14/08/2021)	0.41%
Other Corporate Debt	26.18%
FOLITY	30 79%

EQUITY	30.79%
HDFC Bank Limited	3.30%
Reliance Industries Limited	2.89%
Housing Development Finance Corporation	2.22%
Infosys Limited	1.83%
ITC Limited	1.83%
ICICI Bank Limited	1.67%
Tata Consultancy Services Limited	1.37%
Larsen & Toubro Limited	1.34%
Axis Bank Limited	0.83%
Kotak Mahindra Bank Limited	0.79%
Other Equity	12.70%
MMI, Deposits, CBLO & Others	8.97%

Refer annexure for complete portfolio details.



Maturity (in years)	8.81	
Yield to Maturity	7.71%	
Modified Duration	5.13	
Maturity Profile		



Fund Update:

Exposure to equities has slightly increased to 30.79% from 30.75% and MMI has increased to 8.97% from 7.92% on a MOM basis.

Enhancer fund continues to be predominantly invested in highest rated fixed income instruments.

Date of Inception: 23-Feb-04

OBJECTIVE: To achieve optimum balance between growth and stability to provide long-term capital appreciation with balanced level of risk by investing in fixed income securities and high quality equity security. This fund option is for those who are willing to take average to high level of risk to earn attractive returns over a long period of time.

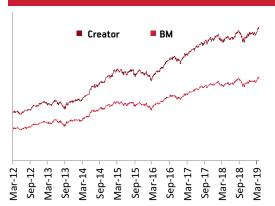
STRATEGY: To invest into fixed income securities & maintaining diversified equity portfolio along with active fund management of the policyholder's wealth in long run.


NAV as on 31st March 2019: ₹55.2140

BENCHMARK: BSE 100, Crisil Composite Bond Fund Index & Crisil Liquid Fund Index

Asset held as on 31st March 2019: ₹ 479.80 Cr

FUND MANAGER: Mr. Trilok Agarwal (Equity), Ms. Richa Sharma (Debt)



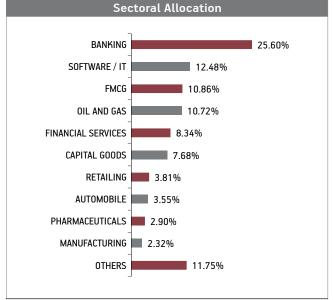


SECURITIES	Holding
GOVERNMENT SECURITIES	20.34%
9.23% GOI 2043 (MD 23/12/2043) 8.28% GOI 2027 (MD 21/09/2027) 8.33% GOI 2026 (MD 09/07/2026) 6.97% GOI 2026 (MD 06/09/2026) 8.24% GOI (MD 15/02/2027) 8.60% GOI 2028 (MD 02/06/2028) 8.24% GOI 2033 (MD 10/11/2033) 7.88% GOI 2030 (MD 19/03/2030) 7.59% GOI 2026 (MD 11/01/2026) 8.13% GOI (MD 21/09/2022)	3.85% 2.73% 2.20% 2.04% 1.98% 1.11% 1.10% 1.07% 0.95% 0.70%
Other Government Securities	2.61%

CORPORATE DEBT	25.89%
9.40% REC. Ltd. NCD (MD 17/07/2021)	3.89%
8.29% MTNL NCD (MD 28/11/2024) Series IV-D 2014	2.10%
9.475% Aditya Birla Finance Ltd NCD	
G-8 (MD 18/03/2022)	1.53%
8.51% India Infradebt Ltd NCD (MD 10/05/2021) SR I	1.49%
8.02% BPCL Ltd NCD (MD 11/03/2024)	1.26%
7.69% BPCL Ltd NCD (MD 16/01/2023)-2018-Series I	1.25%
7.55% Tube Investments Of India Ltd NCD	
(MD 20/02/2020)	1.15%
8.72% Kotak Mahindra Bank Ltd NCD (MD 14/01/2022)	1.07%
8.85% Axis Bank NCD (MD 05/12/2024)	1.07%
8.50% NHPC Ltd NCD SR-T STRRP E (MD 14/07/2023)	1.07%
Other Corporate Debt	10.03%
FOILITY	50 20%

EQUITY	50.20%
HDFC Bank Limited	4.92%
Reliance Industries Limited	4.34%
ITC Limited	2.95%
Housing Development Finance Corporation	2.73%
Infosys Limited	2.70%
ICICI Bank Limited	2.29%
Larsen & Toubro Limited	1.84%
Tata Consultancy Services Limited	1.72%
Kotak Mahindra Bank Limited	1.54%
Axis Bank Limited	1.32%
Other Equity	23.85%
MMI, Deposits, CBLO & Others	3.57%

Refer annexure for complete portfolio details.



Maturity (in years)	7.25
Yield to Maturity	7.66%
Modified Duration	4.45



Fund Update:

Exposure to equities has increased to 50.20% from 48.35% and MMI has decreased to 3.57% from 5.74% on a M0M basis.

Creator fund continues to be predominantly invested in large cap stocks and maintains a well diversified portfolio with investments made across various sectors.

About The Fund Date of Inception: 12-Aug-04

OBJECTIVE: To maximize wealth by actively managing a diversified equity portfolio.

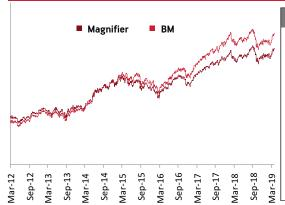
STRATEGY: To invest in high quality equity security to provide long-term capital appreciation with high level of risk. This fund is suitable for those who want to have wealth maximization over long-term period with equity market dynamics.

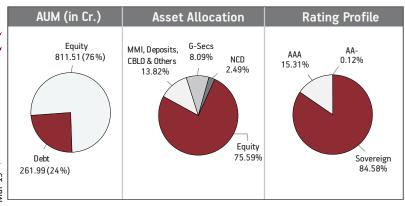
NAV as on 31st March 2019: ₹ 58.7874

BENCHMARK: BSE 100 & Crisil Liquid Fund Index

Asset held as on 31st March 2019: ₹1073.49 Cr

FUND MANAGER: Mr. Deven Sangoi (Equity), Ms. Richa Sharma (Debt)

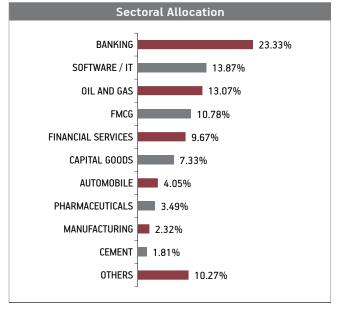




SECURITIES	Holding
GOVERNMENT SECURITIES	8.09%
364 Days TBill (MD 05/03/2020)	4.40%
6.65% GOI 2020 (MD 09/04/2020)	1.87%
364 Days TBill (MD 18/07/2019)	1.83%

CORPORATE DEBT	2.49%
8.80% Recl Ltd NCD (MD 06/10/2019)	0.94%
8.78% Indiabulls Housing Finance Ltd NCD (MD 22/08/2019)	0.47%
7.085% LIC Housing Finance Ltd NCD TR-3480p-II	
(MD 23/04/2019)	0.42%
7.85% HDFC Ltd NCD (MD 21/06/2019)	0.28%
7.60% HDFC Ltd NCD-Series R 014 (MD 26/06/2020)	0.19%
9.02% Rural Electrification Corpn. Ltd. NCD (MD 18/06/2019) 0.09%
9.40% HDFC Ltd NCD (MD 26/08/2019)	
Put 26/08/2016 Series M -	0.04%
9.51% LIC Housing Finance Ltd NCD (MD 24/07/2019)	0.03%
8.70% Power Finance Corpn Ltd NCD (MD 15/01/2020)	0.02%
8.60% Steel Authority Of India (MD 19/11/2019)	0.02%
Other Corporate Debt	0.01%

EQUITY	75.59%
Reliance Industries Limited	7.25%
HDFC Bank Limited	6.72%
Housing Development Finance Corporation	5.68%
ITC Limited	4.83%
Infosys Limited	4.59%
ICICI Bank Limited	3.92%
Larsen & Toubro Limited	3.77%
Tata Consultancy Services Limited	3.44%
Axis Bank Limited	2.11%
Kotak Mahindra Bank Limited	2.02%
Other Equity	31.27%
MMI, Deposits, CBLO & Others	13.82%





Fund Update:

Exposure to equities has decreased to 75.59% from 79.39% and MMI has increased to 13.82% from 8.96% on a M0M basis.

Magnifier fund continues to be predominantly invested in large cap stocks and maintains a well diversified portfolio with investments made across various sectors.

Modified Duration of the Fund is 0.15.

About The Fund Date of Inception: 12-Jun-07

OBJECTIVE: To provide long term capital appreciation by actively managing a well-diversified equity portfolio of fundamentally strong blue chip companies. Further, the fund seeks to provide a cushion against the sudden volatility in the equities through some investments in short term money market instruments.

STRATEGY: To build and actively manage a well-diversified equity portfolio of value and growth driven stocks by following a research focused investment approach. While appreciating the high risk associated with equities, the fund would attempt to maximize the risk-return pay off for the long-term advantage of the policyholders. The fund will also explore the option of having exposure to quality mid cap stocks. The non-equity portion of the fund will be invested in good rated (P1/A1 & above) money market instruments and fixed deposits. The fund will also maintain a reasonable level of liquidity.

NAV as on 31st March 2019: ₹ 30.0321

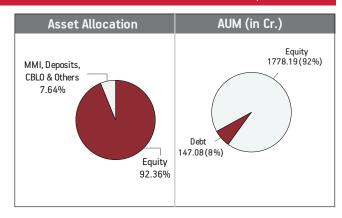
BENCHMARK: BSE 100 & Crisil Liquid Fund Index

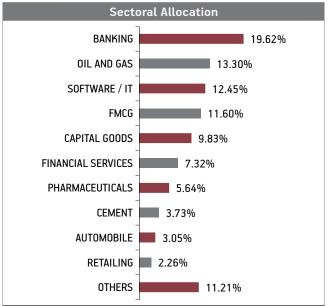
Asset held as on 31st March 2019: ₹1925.27 Cr

FUND MANAGER: Mr. Sameer Mistry



	SECURITIES	Holding
	EQUITY	92.36%
HDFC Bank Limi	ted	8.80%
Reliance Industr	ries Limited	8.39%
ITC Limited		5.90%
Housing Develop	oment Finance Corporation	5.69%
Infosys Limited		5.24%
Larsen & Toubro	Limited	3.84%
ICICI Bank Limit	ed	3.74%
Tata Consultano	y Services Limited	3.04%
Hindustan Unile	ver Limited	2.48%
Kotak Mahindra	Bank Limited	2.40%
Other Equity		42.85%
MMI.	Deposits, CBLO & Others	7 64%







Fund Update:

Exposure to equities has slightly decreased to 92.36% from 92.98% and MMI has slightly increased to 7.64% from 7.02% on a M0M basis.

Maximiser fund is predominantly invested in large cap stocks and maintains a well diversified portfolio with investments made across various sectors.

About The Fund Date of Inception: 01-Jan-14


OBJECTIVE: To provide long term capital appreciation by actively managing a well-diversified equity portfolio of fundamentally strong bluechip companies. Further, the fund seeks to provide a cushion against the sudden volatility in the equities through some investments in short-term money market instruments.

STRATEGY: To build and actively manage a well-diversified equity portfolio of value and growth driven stocks by following a research focused investment approach. While appreciating the high risk associated with equities, the fund would attempt to maximise the risk-return pay off for the long-term advantage of the policyholders. The fund will also explore the option of having exposure to quality mid-cap stocks. The non-equity portion of the fund will be invested in good rated (P1/A1 & above) money market instruments and fixed deposits. The fund will also maintain a reasonable level of liquidity.

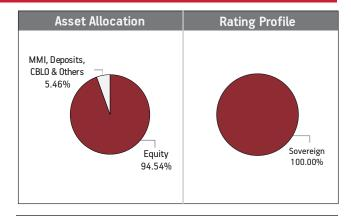
NAV as on 31st March 2019: ₹18.2717

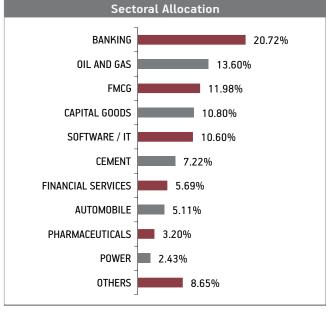
Asset held as on 31st March 2019: ₹ 6.87 Cr

SECURITIES	Holding
EQUITY	94.54%
Reliance Industries Limited	9.56%
HDFC Bank Limited	9.36%
Infosys Limited	6.26%
ITC Limited	4.93%
Larsen & Toubro Limited	4.63%
ICICI Bank Limited	4.44%
Housing Development Finance Corporation	4.22%
Tata Consultancy Services Limited	3.77%
Mahindra & Mahindra Limited	3.45%
Ultratech Cement Limited	2.64%
Other Equity	41.27%
MMI, Deposits, CBLO & Others	5.46%

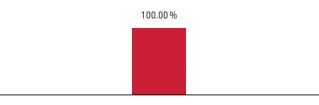


FUND MANAGER: Mr. Sameer Mistry





Maturity Profile



Less than 2 years

Fund Update:

Exposure to equities has decreased to 94.54% from 96.20% and MMI has increased to 5.46% from 3.80% on a MOM basis.

Maximiser Guaranteed fund is predominantly invested in large cap stocks and maintains a well diversified portfolio with investments made across various sectors.

Date of Inception: 06-Jul-09 **About The Fund**

OBJECTIVE: To generate long-term capital appreciation for policy holders by making investments in fundamentally strong and liquid large cap

STRATEGY: To build and actively manage an equity portfolio of 20 fundamentally strong large cap stocks in terms of market capitalization by following an in-depth research-focused investment approach. The fund will attempt to adequately diversify across sectors. The fund will invest in companies having financial strength, robust, efficient & visionary management, enjoying competitive advantage along with good growth prospects & adequate market liquidity. The fund will adopt a disciplined yet flexible long-term approach towards investing with a focus on generating long-term capital appreciation. The non-equity portion of the fund will be invested in high rated money market instruments and fixed deposits. The fund will also maintain reasonable level of liquidity.

NAV as on 31st March 2019: ₹29.8370

BENCHMARK: BSE Sensex & Crisil Liquid Fund Index

Asset held as on 31st March 2019: ₹ 1017.56 Cr

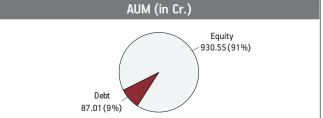


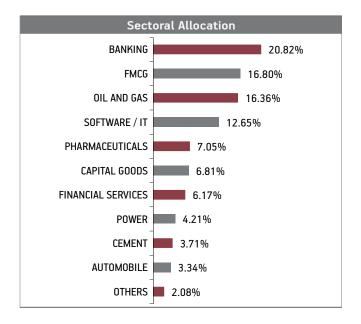


				- Su	per 2	20		ВМ							
					NY PAS	h _{luq} vh	v ^{arq} yv.	المراس إلا	مانهمسمه	April Market	and the same	Λ ₄ Λ	~\ ~\~	garl V	
7	Sep-12	Mar-13	Sep-13 -	Mar-14 -	Sep-14 -	Mar-15 -	Sep-15 -	Mar-16 -	Sep-16 -	Mar-17 -	Sep-17 -	Mar-18 -	Sep-18 -	Mar-19	
					SE	CLIE)ITII	FS						Нс	ılı

MMI, Deposits CBLO & Others 8.55%	

SECURITIES	Holding
EQUITY	91.45%
ITC Limited	9.02%
HDFC Bank Limited	9.00%
Reliance Industries Limited	9.00%
Infosys Limited	7.21%
Larsen & Toubro Limited	6.23%
ICICI Bank Limited	5.95%
Housing Development Finance Corporation	5.64%
Tata Consultancy Services Limited	4.36%
Cipla Limited FV 2	3.98%
Hindustan Unilever Limited	3.87%
Other Equity	27.19%
MMI, Deposits, CBLO & Others	8.55%





Fund Update:

Exposure to equities has decreased to 91.45% from 93.24% and MMI has increased to 8.55% from 6.76% on a MOM basis.

Super 20 fund is predominantly invested in large cap stocks and maintains a concentrated portfolio.

About The Fund Date of Inception: 30-Oct-07

OBJECTIVE: To provide long-term wealth maximization by actively managing a well-diversified equity portfolio, predominantly comprising of companies whose market capitalisation is close to Rs. 1000 crores and above.

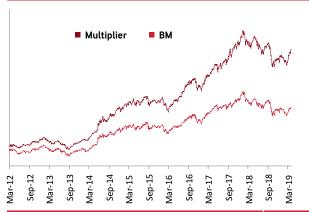
STRATEGY: To build and actively manage a well-diversified equity portfolio of value and growth driven stocks by following a research driven investment approach. The investments would be predominantly made in mid-cap stocks, with an option to invest 30% in large-cap stocks as well. While appreciating the high risk associated with equities, the fund would attempt to maximize the risk-return pay-off for the long-term advantage of the policyholders. The fund will also maintain reasonable level of liquidity.

NAV as on 31st March 2019: ₹35.8439


BENCHMARK: Nifty Midcap 100 & Crisil Liquid Fund Index

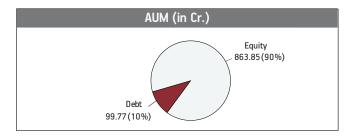
Asset held as on 31st March 2019: ₹ 963.62 Cr

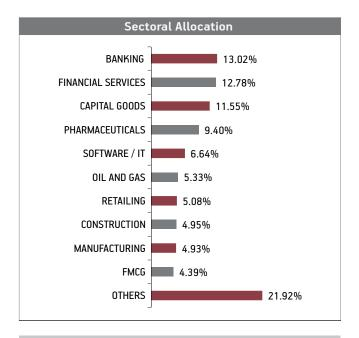




SECURITIES	Holding
EQUITY	89.65%
City Union Bank	2.93%
Container Corporation Of India Limited	2.87%
Divis Laboratories Limited	2.72%
Fedral Bank Limited	2.54%
Majesco Limited	2.47%
Delta Corp Limited	2.43%
Indian Hotels Co. Limited	2.39%
AU Small Finance Bank Limited	2.16%
Future Retail Limited	2.09%
ACC Limited	2.05%
Other Equity	64.99%
MMI, Deposits, CBLO & Others	10.35%







Fund Update:

Exposure to equities has decreased to 89.65% from 94.26% and MMI has increased to 10.35% from 5.74% on M0M basis.

Multiplier fund is predominantly invested in high quality mid cap stocks and maintains a well diversified portfolio with investments made across various sectors.

Date of Inception: 09-Mar-12

OBJECTIVE: To provide long-term wealth creation by actively managing portfolio through investment in selective businesses. Fund will not invest in businesses that provide goods or services in gambling, lottery /contests, animal produce, liquor, tobacco, entertainment like films or hotels, banks and financial institutions.

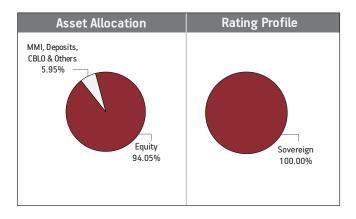
STRATEGY: To build and actively manage a well-diversified equity portfolio of value and growth driven fundamentally strong companies by following a research-focused investment approach. Equity investments in companies will be made in strict compliance with the objective of the fund. The fund will not invest in banks and financial institutions and companies whose interest income exceeds 3% of total revenues. Investment in leveraged-firms is restrained on the provision that heavily indebted companies ought to serve a considerable amount of their revenue in interest payments.

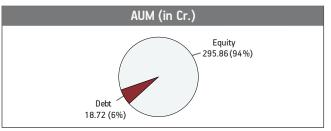
NAV as on 31st March 2019: ₹ 28.9183

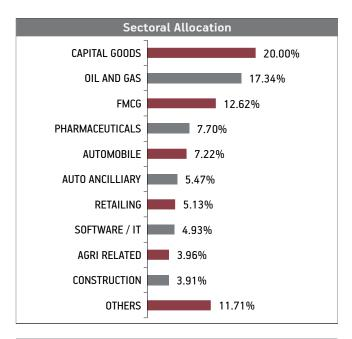
Asset held as on 31st March 2019: ₹314.58 Cr

FUND MANAGER: Mr. Trilok Agarwal

SECURITIES	Holding
EQUITY	94.05%
Reliance Industries Limited	9.19%
Larsen & Toubro Limited	4.27%
Endurance Technologies Limited	3.83%
Hindustan Petroleum Corporation Limited Fv10	3.17%
Container Corporation Of India Limited	2.74%
Colgate Palmolive India Limited	2.65%
Asian Paints Limited	2.65%
Crompton Greaves Consumer Electricals Limited	2.44%
Kalpataru Power Transmission Limited	2.44%
Hindustan Unilever Limited	2.41%
Other Equity	58.25%
MMI, Deposits, CBLO & Others	5.95%







Fund Update:

Exposure to equities has increased to 94.05% from 93.51% and MMI has decreased to 5.95% from 6.49% on a MOM basis.

Pure Equity fund maintains a diversified portfolio across various sectors excluding Media, Financial and Liquor sector.

About The Fund Date of Inception: 09-Mar-12

OBJECTIVE: To provide long-term wealth maximization by managing a well-diversified equity portfolio predominantly comprising of deep value stocks with strong price and earnings momentum.

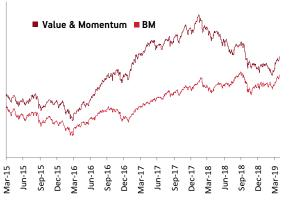
STRATEGY: To build and manage a well-diversified equity portfolio of value and momentum driven stocks by following a prudent mix of qualitative and quantitative investment factors. This strategy has outperformed the broader market indices over long-term. The fund would seek to identify companies, which have attractive business fundamentals, competent management and prospects of robust future growth and are yet available at a discount to their intrinsic value and display good momentum. The fund will also maintain reasonable levels of liquidity.

NAV as on 31st March 2019: ₹ 21.6058

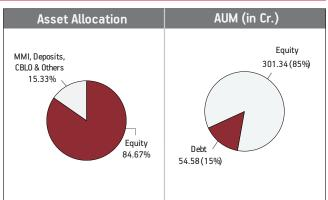
BENCHMARK: BSE 100 & Crisil Liquid Fund Index

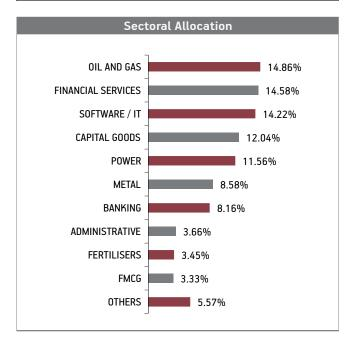
Asset held as on 31st March 2019: ₹ 355.91 Cr





SECURITIES	Holding
EQUITY	84.67%
Karnataka Bank Limited	4.70%
Reliance Nippon Life Assets Management Ltd	4.42%
BSE Limited	4.26%
Infosys Limited	3.86%
Oil And Natural Gas Corporation Limited	3.83%
Oracle Financial Services Software Limited	3.67%
Greaves Cotton Limited	3.32%
Care Ratings Limited	3.10%
Engineers India Limited	3.07%
Tata Chemicals Limited	2.92%
Other Equity	47.51%
MMI, Deposits, CBLO & Others	15.33%







Fund Update:

Exposure to equities has increased to 84.67% from 82.94% and MMI has increased to 15.33% from 10.74% on a MOM basis.

Value & Momentum fund is predominantly invested in quality midcap stocks complying with value criteria.

About The Fund Date of Inception: 24-Sep-15

OBJECTIVE: To provide capital appreciation by investing in a portfolio of equity shares that form part of a capped nifty Index.

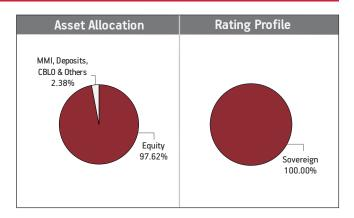
STRATEGY: To invest in all the equity shares that form part of the Capped Nifty in the same proportion as the Capped Nifty. The Capped Nifty Index will have all 50 companies that form part of Nifty index and will be rebalanced on a quarterly basis. The index composition will change with every change in the price of Nifty constituents. Rebalancing to meet the capping requirements will be done on a quarterly basis.

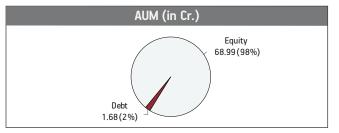
NAV as on 31st March 2019: ₹14.3596

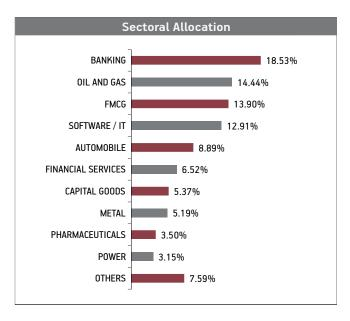
Asset held as on 31st March 2019: ₹70.67 Cr

SECURITIES	Holding
EQUITY	97.62%
Reliance Industries Limited	8.95%
ITC Limited	7.77%
HDFC Bank Limited	6.72%
Infosys Limited	5.55%
Larsen & Toubro Limited	5.25%
Housing Development Finance Corporation	4.42%
Tata Consultancy Services Limited	4.12%
Hindustan Unilever Limited	3.74%
ICICI Bank Limited	3.53%
Maruti Suzuki India Limited	2.72%
Other Equity	44.86%
MMI, Deposits, CBLO & Others	2.38%

FUND MANAGER: Mr. Deven Sangoi







Fund Update:

Exposure to equities has slightly decreased to 97.62% from 97.82% and MMI has slightly increased to 2.38% from 2.18% on a MOM basis.

 $\label{lem:capped} \textbf{Capped Nifty Index fund continues to be invested in all equity shares forming part of the nifty index.}$

About The Fund Date of Inception: 24-Sep-15

OBJECTIVE: To provide capital appreciation by investing in a suitable mix of cash, debt and equities. The investment strategy will involve a flexible policy for allocating assets among equities, bonds and cash.

STRATEGY: To appropriately allocate money between equity, debt and money market instruments, to take advantage of the movement of asset prices resulting from changing financial and economic conditions.

NAV as on 31st March 2019: ₹14.6368

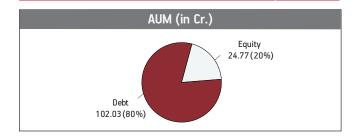
Asset held as on 31st March 2019: ₹126.80 Cr

FUND MANAGER: Mr. Trilok Agarwal (Equity), Ms. Richa Sharma (Debt)

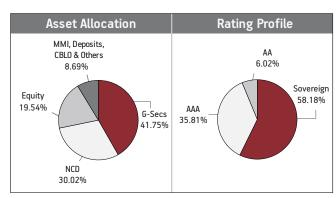
SECURITIES	Holding
GOVERNMENT SECURITIES	41.75%
8.24% GOI 2033 (MD 10/11/2033)	9.22%
7.95% GOI 2032 (28.08.2032)	8.11%
6.68% GOI 2031 (MD 17/09/2031)	7.31%
9.16% State Developement -Rajasthan 2028 SPL SDL	
(MD 18/10/2)	4.21%
8.17% GOI 2044 (MD 01/12/2044)	4.18%
7.59% GOI 2026 (MD 11/01/2026)	4.00%
7.17% GOI 2028 (MD 08/01/2028)	3.86%
8.28% GOI (MD 15/02/2032)	0.70%
7.88% GOI 2030 (MD 19/03/2030)	0.16%

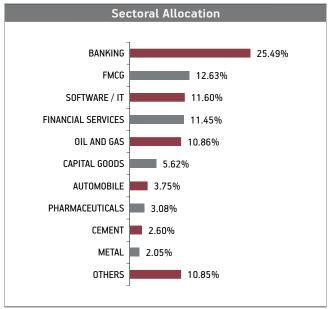
0070
30.02%
8.05%
4.06%
3.97%
3.15%
2.74%
2.48%
1.58%
0.96%
0.87%
0.80%
1.36%

EQUITY	19.54%
HDFC Bank Limited	1.82%
Reliance Industries Limited	1.48%
Housing Development Finance Corporation	1.19%
ITC Limited	1.08%
Infosys Limited	1.04%
ICICI Bank Limited	0.84%
Tata Consultancy Services Limited	0.71%
Kotak Mahindra Bank Limited	0.58%
Axis Bank Limited	0.55%
Larsen & Toubro Limited	0.52%
Other Equity	9.72%
MMI Denosits CBI O & Others	8 69%

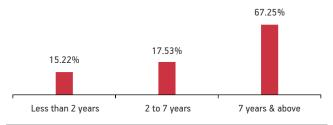


Refer annexure for complete portfolio details.









Fund Update:

Exposure to equities has increased to 19.54% from 18.89% and MMI has decreased to 8.69% from 15.79% on a M0M basis.

Asset Allocation fund continues to be predominantly invested in large cap stocks and highest rated fixed income instruments.

About The Fund Date of Inception: 15-Feb-19

OBJECTIVE: To provide capital appreciation by investing in equity and equity related instruments of multi-national companies.

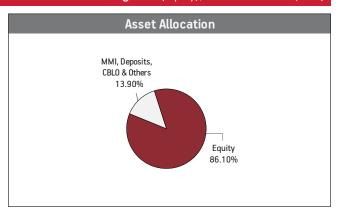
STRATEGY: The fund will predominantly invest in companies where FII / FDI and MNC parent combined holding is more than 50%. This theme has outperformed the broader market indices over long-term. The companies chosen are likely to have above average growth, enjoy distinct competitive advantages, and have superior financial strengths. The fund will also invest in high quality money market instruments and maintain adequate liquidity.

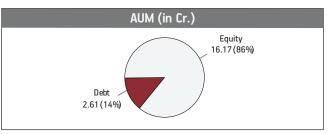
NAV as on 31st March 2019: ₹ 10.2083

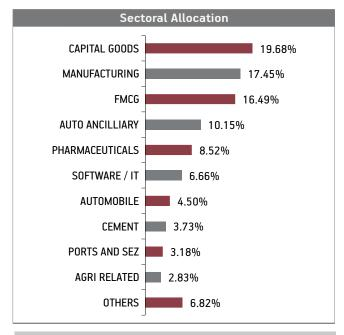
Asset held as on 31st March 2019: ₹18.79 Cr

FUND MANAGER: Mr. Trilok Agarwal (Equity), Ms. Richa Sharma (Debt)

SECURITIES	Holding
EQUITY	86.10%
Honeywell AUtomation India Ltd	5.53%
3M India Ltd	5.17%
Whirlpool Of India Limited	4.20%
Oracle Financial Services Software Limited	3.97%
Maruti Suzuki India Limited	3.87%
Schaeffler India Limited	3.64%
Bosch Limited	3.57%
Goodyear India Limited	3.56%
Colgate Palmolive India Limited	3.50%
Sanofi India Limited	3.49%
Other Equity	45.61%
MMI, Deposits, CBLO & Others	13.90%







Fund Update:

Exposure to equities has increased to 86.10% from 55.15% and MMI has decreased to 13.90% from 44.85% on a MOM basis.

MNC Fund predominantly invests in companies where FII/FDI and MNC parent combined holding is above 50%.

About The Fund Date of Inception: 08-Sep-08

OBJECTIVE: To optimize the participation in an actively managed well diversified equity portfolio of fundamentally strong blue chip companies while using debt instruments & derivatives to lock - in capital appreciations.

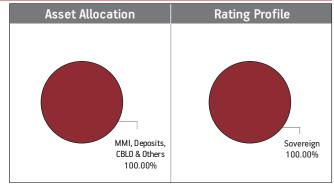
STRATEGY: To have an optimum mix of equities & fixed income instruments, with up to 100% exposure in both equities & fixed income assets & up to 40% in Money Market Instruments (MMI). At inception, 80%-100% of investible amount to be invested in equities with dynamic rebalancing of asset allocation thereafter. Utmost thrust to be laid on building a good quality portfolio. The fund would be managed within internal & regulatory guidelines.


NAV as on 31st March 2019: ₹ 29.4227

Asset held as on 31st March 2019: ₹4.48 Cr

FUND MANAGER: Mr. Deven Sangoi (Equity), Ms. Richa Sharma (Debt)

SECURITIES	Holding
MMI Damasita CDI O 0 Othana	400.000/
MMI, Deposits, CBLO & Others	100.00%









Fund Update:

Exposure to MMI has increased to 100.00% from 95.24% on a M0M basis. Platinum Plus II fund continues to be predominantly invested in large cap stocks and highest rated fixed income instruments.

About The Fund Date of Inception: 15-May-09

OBJECTIVE: To optimize the participation in an actively managed well-diversified equity portfolio of fundamentally strong blue chip companies while using debt instruments and derivatives to lock in capital appreciations. The use of derivatives will be for hedging purposes & and as approved by the IRDA.

STRATEGY: To have an optimum mix of equities & fixed income instruments, with up to 100% exposure in both equities & fixed income assets & up to 40% in Money Market Instruments (MMI). At inception, 80%-100% of investible amount to be invested in equities with dynamic rebalancing of asset allocation thereafter. Utmost thrust to be laid on building a good quality portfolio. The fund would be managed within internal & regulatory guidelines.

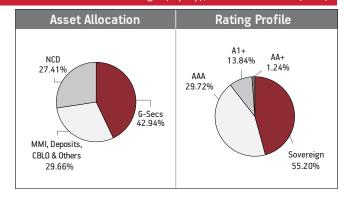
NAV as on 31st March 2019: ₹22.8497


Asset held as on 31st March 2019: ₹454.24 Cr

SECURITIES	Holding
GOVERNMENT SECURITIES	42.94%
182 Days DTBill (MD 16/05/2019)	10.92%
364 Days TBill (MD 23/05/2019)	10.91%
364 Days DTBill (MD 06/06/2019)	7.61%
182 Days TBill (MD 06/06/2019)	5.44%
364 Days TBill (MD 30/05/2019)	4.36%
6.90% GOI (MD 13/07/2019)	3.51%
7.80% GOI (MD 03/05/2020)	0.20%

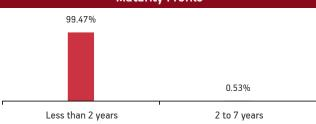
CORPORATE DEBT	27.41%
8.97% LIC Housing Finance Ltd. NCD (MD 29/10/2019)	
Put (28/1)	3.33%
7.57% Ultratech Cement Ltd NCD (MD 13/08/2019)	3.30%
9.39% Power Finance Corporation Ltd NCD (MD 27/08/2019)	2.43%
8.85% Power Grid Corpn. Of India Ltd. NCD (MD 19/10/2019)	2.22%
8.60% IRFC Ltd NCD (MD 11/06/2019)	2.20%
8.76% Power Finance Corpn. Ltd. NCD (MD 07/11/2019)	1.99%
9.44% LIC Housing Finance Ltd NCD (MD 30/08/2019)	1.88%
9.35% Power Grid NCD MD (29/08/2019)	1.77%
8.19% IRFC NCD (MD 27/04/2019)	1.10%
7.93% Power Grid Corporation NCD (MD 20/05/2019) [C]	1.10%
Other Corporate Debt	6.08%
MMI, Deposits, CBLO & Others	29.66%

FUND MANAGER: Mr. Deven Sangoi (Equity), Ms. Richa Sharma (Debt)





Maturity (in years)	0.28	
Yield to Maturity	7.05%	
Modified Duration	0.09	
Maturity Profile		



Fund Update:

Exposure to MMI has increased to 29.66% from 21.91% on a MOM basis. Platinum Plus III fund continues to be predominantly invested in large cap stocks and highest rated fixed income instruments.

About The Fund Date of Inception: 15-Sep-09

OBJECTIVE: To optimize the participation in an actively managed well diversified equity portfolio of fundamentally strong blue chip companies while using debt instruments & derivatives to lock-in capital appreciations

STRATEGY: To have an optimum mix of equities & fixed income instruments, with up to 100% exposure in both equities & fixed income assets & up to 40% in Money Market Instruments (MMI). At inception, 80%-100% of investible amount to be invested in equities with dynamic rebalancing of asset allocation thereafter. Utmost thrust to be laid on building a good quality portfolio. The fund would be managed within internal & regulatory guidelines.

NAV as on 31st March 2019: ₹ 20.5317

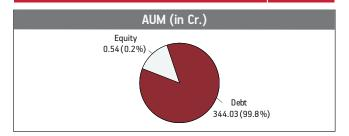
Asset held as on 31st March 2019: ₹ 344.56 Cr

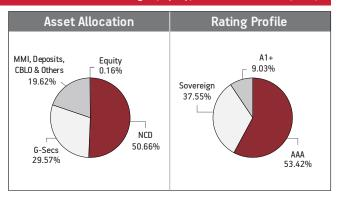
FUND MANAGER: Mr. Deven Sangoi (Equity), Ms. Richa Sharma (Debt)

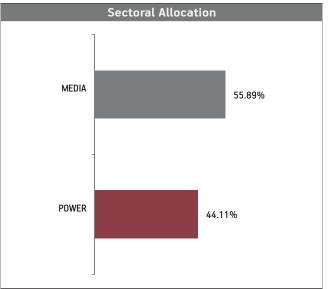
SECURITIES	Holding
GOVERNMENT SECURITIES	29.57%
182 Days TBill (MD 20/09/2019) 364 Days DTBill (MD 06/09/2019) 364 Days DTBill (MD 31/10/2019) 182 Days TBill (MD 12/09/2019) 364 Days TBill (MD 13/09/2019) 8.19% GOI 2020 (MD 16/01/2020)	8.46% 7.04% 6.96% 2.82% 2.81% 1.47%

CORPORATE DEBT	50.66%
9.32% Power Finance Corporation Ltd (MD 17/09/2019)	5.73%
9.05% Petronet LNG Ltd NCD (MD 28/10/2019)	5.55%
9.40% HDFC Ltd NCD (MD 26/08/2019)	
Put 26/08/2016 Series M -	4.40%
8.93% Power Grid Corporation Of India Ltd NCD	
(MD 20/10/2019)	4.38%
8.68% Grasim Industries Ltd. NCD (MD 02/02/2020)	3.60%
7.65% IRFC NCD (MD 30/07/2019)	3.48%
9.04% REC. Ltd. NCD (MD 12/10/2019)	3.13%
8.37% NABARD NCD (MD 22/06/2020) 16C	2.93%
6.91% NHPC Ltd NCD (MD 15/09/2019) W1	2.89%
8.68% LIC Housing Finance Ltd. NCD (MD 30/03/2020)	2.64%
Other Corporate Debt	11.92%

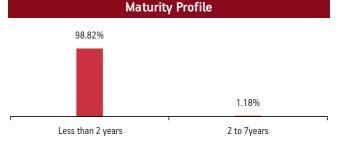
EŲUIIT	U.16%
6% Zee Entertainment Enterprises Ltd Cum Red	
Non Con Pref Share	0.09%
NTPC Limited	0.07%
MMI, Deposits, CBLO & Others	19.62%







Maturity (in years)	0.60
Yield to Maturity	7.28%
Modified Duration	0.27



Fund Update:

Exposure to equities has decreased to 0.16% from 13.93% and MMI has slightly decreased to 19.62% from 19.75% on a MOM basis.

Platinum Plus IV fund is continues to be predominantly invested in large cap stocks and highest rated fixed income instruments.

Date of Inception: 15-Feb-10

OBJECTIVE: To optimise the participation in an actively managed well-diversified equity portfolio of fundamentally strong blue chip companies while using debt instruments and derivatives to lock-in capital appreciations. The use of derivatives will be for hedging purposes only and as approved by the IRDA.

STRATEGY: To dynamically manage the allocation between equities and fixed income instruments, while using derivatives when necessary and for hedging purposes only. The equity investment strategy will revolve around building and actively managing a well-diversified equity portfolio of value & growth driven fundamentally strong blue chip companies by following a research-focused investment approach. On the fixed income side, investments will be made in government securities, high rated corporate bonds and money market instruments.

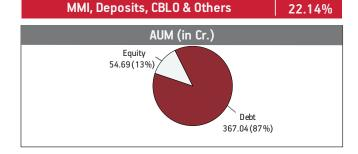
NAV as on 31st March 2019: ₹ 20.3650

Asset held as on 31st March 2019: ₹421.73 Cr

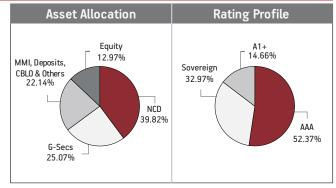
SECURITIES	Holding
GOVERNMENT SECURITIES	25.07%
364 Days TBill (MD 13/02/2020)	7.86%
6.65% GOI 2020 (MD 09/04/2020)	5.94%
364 Days TBill (MD 30/01/2020)	4.75%
6.35% GOI 2020 (MD 2/01/2020)	2.49%
7.80% GOI (MD 03/05/2020)	2.44%
8.19% GOI 2020 (MD 16/01/2020)	1.08%
8.15% GOI 2022 (MD 11/06/2022)	0.51%

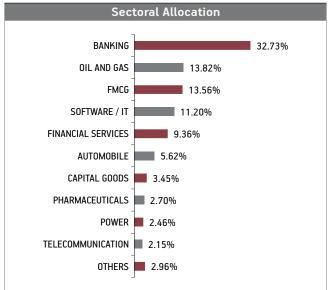
CORPORATE DEBT	39.82%
HDFC Ltd. ZCB (MD 15/01/2020) Series N-003	6.82%
8.18% NABARD NCD (MD 10/02/2020)	5.25%
8.37% NABARD NCD (MD 22/06/2020) 16C	4.11%
8.68% Grasim Industries Ltd. NCD (MD 02/02/2020)	3.95%
8.68% LIC Housing Finance Ltd. NCD (MD 30/03/2020)	3.70%
8.65% Larsen & Tubro Ltd. Reset 8.95%	
(MD 26/05/2020)	3.61%
7.93% Power Grid Corporation NCD (MD 20/05/2020) [D]	3.57%
9.30% Power Grid Corpn. Of India Ltd. NCD (MD 28/06/2020) 2.42%
Rural Electrification Corpn Ltd ZCB (MD 15/12/2020)	1.44%
8.78% NTPC Ltd NCD (MD 09/03/2020)	1.20%
Other Corporate Debt	3.75%

EQUITY	12.97%
Reliance Industries Limited	1.37%
HDFC Bank Limited	1.31%
ICICI Bank Limited	1.09%
Housing Development Finance Corporation	1.01%
ITC Limited	0.90%
Infosys Limited	0.77%
Tata Consultancy Services Limited	0.68%
State Bank of India	0.58%
Asian Paints Limited	0.45%
Larsen & Toubro Limited	0.45%
Other Equity	4.36%

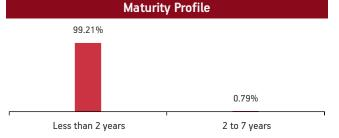


FUND MANAGER: Mr. Deven Sangoi (Equity), Ms. Richa Sharma (Debt)





Maturity (in years)	0.98
Yield to Maturity	7.23%
Modified Duration	0.62



Fund Update:

Exposure to equities has slightly increased to 12.97% from 12.44% and MMI has decreased to 22.14% from 29.97% on a MOM basis.

Platinum Premier fund continues to be predominantly invested in large cap stocks and highest rated fixed income instruments.

Date of Inception: 20-Sep-10

OBJECTIVE: To optimize the participation in an actively managed well-diversified equity portfolio of fundamentally strong blue chip companies while using debt instruments and derivatives to lock-in capital appreciations. The use of derivatives will be for hedgingpurposes only and as approved by the IPDA

STRATEGY: To dynamically manage the allocation between equities and fixed income instruments, while using derivatives when necessary and for hedging purposes only. The equity investment strategy will revolve around building and actively managing awell-diversified equity portfolio of value & growth driven fundamentally strong blue-chipcompanies by following a research-focused investment approach. On the fixed income side, investments will be made in government securities, high rated corporate bonds and money market instruments.

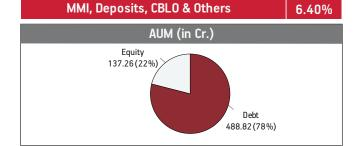
NAV as on 31st March 2019: ₹18.3394

Asset held as on 31st March 2019: ₹626.08 Cr

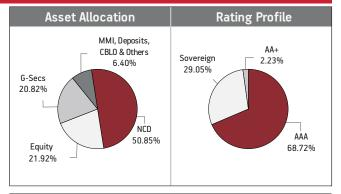
SECURITIES	Holding
GOVERNMENT SECURITIES	20.82%
8.12% GOI 2020 (MD 10/12/2020)	13.02%
8.27% GOI 2020 (MD 09/06/2020)	4.49%
7.80% GOI (MD 03/05/2020)	1.68%
8.43% State Developement -Kerala 2020 (MD 10/11/2020)	0.82%
8.42% State Developement -Andhra Pradesh 2020 (MD 25/08/2020)	0.81%

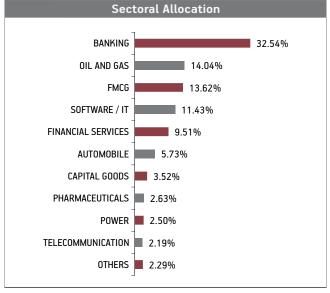
CORPORATE DEBT	50.85%
8.85% Power Grid Corpn. Of India Ltd. NCD (MD 19/10/2020)	4.26%
8.93% Power Grid Corporation Of India Ltd NCD	
(MD 20/10/2020)	4.07%
8.78% Power Finance Corpn. Ltd. NCD (MD 15/11/2020)	4.06%
8.67% LIC Housing Finance Ltd. NCD (MD 26/08/2020)	4.05%
8.40% Larsen & Toubro Ltd NCD (MD 24/09/2020)	4.03%
6.98% NABARD NCD (MD 30/09/2020) 18G	3.96%
Rural Electrification Corpn Ltd ZCB (MD 15/12/2020)	3.83%
8.35% LIC Housing Finance Ltd. NCD (MD 23/10/2020)	3.47%
7.50% ICICI Home Finance Company Ltd NCD	
(MD 26/06/2020)	3.19%
8.88% LIC Housing Finance Ltd. NCD (MD 13/10/2020)	2.44%
Other Corporate Debt	13.50%

EQUITY	21.92%
Reliance Industries Limited	2.37%
HDFC Bank Limited	2.26%
ICICI Bank Limited	1.88%
Housing Development Finance Corporation	1.73%
ITC Limited	1.54%
Infosys Limited	1.33%
Tata Consultancy Services Limited	1.18%
State Bank of India	0.99%
Larsen & Toubro Limited	0.77%
Asian Paints Limited	0.73%
Other Equity	7.15%



FUND MANAGER: Mr. Deven Sangoi (Equity), Ms. Richa Sharma (Debt)





Maturity (in years)	1.54
Yield to Maturity	7.28%
Modified Duration	1.37



Fund Update:

Exposure to equities has slightly increased to 21.92% from 21.02% and MMI has decreased to 6.40% from 7.12% on a M0M basis.

Platinum advantage fund continues to be predominantly invested in large cap stocks and highest rated fixed income instruments.

(MD 06/07/2021)

Date of Inception: 22-Feb-11

OBJECTIVE: To optimise the participation in an actively managed well-diversified equity portfolio of fundamentally strong blue chip companies while using debt instruments and derivatives to lock-in capital appreciations. The use of derivatives will be for hedging purposes only and as approved by the IPDA

STRATEGY: To dynamically manage the allocation between equities and fixed income instruments, while using derivatives when necessary and for hedging purposes only. The equity investment strategy will revolve around building and actively managing a well-diversified equity portfolio of value & growth driven fundamentally strong blue-chip companies by following a research-focused investment approach. On the fixed income side, investments will be made in government securities, high rated corporate bonds and money market instruments.

1.59%

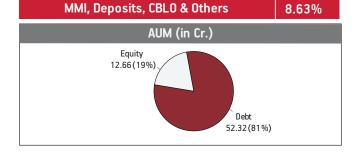
NAV as on 31st March 2019: ₹19.6803

Asset held as on 31st March 2019: ₹64.98 Cr

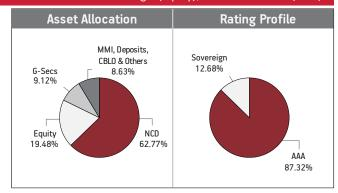
SECURITIES	Holding
GOVERNMENT SECURITIES	9.12%
7.80% GOI (MD 11/04/2021)	4.87%
8.79% GOI 2021 (MD 08/11/2021)	2.67%
8.66% State Developement -Andhra Pradesh 2021	

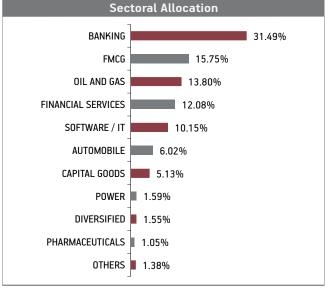
CORPORATE DEBT	62.77%
9.36% Power Finance Corpn. Ltd. NCD (MD 01/08/2021)	7.97%
8.54% NHPC Ltd NCD (MD 26/11/2021) (SR S2)	7.86%
8.44% Rural Electrification Corpn. Ltd. NCD (MD 04/12/202	1) 7.85%
7.48% Benett Coleman & Co Ltd NCD (MD 26/04/2021)	7.68%
8.93% Power Grid Corporation Of India Ltd NCD	
(MD 20/10/2021)	7.13%
8.60% India Infradebt Ltd NCD (MD 08/01/2021) Series I	6.56%
9.57% IRFC NCD (MD 31/05/2021)	4.81%
9.15% Export Import Bank Of India NCD (MD 08/03/2021)	3.16%
8.39% NABARD NCD (MD 19/07/2021) Series 19D	3.13%
7.17% NHAI NCD MD (23/12/2021)	3.04%
Other Corporate Debt	3.59%

EQUITY	19.48%
Reliance Industries Limited	2.02%
Housing Development Finance Corporation	1.91%
HDFC Bank Limited	1.90%
ITC Limited	1.57%
ICICI Bank Limited	1.34%
Infosys Limited	1.11%
Larsen & Toubro Limited	1.00%
Tata Consultancy Services Limited	0.86%
Kotak Mahindra Bank Limited	0.83%
Hindustan Unilever Limited	0.77%
Other Equity	6.16%

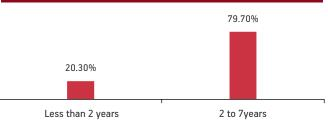


FUND MANAGER: Mr. Deven Sangoi (Equity), Ms. Richa Sharma (Debt)





Maturity (in years)	2.34	
Yield to Maturity	7.47%	
Modified Duration	2.00	
Maturity Profile		
	70.700/	



Fund Update:

Exposure to equities has decreased to 19.48% from 25.95% and MMI has decreased to 8.63% from 10.60% on a M0M basis.

For esight single pay fund continues to be predominantly invested in large cap stocks and highest rated fixed income instruments.

Date of Inception: 22-Feb-11

OBJECTIVE: To optimise the participation in an actively managed well-diversified equity portfolio of fundamentally strong blue chip companies while using debt instruments and derivatives to lock-in capital appreciations. The use of derivatives will be for hedging purposes only and as approved by the IPDA

STRATEGY: To dynamically manage the allocation between equities and fixed income instruments, while using derivatives when necessary and for hedging purposes only. The equity investment strategy will revolve around building and actively managing a well-diversified equity portfolio of value & growth driven fundamentally strong blue-chip companies by following a research-focused investment approach. On the fixed income side, investments will be made in government securities, high rated corporate bonds and money market instruments.

NAV as on 31st March 2019: ₹17.9360

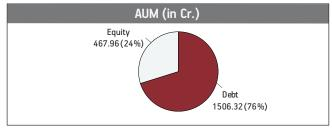
Asset held as on 31st March 2019: ₹ 1974.28 Cr

FUND MANAGER: Mr. Deven San	goi (Equity) Ms. Richa Sharm	na (Neht)
I UND MANAULK. MIL DEVELL SOLL	gui (Equity), Ms. Nicha Sharii	ia (Debt)

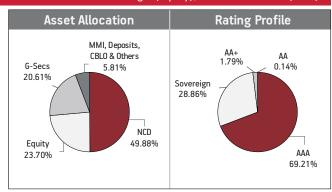
SECURITIES	Holding
GOVERNMENT SECURITIES	20.61%
8.79% GOI 2021 (MD 08/11/2021)	4.30%
8.12% GOI 2020 (MD 10/12/2020)	3.90%
7.80% GOI (MD 11/04/2021)	3.51%
7.94% GOI Bond 24-05-2021	2.46%
8.20% GOI (MD 15/02/2022)	1.37%
8.15% GOI 2022 (MD 11/06/2022)	1.32%
8.66% State Developement -Andhra Pradesh 2021	
(MD 06/07/2021)	1.25%
6.65% Fertiliser GOI Bond 2023 (MD 29/01/2023)	0.65%
8.56% State Developement -Andhra Pradesh 2021	
(MD 10/08/2021)	0.52%
7.80% GOI (MD 03/05/2020)	0.35%
Other Government Securities	0.97%

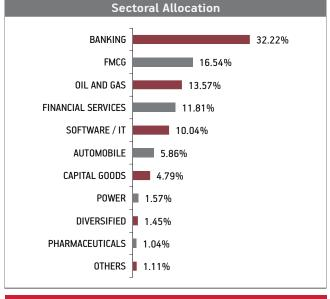
CORPORATE DEBT	49.88%
9.57% IRFC NCD (MD 31/05/2021)	4.53%
8.33% NTPC Ltd NCD (MD 24/02/2021)-Series 59	2.55%
7.48% Benett Coleman & Co Ltd NCD (MD 26/04/2021)	2.27%
8.44% REC. Ltd. NCD (MD 04/12/2021)	2.07%
8.55% Power Finance Corpn. Ltd. NCD	
(09/12/2021) Series 124	2.02%
8.54% NHPC Ltd NCD (MD 26/11/2021) (SR S2)	1.81%
9.75% Larsen & Toubro Ltd NCD (MD 11/04/2022)	
Stepup Forrati	1.34%
8.38608% Indiabulls Housing Finance Ltd NCD	
(15/03/2020) SI-017	1.28%
7.50% Power Finance Corpn. Ltd. NCD	
(Series: 150 Option: A)	1.26%
9.61% Power Finance Corporation Ltd (MD 29/06/2021)	1.24%
Other Corporate Debt	29.51%
EQUITY	23.70%

Other Corporate Debt	29.51%
EQUITY	23.70%
Reliance Industries Limited	2.43%
Housing Development Finance Corporation	2.29%
HDFC Bank Limited	2.28%
ITC Limited	1.89%
ICICI Bank Limited	1.61%
Infosys Limited	1.34%
Larsen & Toubro Limited	1.13%
Asian Paints Limited	1.10%
Tata Consultancy Services Limited	1.04%
Kotak Mahindra Bank Limited	0.94%
Other Equity	7.63%
MMI, Deposits, CBLO & Others	5.81%



Refer annexure for complete portfolio details.





Maturity (in years)	2.32
Yield to Maturity	7.34%
Modified Duration	1.97



Fund Update:

Exposure to equities has decreased to 23.70% from 30.11% and MMI has decreased to 5.81% from 7.23% on a MOM basis.

Foresight 5 pay fund continues to be predominantly invested in large cap stocks and highest rated fixed income instruments.

Date of Inception: 16-Dec-09

OBJECTIVE: To optimize the participation in an actively managed well-diversified equity portfolio of fundamentally strong blue chip companies which using debt instruments and derivatives to ensure capital protection after five years. The use of derivatives will be for hedging purposes only and as approved by the IRDA.

STRATEGY: To dynamically manage the allocation between equities and fixed income instruments, while using derivatives when necessary and for hedging purposes only. The equity investment strategy will revolve around building and actively managing a well-diversified equity portfolio of value & growth driven fundamentally strong blue-chip companies by following a research-focused investment approach. On the fixed income side, investments will be made in government securities, high rated corporate bonds and money market instruments.

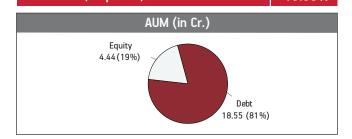
NAV as on 31st March 2019: ₹21.1549

Asset held as on 31st March 2019: ₹22.99 Cr

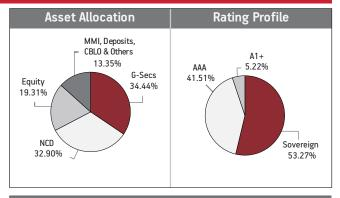
SECURITIES	Holding
GOVERNMENT SECURITIES	34.44%
6.35% GOI 2020 (MD 2/01/2020)	17.39%
182 Days TBill (MD 12/09/2019)	12.54%
7.80% GOI (MD 03/05/2020)	4.52%

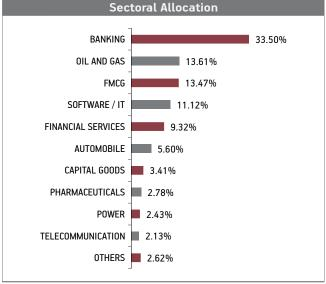
CORPORATE DEBT	32.90%
9.25% Power Grid Corporation NCD (MD 26/12/2019)	8.80%
8.50% Nuclear Power Corpn NCD (MD 16/11/2019)	8.76%
8.70% Power Finance Corpn Ltd NCD (MD 15/01/2020)	4.83%
9.40% HDFC Ltd NCD (MD 26/08/2019)	
Put 26/08/2016 Series M -	4.37%
8.76% Power Finance Corpn. Ltd. NCD (MD 07/11/2019)	3.94%
8.37% NABARD NCD (MD 22/06/2020) 16C	2.19%

EQUITY	19.31%
Reliance Industries Limited	2.05%
HDFC Bank Limited	1.94%
ICICI Bank Limited	1.79%
Housing Development Finance Corporation	1.48%
ITC Limited	1.32%
Infosys Limited	1.14%
Tata Consultancy Services Limited	1.01%
State Bank of India	0.86%
Larsen & Toubro Limited	0.66%
Asian Paints Limited	0.65%
Other Equity	6.41%
MMI, Deposits, CBLO & Others	13.35%



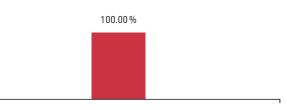
FUND MANAGER: Mr. Deven Sangoi (Equity), Ms. Richa Sharma (Debt)





Maturity (in years)	0.62
Yield to Maturity	6.86%
Modified Duration	0.46
	C::

Maturity Profile



Less than 2 years

Fund Update:

Exposure to equities has increased to 19.31% from 18.57% and MMI has decreased to 13.35% from 26.05% on a MOM basis.

Titanium I fund continues to be predominantly invested in large cap stocks and highest rated fixed income instruments.

About The Fund Date of Inception: 16-Mar-10

OBJECTIVE: To optimize the participation in an actively managed well-diversified equity portfolio of fundamentally strong blue chip companies which using debt instruments and derivatives to ensure capital protection after five years. The use of derivatives will be for hedging purposes only and as approved by the IRDA.

STRATEGY: To dynamically manage the allocation between equities and fixed income instruments, while using derivatives when necessary and for hedging purposes only. The equity investment strategy will revolve around building and actively managing a well-diversified equity portfolio of value & growth driven fundamentally strong blue-chip companies by following a research-focused investment approach. On the fixed income side, investments will be made in government securities, high rated corporate bonds and money market instruments.

NAV as on 31st March 2019: ₹20.5967

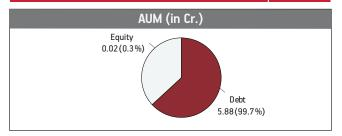
Asset held as on 31st March 2019: ₹5.90 Cr

SECURITIES	Holding
GOVERNMENT SECURITIES	34.46%
8.27% GOI 2020 (MD 09/06/2020)	17.29%
7.80% GOI (MD 03/05/2020)	17.17%

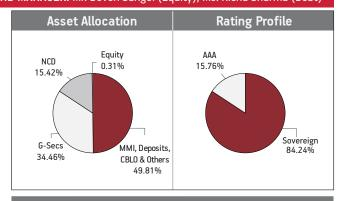
CORPORATE DEBT	15.42%
8.49% NHPC Ltd NCD (MD 26/11/2020) (SR S1)	8.58%
8.37% NABARD NCD (MD 22/06/2020) 16C	6.84%

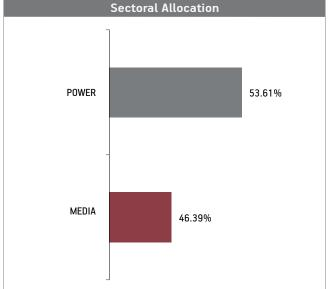
EQUITY	0.31%
NTPC Limited	0.17%
6% Zee Entertainment Enterprises Ltd	d Cum
Red Non Con Pref Share	0.14%

MMI, Deposits, CBLO & Others 49.81%



FUND MANAGER: Mr. Deven Sangoi (Equity), Ms. Richa Sharma (Debt)





Maturity (in years)	0.64
Yield to Maturity	6.64%
Modified Duration	0.57
Maturity Profile	

100.00%

Less than 2 years

Fund Update:

Exposure to equities has decreased to 0.31% from 38.98% and MMI has increased to 49.81% and from 9.84% on a M0M basis.

Titanium II fund continues to be predominantly invested in large cap stocks and highest rated fixed income instruments.

Date of Inception: 16-Jun-10

OBJECTIVE: To optimize the participation in an actively managed well-diversified equity portfolio of fundamentally strong blue chip companies which using debt instruments and derivatives to ensure capital protection after five years. The use of derivatives will be for hedging purposes only and as approved by the IRDA.

STRATEGY: To dynamically manage the allocation between equities and fixed income instruments, while using derivatives when necessary and for hedging purposes only. The equity investment strategy will revolve around building and actively managing a well-diversified equity portfolio of value & growth driven fundamentally strong blue-chip companies by following a research-focused investment approach. On the fixed income side, investments will be made in government securities, high rated corporate bonds and money market instruments.

NAV as on 31st March 2019: ₹18.8572

Asset held as on 31st March 2019: ₹3.16 Cr

SECURITIES	Holding
GOVERNMENT SECURITIES	27.17%
7.80% GOI (MD 03/05/2020)	16.03%
8.27% GOI 2020 (MD 09/06/2020)	11.14%

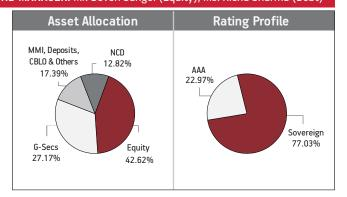
CORPORATE DEBT	12.82%
8.95% LIC Housing Finance Ltd NCD (MD 15/09/2020)	6.44%
8.37% NABARD NCD (MD 22/06/2020) 16C	6.38%

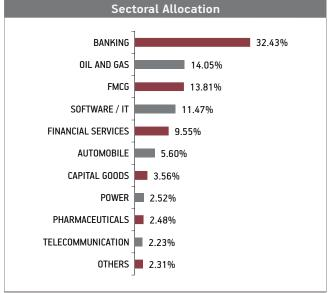
EQUITY	42.62%
Reliance Industries Limited	4.67%
HDFC Bank Limited	4.47%
ICICI Bank Limited	3.94%
Housing Development Finance Corporation	3.40%
ITC Limited	3.03%
Infosys Limited	2.60%
Tata Consultancy Services Limited	2.29%
State Bank of India	1.76%
Larsen & Toubro Limited	1.52%
Asian Paints Limited	1.45%
Other Equity	13.50%

AUM (in Cr.)		
Equity 1.35(43%) Debt 1.81(57%)		

MMI, Deposits, CBLO & Others

FUND MANAGER: Mr. Deven Sangoi (Equity), Ms. Richa Sharma (Debt)





Maturity (in years)	0.86	
Yield to Maturity	6.73%	
Modified Duration	0.78	
Maturity Profile		



Less than 2 years

Fund Update:

Exposure to equities has slightly increased to 42.62% from 42.02% and MMI has increased to 17.39% from 16.61% on a MOM basis.

Titanium III fund continues to be predominantly invested in large cap stocks and highest rated fixed income instruments.

About The Fund Date of Inception: 12-Mar-03

OBJECTIVE: The objective of this Investment Fund Option is to generate consistent returns through active management of fixed income portfolio and focus on creating long-term equity portfolio, which will enhance yield of composite portfolio with minimum risk.

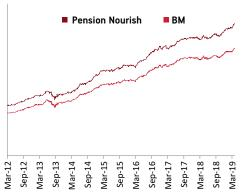
STRATEGY: To invest in fixed income securities with marginal exposure to equity up to 10% at low level of risk. This product is suitable for those who want to preserve their capital and earn steady return on investment through higher exposure to debt securities.

NAV as on 31st March 2019: ₹ 36.1292

BENCHMARK: BSE 100, Crisil Composite Bond Fund Index & Crisil Liquid Fund Index

Asset held as on 31st March 2019: ₹8.89 Cr

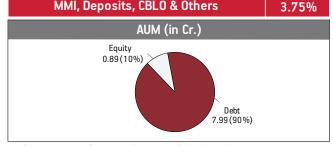
FUND MANAGER: Mr. Sandeep Jain (Equity), Ms. Richa Sharma (Debt)



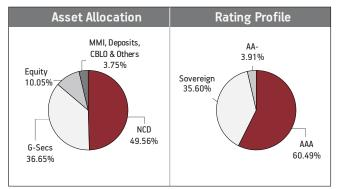
Sep	Ma
SECURITIES	Holding
GOVERNMENT SECURITIES	36.65%
8.33% GOI 2026 (MD 09/07/2026)	17.79%
8.28% GOI 2027 (MD 21/09/2027)	7.08%
9.95% Food Corporation Of India NCD (MD 07/03/20)	22) 5.96%
8.30% GOI 2040 (MD 02/07/2040)	2.40%
7.59% GOI 2026 (MD 11/01/2026)	2.23%
8.24% GOI 2033 (MD 10/11/2033)	1.19%

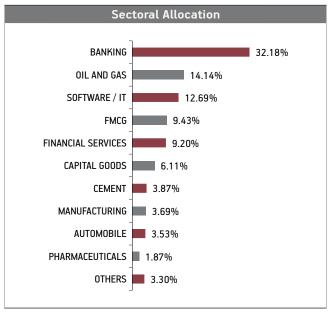
CORPORATE DEBT	49.56%
8.40% Nuclear Power Corp Of India Ltd (D)	
(MD 28/11/2028) SE	9.21%
9.04% Rural Electrification Corpn. Ltd. NCD (MD 12/10/2019)	9.07%
8.12% ONGC Mangalore Petrochemicals Limited NCD	
(MD 10/06/2019)	7.88%
8.00% Reliance Jio Infocomm Limited NCD (MD $16/04/2023$)	5.67%
9.37% Power Finance Corporation Ltd NCD (MD 19/08/2024)	4.78%
10.70% IRFC NCD (MD 11/09/2023)	3.76%
8.90% Steel Authority Of India (MD 01/05/2019) Call FR 01/0	5 3.37%
9.15% Export Import Bank Of India NCD (MD 05/09/2022)	2.35%
9.36% Power Finance Corpn. Ltd. NCD (MD 01/08/2021)	2.33%
8.02% BPCL Ltd NCD (MD 11/03/2024)	1.13%
Other Corporate Debt	0.01%

EQUITY	10.05%
HDFC Bank Limited	1.11%
Reliance Industries Limited	0.96%
Housing Development Finance Corporation	0.77%
ITC Limited	0.65%
ICICI Bank Limited	0.62%
Infosys Limited	0.53%
Tata Consultancy Services Limited	0.43%
Larsen & Toubro Limited	0.36%
Axis Bank Limited	0.35%
Kotak Mahindra Bank Limited	0.35%
Other Equity	3.94%
MMI Demonite CDI O 0 Others	2.750/









Maturity (in years) 5.46		
Yield to N	laturity	7.64%
Modified [Duration	3.80
	Maturity Profile	
24.58%	32.31%	43.11%
Less than 2 years	2 to 7years	7 years & above

Fund Update:

Exposure to equities has increased to 10.05% from 9.74% and MMI has decreased to 3.75% from 6.63% on a MOM basis.

Pension nourish fund continues to be predominantly invested in highest rated fixed income instruments.

About The Fund Date of Inception: 18-Mar-03

OBJECTIVE: This Investment Fund Option helps you grow your capital through enhanced returns over a medium to long term period through investments in equity and debt instruments, thereby providing a good balance between risk and return. This Investment Fund Option is suitable for those who want to earn a higher return on investment through balanced exposure to equity and debt securities.

STRATEGY: To earn capital appreciation by maintaining diversified equity portfolio and seek to earn regular return on the fixed income portfolio by active management resulting in wealth creation for policyholders.

NAV as on 31st March 2019: ₹46.9951

BENCHMARK: BSE 100, Crisil Composite Bond Fund Index & Crisil Liquid Fund Index

FUND MANAGER: Mr. Deven Sangoi (Equity), Ms. Richa Sharma (Debt)

Asset held as on 31st March 2019: ₹23.75 Cr

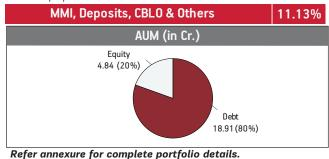




SECURITIES	Holding
GOVERNMENT SECURITIES	27.25%
7.59% GOI 2029 (MD 20/03/2029)	9.50%
8.24% GOI 2033 (MD 10/11/2033)	6.65%
8.83% GOI 2041 (MD 12/12/2041)	3.55%
7.50% GOI 2034 (10/08/2034)	3.42%
8.28% GOI 2027 (MD 21/09/2027)	1.18%
8.30% GOI 2042 (MD 31/12/2042)	1.13%
8.83% GOI 2023 (MD 25/11/2023)	1.04%
6.01% GOI 2028 (MD 25/03/2028)	0.78%

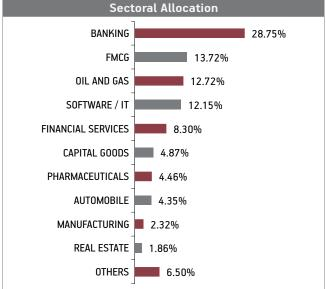
CORPORATE DERI	41.24%
8.90% Steel Authority Of India (MD 01/05/2019)	
Call FR 01/05	8.42%
9.37% Power Finance Corporation Ltd NCD (MD 19/08/2024)	6.70%
7.52% NHPC Ltd NCD SR-V2 STRRP A (MD 06/06/2023)	5.85%
HDFC Ltd. ZCB (MD 10/05/2021)Series P-010	5.40%
9.24% LIC Housing Finance Ltd NCD (MD 30/09/2024)	4.40%
7.89% Can Fin Homes Ltd. NCD MD (18/05/2022) Series 6	2.55%
8.30% REC. Ltd. NCD (MD 10/04/2025)	2.53%
7.79% HDB Fin.Ser.Ltd NCD SR-A/1/104 Op 1	
(MD 14/06/2019)	1.68%
8.70% PFC Ltd. NCD (MD 14/05/2025)	1.29%
8.51% NABARD NCD (MD 19/12/2033) Series LTIF 3C	1.29%
Other Corporate Debt	1.14%
FOLUTY	00 000/

EŲUIIY	20.38%
Reliance Industries Limited	2.14%
HDFC Bank Limited	2.08%
Housing Development Finance Corporation	1.69%
Infosys Limited	1.31%
Larsen & Toubro Limited	0.99%
Asian Paints Limited	0.94%
ICICI Bank Limited	0.92%
Kotak Mahindra Bank Limited	0.89%
Tata Consultancy Services Limited	0.80%
ITC Limited	0.78%
Other Equity	7.84%
MMI Denosits CRLO & Others	11 130%



MMI, Deposits, CBL0 & Others _ 11.13% 12.29% Equity 20.38% NCD Sovereign 41.24% AAA 39.78% 47.93% G-Secs 27.25%

Rating Profile



7.27	
7.98%	
4.51	
	7.98%



Fund Update:

Exposure to equities has increased to 20.38% from 19.52% and MMI has decreased to 11.13% from 12.01% on a MOM basis.

Pension growth fund continues to be predominantly invested in highest rated

About The Fund Date of Inception: 12-Mar-03

OBJECTIVE: This Investment Fund Option helps build your capital and generate better returns at moderate level of risk, over a medium or long-term period through a proper balance of investment in equity and debt.

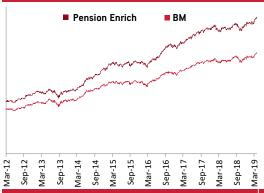
STRATEGY: To generate better return with moderate level of risk through active management of fixed income portfolio and focus on creating a longterm equity portfolio, which will enhance yield of the composite portfolio with low level of risk.

NAV as on 31st March 2019: ₹56.4178

BENCHMARK: BSE 100, Crisil Composite Bond Fund Index & Crisil Liquid Fund Index

Asset held as on 31st March 2019: ₹133.67 Cr

FUND MANAGER: Mr. Trilok Agarwal (Equity), Ms. Richa Sharma (Debt)



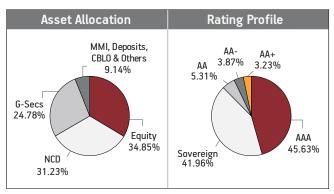
SECURITIES	Holding
GOVERNMENT SECURITIES	24.78%
8.28% GOI 2027 (MD 21/09/2027) 8.30% GOI 2042 (MD 31/12/2042) 7.59% GOI 2026 (MD 11/01/2026) 9.95% Food Corporation Of India NCD (MD 07/03/2022) 9.15% GOI 2024 (MD 14/11/2024) 8.60% GOI 2028 (MD 02/06/2028)	9.80% 4.81% 4.56% 2.38% 1.63% 1.60%
CORRORITE DERT	04.000/

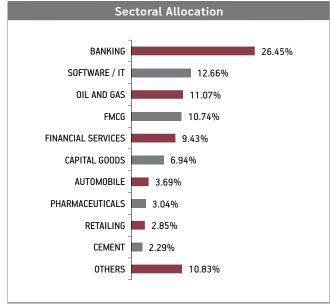
CORPORATE DEBT	31.23%
9.25% Power Grid Corporation Ltd NCD (MD 09/03/2027) 8.12% Export Import Bank Of India NCD	7.91%
(MD 25/04/2031) SR-T02	3.56%
9.55% Hindalco Industries Ltd. NCD (MD 25/04/2022) 8.90% Steel Authority Of India (MD 01/05/2019)	2.33%
Call FR 01/05	2.24%
8.74% Mahindra Rural Housing Finance NCD	
(MD 05/08/2019)	1.87%
9.37% Power Finance Corporation Ltd NCD	
(MD 19/08/2024)	1.59%
8.51% NABARD NCD (MD 19/12/2033) Series LTIF 3C	1.53%
8.40% Larsen & Toubro Ltd NCD (MD 24/09/2020)	1.51%
8.05% NTPC Ltd NCD (MD 05/05/2026)-Series 60	1.48%
10.70% IRFC NCD (MD 11/09/2023)	1.25%
Other Corporate Debt	5.96%
FOLITY	34.85%

EQUITY	34.85%
HDFC Bank Limited	3.53%
Reliance Industries Limited	3.12%
ITC Limited	2.10%
Housing Development Finance Corporation	1.95%
Infosys Limited	1.92%
ICICI Bank Limited	1.58%
Larsen & Toubro Limited	1.30%
Tata Consultancy Services Limited	1.22%
Kotak Mahindra Bank Limited	1.11%
Axis Bank Limited	0.94%
Other Equity	16.07%
MMI Danasita CDI O 0 Othara	0.470/

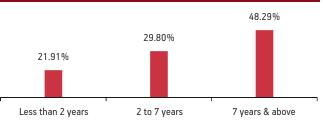
wiwii, Deposits, CDLO & Others	9.14%
AUM (in Cr.)	
Equity 46.58 (35%) Debt 87.09 (65%)	

Refer annexure for complete portfolio details.





Maturity (in years)	7.70	
Yield to Maturity	7.77%	
Modified Duration	4.86	
Maturity Profile		
	40.200/	



Fund Update:

Exposure to equities has increased to 34.85% from 33.64% and MMI has increased to 9.14% from 6.06% on a MOM basis.

Pension enrich fund continues to be predominantly invested in large cap stocks and highest rated fixed income instruments.

Liquid Plus Fund	
Government Securities	0.85
364 Days TBill (MD 10/10/2019)	0.85
Corporate Debt	71.83
8.90% Steel Authority Of India (MD 01/05/2019)	7.05
Call Fr 01/05 8.12% ONGC Mangalore Petrochemicals Limited NCD	6.18
(MD 10/06/2 8.50% Nuclear Power Corpn NCD (MD 16/11/2019)	6.02
7.65% IRFC NCD (MD 30/07/2019)	4.56
7.85% NABARD NCD (MD 31/05/2019)	4.56
9.30% Power Grid Corp (04/09/19)	3.88
8.7110% HDB Financial Services Limited NCD (MD 18/02/2021)	3.58
8.35% LIC Housing Finance Ltd.NCD (MD 18/10/2019) NCD Tr 272	3.53
7.85% Power Finance Corporation Ltd NCD	3.51
(MD 15/04/2019) 7.57% Ultratech Cement Ltd NCD (MD 13/08/2019)	3.51
7.72% IRFC NCD (MD 07/06/2019) Series 128	3.33
8.26% HDFC Ltd. NCD (12/08/2019)	3.16
9.02% Rural Electrification Corpn. Ltd. NCD	
(MD 18/06/2019)	2.46
8.93% Power Grid Corporation Of India Ltd NCD (MD 20/10/2019	2.12
7.85% HDFC Ltd NCD (MD 21/06/2019)	2.10
9.02% Rural Electrification Corpn. Ltd. NCD (MD 19/11/2019)	1.77
8.54% NHPC Ltd NCD (MD 26/11/2019) (SR S2)	1.77
7.79% HDB Fin.Ser.Ltd NCD SR-A/1/104 0p 1 (MD 14/06/2019)	1.75
10.50% AU Small Finance Bank Limited NCD (MD 19/04/2019)	1.55
7.8% Power Finance Corporation Ltd NCD (MD 07/06/2019)	1.40
8.18% NABARD NCD (MD 10/02/2020)	1.06
6.91% NHPC Ltd NCD (MD 15/09/2019) W1	1.05
9.51% LIC Housing Finance Ltd NCD (MD 24/07/2019)	0.70
7.085% LIC Housing Finance Ltd NCD Tr-348 0p-II (MD 23/04/2019)	0.70
8.64% Power Grid NCD MD (08/07/2019)	0.53
MMI, Deposits, CBLO & Others	27.32
Federal Bank Ltd CD (MD 06/03/2020)	3.27
NABARD CD (MD 10/12/19)	2.66
Kotak Mahindra Prime Ltd CP (MD 11/09/2019)	2.54
Fullerton India Credit Co. Ltd. CP (MD 03/05/2019)	1.74
Hero Fincorp Limited CP (MD 21/06/2019)	1.72
Can Fin Homes Ltd CP (MD 31/10/2019)	1.67
Axis Bank CD (MD 08/08/2019)	1.37
8.50% Corp Bank FD QTR Comp (MD 15/05/2019) (Fv 1.01 Crs)	1.06
8.75% AU Small Finance Bank FD QTR Comp	0.88
(MD 15/02/2020) G 8.50% Ujjivan Small Finance Bank-Fd (MD 11/09/2019)	0.70
7.85% DCB Bank (MD 14/08/2020)	0.70
Small Industries Development Bank Of India CD (MD 28/05/19)	0.69
Indiabulls Housing Finance Ltd CP (MD 14/06/2019)	0.69
9.75% State Bank Of Bikaner FD QTR Comp (MD 21/05/2019)	0.35
8.75% Bank Of Baroda FD Comp (MD 17/09/2019) FV (99 Lac)	0.35
9.75% State Bank Of Bikaner FD QTR Comp	0.35
(MD 27/05/2019) Reliance Liquid Fund-Growth Option	0.15
Cash & Cash Equivalent	6.42
Assure Fund	

Government Securities	4.24
364 Days TBill (MD 20/09/2019)	2.56
9.23% State Developement -Gujrat 2022 (MD 30/03/2022)	1.03
9.14% State Developement -Andhra Pradesh 2022 (MD 25/04/2022)	0.65
Corporate Debt	73.46
Corporate Debt 8.90% Steel Authority Of India (MD 01/05/2019) Call Fr 01/05	73.46 5.01
8.90% Steel Authority Of India (MD 01/05/2019)	

HDB Financial Services Limited Series 124 ZCB MD 29/10/2021	2.87
10.90% AU Small Finance Bank Limited NCD	2.84
(MD 30/05/2025) 9.10% Fullerton India Credit Co.Ltd.NCD	
	2.73
(15/12/2021) S-68 Opt-II 8.60% ONGC Petro Additions Limited NCD	
(MD 11/03/2022)	2.71
8.25% Indian Railway Fin Corp NCD (MD 28/02/2024)	2.69
9.75% U.P.Power Corp Series B (MD 20/10/20)	2.69
8.30% GAIL (India) Ltd. NCD 2015-Series-1(A)	2.00
(MD 23/02/2022)	2.68
8.40% Larsen & Toubro Ltd NCD (MD 24/09/2020)	2.66
8.37% Rural Electrification Corpn. Ltd. NCD	2.66
(MD 14/08/2020)	2.00
8.40% Power Grid Corporation NCD (MD 27/05/2020) [B]	2.66
7.89% Can Fin Homes Ltd. NCD MD (18/05/2022) Series 6	2.66
8.13% Power Grid Corporation NCD (MD 25/04/2020) [A]	2.66
8.50% NHPC Ltd NCD SR-T STRRP A (MD 14/07/2019)	2.64
7.60% HDFC Ltd NCD-Series R 014 (MD 26/06/2020)	2.64
7.48% GRUH Finance Ltd NCD (MD 10/06/19) F-013	2.64
7.24% Rural Electrification Corpn. Ltd. NCD	2.62
(MD 21/10/2021)	2.02
7.50% Tata Motors Ltd NCD (MD 22/06/2022)	2.59
Housing Developement Finance Corp ZCB SR-Q 013	2.49
(MD 09/03/2020)	
8.50% NABARD NCD SR 19F (MD 31/01/2023)	2.16
8.37% NABARD NCD (MD 22/06/2020) 16C	1.60
7.63% PNB Housing Finance Ltd NCD (MD 15/12/2020)	1.58
6.99% Ultratech Cement Ltd NCD (MD 24/11/2021)	1.56
HDFC Ltd. ZCB (MD 10/05/2021)Series P-010	1.35
9.00% LIC Housing Finance Ltd NCD (MD 23/11/2020)	1.08
9.75% Tata Motors Ltd NCD (MD 24/05/2020)	0.91
9.70% Power Finance Corpn. Ltd. NCD (MD 09/06/2021)	0.55
9.60% Hindalco Industries Ltd. NCD (MD 02/08/2022)	0.55
9.61% Power Finance Corporation Ltd (MD 29/06/2021)	0.55
7.8% Power Finance Corporation Ltd NCD	0.53
(MD 07/06/2019)	0.55
MMI Donosita CDI 0 9 Othora	22.20

MMI, Deposits, CBLO & Others	22.30
NTPC Ltd CP (MD 18/06/2019)	5.20
NABARD CD (MD 11/06/19)	4.42
Small Industries Development Bank Of India CD (MD 28/05/19)	3.65
8.75% AU Small Finance Bank FD QTR Comp (MD 15/02/2020)	1.32
8.50% Ujjivan Small Finance Bank-FD (MD 11/09/2019)	1.06
Reliance Liquid Fund-Growth Option	0.98
Axis Liquid Fund - Growth Option	0.63
Aditya Birla Sun Life Liquid Fund - Growth	0.53
SBI Liquid Fund - Regular Plan - Growth	0.53
UTI- Liquid Fund-Cash Plan-Inst Growth	0.53
Sundaram Money Fund Regular Growth	0.53
Kotak Liquid Regular Plan Growth	0.53
9.75% State Bank Of Bikaner FD QTR Comp (MD 23/05/2019)	0.52
9.75% State Bank Of Bikaner FD QTR Comp (MD 12/09/2019)	0.52
9.75% State Bank Of Bikaner FD QTR Comp (MD 13/02/2020)	0.52
Cash & Cash Equivalent	0.84

Income Advantage Fund

Government Securities	36.97
7.95% GOI 2032 (28.08.2032)	6.97
7.61% GOI 2030 (MD 09/05/2030)	5.30
7.88% GOI 2030 (MD 19/03/2030)	3.86
8.15% State Developement Loan-Tamilnadu 2028 (MD 09/05/2028)	3.79
6.79% GOI 2027 (MD 15/05/2027)	3.62
364 Days TBill (MD 20/09/2019)	3.22
8.19% Karnataka SDL (23/01/2029)	1.73
8.24% GOI 2033 (MD 10/11/2033)	1.73
7.59% GOI 2029 (MD 20/03/2029)	1.51
7.17% GOI 2028 (MD 08/01/2028)	1.48
8.18% State Developement Loan-Tamilnadu 2028 (MD 19/12/2028)	1.07
7.32% GOI 2024 (MD 28/01/2024)	1.05
6.57% GOI 2033 (MD 05/12/2033)	0.68
8.97% GOI 2030 (MD 05/12/2030)	0.50
8.28% GOI 2027 (MD 21/09/2027)	0.24
7.59% GOI 2026 (MD 11/01/2026)	0.21

Corporate Debt	57.64
9.05% Reliance Industries Ltd NCD (MD 17/10/2028)	6.35
2% Tata Steel Ltd NCD (MD 23/04/2022)	4.30
9.05 HDFC Ltd. NCD Series U-001 (MD 16/10/2028)	3.97
8.45% IRFC NCD (MD 04/12/2028)	3.82
8.30% NTPC Ltd NCD (MD 15/01/2029) Series 67	3.79
LIC Housing Finance Ltd. ZCB Opt-1 (MD 25/03/2021)	3.15
HDFC Ltd. ZCB (MD 10/05/2021)Series P-010 10.90% AU Small Finance Bank Limited NCD	2.90
(MD 30/05/2025)	2.43
LIC Housing Finance Ltd. Tr 363 ZCB (MD 25/02/2020)	2.37
8.05% NTPC Ltd NCD (MD 05/05/2026)-Series 60	2.24
9.25% Reliance Jio Infocomm Limited NCD	1.92
(MD 16/06/2024)	1.92
7.99% Tata Motors Fin Ltd NCD. Zero Coupon	1.75
(7.99% XIRR) NCD HDB Financial Services Limited Series 124 ZCB	
MD 29/10/2021	1.64
7.50% Tata Motors Ltd NCD (MD 22/06/2022)	1.48
8.51% NABARD NCD (MD 19/12/2033) Series LTIF 3C	1.38
9.13% Cholamandalam Investment And Finance Co. Ltd.	1.21
NCD (MD 31/05/2019)	1.21
8.90% Steel Authority Of India (MD 01/05/2019)	1.20
Call Fr 01/05	0.01
8.33% Hinduja Leyland Finance Limited (MD 27/09/2019)	0.91
9.75% U.P.Power Corp Series D (MD 20/10/22) 8.85% NHPC Ltd NCD R-2 STRRP 14 (MD 11/02/2026)	0.78
9.75% U.P.Power Corp Series C (MD 20/10/21)	0.78
8.25% Indian Railway Fin Corp NCD (MD 28/02/2024)	0.77
8.55% LIC Housing Finance Ltd. NCD (MD 14/08/2025)	0.76
9.30% Steel Authority Of India (MD 25/05/2020)	0.76
8.44% HDFC Ltd. NCD MD (01/06/2026) Put 01/12/2017	
SR P - 15	0.76
8.29% MTNL NCD (MD 28/11/2024) Series IV-D 2014	0.76
8.65% Steel Authority Of India (MD 30/12/2019)	0.76
7.90% Nirma Ltd NCD SR III (MD 28/02/2020)	0.75
8.60% Steel Authority Of India (MD 19/11/2019)	0.56
9.75% Tata Motors Ltd NCD (MD 24/05/2020)	0.54
8.87% Export Import Bank Of India NCD (MD 10/10/2022) 8.20% Power Finance Corpn. Ltd. NCD (MD 10/03/2025)	0.47
9.37% Power Finance Corporation Ltd NCD	0.45
(MD 19/08/2024)	0.32
9.25% LIC Housing Finance Ltd NCD (MD 12/11/2022)	0.32
8.85% Axis Bank NCD (MD 05/12/2024)	0.31
8.12% ONGC Mangalore Petrochemicals Limited NCD	0.23
(MD 10/06/2019)	0.23
MMI, Deposits, CBLO & Others	5.39
Aditya Birla Sun Life Liquid Fund - Growth	0.41
Kotak Liquid Regular Plan Growth	0.41
9.75% SBI_FD_OTR_Comp_(MD 15/05/2019)	0.15
9.75% State Bank Of Bikaner FD QTR Comp	0.15
(MD 09/05/2019)	0.13
9.75% State Bank Of Bikaner FD QTR Comp	0.15
(MD 13/09/2019) 9.75% State Bank Of Bikaner FD OTR Comp	
(MD 13/05/2019)	0.15
9.75% State Bank Of Bikaner FD QTR Comp	0.15
(MD 11/09/2019)	0.13
9.75% State Bank Of Bikaner FD QTR Comp	0.15
(MD 14/05/2019) 9.75% State Bank Of Bikaner FD QTR Comp	
(MD 10/05/2019)	0.15
Cash & Cash Equivalent	3.52

Income Advantage Guaranteed 39.58 Government Securities 7.35% GOI (MD 22/06/2024). 6.33 7.59% GOI 2029 (MD 20/03/2029) 5.94 8.17% GOI 2044 (MD 01/12/2044) 3.50 8.35% State Developement -Gujrat 2029 3.18 (MD 06/03/2029) 7.59% GOI 2026 (MD 11/01/2026) 3.16 7.61% GOI 2030 (MD 09/05/2030) 3.13 8.83% GOI 2041 (MD 12/12/2041) 2.81 7.95% GOI 2032 (28.08.2032) 2.56 8.13% GOI 2045 (MD 22/06/2045) 1.98 8.24% GOI 2033 (MD 10/11/2033) 1.90 364 Days TBill (MD 20/09/2019) 1.82 8.60% GOI 2028 (MD 02/06/2028) 1.33 8.18% State Developement Loan-Tamilnadu 2028 1.26 (MD 19/12/2028) 8.30% GOI 2040 (MD 02/07/2040) 0.67

	F 5 0 0 0
Corporate Debt	57.88
7.50% Tata Motors Ltd NCD (MD 22/06/2022)	6.12
2% Tata Steel Ltd NCD (MD 23/04/2022)	5.73
8.51% NABARD NCD (MD 19/12/2033) Series LTIF 3C	3.82
10.90% AU Small Finance Bank Limited NCD (MD 30/05/2025)	3.35
9.475% Aditya Birla Finance Ltd NCD G-8	
(MD 18/03/2022)	3.27
8.29% MTNL NCD (MD 28/11/2024) Series IV-D 2014	3.15
7.89% Can Fin Homes Ltd. NCD MD (18/05/2022) Series 6	3.14
8.12% Export Import Bank Of India NCD (MD 25/04/2031)	3.09
SR-T02 8.14% Nuclear Power Corpn Of India Ltd	
(MD 25/03/2026) SR-X	2.50
8.72% Kotak Mahindra Bank Ltd NCD (MD 14/01/2022)	1.92
8.50% Indiabulls Housing Finance Ltd NCD SR I-010	1.00
(MD 27/03/2020)	1.89
7.90% Nirma Ltd NCD SR III (MD 28/02/2020)	1.87
8.50% NHPC Ltd NCD SR-T STRRP L (MD 14/07/2030)	1.59
7.99% Tata Motors Fin Ltd NCD. Zero Coupon	1.45
(7.99% XIRR) NCD	1.32
9.25% Power Grid Corporation Ltd NCD (MD 09/03/2027) 9.40% Rural Electrification Corpn. Ltd. NCD	
(MD 17/07/2021)	1.29
8.74% Mahindra Rural Housing Finance NCD	1.25
(MD 05/08/2019)	
8.20% Power Finance Corpn. Ltd. NCD (MD 10/03/2025) 8.14% Nuclear Power Corpn Of India Ltd (MD 25/03/2027)	1.24
SR-XX	0.94
Housing Developement Finance Corp ZCB SR-Q 013	0.73
(MD 09/03/2020)	0.75
9.25% Reliance Jio Infocomm Limited NCD (MD 16/06/2024)	0.66
9.36% Power Finance Corpn. Ltd. NCD (MD 01/08/2021)	0.65
8.84% Power Finance Corporation Ltd NCD	
(MD 04/03/2023)	0.65
8.85% Axis Bank NCD (MD 05/12/2024)	0.64
8.51% India Infradebt Ltd NCD (MD 10/05/2021) SR I	0.64
8.49% L&T Infra Debt Fund Ltd NCD (MD 28/01/2025)	0.63
8.40% Larsen & Toubro Ltd NCD (MD 24/09/2020)	0.63
9.44% LIC Housing Finance Ltd NCD (MD 30/08/2019)	0.63
9.00% Indiabulls Housing Finance Ltd NCD	0.62
(MD 21/06/2019)	0.70
9.23% LIC Housing Finance Ltd NCD (MD 13/12/2022)	0.46
10.10% Power Grid Corporation NCD (12/06/2022)	0.42
10.70% IRFC NCD (MD 11/09/2023)	0.35
9.48% REC Ltd. NCD (MD 10/08/2021)	0.32
8.70% Power Grid Corporation NCD (MD 15/07/2023) [B]	0.32
7.60% Axis Bank Ltd NCD (MD 20/10/2023)	0.31
7.93% Power Grid Corporation NCD (MD 20/05/2028) [L]	0.31
MMI, Deposits, CBLO & Others	2.54
Trep - 02 Apr 2019	0.02
Cash & Cash Equivalent	2.51

MMI, Deposits, CBLO & Others	2.54
Trep - 02 Apr 2019	0.02
Cash & Cash Equivalent	2.51

Protector Fund

Government Securities	39.36
7.88% GOI 2030 (MD 19/03/2030)	10.38
7.59% GOI 2029 (MD 20/03/2029)	5.80
9.23% GOI 2043 (MD 23/12/2043)	3.23
7.59% GOI 2026 (MD 11/01/2026)	2.94
8.28% GOI 2027 (MD 21/09/2027)	2.28
8.24% GOI (MD 15/02/2027)	2.21
8.33% GOI 2026 (MD 09/07/2026)	1.98
8.30% GOI 2042 (MD 31/12/2042)	1.55
8.60% GOI 2028 (MD 02/06/2028)	1.55
7.50% GOI 2034 (10.08.2034)	1.45
6.79% GOI 2027 (MD 15/05/2027)	1.39
8.83% GOI 2041 (MD 12/12/2041)	1.30
9.95% Food Corporation Of India NCD (MD 07/03/2022)	1.07
8.32% GOI (MD 02/08/2032)	1.07
8.13% GOI (MD 21/09/2022)	0.49
8.13% GOI 2045 (MD 22/06/2045)	0.31
7.95% GOI 2032 (28.08.2032)	0.25
7.80% GOI (MD 03/05/2020)	0.12
Corporate Debt	47.03
2% Tata Steel Ltd NCD (MD 23/04/2022)	4.37
9.57% IRFC NCD (MD 31/05/2021)	3.02
9.55% Hindalco Industries Ltd. NCD (MD 25/04/2022)	3.00
Housing Developement Finance Corp ZCB SR-Q 013(MD 09/03/2020)	2.73

8.51% India Infradebt Ltd NCD (MD 10/05/2021) SR I	2.07
7.99% Tata Motors Fin Ltd NCD. Zero Coupon	1.68
(7.99% XIRR) NCD	
9.25% Power Grid Corporation Ltd NCD (MD 09/03/2027)	1.53
9.61% Power Finance Corporation Ltd (MD 29/06/2021)	1.50
8.88% Export Import Bank Of India NCD (MD 18/10/2022)	1.50
9.40% Rural Electrification Corpn. Ltd. NCD	1.50
(MD 17/07/2021) 8.85% Axis Bank NCD (MD 05/12/2024)	1 /0
8.85% Bajaj Finance Limited NCD (MD 23/03/2021)	1.49
(Series 159-)	1.48
8.50% NHPC Ltd NCD SR-T STRRP C (MD 14/07/2021)	1.47
8.45% HDFC Ltd. NCD MD (18/05/2026) (Series P - 012)	1.46
8.042% Bajaj Finance Limited NCD (Option I)	
(MD 10/05/2021)	1.46
8.96% Power Finance Corporation Ltd NCD	1 / C
(MD 21/10/2019)	1.46
9.32% Power Finance Corporation Ltd (MD 17/09/2019)	1.46
7.40% GRUH Finance Ltd NCD (MD 30/09/20) F-010	1.45
7.60% Axis Bank Ltd NCD (MD 20/10/2023)	1.29
9.35% Rural Electrification Corpn. Ltd. NCD	1.18
(MD 15/06/2022)	1.10
7.17% NHAI NCD MD (23/12/2021)	1.00
9.95% Tata Motors Ltd. NCD (MD 02/03/2020)	0.88
8.50% Repco Home Finance Ltd NCD (MD 04/10/2019)	0.87
8.74% Mahindra Rural Housing Finance NCD	0.87
(MD 05/08/2019)	
8.05% Repco Home Finance Ltd NCD Series 4	0.87
(MD 03/08/2020) 8.05% NTPC Ltd NCD (MD 05/05/2026)-Series 60	0.00
	0.86
9.25% Power Grid Corporation NCD (MD 26/12/2021)	0.75
9.25% LIC Housing Finance Ltd NCD (MD 12/11/2022) 8.85% Power Grid Corpn. Of India Ltd. NCD	0.61
(MD 19/10/2022)	0.60
8.72% Kotak Mahindra Bank Ltd NCD (MD 14/01/2022)	0.59
8.65% Rural Electrification Corpn. Ltd. NCD	
(MD 22/01/2020)	0.47
8.70% Power Finance Corporation Ltd. NCD	0.//
(MD 14/05/2020)	0.44
9.75% Tata Motors Ltd NCD (MD 24/05/2020)	0.29
8.02% BPCL Ltd NCD (MD 11/03/2024)	0.29
8.30% Rural Electrification Corpn. Ltd. NCD	0.29
(MD 10/04/2025)	
8.40% Power Grid Corporation NCD (MD 27/05/2030) [L]	0.23
Equity	9.95
HDFC Bank Limited	1.03
Reliance Industries Limited	0.92
Metionice iniciastries Elithica	0.52

Equity	9.95
HDFC Bank Limited	1.03
Reliance Industries Limited	0.92
ICICI Bank Limited	0.59
Housing Development Finance Corporation	0.58
Infosys Limited	0.56
Tata Consultancy Services Limited	0.44
ITC Limited	0.39
Bandhan Bank Ltd	0.35
Larsen & Toubro Limited	0.28
Axis Bank Limited	0.26
Kotak Mahindra Bank Limited	0.22
State Bank of India	0.21
Asian Paints Limited	0.20
Delta Corp Limited	0.19
IndusInd Bank Limited	0.18
Bajaj Finserv Limited	0.17
Mahindra & Mahindra Limited	0.17
Chambal Fertilisers N Chemicals Limited	0.16
Relaxo Footwears Limited	0.16
Maruti Suzuki India Limited	0.15
Nestle India Limited	0.15
Yes Bank Limited	0.15
Future Retail Limited	0.13
Coal India Limited	0.13
Tech Mahindra Limited	0.13
Container Corporation Of India Limited	0.13
Majesco Limited	0.13
Divis Laboratories Limited	0.12
Bajaj Finance Limited	0.12
ICICI Lombard General Insurance Company Limited	0.12
Hindustan Unilever Limited	0.11
Knr Constructions Limited	0.11
Indian Hotels Co. Limited	0.11
S.P.Apparels Limited	0.11
Dr Reddy Laboratories	0.11
ACC Limited	0.10

NTPC Limited	0.10
Cipla Limited FV 2	0.10
Marico Limited	0.10
Titan Company Limited	0.10
Castrol India Limited	0.09
Heidelbergcement India Limited	0.09
Eicher Motors Limited	0.08
United Breweries Limited	0.07
Persistent Systems Limited	0.03
Fine Organics Ltd	0.01
6% Zee Entertainment Enterprises Ltd Cum Red Non Con Pref Share	0.01

MMI, Deposits, CBLO & Others	3.66
SBI Liquid Fund - Regular Plan - Growth	0.57
Reliance Liquid Fund-Growth Option	0.48
Kotak Liquid Regular Plan Growth	0.36
Cash & Cash Equivalent	2.25

Builder Fund Government Securities 33.60 8.28% GOI 2027 (MD 21/09/2027) 6.33 6.97% GOI 2026 (MD 06/09/2026) 5.09 3.94 8.17% GOI 2044 (MD 01/12/2044) 7.88% GOI 2030 (MD 19/03/2030) 3.80 8.24% GOI (MD 15/02/2027) 3.10 8.32% GOI (MD 02/08/2032) 3.05 7.59% GOI 2026 (MD 11/01/2026) 2.64 8.24% GOI 2033 (MD 10/11/2033) 1.96 8.30% GOI 2040 (MD 02/07/2040) 1.38 7.95% GOI 2032 (28.08.2032) 1.24 8.08% GOI (MD 02/08/2022) 0.96 7.80% GOI (MD 11/04/2021) 0.11

7.80% GUI (MD 11/04/2021)	U. I I
Corporate Debt	42.72
Housing Developement Finance Corp ZCB	4.38
SR-Q 013 (MD 09/03/2020) 9.25% Power Grid Corporation Ltd NCD (MD 09/03/2027)	3.14
9.475% Aditya Birla Finance Ltd NCD G-8	
(MD 18/03/2022)	3.11
7.99% Tata Motors Fin Ltd NCD. Zero Coupon (7.99% XIRR) NCD	2.15
8.50% IRFC NCD (MD 22/06/2020)	1.99
8.85% Axis Bank NCD (MD 05/12/2024)	1.91
8.50% NHPC Ltd NCD SR-T STRRP D (MD 14/07/2022)	1.90
8.65% India Infradebt Ltd NCD (MD 21/08/2020)	1.88
8.29% MTNL NCD (MD 28/11/2024) Series IV-D 2014	1.88
8.042% Bajaj Finance Limited NCD (Option I) (MD 10/05/2021)	1.87
7.40% GRUH Finance Ltd NCD (MD 30/09/20) F-010	1.86
8.12% Export Import Bank Of India NCD (MD 25/04/2031) SR-T02	1.84
8.45% HDFC Ltd. NCD MD (18/05/2026) (Series P - 012)	1.50
8.40% Larsen & Toubro Ltd NCD (MD 24/09/2020)	1.50
8.90% Steel Authority Of India (MD 01/05/2019)	1.11
Call Fr 01/05 9.39% Power Finance Corporation Ltd NCD	1.00
(MD 27/08/2029)	1.00
8.70% Power Finance Corporation Ltd. NCD (MD 14/05/2020)	0.98
9.35% Rural Electrification Corpn. Ltd. NCD (MD 15/06/2022)	0.97
8.50% Repco Home Finance Ltd NCD (MD 04/10/2019)	0.93
8.72% Kotak Mahindra Bank Ltd NCD (MD 14/01/2022)	0.76
9.95% Tata Motors Ltd. NCD (MD 02/03/2020)	0.76
8.30% Rural Electrification Corpn. Ltd. NCD	
(MD 10/04/2025)	0.75
8.74% Mahindra Rural Housing Finance NCD (MD 05/08/2019)	0.74
8.02% BPCL Ltd NCD (MD 11/03/2024)	0.71
9.39% Power Finance Corporation Ltd NCD (MD 27/08/2024)	0.59
7.17% NHAI NCD MD (23/12/2021)	0.55
9.61% Power Finance Corporation Ltd (MD 29/06/2021)	0.39
8.85% Power Grid Corpn. Of India Ltd. NCD	0.39
(MD 19/10/2022)	
9.75% Tata Motors Ltd NCD (MD 24/05/2020)	0.38
8.49% L&T Infra Debt Fund Ltd NCD (MD 28/01/2025) 8.12% ONGC Mangalore Petrochemicals Limited NCD	0.38
(MD 10/06/2019) 8.60% Steel Authority Of India (MD 19/11/2019)	0.04
Equity	19.64

WEED ALL WAR	
HDFC Bank Limited Reliance Industries Limited	2.03
ICICI Bank Limited	1.82
Housing Development Finance Corporation	1.14
Infosys Limited	1.06
ITC Limited	0.90
Tata Consultancy Services Limited	0.87
Bandhan Bank Ltd	0.70
Kotak Mahindra Bank Limited	0.58
Larsen & Toubro Limited	0.52
Axis Bank Limited	0.51
Mahindra & Mahindra Limited	0.41
Asian Paints Limited	0.40
State Bank of India	0.38
Delta Corp Limited	0.35
IndusInd Bank Limited	0.35
Bajaj Finserv Limited	0.35
Chambal Fertilisers N Chemicals Limited	0.31
Maruti Suzuki India Limited	0.29
Yes Bank Limited	0.29
Nestle India Limited	0.29
Coal India Limited	0.26
Tech Mahindra Limited	0.26
Majesco Limited	0.25
Future Retail Limited	0.24
Divis Laboratories Limited	0.24
ICICI Lombard General Insurance Company Limited	0.24
Bajaj Finance Limited	0.24
Container Corporation Of India Limited	0.23
Hindustan Unilever Limited	0.22
Knr Constructions Limited	0.22
Indian Hotels Co. Limited	0.21
ACC Limited	0.21
Relaxo Footwears Limited	0.21
NTPC Limited	0.20
Marico Limited	0.20
Dr Reddy Laboratories	0.20
Cipla Limited FV 2	0.20
S.P.Apparels Limited	0.19
Titan Company Limited	0.19
Castrol India Limited	0.13
Heidelbergeement India Limited	0.17
Eicher Motors Limited	0.17
United Breweries Limited	
	0.15
HG Infra Engineering Ltd 6% Zee Entertainment Enterprises Ltd Cum Red Non Con	0.02
Pref Share	0.02
Fine Organics Ltd	0.02
MMI, Deposits, CBLO & Others	4.03
Sundaram Money Fund Regular Growth	0.88
Kotak Liquid Regular Plan Growth	0.67
Axis Liquid Fund - Growth Option	0.66
Cash & Cash Equivalent	1.83

MMI, Deposits, CBLO & Others	4.03
Sundaram Money Fund Regular Growth	0.88
Kotak Liquid Regular Plan Growth	0.67
Axis Liquid Fund - Growth Option	0.66
Cash & Cash Equivalent	1.83

Balancer Fund	
Government Securities	55.37
8.17% GOI 2044 (MD 01/12/2044)	8.54
8.33% GOI 2026 (MD 09/07/2026)	6.92
8.97% GOI 2030 (MD 05/12/2030)	6.36
8.20% GOI (MD 15/02/2022)	5.80
9.23% GOI 2043 (MD 23/12/2043)	5.78
8.60% GOI 2028 (MD 02/06/2028)	5.27
7.95% GOI 2032 (28.08.2032)	3.04
8.32% GOI (MD 02/08/2032)	2.09
8.30% GOI 2042 (MD 31/12/2042)	1.76
8.79% GOI 2021 (MD 08/11/2021)	1.72
8.15% GOI 2022 (MD 11/06/2022)	1.71
6.90% GOI (MD 13/07/2019)	1.64
7% Fertilizer Co SPL GOI 2022 (MD 10/12/2022)	1.64
8.08% GOI (MD 02/08/2022)	1.37
8.83% GOI 2023 (MD 25/11/2023)	0.88
8.28% GOI (MD 15/02/2032)	0.87
Corporate Debt	12.93
8.25% Indian Railway Fin Corp NCD (MD 28/02/2024)	3.35
9.39% Power Finance Corporation Ltd NCD (MD 27/08/2019)	3.30
9.47% Power Grid Corporation Ltd NCD (MD 31/03/2022)	2.58

9.35% Power Grid Corporation NCD (MD 29/08/2021)

1.70

8.90% Steel Authority Of India (MD 01/05/2019) Call Fr	1.31
01/05 9.36% Power Finance Corpn. Ltd. NCD (MD 01/08/2021)	0.68
Equity	24.22
HDFC Bank Limited	2.60
Reliance Industries Limited	2.48
Housing Development Finance Corporation	1.78
ITC Limited	1.52
ICICI Bank Limited	1.46
Infosys Limited	1.24
Larsen & Toubro Limited	1.08
Kotak Mahindra Bank Limited	1.07
Tata Consultancy Services Limited	1.03
Axis Bank Limited	0.81
Bandhan Bank Ltd	0.62
Crompton Greaves Consumer Electricals Limited	0.60
Asian Paints Limited	0.56
Mahindra & Mahindra Limited	0.54
Marico Limited	0.50
State Bank of India	0.49
Dr Reddy Laboratories	0.45
IndusInd Bank Limited	0.44
ACC Limited	0.43
GAIL (India) Limited	0.42
Petronet LNG Limited	0.42
Maruti Suzuki India Limited	0.35
Yes Bank Limited	0.35
Bajaj Finserv Limited	0.30
Bharti Airtel Limited	0.28
Tech Mahindra Limited	0.27
Ambuja Cements Limited	0.26
Majesco Limited	0.26
S.P.Apparels Limited	0.25
NTPC Limited	0.24
Ultratech Cement Limited	0.24
Titan Company Limited	0.24
Indian Oil Corporation Limited	0.20
Welspun India Limited	0.11
Cyient Limited	0.11
Persistent Systems Limited	0.11
Dabur India Limited	0.11
6% Zee Entertainment Enterprises Ltd Cum Red Non Con Pref Share	0.02
MMI, Deposits, CBLO & Others	7.48

MMI, Deposits, CBLO & Others	7.48
Aditya Birla Sun Life Liquid Fund - Growth	2.82
Axis Liquid Fund - Growth Option	1.92
Kotak Liquid Regular Plan Growth	0.76
Cash & Cash Equivalent	1.98

Enhancer Fund

Government Securities	27.58
9.23% GOI 2043 (MD 23/12/2043)	3.21
8.60% GOI 2028 (MD 02/06/2028)	2.41
8.24% GOI (MD 15/02/2027)	1.68
7.06% GOI 2046 (MD 10/10/2046)	1.64
9.20% GOI 2030 (MD 30/09/2030)	1.64
8.13% GOI 2045 (MD 22/06/2045)	1.59
7.88% GOI 2030 (MD 19/03/2030)	1.34
6.97% GOI 2026 (MD 06/09/2026)	1.25
8.17% GOI 2044 (MD 01/12/2044)	1.13
8.28% GOI (MD 15/02/2032)	0.96
8.16% State Developement -Gujrat 2029	0.78
(MD 30/01/2029)	
8.33% GOI 2026 (MD 09/07/2026)	0.76
7.17% GOI 2028 (MD 08/01/2028)	0.75
7.59% GOI 2026 (MD 11/01/2026)	0.74
8.28% GOI 2027 (MD 21/09/2027)	0.70
8.30% GOI 2042 (MD 31/12/2042)	0.63
6.79% GOI 2029 (MD 26/12/2029)	0.58
7.50% GOI 2034 (10.08.2034)	0.55
7.40% GOI 2035 (MD 09/09/2035)	0.53
8.20% GOI 2025 (MD 24/09/2025)	0.40
8.22% State Developement -Punjab SPL 2026	0.39
(MD 30/03/2026)	
8.33% GOI 2036 (07/06/2036)	0.37
7.95% GOI 2032 (28.08.2032)	0.25

8.83% GOI 2041 (MD 12/12/2041)	0.25
8.08% State Developement -Tamilnadu 2028	0.23
(MD 26/12/2028) 8.24% GOI 2033 (MD 10/11/2033)	0.23
8.32% GOI (MD 02/08/2032)	0.23
8.35% GOI 2022 (M/D. 14.05.2022)	0.20
8.26% GOI 2027 (MD - 02/08/2027)	0.18
8.35% State Developement -Gujrat 2029	
(MD 06/03/2029)	0.17
8.43% State Developement Loan-Tn2028	0.16
(MD 07/03/2028)	
7.73% GOI 2034 (MD 19/12/2034)	0.16
7% Fertilizer Co SPL GOI 2022 (MD 10/12/2022)	0.15
8.83% GOI 2023 (MD 25/11/2023)	0.14
6.62% GOI 2051 (MD 28/11/2051)	0.14
9.63% State Developement -Maharashtra 2024	0.12
(MD 12/02/2024) 8.20% GOI Oil SPL Bond 2023 (MD - 10/11/2023)	0.12
8.30% GOI 2040 (MD 02/07/2040)	0.09
8.91% State Developement -Andhra Pradesh 2022	
(MD 21/11/2022)	0.08
8.85% State Developement Loan-Maharashtra2022	0.08
(MD 03/10/2022)	
9.95% Food Corporation Of India NCD (MD 07/03/2022)	0.08
8.19% GOI 2020 (MD 16/01/2020)	0.07
10.18% GOI 2026 (M/D. 11.09.2026)	0.06
8.13% GOI (MD 21/09/2022)	0.06
8.30% Fertilizer Co GOI (MD 07/12/2023)	0.05
7.80% GOI (MD 11/04/2021)	0.05
6.13% GOI 2028 (MD 04.06.2028)	0.03
8.03% Fci SPL Bonds (MD 15/12/2024)	0.03
8.97% GOI 2030 (MD 05/12/2030)	0.03
8.15% GOI FCI SB Bonds (MD 16/10/2022)	0.01
6.30% GOI 2023 (MD 09/04/2023)	0.01
7.94% GOI Bond 24-05-2021	0.01
8.20% GOI Oil (MD 12/02/2024)	0.01
8.40% Oil Mkt Co GOI Bond 2026 (MD 29/03/2026)	0.01
7.80% GOI (MD 03/05/2020)	0.01
7.59% GOI 2029 (MD 20/03/2029)	0.01
7.59% GOI 2029 (MD 20/03/2029) 8.15% GOI 2022 (MD 11/06/2022)	0.01
7.59% 601 2029 (MD 20/03/2029) 8.15% 601 2022 (MD 11/06/2022) 8.20% 601 (MD 15/02/2022)	0.01 0.01 0.005
7.59% GOI 2029 (MD 20/03/2029) 8.15% GOI 2022 (MD 11/06/2022) 8.20% GOI (MD 15/02/2022) 7.95% GOI Fertilizers Co SPL Bonds (MD 18/02/2026)	0.01 0.01 0.005 0.002
7.59% GOI 2029 (MD 20/03/2029) 8.15% GOI 2022 (MD 11/06/2022) 8.20% GOI (MD 15/02/2022) 7.95% GOI Fertilizers Co SPL Bonds (MD 18/02/2026) 8.23% Fci GOI Bond 2027 (MD 12/02/2027)	0.01 0.01 0.005 0.002 0.002
7.59% GOI 2029 (MD 20/03/2029) 8.15% GOI 2022 (MD 11/06/2022) 8.20% GOI (MD 15/02/2022) 7.95% GOI Fertilizers Co SPL Bonds (MD 18/02/2026) 8.23% Fci GOI Bond 2027 (MD 12/02/2027) 8.00% Oil Mkt Co GOI Bond 2026	0.01 0.01 0.005 0.002 0.002 0.001
7.59% GOI 2029 (MD 20/03/2029) 8.15% GOI 2022 (MD 11/06/2022) 8.20% GOI (MD 15/02/2022) 7.95% GOI Fertilizers Co SPL Bonds (MD 18/02/2026) 8.23% Fci GOI Bond 2027 (MD 12/02/2027) 8.00% Oil Mkt Co GOI Bond 2026 6.90% Oil Mkt Co GOI Bond 2026 (MD 04/02/2026)	0.01 0.005 0.002 0.002 0.001 0.001
7.59% GOI 2029 (MD 20/03/2029) 8.15% GOI 2022 (MD 11/06/2022) 8.20% GOI (MD 15/02/2022) 7.95% GOI Fertilizers Co SPL Bonds (MD 18/02/2026) 8.23% Fci GOI Bond 2027 (MD 12/02/2027) 8.00% Oil Mkt Co GOI Bond 2026 6.90% Oil Mkt Co GOI Bond 2026 (MD 04/02/2026) 10.70% GOI 22/04/2020	0.01 0.01 0.005 0.002 0.002 0.001 0.001
7.59% GOI 2029 (MD 20/03/2029) 8.15% GOI 2022 (MD 11/06/2022) 8.20% GOI (MD 15/02/2022) 7.95% GOI Fertilizers Co SPL Bonds (MD 18/02/2026) 8.23% Fci GOI Bond 2027 (MD 12/02/2027) 8.00% Oil Mkt Co GOI Bond 2026 6.90% Oil Mkt Co GOI Bond 2026 (MD 04/02/2026) 10.70% GOI 22/04/2020 6.01% GOI 2028 (MD 25/03/2028)	0.01 0.005 0.002 0.002 0.001 0.001 0.001
7.59% GOI 2029 (MD 20/03/2029) 8.15% GOI 2022 (MD 11/06/2022) 8.20% GOI (MD 15/02/2022) 7.95% GOI Fertilizers Co SPL Bonds (MD 18/02/2026) 8.23% Fci GOI Bond 2027 (MD 12/02/2027) 8.00% Oil Mkt Co GOI Bond 2026 6.90% Oil Mkt Co GOI Bond 2026 (MD 04/02/2026) 10.70% GOI 22/04/2020 6.01% GOI 2028 (MD 25/03/2028) Corporate Debt	0.01 0.005 0.002 0.002 0.001 0.001 0.001 0.0004
7.59% GOI 2029 (MD 20/03/2029) 8.15% GOI 2022 (MD 11/06/2022) 8.20% GOI (MD 15/02/2022) 7.95% GOI Fertilizers Co SPL Bonds (MD 18/02/2026) 8.23% Fci GOI Bond 2027 (MD 12/02/2027) 8.00% Oil Mkt Co GOI Bond 2026 6.90% Oil Mkt Co GOI Bond 2026 (MD 04/02/2026) 10.70% GOI 22/04/2020 6.01% GOI 2028 (MD 25/03/2028) Corporate Debt 2% Tata Steel Ltd NCD (MD 23/04/2022)	0.01 0.005 0.002 0.002 0.001 0.001 0.001
7.59% GOI 2029 (MD 20/03/2029) 8.15% GOI 2022 (MD 11/06/2022) 8.20% GOI (MD 15/02/2022) 7.95% GOI Fertilizers Co SPL Bonds (MD 18/02/2026) 8.23% Fci GOI Bond 2027 (MD 12/02/2027) 8.00% Oil Mkt Co GOI Bond 2026 6.90% Oil Mkt Co GOI Bond 2026 (MD 04/02/2026) 10.70% GOI 22/04/2020 6.01% GOI 2028 (MD 25/03/2028) Corporate Debt 2% Tata Steel Ltd NCD (MD 23/04/2022) 8.90% SBI 10 Year Basel 3 Compliant Tier 2	0.01 0.005 0.002 0.002 0.001 0.001 0.001 0.0004
7.59% GOI 2029 (MD 20/03/2029) 8.15% GOI 2022 (MD 11/06/2022) 8.20% GOI (MD 15/02/2022) 7.95% GOI Fertilizers Co SPL Bonds (MD 18/02/2026) 8.23% Fci GOI Bond 2027 (MD 12/02/2027) 8.00% Oil Mkt Co GOI Bond 2026 6.90% Oil Mkt Co GOI Bond 2026 (MD 04/02/2026) 10.70% GOI 22/04/2020 6.01% GOI 2028 (MD 25/03/2028) Corporate Debt 2% Tata Steel Ltd NCD (MD 23/04/2022) 8.90% SBI 10 Year Basel 3 Compliant Tier 2 SR 1(02/11/28)	0.01 0.01 0.005 0.002 0.002 0.001 0.001 0.001 0.0004 32.66 1.32
7.59% 601 2029 (MD 20/03/2029) 8.15% 601 2022 (MD 11/06/2022) 8.20% 601 (MD 15/02/2022) 7.95% 601 Fertilizers Co SPL Bonds (MD 18/02/2026) 8.23% Fci 601 Bond 2027 (MD 12/02/2027) 8.00% 0it Mkt Co 601 Bond 2026 6.90% 0it Mkt Co 601 Bond 2026 (MD 04/02/2026) 10.70% 601 22/04/2020 6.01% 601 2028 (MD 25/03/2028) Corporate Debt 2% Tata Steel Ltd NCD (MD 23/04/2022) 8.90% SBI 10 Year Basel 3 Compliant Tier 2 SR 1(02/11/28) 9.55% Hindalco Industries Ltd. NCD (MD 25/04/2022)	0.01 0.01 0.005 0.002 0.002 0.001 0.001 0.0004 32.666 1.32 0.80
7.59% 601 2029 (MD 20/03/2029) 8.15% 601 2022 (MD 11/06/2022) 8.20% 601 (MD 15/02/2022) 7.95% 601 Fertilizers Co SPL Bonds (MD 18/02/2026) 8.23% Fci 601 Bond 2027 (MD 12/02/2027) 8.00% 0il Mkt Co 601 Bond 2026 6.90% 0il Mkt Co 601 Bond 2026 (MD 04/02/2026) 10.70% 601 22/04/2020 6.01% 601 2028 (MD 25/03/2028) Corporate Debt 2% Tata Steel Ltd NCD (MD 23/04/2022) 8.90% SBI 10 Year Basel 3 Compliant Tier 2 SR 1(02/11/28) 9.55% Hindalco Industries Ltd. NCD (MD 25/04/2022) 9.05% SBI Perpetual NCD (Call- 27/01/2020) Step Up Rate 9.55	0.01 0.01 0.005 0.002 0.002 0.001 0.001 0.001 0.0004 32.66 1.32
7.59% 601 2029 (MD 20/03/2029) 8.15% 601 2022 (MD 11/06/2022) 8.20% 601 (MD 15/02/2022) 7.95% 601 Fertilizers Co SPL Bonds (MD 18/02/2026) 8.23% Fci 601 Bond 2027 (MD 12/02/2027) 8.00% 0il Mkt Co 601 Bond 2026 6.90% 0il Mkt Co 601 Bond 2026 (MD 04/02/2026) 10.70% 601 22/04/2020 6.01% 601 2028 (MD 25/03/2028) Corporate Debt 2% Tata Steel Ltd NCD (MD 23/04/2022) 8.90% SBI 10 Year Basel 3 Compliant Tier 2 SR 1(02/11/28) 9.55% Hindalco Industries Ltd. NCD (MD 25/04/2022) 9.05% SBI Perpetual NCD (Call- 27/01/2020) Step Up Rate 9.55 7.23% Power Finance Corpn. Ltd. NCD (MD 05/01/2027)	0.01 0.01 0.005 0.002 0.002 0.001 0.001 0.001 0.0004 32.666 1.32 0.80 0.77
7.59% 601 2029 (MD 20/03/2029) 8.15% 601 2022 (MD 11/06/2022) 8.20% 601 (MD 15/02/2022) 7.95% 601 Fertilizers Co SPL Bonds (MD 18/02/2026) 8.23% Fci 601 Bond 2027 (MD 12/02/2027) 8.00% 0it Mkt Co 601 Bond 2026 6.90% 0it Mkt Co 601 Bond 2026 6.90% 0it Mkt Co 601 Bond 2026 6.90% 0it Mkt Co 601 Bond 2026 6.01% 601 22/04/2020 6.01% 601 2028 (MD 25/03/2028) Corporate Debt 2% Tata Steel Ltd NCD (MD 23/04/2022) 8.90% SBI 10 Year Basel 3 Compliant Tier 2 SR 1(02/11/28) 9.55% Hindalco Industries Ltd. NCD (MD 25/04/2022) 9.05% SBI Perpetual NCD (Call- 27/01/2020) Step Up Rate 9.55 7.23% Power Finance Corpn. Ltd. NCD (MD 05/01/2027) (SR:155)	0.01 0.01 0.005 0.002 0.002 0.001 0.001 0.0004 32.666 1.32 0.80
7.59% 601 2029 (MD 20/03/2029) 8.15% 601 2022 (MD 11/06/2022) 8.20% 601 (MD 15/02/2022) 7.95% 601 Fertilizers Co SPL Bonds (MD 18/02/2026) 8.23% Fci G01 Bond 2027 (MD 12/02/2027) 8.00% 0il Mkt Co 601 Bond 2026 6.90% 0il Mkt Co 601 Bond 2026 (MD 04/02/2026) 10.70% 601 22/04/2020 6.01% 601 2028 (MD 25/03/2028) Corporate Debt 2% Tata Steel Ltd NCD (MD 23/04/2022) 8.90% 581 10 Year Basel 3 Compliant Tier 2 SR 1(02/11/28) 9.55% Hindalco Industries Ltd. NCD (MD 25/04/2022) 9.05% SBI Perpetual NCD (Call- 27/01/2020) Step Up Rate 9.55 7.23% Power Finance Corpn. Ltd. NCD (MD 05/01/2027) (SR:155) 9.475% Aditya Birla Finance Ltd NCD G-8	0.01 0.01 0.005 0.002 0.002 0.001 0.001 0.001 0.0004 32.666 1.32 0.80 0.77
7.59% GOI 2029 (MD 20/03/2029) 8.15% GOI 2022 (MD 11/06/2022) 8.20% GOI (MD 15/02/2022) 7.95% GOI Fertilizers Co SPL Bonds (MD 18/02/2026) 8.23% Fci GOI Bond 2027 (MD 12/02/2027) 8.00% Oil Mkt Co GOI Bond 2026 6.90% Oil Mkt Co GOI Bond 2026 (MD 04/02/2026) 10.70% GOI 22/04/2020 6.01% GOI 22/04/2020 6.01% GOI 2028 (MD 25/03/2028) Corporate Debt 2% Tata Steel Ltd NCD (MD 23/04/2022) 8.90% SBI 10 Year Basel 3 Compliant Tier 2 SR 1(02/11/28) 9.55% Hindalco Industries Ltd. NCD (MD 25/04/2022) 9.05% SBI Perpetual NCD (Call- 27/01/2020) Step Up Rate 9.55 7.23% Power Finance Corpn. Ltd. NCD (MD 05/01/2027) (SR:155) 9.475% Aditya Birla Finance Ltd NCD 6-8 (MD 18/03/2022)	0.01 0.01 0.005 0.002 0.002 0.001 0.001 0.001 0.001 0.004 32.66 1.32 0.80 0.77 0.74 0.58
7.59% GOI 2029 (MD 20/03/2029) 8.15% GOI 2022 (MD 11/06/2022) 8.20% GOI (MD 15/02/2022) 7.95% GOI Fertilizers Co SPL Bonds (MD 18/02/2026) 8.23% Fci GOI Bond 2027 (MD 12/02/2027) 8.00% GOI Mkt Co GOI Bond 2026 6.90% Oil Mkt Co GOI Bond 2026 (MD 04/02/2026) 10.70% GOI 22/04/2020 6.01% GOI 2028 (MD 25/03/2028) Corporate Debt 2% Tata Steel Ltd NCD (MD 23/04/2022) 8.90% SBI 10 Year Basel 3 Compliant Tier 2 SR 1(02/11/28) 9.55% Hindalco Industries Ltd. NCD (MD 25/04/2022) 9.05% SBI Perpetual NCD (Call- 27/01/2020) Step Up Rate 9.55 7.23% Power Finance Corpn. Ltd. NCD (MD 05/01/2027) (SR:155) 9.475% Aditya Birla Finance Ltd NCD 6-8 (MD 18/03/2022) 9.10% SBI Perpetual NCD Call/Step-Up 25/11/2019	0.01 0.01 0.005 0.002 0.002 0.001 0.001 0.001 0.001 32.66 1.32 0.80 0.77 0.74 0.58
7.59% 601 2029 (MD 20/03/2029) 8.15% 601 2022 (MD 11/06/2022) 8.20% 601 (MD 15/02/2022) 7.95% 601 Fertilizers Co SPL Bonds (MD 18/02/2026) 8.23% Fci G01 Bond 2027 (MD 12/02/2027) 8.00% 0il Mkt Co G01 Bond 2026 6.90% 0il Mkt Co G01 Bond 2026 (MD 04/02/2026) 10.70% G01 22/04/2020 6.01% G01 2028 (MD 25/03/2028) Corporate Debt 2% Tata Steel Ltd NCD (MD 23/04/2022) 8.90% SBI 10 Year Basel 3 Compliant Tier 2 SR 1(02/11/28) 9.55% Hindalco Industries Ltd. NCD (MD 25/04/2022) 9.05% SBI Perpetual NCD (Call- 27/01/2020) Step Up Rate 9.55 7.23% Power Finance Corpn. Ltd. NCD (MD 05/01/2027) (SR:155) 9.475% Aditya Birla Finance Ltd NCD 6-8 (MD 18/03/2022)	0.01 0.01 0.005 0.002 0.001 0.001 0.001 0.001 0.001 32.66 1.32 0.80 0.77 0.74 0.58 0.52 0.47 0.45
7.59% 601 2029 (MD 20/03/2029) 8.15% 601 2022 (MD 11/06/2022) 8.20% 601 (MD 15/02/2022) 7.95% 601 Fertilizers Co SPL Bonds (MD 18/02/2026) 8.23% Fci G01 Bond 2027 (MD 12/02/2027) 8.00% 001 Mkt Co G01 Bond 2026 6.90% 001 Mkt Co G01 Bond 2026 (MD 04/02/2026) 10.70% G01 22/04/2020 6.01% G01 2028 (MD 25/03/2028) Corporate Debt 2% Tata Steel Ltd NCD (MD 23/04/2022) 8.90% 581 10 Year Basel 3 Compliant Tier 2 SR 1(02/11/28) 9.55% Hindalco Industries Ltd. NCD (MD 25/04/2022) 9.05% 581 Perpetual NCD (Call-27/01/2020) Step Up Rate 9.55 7.23% Power Finance Corpn. Ltd. NCD (MD 05/01/2027) (SR:155) 9.475% Aditya Birla Finance Ltd NCD G-8 (MD 18/03/2022) 9.10% SBI Perpetual NCD Call/Step-Up 25/11/2019 7.50% Apollo Tyres Limited Maturity 20Th Oct 2023 9.39% Power Finance Corporation Ltd NCD (MD 27/08/2029)	0.01 0.01 0.005 0.002 0.002 0.001 0.001 0.001 0.001 32.66 1.32 0.80 0.77 0.74 0.58
7.59% GOI 2029 (MD 20/03/2029) 8.15% GOI 2022 (MD 11/06/2022) 8.20% GOI (MD 15/02/2022) 7.95% GOI Fertilizers Co SPL Bonds (MD 18/02/2026) 8.23% Fci GOI Bond 2027 (MD 12/02/2027) 8.20% GOI Mkt Co GOI Bond 2026 6.90% Oil Mkt Co GOI Bond 2026 (MD 04/02/2026) 10.70% GOI 22/04/2020 6.01% GOI 22/04/2020 6.01% GOI 2028 (MD 25/03/2028) Corporate Debt 2% Tata Steel Ltd NCD (MD 23/04/2022) 8.90% SBI 10 Year Basel 3 Compliant Tier 2 SR 1(02/11/28) 9.55% Hindalco Industries Ltd. NCD (MD 25/04/2022) 9.05% SBI Perpetual NCD (Call- 27/01/2020) Step Up Rate 9.55 7.23% Power Finance Corpn. Ltd. NCD (MD 05/01/2027) (SR:155) 9.475% Aditya Birla Finance Ltd NCD 6-8 (MD 18/03/2022) 9.10% SBI Perpetual NCD Call/Step-Up 25/11/2019 7.50% Apollo Tyres Limited Maturity 20Th Oct 2023 9.39% Power Finance Corporation Ltd NCD (MD 27/08/2029) Aditya Birla Fashion & Retail Ltd ZCB (MD 14/08/2021)	0.01 0.01 0.005 0.002 0.001 0.001 0.001 0.001 0.001 0.077 0.74 0.58 0.52 0.47 0.45
7.59% GOI 2029 (MD 20/03/2029) 8.15% GOI 2022 (MD 11/06/2022) 8.20% GOI (MD 15/02/2022) 7.95% GOI Fertilizers Co SPL Bonds (MD 18/02/2026) 8.23% Fci GOI Bond 2027 (MD 12/02/2027) 8.20% GOI (MR 15/02/2022) 8.20% GOI Mkt Co GOI Bond 2026 6.90% Oil Mkt Co GOI Bond 2026 6.90% Oil Mkt Co GOI Bond 2026 (MD 04/02/2026) 10.70% GOI 22/04/2020 6.01% GOI 2028 (MD 25/03/2028) Corporate Debt 2% Tata Steel Ltd NCD (MD 23/04/2022) 8.90% SBI 10 Year Basel 3 Compliant Tier 2 SR 1(02/11/28) 9.55% Hindalco Industries Ltd. NCD (MD 25/04/2022) 9.05% SBI Perpetual NCD (Call- 27/01/2020) Step Up Rate 9.55 7.23% Power Finance Corpn. Ltd. NCD (MD 05/01/2027) (SR:155) 9.475% Aditya Birla Finance Ltd NCD 6-8 (MD 18/03/2022) 9.10% SBI Perpetual NCD Call/Step-Up 25/11/2019 7.50% Apollo Tyres Limited Maturity 20Th Oct 2023 9.39% Power Finance Corporation Ltd NCD (MD 27/08/2029) Aditya Birla Fashion & Retail Ltd ZCB (MD 14/08/2021) 9.02% Rural Electrification Corpn. Ltd. NCD	0.01 0.01 0.005 0.002 0.002 0.001 0.001 0.001 0.0004 32.666 1.32 0.80 0.77 0.74 0.58 0.52 0.47 0.45
7.59% GOI 2029 (MD 20/03/2029) 8.15% GOI 2022 (MD 11/06/2022) 8.20% GOI (MD 15/02/2022) 7.95% GOI Fertilizers Co SPL Bonds (MD 18/02/2026) 8.23% Fci GOI Bond 2027 (MD 12/02/2027) 8.00% Oil Mkt Co GOI Bond 2026 6.90% Oil Mkt Co GOI Bond 2026 (MD 04/02/2026) 10.70% GOI 22/04/2020 6.01% GOI 22/04/2020 6.01% GOI 2028 (MD 25/03/2028) Corporate Debt 2% Tata Steel Ltd NCD (MD 23/04/2022) 8.90% SBI 10 Year Basel 3 Compliant Tier 2 SR 1(02/11/28) 9.55% Hindalco Industries Ltd. NCD (MD 25/04/2022) 9.05% SBI Perpetual NCD (Call- 27/01/2020) Step Up Rate 9.55 7.23% Power Finance Corpn. Ltd. NCD (MD 05/01/2027) (SR:155) 9.475% Aditya Birla Finance Ltd NCD G-8 (MD 18/03/2022) 9.10% SBI Perpetual NCD Call/Step-Up 25/11/2019 7.50% Apollo Tyres Limited Maturity 20Th Oct 2023 9.39% Power Finance Corporation Ltd NCD (MD 27/08/2029) Aditya Birla Fashion & Retail Ltd ZCB (MD 14/08/2021) 9.02% Rural Electrification Corpn. Ltd. NCD (MD 19/11/2022)	0.01 0.01 0.005 0.002 0.001 0.001 0.001 0.001 0.001 1.32 0.80 0.77 0.74 0.58 0.52 0.47 0.45 0.42
7.59% GOI 2029 (MD 20/03/2029) 8.15% GOI 2022 (MD 11/06/2022) 8.20% GOI (MD 15/02/2022) 7.95% GOI Fertilizers Co SPL Bonds (MD 18/02/2026) 8.23% Fci GOI Bond 2027 (MD 12/02/2027) 8.00% Oil Mkt Co GOI Bond 2026 6.90% Oil Mkt Co GOI Bond 2026 (MD 04/02/2026) 10.70% GOI 22/04/2020 6.01% GOI 22/04/2020 6.01% GOI 2028 (MD 25/03/2028) Corporate Debt 2% Tata Steel Ltd NCD (MD 23/04/2022) 8.90% SBI 10 Year Basel 3 Compliant Tier 2 SR 1(02/11/28) 9.55% Hindalco Industries Ltd. NCD (MD 25/04/2022) 9.05% SBI Perpetual NCD (Call- 27/01/2020) Step Up Rate 9.55 7.23% Power Finance Corpn. Ltd. NCD (MD 05/01/2027) (SR:155) 9.475% Aditya Birla Finance Ltd NCD G-8 (MD 18/03/2022) 9.10% SBI Perpetual NCD Call/Step-Up 25/11/2019 7.50% Apollo Tyres Limited Maturity 20Th Oct 2023 9.39% Power Finance Corporation Ltd NCD (MD 27/08/2029) Aditya Birla Fashion & Retail Ltd ZCB (MD 14/08/2021) 9.02% Rural Electrification Corpn. Ltd. NCD (MD 19/11/2022) 8.50% Repco Home Finance Ltd NCD (MD 04/10/2019)	0.01 0.01 0.005 0.002 0.001 0.001 0.001 0.001 0.001 1.32 0.80 0.77 0.74 0.58 0.52 0.47 0.45 0.42 0.41 0.40
7.59% GOI 2029 (MD 20/03/2029) 8.15% GOI 2022 (MD 11/06/2022) 8.20% GOI (MD 15/02/2022) 7.95% GOI Fertilizers Co SPL Bonds (MD 18/02/2026) 8.23% Fci GOI Bond 2027 (MD 12/02/2027) 8.00% GOI Mkt Co GOI Bond 2026 6.90% Oil Mkt Co GOI Bond 2026 (MD 04/02/2026) 10.70% GOI 22/04/2020 6.01% GOI 22/04/2020 6.01% GOI 2028 (MD 25/03/2028) Corporate Debt 2% Tata Steel Ltd NCD (MD 23/04/2022) 8.90% SBI 10 Year Basel 3 Compliant Tier 2 SR 1(02/11/28) 9.55% Hindalco Industries Ltd. NCD (MD 25/04/2022) 9.05% SBI Perpetual NCD (Call-27/01/2020) Step Up Rate 9.55 7.23% Power Finance Corpn. Ltd. NCD (MD 05/01/2027) (SR:155) 9.475% Aditya Birla Finance Ltd NCD G-8 (MD 18/03/2022) 9.10% SBI Perpetual NCD Call/Step-Up 25/11/2019 7.50% Apollo Tyres Limited Maturity 20Th Oct 2023 9.39% Power Finance Corporation Ltd NCD (MD 27/08/2029) Aditya Birla Fashion & Retail Ltd ZCB (MD 14/08/2021) 9.02% Rural Electrification Corpn. Ltd. NCD (MD 19/11/2022) 8.50% Repco Home Finance Ltd NCD (MD 04/10/2019) 9.02% Tata Motors Ltd NCD (MD 10/12/2021)	0.01 0.01 0.005 0.002 0.001 0.001 0.001 0.001 0.001 1.32 0.80 0.77 0.74 0.58 0.52 0.47 0.45 0.42
7.59% 601 2029 (MD 20/03/2029) 8.15% 601 2022 (MD 11/06/2022) 8.20% 601 (MD 15/02/2022) 7.95% 601 Fertilizers Co SPL Bonds (MD 18/02/2026) 8.23% Fci G01 Bond 2027 (MD 12/02/2027) 8.20% 601 Mkt Co G01 Bond 2026 6.90% 0i1 Mkt Co G01 Bond 2026 6.90% 0i1 Mkt Co G01 Bond 2026 (MD 04/02/2026) 10.70% G01 22/04/2020 6.01% G01 2028 (MD 25/03/2028) Corporate Debt 2% Tata Steel Ltd NCD (MD 23/04/2022) 8.90% SBI 10 Year Basel 3 Compliant Tier 2 SR 1(02/11/28) 9.55% Hindalco Industries Ltd. NCD (MD 25/04/2022) 9.05% SBI Perpetual NCD (Call- 27/01/2020) Step Up Rate 9.55 7.23% Power Finance Corpn. Ltd. NCD (MD 05/01/2027) (SR:155) 9.475% Aditya Birla Finance Ltd NCD 6-8 (MD 18/03/2022) 9.10% SBI Perpetual NCD Call/Step-Up 25/11/2019 7.50% Apollo Tyres Limited Maturity 20Th Oct 2023 9.39% Power Finance Corporation Ltd NCD (MD 27/08/2029) Aditya Birla Fashion & Retail Ltd ZCB (MD 14/08/2021) 9.02% Rural Electrification Corpn. Ltd. NCD (MD 19/11/2022) 8.50% Repco Home Finance Ltd NCD (MD 04/10/2019) 9.02% Tata Motors Ltd NCD (MD 10/12/2021) 8.75% Larsen & Toubro Ltd Part Pay Stepup 9.15 NCD	0.01 0.01 0.005 0.002 0.001 0.001 0.001 0.001 0.32 0.80 0.77 0.74 0.58 0.52 0.47 0.45 0.42 0.41 0.40
7.59% 601 2029 (MD 20/03/2029) 8.15% 601 2022 (MD 11/06/2022) 8.20% 601 (MD 15/02/2022) 7.95% 601 Fertilizers Co SPL Bonds (MD 18/02/2026) 8.23% Fci 601 Bond 2027 (MD 12/02/2027) 8.00% 0il Mkt Co 601 Bond 2026 6.90% 0il Mkt Co 601 Bond 2026 (MD 04/02/2026) 10.70% 601 22/04/2020 6.01% 601 2028 (MD 25/03/2028) Corporate Debt 2% Tata Steel Ltd NCD (MD 23/04/2022) 8.90% SBI 10 Year Basel 3 Compliant Tier 2 SR 1(02/11/28) 9.55% Hindalco Industries Ltd. NCD (MD 25/04/2022) 9.05% SBI Perpetual NCD (Call- 27/01/2020) Step Up Rate 9.55 7.23% Power Finance Corpn. Ltd. NCD (MD 05/01/2027) (SR:155) 9.475% Aditya Birla Finance Ltd NCD 6-8 (MD 18/03/2022) 9.10% SBI Perpetual NCD Call/Step-Up 25/11/2019 7.50% Apollo Tyres Limited Maturity 20Th Oct 2023 9.39% Power Finance Corporation Ltd NCD (MD 27/08/2029) Aditya Birla Fashion & Retail Ltd ZCB (MD 14/08/2021) 9.02% Rural Electrification Corpn. Ltd. NCD (MD 19/11/2022) 8.50% Repco Home Finance Ltd NCD (MD 04/10/2019) 9.02% Tata Motors Ltd NCD (MD 10/12/2021)	0.01 0.001 0.002 0.002 0.002 0.001 0
7.59% GOI 2029 (MD 20/03/2029) 8.15% GOI 2022 (MD 11/06/2022) 8.20% GOI (MD 15/02/2022) 7.95% GOI Fertilizers Co SPL Bonds (MD 18/02/2026) 8.23% Fci GOI Bond 2027 (MD 12/02/2027) 8.20% GOI Mkt Co GOI Bond 2026 6.90% Oil Mkt Co GOI Bond 2026 6.90% Oil Mkt Co GOI Bond 2026 (MD 04/02/2026) 10.70% GOI 22/04/2020 6.01% GOI 2028 (MD 25/03/2028) Corporate Debt 2% Tata Steel Ltd NCD (MD 23/04/2022) 8.90% SBI 10 Year Basel 3 Compliant Tier 2 SR 1(02/11/28) 9.55% Hindalco Industries Ltd. NCD (MD 25/04/2022) 9.05% SBI Perpetual NCD (Call- 27/01/2020) Step Up Rate 9.55 7.23% Power Finance Corpn. Ltd. NCD (MD 05/01/2027) (SR:155) 9.475% Aditya Birla Finance Ltd NCD G-8 (MD 18/03/2022) 9.10% SBI Perpetual NCD Call/Step-Up 25/11/2019 7.50% Apollo Tyres Limited Maturity 20Th Oct 2023 9.39% Power Finance Corporation Ltd NCD (MD 27/08/2029) Aditya Birla Fashion & Retail Ltd ZCB (MD 14/08/2021) 9.02% Rural Electrification Corpn. Ltd. NCD (MD 19/11/2022) 8.55% Larsen & Toubro Ltd Part Pay Stepup 9.15 NCD	0.01 0.001 0.005 0.002 0.002 0.001 0
7.59% 601 2029 (MD 20/03/2029) 8.15% 601 2022 (MD 11/06/2022) 8.20% 601 (MD 15/02/2022) 7.95% 601 Fertilizers Co SPL Bonds (MD 18/02/2026) 8.23% Fci 601 Bond 2027 (MD 12/02/2027) 8.00% 011 Mkt Co 601 Bond 2026 6.90% 011 Mkt Co 601 Bond 2026 (MD 04/02/2026) 10.70% 601 22/04/2020 6.01% 601 2028 (MD 25/03/2028) Corporate Debt 2% Tata Steel Ltd NCD (MD 23/04/2022) 8.90% SB1 10 Year Basel 3 Compliant Tier 2 SR 1(02/11/28) 9.55% Hindalco Industries Ltd. NCD (MD 25/04/2022) 9.05% SBI Perpetual NCD (Call- 27/01/2020) Step Up Rate 9.55 7.23% Power Finance Corpn. Ltd. NCD (MD 05/01/2027) (SR:155) 9.475% Aditya Birla Finance Ltd NCD G-8 (MD 18/03/2022) 9.10% SBI Perpetual NCD Call/Step-Up 25/11/2019 7.50% Apollo Tyres Limited Maturity 20Th 0ct 2023 9.39% Power Finance Corporation Ltd NCD (MD 27/08/2029) Aditya Birla Fashion & Retail Ltd ZCB (MD 14/08/2021) 9.02% Rural Electrification Corpn. Ltd. NCD (MD 19/11/2022) 8.50% Repco Home Finance Ltd NCD (MD 04/10/2019) 9.02% Tata Motors Ltd NCD (MD 10/12/2021) 8.75% Larsen & Toubro Ltd Part Pay Stepup 9.15 NCD 11/05/202 8.39% NABARD NCD (MD 19/07/2021) Series 19D	0.01 0.001 0.002 0.002 0.002 0.001 0
7.59% 601 2029 (MD 20/03/2029) 8.15% 601 2022 (MD 11/06/2022) 8.20% 601 (MD 15/02/2022) 7.95% 601 Fertilizers Co SPL Bonds (MD 18/02/2026) 8.23% Fci G01 Bond 2027 (MD 12/02/2027) 8.00% 001 Mkt Co G01 Bond 2026 6.90% 001 Mkt Co G01 Bond 2026 (MD 04/02/2026) 10.70% G01 22/04/2020 6.01% G01 2028 (MD 25/03/2028) Corporate Debt 2% Tata Steel Ltd NCD (MD 23/04/2022) 8.90% 63B 10 Year Basel 3 Compliant Tier 2 SR 1(02/11/28) 9.55% Hindalco Industries Ltd. NCD (MD 25/04/2022) 9.05% SB1 Perpetual NCD (Call-27/01/2020) Step Up Rate 9.55 7.23% Power Finance Corpn. Ltd. NCD (MD 05/01/2027) (SR:155) 9.475% Aditya Birla Finance Ltd NCD G-8 (MD 18/03/2022) 9.10% SB1 Perpetual NCD Call/Step-Up 25/11/2019 7.50% Apollo Tyres Limited Maturity 20Th 0ct 2023 9.39% Power Finance Corporation Ltd NCD (MD 27/08/2029) Aditya Birla Fashion & Retail Ltd ZCB (MD 14/08/2021) 9.02% Rural Electrification Corpn. Ltd. NCD (MD 19/11/2022) 8.50% Repco Home Finance Ltd NCD (MD 04/10/2019) 9.02% Tata Motors Ltd NCD (MD 10/12/2021) 8.75% Larsen & Toubro Ltd Part Pay Stepup 9.15 NCD 11/05/202 8.39% NABARD NCD (MD 19/07/2021) Series 19D 8.65% Larsen & Tubro Ltd. Reset 8.95%	0.01 0.001 0.005 0.002 0.002 0.001 0
7.59% 601 2029 (MD 20/03/2029) 8.15% 601 2022 (MD 11/06/2022) 8.20% 601 (MD 15/02/2022) 7.95% 601 Fertilizers Co SPL Bonds (MD 18/02/2026) 8.23% Fci 601 Bond 2027 (MD 12/02/2027) 8.00% 001 Mkt Co 601 Bond 2026 6.90% 011 Mkt Co 601 Bond 2026 (MD 04/02/2026) 10.70% 601 22/04/2020 6.01% 601 2028 (MD 25/03/2028) Corporate Debt 2% Tata Steel Ltd NCD (MD 23/04/2022) 8.90% SBI 10 Year Basel 3 Compliant Tier 2 SR 1(02/11/28) 9.55% Hindalco Industries Ltd. NCD (MD 25/04/2022) 9.05% SBI Perpetual NCD (Call- 27/01/2020) Step Up Rate 9.55 7.23% Power Finance Corpn. Ltd. NCD (MD 05/01/2027) (SR:155) 9.475% Aditya Birla Finance Ltd NCD 6-8 (MD 18/03/2022) 9.10% SBI Perpetual NCD Call/Step-Up 25/11/2019 7.50% Apollo Tyres Limited Maturity 20Th Oct 2023 9.39% Power Finance Corporation Ltd NCD (MD 27/08/2029) Aditya Birla Fashion & Retail Ltd ZCB (MD 14/08/2021) 9.02% Rural Electrification Corpn. Ltd. NCD (MD 19/11/2022) 8.50% Repco Home Finance Ltd NCD (MD 04/10/2019) 9.02% Tata Motors Ltd NCD (MD 10/12/2021) 8.75% Larsen & Toubro Ltd Part Pay Stepup 9.15 NCD 11/05/202 8.39% NABARD NCD (MD 19/07/2021) Series 19D 8.65% Larsen & Tubro Ltd. Reset 8.95% (MD 26/05/2020) 8.45% (RFC NCD (MD 04/12/2028)	0.01 0.001 0.005 0.002 0.002 0.001 0.001 0.001 0.001 0.001 0.007 0.74 0.58 0.52 0.47 0.45 0.42 0.41 0.40 0.39 0.39 0.39 0.39
7.59% 601 2029 (MD 20/03/2029) 8.15% 601 2022 (MD 11/06/2022) 8.20% 601 (MD 15/02/2022) 7.95% 601 Fertilizers Co SPL Bonds (MD 18/02/2026) 8.23% Fci G01 Bond 2027 (MD 12/02/2027) 8.00% 0it Mkt Co 601 Bond 2026 6.90% 0it Mkt Co 601 Bond 2026 (MD 04/02/2026) 10.70% 601 22/04/2020 6.01% 601 2028 (MD 25/03/2028) Corporate Debt 2% Tata Steel Ltd NCD (MD 23/04/2022) 8.90% 581 10 Year Basel 3 Compliant Tier 2 SR 1(02/11/28) 9.55% Hindalco Industries Ltd. NCD (MD 25/04/2022) 9.05% SBI Perpetual NCD (Call- 27/01/2020) Step Up Rate 9.55 7.23% Power Finance Corpn. Ltd. NCD (MD 05/01/2027) (SR:155) 9.475% Aditya Birla Finance Ltd NCD G-8 (MD 18/03/2022) 9.10% SBI Perpetual NCD Call/Step-Up 25/11/2019 7.50% Apollo Tyres Limited Maturity 20Th Oct 2023 9.39% Power Finance Corporation Ltd NCD (MD 27/08/2029) Aditya Birla Fashion & Retail Ltd ZCB (MD 14/08/2021) 9.02% Rural Electrification Corpn. Ltd. NCD (MD 19/11/2022) 8.50% Repco Home Finance Ltd NCD (MD 04/10/2019) 9.02% Tata Motors Ltd NCD (MD 10/12/2021) 8.75% Larsen & Toubro Ltd Part Pay Stepup 9.15 NCD 11/05/202 8.39% NABARD NCD (MD 19/07/2021) Series 19D 8.65% Larsen & Tubro Ltd. Reset 8.95% (MD 26/05/2020) 8.45% IRFC NCD (MD 04/12/2028) 8.5250% LIC Housing Finance Ltd. NCD (MD 24/09/2020) 8.03% Power Finance Corporation Ltd NCD	0.01 0.001 0.005 0.002 0.002 0.001 0
7.59% 601 2029 (MD 20/03/2029) 8.15% 601 2022 (MD 11/06/2022) 8.20% 601 (MD 15/02/2022) 7.95% 601 Fertilizers Co SPL Bonds (MD 18/02/2026) 8.23% Fci G01 Bond 2027 (MD 12/02/2027) 8.00% 0il Mkt Co G01 Bond 2026 6.90% 0il Mkt Co G01 Bond 2026 (MD 04/02/2026) 10.70% G01 22/04/2020 6.01% 601 2028 (MD 25/03/2028) Corporate Debt 2% Tata Steel Ltd NCD (MD 23/04/2022) 8.90% 5BI 10 Year Basel 3 Compliant Tier 2 SR 1(02/11/28) 9.55% Hindalco Industries Ltd. NCD (MD 25/04/2022) 9.05% 5BI Perpetual NCD (Call-27/01/2020) Step Up Rate 9.55 7.23% Power Finance Corpn. Ltd. NCD (MD 05/01/2027) (SR:155) 9.475% Aditya Birla Finance Ltd NCD G-8 (MD 18/03/2022) 9.10% 5BI Perpetual NCD Call/Step-Up 25/11/2019 7.50% Apollo Tyres Limited Maturity 20Th Oct 2023 9.39% Power Finance Corporation Ltd NCD (MD 27/08/2029) Aditya Birla Fashion & Retail Ltd ZCB (MD 14/08/2021) 9.02% Rural Electrification Corpn. Ltd. NCD (MD 19/11/2022) 8.50% Repco Home Finance Ltd NCD (MD 04/10/2019) 9.02% Tata Motors Ltd NCD (MD 10/12/2021) 8.75% Larsen & Toubro Ltd Part Pay Stepup 9.15 NCD 11/05/202 8.39% NABARD NCD (MD 19/07/2021) Series 19D 8.65% Larsen & Tubro Ltd. Reset 8.95% (MD 26/05/2020) 8.45% IRFC NCD (MD 04/12/2028) 8.5250% LIC Housing Finance Ltd. NCD (MD 24/09/2020) 8.03% Power Finance Corporation Ltd NCD (MD 02/05/2026) (Put)	0.01 0.001 0.005 0.002 0.002 0.001 0
7.59% 601 2029 (MD 20/03/2029) 8.15% 601 2022 (MD 11/06/2022) 8.20% 601 (MD 15/02/2022) 7.95% 601 Fertilizers Co SPL Bonds (MD 18/02/2026) 8.23% Fci 601 Bond 2027 (MD 12/02/2027) 8.20% 601 Mkt Co 601 Bond 2026 6.90% 0il Mkt Co 601 Bond 2026 (MD 04/02/2026) 10.70% 601 22/04/2020 6.01% 601 2028 (MD 25/03/2028) Corporate Debt 2% Tata Steel Ltd NCD (MD 23/04/2022) 8.90% SBI 10 Year Basel 3 Compliant Tier 2 SR 1(02/11/28) 9.55% Hindalco Industries Ltd. NCD (MD 25/04/2022) 9.05% SBI Perpetual NCD (Call- 27/01/2020) Step Up Rate 9.55 7.23% Power Finance Corpn. Ltd. NCD (MD 05/01/2027) (SR:155) 9.475% Aditya Birla Finance Ltd NCD 6-8 (MD 18/03/2022) 9.10% SBI Perpetual NCD Call/Step-Up 25/11/2019 7.50% Apollo Tyres Limited Maturity 20Th Oct 2023 9.39% Power Finance Corporation Ltd NCD (MD 27/08/2029) Aditya Birla Fashion & Retail Ltd ZCB (MD 14/08/2021) 9.02% Rural Electrification Corpn. Ltd. NCD (MD 19/11/2022) 8.50% Repco Home Finance Ltd NCD (MD 04/10/2019) 9.02% Tata Motors Ltd NCD (MD 10/12/2021) 8.75% Larsen & Toubro Ltd Part Pay Stepup 9.15 NCD 11/05/202 8.39% NABARD NCD (MD 19/07/2021) Series 19D 8.65% Larsen & Toubro Ltd. Reset 8.95% (MD 26/05/2020) 8.45% IRFC NCD (MD 04/12/2028) 8.5550% LICH Housing Finance Ltd. NCD (MD 24/09/2020) 8.03% Power Finance Corporation Ltd NCD (MD 02/05/2026) (Put) 8.27% Rural Electrification Corpn. Ltd. NCD	0.01 0.001 0.005 0.002 0.002 0.001 0.001 0.001 0.001 0.001 0.007 0.74 0.58 0.52 0.47 0.45 0.42 0.41 0.40 0.39 0.39 0.39 0.39 0.39 0.39
7.59% 601 2029 (MD 20/03/2029) 8.15% 601 2022 (MD 11/06/2022) 8.20% 601 (MD 15/02/2022) 7.95% 601 Fertilizers Co SPL Bonds (MD 18/02/2026) 8.23% Fci G01 Bond 2027 (MD 12/02/2027) 8.20% 601 Mkt Co 601 Bond 2026 6.90% 0it Mkt Co 601 Bond 2026 (MD 04/02/2026) 10.70% 601 22/04/2020 6.01% 601 2028 (MD 25/03/2028) Corporate Debt 2% Tata Steel Ltd NCD (MD 23/04/2022) 8.90% SBI 10 Year Basel 3 Compliant Tier 2 SR 1(02/11/28) 9.55% Hindalco Industries Ltd. NCD (MD 25/04/2022) 9.05% SBI Perpetual NCD (Call-27/01/2020) Step Up Rate 9.55 7.23% Power Finance Corpn. Ltd. NCD (MD 05/01/2027) (SR:155) 9.475% Aditya Birla Finance Ltd NCD G-8 (MD 18/03/2022) 9.10% SBI Perpetual NCD Call/Step-Up 25/11/2019 7.50% Apollo Tyres Limited Maturity 20Th Oct 2023 9.39% Power Finance Corporation Ltd NCD (MD 27/08/2029) Aditya Birla Fashion & Retail Ltd ZCB (MD 14/08/2021) 9.02% Rural Electrification Corpn. Ltd. NCD (MD 19/11/2022) 8.50% Repco Home Finance Ltd NCD (MD 04/10/2019) 9.02% Tata Motors Ltd NCD (MD 10/12/2021) 8.75% Larsen & Toubro Ltd Part Pay Stepup 9.15 NCD 11/05/202 8.39% NABARD NCD (MD 19/07/2021) Series 19D 8.65% Larsen & Tubro Ltd. Reset 8.95% (MD 26/05/2020) 8.45% IRFC NCD (MD 04/12/2028) 8.5250% LIC Housing Finance Ltd. NCD (MD 24/09/2020) 8.03% Power Finance Corporation Ltd NCD (MD 02/05/2026) (Put)	0.01 0.001 0.005 0.002 0.002 0.001 0

Kotak Mahindra Investments Ltd 0% NCD	0.38
(MD 26/07/2019)	
8.15% Tata Steel Ltd NCD (MD 01/10/2026) 7.30% Power Grid Corporation NCD (MD 19/06/2027)	0.37
9.35% Rural Electrification Corpn. Ltd. NCD	
(MD 15/06/2022)	0.35
8.72% Kotak Mahindra Bank Ltd NCD (MD 14/01/2022)	0.35
8.63% L&T Infra Debt Fund Ltd NCD (MD 07/01/2026)	0.31
Series 9.75% Tata Motors Ltd NCD (MD 24/05/2020)	0.31
8.57% Rural Electrification Corpn. Ltd. NCD	
(MD 21/12/2024)	0.31
8.70% Power Finance Corpn Ltd NCD (MD 15/01/2020)	0.31
7.95% LIC Housing Finance Ltd. NCD (MD 24/03/2022)	0.31
8.30% Steel Authority Of India (MD 21/01/2020) 8.50% IRFC NCD (MD 22/06/2020)	0.31
10.70% IRFC NCD (MD 11/09/2023)	0.30
7.75% LIC Housing Finance Ltd NCD	0.30
(MD 23/11/2027) Tr 353	
Bharti Telecom Ltd. ZCB (MD 19/02/2021) Series 2	0.26
9.15% SBI Perp NCD Call 18/01/2020 Stepup 9.65 9.25% LIC Housing Finance Ltd NCD (MD 01/01/2023)	0.25
9.25% Reliance Jio Infocomm Limited NCD	
(MD 16/06/2024)	0.25
9.30% HDFC Ltd NCD (MD 18/01/2021)	0.24
8.78% Power Finance Corpn. Ltd. NCD (MD 15/11/2020)	0.23
8.65% India Infradebt Ltd NCD (MD 21/08/2020) 8.48% Power Finance Corpn. Ltd. NCD (09/12/2024)	0.23
Series 124	0.23
8.02% BPCL Ltd NCD (MD 11/03/2024)	0.23
8.85% Tata Capital Financial Services Ltd NCD	0.23
(MD 03/05/2019) 7.60% ICICI Bank Ltd NCD (MD 07/10/2023)	0.23
8.70% Power Finance Corporation Ltd. NCD	
(MD 14/05/2020)	0.20
9.15% ICICI Bank Ltd NCD (MD 31/12/2022)	0.19
9.1% SBI Perpetual NCD (Call- 14/08/2019) Step Up Rate 9.6%	0.19
8.93% Power Grid Corporation Of India Ltd NCD	0.18
(MD 20/10/2025) 8.82% Rural Electrification Corpn. Ltd. NCD	
(MD 12/04/2023)	0.18
9.35% Power Grid Corporation NCD (MD 29/08/2021)	0.16
9.60% LIC Housing Finance Ltd NCD (MD 07/03/2021) 8.70% Power Grid Corporation NCD (MD 15/07/2028) [C]	0.16
8.25% Indian Railway Fin Corp NCD (MD 28/02/2024)	0.16
9.90% Tata Motors Ltd NCD (MD 07/05/2020)	0.16
9.05% SBI Perpetual Call 20/09/20 Step Up 50 Bps	0.16
8.75% Aditya Birla Finance Ltd NCD (MD 24/06/2021)	0.16
C4 FY2016 8.50% NHPC Ltd NCD SR-T STRRP K (MD 14/07/2029)	0.16
8.30% GAIL (India) Ltd.lb NCD (MD 23/02/2023)	
Call - 23/0	0.16
8.50% NHPC Ltd NCD SR-T STRRP J (MD 14/07/2028)	0.16
9.20% L&T Housing Finance NCD (MD 16/01/2020) 8.78% NTPC Ltd NCD (MD 09/03/2020)	0.16
8.75% Indiabulls Housing Finance Ltd NCD SR L	
(MD 21/02/2020)	0.16
8.32% Power Grid Corporation Of India Ltd NCD (MD 23/12/2020)	0.16
8.29% MTNL NCD (MD 28/11/2024) Series IV-D 2014	0.16
8.20% Power Grid Corporation NCD (MD 23/01/2020)	0.15
SR-XLVII S	0.13
8.32% Power Grid Corporation Of India Ltd NCD (MD 23/12/2025)	0.15
8.14% Nuclear Power Corpn Of India Ltd	0.15
(MD 25/03/2026) SR-X 8.30% Rural Electrification Corpn. Ltd. NCD	0.45
	0.15
(MD 10/04/2025)	
(MD 10/04/2025) 8.23% Rural Electrification Corpn. Ltd. NCD (MD 23/01/2025)	0.15
8.23% Rural Electrification Corpn. Ltd. NCD (MD 23/01/2025) 8.25% Eid Parry India (MD 27/04/2021)	0.15 0.15
8.23% Rural Electrification Corpn. Ltd. NCD (MD 23/01/2025) 8.25% Eid Parry India (MD 27/04/2021) 8.07% Energy Efficiency Services Ltd NCD STRPP B	
8.23% Rural Electrification Corpn. Ltd. NCD (MD 23/01/2025) 8.25% Eid Parry India (MD 27/04/2021) 8.07% Energy Efficiency Services Ltd NCD STRPP B (MD 20/09/2021)	0.15 0.15
8.23% Rural Electrification Corpn. Ltd. NCD (MD 23/01/2025) 8.25% Eid Parry India (MD 27/04/2021) 8.07% Energy Efficiency Services Ltd NCD STRPP B	0.15
8.23% Rural Electrification Corpn. Ltd. NCD (MD 23/01/2025) 8.25% Eid Parry India (MD 27/04/2021) 8.07% Energy Efficiency Services Ltd NCD STRPP B (MD 20/09/2021) 8.51% NABARD NCD (MD 19/12/2033) Series LTIF 3C	0.15 0.15 0.15
8.23% Rural Electrification Corpn. Ltd. NCD (MD 23/01/2025) 8.25% Eid Parry India (MD 27/04/2021) 8.07% Energy Efficiency Services Ltd NCD STRPP B (MD 20/09/2021) 8.51% NABARD NCD (MD 19/12/2033) Series LTIF 3C 7.86% LIC Housing Finance Ltd. NCD (MD 17/05/2027) 9.95% Tata Motors Ltd. NCD (MD 02/03/2020) 9.23% LIC Housing Finance Ltd NCD (MD 13/12/2022)	0.15 0.15 0.15 0.15 0.15 0.15
8.23% Rural Electrification Corpn. Ltd. NCD (MD 23/01/2025) 8.25% Eid Parry India (MD 27/04/2021) 8.07% Energy Efficiency Services Ltd NCD STRPP B (MD 20/09/2021) 8.51% NABARD NCD (MD 19/12/2033) Series LTIF 3C 7.86% LIC Housing Finance Ltd. NCD (MD 17/05/2027) 9.95% Tata Motors Ltd. NCD (MD 02/03/2020) 9.23% LIC Housing Finance Ltd NCD (MD 13/12/2022) 7.20% Power Grid Corporation NCD (MD 09/08/2027)	0.15 0.15 0.15 0.15 0.15
8.23% Rural Electrification Corpn. Ltd. NCD (MD 23/01/2025) 8.25% Eid Parry India (MD 27/04/2021) 8.07% Energy Efficiency Services Ltd NCD STRPP B (MD 20/09/2021) 8.51% NABARD NCD (MD 19/12/2033) Series LTIF 3C 7.86% LIC Housing Finance Ltd. NCD (MD 17/05/2027) 9.95% Tata Motors Ltd. NCD (MD 02/03/2020) 9.23% LIC Housing Finance Ltd NCD (MD 13/12/2022) 7.20% Power Grid Corporation NCD (MD 09/08/2027) 9.00% Punjab National Bank NCD (Perpetual)	0.15 0.15 0.15 0.15 0.15 0.15
8.23% Rural Electrification Corpn. Ltd. NCD (MD 23/01/2025) 8.25% Eid Parry India (MD 27/04/2021) 8.07% Energy Efficiency Services Ltd NCD STRPP B (MD 20/09/2021) 8.51% NABARD NCD (MD 19/12/2033) Series LTIF 3C 7.86% LIC Housing Finance Ltd. NCD (MD 17/05/2027) 9.95% Tata Motors Ltd. NCD (MD 02/03/2020) 9.23% LIC Housing Finance Ltd NCD (MD 13/12/2022) 7.20% Power Grid Corporation NCD (MD 09/08/2027) 9.00% Punjab National Bank NCD (Perpetual) Call/Step-Up 27/1 10.50% AU Small Finance Bank Limited NCD	0.15 0.15 0.15 0.15 0.15 0.15 0.14 0.14
8.23% Rural Electrification Corpn. Ltd. NCD (MD 23/01/2025) 8.25% Eid Parry India (MD 27/04/2021) 8.07% Energy Efficiency Services Ltd NCD STRPP B (MD 20/09/2021) 8.51% NABARD NCD (MD 19/12/2033) Series LTIF 3C 7.86% LIC Housing Finance Ltd. NCD (MD 17/05/2027) 9.95% Tata Motors Ltd. NCD (MD 02/03/2020) 9.23% LIC Housing Finance Ltd NCD (MD 13/12/2022) 7.20% Power Grid Corporation NCD (MD 09/08/2027) 9.00% Punjab National Bank NCD (Perpetual) Call/Step-Up 27/1	0.15 0.15 0.15 0.15 0.15 0.15 0.15 0.14

9.45% LIC Housing Finance Ltd NCD (MD 30/01/2022)	0.13
8.13% Power Grid Corporation NCD (MD 25/04/2024) [E]	0.13
8.13% Power Grid Corporation NCD (MD 25/04/2023) [D]	0.12
8.14% Nuclear Power Corpn Of India Ltd (MD 25/03/2027)	0.12
SR-XX 8.13% Power Grid Corporation NCD (MD 25/04/2025) [F]	0.11
8.13% Power Grid Corporation NCD (MD 25/04/2026) [G]	0.11
8.83% Export Import Bank Of India NCD (MD 09/01/2023)	0.11
8.85% Axis Bank NCD (MD 05/12/2024)	0.11
8.35% LIC Housing Finance Ltd. NCD (MD 23/10/2020)	0.11
8.33% Hinduja Leyland Finance Limited (MD 27/09/2019)	0.11
8.49% L&T Infra Debt Fund Ltd NCD (MD 28/01/2025) 8.46% HDFC Ltd. NCD MD (15/06/2026) Put 15/07/2017	0.10
SR P - 16	0.09
7.79% HDB Fin.Ser.Ltd NCD Sr-A/1/104 Op 1	0.09
(MD 14/06/2019)	
6.99% Ultratech Cement Ltd NCD (MD 24/11/2021) 9.15% Export Import Bank 0f India NCD (MD 05/09/2022)	0.09
8.60% Power Finance Corporation Ltd NCD (MD	
07/08/2019)	0.08
9.50% GRUH Finance Ltd NCD (MD 30/10/28) F 016	0.08
9.70% HDB Fin.Ser.Ltd NCD T-li S-2014I/1/7 Sub (MD 20/06/2024)	0.08
9.75% Cholamandalam Invt And Fin Co Ltd NCD	0.00
(MD 23/08/2028)	0.08
9.30% India Infradebt Ltd NCD (MD 19/06/2024) Series I	0.08
9.34% HDFC Ltd. NCD MD (28/08/2024)	0.08
9.25% Power Grid Corporation Ltd NCD (MD 09/03/2027) 9.30% Power Grid Corpn. Of India Ltd. NCD	0.08
(MD 28/06/2022)	0.08
9.15% Axis Bank NCD (MD 31/12/2022)	0.08
9.20% Cholamandalam Invt And Fin Co Ltd NCD	0.08
(MD 09/11/2023) 9.70% Power Finance Corpn. Ltd. NCD (MD 09/06/2021)	0.08
9.55% Hindalco Industries Ltd. NCD (MD 27/06/2022)	0.08
8.85% NHPC Ltd NCD (MD 11/02/2023) (SR R2)	0.08
8.80% Power Grid Corporation Of India Ltd NCD	0.08
(MD 13/03/2023) 8.12% Export Import Bank Of India NCD (MD 25/04/2031)	
SR-T02	0.08
8.54% Nuclear Power Corporation Of India Limited	0.08
(MD 15/03/2023)	
8.65% India Infradebt Ltd NCD (MD 21/03/2026) Series II 8.54% NHPC Ltd NCD (MD 26/11/2023) (SR S2)	0.08
9.18% Power Finance Corporation Ltd NCD	
(MD 15/04/2021)	0.08
8.90% Indiabulls Housing Finance Ltd NCD SR. III B (MD 26/09/2021)	0.08
8.49% NHPC Ltd NCD (MD 26/11/2023) (SR S1)	0.08
8.54% NHPC Ltd NCD (MD 26/11/2022) (SR S2)	0.08
HDFC Ltd. ZCB (MD 10/05/2021)Series P-010	0.08
8.60% Power Finance Corporation Ltd NCD	0.08
(MD 07/08/2024) 8.49% NHPC Ltd NCD (MD 26/11/2022) (SR S1)	0.08
8.93% NTPC Ltd NCD (MD 19/01/2021)	0.08
8.54% NHPC Ltd NCD (MD 26/11/2029) (SR S2)	0.08
8.54% NHPC Ltd NCD (MD 26/11/2021) (SR S2)	0.08
8.54% NHPC Ltd NCD (MD 26/11/2028) (SR S2)	0.08
8.40% Nuclear Power Corp Of India Ltd (B) (MD 28/11/2026) SE	0.08
8.54% NHPC Ltd NCD (MD 26/11/2027) (SR S2)	0.08
8.30% GAIL (India) Ltd.Ic NCD (MD 23/02/2024)	0.08
Call - 23/0	
8.54% NHPC Ltd NCD (MD 26/11/2026) (SR S2) 9.20% State Bank Of Hyderabad NCD Perpetual	0.08
(MD 24/02/2020)	0.08
8.54% NHPC Ltd NCD (MD 26/11/2025) (SR S2)	0.08
8.50% NHPC Ltd NCD SR-T STRRP H (MD 14/07/2026)	0.08
8.75% Reliance Industries Ltd NCD (MD 07/05/2020)	0.08
8.54% NHPC Ltd NCD (MD 26/11/2020) (SR S2) 8.54% NHPC Ltd NCD (MD 26/11/2024) (SR S2)	0.08
8.64% Power Grid NCD MD (08/07/2020)	0.08
8.49% NHPC Ltd NCD (MD 26/11/2024) (SR S1)	0.08
8.55% India Infradebt Ltd NCD (MD 04/02/2020)	0.08
9.15% Bank Of Baroda Perpetual NCD Step Up 9.65%	0.08
Reset 23/11 8 50% Nuclear Power Corpo NCD (MD 16/11/2019)	
8.50% Nuclear Power Corpn NCD (MD 16/11/2019) 7.93% Power Grid Corporation NCD (MD 20/05/2024) [H]	0.08
8.15% Power Grid Corporation NCD (MD 09/03/2020)	0.08
7.93% Power Grid Corporation NCD (MD 20/05/2023) [G]	0.08
8.49% NHPC Ltd NCD (MD 26/11/2019) (SR S1)	0.08
8.30% GAIL (India) Ltd.Id NCD (MD 23/02/2025)	0.08
Call - 23/0	

7.85% Indian Hotels Co Ltd (MD 15/04/2022) S-1 9.13% Cholamandalam Investment And Finance Co. Ltd. NCD (MD 31/05/2019)	
9.13% Cholamandalam Investment And Finance Co. Ltd. NCD (MD 31/05/2019)	0.08
	0.08
	0.00
8.63% HDB Financial Services Limited NCD	0.08
(MD 17/06/2019)	0.00
7.40% GRUH Finance Ltd NCD (MD 30/09/20) F-010	0.08
8.15% Power Grid Corporation NCD (MD 09/03/2025)	0.08
8.15% Power Grid Corporation NCD (MD 09/03/2030).	0.08
7.93% Power Grid Corporation NCD (MD 20/05/2025) [1]	0.08
7.93% Power Grid Corporation NCD (MD 20/05/2026) [J]	0.08
7.93% Power Grid Corporation NCD (MD 20/05/2027) [K]	0.08
9.25% Power Grid Corporation NCD (MD 26/12/2020)	0.07
7.25% Nuclear Power Corpn Of India Ltd	0.07
(MD 15/12/2027) SR-X 7.25% Nuclear Power Corpn Of India Ltd	
(MD 15/12/2028) SR-X	0.07
7.25% Nuclear Power Corpn Of India Ltd	
(MD 15/12/2029) SR-X	0.07
7.25% Nuclear Power Corpn Of India Ltd	
(MD 15/12/2030) SR-X	0.07
7.25% Nuclear Power Corpn Of India Ltd	
(MD 15/12/2031) SR-X	0.07
9.39% Rural Electrification Corpn. Ltd. NCD	
(MD 20/07/2019)	0.07
8.32% Power Grid Corporation Of India Ltd NCD	
(MD 23/12/2030)	0.07
7.55% Tube Investments Of India Ltd NCD	0.00
(MD 20/02/2020)	0.07
8.50% LIC Housing Finance Ltd. NCD	0.07
(MD 24/02/2025) Put Option	0.07
7.93% Power Grid Corporation NCD (MD 20/05/2028) [L]	0.07
8.40% Nuclear Power Corp Of India Ltd (D)	
(MD 28/11/2028) SE	0.07
9.50 HDFC Ltd. NCD (MD 04/07/2022)	0.06
9.25% LIC Housing Finance Ltd NCD (MD 12/11/2022)	0.06
9.61% Power Finance Corporation Ltd (MD 29/06/2021)	0.06
8.05% Repco Home Finance Ltd NCD Series 4	0.00
(MD 03/08/2020)	0.06
7.53% Ultratech Cement Ltd NCD (MD 21/08/2026)	0.06
9.48% REC Ltd. NCD (MD 10/08/2021)	0.05
8.85% Power Grid Corpn. Of India Ltd. NCD	0.03
	0.05
(MD 19/10/2020) 8.55% Power Finance Corpn. Ltd. NCD	
(09/12/2021) Series 124	0.05
8.82% Power Finance Corporation Ltd NCD	
(MD 20/02/2020)	0.05
8.45% Bajaj Finance Limited Sub Tier II NCD	
(MD 29/09/2026)	0.05
9.05% Petronet LNG Ltd NCD (MD 28/10/2019)	0.05
8.84% Power Grid Corpn. Of India Ltd. NCD	0.00
(MD 21/10/2019)	0.05
8.40% Nuclear Power Corp Of India Ltd (E)	
(MD 28/11/2029) SE	0.04
8.50% Indiabulls Housing Finance Ltd NCD SR I-010	
(MD 27/03/2020)	0.04
8.50% NHPC Ltd NCD SR-T STRRP L (MD 14/07/2030)	0.04
8.13% Power Grid Corporation NCD (MD 25/04/2020) [A]	0.04
8.13% Power Grid Corporation NCD (MD 25/04/2027) [H]	0.04
8.13% Power Grid Corporation NCD (MD 25/04/2029) [J]	0.04
	0.04
8.13% Power Grid Corporation NCD (MD 25/04/2028) [I]	
8.13% Power Grid Corporation NCD (MD 25/04/2028) [I] 8.13% Power Grid Corporation NCD (MD 25/04/2030) [K]	0.04
8.13% Power Grid Corporation NCD (MD 25/04/2028) [I] 8.13% Power Grid Corporation NCD (MD 25/04/2030) [K] 8.13% Power Grid Corporation NCD (MD 25/04/2031) [L]	0.04
8.13% Power Grid Corporation NCD (MD 25/04/2028) [I] 8.13% Power Grid Corporation NCD (MD 25/04/2030) [K] 8.13% Power Grid Corporation NCD (MD 25/04/2031) [L] 7.52% NHPC Ltd NCD SR-V2 STRRP E (MD 06/06/2027)	
8.13% Power Grid Corporation NCD (MD 25/04/2028) [I] 8.13% Power Grid Corporation NCD (MD 25/04/2030) [K] 8.13% Power Grid Corporation NCD (MD 25/04/2031) [L]	0.04
8.13% Power Grid Corporation NCD (MD 25/04/2028) [I] 8.13% Power Grid Corporation NCD (MD 25/04/2030) [K] 8.13% Power Grid Corporation NCD (MD 25/04/2031) [L] 7.52% NHPC Ltd NCD SR-V2 STRRP E (MD 06/06/2027)	0.04 0.04
8.13% Power Grid Corporation NCD (MD 25/04/2028) [I] 8.13% Power Grid Corporation NCD (MD 25/04/2030) [K] 8.13% Power Grid Corporation NCD (MD 25/04/2031) [L] 7.52% NHPC Ltd NCD SR-V2 STRRP E (MD 06/06/2027) 9.47% Power Grid Corporation Ltd NCD (MD 31/03/2022)	0.04 0.04 0.04 0.04
8.13% Power Grid Corporation NCD (MD 25/04/2028) [I] 8.13% Power Grid Corporation NCD (MD 25/04/2030) [K] 8.13% Power Grid Corporation NCD (MD 25/04/2031) [L] 7.52% NHPC Ltd NCD SR-V2 STRRP E (MD 06/06/2027) 9.47% Power Grid Corporation Ltd NCD (MD 31/03/2022) 9.05% Power Finance Corpn. Ltd. NCD (15/12/2020) 9.95% State Bank of India NCD (MD 16/03/2026) Call 16/03/2026	0.04 0.04 0.04
8.13% Power Grid Corporation NCD (MD 25/04/2028) [I] 8.13% Power Grid Corporation NCD (MD 25/04/2030) [K] 8.13% Power Grid Corporation NCD (MD 25/04/2031) [L] 7.52% NHPC Ltd NCD SR-V2 STRP E (MD 06/06/2027) 9.47% Power Grid Corporation Ltd NCD (MD 31/03/2022) 9.05% Power Finance Corpn. Ltd. NCD (15/12/2020) 9.95% State Bank of India NCD (MD 16/03/2026)	0.04 0.04 0.04 0.04 0.03
8.13% Power Grid Corporation NCD (MD 25/04/2028) [I] 8.13% Power Grid Corporation NCD (MD 25/04/2030) [K] 8.13% Power Grid Corporation NCD (MD 25/04/2031) [L] 7.52% NHPC Ltd NCD SR-V2 STRRP E (MD 06/06/2027) 9.47% Power Grid Corporation Ltd NCD (MD 31/03/2022) 9.05% Power Finance Corpn. Ltd. NCD (15/12/2020) 9.95% State Bank of India NCD (MD 16/03/2026) Call 16/03/2026	0.04 0.04 0.04 0.04
8.13% Power Grid Corporation NCD (MD 25/04/2028) [I] 8.13% Power Grid Corporation NCD (MD 25/04/2030) [K] 8.13% Power Grid Corporation NCD (MD 25/04/2031) [L] 7.52% NHPC Ltd NCD SR-V2 STRRP E (MD 06/06/2027) 9.47% Power Grid Corporation Ltd NCD (MD 31/03/2022) 9.05% Power Finance Corpn. Ltd. NCD (15/12/2020) 9.95% State Bank of India NCD (MD 16/03/2026) Call 16/03/2026	0.04 0.04 0.04 0.04 0.03
8.13% Power Grid Corporation NCD (MD 25/04/2028) [I] 8.13% Power Grid Corporation NCD (MD 25/04/2030) [K] 8.13% Power Grid Corporation NCD (MD 25/04/2031) [L] 7.52% NHPC Ltd NCD SR-V2 STRRP E (MD 06/06/2027) 9.47% Power Grid Corporation Ltd NCD (MD 31/03/2022) 9.05% Power Finance Corpn. Ltd. NCD (15/12/2020) 9.95% State Bank of India NCD (MD 16/03/2026) Call 16/03/2026 9.45% State Bank of India NCD (MD 16/03/2026) Call 16/03/2026	0.04 0.04 0.04 0.04 0.03
8.13% Power Grid Corporation NCD (MD 25/04/2028) [I] 8.13% Power Grid Corporation NCD (MD 25/04/2030) [K] 8.13% Power Grid Corporation NCD (MD 25/04/2031) [L] 7.52% NHPC Ltd NCD SR-V2 STRPP E (MD 06/06/2027) 9.47% Power Grid Corporation Ltd NCD (MD 31/03/2022) 9.05% Power Finance Corpn. Ltd. NCD (15/12/2020) 9.95% State Bank of India NCD (MD 16/03/2026) Call 16/03/2026 9.45% State Bank of India NCD (MD 16/03/2026) Call 16/03/2026 9.57% IRFC NCD (MD 31/05/2021)	0.04 0.04 0.04 0.04 0.03 0.03
8.13% Power Grid Corporation NCD (MD 25/04/2028) [I] 8.13% Power Grid Corporation NCD (MD 25/04/2030) [K] 8.13% Power Grid Corporation NCD (MD 25/04/2031) [L] 7.52% NHPC Ltd NCD SR-V2 STRP E (MD 06/06/2027) 9.47% Power Grid Corporation Ltd NCD (MD 31/03/2022) 9.05% Power Finance Corpn. Ltd. NCD (15/12/2020) 9.95% State Bank of India NCD (MD 16/03/2026) Call 16/03/2026 9.45% State Bank of India NCD (MD 16/03/2026) Call 16/03/2026 9.57% IRFC NCD (MD 31/05/2021) 8.87% Export Import Bank 0f India NCD (MD 10/10/2022)	0.04 0.04 0.04 0.04 0.03 0.03 0.03
8.13% Power Grid Corporation NCD (MD 25/04/2028) [I] 8.13% Power Grid Corporation NCD (MD 25/04/2030) [K] 8.13% Power Grid Corporation NCD (MD 25/04/2031) [L] 7.52% NHPC Ltd NCD SR-V2 STRRP E (MD 06/06/2027) 9.47% Power Grid Corporation Ltd NCD (MD 31/03/2022) 9.05% Power Finance Corpor. Ltd. NCD (15/12/2020) 9.95% State Bank of India NCD (MD 16/03/2026) Call 16/03/2026 9.45% State Bank of India NCD (MD 16/03/2026) Call 16/03/2026 9.57% IRFC NCD (MD 31/05/2021) 8.87% Export Import Bank Of India NCD (MD 10/10/2022) 9.00% Export Import Bank Of India NCD (MD 07/02/2022)	0.04 0.04 0.04 0.03 0.03 0.03 0.03 0.03
8.13% Power Grid Corporation NCD (MD 25/04/2028) [I] 8.13% Power Grid Corporation NCD (MD 25/04/2030) [K] 8.13% Power Grid Corporation NCD (MD 25/04/2031) [L] 7.52% NHPC Ltd NCD SR-V2 STRPP E (MD 06/06/2027) 9.47% Power Grid Corporation Ltd NCD (MD 31/03/2022) 9.05% Power Finance Corpn. Ltd. NCD (15/12/2020) 9.95% State Bank of India NCD (MD 16/03/2026) Call 16/03/2026 9.45% State Bank of India NCD (MD 16/03/2026) Call 16/03/2026 9.87% IRFC NCD (MD 31/05/2021) 8.87% Export Import Bank Of India NCD (MD 10/10/2022) 9.00% Export Import Bank Of India NCD (MD 07/02/2022) 9.51% LIC Housing Finance Ltd NCD (MD 24/07/2019) Power Finance Corporation Ltd Tx Sr-19 ZCB	0.04 0.04 0.04 0.04 0.03 0.03 0.03 0.03
8.13% Power Grid Corporation NCD (MD 25/04/2028) [I] 8.13% Power Grid Corporation NCD (MD 25/04/2030) [K] 8.13% Power Grid Corporation NCD (MD 25/04/2031) [L] 7.52% NHPC Ltd NCD SR-V2 STRP E (MD 06/06/2027) 9.47% Power Grid Corporation Ltd NCD (MD 31/03/2022) 9.05% Power Finance Corpo. Ltd. NCD (15/12/2020) 9.95% State Bank of India NCD (MD 16/03/2026) Call 16/03/2026 9.45% State Bank of India NCD (MD 16/03/2026) Call 16/03/2026 9.57% IRFC NCD (MD 31/05/2021) 8.87% Export Import Bank Of India NCD (MD 10/10/2022) 9.00% Export Import Bank Of India NCD (MD 07/02/2022) 9.51% LIC Housing Finance Ltd NCD (MD 24/07/2019) Power Finance Corporation Ltd Tx Sr-19 ZCB (MD 30/12/2022)	0.04 0.04 0.04 0.04 0.03 0.03 0.03 0.03 0.03 0.03 0.03
8.13% Power Grid Corporation NCD (MD 25/04/2028) [I] 8.13% Power Grid Corporation NCD (MD 25/04/2030) [K] 8.13% Power Grid Corporation NCD (MD 25/04/2031) [L] 7.52% NHPC Ltd NCD SR-V2 STRPP E (MD 06/06/2027) 9.47% Power Grid Corporation Ltd NCD (MD 31/03/2022) 9.05% Power Finance Corpn. Ltd. NCD (15/12/2020) 9.95% State Bank of India NCD (MD 16/03/2026) Call 16/03/2026 9.45% State Bank of India NCD (MD 16/03/2026) Call 16/03/2026 9.87% IRFC NCD (MD 31/05/2021) 8.87% Export Import Bank Of India NCD (MD 10/10/2022) 9.00% Export Import Bank Of India NCD (MD 07/02/2022) 9.51% LIC Housing Finance Ltd NCD (MD 24/07/2019) Power Finance Corporation Ltd Tx Sr-19 ZCB	0.04 0.04 0.04 0.03 0.03 0.03 0.03 0.03
8.13% Power Grid Corporation NCD (MD 25/04/2028) [I] 8.13% Power Grid Corporation NCD (MD 25/04/2030) [K] 8.13% Power Grid Corporation NCD (MD 25/04/2031) [L] 7.52% NHPC Ltd NCD SR-V2 STRP E (MD 06/06/2027) 9.47% Power Grid Corporation Ltd NCD (MD 31/03/2022) 9.05% Power Finance Corpn. Ltd. NCD (15/12/2020) 9.95% State Bank of India NCD (MD 16/03/2026) Call 16/03/2026 9.45% State Bank of India NCD (MD 16/03/2026) Call 16/03/2026 9.57% IRFC NCD (MD 31/05/2021) 8.87% Export Import Bank Of India NCD (MD 10/10/2022) 9.00% Export Import Bank Of India NCD (MD 07/02/2022) 9.51% LIC Housing Finance Ltd NCD (MD 24/07/2019) Power Finance Corporation Ltd Tx Sr-19 ZCB (MD 30/12/2022) 8.93% Power Grid Corporation Of India Ltd NCD	0.04 0.04 0.04 0.04 0.03 0.03 0.03 0.03 0.03 0.03 0.03 0.03
8.13% Power Grid Corporation NCD (MD 25/04/2028) [I] 8.13% Power Grid Corporation NCD (MD 25/04/2030) [K] 8.13% Power Grid Corporation NCD (MD 25/04/2031) [L] 7.52% NHPC Ltd NCD SR-V2 STRPP E (MD 06/06/2027) 9.47% Power Grid Corporation Ltd NCD (MD 31/03/2022) 9.05% Power Finance Corpn. Ltd. NCD (15/12/2020) 9.95% State Bank of India NCD (MD 16/03/2026) Call 16/03/2026 9.45% State Bank of India NCD (MD 16/03/2026) Call 16/03/2026 9.87% IRFC NCD (MD 31/05/2021) 8.87% Export Import Bank Of India NCD (MD 10/10/2022) 9.00% Export Import Bank Of India NCD (MD 07/02/2022) 9.51% LIC Housing Finance Ltd NCD (MD 24/07/2019) Power Finance Corporation Ltd Tx Sr-19 ZCB (MD 30/12/2022) 8.93% Power Grid Corporation Of India Ltd NCD (MD 20/10/2029) 8.93% Power Grid Corporation Of India Ltd NCD	0.04 0.04 0.04 0.04 0.03 0.03 0.03 0.03 0.03 0.03 0.03
8.13% Power Grid Corporation NCD (MD 25/04/2028) [I] 8.13% Power Grid Corporation NCD (MD 25/04/2030) [K] 8.13% Power Grid Corporation NCD (MD 25/04/2031) [L] 7.52% NHPC Ltd NCD SR-V2 STRP E (MD 06/06/2027) 9.47% Power Grid Corporation Ltd NCD (MD 31/03/2022) 9.05% Power Finance Corpn. Ltd. NCD (15/12/2020) 9.95% State Bank of India NCD (MD 16/03/2026) Call 16/03/2026 9.45% State Bank of India NCD (MD 16/03/2026) Call 16/03/2026 9.57% IRFC NCD (MD 31/05/2021) 8.87% Export Import Bank Of India NCD (MD 10/10/2022) 9.15% LIC Housing Finance Ltd NCD (MD 24/07/2019) Power Finance Corporation Ltd Tx Sr-19 ZCB (MD 30/12/2022) 8.93% Power Grid Corporation Of India Ltd NCD (MD 20/10/2029)	0.04 0.04 0.04 0.04 0.03 0.03 0.03 0.03 0.03 0.03 0.03 0.03
8.13% Power Grid Corporation NCD (MD 25/04/2028) [I] 8.13% Power Grid Corporation NCD (MD 25/04/2030) [K] 8.13% Power Grid Corporation NCD (MD 25/04/2031) [L] 7.52% NHPC Ltd NCD SR-V2 STRPP E (MD 06/06/2027) 9.47% Power Grid Corporation Ltd NCD (MD 31/03/2022) 9.05% Power Finance Corpn. Ltd. NCD (15/12/2020) 9.95% State Bank of India NCD (MD 16/03/2026) Call 16/03/2026 9.45% State Bank of India NCD (MD 16/03/2026) Call 16/03/2026 9.57% IRFC NCD (MD 31/05/2021) 8.87% Export Import Bank Of India NCD (MD 10/10/2022) 9.15% LIC Housing Finance Ltd NCD (MD 24/07/2019) Power Finance Corporation Ltd Tx Sr-19 ZCB (MD 30/12/2022) 8.93% Power Grid Corporation Of India Ltd NCD (MD 20/10/2029) 8.93% Power Grid Corporation Of India Ltd NCD (MD 20/10/2028) 8.93% Power Grid Corporation Of India Ltd NCD (MD 20/10/2028) 8.93% Power Grid Corporation Of India Ltd NCD (MD 20/10/2028)	0.04 0.04 0.04 0.04 0.03 0.03 0.03 0.03 0.03 0.03 0.03 0.03
8.13% Power Grid Corporation NCD (MD 25/04/2028) [I] 8.13% Power Grid Corporation NCD (MD 25/04/2030) [K] 8.13% Power Grid Corporation NCD (MD 25/04/2031) [L] 7.52% NHPC Ltd NCD SR-V2 STRP E (MD 06/06/2027) 9.47% Power Grid Corporation Ltd NCD (MD 31/03/2022) 9.05% Power Finance Corpn. Ltd. NCD (15/12/2020) 9.95% State Bank of India NCD (MD 16/03/2026) Call 16/03/2026 9.45% State Bank of India NCD (MD 16/03/2026) Call 16/03/2026 9.57% IRFC NCD (MD 31/05/2021) 8.87% Export Import Bank 0f India NCD (MD 10/10/2022) 9.00% Export Import Bank 0f India NCD (MD 07/02/2022) 9.51% LIC Housing Finance Ltd NCD (MD 24/07/2019) Power Finance Corporation Ltd Tx Sr-19 ZCB (MD 30/12/2022) 8.93% Power Grid Corporation Of India Ltd NCD (MD 20/10/2028) 8.93% Power Grid Corporation Of India Ltd NCD (MD 20/10/2028) 8.93% Power Grid Corporation Of India Ltd NCD	0.04 0.04 0.04 0.04 0.03 0.03 0.03 0.03 0.03 0.03 0.03 0.03 0.03 0.03
8.13% Power Grid Corporation NCD (MD 25/04/2028) [I] 8.13% Power Grid Corporation NCD (MD 25/04/2030) [K] 8.13% Power Grid Corporation NCD (MD 25/04/2031) [L] 7.52% NHPC Ltd NCD SR-V2 STRPP E (MD 06/06/2027) 9.47% Power Grid Corporation Ltd NCD (MD 31/03/2022) 9.05% Power Finance Corpn. Ltd. NCD (15/12/2020) 9.95% State Bank of India NCD (MD 16/03/2026) Call 16/03/2026 9.45% State Bank of India NCD (MD 16/03/2026) Call 16/03/2026 9.57% IRFC NCD (MD 31/05/2021) 8.87% Export Import Bank Of India NCD (MD 10/10/2022) 9.00% Export Import Bank Of India NCD (MD 07/02/2022) 9.51% LIC Housing Finance Ltd NCD (MD 24/07/2019) Power Finance Corporation Ltd Tx Sr-19 ZCB (MD 30/12/2022) 8.93% Power Grid Corporation Of India Ltd NCD (MD 20/10/2029) 8.93% Power Grid Corporation Of India Ltd NCD (MD 20/10/2028) 8.93% Power Grid Corporation Of India Ltd NCD (MD 20/10/2023) 8.93% Power Grid Corporation Of India Ltd NCD (MD 20/10/2023) 8.93% Power Grid Corporation Of India Ltd NCD (MD 20/10/2023) 8.93% Power Grid Corporation Of India Ltd NCD (MD 20/10/2023)	0.04 0.04 0.04 0.04 0.03 0.03 0.03 0.03 0.03 0.03 0.03 0.03
8.13% Power Grid Corporation NCD (MD 25/04/2028) [I] 8.13% Power Grid Corporation NCD (MD 25/04/2030) [K] 8.13% Power Grid Corporation NCD (MD 25/04/2031) [L] 7.52% NHPC Ltd NCD SR-V2 STRPP E (MD 06/06/2027) 9.47% Power Grid Corporation Ltd NCD (MD 31/03/2022) 9.05% Power Finance Corpn. Ltd. NCD (15/12/2020) 9.95% State Bank of India NCD (MD 16/03/2026) Call 16/03/2026 9.45% State Bank of India NCD (MD 16/03/2026) Call 16/03/2026 9.57% IRFC NCD (MD 31/05/2021) 8.87% Export Import Bank Of India NCD (MD 10/10/2022) 9.51% LIC Housing Finance Ltd NCD (MD 24/07/2019) Power Finance Corporation Ltd Tx Sr-19 ZCB (MD 30/12/2022) 8.93% Power Grid Corporation Of India Ltd NCD (MD 20/10/2029) 8.93% Power Grid Corporation Of India Ltd NCD (MD 20/10/2028) 8.93% Power Grid Corporation Of India Ltd NCD (MD 20/10/2023) 8.93% Power Grid Corporation Of India Ltd NCD (MD 20/10/2023) 8.93% Power Grid Corporation Of India Ltd NCD	0.04 0.04 0.04 0.04 0.03 0.03 0.03 0.03 0.03 0.03 0.03 0.03 0.03 0.03

8.93% Power Grid Corporation Of India Ltd NCD	0.02
(MD 20/10/2026) 8.84% Power Finance Corporation Ltd NCD	0.01
(MD 04/03/2023)	0.02
8.93% Power Grid Corporation Of India Ltd NCD (MD 20/10/2024)	0.02
8.93% Power Grid Corporation Of India Ltd NCD	0.02
(MD 20/10/2021) 8.93% Power Grid Corporation Of India Ltd NCD	0.01
(MD 20/10/2020)	0.02
8.93% Power Grid Corporation Of India Ltd NCD (MD 20/10/2019)	0.02
10.10% Power Grid Corporation Ltd NCD (MD 12/06/2021)	0.02
9.7% Power Finance Corpn. Ltd.112-C NCD (MD 31/01/2021)	0.02
8.98% Power Finance Corpn Ltd NCD (MD 08/10/24)	0.02
Put (08/10/1 8.50% NABARD NCD SR 19F (MD 31/01/2023)	0.02
9.25% Power Grid Corporation NCD (MD 26/12/2019)	0.02
7.52% NHPC Ltd NCD SR-V2 STRRP A (MD 06/06/2023)	0.02
9.36% Power Finance Corpn. Ltd. NCD (MD 01/08/2021) 9.90% HDFC Ltd. (MD 11/11/2021)	0.0
8.65% Rural Electrification Corpn. Ltd. NCD	
(MD 22/01/2020)	0.0
9.37% Power Finance Corporation Ltd NCD (MD 19/08/2024)	0.0
8.74% Mahindra Rural Housing Finance NCD	0.01
(MD 05/08/2019) 7.085%LIC Housing Finance Ltd NCD Tr-348 Op-II	
MD 23/04/2019)	0.0
8.49% NTPC Ltd Bonus NCD Part Redemption MD (25/03/2025) (FV)	0.00
8.40% Power Grid Corporation NCD (MD 27/05/2023) [E]	0.00
Equity	30.7
HDFC Bank Limited	3.30
Reliance Industries Limited Housing Development Finance Corporation	2.89
Infosys Limited	1.83
ITC Limited	1.83
ICICI Bank Limited	1.67
Tata Consultancy Services Limited Larsen & Toubro Limited	1.37
Axis Bank Limited	0.83
Kotak Mahindra Bank Limited	0.79
Mahindra & Mahindra Limited Hindustan Unilever Limited	0.78 0.73
Mahindra & Mahindra Limited Hindustan Unilever Limited State Bank of India	0.78 0.73 0.64
Hindustan Unilever Limited State Bank of India Asian Paints Limited	0.73 0.64 0.56
Hindustan Unilever Limited State Bank of India Asian Paints Limited Ujjivan Financial Services Limited	0.73 0.64 0.56 0.54
Hindustan Unilever Limited State Bank of India Asian Paints Limited Ujjivan Financial Services Limited Dr Reddy Laboratories	0.73 0.64 0.56 0.54 0.52
Hindustan Unilever Limited State Bank of India Asian Paints Limited Ujjivan Financial Services Limited	0.73 0.64 0.56
Hindustan Unilever Limited State Bank of India Asian Paints Limited Ujjivan Financial Services Limited Dr Reddy Laboratories NTPC Limited GAIL (India) Limited Lakshmi Vilas Bank Limited	0.73 0.64 0.56 0.54 0.52 0.49 0.48
Hindustan Unilever Limited State Bank of India Asian Paints Limited Ujjivan Financial Services Limited Dr Reddy Laboratories NTPC Limited GAIL (India) Limited Lakshmi Vilas Bank Limited Maruti Suzuki India Limited	0.73 0.64 0.56 0.52 0.49 0.48 0.47 0.44
Hindustan Unilever Limited State Bank of India Asian Paints Limited Ujjivan Financial Services Limited Dr Reddy Laboratories NTPC Limited GAIL (India) Limited Lakshmi Vilas Bank Limited	0.73 0.64 0.56 0.54 0.52 0.49 0.48
Hindustan Unilever Limited State Bank of India Asian Paints Limited Ujjivan Financial Services Limited Dr Reddy Laboratories NTPC Limited GAIL (India) Limited Lakshmi Vilas Bank Limited Maruti Suzuki India Limited Tech Mahindra Limited Marico Limited ACC Limited	0.73 0.64 0.56 0.52 0.49 0.47 0.44 0.39 0.37
Hindustan Unitever Limited State Bank of India Asian Paints Limited Ujjivan Financial Services Limited Dr Reddy Laboratories NTPC Limited GAIL (India) Limited Lakshmi Vilas Bank Limited Maruti Suzuki India Limited Tech Mahindra Limited Marico Limited ACC Limited Welspun India Limited	0.73 0.64 0.56 0.54 0.45 0.44 0.44 0.39 0.35 0.35
Hindustan Unilever Limited State Bank of India Asian Paints Limited Ujjivan Financial Services Limited Dr Reddy Laboratories NTPC Limited GAIL (India) Limited Lakshmi Vilas Bank Limited Maruti Suzuki India Limited Tech Mahindra Limited Marico Limited ACC Limited	0.73 0.64 0.56 0.52 0.49 0.47 0.44 0.39 0.37
Hindustan Unilever Limited State Bank of India Asian Paints Limited Ujjivan Financial Services Limited Dr Reddy Laboratories NTPC Limited GAIL (India) Limited Lakshmi Vilas Bank Limited Maruti Suzuki India Limited Tech Mahindra Limited Marico Limited ACC Limited Welspun India Limited Container Corporation Of India Limited S.P.Apparels Limited Titan Company Limited	0.73 0.64 0.56 0.54 0.48 0.47 0.44 0.39 0.37 0.36 0.35 0.36
Hindustan Unitever Limited State Bank of India Asian Paints Limited Ujjivan Financial Services Limited Dr Reddy Laboratories NTPC Limited GAIL (India) Limited Lakshmi Vilas Bank Limited Maruti Suzuki India Limited Tech Mahindra Limited Marico Limited ACC Limited Welspun India Limited Container Corporation Of India Limited S.P.Apparels Limited Titan Company Limited Cipla Limited	0.73 0.64 0.56 0.52 0.48 0.47 0.44 0.39 0.33 0.36 0.39 0.34 0.34
Hindustan Unitever Limited State Bank of India Asian Paints Limited Ujjivan Financial Services Limited Dr Reddy Laboratories NTPC Limited GAIL (India) Limited Lakshmi Vilas Bank Limited Maruti Suzuki India Limited Tech Mahindra Limited Marico Limited ACC Limited Welspun India Limited Container Corporation Of India Limited Titan Company Limited Limited Cipla Limited Titan Company Limited Cipla Limited FV 2 Bajaj Finance Limited	0.73 0.60 0.50 0.54 0.44 0.44 0.39 0.33 0.33 0.33 0.33 0.33 0.33
Hindustan Unitever Limited State Bank of India Asian Paints Limited Ujjivan Financial Services Limited Dr Reddy Laboratories NTPC Limited GAIL (India) Limited Lakshmi Vilas Bank Limited Maruti Suzuki India Limited Tech Mahindra Limited Marico Limited ACC Limited Welspun India Limited Container Corporation Of India Limited S.P.Apparels Limited Titan Company Limited Cipla Limited	0.73 0.64 0.56 0.52 0.48 0.47 0.44 0.39 0.33 0.36 0.39 0.34 0.34
Hindustan Unitever Limited State Bank of India Asian Paints Limited Ujjivan Financial Services Limited Ujjivan Financial Services Limited Dr Reddy Laboratories NTPC Limited GAIL (India) Limited Lakshmi Vilas Bank Limited Maruti Suzuki India Limited Maruti Suzuki India Limited Marico Limited Marico Limited Marico Limited Welspun India Limited Container Corporation Of India Limited S.P.Apparels Limited Titan Company Limited Cipla Limited FV 2 Bajaj Finance Limited Welspun Corp Limited Welspun Corp Limited Grasim Industries Limited	0.73 0.66 0.50 0.50 0.54 0.44 0.44 0.33 0.33 0.33 0.33 0.33 0.3
Hindustan Unitever Limited State Bank of India Asian Paints Limited Ujjivan Financial Services Limited Dr Reddy Laboratories NTPC Limited GAIL (India) Limited Lakshmi Vilas Bank Limited Maruti Suzuki India Limited Maruti Suzuki India Limited Marico Limited Marico Limited Melspun India Limited Container Corporation Of India Limited S.P.Apparels Limited Titan Company Limited Cipla Limited FV 2 Bajaj Finance Limited Welspun Corp Limited Grasim India Limited Grasim India Limited Grasim India Limited	0.73 0.66 0.50 0.50 0.54 0.44 0.44 0.33 0.33 0.33 0.33 0.33 0.3
Hindustan Unitever Limited State Bank of India Asian Paints Limited Ujjivan Financial Services Limited Ujjivan Financial Services Limited Dr Reddy Laboratories NTPC Limited GAIL (India) Limited Lakshmi Vilas Bank Limited Maruti Suzuki India Limited Maruti Suzuki India Limited Marico Limited Marico Limited Marico Limited Welspun India Limited Container Corporation Of India Limited S.P.Apparels Limited Titan Company Limited Cipla Limited FV 2 Bajaj Finance Limited Welspun Corp Limited Welspun Corp Limited Grasim Industries Limited	0.73 0.66 0.50 0.50 0.54 0.44 0.44 0.33 0.33 0.33 0.33 0.33 0.3
Hindustan Unilever Limited State Bank of India Asian Paints Limited Ujjivan Financial Services Limited Dr Reddy Laboratories NTPC Limited GAIL (India) Limited Lakshmi Vilas Bank Limited Maruti Suzuki India Limited Maruti Suzuki India Limited Tech Mahindra Limited Marico Limited ACC Limited Welspun India Limited Container Corporation Of India Limited S.P.Apparels Limited Titan Company Limited Cipla Limited FV 2 Bajaj Finance Limited Welspun Corp Limited Grasim Industries Limited Indian Oil Corporation Limited Bandhan Bank Ltd Hindustan Petroleum Corporation Limited FV10	0.73 0.64 0.56 0.55 0.55 0.44 0.44 0.33 0.33 0.33 0.33 0.33 0.33
Hindustan Unilever Limited State Bank of India Asian Paints Limited Ujjivan Financial Services Limited Ujjivan Financial Services Limited Dr Reddy Laboratories NTPC Limited GAIL (India) Limited Lakshmi Vilas Bank Limited Maruti Suzuki India Limited Marti Suzuki India Limited Tech Mahindra Limited Marico Limited Melspun India Limited ACC Limited Welspun India Limited Container Corporation Of India Limited S.P. Apparels Limited Titan Company Limited Cipla Limited FV 2 Bajaj Finance Limited Welspun Corp Limited Grasim Industries Limited Indian Oil Corporation Limited Bandhan Bank Ltd Hindustan Petroleum Corporation Limited FV10 Tata Steel Limited Mphasis Limited Delta Corp Limited	0.73 0.64 0.50 0.55 0.55 0.55 0.44 0.44 0.44 0.33 0.33 0.33 0.33 0.33
Hindustan Unitever Limited State Bank of India Asian Paints Limited Ujjivan Financial Services Limited Ujjivan Financial Services Limited Dir Reddy Laboratories NTPC Limited GAIL (India) Limited Lakshmi Vilas Bank Limited Maruti Suzuki India Limited Maruti Suzuki India Limited Marico Limited Marico Limited Melspun India Limited ACC Limited Welspun India Limited Container Corporation Of India Limited S.P.Apparels Limited Titan Company Limited Cipla Limited FV 2 Bajaj Finance Limited Welspun Corp Limited Grasim Industries Limited Holian Oil Corporation Limited Bandhan Bank Ltd Hindustan Petroleum Corporation Limited FV10 Tata Steel Limited Mphasis Limited Delta Corp Limited Delta Corp Limited	0.73 0.34 0.33 0.33 0.34 0.22 0.22 0.22 0.22 0.22 0.22 0.22 0.2
Hindustan Unitever Limited State Bank of India Asian Paints Limited Ujjivan Financial Services Limited Ujjivan Financial Services Limited Dir Reddy Laboratories NTPC Limited GAIL (India) Limited Lakshmi Vilas Bank Limited Maruti Suzuki India Limited Maruti Suzuki India Limited Marico Limited Marico Limited Marico Limited Melspun India Limited Container Corporation Of India Limited S.P.Apparels Limited Titan Company Limited Cipla Limited FV 2 Bajaj Finance Limited Melspun Corp Limited Grasim Industries Limited Indian Oil Corporation Limited Bandhan Bank Ltd Hindustan Petroleum Corporation Limited FV10 Tata Steel Limited Mphasis Limited Delta Corp Limited Music Broadcast Limited Music Broadcast Limited Music Broadcast Limited Music Broadcast Limited Yes Bank Limited	0.73 0.64 0.55 0.55 0.55 0.55 0.55 0.55 0.55 0.5
Hindustan Unitever Limited State Bank of India Asian Paints Limited Ujjivan Financial Services Limited Ujjivan Financial Services Limited Dir Reddy Laboratories NTPC Limited GAIL (India) Limited Lakshmi Vilas Bank Limited Maruti Suzuki India Limited Maruti Suzuki India Limited Marico Limited Marico Limited Melspun India Limited ACC Limited Welspun India Limited Container Corporation Of India Limited S.P.Apparels Limited Titan Company Limited Cipla Limited FV 2 Bajaj Finance Limited Welspun Corp Limited Grasim Industries Limited Holian Oil Corporation Limited Bandhan Bank Ltd Hindustan Petroleum Corporation Limited FV10 Tata Steel Limited Mphasis Limited Delta Corp Limited Delta Corp Limited	0.73 0.34 0.33 0.33 0.34 0.22 0.22 0.22 0.22 0.22 0.22 0.22 0.2
Hindustan Unilever Limited State Bank of India Asian Paints Limited Ujjivan Financial Services Limited Dr Reddy Laboratories NTPC Limited GAIL (India) Limited Lakshmi Vilas Bank Limited Maruti Suzuki India Limited Tech Mahindra Limited Marico Limited ACC Limited Welspun India Limited Container Corporation Of India Limited S.P.Apparels Limited Titan Company Limited Cipla Limited FV 2 Bajaj Finance Limited Welspun Corp Limited Grasim Industries Limited Indian Oil Corporation Limited Bandhan Bank Ltd Hindustan Petroleum Corporation Limited FV10 Tata Steel Limited Mphasis Limited Delta Corp Limited Music Broadcast Limited Music Broadcast Limited Zee Entertainment Enterprises Limited Ambuja Cements Limited Arbuja Cements Limited	0.73 0.64 0.55 0.55 0.55 0.55 0.55 0.44 0.44 0.34 0.33 0.33 0.33 0.33 0.33
Hindustan Unilever Limited State Bank of India Asian Paints Limited Ujjivan Financial Services Limited Dr Reddy Laboratories NTPC Limited GAIL (India) Limited Lakshmi Vilas Bank Limited Maruti Suzuki India Limited Maruti Suzuki India Limited Tech Mahindra Limited Marico Limited ACC Limited Welspun India Limited Container Corporation Of India Limited S.P.Apparels Limited Titan Company Limited Cipla Limited FV 2 Bajaj Finance Limited Welspun Corp Limited Grasim Industries Limited Indian Oil Corporation Limited Bandhan Bank Ltd Hindustan Petroleum Corporation Limited FV10 Tata Steel Limited Music Broadcast Limited Music Broadcast Limited Zee Entertainment Enterprises Limited Anbuja Gements Limited Asian Hotels (East) Limited Future Retail Limited Future Retail Limited Future Retail Limited	0.73 0.64 0.56 0.55 0.55 0.55 0.55 0.44 0.44 0.44 0.33 0.33 0.33 0.33 0.33
Hindustan Unilever Limited State Bank of India Asian Paints Limited Ujjivan Financial Services Limited Dr Reddy Laboratories NTPC Limited GAIL (India) Limited Lakshmi Vilas Bank Limited Maruti Suzuki India Limited Tech Mahindra Limited Marico Limited ACC Limited Welspun India Limited Container Corporation Of India Limited S.P.Apparels Limited Titan Company Limited Cipla Limited FV 2 Bajaj Finance Limited Welspun Corp Limited Grasim Industries Limited Indian Oil Corporation Limited Bandhan Bank Ltd Hindustan Petroleum Corporation Limited FV10 Tata Steel Limited Mphasis Limited Mphasis Limited Delta Corp Limited Music Broadcast Limited Yes Bank Limited Zee Entertainment Enterprises Limited Ambuja Cements Limited Asian Hotels (East) Limited	0.73 0.64 0.55 0.55 0.55 0.55 0.55 0.44 0.44 0.34 0.33 0.33 0.33 0.33 0.33

Aditya Birla Capital Limited	0.09
Cyient Limited	0.08
6% Zee Entertainment Enterprises Ltd Cum Red Non Con	0.03
Pref Share	0.002
Tata Steel Ltd Partly Paid Shares	0.003
MMI, Deposits, CBLO & Others	8.97
R*Shares Bank Bees	1.17
Aditya Birla Sun Life Liquid Fund - Growth	0.93
Trep - 02 Apr 2019	0.83
UTI- Liquid Fund-Cash Plan-Inst Growth	0.76
Reliance Liquid Fund-Growth Option	
· · · · · · · · · · · · · · · · · · ·	0.75
Axis Liquid Fund - Growth Option	0.69
Kotak Liquid Regular Plan Growth	0.69
SBI Liquid Fund - Regular Plan - Growth	0.68
Sundaram Money Fund Regular Growth	0.53
NTPC Ltd CP (MD 18/06/2019)	0.23
Cash & Cash Equivalent	1.73
Cupatou Found	
Creator Fund	
Covernment Securities	20.34
Government Securities	
9.23% GOI 2043 (MD 23/12/2043)	3.85
8.28% GOI 2027 (MD 21/09/2027)	2.73
8.33% GOI 2026 (MD 09/07/2026)	2.20
6.97% GOI 2026 (MD 06/09/2026)	2.04
8.24% GOI (MD 15/02/2027)	1.98
8.60% GOI 2028 (MD 02/06/2028)	1.11
8.24% GOI 2033 (MD 10/11/2033)	1.10
7.88% GOI 2030 (MD 19/03/2030)	1.07
7.59% GOI 2026 (MD 11/01/2026)	0.95
8.13% GOI (MD 21/09/2022)	0.70
8.28% GOI (MD 15/02/2032)	0.66
8.83% GOI 2041 (MD 12/12/2041)	0.59
8.20% GOI 2025 (MD 24/09/2025)	0.44
8.30% GOI 2040 (MD 02/07/2040)	0.42
8.20% GOI (MD 15/02/2022)	0.29
8 08% GOL (MD 02/08/2022)	N 21
8.08% GOI (MD 02/08/2022)	0.21
8.08% GOI (MD 02/08/2022) Corporate Debt	0.21
	25.89
Corporate Debt 9.40% Rural Electrification Corpn. Ltd. NCD (MD 17/07/2021)	
Corporate Debt 9.40% Rural Electrification Corpn. Ltd. NCD (MD 17/07/2021) 8.29% MTNL NCD (MD 28/11/2024) Series IV-D 2014	25.89
Corporate Debt 9.40% Rural Electrification Corpn. Ltd. NCD (MD 17/07/2021) 8.29% MTNL NCD (MD 28/11/2024) Series IV-D 2014 9.475% Aditya Birla Finance Ltd NCD G-8	3.89 2.10
Corporate Debt 9.40% Rural Electrification Corpn. Ltd. NCD (MD 17/07/2021) 8.29% MTNL NCD (MD 28/11/2024) Series IV-D 2014 9.475% Aditya Birla Finance Ltd NCD G-8 (MD 18/03/2022)	3.89 2.10 1.53
Corporate Debt 9.40% Rural Electrification Corpn. Ltd. NCD (MD 17/07/2021) 8.29% MTNL NCD (MD 28/11/2024) Series IV-D 2014 9.475% Aditya Birla Finance Ltd NCD G-8 (MD 18/03/2022) 8.51% India Infradebt Ltd NCD (MD 10/05/2021) SR I	25.89 3.89 2.10 1.53 1.49
Corporate Debt 9.40% Rural Electrification Corpn. Ltd. NCD (MD 17/07/2021) 8.29% MTNL NCD (MD 28/11/2024) Series IV-D 2014 9.475% Aditya Birla Finance Ltd NCD G-8 (MD 18/03/2022) 8.51% India Infradebt Ltd NCD (MD 10/05/2021) SR I 8.02% BPCL Ltd NCD (MD 11/03/2024)	3.89 2.10 1.53 1.49 1.26
Corporate Debt 9.40% Rural Electrification Corpn. Ltd. NCD (MD 17/07/2021) 8.29% MTNL NCD (MD 28/11/2024) Series IV-D 2014 9.475% Aditya Birla Finance Ltd NCD G-8 (MD 18/03/2022) 8.51% India Infradebt Ltd NCD (MD 10/05/2021) SR I 8.02% BPCL Ltd NCD (MD 11/03/2024) 7.69% BPCL Ltd NCD (MD 16/01/2023)-2018—Series I	25.89 3.89 2.10 1.53 1.49
Corporate Debt 9.40% Rural Electrification Corpn. Ltd. NCD (MD 17/07/2021) 8.29% MTNL NCD (MD 28/11/2024) Series IV-D 2014 9.475% Aditya Birla Finance Ltd NCD G-8 (MD 18/03/2022) 8.51% India Infradebt Ltd NCD (MD 10/05/2021) SR I 8.02% BPCL Ltd NCD (MD 11/03/2024) 7.69% BPCL Ltd NCD (MD 16/01/2023)-2018—Series I 7.55% Tube Investments Of India Ltd NCD	3.89 2.10 1.53 1.49 1.26
Corporate Debt 9.40% Rural Electrification Corpn. Ltd. NCD (MD 17/07/2021) 8.29% MTNL NCD (MD 28/11/2024) Series IV-D 2014 9.475% Aditya Birla Finance Ltd NCD G-8 (MD 18/03/2022) 8.51% India Infradebt Ltd NCD (MD 10/05/2021) SR I 8.02% BPCL Ltd NCD (MD 11/03/2024) 7.59% BPCL Ltd NCD (MD 16/01/2023)-2018—Series I 7.55% Tube Investments Of India Ltd NCD (MD 20/02/2020)	25.89 3.89 2.10 1.53 1.49 1.26 1.25 1.15
Corporate Debt 9.40% Rural Electrification Corpn. Ltd. NCD (MD 17/07/2021) 8.29% MTNL NCD (MD 28/11/2024) Series IV-D 2014 9.475% Aditya Birla Finance Ltd NCD G-8 (MD 18/03/2022) 8.51% India Infradebt Ltd NCD (MD 10/05/2021) SR I 8.02% BPCL Ltd NCD (MD 11/03/2024) 7.69% BPCL Ltd NCD (MD 16/01/2023)-2018—Series I 7.55% Tube Investments Of India Ltd NCD (MD 20/02/2020) 8.72% Kotak Mahindra Bank Ltd NCD (MD 14/01/2022)	25.89 3.89 2.10 1.53 1.49 1.26 1.25 1.15
Corporate Debt 9.40% Rural Electrification Corpn. Ltd. NCD (MD 17/07/2021) 8.29% MTNL NCD (MD 28/11/2024) Series IV-D 2014 9.475% Aditya Birla Finance Ltd NCD G-8 (MD 18/03/2022) 8.51% India Infradebt Ltd NCD (MD 10/05/2021) SR I 8.02% BPCL Ltd NCD (MD 11/03/2024) 7.69% BPCL Ltd NCD (MD 16/01/2023)-2018—Series I 7.55% Tube Investments Of India Ltd NCD (MD 20/02/2020) 8.72% Kotak Mahindra Bank Ltd NCD (MD 14/01/2022) 8.85% Axis Bank NCD (MD 05/12/2024)	3.89 2.10 1.53 1.49 1.26 1.25 1.15 1.07
Corporate Debt 9.40% Rural Electrification Corpn. Ltd. NCD (MD 17/07/2021) 8.29% MTNL NCD (MD 28/11/2024) Series IV-D 2014 9.475% Aditya Birla Finance Ltd NCD G-8 (MD 18/03/2022) 8.51% India Infradebt Ltd NCD (MD 10/05/2021) SR I 8.02% BPCL Ltd NCD (MD 11/03/2024) 7.69% BPCL Ltd NCD (MD 16/01/2023)-2018—Series I 7.55% Tube Investments Of India Ltd NCD (MD 20/02/2020) 8.72% Kotak Mahindra Bank Ltd NCD (MD 14/01/2022) 8.85% Axis Bank NCD (MD 05/12/2024) 8.50% NHPC Ltd NCD SR-T STRRP E (MD 14/07/2023)	3.89 2.10 1.53 1.49 1.26 1.25 1.15 1.07 1.07
Corporate Debt 9.40% Rural Electrification Corpn. Ltd. NCD (MD 17/07/2021) 8.29% MTNL NCD (MD 28/11/2024) Series IV-D 2014 9.475% Aditya Birla Finance Ltd NCD G-8 (MD 18/03/2022) 8.51% India Infradebt Ltd NCD (MD 10/05/2021) SR I 8.02% BPCL Ltd NCD (MD 11/03/2024) 7.69% BPCL Ltd NCD (MD 16/01/2023)-2018—Series I 7.55% Tube Investments Of India Ltd NCD (MD 20/02/2020) 8.72% Kotak Mahindra Bank Ltd NCD (MD 14/01/2022) 8.85% Axis Bank NCD (MD 05/12/2024) 8.50% NHPC Ltd NCD SR-T STRRP E (MD 14/07/2023) 7.48% GRUH Finance Ltd NCD (MD 10/06/19) F-013	3.89 2.10 1.53 1.49 1.26 1.25 1.15 1.07
Corporate Debt 9.40% Rural Electrification Corpn. Ltd. NCD (MD 17/07/2021) 8.29% MTNL NCD (MD 28/11/2024) Series IV-D 2014 9.475% Aditya Birla Finance Ltd NCD G-8 (MD 18/03/2022) 8.51% India Infradebt Ltd NCD (MD 10/05/2021) SR I 8.02% BPCL Ltd NCD (MD 11/03/2024) 7.69% BPCL Ltd NCD (MD 16/01/2023)-2018—Series I 7.55% Tube Investments Of India Ltd NCD (MD 20/02/2020) 8.72% Kotak Mahindra Bank Ltd NCD (MD 14/01/2022) 8.85% Axis Bank NCD (MD 05/12/2024) 8.50% NHPC Ltd NCD SR-T STRRP E (MD 14/07/2023) 7.48% GRUH Finance Ltd NCD (MD 10/06/19) F-013 8.12% Export Import Bank Of India NCD (MD 25/04/2031)	3.89 2.10 1.53 1.49 1.26 1.25 1.15 1.07 1.07
Corporate Debt 9.40% Rural Electrification Corpn. Ltd. NCD (MD 17/07/2021) 8.29% MTNL NCD (MD 28/11/2024) Series IV-D 2014 9.475% Aditya Birla Finance Ltd NCD G-8 (MD 18/03/2022) 8.51% India Infradebt Ltd NCD (MD 10/05/2021) SR I 8.02% BPCL Ltd NCD (MD 11/03/2024) 7.69% BPCL Ltd NCD (MD 16/01/2023)-2018—Series I 7.55% Tube Investments Of India Ltd NCD (MD 20/02/2020) 8.72% Kotak Mahindra Bank Ltd NCD (MD 14/01/2022) 8.85% Axis Bank NCD (MD 05/12/2024) 8.50% NHPC Ltd NCD SR-T STRRP E (MD 14/07/2023) 7.48% GRUH Finance Ltd NCD (MD 10/06/19) F-013 8.12% Export Import Bank Of India NCD (MD 25/04/2031) SR-T02	25.89 3.89 2.10 1.53 1.49 1.26 1.25 1.15 1.07 1.07 1.07 1.04 1.03
Corporate Debt 9.40% Rural Electrification Corpn. Ltd. NCD (MD 17/07/2021) 8.29% MTNL NCD (MD 28/11/2024) Series IV-D 2014 9.475% Aditya Birla Finance Ltd NCD G-8 (MD 18/03/2022) 8.51% India Infradebt Ltd NCD (MD 10/05/2021) SR I 8.02% BPCL Ltd NCD (MD 11/03/2024) 7.69% BPCL Ltd NCD (MD 16/01/2023)-2018—Series I 7.55% Tube Investments Of India Ltd NCD (MD 20/02/2020) 8.72% Kotak Mahindra Bank Ltd NCD (MD 14/01/2022) 8.85% Axis Bank NCD (MD 05/12/2024) 8.50% NHPC Ltd NCD SR-T STRRP E (MD 14/07/2023) 7.48% GRUH Finance Ltd NCD (MD 10/06/19) F-013 8.12% Export Import Bank Of India NCD (MD 25/04/2031) SR-T02 8.85% Bajaj Finance Limited NCD (MD 23/03/2021)	25.89 3.89 2.10 1.53 1.49 1.26 1.25 1.15 1.07 1.07 1.07
Corporate Debt 9.40% Rural Electrification Corpn. Ltd. NCD (MD 17/07/2021) 8.29% MTNL NCD (MD 28/11/2024) Series IV-D 2014 9.475% Aditya Birla Finance Ltd NCD G-8 (MD 18/03/2022) 8.51% India Infradebt Ltd NCD (MD 10/05/2021) SR I 8.02% BPCL Ltd NCD (MD 11/03/2024) 7.69% BPCL Ltd NCD (MD 16/01/2023)-2018—Series I 7.55% Tube Investments Of India Ltd NCD (MD 20/02/2020) 8.72% Kotak Mahindra Bank Ltd NCD (MD 14/01/2022) 8.85% Axis Bank NCD (MD 05/12/2024) 8.50% NHPC Ltd NCD SR-T STRRP E (MD 14/07/2023) 7.48% GRUH Finance Ltd NCD (MD 10/06/19) F-013 8.12% Export Import Bank Of India NCD (MD 25/04/2031) SR-T02	25.89 3.89 2.10 1.53 1.49 1.26 1.25 1.15 1.07 1.07 1.07 1.04 1.03 0.96
Corporate Debt 9.40% Rural Electrification Corpn. Ltd. NCD (MD 17/07/2021) 8.29% MTNL NCD (MD 28/11/2024) Series IV-D 2014 9.475% Aditya Birla Finance Ltd NCD G-8 (MD 18/03/2022) 8.51% India Infradebt Ltd NCD (MD 10/05/2021) SR I 8.02% BPCL Ltd NCD (MD 11/03/2024) 7.69% BPCL Ltd NCD (MD 16/01/2023)-2018—Series I 7.55% Tube Investments Of India Ltd NCD (MD 20/02/2020) 8.72% Kotak Mahindra Bank Ltd NCD (MD 14/01/2022) 8.855% Axis Bank NCD (MD 05/12/2024) 8.50% NHPC Ltd NCD SR-T STRRP E (MD 14/07/2023) 7.48% GRUH Finance Ltd NCD (MD 10/06/19) F-013 8.12% Export Import Bank Of India NCD (MD 25/04/2031) SR-T02 8.85% Bajaj Finance Limited NCD (MD 23/03/2021) (Series 159-)	25.89 3.89 2.10 1.53 1.49 1.26 1.25 1.15 1.07 1.07 1.07 1.04 1.03
Corporate Debt 9.40% Rural Electrification Corpn. Ltd. NCD (MD 17/07/2021) 8.29% MTNL NCD (MD 28/11/2024) Series IV-D 2014 9.475% Aditya Birla Finance Ltd NCD G-8 (MD 18/03/2022) 8.51% India Infradebt Ltd NCD (MD 10/05/2021) SR I 8.02% BPCL Ltd NCD (MD 11/03/2024) 7.69% BPCL Ltd NCD (MD 16/01/2023)-2018-Series I 7.55% Tube Investments Of India Ltd NCD (MD 20/02/2020) 8.72% Kotak Mahindra Bank Ltd NCD (MD 14/01/2022) 8.85% Axis Bank NCD (MD 05/12/2024) 8.50% NHPC Ltd NCD SR-T STRP E (MD 14/07/2023) 7.48% GRUH Finance Ltd NCD (MD 10/06/19) F-013 8.12% Export Import Bank Of India NCD (MD 25/04/2031) SR-T02 8.85% Bajaj Finance Limited NCD (MD 23/03/2021) (Series 159-) 8.90% Steel Authority Of India (MD 01/05/2019)	25.89 3.89 2.10 1.53 1.49 1.26 1.25 1.15 1.07 1.07 1.04 1.03 0.96 0.94
Corporate Debt 9.40% Rural Electrification Corpn. Ltd. NCD (MD 17/07/2021) 8.29% MTNL NCD (MD 28/11/2024) Series IV-D 2014 9.475% Aditya Birla Finance Ltd NCD G-8 (MD 18/03/2022) 8.51% India Infradebt Ltd NCD (MD 10/05/2021) SR I 8.02% BPCL Ltd NCD (MD 11/03/2024) 7.69% BPCL Ltd NCD (MD 16/01/2023)-2018—Series I 7.55% Tube Investments Of India Ltd NCD (MD 20/02/2020) 8.72% Kotak Mahindra Bank Ltd NCD (MD 14/01/2022) 8.85% Axis Bank NCD (MD 05/12/2024) 8.50% NHPC Ltd NCD SR-T STRRP E (MD 14/07/2023) 7.48% GRUH Finance Ltd NCD (MD 10/06/19) F-013 8.12% Export Import Bank Of India NCD (MD 25/04/2031) SR-T02 8.85% Bajaj Finance Limited NCD (MD 23/03/2021) (Series 159-) 8.90% Steel Authority Of India (MD 01/05/2019) Call Fr 01/05	25.89 3.89 2.10 1.53 1.49 1.26 1.25 1.15 1.07 1.07 1.07 1.04 1.03 0.96
Corporate Debt 9.40% Rural Electrification Corpn. Ltd. NCD (MD 17/07/2021) 8.29% MTNL NCD (MD 28/11/2024) Series IV-D 2014 9.475% Aditya Birla Finance Ltd NCD G-8 (MD 18/03/2022) 8.51% India Infradebt Ltd NCD (MD 10/05/2021) SR I 8.02% BPCL Ltd NCD (MD 11/03/2024) 7.69% BPCL Ltd NCD (MD 16/01/2023)-2018—Series I 7.55% Tube Investments Of India Ltd NCD (MD 20/02/2020) 8.72% Kotak Mahindra Bank Ltd NCD (MD 14/01/2022) 8.85% Axis Bank NCD (MD 05/12/2024) 8.50% NHPC Ltd NCD SR-T STRRP E (MD 14/07/2023) 7.48% GRUH Finance Ltd NCD (MD 10/06/19) F-013 8.12% Export Import Bank Of India NCD (MD 25/04/2031) SR-T02 8.85% Bajaj Finance Limited NCD (MD 23/03/2021) (Series 159-) 8.90% Steel Authority Of India (MD 01/05/2019) Call Fr 01/05 9.39% Power Finance Corporation Ltd NCD	25.89 3.89 2.10 1.53 1.49 1.26 1.25 1.15 1.07 1.07 1.04 1.03 0.96 0.94
Corporate Debt 9.40% Rural Electrification Corpn. Ltd. NCD (MD 17/07/2021) 8.29% MTNL NCD (MD 28/11/2024) Series IV-D 2014 9.475% Aditya Birla Finance Ltd NCD G-8 (MD 18/03/2022) 8.51% India Infradebt Ltd NCD (MD 10/05/2021) SR I 8.02% BPCL Ltd NCD (MD 11/03/2024) 7.69% BPCL Ltd NCD (MD 16/01/2023)-2018—Series I 7.55% Tube Investments Of India Ltd NCD (MD 20/02/2020) 8.72% Kotak Mahindra Bank Ltd NCD (MD 14/01/2022) 8.85% Axis Bank NCD (MD 05/12/2024) 8.50% NHPC Ltd NCD SR-T STRRP E (MD 14/07/2023) 7.48% GRUH Finance Ltd NCD (MD 10/06/19) F-013 8.12% Export Import Bank Of India NCD (MD 25/04/2031) SR-T02 8.85% Baja Finance Limited NCD (MD 23/03/2021) (Series 159-) 8.90% Steel Authority Of India (MD 01/05/2019) Call Fr 01/05 9.39% Power Finance Corporation Ltd NCD (MD 27/08/2024) 8.51% NABARD NCD (MD 19/12/2033) Series LTIF 3C 8.25% Indian Railway Fin Corp NCD (MD 28/02/2024)	25.89 3.89 2.10 1.53 1.49 1.26 1.25 1.15 1.07 1.07 1.04 1.03 0.96 0.94
Corporate Debt 9.40% Rural Electrification Corpn. Ltd. NCD (MD 17/07/2021) 8.29% MTNL NCD (MD 28/11/2024) Series IV-D 2014 9.475% Aditya Birla Finance Ltd NCD G-8 (MD 18/03/2022) 8.51% India Infradebt Ltd NCD (MD 10/05/2021) SR I 8.02% BPCL Ltd NCD (MD 11/03/2024) 7.69% BPCL Ltd NCD (MD 16/01/2023)-2018—Series I 7.55% Tube Investments Of India Ltd NCD (MD 20/02/2020) 8.72% Kotak Mahindra Bank Ltd NCD (MD 14/01/2022) 8.85% Axis Bank NCD (MD 05/12/2024) 8.50% NHPC Ltd NCD SR-T STRRP E (MD 14/07/2023) 7.48% GRUH Finance Ltd NCD (MD 10/06/19) F-013 8.12% Export Import Bank Of India NCD (MD 25/04/2031) SR-T02 8.85% Bajaj Finance Limited NCD (MD 23/03/2021) (Series 159-) 8.90% Steel Authority Of India (MD 01/05/2019) Call Fr 01/05 9.39% Power Finance Corporation Ltd NCD (MD 27/08/2024) 8.51% NABARD NCD (MD 19/12/2033) Series LTIF 3C 8.25% Indian Railway Fin Corp NCD (MD 28/02/2024) 8.40% Larsen & Toutro Ltd NCD (MD 24/09/2020)	25.89 3.89 2.10 1.53 1.49 1.26 1.25 1.15 1.07 1.07 1.07 1.04 1.03 0.96 0.94 0.77 0.64
Corporate Debt 9.40% Rural Electrification Corpn. Ltd. NCD (MD 17/07/2021) 8.29% MTNL NCD (MD 28/11/2024) Series IV-D 2014 9.475% Aditya Birla Finance Ltd NCD G-8 (MD 18/03/2022) 8.51% India Infradebt Ltd NCD (MD 10/05/2021) SR I 8.02% BPCL Ltd NCD (MD 11/03/2024) 7.69% BPCL Ltd NCD (MD 16/01/2023)-2018—Series I 7.55% Tube Investments Of India Ltd NCD (MD 20/02/2020) 8.72% Kotak Mahindra Bank Ltd NCD (MD 14/01/2022) 8.85% Axis Bank NCD (MD 05/12/2024) 8.50% NHPC Ltd NCD SR-T STRRP E (MD 14/07/2023) 7.48% GRUH Finance Ltd NCD (MD 10/06/19) F-013 8.12% Export Import Bank Of India NCD (MD 25/04/2031) SR-T02 8.85% Bajaj Finance Limited NCD (MD 23/03/2021) (Series 159-) 8.90% Steel Authority Of India (MD 01/05/2019) Call Fr 01/05 9.39% Power Finance Corporation Ltd NCD (MD 27/08/2024) 8.51% NABARD NCD (MD 19/12/2033) Series LTIF 3C 8.25% Indian Railway Fin Corp NCD (MD 28/02/2024) 8.50% Repco Home Finance Ltd NCD (MD 24/09/2020)	25.89 3.89 2.10 1.53 1.49 1.26 1.25 1.15 1.07 1.07 1.07 1.04 1.03 0.96 0.94 0.77 0.64 0.64
Corporate Debt 9.40% Rural Electrification Corpn. Ltd. NCD (MD 17/07/2021) 8.29% MTNL NCD (MD 28/11/2024) Series IV-D 2014 9.475% Aditya Birla Finance Ltd NCD G-8 (MD 18/03/2022) 8.51% India Infradebt Ltd NCD (MD 10/05/2021) SR I 8.02% BPCL Ltd NCD (MD 11/03/2024) 7.69% BPCL Ltd NCD (MD 16/01/2023)-2018—Series I 7.55% Tube Investments Of India Ltd NCD (MD 20/02/2020) 8.72% Kotak Mahindra Bank Ltd NCD (MD 14/01/2022) 8.85% Axis Bank NCD (MD 05/12/2024) 8.50% NHPC Ltd NCD SR-T STRP E (MD 14/07/2023) 7.48% 6RUH Finance Ltd NCD (MD 10/06/19) F-013 8.12% Export Import Bank Of India NCD (MD 25/04/2031) SR-T02 8.85% Bajaj Finance Limited NCD (MD 23/03/2021) (Series 159-) 8.90% Steel Authority Of India (MD 01/05/2019) Call Fr 01/05 9.39% Power Finance Corporation Ltd NCD (MD 27/08/2024) 8.51% NABARD NCD (MD 19/12/2033) Series LTIF 3C 8.25% Indian Railway Fin Corp NCD (MD 24/09/2020) 8.50% Repco Home Finance Ltd NCD (MD 04/10/2019) 9.39% Power Finance Ltd NCD (MD 04/10/2019) 9.39% Power Finance Corporation Ltd NCD (MD 04/10/2019) 9.39% Power Finance Corporation Ltd NCD (MD 04/10/2019)	25.89 3.89 2.10 1.53 1.49 1.26 1.25 1.15 1.07 1.07 1.07 1.04 1.03 0.96 0.94 0.77 0.64 0.63 0.63
Corporate Debt 9.40% Rural Electrification Corpn. Ltd. NCD (MD 17/07/2021) 8.29% MTNL NCD (MD 28/11/2024) Series IV-D 2014 9.475% Aditya Birla Finance Ltd NCD G-8 (MD 18/03/2022) 8.51% India Infradebt Ltd NCD (MD 10/05/2021) SR I 8.02% BPCL Ltd NCD (MD 11/03/2024) 7.59% BPCL Ltd NCD (MD 16/01/2023)-2018—Series I 7.55% Tube Investments Of India Ltd NCD (MD 20/02/2020) 8.72% Kotak Mahindra Bank Ltd NCD (MD 14/01/2022) 8.85% Axis Bank NCD (MD 05/12/2024) 8.50% NHPC Ltd NCD SR-T STRRP E (MD 14/07/2023) 7.48% GRUH Finance Ltd NCD (MD 10/06/19) F-013 8.12% Export Import Bank Of India NCD (MD 25/04/2031) SR-T02 8.85% Bajaj Finance Limited NCD (MD 23/03/2021) (Series 159-) 8.90% Steel Authority Of India (MD 01/05/2019) Call Fr 01/05 9.39% Power Finance Corporation Ltd NCD (MD 27/08/2024) 8.50% Repco Home Finance Ltd NCD (MD 24/09/2020) 8.50% Repco Home Finance Ltd NCD (MD 04/10/2019) 9.39% Power Finance Corporation Ltd NCD	25.89 3.89 2.10 1.53 1.49 1.26 1.25 1.15 1.07 1.07 1.07 1.04 1.03 0.96 0.94 0.77 0.64 0.63
Corporate Debt 9.40% Rural Electrification Corpn. Ltd. NCD (MD 17/07/2021) 8.29% MTNL NCD (MD 28/11/2024) Series IV-D 2014 9.475% Aditya Birla Finance Ltd NCD G-8 (MD 18/03/2022) 8.51% India Infradebt Ltd NCD (MD 10/05/2021) SR I 8.02% BPCL Ltd NCD (MD 11/03/2024) 7.69% BPCL Ltd NCD (MD 16/01/2023)-2018—Series I 7.55% Tube Investments Of India Ltd NCD (MD 20/02/2020) 8.72% Kotak Mahindra Bank Ltd NCD (MD 14/01/2022) 8.85% Axis Bank NCD (MD 05/12/2024) 8.50% NHPC Ltd NCD SR-T STRRP E (MD 14/07/2023) 7.48% GRUH Finance Ltd NCD (MD 10/06/19) F-013 8.12% Export Import Bank Of India NCD (MD 25/04/2031) SR-T02 8.85% Bajaj Finance Limited NCD (MD 23/03/2021) (Series 159-) 8.90% Steel Authority Of India (MD 01/05/2019) Call Fr 01/05 9.39% Power Finance Corporation Ltd NCD (MD 27/08/2024) 8.51% NABARD NCD (MD 19/12/2033) Series LTIF 3C 8.25% Indian Railway Fin Corp NCD (MD 28/02/2024) 8.40% Larsen & Toubro Ltd NCD (MD 24/09/2020) 8.50% Repco Home Finance Ltd NCD (MD 04/10/2019) 9.39% Power Finance Corporation Ltd NCD (MD 27/08/2029) Housing Developement Finance Corp ZCB SR-Q 013	25.89 3.89 2.10 1.53 1.49 1.26 1.25 1.15 1.07 1.07 1.07 1.04 1.03 0.96 0.94 0.77 0.64 0.63 0.63
Corporate Debt 9.40% Rural Electrification Corpn. Ltd. NCD (MD 17/07/2021) 8.29% MTNL NCD (MD 28/11/2024) Series IV-D 2014 9.475% Aditya Birla Finance Ltd NCD G-8 (MD 18/03/2022) 8.51% India Infradebt Ltd NCD (MD 10/05/2021) SR I 8.02% BPCL Ltd NCD (MD 11/03/2024) 7.69% BPCL Ltd NCD (MD 16/01/2023)-2018—Series I 7.55% Tube Investments Of India Ltd NCD (MD 20/02/2020) 8.29% Kotak Mahindra Bank Ltd NCD (MD 14/01/2022) 8.85% Axis Bank NCD (MD 05/12/2024) 8.50% NHPC Ltd NCD SR-T STRRP E (MD 14/07/2023) 7.48% GRUH Finance Ltd NCD (MD 10/06/19) F-013 8.12% Export Import Bank Of India NCD (MD 25/04/2031) SR-T02 8.85% Bajaj Finance Limited NCD (MD 23/03/2021) (Series 159-) 8.90% Steel Authority Of India (MD 01/05/2019) Call Fr 01/05 9.39% Power Finance Corporation Ltd NCD (MD 27/08/2024) 8.51% NABARD NCD (MD 19/12/2033) Series LTIF 3C 8.25% Indian Railway Fin Corp NCD (MD 28/02/2024) 8.50% Repco Home Finance Ltd NCD (MD 04/10/2019) 9.39% Power Finance Corporation Ltd NCD (MD 27/08/2029) 8.50% Repco Home Finance Ltd NCD (MD 04/10/2019) 9.39% Power Finance Corporation Ltd NCD (MD 27/08/2029) 8.50% Repco Home Finance Corp ZCB SR-Q 013 (MD 09/03/2020)	25.89 3.89 2.10 1.53 1.49 1.26 1.25 1.15 1.07 1.07 1.07 1.04 1.03 0.96 0.94 0.77 0.64 0.63 0.63 0.56 0.49
Corporate Debt 9.40% Rural Electrification Corpn. Ltd. NCD (MD 17/07/2021) 8.29% MTNL NCD (MD 28/11/2024) Series IV-D 2014 9.475% Aditya Birla Finance Ltd NCD G-8 (MD 18/03/2022) 8.51% India Infradebt Ltd NCD (MD 10/05/2021) SR I 8.02% BPCL Ltd NCD (MD 11/03/2024) 7.69% BPCL Ltd NCD (MD 16/01/2023)-2018—Series I 7.55% Tube Investments Of India Ltd NCD (MD 20/02/2020) 8.72% Kotak Mahindra Bank Ltd NCD (MD 14/01/2022) 8.85% Axis Bank NCD (MD 05/12/2024) 8.50% NHPC Ltd NCD SR-T STRP E (MD 14/07/2023) 7.48% GRUH Finance Ltd NCD (MD 10/06/19) F-013 8.12% Export Import Bank Of India NCD (MD 25/04/2031) SR-T02 8.85% Bajaj Finance Limited NCD (MD 23/03/2021) (Series 159-) 8.90% Steel Authority Of India (MD 01/05/2019) Call Fr 01/05 9.39% Power Finance Corporation Ltd NCD (MD 27/08/2024) 8.51% NABARD NCD (MD 19/12/2033) Series LTIF 3C 8.25% Indian Railway Fin Corp NCD (MD 28/02/2024) 8.50% Repco Home Finance Ltd NCD (MD 04/10/2019) 9.39% Power Finance Corporation Ltd NCD (MD 27/08/2024) 8.50% Repco Home Finance Ltd NCD (MD 04/10/2019) 9.39% Power Finance Corporation Ltd NCD (MD 27/08/2029) Housing Developement Finance Corp ZCB SR-Q 013 (MD 09/03/2020) 9.95% Tata Motors Ltd. NCD (MD 02/03/2020)	25.89 3.89 2.10 1.53 1.49 1.26 1.25 1.15 1.07 1.07 1.04 1.03 0.96 0.94 0.77 0.64 0.63 0.63 0.56
Corporate Debt 9.40% Rural Electrification Corpn. Ltd. NCD (MD 17/07/2021) 8.29% MTNL NCD (MD 28/11/2024) Series IV-D 2014 9.475% Aditya Birla Finance Ltd NCD G-8 (MD 18/03/2022) 8.51% India Infradebt Ltd NCD (MD 10/05/2021) SR I 8.02% BPCL Ltd NCD (MD 11/03/2024) 7.69% BPCL Ltd NCD (MD 16/01/2023)-2018—Series I 7.55% Tube Investments Of India Ltd NCD (MD 20/02/2020) 8.72% Kotak Mahindra Bank Ltd NCD (MD 14/01/2022) 8.85% Axis Bank NCD (MD 05/12/2024) 8.50% NHPC Ltd NCD SRT STRPP E (MD 14/07/2023) 7.48% GRUH Finance Ltd NCD (MD 10/06/19) F-013 8.12% Export Import Bank Of India NCD (MD 25/04/2031) SR-T02 8.85% Bajaj Finance Limited NCD (MD 23/03/2021) (Series 159-) 8.90% Steel Authority Of India (MD 01/05/2019) Call Fr 01/05 9.39% Power Finance Corporation Ltd NCD (MD 27/08/2024) 8.51% NABARD NCD (MD 19/12/2033) Series LTIF 3C 8.25% Indian Railway Fin Corp NCD (MD 28/02/2024) 8.50% Repco Home Finance Ltd NCD (MD 24/09/2020) 8.50% Repco Home Finance Ltd NCD (MD 04/10/2019) 9.39% Power Finance Corporation Ltd NCD (MD 27/08/2029) Housing Developement Finance Corp ZCB SR-Q 013 (MD 09/03/2020) 9.95% Tata Motors Ltd. NCD (MD 02/03/2020)	25.89 3.89 2.10 1.53 1.49 1.26 1.25 1.15 1.07 1.07 1.07 1.04 1.03 0.96 0.94 0.77 0.64 0.63 0.63 0.56 0.49
## Corporate Debt 9.40% Rural Electrification Corpn. Ltd. NCD (MD 17/07/2021) 8.29% MTNL NCD (MD 28/11/2024) Series IV-D 2014 9.475% Aditya Birla Finance Ltd NCD G-8 (MD 18/03/2022) 8.51% India Infradebt Ltd NCD (MD 10/05/2021) SR I 8.02% BPCL Ltd NCD (MD 11/03/2024) 7.69% BPCL Ltd NCD (MD 16/01/2023)-2018—Series I 7.55% Tube Investments Of India Ltd NCD (MD 20/02/2020) 8.72% Kotak Mahindra Bank Ltd NCD (MD 14/01/2022) 8.85% Axis Bank NCD (MD 05/12/2024) 8.59% SHPC Ltd NCD SR-T STRRP E (MD 14/07/2023) 7.48% GRUH Finance Ltd NCD (MD 10/06/19) F-013 8.12% Export Import Bank Of India NCD (MD 25/04/2031) SR-T02 8.85% Bajaj Finance Limited NCD (MD 23/03/2021) (Series 159-) 8.90% Steel Authority Of India (MD 01/05/2019) Call Fr 01/05 9.39% Power Finance Corporation Ltd NCD (MD 27/08/2024) 8.51% NABARD NCD (MD 19/12/2033) Series LTIF 3C 8.25% Indian Railway Fin Corp NCD (MD 28/02/2024) 8.40% Larsen & Toubro Ltd NCD (MD 24/09/2020) 8.50% Repco Home Finance Ltd NCD (MD 04/10/2019) 9.39% Power Finance Corporation Ltd NCD (MD 27/08/2029) Housing Developement Finance Corp ZCB SR-Q 013 (MD 09/03/2020) 9.95% Tata Motors Ltd. NCD (MD 02/03/2020) 8.74% Mahindra Rural Housing Finance NCD (MD 05/08/2019)	25.89 3.89 2.10 1.53 1.49 1.26 1.25 1.15 1.07 1.07 1.07 1.04 1.03 0.96 0.94 0.77 0.64 0.63 0.63 0.56 0.49 0.42
Corporate Debt 9.40% Rural Electrification Corpn. Ltd. NCD (MD 17/07/2021) 8.29% MTNL NCD (MD 28/11/2024) Series IV-D 2014 9.475% Aditya Birla Finance Ltd NCD G-8 (MD 18/03/2022) 8.51% India Infradebt Ltd NCD (MD 10/05/2021) SR I 8.02% BPCL Ltd NCD (MD 11/03/2024) 7.69% BPCL Ltd NCD (MD 16/01/2023)-2018—Series I 7.55% Tube Investments Of India Ltd NCD (MD 20/02/2020) 8.72% Kotak Mahindra Bank Ltd NCD (MD 14/01/2022) 8.85% Axis Bank NCD (MD 05/12/2024) 8.50% NHPC Ltd NCD SR-T STRRP E (MD 14/07/2023) 7.48% GRUH Finance Ltd NCD (MD 10/06/19) F-013 8.12% Export Import Bank Of India NCD (MD 25/04/2031) SR-T02 8.85% Bajaj Finance Limited NCD (MD 23/03/2021) (Series 159-) 8.90% Steel Authority Of India (MD 01/05/2019) Call Fr 01/05 9.39% Power Finance Corporation Ltd NCD (MD 27/08/2024) 8.51% NABARD NCD (MD 19/12/2033) Series LTIF 3C 8.25% Indian Railway Fin Corp NCD (MD 28/02/2024) 8.50% Repco Home Finance Ltd NCD (MD 04/10/2019) 9.39% Power Finance Corporation Ltd NCD (MD 27/08/2029) Housing Developement Finance Corp ZCB SR-Q 013 (MD 09/03/2020) 9.95% Tata Motors Ltd. NCD (MD 02/03/2020) 8.74% Mahindra Rural Housing Finance NCD (MD 05/08/2019) 7.90% Nirma Ltd NCD SR III (MD 28/02/2020)	25.89 3.89 2.10 1.53 1.49 1.26 1.25 1.15 1.07 1.07 1.04 1.03 0.96 0.94 0.77 0.64 0.63 0.63 0.56 0.49 0.42
Corporate Debt 9.40% Rural Electrification Corpn. Ltd. NCD (MD 17/07/2021) 8.29% MTNL NCD (MD 28/11/2024) Series IV-D 2014 9.475% Aditya Birla Finance Ltd NCD G-8 (MD 18/03/2022) 8.51% India Infradebt Ltd NCD (MD 10/05/2021) SR I 8.02% BPCL Ltd NCD (MD 11/03/2024) 7.69% BPCL Ltd NCD (MD 16/01/2023)-2018—Series I 7.55% Tube Investments Of India Ltd NCD (MD 20/02/2020) 8.72% Kotak Mahindra Bank Ltd NCD (MD 14/01/2022) 8.85% Axis Bank NCD (MD 05/12/2024) 8.50% NHPC Ltd NCD SR T STRRP E (MD 14/07/2023) 7.48% GRUH Finance Ltd NCD (MD 10/06/19) F-013 8.12% Export Import Bank Of India NCD (MD 25/04/2031) SR-T02 8.85% Bajaj Finance Limited NCD (MD 23/03/2021) (Series 159-) 8.90% Steel Authority Of India (MD 01/05/2019) Call Fr 01/05 9.39% Power Finance Corporation Ltd NCD (MD 27/08/2024) 8.51% NABARD NCD (MD 19/12/2033) Series LTIF 3C 8.25% Indian Railway Fin Corp NCD (MD 28/02/2024) 8.50% Repco Home Finance Ltd NCD (MD 24/09/2020) 9.39% Power Finance Corporation Ltd NCD (MD 27/08/2029) Housing Developement Finance Corp ZCB SR-Q 013 (MD 09/03/2020) 9.95% Tata Motors Ltd. NCD (MD 02/03/2020) 8.74% Mahindra Rural Housing Finance NCD (MD 05/08/2019) 7.90% Nirma Ltd NCD SR III (MD 28/02/2020) 8.85% Power Grid Corpn. Of India Ltd. NCD	25.89 3.89 2.10 1.53 1.49 1.26 1.25 1.15 1.07 1.07 1.07 1.04 1.03 0.96 0.94 0.77 0.64 0.63 0.63 0.56 0.49 0.42
Corporate Debt 9.40% Rural Electrification Corpn. Ltd. NCD (MD 17/07/2021) 8.29% MTNL NCD (MD 28/11/2024) Series IV-D 2014 9.475% Aditya Birla Finance Ltd NCD G-8 (MD 18/03/2022) 8.51% India Infradebt Ltd NCD (MD 10/05/2021) SR I 8.02% BPCL Ltd NCD (MD 11/03/2024) 7.69% BPCL Ltd NCD (MD 16/01/2023)-2018—Series I 7.55% Tube Investments Of India Ltd NCD (MD 20/02/2020) 8.72% Kotak Mahindra Bank Ltd NCD (MD 14/01/2022) 8.85% Axis Bank NCD (MD 05/12/2024) 8.50% NHPC Ltd NCD SR TSTRP E (MD 14/07/2023) 7.48% GRUH Finance Ltd NCD (MD 10/06/19) F-013 8.12% Export Import Bank Of India NCD (MD 25/04/2031) SR-T02 8.85% Bajaj Finance Limited NCD (MD 23/03/2021) (Series 159-) 8.90% Steel Authority Of India (MD 01/05/2019) Call Fr 01/05 9.39% Power Finance Corporation Ltd NCD (MD 27/08/2024) 8.51% NABARD NCD (MD 19/12/2033) Series LTIF 3C 8.25% Indian Railway Fin Corp NCD (MD 28/02/2024) 8.50% Repco Home Finance Ltd NCD (MD 24/09/2020) 8.50% Repco Home Finance Ltd NCD (MD 24/09/2020) 9.39% Power Finance Corporation Ltd NCD (MD 27/08/2029) Housing Developement Finance Corp ZCB SR-Q 013 (MD 09/03/2020) 9.95% Tata Motors Ltd. NCD (MD 02/03/2020) 8.74% Mahindra Rural Housing Finance NCD (MD 05/08/2019) 7.90% Nirma Ltd NCD SR III (MD 28/02/2020)	25.89 3.89 2.10 1.53 1.49 1.26 1.25 1.15 1.07 1.07 1.07 1.04 1.03 0.96 0.94 0.77 0.64 0.63 0.63 0.56 0.49 0.42 0.42 0.22
Corporate Debt 9.40% Rural Electrification Corpn. Ltd. NCD (MD 17/07/2021) 8.29% MTNL NCD (MD 28/11/2024) Series IV-D 2014 9.475% Aditya Birla Finance Ltd NCD G-8 (MD 18/03/2022) 8.51% India Infradebt Ltd NCD (MD 10/05/2021) SR I 8.02% BPCL Ltd NCD (MD 11/03/2024) 7.69% BPCL Ltd NCD (MD 16/01/2023)-2018—Series I 7.55% Tube Investments Of India Ltd NCD (MD 20/02/2020) 8.72% Kotak Mahindra Bank Ltd NCD (MD 14/01/2022) 8.85% Axis Bank NCD (MD 05/12/2024) 8.50% NHPC Ltd NCD SR-T STRRP E (MD 14/07/2023) 7.48% GRUH Finance Ltd NCD (MD 10/06/19) F-013 8.12% Export Import Bank Of India NCD (MD 25/04/2031) SR-T02 8.85% Baja Finance Limited NCD (MD 23/03/2021) (Series 159-) 8.90% Steel Authority Of India (MD 01/05/2019) Call Fr 01/05 9.39% Power Finance Corporation Ltd NCD (MD 27/08/2024) 8.51% NABARD NCD (MD 19/12/2033) Series LTIF 3C 8.25% Indian Railway Fin Corp NCD (MD 28/02/2024) 8.40% Larsen & Toubro Ltd NCD (MD 24/09/2020) 8.50% Repco Home Finance Ltd NCD (MD 04/10/2019) 9.39% Power Finance Corporation Ltd NCD (MD 27/08/2029) Housing Developement Finance Corp ZCB SR-Q 013 (MD 09/03/2020) 9.95% Tata Motors Ltd. NCD (MD 02/03/2020) 8.74% Mahindra Rural Housing Finance NCD (MD 05/08/2019) 7.90% Nirma Ltd NCD SR III (MD 28/02/2020) 8.85% Power Grid Corpn. Of India Ltd. NCD (MD 19/10/2022) LIC Housing Finance Ltd. Tr 363 ZCB (MD 25/02/2020)	25.89 3.89 2.10 1.53 1.49 1.26 1.25 1.15 1.07 1.07 1.07 1.04 1.03 0.96 0.94 0.77 0.64 0.63 0.63 0.56 0.49 0.42 0.42 0.42 0.22 0.11
Corporate Debt 9.40% Rural Electrification Corpn. Ltd. NCD (MD 17/07/2021) 8.29% MTNL NCD (MD 28/11/2024) Series IV-D 2014 9.475% Aditya Birla Finance Ltd NCD G-8 (MD 18/03/2022) 8.51% India Infradebt Ltd NCD (MD 10/05/2021) SR I 8.02% BPCL Ltd NCD (MD 11/03/2024) 7.69% BPCL Ltd NCD (MD 16/01/2023)-2018—Series I 7.55% Tube Investments Of India Ltd NCD (MD 20/02/2020) 8.72% Kotak Mahindra Bank Ltd NCD (MD 14/01/2022) 8.85% Axis Bank NCD (MD 05/12/2024) 8.50% NHPC Ltd NCD SR-T STRRP E (MD 14/07/2023) 7.48% GRUH Finance Ltd NCD (MD 10/06/19) F-013 8.12% Export Import Bank Of India NCD (MD 25/04/2031) SR-T02 8.85% Bajaj Finance Limited NCD (MD 23/03/2021) (Series 159-) 8.90% Steel Authority Of India (MD 01/05/2019) Call Fr 01/05 9.39% Power Finance Corporation Ltd NCD (MD 27/08/2024) 8.51% NABARD NCD (MD 19/12/2033) Series LTIF 3C 8.25% Indian Railway Fin Corp NCD (MD 28/02/2024) 8.40% Larsen & Toubro Ltd NCD (MD 24/09/2020) 8.50% Repco Home Finance Ltd NCD (MD 04/10/2019) 9.39% Power Finance Corporation Ltd NCD (MD 27/08/2029) Housing Developement Finance Corp ZCB SR-Q 013 (MD 09/03/2020) 9.95% Tata Motors Ltd. NCD (MD 02/03/2020) 8.85% Power Grid Corpn. Of India Ltd. NCD (MD 19/10/2022) LIC Housing Finance Ltd. NCD (MD 28/02/2020) 9.85% Tata Motors Ltd. NCD (MD 28/02/2020)	25.89 3.89 2.10 1.53 1.49 1.26 1.25 1.15 1.07 1.07 1.04 1.03 0.96 0.94 0.77 0.64 0.63 0.63 0.56 0.49 0.42 0.42 0.42 0.22 0.11 0.06
Corporate Debt 9.40% Rural Electrification Corpn. Ltd. NCD (MD 17/07/2021) 8.29% MTNL NCD (MD 28/11/2024) Series IV-D 2014 9.475% Aditya Birla Finance Ltd NCD G-8 (MD 18/03/2022) 8.51% India Infradebt Ltd NCD (MD 10/05/2021) SR I 8.02% BPCL Ltd NCD (MD 11/03/2024) 7.69% BPCL Ltd NCD (MD 11/03/2024) 7.69% BPCL Ltd NCD (MD 16/01/2023)-2018—Series I 7.55% Tube Investments Of India Ltd NCD (MD 20/02/2020) 8.72% Kotak Mahindra Bank Ltd NCD (MD 14/01/2022) 8.85% Axis Bank NCD (MD 05/12/2024) 8.50% NHPC Ltd NCD SR-T STRP E (MD 14/07/2023) 7.48% GRUH Finance Ltd NCD (MD 10/06/19) F-013 8.12% Export Import Bank Of India NCD (MD 25/04/2031) SR-T02 8.85% Bajaj Finance Limited NCD (MD 23/03/2021) (Series 159-) 8.90% Steel Authority Of India (MD 01/05/2019) Call Fr 01/05 9.39% Power Finance Corporation Ltd NCD (MD 27/08/2024) 8.51% NABARD NCD (MD 19/12/2033) Series LTIF 3C 8.25% Indian Railway Fin Corp NCD (MD 28/02/2024) 8.50% Repco Home Finance Ltd NCD (MD 24/09/2020) 9.59% Repco Home Finance Ltd NCD (MD 04/10/2019) 9.39% Power Finance Corporation Ltd NCD (MD 27/08/2029) Housing Developement Finance Corp ZCB SR-Q 013 (MD 09/03/2020) 9.95% Tata Motors Ltd. NCD (MD 02/03/2020) 8.75% Tata Motors Ltd. NCD (MD 28/02/2020) 8.85% Power Grid Corpn. Of India Ltd. NCD (MD 19/10/2022) LIC Housing Finance Ltd. Tr 363 ZCB (MD 25/02/2020) 8.50% Indiabulls Housing Finance Ltd NCD SR I-010	25.89 3.89 2.10 1.53 1.49 1.26 1.25 1.15 1.07 1.07 1.07 1.04 1.03 0.96 0.94 0.77 0.64 0.63 0.63 0.56 0.49 0.42 0.42 0.42 0.22 0.11
Corporate Debt 9.40% Rural Electrification Corpn. Ltd. NCD (MD 17/07/2021) 8.29% MTNL NCD (MD 28/11/2024) Series IV-D 2014 9.475% Aditya Birla Finance Ltd NCD G-8 (MD 18/03/2022) 8.51% India Infradebt Ltd NCD (MD 10/05/2021) SR I 8.02% BPCL Ltd NCD (MD 11/03/2024) 7.69% BPCL Ltd NCD (MD 16/01/2023)-2018—Series I 7.55% Tube Investments Of India Ltd NCD (MD 20/02/2020) 8.72% Kotak Mahindra Bank Ltd NCD (MD 14/01/2022) 8.85% Axis Bank NCD (MD 05/12/2024) 8.50% NHPC Ltd NCD SR-T STRRP E (MD 14/07/2023) 7.48% GRUH Finance Ltd NCD (MD 10/06/19) F-013 8.12% Export Import Bank Of India NCD (MD 25/04/2031) SR-T02 8.85% Bajaj Finance Limited NCD (MD 23/03/2021) (Series 159-) 8.90% Steel Authority Of India (MD 01/05/2019) Call Fr 01/05 9.39% Power Finance Corporation Ltd NCD (MD 27/08/2024) 8.51% NABARD NCD (MD 19/12/2033) Series LTIF 3C 8.25% Indian Railway Fin Corp NCD (MD 28/02/2024) 8.40% Larsen & Toubro Ltd NCD (MD 24/09/2020) 8.50% Repco Home Finance Ltd NCD (MD 04/10/2019) 9.39% Power Finance Corporation Ltd NCD (MD 27/08/2029) Housing Developement Finance Corp ZCB SR-Q 013 (MD 09/03/2020) 9.95% Tata Motors Ltd. NCD (MD 02/03/2020) 8.74% Mahindra Rural Housing Finance NCD (MD 05/08/2019) 7.90% Nirma Ltd NCD SR III (MD 28/02/2020) 8.85% Power Grid Corpn. Of India Ltd. NCD (MD 19/10/2022) LIC Housing Finance Ltd. Tr 363 ZCB (MD 25/02/2020) 9.75% Tata Motors Ltd NCD (MD 24/05/2020)	25.89 3.89 2.10 1.53 1.49 1.26 1.25 1.15 1.07 1.07 1.04 1.03 0.96 0.94 0.77 0.64 0.63 0.63 0.56 0.49 0.42 0.42 0.42 0.42 0.22 0.11 0.06 0.04
Corporate Debt 9.40% Rural Electrification Corpn. Ltd. NCD (MD 17/07/2021) 8.29% MTNL NCD (MD 28/11/2024) Series IV-D 2014 9.475% Aditya Birla Finance Ltd NCD G-8 (MD 18/03/2022) 8.51% India Infradebt Ltd NCD (MD 10/05/2021) SR I 8.02% BPCL Ltd NCD (MD 11/03/2024) 7.69% BPCL Ltd NCD (MD 11/03/2024) 7.69% BPCL Ltd NCD (MD 16/01/2023)-2018—Series I 7.55% Tube Investments Of India Ltd NCD (MD 20/02/2020) 8.72% Kotak Mahindra Bank Ltd NCD (MD 14/01/2022) 8.85% Axis Bank NCD (MD 05/12/2024) 8.50% NHPC Ltd NCD SR-T STRRP E (MD 14/07/2023) 7.48% GRUH Finance Ltd NCD (MD 10/06/19) F-013 8.12% Export Import Bank Of India NCD (MD 25/04/2031) SR-T02 8.85% Bajaj Finance Limited NCD (MD 23/03/2021) (Series 159-) 8.90% Steel Authority Of India (MD 01/05/2019) Call Fr 01/05 9.39% Power Finance Corporation Ltd NCD (MD 27/08/2024) 8.51% NABARD NCD (MD 19/12/2033) Series LTIF 3C 8.25% Indian Railway Fin Corp NCD (MD 28/02/2024) 8.50% Repco Home Finance Ltd NCD (MD 24/09/2020) 9.39% Power Finance Corporation Ltd NCD (MD 27/08/2029) Housing Developement Finance Corp ZCB SR-Q 013 (MD 09/03/2020) 9.95% Tata Motors Ltd. NCD (MD 02/03/2020) 8.74% Mahindra Rural Housing Finance NCD (MD 05/08/2019) 7.90% Nirma Ltd NCD SR III (MD 28/02/2020) 8.85% Power Grid Corpn. Of India Ltd. NCD (MD 19/10/2022) LIC Housing Finance Ltd. Tr 363 ZCB (MD 25/02/2020) 9.75% Tata Motors Ltd. NCD (MD 24/05/2020) 9.75% Tata Motors Ltd. NCD (MD 28/05/2020)	25.89 3.89 2.10 1.53 1.49 1.26 1.25 1.15 1.07 1.07 1.04 1.03 0.96 0.94 0.77 0.64 0.63 0.63 0.56 0.49 0.42 0.42 0.42 0.22 0.11 0.06
## Corporate Debt 9.40% Rural Electrification Corpn. Ltd. NCD (MD 17/07/2021) 8.29% MTNL NCD (MD 28/11/2024) Series IV-D 2014 9.475% Aditya Birla Finance Ltd NCD G-8 (MD 18/03/2022) 8.51% India Infradebt Ltd NCD (MD 10/05/2021) SR I 8.02% BPCL Ltd NCD (MD 11/03/2024) 7.69% BPCL Ltd NCD (MD 11/03/2024) 7.59% BPCL Ltd NCD (MD 16/01/2023)-2018—Series I 7.55% Tube Investments Of India Ltd NCD (MD 20/02/2020) 8.72% Kotak Mahindra Bank Ltd NCD (MD 14/01/2022) 8.85% Axis Bank NCD (MD 05/12/2024) 8.50% NHPC Ltd NCD SR-T STRRP E (MD 14/07/2023) 7.48% GRUH Finance Ltd NCD (MD 10/06/19) F-013 8.12% Export Import Bank Of India NCD (MD 25/04/2031) SR-T02 8.85% Bajaj Finance Limited NCD (MD 23/03/2021) (Series 159-) 8.90% Steel Authority Of India (MD 01/05/2019) Call Fr 01/05 9.39% Power Finance Corporation Ltd NCD (MD 27/08/2024) 8.51% NABARD NCD (MD 19/12/2033) Series LTIF 3C 8.25% Indian Railway Fin Corp NCD (MD 28/02/2024) 8.40% Larsen & Toubro Ltd NCD (MD 24/09/2020) 8.50% Repco Home Finance Ltd NCD (MD 04/10/2019) 9.39% Power Finance Corporation Ltd NCD (MD 27/08/2029) Housing Developement Finance Corp ZCB SR-Q 013 (MD 09/03/2020) 9.95% Tata Motors Ltd. NCD (MD 02/03/2020) 8.74% Mahindra Rural Housing Finance NCD (MD 05/08/2019) 7.90% Nirma Ltd NCD SR III (MD 28/02/2020) 8.85% Power Grid Corpn. Of India Ltd. NCD (MD 19/10/2022) LIC Housing Finance Ltd. Tr 363 ZCB (MD 25/02/2020) 9.75% Tata Motors Ltd. NCD (MD 24/05/2020) 8.50% Indiabulls Housing Finance Ltd NCD SR I-010 (MD 27/03/2020)	25.89 3.89 2.10 1.53 1.49 1.26 1.25 1.15 1.07 1.07 1.04 1.03 0.96 0.94 0.77 0.64 0.63 0.63 0.56 0.49 0.42 0.42 0.42 0.42 0.22 0.11 0.06 0.04

ITC Limited	
	2.95
Housing Development Finance Corporation	2.73
Infosys Limited ICICI Bank Limited	2.70
Larsen & Toubro Limited	2.29
Tata Consultancy Services Limited	1.72
Kotak Mahindra Bank Limited	1.54
Axis Bank Limited	1.32
Hindustan Unilever Limited	1.05
State Bank of India	1.04
Mahindra & Mahindra Limited	1.03
Bajaj Finance Limited	1.02
Delta Corp Limited	0.95
Asian Paints Limited	0.84
ACC Limited	0.80
Maruti Suzuki India Limited	0.75
Majesco Limited	0.74
Container Corporation Of India Limited Future Retail Limited	0.74
NTPC Limited	0.73
Titan Company Limited	0.66
Fine Organics Ltd	0.65
Divis Laboratories Limited	0.62
Nestle India Limited	0.61
Bandhan Bank Ltd	0.58
IndusInd Bank Limited	0.58
Fedral Bank Limited	0.57
Chambal Fertilisers N Chemicals Limited	0.55
Siemens Limited	0.54
Indian Hotels Co. Limited	0.54
Carborundum Universal Limited	0.54
Hindustan Petroleum Corporation Limited FV10	0.53
Relaxo Footwears Limited	0.51
Tech Mahindra Limited Hindalco Industries Limited	0.51 0.51
Marico Limited	0.51
GAIL (India) Limited	0.50
Dr Reddy Laboratories	0.49
Kalpataru Power Transmission Limited	0.47
Crompton Greaves Consumer Electricals Limited	0.47
ICICI Lombard General Insurance Company Limited	0.44
NCC Limited	0.43
Cyient Limited	0.38
Zee Entertainment Enterprises Limited	0.37
Cipla Limited FV 2	0.35
Ambuja Cements Limited	0.32
Sonata Software Limited 6% Zee Entertainment Enterprises Ltd Cum Red Non Con	0.21
Pref Share	0.02
MMI, Deposits, CBLO & Others	3.57
7.85% DCB Bank (MD 14/08/2020)	1.25
SBI Liquid Fund - Regular Plan - Growth	0.56
Kotak Liquid Regular Plan Growth	0.52
Kotak Liquid Regular Plan Growth Cash & Cash Equivalent	0.52
Kotak Liquid Regular Plan Growth	0.52 1.24
Kotak Liquid Regular Plan Growth Cash & Cash Equivalent	0.52
Kotak Liquid Regular Plan Growth Cash & Cash Equivalent Magnifier Fund	0.52 1.24
Kotak Liquid Regular Plan Growth Cash & Cash Equivalent Magnifier Fund Government Securities	0.52 1.24 8.09
Kotak Liquid Regular Plan Growth Cash & Cash Equivalent Magnifier Fund Government Securities 364 Days TBill (MD 05/03/2020)	0.52 1.24 8.09 4.40
Kotak Liquid Regular Plan Growth Cash & Cash Equivalent Magnifier Fund Government Securities 364 Days TBill (MD 05/03/2020) 6.65% GOI 2020 (MD 09/04/2020) 364 Days TBill (MD 18/07/2019)	0.52 1.24 8.09 4.40 1.87 1.83
Kotak Liquid Regular Plan Growth Cash & Cash Equivalent Magnifier Fund Government Securities 364 Days TBill (MD 05/03/2020) 6.65% GOI 2020 (MD 09/04/2020) 364 Days TBill (MD 18/07/2019) Corporate Debt	8.09 4.40 1.87 1.83
Kotak Liquid Regular Plan Growth Cash & Cash Equivalent Magnifier Fund Government Securities 364 Days TBill (MD 05/03/2020) 6.65% GOI 2020 (MD 09/04/2020) 364 Days TBill (MD 18/07/2019) Corporate Debt 8.80% RECI Ltd NCD (MD 06/10/2019)	0.52 1.24 8.09 4.40 1.87 1.83
Kotak Liquid Regular Plan Growth Cash & Cash Equivalent Magnifier Fund Government Securities 364 Days TBill (MD 05/03/2020) 6.65% GOI 2020 (MD 09/04/2020) 364 Days TBill (MD 18/07/2019) Corporate Debt 8.80% RECI Ltd NCD (MD 06/10/2019) 8.78% Indiabulls Housing Finance Ltd NCD	8.09 4.40 1.87 1.83
Kotak Liquid Regular Plan Growth Cash & Cash Equivalent Magnifier Fund Government Securities 364 Days TBill (MD 05/03/2020) 6.65% GOI 2020 (MD 09/04/2020) 364 Days TBill (MD 18/07/2019) Corporate Debt 8.80% RECI Ltd NCD (MD 06/10/2019) 8.78% Indiabulls Housing Finance Ltd NCD (MD 22/08/2019)	8.09 4.40 1.87 1.83 2.49 0.94
Kotak Liquid Regular Plan Growth Cash & Cash Equivalent Magnifier Fund Government Securities 364 Days TBill (MD 05/03/2020) 6.65% GOI 2020 (MD 09/04/2020) 364 Days TBill (MD 18/07/2019) Corporate Debt 8.80% RECI Ltd NCD (MD 06/10/2019) 8.78% Indiabulls Housing Finance Ltd NCD	0.52 1.24 8.09 4.40 1.87 1.83 2.49 0.94
Kotak Liquid Regular Plan Growth Cash & Cash Equivalent Magnifier Fund Government Securities 364 Days TBill (MD 05/03/2020) 6.65% GOI 2020 (MD 09/04/2020) 364 Days TBill (MD 18/07/2019) Corporate Debt 8.80% RECI Ltd NCD (MD 06/10/2019) 8.78% Indiabulls Housing Finance Ltd NCD (MD 22/08/2019) 7.085%LIC Housing Finance Ltd NCD Tr-348 Op-II	8.09 4.40 1.87 1.83 2.49 0.94
Kotak Liquid Regular Plan Growth Cash & Cash Equivalent Magnifier Fund Government Securities 364 Days TBill (MD 05/03/2020) 6.65% GOI 2020 (MD 09/04/2020) 364 Days TBill (MD 18/07/2019) Corporate Debt 8.80% RECI Ltd NCD (MD 06/10/2019) 8.78% Indiabulls Housing Finance Ltd NCD (MD 22/08/2019) 7.085% LIC Housing Finance Ltd NCD Tr-348 Op-II (MD 23/04/2019) 7.85% HDFC Ltd NCD (MD 21/06/2019) 7.60% HDFC Ltd NCD (MD 21/06/2019) 7.60% HDFC Ltd NCDSeries R 014 (MD 26/06/2020)	0.52 1.24 8.09 4.40 1.87 1.83 2.49 0.94 0.47
Kotak Liquid Regular Plan Growth Cash & Cash Equivalent Magnifier Fund Government Securities 364 Days TBill (MD 05/03/2020) 6.65% GOI 2020 (MD 09/04/2020) 364 Days TBill (MD 18/07/2019) Corporate Debt 8.80% RECI Ltd NCD (MD 06/10/2019) 8.78% Indiabulls Housing Finance Ltd NCD (MD 22/08/2019) 7.085%LIC Housing Finance Ltd NCD Tr-348 Op-II (MD 23/04/2019) 7.85% HDFC Ltd NCD (MD 21/06/2019) 7.85% HDFC Ltd NCD Series R 014 (MD 26/06/2020) 9.02% Rural Electrification Corpn. Ltd. NCD	0.52 1.24 8.09 4.40 1.87 1.83 2.49 0.94 0.47
Kotak Liquid Regular Plan Growth Cash & Cash Equivalent Magnifier Fund Government Securities 364 Days TBill (MD 05/03/2020) 6.65% 601 2020 (MD 09/04/2020) 364 Days TBill (MD 18/07/2019) Corporate Debt 8.80% RECL Ltd NCD (MD 06/10/2019) 8.78% Indiabulls Housing Finance Ltd NCD (MD 22/08/2019) 7.085% LC Housing Finance Ltd NCD (Tr-348 0p-II (MD 23/04/2019) 7.85% HDFC Ltd NCD (MD 21/06/2019) 7.60% HDFC Ltd NCD (MD 21/06/2019) 7.60% HDFC Ltd NCD -Series R 014 (MD 26/06/2020) 9.02% Rural Electrification Corpn. Ltd. NCD (MD 18/06/2019) 9.40% HDFC Ltd NCD (MD 26/08/2019) Put 26/08/2016	0.52 1.24 8.09 4.40 1.87 1.83 2.49 0.94 0.47 0.42 0.28 0.19
Kotak Liquid Regular Plan Growth Cash & Cash Equivalent Magnifier Fund Government Securities 364 Days TBill (MD 05/03/2020) 6.65% GOI 2020 (MD 09/04/2020) 364 Days TBill (MD 18/07/2019) Corporate Debt 8.80% RECI Ltd NCD (MD 06/10/2019) 8.78% Indiabulls Housing Finance Ltd NCD (MD 22/08/2019) 7.085% LIC Housing Finance Ltd NCD Tr-348 0p-II (MD 23/04/2019) 7.85% HDFC Ltd NCD (MD 21/06/2019) 7.60% HDFC Ltd NCD (MD 21/06/2019) 7.60% HDFC Ltd NCD-Series R 014 (MD 26/06/2020) 9.02% Rural Electrification Corpn. Ltd. NCD (MD 18/06/2019) 9.40% HDFC Ltd NCD (MD 26/08/2019) Put 26/08/2016 Series M -	8.09 4.40 1.87 1.83 2.49 0.94 0.47 0.42 0.28 0.19 0.09
Kotak Liquid Regular Plan Growth Cash & Cash Equivalent Magnifier Fund Government Securities 364 Days TBill (MD 05/03/2020) 6.65% GOI 2020 (MD 09/04/2020) 364 Days TBill (MD 18/07/2019) Corporate Debt 8.80% RECL Ltd NCD (MD 06/10/2019) 8.78% Indiabulls Housing Finance Ltd NCD (MD 22/08/2019) 7.085%LIC Housing Finance Ltd NCD Tr-348 Op-II (MD 23/04/2019) 7.85% HDFC Ltd NCD (MD 21/06/2019) 7.60% HDFC Ltd NCD -Series R 014 (MD 26/06/2020) 9.02% Rural Electrification Corpn. Ltd. NCD (MD 18/06/2019) 9.40% HDFC Ltd NCD (MD 26/08/2019) Put 26/08/2016 Series M - 9.51% LIC Housing Finance Ltd NCD (MD 24/07/2019)	0.52 1.24 8.09 4.40 1.87 1.83 2.49 0.94 0.47 0.42 0.28 0.19 0.09
Kotak Liquid Regular Plan Growth Cash & Cash Equivalent Magnifier Fund Government Securities 364 Days TBill (MD 05/03/2020) 6.65% G0I 2020 (MD 09/04/2020) 364 Days TBill (MD 18/07/2019) Corporate Debt 8.80% RECL Ltd NCD (MD 06/10/2019) 8.78% Indiabulls Housing Finance Ltd NCD (MD 22/08/2019) 7.085% LLC Housing Finance Ltd NCD Tr-348 0p-II (MD 23/04/2019) 7.85% LDF Ltd NCD (MD 21/06/2019) 7.85% HDFC Ltd NCD (MD 21/06/2019) 9.02% Rural Electrification Corpn. Ltd. NCD (MD 18/06/2019) 9.40% HDFC Ltd NCD (MD 26/08/2019) Put 26/08/2016 Series M - 9.51% LLC Housing Finance Ltd NCD (MD 24/07/2019) 8.70% Power Finance Corpn Ltd NCD (MD 15/01/2020)	0.52 1.24 8.09 4.40 1.87 1.83 2.49 0.94 0.47 0.42 0.28 0.19 0.09
Kotak Liquid Regular Plan Growth Cash & Cash Equivalent Magnifier Fund Government Securities 364 Days TBill (MD 05/03/2020) 6.65% GOI 2020 (MD 09/04/2020) 364 Days TBill (MD 18/07/2019) Corporate Debt 8.80% RECI Ltd NCD (MD 06/10/2019) 8.78% Indiabulls Housing Finance Ltd NCD (MD 22/08/2019) 7.085% LIC Housing Finance Ltd NCD Tr-348 Op-II (MD 23/04/2019) 7.85% HDFC Ltd NCD (MD 21/06/2019) 7.60% HDFC Ltd NCD (MD 21/06/2019) 7.60% HDFC Ltd NCD (MD 21/06/2019) 7.60% HDFC Ltd NCD (MD 26/08/2019) 7.60% HDFC Ltd NCD (MD 26/08/2019) 7.60% HDFC Ltd NCD (MD 26/08/2019) 7.60% Puwer Finance Ltd NCD (MD 24/07/2019) 8.70% Power Finance Corpn Ltd NCD (MD 15/01/2020) 8.60% Steel Authority Of India (MD 19/11/2019) 8.12% ONGC Mangalore Petrochemicals Limited NCD	0.52 1.24 8.09 4.40 1.87 1.83 2.49 0.94 0.47 0.42 0.28 0.19 0.09
Kotak Liquid Regular Plan Growth Cash & Cash Equivalent Magnifier Fund Government Securities 364 Days TBill (MD 05/03/2020) 6.65% 601 2020 (MD 09/04/2020) 364 Days TBill (MD 18/07/2019) Corporate Debt 8.80% RECL Ltd NCD (MD 06/10/2019) 8.78% Indiabulls Housing Finance Ltd NCD (MD 22/08/2019) 7.085% LC Housing Finance Ltd NCD (Tr-348 0p-II (MD 23/04/2019) 7.85% HDFC Ltd NCD (MD 21/06/2019) 7.60% HDFC Ltd NCD (MD 21/06/2019) 7.60% HDFC Ltd NCD (MD 21/06/2019) 9.40% HDFC Ltd NCD (MD 26/08/2019) Put 26/08/2016 Series M - 9.51% LIC Housing Finance Ltd NCD (MD 24/07/2019) 8.70% Power Finance Corpn Ltd NCD (MD 15/01/2020) 8.60% Steel Authority Of India (MD 19/11/2019) 8.12% ONGC Mangalore Petrochemicals Limited NCD (MD 10/06/2019)	0.52 1.24 8.09 4.40 1.87 1.83 2.49 0.94 0.47 0.42 0.19 0.09 0.04 0.03 0.02 0.02
Kotak Liquid Regular Plan Growth Cash & Cash Equivalent Magnifier Fund Government Securities 364 Days TBill (MD 05/03/2020) 6.65% GOI 2020 (MD 09/04/2020) 364 Days TBill (MD 18/07/2019) Corporate Debt 8.80% RECI Ltd NCD (MD 06/10/2019) 8.78% Indiabulls Housing Finance Ltd NCD (MD 22/08/2019) 7.085% LIC Housing Finance Ltd NCD Tr-348 Op-II (MD 23/04/2019) 7.85% HDFC Ltd NCD (MD 21/06/2019) 7.60% HDFC Ltd NCD (MD 21/06/2019) 7.60% HDFC Ltd NCD (MD 21/06/2019) 7.60% HDFC Ltd NCD (MD 26/08/2019) 7.60% HDFC Ltd NCD (MD 26/08/2019) 7.60% HDFC Ltd NCD (MD 26/08/2019) 7.60% Puwer Finance Ltd NCD (MD 24/07/2019) 8.70% Power Finance Corpn Ltd NCD (MD 15/01/2020) 8.60% Steel Authority Of India (MD 19/11/2019) 8.12% ONGC Mangalore Petrochemicals Limited NCD	0.52 1.24 8.09 4.40 1.87 1.83 2.49 0.47 0.42 0.28 0.19 0.09 0.04 0.03 0.02 0.02

Housing Development Finance Corporation	5.68
ITC Limited	4.83
Infosys Limited	4.59
ICICI Bank Limited	3.92
Larsen & Toubro Limited	3.77
Tata Consultancy Services Limited	3.44
Axis Bank Limited	2.11
Kotak Mahindra Bank Limited	2.02
Mahindra & Mahindra Limited	2.01
Hindustan Unilever Limited	1.89
State Bank of India	1.64
Asian Paints Limited	1.43
Dr Reddy Laboratories	1.34
NTPC Limited	1.23
GAIL (India) Limited	1.22
Maruti Suzuki India Limited	1.06
GE Power India Limited	1.03
Tech Mahindra Limited	0.98
Mphasis Limited	0.94
ACC Limited	0.93
Marico Limited	0.93
Container Corporation Of India Limited	0.87
Ujjivan Financial Services Limited	0.84
Titan Company Limited	0.84
Cipla Limited FV 2	0.84
Welspun India Limited	0.83
Delta Corp Limited	0.83
Bajaj Finance Limited	0.79
Grasim Industries Limited	0.78
Kalpataru Power Transmission Limited	0.74
Indian Oil Corporation Limited	0.73
Bandhan Bank Ltd	0.73
Indian Hotels Co. Limited	0.72
Hindustan Petroleum Corporation Limited FV10	0.68
Tata Steel Limited	0.66
Welspun Corp Limited	0.54
Yes Bank Limited	0.50
Sun Pharmaceuticals Industries Limited	0.50
Future Retail Limited	0.45
Zee Entertainment Enterprises Limited	0.45
Ambuja Cements Limited	0.44
Mahindra Logistics Limited	0.33
Majesco Limited	0.27
Cyient Limited	0.26
6% Zee Entertainment Enterprises Ltd Cum Red Non Con Pref Share	0.05
Tata Steel Ltd Partly Paid Shares	0.01
Tata Steet Eta Fartiy Faia Shares	
MMI, Deposits, CBLO & Others	13.82

MMI, Deposits, CBLO & Others	13.82
Trep - 02 Apr 2019	5.59
R*Shares Bank Bees	4.64
Aditya Birla Sun Life Liquid Fund - Growth	0.80
Axis Liquid Fund - Growth Option	0.64
SBI Liquid Fund - Regular Plan - Growth	0.61
UTI - Liquid Fund-Cash Plan-Inst Growth	0.59
Kotak Liquid Regular Plan Growth	0.47
Reliance Liquid Fund-Growth Option	0.19
Cash & Cash Equivalent	0.30

Maximiser Fund	
Equity	92.36
HDFC Bank Limited	8.80
Reliance Industries Limited	8.39
ITC Limited	5.90
Housing Development Finance Corporation	5.69
Infosys Limited	5.24
Larsen & Toubro Limited	3.84
ICICI Bank Limited	3.74
Tata Consultancy Services Limited	3.04
Hindustan Unilever Limited	2.48
Kotak Mahindra Bank Limited	2.40
Mahindra & Mahindra Limited	1.90
Axis Bank Limited	1.82
NTPC Limited	1.55
Asian Paints Limited	1.55
Cipla Limited FV 2	1.46
GAIL (India) Limited	1.45
Hindustan Petroleum Corporation Limited FV10	1.42

	State Bank of India	1.37
	Sun Pharmaceuticals Industries Limited	1.37
	ACC Limited	1.32
ĺ	GE Power India Limited	1.25
Ì	Titan Company Limited	1.15
Ì	Indian Hotels Co. Limited	1.13
ĺ	Ambuja Cements Limited	1.12
Ì	Kalpataru Power Transmission Limited	1.11
Ì	Bajaj Finance Limited	1.08
ĺ	Indian Oil Corporation Limited	1.03
	Ultratech Cement Limited	1.00
	Tech Mahindra Limited	1.00
	Tata Steel Limited	0.98
	Tata Chemicals Limited	0.97
	Marico Limited	0.96
	Engineers India Limited	0.95
	Container Corporation Of India Limited	0.95
	Dr Reddy Laboratories	0.95
l	Shoppers Stop Limited	0.94
	Thermax Limited	0.93
	Maruti Suzuki India Limited	0.91
	ITD Cementation India Limited	0.84
	Divis Laboratories Limited	0.79
	Nestle India Limited	0.78
	Mphasis Limited	0.78
	Chambal Fertilisers N Chemicals Limited	0.65
	Sanofi India Limited	0.64
	Delta Corp Limited	0.63
	Mahindra Logistics Limited	0.63
	Majesco Limited	0.58
	Persistent Systems Limited	0.57
	Blue Star Limited	0.53
	CESC Limited	0.52
	Exide Industries Limited	0.49
	Crompton Greaves Consumer Electricals Limited	0.48
	Cyient Limited	0.29
	6% Zee Entertainment Enterprises Ltd Cum Red Non Con	0.07
	Pref Share	
	MMI, Deposits, CBLO & Others	7.64
ı	R*Shares Bank Bees	6.52

UTI - Liquid Fund-Cash Plan-Inst Growth

Reliance Liquid Fund-Growth Option
SBI Liquid Fund - Regular Plan - Growth
Aditya Birla Sun Life Liquid Fund - Growth
Cash & Cash Equivalent

0.28

0.21

0.21 0.17 0.25 Cash & Cash Equivalent

Maximiser Guaranteed Fund	
Equity	94.54
Reliance Industries Limited	9.56
HDFC Bank Limited	9.36
Infosys Limited	6.26
ITC Limited	4.93
Larsen & Toubro Limited	4.63
ICICI Bank Limited	4.44
Housing Development Finance Corporation	4.22
Tata Consultancy Services Limited	3.77
Mahindra & Mahindra Limited	3.45
Ultratech Cement Limited	2.64
Ambuja Cements Limited	2.53
Kotak Mahindra Bank Limited	2.37
Nestle India Limited	2.33
NTPC Limited	2.29
Hindustan Unilever Limited	2.27
Axis Bank Limited	2.13
Titan Company Limited	1.88
Sun Pharmaceuticals Industries Limited	1.79
Asian Paints Limited	1.79
ACC Limited	1.65
Tata Steel Limited	1.60
Maruti Suzuki India Limited	1.38
Mahindra Logistics Limited	1.35
State Bank of India	1.29
Hindustan Petroleum Corporation Limited FV10	1.29
GE Power India Limited	1.28
Kalpataru Power Transmission Limited	1.27
Engineers India Limited	1.25
Cipla Limited FV 2	1.23
ITD Cementation India Limited	1.18
Bajaj Finance Limited	1.16

Indian Hotels Co. Limited	1.09
Marico Limited	1.06
GAIL (India) Limited	1.03
Indian Oil Corporation Limited	0.98
Thermax Limited	0.89
Blue Star Limited	0.88
MMI, Deposits, CBLO & Others	5.46
MMI, Deposits, CBLO & Others Trep - 02 Apr 2019	5.46 4.95
Trep - 02 Apr 2019	4.95
Trep - 02 Apr 2019 Cash & Cash Equivalent	4.95

Equity	91.45
ITC Limited	9.02
HDFC Bank Limited	9.00
Reliance Industries Limited	9.00
Infosys Limited	7.21
Larsen & Toubro Limited	6.23
ICICI Bank Limited	5.95
Housing Development Finance Corporation	5.64
Tata Consultancy Services Limited	4.36
Cipla Limited FV 2	3.98
Hindustan Unilever Limited	3.87
NTPC Limited	3.85
Ambuja Cements Limited	3.39
Mahindra & Mahindra Limited	3.06
Hindustan Petroleum Corporation Limited FV10	3.02
GAIL (India) Limited	2.94
Sun Pharmaceuticals Industries Limited	2.47
Asian Paints Limited	2.47
Kotak Mahindra Bank Limited	2.46
Tata Steel Limited	1.91
IndusInd Bank Limited	1.62
MMI, Deposits, CBLO & Others	8.55
R*Shares Bank Bees	6.16
Trep - 02 Apr 2019	0.97
SBI Liquid Fund - Regular Plan - Growth	0.69
Sundaram Money Fund Regular Growth	0.69
Kotak Liquid Regular Plan Growth	0.69
Axis Liquid Fund - Growth Option	0.55

-1.19

Familia	
Equity	89.65
City Union Bank	2.93
Container Corporation Of India Limited	2.87
Divis Laboratories Limited	2.72
Fedral Bank Limited	2.54
Majesco Limited	2.47
Delta Corp Limited	2.43
Indian Hotels Co. Limited	2.39
AU Small Finance Bank Limited	2.16
Future Retail Limited	2.09
ACC Limited	2.05
HG Infra Engineering Ltd	2.05
Crompton Greaves Consumer Electricals Limited	2.03
Rbl Bank Limited	2.01
Bajaj Finserv Limited	1.93
Mahindra N Mahindra Financial Services Limited	1.88
GAIL (India) Limited	1.83
GE Power India Limited	1.83
Kalpataru Power Transmission Limited	1.79
Exide Industries Limited	1.78
Nestle India Limited	1.63
Union Bank Of India Limited	1.59
IndusInd Bank Limited	1.57
Cadila Healthcare Limited	1.49
Siemens Limited	1.48
HDFC Standard Life Insurance Company Limited	1.47
Relaxo Footwears Limited	1.47
Mangalore Refinery And Petrochemicals Limited	1.39
Colgate Palmolive India Limited	1.38
Marico Limited	1.38
Knr Constructions Limited	1.34
Fine Organics Ltd	1.31
Tech Mahindra Limited	1.31
Mahindra Logistics Limited	1.30
Tata Chemicals Limited	1.29

Biocon Limited	1.23
Yes Bank Limited	1.05
NCC Limited	1.03
Sanofi India Limited	1.04
Edelweiss Financial Services Limited	1.04
Apollo Tyres Limited	1.02
United Breweries Limited	1.00
Muthoot Finance Limited	1.00
Titan Company Limited	1.00
Bajaj Finance Limited	0.99
GRUH Finance Limited	0.99
Gujarat Gas Company Limited	0.99
Voltas Limited	0.99
Dr Reddy Laboratories	0.99
·	
Syngene International Limited	0.97
Engineers India Limited	0.95
Heidelbergcement India Limited	0.94
Zee Entertainment Enterprises Limited	0.94
Kec International Limited	0.93
Britannia Industries Limited	0.93
Persistent Systems Limited	0.92
CESC Limited	0.89
Welspun Corp Limited	0.79
Rallis India Limited	0.74
Somany Ceramics Limited	0.72
Cyient Limited	0.64
Sonata Software Limited	0.62
Hindustan Petroleum Corporation Limited FV10	0.57
Blue Star Limited	0.32
Rico Auto Industries Ltd	0.22
Bajaj Electricals Limited	0.04
Endurance Technologies Limited	0.01
MMI, Deposits, CBLO & Others	10.35
Trep - 02 Apr 2019	5.28
Aditya Birla Sun Life Liquid Fund - Growth	2.78
Reliance Liquid Fund-Growth Option	0.56
UTI - Liquid Fund-Cash Plan-Inst Growth	0.43
SBI Liquid Fund - Regular Plan - Growth	0.42
Kotak Liquid Regular Plan Growth	0.21
Axis Liquid Fund - Growth Option	0.21
Cash & Cash Equivalent	0.47
41	
Pure Equity Fund	

Pure Equity Fund	
Equity	94.05
Reliance Industries Limited	9.19
Larsen & Toubro Limited	4.27
Endurance Technologies Limited	3.83
Hindustan Petroleum Corporation Limited FV10	3.17
Container Corporation Of India Limited	2.74
Colgate Palmolive India Limited	2.65
Asian Paints Limited	2.65
Crompton Greaves Consumer Electricals Limited	2.44
Kalpataru Power Transmission Limited	2.44
Hindustan Unilever Limited	2.41
Maruti Suzuki India Limited	2.29
Hero Motocorp Limited	2.27
Mahindra & Mahindra Limited	2.23
Rallis India Limited	2.17
Petronet LNG Limited	2.11
HG Infra Engineering Ltd	2.10
Titan Company Limited	2.07
Cadila Healthcare Limited	2.00
ACC Limited	2.00
Carborundum Universal Limited	1.84
GAIL (India) Limited	1.84
Nestle India Limited	1.77
Blue Star Limited	1.71
Divis Laboratories Limited	1.66
Coal India Limited	1.58
NCC Limited	1.58
UPL Limited	1.55
Relaxo Footwears Limited	1.48
V-Guard Industries Limited	1.41
Dabur India Limited	1.41
Majesco Limited	1.39
Marico Limited	1.38
Cipla Limited FV 2	1.33
Exide Industries Limited	1.32

Tech Mahindra Limited	1.29
Future Retail Limited	1.27
Whirlpool Of India Limited	1.22
Orient Electric Limited	1.15
Dr Reddy Laboratories	1.14
Sanofi India Limited	1.11
GE Power India Limited	1.06
AIA Engineering Limited	1.03
Ambuja Cements Limited	1.01
Bajaj Corp Limited	0.98
Siemens Limited	0.92
Cyient Limited	0.92
Tata Chemicals Limited	0.89
Thermax Limited	0.72
Sonata Software Limited	0.70
Persistent Systems Limited	0.34
MMI, Deposits, CBLO & Others	5.95
Trep - 02 Apr 2019	5.03
Kotak Liquid Regular Plan Growth	0.64
Reliance Liquid Fund-Growth Option	0.64
Axis Liquid Fund - Growth Option	0.64
SBI Liquid Fund - Regular Plan - Growth	0.56
	-1.56
Cash & Cash Equivalent	-1.50
Value & Momentum Fund	

Value & Momentum Fund 84.67 Karnataka Bank Limited 4.70 Reliance Nippon Life Assets Management Ltd 4.42 4.26 Bse Limited Infosys Limited 3.86 Oil And Natural Gas Corporation Limited 3.83 Oracle Financial Services Software Limited 3.67 3.32 Greaves Cotton Limited Care Ratings Limited 3.10 Engineers India Limited 3.07 Tata Chemicals Limited 2.92 PTC India Limited 2.83 Bajaj Corp Limited 2.82 Firstsource SolUTIons Limited 2.69 National Aluminium Company Limited 2.60 NTPC Limited 2.60 Hindustan Petroleum Corporation Limited FV10 2.52 NLC India Limited 2.47 Indiabulls Housing Finance Limited 2.34 South Indian Bank Limited 2.20 2.15 Coal India Limited Bharti Infratel Limited 2.08 Bharat Heavy Electricals Limited 2.05 Vedanta Limited 1.98 Castrol India Limited 1.95 Indian Oil Corporation Limited 1.88 CESC Limited 1.88 Sonata Software Limited 1.82 Cochin Shipyard Limited 1.75 Hero Motocorp Limited 1.68 Mangalore Refinery And Petrochemicals Limited 1.41 General Insurance Corporation Of India 1.32 Petronet LNG Limited 0.99

MMI, Deposits, CBLO & Others	15.33
Trep - 02 Apr 2019	12.46
Aditya Birla Sun Life Liquid Fund - Growth	1.06
Reliance Liquid Fund-Growth Option	0.68
Kotak Liquid Regular Plan Growth	0.60
Cash & Cash Equivalent	0.54

0.60

0.53

0.36

Gujarat Mineral Development Corporation Limited

Gandhi Special Tubes Limited

Jagran Prakashan Limited

Capped Nifty Index Fund

Equity	97.62
Reliance Industries Limited	8.95
ITC Limited	7.77
HDFC Bank Limited	6.72
Infosys Limited	5.55
Larsen & Toubro Limited	5.25
Housing Development Finance Corporation	4.42
Tata Consultancy Services Limited	4.12

Hindustan Unilever Limited	3.74
ICICI Bank Limited	3.53
Maruti Suzuki India Limited	2.72
Kotak Mahindra Bank Limited	2.44
Asian Paints Limited	2.07
Mahindra & Mahindra Limited	1.93
Axis Bank Limited	1.83
NTPC Limited	1.68
State Bank of India	1.66
Sun Pharmaceuticals Industries Limited	1.62
Oil And Natural Gas Corporation Limited	1.51
Titan Company Limited	1.46
Power Grid Corporation Of India Limited	1.40
Bharti Airtel Limited	1.35
Ultratech Cement Limited	1.28
Bajaj Auto Limited	1.22
Tata Steel Limited	1.21
HCL Technologies Limited	1.20
IndusInd Bank Limited	1.20
Coal India Limited	1.16
Indian Oil Corporation Limited	1.15
Dr Reddy Laboratories	1.03
Hero Motocorp Limited	1.02
UPL Limited	1.00
Bajaj Finance Limited	1.00
Bharat Petroleum Corporation Limited	0.98
Vedanta Limited	0.98
Tech Mahindra Limited	0.95
Tata Motors Limited	0.92
GAIL (India) Limited	0.89
Eicher Motors Limited	0.88
JSW Steels Limited	0.87
Hindalco Industries Limited	0.86
Adani Ports And Special Economic Zone Limited	0.85
Wipro Limited	0.79
Cipla Limited FV 2	0.77
Bharti Infratel Limited	0.76
Zee Entertainment Enterprises Limited	0.71
Yes Bank Limited	0.71
Hindustan Petroleum Corporation Limited FV10	0.60
Bajaj Finserv Limited	0.55
Indiabulls Housing Finance Limited	0.40
MMI, Deposits, CBLO & Others	2.38
Trep - 02 Apr 2019	2.15
Cook O Cook Foreign Look	0.22

MMI, Deposits, CBLO & Others	2.38
Trep - 02 Apr 2019	2.15
Cash & Cash Equivalent	0.23

Asset Allocation Fund

Government Securities 8.24% GOI 2033 (MD 10/11/2033) 9.22 7.95% GOI 2032 (28.08.2032) 8.11 6.68% GOI 2031 (MD 17/09/2031) 7.31 9.16% State Developement -Rajasthan 2028 4.21 SPL SDL (MD 18/10/2028) 8.17% GOI 2044 (MD 01/12/2044) 4.18 7.59% GOI 2026 (MD 11/01/2026) 4.00 7.17% GOI 2028 (MD 08/01/2028) 3.86 8.28% GOI (MD 15/02/2032) 0.70 7.88% GOI 2030 (MD 19/03/2030) 0.16

Corporate Debt	30.02
8.51% NABARD NCD (MD 19/12/2033) Series LTIF 3C	8.05
8.70% Power Grid Corporation NCD (MD 15/07/2028) [C]	4.06
7.89% Can Fin Homes Ltd. NCD MD (18/05/2022) Series 6	3.97
7.69% BPCL Ltd NCD (MD 16/01/2023)-2018-Series I	3.15
7.99% Tata Motors Fin Ltd NCD. Zero Coupon (7.99% XIRR) NCD	2.74
9.475% Aditya Birla Finance Ltd NCD G-8 (MD 18/03/2022)	2.48
8.05% Repco Home Finance Ltd NCD Series 4 (MD 03/08/2020)	1.58
8.40% Power Grid Corporation NCD (MD 27/05/2030) [L]	0.96
LIC Housing Finance Ltd. ZCB Opt-1 (MD 25/03/2021)	0.87
8.40% Nuclear Power Corp Of India Ltd (B) (MD 28/11/2026) SE	0.80
8.45% HDFC Ltd. NCD MD (18/05/2026) (Series P - 012)	0.80
8.32% Power Grid Corporation Of India Ltd NCD (MD 23/12/2030)	0.40
9.15% Export Import Bank Of India NCD (MD 05/09/2022)	0.16
F 2	10.57

19.54 Equity HDFC Bank Limited

Reliance Industries Limited	1.48
Housing Development Finance Corporation	1.19
ITC Limited	1.08
Infosys Limited	1.04
ICICI Bank Limited	0.84
Tata Consultancy Services Limited	0.71
Kotak Mahindra Bank Limited	0.58
Axis Bank Limited	0.55
Larsen & Toubro Limited	0.52
Mahindra & Mahindra Limited	0.46
Hindustan Petroleum Corporation Limited FV10	0.45
Bandhan Bank Ltd	0.44
Bajaj Finance Limited	0.43
ICICI Lombard General Insurance Company Limited	0.42
State Bank of India	0.41
Hindalco Industries Limited	0.40
Carborundum Universal Limited	0.39
Asian Paints Limited	0.38
Colgate Palmolive India Limited	0.37
Hindustan Unilever Limited	0.36
Delta Corp Limited	0.34
IndusInd Bank Limited	0.34
NCC Limited	0.33
ACC Limited	0.31
NTPC Limited	0.31
Container Corporation Of India Limited	0.29
Nestle India Limited	0.28
Maruti Suzuki India Limited	0.27
Titan Company Limited	0.26
Dr Reddy Laboratories	0.25
Indian Hotels Co. Limited	0.20
Majesco Limited	0.20
GAIL (India) Limited	0.20
Ambuja Cements Limited	0.20
Marico Limited	0.20
Bajaj Finserv Limited	0.19
Zee Entertainment Enterprises Limited	0.19
Cipla Limited FV 2	0.18
Crompton Greaves Consumer Electricals Limited	0.18
Divis Laboratories Limited	0.17
Sonata Software Limited	0.16
Cyient Limited	0.15
MMI, Deposits, CBLO & Others	8.69
UTI - Liquid Fund-Cash Plan-Inst Growth	3.30
Reliance Liquid Fund-Growth Option	2.66
Aditya Birla Sun Life Liquid Fund - Growth	0.80
Cach & Cach Equivalent	1.02

UTT - Liquid Fund-Lash Plan-Inst Growth	3.30
Reliance Liquid Fund-Growth Option	2.66
Aditya Birla Sun Life Liquid Fund - Growth	0.80
Cash & Cash Equivalent	1.93
MNC Fund	
Equity	86.10
Honeywell Automation India Ltd	5.53
3M India Ltd	5.17
Whirlpool Of India Limited	4.20
Oracle Financial Services Software Limited	3.97
Maruti Suzuki India Limited	3.87

3M India Ltd	5.17
Whirlpool Of India Limited	4.20
Oracle Financial Services Software Limited	3.97
Maruti Suzuki India Limited	3.87
Schaeffler India Limited	3.64
Bosch Limited	3.57
Goodyear India Limited	3.56
Colgate Palmolive India Limited	3.50
Sanofi India Limited	3.49
United Spirits Limited	3.36
Siemens Limited	3.27
Gujarat Pipavav Port Limited	2.74
Grindwell Norton Limited	2.66
Hindustan Unilever Limited	2.65
Pfizer Limited	2.57
Basf India Limited	2.44
Procter And Gamble Hygiene And Health Care Limited	2.30
Cummins India Limited FV 2	2.17
Kansai Nerolac Paints Limited	2.08
Heidelbergcement India Limited	1.91
Castrol India Limited	1.87
Nestle India Limited	1.86
United Breweries Limited	1.82
Glaxosmithkline Consumer Healthcare Limited	1.81
GE Power India Limited	1.77
Crisil Limited	1.77
Mphasis Limited	1.76
ACC Limited	1.30

Bata India Limited	1.28
Glaxosmithkline PharmaceUTIcals Limited	1.28
Bayer Cropscience Limited	0.94
MMI, Deposits, CBLO & Others	13.90
Trep - 02 Apr 2019	21.61
Cash & Cash Equivalent	-7.70
Platinum Plus 2 Fund	
MMI, Deposits, CBLO & Others	100.00
MMI, Deposits, CBLO & Others Trep - 02 Apr 2019	100.00 55.74
· • • • • • • • • • • • • • • • • • • •	
Trep - 02 Apr 2019	55.74

Government Securities 182 Days DTBill (MD 16/05/2019) 10.92 364 Days TBill (MD 23/05/2019) 10.91 364 Days DTBill (MD 06/06/2019) 7.61 182 Days TBill (MD 06/06/2019) 364 Days TBill (MD 30/05/2019) 4.36 6.90% GOI (MD 13/07/2019) 3.51 7.80% GOI (MD 03/05/2020) 0.20 Corporate Debt 8.97% LIC Housing Finance Ltd. NCD (MD 29/10/2019) 3.33 Put (28/1) 7.57% Ultratech Cement Ltd NCD (MD 13/08/2019) 3.30

9.39% Power Finance Corporation Ltd NCD	2.43
(MD 27/08/2019)	2.43
8.85% Power Grid Corpn. Of India Ltd. NCD	2.22
(MD 19/10/2019)	2.22
8.60% IRFC Ltd NCD (MD 11/06/2019)	2.20
8.76% Power Finance Corpn. Ltd. NCD (MD 07/11/2019)	1.99
9.44% LIC Housing Finance Ltd NCD (MD 30/08/2019)	1.88
9.35% Power Grid NCD MD (29/08/2019)	1.77
8.19% IRFC NCD (MD 27/04/2019)	1.10
7.93% Power Grid Corporation NCD (MD 20/05/2019) [C]	1.10
9.25% Power Grid Corporation NCD (MD 26/12/2020)	0.68
9.51% LIC Housing Finance Ltd NCD (MD 24/07/2019)	0.66
9.13% Cholamandalam Investment And Finance Co. Ltd.	0.66
NCD (MD 31/05/2019)	0.00
9.30% Power Grid Corpn. Of India Ltd. NCD	0.55
(MD 28/06/2019)	0.33
9.00% Indiabulls Housing Finance Ltd NCD	0.55
(MD 21/06/2019)	
8.64% Power Grid NCD MD (08/07/2019)	0.55
8.68% Grasim Industries Ltd. NCD (MD 02/02/2020)	0.47
9.95% State Bank of India NCD (MD 16/03/2026)	0.46
Call 16/03/2026	
9.20% Cholamandalam Invt And Fin Co Ltd NCD	0.44
(MD 04/04/2019)	
8.40% Power Grid Corporation NCD (MD 27/05/2019) [A]	0.44
9.25% Power Grid Corporation NCD (MD 26/12/2019)	0.33
8.36% Power Finance Corpn. Ltd. NCD (MD 04/09/2020)	0.16
9.40% HDFC Ltd NCD (MD 26/08/2019) Put 26/08/2016	0.09
Series M -	
9.45% State Bank of India NCD (MD 16/03/2026)	0.02
Call 16/03/202	0.02
9.32% Power Finance Corporation Ltd (MD 17/09/2019)	0.02

MMI, Deposits, CBLO & Others	29.66
Trep - 02 Apr 2019	5.91
Bank Of Baroda Cd (MD 14/05/2019)	5.46
Sidbi Bank Cd (MD 18/06/2019)	5.41
9.00% Corp Bank FD QTR Comp (MD 15/05/2019) (F.V. 5Cr)	2.20
Can Fin Homes Ltd Cp (MD 31/10/2019)	1.05
Fullerton India Credit Co. Ltd. Cp (MD 03/05/2019)	0.33
9.75% State Bank Of Bikaner FD QTR Comp (MD 17/09/2019)	0.01
Cash & Cash Equivalent	9.28
Platinum Plus 4 Fund	

Government Securities	29.57
182 Days TBill (MD 20/09/2019)	8.46
364 Days DTBill (MD 06/09/2019)	7.04
364 Days DTBill (MD 31/10/2019)	6.96
182 Days TBill (MD 12/09/2019)	2.82
364 Days TBill (MD 13/09/2019)	2.81

8.19% GOI 2020 (MD 16/01/2020) 1.47 Corporate Debt 50.66

9.32% Power Finance Corporation Ltd (MD 17/09/2019)	5.73
9.05% Petronet LNG Ltd NCD (MD 28/10/2019)	5.55
9.40% HDFC Ltd NCD (MD 26/08/2019) Put 26/08/2016 Series M -	4.40
8.93% Power Grid Corporation Of India Ltd NCD (MD 20/10/2019)	4.38
8.68% Grasim Industries Ltd. NCD (MD 02/02/2020)	3.60
7.65% IRFC NCD (MD 30/07/2019)	3.48
9.04% Rural Electrification Corpn. Ltd. NCD (MD 12/10/2019)	3.13
8.37% NABARD NCD (MD 22/06/2020) 16C	2.93
6.91% NHPC Ltd NCD (MD 15/09/2019) W1	2.89
8.68% LIC Housing Finance Ltd. NCD (MD 30/03/2020)	2.64
9.30% Power Grid Corp (04/09/19)	2.63
8.50% Nuclear Power Corpn NCD (MD 16/11/2019)	1.75
8.49% NHPC Ltd NCD (MD 26/11/2019) (SR S1)	1.46
7.40% GRUH Finance Ltd NCD (MD 30/09/20) F-010	1.45
8.80% Larsen & Toubro Ltd NCD (MD 13/04/2020)	1.21
9.39% Power Finance Corporation Ltd NCD	0.87
(MD 27/08/2019)	0.67
9.95% State Bank of India NCD (MD 16/03/2026) Call 16/03/2026	0.60
9.20% Power Grid Corpn. Of India Ltd. NCD (MD 12/03/2020)	0.59
8.64% IRFC NCD (MD 17/05/2021) (Series 52 B)	0.53
8.70% Power Finance Corpn Ltd NCD (MD 15/01/2020)	0.29
8.26% HDFC Ltd. NCD (12/08/2019)	0.29
8.96% Power Finance Corporation Ltd NCD	
(MD 21/10/2019)	0.20
7.79% HDB Fin.Ser.Ltd NCD SR-A/1/104 Op 1	0.03
(MD 14/06/2019)	0.03
Equity	0.16
6% Zee Entertainment Enterprises Ltd Cum Red Non Con	0.00

6% Zee Entertainment Enterprises Ltd Cum Red Non Con	0.09
Pref Share	0.03
NTPC Limited	0.07
MMI, Deposits, CBLO & Others	19.62
Trep - 02 Apr 2019	6.04
Can Fin Homes Ltd CP (MD 31/10/2019)	4.14
Export Import Bank Of India CD (MD 18/11/2019)	4.14
0.000/ Care Deal, ED OTD Cares (MD 17/00/2010)	

Platinum Premier Fund	
Cash & Cash Equivalent	3.26
Indiabulls Housing Finance Ltd CP (MD 14/06/2019)	0.29
(Fv 1.01 Crs)	0.29
8.50% Corp Bank FD QTR Comp (MD 15/05/2019)	
(F.V. 5Cr)	1.45
9.00% Corp Bank FD QTR Comp (MD 17/09/2019)	1 45
Export Import Bank Of India CD (MD 18/11/2019)	4.14
Can Fin Homes Ltd CP (MD 31/10/2019)	4.14

r tatilialii i reililei i alia		
	Government Securities	25.07
	364 Days TBill (MD 13/02/2020)	7.86
	6.65% GOI 2020 (MD 09/04/2020)	5.94
	364 Days TBill (MD 30/01/2020)	4.75
	6.35%GOI 2020 (MD 2/01/2020)	2.49
	7.80% GOI (MD 03/05/2020)	2.44
	8.19% GOI 2020 (MD 16/01/2020)	1.08
Ĺ	8.15% GOI 2022 (MD 11/06/2022)	0.51
ĺ	Cornerate Beht	20 02

Corporate Debt	39.82
HDFC Ltd. ZCB (MD 15/01/2020) Series N-003	6.82
8.18% NABARD NCD (MD 10/02/2020)	5.25
8.37% NABARD NCD (MD 22/06/2020) 16C	4.11
8.68% Grasim Industries Ltd. NCD (MD 02/02/2020)	3.95
8.68% LIC Housing Finance Ltd. NCD (MD 30/03/2020)	3.70
8.65% Larsen & Tubro Ltd. Reset 8.95% (MD 26/05/2020)	3.61
7.93% Power Grid Corporation NCD (MD 20/05/2020) [D]	3.57
9.30% Power Grid Corpn. Of India Ltd. NCD	2.42
(MD 28/06/2020)	2.72
Rural Electrification Corpn Ltd ZCB (MD 15/12/2020)	1.44
8.78% NTPC Ltd NCD (MD 09/03/2020)	1.20
8.55% IRFC NCD (MD 03/02/2020)	1.20
8.75% Reliance Industries Ltd NCD (MD 07/05/2020)	0.96
8.50% Indiabulls Housing Finance Ltd NCD SR I-010	0.96
(MD 27/03/2020)	0.30
8.95% Bajaj Finance Limited NCD (MD 10/04/2020)	0.48
8.49% NTPC Ltd Bonus NCD Part Redemption	0.15
MD (25/03/2025) (FV)	0.13

Equity	12.97
Reliance Industries Limited	1.37
HDFC Bank Limited	1.31
ICICI Bank Limited	1.09
Housing Development Finance Corporation	1.01
ITC Limited	0.90

MMI, Deposits, CBLO & Others	22.14
6% Zee Entertainment Enterprises Ltd Cum Red Non Con Pref Share	0.12
Oil And Natural Gas Corporation Limited	0.13
Bajaj Auto Limited	0.15
Bajaj Finance Limited	0.21
IndusInd Bank Limited	0.21
Maruti Suzuki India Limited	0.22
Grasim Industries Limited	0.26
Axis Bank Limited	0.28
Bharti Airtel Limited	0.28
GAIL (India) Limited	0.29
NTPC Limited	0.32
Dr Reddy Laboratories	0.35
Mahindra & Mahindra Limited	0.36
Kotak Mahindra Bank Limited	0.37
Lakshmi Vilas Bank Limited	0.40
Hindustan Unilever Limited	0.41
Larsen & Toubro Limited	0.45
Asian Paints Limited	0.45
State Bank of India	0.58
Tata Consultancy Services Limited	0.68
Infosys Limited	0.77

6% Zee Entertainment Enterprises Ltd Cum Red Non Con Pref Share	0.12
MMI, Deposits, CBLO & Others	22.14
Kotak Mahindra Bank CD (MD 07/02/2020)	5.57
9.00% Corp Bank FD QTR Comp (MD 12/02/2020) (F.V. 5Cr)	3.56
Federal Bank Ltd CD (MD 06/03/2020)	3.31
Export Import Bank Of India CD (MD 18/11/2019)	2.03
Reliance Liquid Fund-Growth Option	1.70
SBI Liquid Fund - Regular Plan - Growth	1.67
UTI - Liquid Fund-Cash Plan-Inst Growth	0.43
Indiabulls Housing Finance Ltd CP (MD 14/06/2019)	0.23
Cash & Cash Equivalent	3.65

r tatilialii Advalitage i alia	
Government Securities	20.82
8.12% GOI 2020 (MD 10/12/2020)	13.02
8.27% GOI 2020 (MD 09/06/2020)	4.49
7.80% GOI (MD 03/05/2020)	1.68
8.43% State Developement -Kerala 2020 (MD 10/11/2020)	0.82
8.42% State Developement -Andhra Pradesh 2020 (MD 25/08/2020)	0.81
Cornerate Robt	En of

(MD 10/11/2020)	0.82
8.42% State Developement -Andhra Pradesh 2020	
(MD 25/08/2020)	0.81
Corporate Debt	50.85
8.85% Power Grid Corpn. Of India Ltd. NCD	4.26
(MD 19/10/2020)	4.26
8.93% Power Grid Corporation Of India Ltd NCD	4.07
(MD 20/10/2020)	
8.78% Power Finance Corpn. Ltd. NCD (MD 15/11/2020)	4.06
8.67% LIC Housing Finance Ltd. NCD (MD 26/08/2020)	4.05
8.40% Larsen & Toubro Ltd NCD (MD 24/09/2020)	4.03
6.98% NABARD NCD (MD 30/09/2020) 18G	3.96
Rural Electrification Corpn Ltd ZCB (MD 15/12/2020)	3.83
8.35% LIC Housing Finance Ltd. NCD (MD 23/10/2020)	3.47
7.50% ICICI Home Finance Company Ltd NCD	3.19
(MD 26/06/2020)	3.13
8.88% LIC Housing Finance Ltd. NCD (MD 13/10/2020)	2.44
8.18% NTPC Ltd NCD (MD 31/12/2020)-Series 58	2.42
8.49% NHPC Ltd NCD (MD 26/11/2020) (SR S1)	2.10
8.80% Rural Electrification Corporation Limited NCD	1.62
(MD 25/10/2020)	
6.95% Reliance Industries Ltd NCD (MD 14/12/2020)	1.58
HDFC Ltd. ZCB (MD 15/01/2020) Series N-003	1.15
7.68% Fullerton India Credit Co. Ltd. NCD	0.88
(MD 14/08/2020) SR	
8.50% NHPC Ltd NCD SR-T STRRP B (MD 14/07/2020)	0.81
7.55% Tube Investments Of India Ltd NCD	0.80
(MD 20/02/2020)	0.00
7.63% PNB Housing Finance Ltd NCD (MD 15/12/2020)	0.80
7.17%Reliance Industries Ltd NCD PPD Series-D	0.31
(MD 08/11/2022) 8.37% NABARD NCD (MD 22/06/2020) 16C	0.26
9.20% Power Grid Corpn. Of India Ltd. NCD	0.26
(MD 12/03/2020)	0.16
8.80% Larsen & Toubro Ltd NCD (MD 13/04/2020)	0.16
8.49% NTPC Ltd Bonus NCD Part Redemption	
MD (25/03/2025) (FV)	0.14
9.90 HDFC Ltd. NCD (MD 10/06/2021)	0.12
8.50% IRFC NCD (MD 22/06/2020)	0.11
8.36% Power Finance Corpn. Ltd. NCD (MD 04/09/2020)	0.05
8.75% Reliance Industries Ltd NCD (MD 07/05/2020)	0.03

Equity	21.92
Reliance Industries Limited	2.37
HDFC Bank Limited	2.26
ICICI Bank Limited	1.88
Housing Development Finance Corporation	1.73
ITC Limited	1.54
Infosys Limited	1.33
Tata Consultancy Services Limited	1.18
State Bank of India	0.99
Larsen & Toubro Limited	0.77
Asian Paints Limited	0.73
Hindustan Unilever Limited	0.71
Kotak Mahindra Bank Limited	0.64
Mahindra & Mahindra Limited	0.62
Dr Reddy Laboratories	0.58
NTPC Limited	0.55
IndusInd Bank Limited	0.54
GAIL (India) Limited	0.49
Bharti Airtel Limited	0.48
Axis Bank Limited	0.47
Grasim Industries Limited	0.45
Maruti Suzuki India Limited	0.38
Bajaj Finance Limited	0.35
Lakshmi Vilas Bank Limited	0.35
Bajaj Auto Limited	0.25
Oil And Natural Gas Corporation Limited	0.22
6% Zee Entertainment Enterprises Ltd Cum Red Non Con	0.05
Pref Share	0.03
MMI, Deposits, CBLO & Others	6.40
Aditya Birla Sun Life Liquid Fund - Growth	3.32
Axis Liquid Fund - Growth Option	0.44
Reliance Liquid Fund-Growth Option	0.29
Cash & Cash Equivalent	2.35

Titanium 1 Fund Government Securities 6.35% GOI 2020 (MD 2/01/2020)

182 Days TBill (MD 12/09/2019)	12.54
7.80% GOI (MD 03/05/2020)	4.52
Corporate Debt	32.90
9.25% Power Grid Corporation NCD (MD 26/12/20	119) 8.80
8.50% Nuclear Power Corpn NCD (MD 16/11/2019	9) 8.76
8.70% Power Finance Corpn Ltd NCD (MD 15/01/2	2020) 4.83
9.40% HDFC Ltd NCD (MD 26/08/2019) Put 26/08 Series M -	3/2016 4.37
8.76% Power Finance Corpn. Ltd. NCD (MD 07/11)	/2019) 3.94
8.37% NABARD NCD (MD 22/06/2020) 16C	2.19
Equity	19.31
Reliance Industries Limited	2.05
HDFC Bank Limited	1.94
ICICI Bank Limited	1.79
Housing Development Finance Corporation	1.48

=	
Reliance Industries Limited	2.05
HDFC Bank Limited	1.94
ICICI Bank Limited	1.79
Housing Development Finance Corporation	1.48
ITC Limited	1.32
Infosys Limited	1.14
Tata Consultancy Services Limited	1.01
State Bank of India	0.86
Larsen & Toubro Limited	0.66
Asian Paints Limited	0.65
Hindustan Unilever Limited	0.63
Kotak Mahindra Bank Limited	0.55
Dr Reddy Laboratories	0.54
Mahindra & Mahindra Limited	0.53
IndusInd Bank Limited	0.47
NTPC Limited	0.47
Lakshmi Vilas Bank Limited	0.46
Bharti Airtel Limited	0.41
Axis Bank Limited	0.41
GAIL (India) Limited	0.39
Grasim Industries Limited	0.38
Maruti Suzuki India Limited	0.32
Bajaj Finance Limited	0.32
Bajaj Auto Limited	0.23
Oil And Natural Gas Corporation Limited	0.19
6% Zee Entertainment Enterprises Ltd Cum Red Non Con	0.13
Pref Share	0.13
MMI, Deposits, CBLO & Others	13.35

Export Import Bank Of India CD (MD 18/11/2019)	4.14
Cash & Cash Equivalent	1.43

ritalilali 2 i u	iiu
Government Securitie	es 34.46
8.27% GOI 2020 (MD 09/06/2020)	17.29
7.80% GOI (MD 03/05/2020)	17.17
Corporate Debt	15.42
8.49% NHPC Ltd NCD (MD 26/11/2020) (SR S1) 8.58
8.37% NABARD NCD (MD 22/06/2020) 16	6.84 6.84

Equity	U.31
NTPC Limited	0.17
6% Zee Entertainment Enterprises Ltd Cum Red Non Con	0.14
Pref Share	0.14

MMI, Deposits, CBLO & Others	49.81
Trep - 02 Apr 2019	47.95
Cash & Cash Equivalent	1.86

Titanium 3 Fund

Government Securities	27.17
7.80% GOI (MD 03/05/2020)	16.03
8.27% GOI 2020 (MD 09/06/2020)	11.14

Corporate Debt	12.82
8.95% LIC Housing Finance Ltd NCD (MD 15/09/2020)	6.44
8.37% NABARD NCD (MD 22/06/2020) 16C	6.38

	Reliance Industries Limited	4.67
	HDFC Bank Limited	4.47
	ICICI Bank Limited	3.94
Γ	Housing Development Finance Corporation	3.40
	ITC Limited	3.03
	Infosys Limited	2.60
	Tata Consultancy Services Limited	2.29
	State Bank of India	1.76
	Larsen & Toubro Limited	1.52
	Asian Paints Limited	1.45
	Hindustan Unilever Limited	1.41
	Kotak Mahindra Bank Limited	1.24
	Mahindra & Mahindra Limited	1.21
	NTPC Limited	1.07
	IndusInd Bank Limited	1.06
	Dr Reddy Laboratories	1.06
L	Bharti Airtel Limited	0.95
L	Axis Bank Limited	0.93
L	GAIL (India) Limited	0.89
L	Grasim Industries Limited	0.88
	Bajaj Finance Limited	0.67
	Maruti Suzuki India Limited	0.63
Γ	Bajaj Auto Limited	0.54
	Oil And Natural Gas Corporation Limited	0.43
	Lakshmi Vilas Bank Limited	0.42
	6% Zee Entertainment Enterprises Ltd Cum Red Non Con	0.11

MMI, Deposits, CBLO & Others	17.39
Trep - 02 Apr 2019	15.82
Cash & Cash Equivalent	1.58

Pref Share

7.78

Foresight Fund - SP

Government Securities	9.12
7.80% GOI (MD 11/04/2021)	4.87
8.79% GOI 2021 (MD 08/11/2021)	2.67
8.66% State Developement -Andhra Pradesh 2021	1 59
(MD 06/07/2021)	1.59

Corporate Debt	62.77
9.36% Power Finance Corpn. Ltd. NCD (MD 01/08/2021)	7.97
8.54% NHPC Ltd NCD (MD 26/11/2021) (SR S2)	7.86
8.44% Rural Electrification Corpn. Ltd. NCD	7.85
(MD 04/12/2021)	7.03
7.48% Benett Coleman & Co Ltd NCD (MD 26/04/2021)	7.68
8.93% Power Grid Corporation Of India Ltd NCD	7 13
(MD 20/10/2021)	7.13
8.60% India Infradebt Ltd NCD (MD 08/01/2021) Series I	6.56
9.57% IRFC NCD (MD 31/05/2021)	4.81
9.15% Export Import Bank Of India NCD (MD 08/03/2021)	3.16

Trep - 02 Apr 2019

	8.39% NABARD NCD (MD 19/07/2021) Series 19D	3.13
	7.17% NHAI NCD MD (23/12/2021)	3.04
	6.70% IRFC NCD (MD 24/11/2021)	3.01
	8.33% NTPC Ltd NCD (MD 24/02/2021)-Series 59	0.31
ı	9.40% HDFC Ltd NCD (MD 26/08/2019) Put 26/08/2016	0.15
ı	Series M -	0.15
ı	8.49% NTPC Ltd Bonus NCD Part Redemption MD	N 11
ı	(25/03/2025) (FV)	0.11

Equity	19.48
Reliance Industries Limited	2.02
Housing Development Finance Corporation	1.91
HDFC Bank Limited	1.90
ITC Limited	1.57
ICICI Bank Limited	1.34
Infosys Limited	1.11
Larsen & Toubro Limited	1.00
Tata Consultancy Services Limited	0.86
Kotak Mahindra Bank Limited	0.83
Hindustan Unilever Limited	0.77
State Bank of India	0.76
Asian Paints Limited	0.73
IndusInd Bank Limited	0.56
Mahindra & Mahindra Limited	0.48
Bajaj Finance Limited	0.45
Axis Bank Limited	0.41
GAIL (India) Limited	0.38
Maruti Suzuki India Limited	0.36
Lakshmi Vilas Bank Limited	0.33
Bajaj Auto Limited	0.33
NTPC Limited	0.31
Grasim Industries Limited	0.30
Oil And Natural Gas Corporation Limited	0.28
Dr Reddy Laboratories	0.21
Bharti Airtel Limited	0.19
6% Zee Entertainment Enterprises Ltd Cum Red Non Con Pref Share	0.08
MMI, Deposits, CBLO & Others	8.63

Fiel Slidle		
	MMI, Deposits, CBLO & Others	8.63
ı	Aditya Birla Sun Life Liquid Fund - Growth	2.43
	Axis Liquid Fund - Growth Option	1.24
	Kotak Liquid Regular Plan Growth	1.12
	Reliance Liquid Fund-Growth Option	0.75
ı	Cash & Cash Equivalent	3.10
	·	

Foresight Fund - FP

Government Securities	20.61
8.79% GOI 2021 (MD 08/11/2021)	4.30
8.12% GOI 2020 (MD 10/12/2020)	3.90
7.80% GOI (MD 11/04/2021)	3.51
7.94% GOI Bond 24-05-2021	2.46
8.20% GOI (MD 15/02/2022)	1.37
8.15% GOI 2022 (MD 11/06/2022)	1.32
8.66% State Developement -Andhra Pradesh 2021 (MD 06/07/2021)	1.25
6.65% Fertiliser GOI Bond 2023 (MD 29/01/2023)	0.65
8.56% State Developement -Andhra Pradesh 2021 (MD 10/08/2021)	0.52
7.80% GOI (MD 03/05/2020)	0.35
9.95% Food Corporation Of India NCD (MD 07/03/2022)	0.27
10.25% GOI (MD 30/05/2021)	0.26
6.90% GOI (MD 13/07/2019)	0.13
8.20% GOI Oil SPL Bond 2023 (MD - 10/11/2023)	0.12
8.13% GOI (MD 21/09/2022)	0.07
8.27% GOI 2020 (MD 09/06/2020)	0.06
8.19% GOI 2020 (MD 16/01/2020)	0.05
8.83% GOI 2023 (MD 25/11/2023)	0.02
8.35% GOI 2022 (M/D. 14.05.2022)	0.001
7.16% GOI 2023 (MD 20/05/2023)	0.001
Cornorate Debt	//0 88

7.10% 001 2023 (MD 20/03/2023)	0.001
Corporate Debt	49.88
9.57% IRFC NCD (MD 31/05/2021)	4.53
8.33% NTPC Ltd NCD (MD 24/02/2021)-Series 59	2.55
7.48% Benett Coleman & Co Ltd NCD (MD 26/04/2021)	2.27
8.44% Rural Electrification Corpn. Ltd. NCD (MD 04/12/2021)	2.07
8.55% Power Finance Corpn. Ltd. NCD (09/12/2021) Series 124	2.02
8.54% NHPC Ltd NCD (MD 26/11/2021) (SR S2)	1.81
9.75% Larsen & Toubro Ltd NCD (MD 11/04/2022) Stepup Forrati	1.34
8.38608% Indiabulls Housing Finance Ltd NCD(15/03/2020) SI-017	1.28

7.50% Power Finance Corpn. Ltd. NCD (Series: 150 Option: A)	1 2
(Series: 150 option: A)	1.2
9.61% Power Finance Corporation Ltd (MD 29/06/2021)	1.2
LIC Housing Finance Ltd. ZCB Opt-1 (MD 25/03/2021)	1.2
8.39% NABARD NCD (MD 19/07/2021) Series 19D	1.1
Rural Electrification Corpn Ltd ZCB (MD 15/12/2020)	1.1
8.49% NHPC Ltd NCD (MD 26/11/2021) (SR S1)	1.0
8.75% HDFC Ltd. NCD (04/03/2021)(Series P-002)	1.0
(Put 0pt 14/0)	1.0
8.90% Indiabulls Housing Finance Ltd NCD SR. III B	0.9
(MD 26/09/2021)	
7.17% NHAI NCD MD (23/12/2021)	0.9
9.90% HDFC Ltd. (MD 11/11/2021)	0.8
9.60% LIC Housing Finance Ltd NCD (MD 07/03/2021)	0.7
8.10% NTPC Ltd NCD (MD 27/05/2021) SR 61 STRPP A	0.7
7.46% PNB Housing Finance Ltd NCD (MD 30/04/2020)	0.7
9.36% Power Finance Corpn. Ltd. NCD (MD 01/08/2021)	0.6
9.15% Export Import Bank Of India NCD (MD 05/09/2022)	0.5
8.93% Power Grid Corporation Of India Ltd NCD	0.5
(MD 20/10/2021)	0.5
7.89% Can Fin Homes Ltd. NCD MD (18/05/2022) Series 6	0.5
9.30% L&T Infra Debt Fund NCD Opt:2 (MD 26/06/2024)	0.5
9.30% LIC Housing Finance Ltd NCD (MD 14/09/2022)	0.5
9.15% Axis Bank NCD (MD 31/12/2022)	0.5
9.25% Power Grid Corporation NCD (MD 26/12/2021)	0.5
9.15% Export Import Bank Of India NCD (MD 25/02/2021)	0.5
8.40% Larsen & Toubro Ltd NCD (MD 24/09/2020)	0.4
8.68% Grasim Industries Ltd. NCD (MD 02/02/2020)	0.4
8.64% IRFC NCD (MD 17/05/2021) (Series 52 B)	0.4
9.95% State Bank of India NCD (MD 16/03/2026)	0.4
Call 16/03/202	
9.02% REC Ltd. NCD (MD 19/11/2022)	0.4
7.17% Reliance Industries Ltd NCD PPD Series-D	0.4
(MD 08/11/2022)	
9.35% Power Grid Corporation NCD (MD 29/08/2020)	0.3
8.49% NHPC Ltd NCD (MD 26/11/2020) (SR S1)	0.3
9.35% Rural Electrification Corpn. Ltd. NCD	0.3
(MD 15/06/2022)	0.5
8.95% LIC Housing Finance Ltd NCD (MD 15/09/2020)	0.2
7.79% HDB Fin.Ser.Ltd NCD SR-A/1/104 Op 1	0.2
(MD 14/06/2019)	0.2
9.39% Rural Electrification Corpn. Ltd. NCD	0.2
(MD 20/07/2019)	0.2
9.18% Nuclear Power Corporation Of India Limited (A)	0.2
(MD 23/01/2025)	
9.25% Power Grid Corporation NCD (MD 26/12/2022)	0.2
9.10 L&T Shipbuilding Limited SR I Call 25/10/22	0.2
(MD 25/10/2023)	
9.04% Export Import Bank Of India NCD (MD 21/09/2022)	0.2
9.64% Power Grid Corporation NCD (MD 31/05/2021)	0.2
8.85% Power Grid Corpn. Of India Ltd. NCD	0.2
(MD 19/10/2022)	
9.30% Power Grid Corpn. Of India Ltd. NCD	0.2
9.30% Power Grid Corpn. Of India Ltd. NCD (MD 28/06/2021)	0.2
9.30% Power Grid Corpn. Of India Ltd. NCD (MD 28/06/2021) 9.15% Export Import Bank Of India NCD (MD 30/03/2021)	
9.30% Power Grid Corpn. Of India Ltd. NCD (MD 28/06/2021) 9.15% Export Import Bank Of India NCD (MD 30/03/2021) 8.85% Power Grid Corpn. Of India Ltd. NCD	0.2
9.30% Power Grid Corpn. Of India Ltd. NCD (MD 28/06/2021) 9.15% Export Import Bank Of India NCD (MD 30/03/2021) 8.85% Power Grid Corpn. Of India Ltd. NCD (MD 19/10/2021)	0.2
9.30% Power Grid Corpn. Of India Ltd. NCD (MD 28/06/2021) 9.15% Export Import Bank Of India NCD (MD 30/03/2021) 8.85% Power Grid Corpn. Of India Ltd. NCD (MD 19/10/2021) 9.15% Export Import Bank Of India NCD (MD 18/03/2021)	0.2 0.2 0.2 0.2
9.30% Power Grid Corpn. Of India Ltd. NCD (MD 28/06/2021) 9.15% Export Import Bank Of India NCD (MD 30/03/2021) 8.85% Power Grid Corpn. Of India Ltd. NCD (MD 19/10/2021) 9.15% Export Import Bank Of India NCD (MD 18/03/2021) 8.50% NHPC Ltd NCD SR-T STRRP D (MD 14/07/2022)	0.2 0.2 0.2 0.2 0.2
9.30% Power Grid Corpn. Of India Ltd. NCD (MD 28/06/2021) 9.15% Export Import Bank Of India NCD (MD 30/03/2021) 8.85% Power Grid Corpn. Of India Ltd. NCD (MD 19/10/2021) 9.15% Export Import Bank Of India NCD (MD 18/03/2021) 8.50% NHPC Ltd NCD SR-T STRRP D (MD 14/07/2022) 8.90% LIC Housing Finance Ltd NCD (10/08/2020)	0.2 0.2 0.2 0.2 0.2 0.2
9.30% Power Grid Corpn. Of India Ltd. NCD (MD 28/06/2021) 9.15% Export Import Bank Of India NCD (MD 30/03/2021) 8.85% Power Grid Corpn. Of India Ltd. NCD (MD 19/10/2021) 9.15% Export Import Bank Of India NCD (MD 18/03/2021) 8.50% NHPC Ltd NCD SR-T STRRP D (MD 14/07/2022) 8.90% LIC Housing Finance Ltd NCD (10/08/2020) 8.40% Power Grid Corporation NCD (MD 27/05/2021) [C]	0.2 0.2 0.2 0.2 0.2
9.30% Power Grid Corpn. Of India Ltd. NCD (MD 28/06/2021) 9.15% Export Import Bank Of India NCD (MD 30/03/2021) 8.85% Power Grid Corpn. Of India Ltd. NCD (MD 19/10/2021) 9.15% Export Import Bank Of India NCD (MD 18/03/2021) 8.50% NHPC Ltd NCD SR-T STRRP D (MD 14/07/2022) 8.90% LIC Housing Finance Ltd NCD (10/08/2020) 8.40% Power Grid Corporation NCD (MD 27/05/2021) [C]	0.2 0.2 0.2 0.2 0.2 0.2
9.30% Power Grid Corpn. Of India Ltd. NCD (MD 28/06/2021) 9.15% Export Import Bank Of India NCD (MD 30/03/2021) 8.85% Power Grid Corpn. Of India Ltd. NCD (MD 19/10/2021) 9.15% Export Import Bank Of India NCD (MD 18/03/2021) 8.50% NHPC Ltd NCD SR-T STRRP D (MD 14/07/2022) 8.90% LIC Housing Finance Ltd NCD (10/08/2020) 8.40% Power Grid Corporation NCD (MD 27/05/2021) [C] 8.50% IRFC NCD (MD 22/06/2020)	0.2 0.2 0.2 0.2 0.2 0.2 0.2
9.30% Power Grid Corpn. Of India Ltd. NCD (MD 28/06/2021) 9.15% Export Import Bank Of India NCD (MD 30/03/2021) 8.85% Power Grid Corpn. Of India Ltd. NCD (MD 19/10/2021) 9.15% Export Import Bank Of India NCD (MD 18/03/2021) 8.50% NHPC Ltd NCD SR-T STRRP D (MD 14/07/2022) 8.90% LIC Housing Finance Ltd NCD (10/08/2020) 8.40% Power Grid Corporation NCD (MD 27/05/2021) [C] 8.50% IRFC NCD (MD 22/06/2020)	0.2 0.2 0.2 0.2 0.2 0.2 0.2 0.2
9.30% Power Grid Corpn. Of India Ltd. NCD (MD 28/06/2021) 9.15% Export Import Bank Of India NCD (MD 30/03/2021) 8.85% Power Grid Corpn. Of India Ltd. NCD (MD 19/10/2021) 9.15% Export Import Bank Of India NCD (MD 18/03/2021) 9.15% Export Import Bank Of India NCD (MD 18/03/2021) 8.50% NHPC Ltd NCD SR-T STRRP D (MD 14/07/2022) 8.90% LIC Housing Finance Ltd NCD (10/08/2020) 8.40% Power Grid Corporation NCD (MD 27/05/2021) [C] 8.50% IRFC NCD (MD 22/06/2020) 8.85% NHPC Ltd NCD (MD 11/02/2020) (SR R2)	0.2 0.2 0.2 0.2 0.2 0.2 0.2 0.2
9.30% Power Grid Corpn. Of India Ltd. NCD (MD 28/06/2021) 9.15% Export Import Bank Of India NCD (MD 30/03/2021) 8.85% Power Grid Corpn. Of India Ltd. NCD (MD 19/10/2021) 9.15% Export Import Bank Of India NCD (MD 18/03/2021) 8.55% NHPC Ltd NCD SR-T STRRP D (MD 14/07/2022) 8.90% LIC Housing Finance Ltd NCD (10/08/2020) 8.40% Power Grid Corporation NCD (MD 27/05/2021) [C] 8.55% NHPC NCD (MD 22/06/2020) 8.85% NHPC Ltd NCD (MD 11/02/2020) (SR R2) 8.49% HDFC Ltd NCD (MD 17/04/20)	0.2 0.2 0.2 0.2 0.2 0.2 0.2 0.2 0.2 0.2
9.30% Power Grid Corpn. Of India Ltd. NCD (MD 28/06/2021) 9.15% Export Import Bank Of India NCD (MD 30/03/2021) 8.85% Power Grid Corpn. Of India Ltd. NCD (MD 19/10/2021) 9.15% Export Import Bank Of India NCD (MD 18/03/2021) 8.50% NHPC Ltd NCD SR-T STRRP D (MD 14/07/2022) 8.90% LIC Housing Finance Ltd NCD (10/08/2020) 8.40% Power Grid Corporation NCD (MD 27/05/2021) [C] 8.50% IRFC NCD (MD 22/06/2020) 8.85% NHPC Ltd NCD (MD 11/02/2020) (SR R2) 8.49% HDFC Ltd NCD (MD 27/04/20) 7.93% Power Grid Corporation NCD (MD 20/05/2022) [F]	0.2 0.2 0.2 0.2 0.2 0.2 0.2 0.2
9.30% Power Grid Corpn. Of India Ltd. NCD (MD 28/06/2021) 9.15% Export Import Bank Of India NCD (MD 30/03/2021) 8.85% Power Grid Corpn. Of India Ltd. NCD (MD 19/10/2021) 9.15% Export Import Bank Of India NCD (MD 18/03/2021) 8.50% NHPC Ltd NCD SR-T STRRP D (MD 14/07/2022) 8.90% LIC Housing Finance Ltd NCD (10/08/2020) 8.40% Power Grid Corporation NCD (MD 27/05/2021) [C] 8.50% IRFC NCD (MD 22/06/2020) 8.85% NHPC Ltd NCD (MD 11/02/2020) (SR R2) 8.49% HDPC Ltd NCD (MD 27/04/20) 7.93% Power Grid Corporation NCD (MD 20/05/2022) [F] 7.50% ICICI Home Finance Company Ltd NCD	0.2 0.2 0.2 0.2 0.2 0.2 0.2 0.2 0.2 0.2
9.30% Power Grid Corpn. Of India Ltd. NCD (MD 28/06/2021) 9.15% Export Import Bank Of India NCD (MD 30/03/2021) 8.85% Power Grid Corpn. Of India Ltd. NCD (MD 19/10/2021) 9.15% Export Import Bank Of India NCD (MD 18/03/2021) 9.15% Export Import Bank Of India NCD (MD 18/03/2021) 8.50% NHPC Ltd NCD SR-T STRRP D (MD 14/07/2022) 8.90% LIC Housing Finance Ltd NCD (10/08/2020) 8.40% Power Grid Corporation NCD (MD 27/05/2021) [C] 8.50% IRFC NCD (MD 22/06/2020) 8.85% NHPC Ltd NCD (MD 11/02/2020) (SR R2) 8.49% HDFC Ltd NCD (MD 27/04/20) 7.93% Power Grid Corporation NCD (MD 20/05/2022) [F] 7.50% [CICI Home Finance Company Ltd NCD (MD 26/06/2020) 7.58% PNB Housing Finance Ltd NCD (MD 15/03/2021)	0.2 0.2 0.2 0.2 0.2 0.2 0.2 0.2
9.30% Power Grid Corpn. Of India Ltd. NCD (MD 28/06/2021) 9.15% Export Import Bank Of India NCD (MD 30/03/2021) 9.15% Export Import Bank Of India NCD (MD 30/03/2021) 9.15% Export Import Bank Of India Ltd. NCD (MD 19/10/2021) 9.15% Export Import Bank Of India NCD (MD 18/03/2021) 9.15% Export Import Bank Of India NCD (MD 14/07/2022) 8.50% NHPC Ltd NCD SR-T STRPP D (MD 14/07/2022) 8.90% LIC Housing Finance Ltd NCD (10/08/2020) 8.40% Power Grid Corporation NCD (MD 27/05/2021) [C] 9.50% IRFC NCD (MD 22/06/2020) 9.85% NHPC Ltd NCD (MD 11/02/2020) (SR R2) 9.49% HDFC Ltd NCD (MD 27/04/20) 7.50% ICICI Home Finance Company Ltd NCD (MD 26/06/2020) 7.58% PNB Housing Finance Ltd NCD (MD 15/03/2021) 6.99% Ultratech Cement Ltd NCD (MD 24/11/2021)	0.2 0.2 0.2 0.2 0.2 0.2 0.2 0.2 0.2 0.2
9.30% Power Grid Corpn. Of India Ltd. NCD (MD 28/06/2021) 9.15% Export Import Bank Of India NCD (MD 30/03/2021) 8.85% Power Grid Corpn. Of India Ltd. NCD (MD 19/10/2021) 9.15% Export Import Bank Of India NCD (MD 18/03/2021) 8.50% NHPC Ltd NCD SR-T STRRP D (MD 14/07/2022) 8.90% LIC Housing Finance Ltd NCD (10/08/2020) 8.40% Power Grid Corporation NCD (MD 27/05/2021) [C] 8.50% IRFC NCD (MD 22/06/2020) 8.85% NHPC Ltd NCD (MD 11/02/2020) (SR R2) 8.49% HDFC Ltd NCD (MD 11/02/2020) (SR R2) 8.49% HDFC Ltd NCD (MD 27/04/20) 7.93% Power Grid Corporation NCD (MD 20/05/2022) [F] 7.50% ICICI Home Finance Company Ltd NCD (MD 26/06/2020) 7.58% PNB Housing Finance Ltd NCD (MD 15/03/2021) 6.99% Ultratech Cement Ltd NCD (MD 29/08/2021)	0.2 0.2 0.2 0.2 0.2 0.2 0.2 0.2
9.30% Power Grid Corpn. Of India Ltd. NCD (MD 28/06/2021) 9.15% Export Import Bank Of India NCD (MD 30/03/2021) 8.85% Power Grid Corpn. Of India Ltd. NCD (MD 19/10/2021) 9.15% Export Import Bank Of India NCD (MD 18/03/2021) 8.50% NHPC Ltd NCD SR-T STRRP D (MD 14/07/2022) 8.90% LIC Housing Finance Ltd NCD (10/08/2020) 8.40% Power Grid Corporation NCD (MD 27/05/2021) [C] 8.50% IRFC NCD (MD 22/06/2020) 8.85% NHPC Ltd NCD (MD 11/02/2020) (SR R2) 8.49% HDFC Ltd NCD (MD 11/02/2020) (SR R2) 8.49% HDFC Ltd NCD (MD 17/02/2020) (SR R2) 8.49% HDFC Ltd NCD (MD 27/04/20) 7.93% Power Grid Corporation NCD (MD 20/05/2022) [F] 7.55% ICICI Home Finance Company Ltd NCD (MD 26/06/2020) 7.58% PNB Housing Finance Ltd NCD (MD 15/03/2021) 6.99% Ultratech Cement Ltd NCD (MD 29/08/2021) 9.35% Power Grid Corporation NCD (MD 29/08/2021)	0.22 0.2 0.2 0.2 0.2 0.2 0.2 0.2 0.2 0.2
9.30% Power Grid Corpn. Of India Ltd. NCD (MD 28/06/2021) 9.15% Export Import Bank Of India NCD (MD 30/03/2021) 8.85% Power Grid Corpn. Of India Ltd. NCD (MD 19/10/2021) 9.15% Export Import Bank Of India NCD (MD 18/03/2021) 8.55% Power Grid Corpn. Of India Ltd. NCD (MD 19/10/2021) 9.15% Export Import Bank Of India NCD (MD 18/03/2021) 8.50% NHPC Ltd NCD SR-T STRRP D (MD 14/07/2022) 8.90% LIC Housing Finance Ltd NCD (10/08/2020) 8.40% Power Grid Corporation NCD (MD 27/05/2021) [C] 8.50% IRFC NCD (MD 22/06/2020) 8.85% NHPC Ltd NCD (MD 11/02/2020) (SR R2) 8.49% HDFC Ltd NCD (MD 27/04/20) 7.93% Power Grid Corporation NCD (MD 20/05/2022) [F] 7.50% ICICI Home Finance Company Ltd NCD (MD 26/06/2020) 7.58% PNB Housing Finance Ltd NCD (MD 15/03/2021) 9.99% Ultratech Cement Ltd NCD (MD 24/11/2021) 9.35% Power Grid Corporation NCD (MD 29/08/2021) 9.27% IRFC NCD (MD 10/05/2021) 8.37% NABARD NCD (MD 22/06/2020) 16C	0.2 0.2 0.2 0.2 0.2 0.2 0.2 0.2
9.30% Power Grid Corpn. Of India Ltd. NCD (MD 28/06/2021) 9.15% Export Import Bank Of India NCD (MD 30/03/2021) 8.85% Power Grid Corpn. Of India Ltd. NCD (MD 19/10/2021) 9.15% Export Import Bank Of India NCD (MD 18/03/2021) 9.15% Export Import Bank Of India NCD (MD 18/03/2021) 9.15% Export Import Bank Of India NCD (MD 18/03/2021) 9.50% NHPC Ltd NCD SR-T STRPP D (MD 14/07/2022) 9.840% Power Grid Corporation NCD (MD 27/05/2021) [C] 9.50% IRFC NCD (MD 22/06/2020) 9.85% NHPC Ltd NCD (MD 22/06/2020) (SR R2) 9.849% HDFC Ltd NCD (MD 11/02/2020) (SR R2) 9.849% HDFC Ltd NCD (MD 27/04/20) 9.75% ICICI Home Finance Company Ltd NCD (MD 26/06/2020) 9.758% PNB Housing Finance Ltd NCD (MD 15/03/2021) 9.35% Power Grid Corporation NCD (MD 24/11/2021) 9.35% Power Grid Corporation NCD (MD 29/08/2021) 9.27% IRFC NCD (MD 10/05/2021) 9.37% NABARD NCD (MD 22/06/2020) 16C 9.18% Power Finance Corporation Ltd NCD	0.22 0.2 0.2 0.2 0.2 0.2 0.2 0.2 0.2 0.2
9.30% Power Grid Corpn. Of India Ltd. NCD (MD 28/06/2021) 9.15% Export Import Bank Of India NCD (MD 30/03/2021) 8.85% Power Grid Corpn. Of India Ltd. NCD (MD 19/10/2021) 9.15% Export Import Bank Of India NCD (MD 18/03/2021) 9.15% Export Import Bank Of India NCD (MD 18/03/2021) 9.15% Export Import Bank Of India NCD (MD 14/07/2022) 8.50% NHPC Ltd NCD SR-T STRPP D (MD 14/07/2022) 8.90% LIC Housing Finance Ltd NCD (10/08/2020) 8.40% Power Grid Corporation NCD (MD 27/05/2021) [C] 8.55% NHPC Ltd NCD (MD 22/06/2020) 8.85% NHPC Ltd NCD (MD 11/02/2020) (SR R2) 8.49% HDFC Ltd NCD (MD 11/02/2020) (SR R2) 8.49% HDFC Ltd NCD (MD 27/04/20) 7.53% Power Grid Corporation NCD (MD 20/05/2022) [F] 7.50% (ICICI Home Finance Company Ltd NCD (MD 26/06/2020) 7.58% PNB Housing Finance Ltd NCD (MD 15/03/2021) 6.99% Ultratech Cement Ltd NCD (MD 24/11/2021) 9.35% Power Grid Corporation NCD (MD 29/08/2021) 9.27% IRFC NCD (MD 10/05/2021) 8.37% NABARD NCD (MD 22/06/2020) 16C 9.18% Power Finance Corporation Ltd NCD (MD 15/04/2021)	0.2 0.2 0.2 0.2 0.2 0.2 0.2 0.2 0.2 0.2
9.30% Power Grid Corpn. Of India Ltd. NCD (MD 28/06/2021) 9.15% Export Import Bank Of India NCD (MD 30/03/2021) 8.85% Power Grid Corpn. Of India Ltd. NCD (MD 19/10/2021) 9.15% Export Import Bank Of India NCD (MD 18/03/2021) 9.15% Export Import Bank Of India NCD (MD 18/03/2021) 8.50% NHPC Ltd NCD SR-T STRRP D (MD 14/07/2022) 8.90% LIC Housing Finance Ltd NCD (10/08/2020) 8.40% Power Grid Corporation NCD (MD 27/05/2021) [C] 8.55% NHPC Ltd NCD (MD 22/06/2020) 8.85% NHPC Ltd NCD (MD 11/02/2020) (SR R2) 8.49% HDFC Ltd NCD (MD 11/02/2020) (SR R2) 8.49% HDFC Ltd NCD (MD 27/04/20) 7.93% Power Grid Corporation NCD (MD 20/05/2022) [F] 7.50% ICICI Home Finance Company Ltd NCD (MD 26/06/2020) 7.58% PNB Housing Finance Ltd NCD (MD 15/03/2021) 6.99% Ultratech Cement Ltd NCD (MD 29/08/2021) 9.27% IRFC NCD (MD 10/05/2021) 8.37% NABARD NCD (MD 22/06/2020) 16C 9.18% Power Finance Corporation Ltd NCD (MD 15/04/2021) 8.36% Power Finance Corporation Ltd NCD	0.2 0.2 0.2 0.2 0.2 0.2 0.2 0.2
9.30% Power Grid Corpn. Of India Ltd. NCD (MD 28/06/2021) 9.15% Export Import Bank Of India NCD (MD 30/03/2021) 8.85% Power Grid Corpn. Of India Ltd. NCD (MD 19/10/2021) 9.15% Export Import Bank Of India NCD (MD 18/03/2021) 8.85% Power Grid Corpn. Of India Ltd. NCD (MD 19/10/2021) 9.15% Export Import Bank Of India NCD (MD 18/03/2021) 8.50% NHPC Ltd NCD SR-T STRRP D (MD 14/07/2022) 8.90% LIC Housing Finance Ltd NCD (10/08/2020) 8.40% Power Grid Corporation NCD (MD 27/05/2021) [C] 8.50% IRFC NCD (MD 22/06/2020) 8.85% NHPC Ltd NCD (MD 11/02/2020) (SR R2) 8.49% HDFC Ltd NCD (MD 11/02/2020) (SR R2) 8.49% HDFC Ltd NCD (MD 27/04/20) 7.93% Power Grid Corporation NCD (MD 20/05/2022) [F] 7.50% ICICI Home Finance Company Ltd NCD (MD 26/06/2020) 7.58% PNB Housing Finance Ltd NCD (MD 15/03/2021) 9.35% Power Grid Corporation NCD (MD 24/11/2021) 9.35% Power Grid Corporation NCD (MD 29/08/2021) 9.27% IRFC NCD (MD 10/05/2021) 8.37% NABARD NCD (MD 22/06/2020) 16C 9.18% Power Finance Corporation Ltd NCD (MD 15/04/2021) 8.36% Power Finance Corpn. Ltd. NCD (MD 04/09/2020) 9.15% Export Import Bank Of India NCD (MD 08/03/2021)	0.2 0.2 0.2 0.2 0.2 0.2 0.2 0.2 0.2 0.2
9.30% Power Grid Corpn. Of India Ltd. NCD (MD 28/06/2021) 9.15% Export Import Bank Of India NCD (MD 30/03/2021) 8.85% Power Grid Corpn. Of India Ltd. NCD (MD 19/10/2021) 9.15% Export Import Bank Of India NCD (MD 18/03/2021) 9.15% Export Import Bank Of India NCD (MD 18/03/2021) 8.50% NHPC Ltd NCD SR-T STRRP D (MD 14/07/2022) 8.50% NHPC Ltd NCD SR-T STRRP D (MD 14/07/2022) 8.40% Power Grid Corporation NCD (MD 27/05/2021) [C] 8.50% IRFC NCD (MD 22/06/2020) 8.85% NHPC Ltd NCD (MD 11/02/2020) (SR R2) 8.45% HDFC Ltd NCD (MD 11/02/2020) (SR R2) 8.45% HDFC Ltd NCD (MD 27/04/20) 7.53% Power Grid Corporation NCD (MD 20/05/2022) [F] 7.50% ICICI Home Finance Company Ltd NCD (MD 26/06/2020) 7.58% PNB Housing Finance Ltd NCD (MD 15/03/2021) 6.93% Ultratech Cement Ltd NCD (MD 24/11/2021) 9.35% Power Grid Corporation NCD (MD 29/08/2021) 9.27% IRFC NCD (MD 10/05/2021) 8.37% NABARD NCD (MD 22/06/2020) 16C 9.18% Power Finance Corporation Ltd NCD (MD 15/04/2021) 8.36% Power Finance Corpn. Ltd. NCD (MD 04/09/2020) 9.15% Export Import Bank Of India NCD (MD 04/09/2020)	0.2 0.2 0.2 0.2 0.2 0.2 0.2 0.2
9.30% Power Grid Corpn. Of India Ltd. NCD (MD 28/06/2021) 9.15% Export Import Bank Of India NCD (MD 30/03/2021) 8.85% Power Grid Corpn. Of India Ltd. NCD (MD 19/10/2021) 9.15% Export Import Bank Of India NCD (MD 18/03/2021) 9.15% Export Import Bank Of India NCD (MD 18/03/2021) 9.15% Export Import Bank Of India NCD (MD 18/03/2021) 8.50% NHPC Ltd NCD SR-T STRPP D (MD 14/07/2022) 8.90% LIC Housing Finance Ltd NCD (10/08/2020) 8.40% Power Grid Corporation NCD (MD 27/05/2021) [C] 8.55% NHPC NCD (MD 22/06/2020) 8.85% NHPC Ltd NCD (MD 11/02/2020) (SR R2) 8.49% HDFC Ltd NCD (MD 11/02/2020) (SR R2) 8.49% HDFC Ltd NCD (MD 27/04/20) 7.93% Power Grid Corporation NCD (MD 20/05/2022) [F] 7.50% (CICI Home Finance Company Ltd NCD (MD 26/06/2020) 7.58% PNB Housing Finance Ltd NCD (MD 15/03/2021) 9.93% Ultratech Cement Ltd NCD (MD 24/11/2021) 9.35% Power Grid Corporation NCD (MD 29/08/2021) 9.27% (RFC NCD (MD 10/05/2021) 8.37% NABARD NCD (MD 22/06/2020) 16C 9.18% Power Finance Corporation Ltd NCD (MD 15/04/2021) 8.36% Power Finance Corporation Ltd NCD (MD 15/04/2021) 8.36% Power Finance Corporation Ltd NCD (MD 04/09/2020) 9.15% Export Import Bank Of India NCD (MD 08/03/2021) 8.60% ONGC Petro Additions Limited NCD (MD 11/03/2022)	0.2 0.2 0.2 0.2 0.2 0.2 0.2 0.2 0.2 0.2
9.30% Power Grid Corpn. Of India Ltd. NCD (MD 28/06/2021) 9.15% Export Import Bank Of India NCD (MD 30/03/2021) 8.85% Power Grid Corpn. Of India Ltd. NCD (MD 19/10/2021) 9.15% Export Import Bank Of India NCD (MD 18/03/2021) 9.15% Export Import Bank Of India NCD (MD 18/03/2021) 8.50% NHPC Ltd NCD SR-T STRRP D (MD 14/07/2022) 8.50% NHPC Ltd NCD SR-T STRRP D (MD 27/05/2021) [C] 8.40% Power Grid Corporation NCD (MD 27/05/2021) [C] 8.50% IRFC NCD (MD 22/06/2020) 8.85% NHPC Ltd NCD (MD 11/02/2020) (SR R2) 8.49% HDFC Ltd NCD (MD 11/02/2020) (SR R2) 8.49% HDFC Ltd NCD (MD 27/04/20) 7.50% ICICI Home Finance Company Ltd NCD (MD 26/06/2020) 7.58% PNB Housing Finance Ltd NCD (MD 15/03/2021) 6.99% Ultratech Cement Ltd NCD (MD 24/11/2021) 9.35% Power Grid Corporation NCD (MD 29/08/2021) 9.27% IRFC NCD (MD 10/05/2021) 8.37% NABARD NCD (MD 22/06/2020) 16C 9.18% Power Finance Corporation Ltd NCD (MD 15/04/2021) 8.35% Power Finance Corporation Ltd NCD (MD 15/04/2021) 8.36% Power Finance Corporation Ltd NCD (MD 11/03/2022) 8.74% Mahindra Rural Housing Finance NCD	0.2 0.2 0.2 0.2 0.2 0.2 0.2 0.2 0.2 0.2
9.30% Power Grid Corpn. Of India Ltd. NCD (MD 28/06/2021) 9.15% Export Import Bank Of India NCD (MD 30/03/2021) 8.85% Power Grid Corpn. Of India Ltd. NCD (MD 19/10/2021) 9.15% Export Import Bank Of India NCD (MD 18/03/2021) 8.55% Power Grid Corpn. Of India Ltd. NCD (MD 19/10/2021) 9.15% Export Import Bank Of India NCD (MD 18/03/2021) 8.50% NHPC Ltd NCD SR-T STRRP D (MD 14/07/2022) 8.90% LIC Housing Finance Ltd NCD (10/08/2020) 8.40% Power Grid Corporation NCD (MD 27/05/2021) [C] 8.50% IRFC NCD (MD 22/06/2020) 8.85% NHPC Ltd NCD (MD 11/02/2020) (SR R2) 8.49% HDFC Ltd NCD (MD 11/02/2020) (SR R2) 7.93% Power Grid Corporation NCD (MD 20/05/2022) [F] 7.50% ICIC Home Finance Company Ltd NCD (MD 26/06/2020) 7.58% PNB Housing Finance Ltd NCD (MD 15/03/2021) 9.35% Power Grid Corporation NCD (MD 29/08/2021) 9.37% IRFC NCD (MD 11/05/2021) 8.37% NABARD NCD (MD 22/06/2020) 16C 9.18% Power Finance Corporation Ltd NCD (MD 15/04/2021) 8.36% Power Finance Corpo. Ltd. NCD (MD 04/09/2020) 9.15% Export Import Bank Of India NCD (MD 08/03/2021) 8.60% ONGC Petro Additions Limited NCD (MD 11/03/2022) 8.74% Mahindra Rural Housing Finance NCD (MD 05/08/2019)	0.2 0.2 0.2 0.2 0.2 0.2 0.2 0.2
9.30% Power Grid Corpn. Of India Ltd. NCD (MD 28/06/2021) 9.15% Export Import Bank Of India NCD (MD 30/03/2021) 8.85% Power Grid Corpn. Of India Ltd. NCD (MD 19/10/2021) 9.15% Export Import Bank Of India NCD (MD 18/03/2021) 8.85% Power Grid Corpn. Of India Ltd. NCD (MD 19/10/2021) 9.15% Export Import Bank Of India NCD (MD 18/03/2021) 8.50% NHPC Ltd NCD SR-T STRPP D (MD 14/07/2022) 8.80% LIC Housing Finance Ltd NCD (10/08/2020) 8.40% Power Grid Corporation NCD (MD 27/05/2021) [C] 8.50% IRFC NCD (MD 22/06/2020) 8.85% NHPC Ltd NCD (MD 27/04/20) 7.93% Power Grid Corporation NCD (MD 20/05/2022) [F] 7.50% ICICI Home Finance Company Ltd NCD (MD 26/06/2020) 7.58% PNB Housing Finance Ltd NCD (MD 15/03/2021) 6.99% Ultratech Cement Ltd NCD (MD 24/11/2021) 9.27% IRFC NCD (MD 10/05/2021) 9.35% Power Grid Corporation NCD (MD 29/08/2021) 9.27% IRFC NCD (MD 10/05/2021) 8.37% NABARD NCD (MD 22/06/2020) 16C 9.18% Power Finance Corporation Ltd NCD (MD 15/04/2021) 8.36% Power Finance Corporation Ltd NCD (MD 15/04/2022) 8.60% ONGC Petro Additions Limited NCD (MD 11/03/2022) 8.74% Mahindra Rural Housing Finance NCD (MD 05/08/2019) 6.70% IRFC NCD (MD 02/11/2021)	0.2 0.2 0.2 0.2 0.2 0.2 0.2 0.2
9.30% Power Grid Corpn. Of India Ltd. NCD (MD 28/06/2021) 9.15% Export Import Bank Of India NCD (MD 30/03/2021) 8.85% Power Grid Corpn. Of India Ltd. NCD (MD 19/10/2021) 9.15% Export Import Bank Of India NCD (MD 18/03/2021) 9.15% Export Import Bank Of India NCD (MD 18/03/2021) 8.50% NHPC Ltd NCD SR-T STRRP D (MD 14/07/2022) 8.50% NHPC Ltd NCD SR-T STRRP D (MD 27/05/2021) [C] 8.40% Power Grid Corporation NCD (MD 27/05/2021) [C] 8.50% IRFC NCD (MD 22/06/2020) 8.85% NHPC Ltd NCD (MD 11/02/2020) (SR R2) 8.49% HDFC Ltd NCD (MD 11/02/2020) (SR R2) 8.49% HDFC Ltd NCD (MD 27/04/20) 7.50% ICICI Home Finance Company Ltd NCD (MD 26/06/2020) 7.58% PNB Housing Finance Ltd NCD (MD 15/03/2021) 6.99% Ultratech Cement Ltd NCD (MD 24/11/2021) 9.35% Power Grid Corporation NCD (MD 29/08/2021) 9.27% IRFC NCD (MD 10/05/2021) 8.37% NABARD NCD (MD 22/06/2020) 16C 9.18% Power Finance Corporation Ltd NCD (MD 15/04/2021) 8.35% Power Finance Corporation Ltd NCD (MD 15/04/2021) 8.36% Power Finance Corporation Ltd NCD (MD 11/03/2022) 8.74% Mahindra Rural Housing Finance NCD	0.2 0.2 0.2 0.2 0.2 0.2 0.2 0.2

	8.40% Power Grid Corporation NCD (MD 27/05/2023) [E]	0.12
	10.10% Power Grid Corporation Ltd NCD (MD 12/06/2021)	0.12
	9.75% Rural Electrification Corpn. Ltd. NCD	0.12
	(MD 11/11/2021)	0.12
	8.70% Power Finance Corporation Ltd. NCD	0.11
	(MD 14/05/2020)	0.11
	9.90 HDFC Ltd. NCD (MD 10/06/2021)	0.11
	9.45% LIC Housing Finance Ltd NCD (MD 30/01/2022) 9.20% Power Grid Corpn. Of India Ltd. NCD	0.11
	(MD 12/03/2020)	0.10
ŀ	9.25% Power Grid Corporation NCD (MD 26/12/2019)	0.10
ŀ	8.82% Power Finance Corporation Ltd NCD	
	(MD 20/02/2020)	0.10
ľ	9.35% Power Grid NCD MD (29/08/2019)	0.10
ľ	7.90% Nirma Ltd NCD SR III (MD 28/02/2020)	0.10
ľ	7.40% GRUH Finance Ltd NCD (MD 30/09/20) F-010	0.10
ŀ	7.63% PNB Housing Finance Ltd NCD (MD 15/12/2020)	0.10
ľ	8.70% Power Finance Corpn Ltd NCD (MD 15/01/2020)	0.10
ľ	9.29% LIC Housing Finance Ltd NCD (MD 05/07/2024)	0.08
ŀ	8.35% LIC Housing Finance Ltd. NCD (MD 23/10/2020)	0.08
ľ	7.74% IRFC NCD (MD 22/12/2020)	0.08
ľ	9.45% State Bank of India NCD (MD 16/03/2026)	0.08
L	Call 16/03/2026	0.06
L	9.25% LIC Housing Finance Ltd NCD (MD 12/11/2022)	0.07
L	10.10% Power Grid Corporation NCD (12/06/2022)	0.05
L	9.00% Export Import Bank Of India NCD (MD 07/02/2022)	0.05
L	8.79% HDFC Ltd NCD-Series 204 (MD 21/07/2020)	0.05
	8.75% Reliance Industries Ltd NCD (MD 07/05/2020)	0.04
	8.49% NTPC Ltd Bonus NCD Part Redemption	0.04
	MD (25/03/2025) (FV)	0.07
	8.49% L&T Infra Debt Fund Ltd NCD (MD 28/01/2025)	0.04
	8.88% Export Import Bank Of India NCD (MD 18/10/2022)	0.03
	8.60% India Infradebt Ltd NCD (MD 08/01/2021) Series I	0.03
	9.48% REC Ltd. NCD (MD 10/08/2021) 8.85% Bajaj Finance Limited NCD (MD 23/03/2021)	0.03
	(Series 159-)	0.03
ŀ	8.96% Power Finance Corporation Ltd NCD	
	(MD 21/10/2019)	0.03
	9.32% Power Finance Corporation Ltd (MD 17/09/2019)	0.02
Ī	8.76% Power Finance Corpn. Ltd. NCD (MD 07/11/2019)	0.01
ľ	8.12% ONGC Mangalore Petrochemicals Limited NCD	0.01
	(MD 10/06/2019)	0.01
	Equity	23.70
	Reliance Industries Limited	2.43
H	Housing Development Finance Corporation	2.29
	HDFC Bank Limited	2.28

Equity	23.70
Reliance Industries Limited	2.43
Housing Development Finance Corporation	2.29
HDFC Bank Limited	2.28
ITC Limited	1.89
ICICI Bank Limited	1.61
Infosys Limited	1.34
Larsen & Toubro Limited	1.13
Asian Paints Limited	1.10
Tata Consultancy Services Limited	1.04
Kotak Mahindra Bank Limited	0.94
Hindustan Unilever Limited	0.93
State Bank of India	0.91
IndusInd Bank Limited	0.77
Axis Bank Limited	0.68
Mahindra & Mahindra Limited	0.58
Bajaj Finance Limited	0.51
GAIL (India) Limited	0.46
Lakshmi Vilas Bank Limited	0.44
Maruti Suzuki India Limited	0.44
Bajaj Auto Limited	0.38
NTPC Limited	0.37
Grasim Industries Limited	0.34
Oil And Natural Gas Corporation Limited	0.32
Dr Reddy Laboratories	0.25
Bharti Airtel Limited	0.23
6% Zee Entertainment Enterprises Ltd Cum Red Non Con	0.03
Pref Share	0.03
MMI Deposits CRI 0 & Others	5.01

MMI, Deposits, CBLO & Others	5.81
Aditya Birla Sun Life Liquid Fund - Growth	1.59
8.50% Corp Bank FD QTR Comp (MD 15/05/2019) (FV 1.01 Crs)	0.82
Cash & Cash Equivalent	3.40

Pensi	on N	louris	h Fund
1 01131	VII 1	toui is	ii i uiiu

Government Securities	36.65
8.33% GOI 2026 (MD 09/07/2026)	17.79
8.28% GOI 2027 (MD 21/09/2027)	7.08

9.95% Food Corporation Of India NCD (MD 07/03/2022)	5.96
8.30% GOI 2040 (MD 02/07/2040)	2.40
7.59% GOI 2026 (MD 11/01/2026)	2.23
8.24% GOI 2033 (MD 10/11/2033)	1.19
Corporate Debt	49.56
8.40% Nuclear Power Corp Of India Ltd (D) (MD 28/11/2028) SE	9.21
9.04% Rural Electrification Corpn. Ltd. NCD (MD 12/10/2019)	9.07
8.12% ONGC Mangalore Petrochemicals Limited NCD (MD 10/06/2019)	7.88
8.00% Reliance Jio Infocomm Limited NCD (MD 16/04/2023)	5.67
9.37% Power Finance Corporation Ltd NCD (MD 19/08/2024)	4.78
10.70% IRFC NCD (MD 11/09/2023)	3.76
8.90% Steel Authority Of India (MD 01/05/2019) Call Fr 01/05	3.37
9.15% Export Import Bank Of India NCD (MD 05/09/2022)	2.35
9.36% Power Finance Corpn. Ltd. NCD (MD 01/08/2021)	2.33
8.02% BPCL Ltd NCD (MD 11/03/2024)	1.13
8.49% NTPC Ltd Bonus NCD Part Redemption MD (25/03/2025) (FV)	0.01
Equity	10.05
HDEC Bank Limited	1 1 1

Equity	10.05
HDFC Bank Limited	1.11
Reliance Industries Limited	0.96
Housing Development Finance Corporation	0.77
ITC Limited	0.65
ICICI Bank Limited	0.62
Infosys Limited	0.53
Tata Consultancy Services Limited	0.43
Larsen & Toubro Limited	0.36
Axis Bank Limited	0.35
Kotak Mahindra Bank Limited	0.35
Bandhan Bank Ltd	0.26
Crompton Greaves Consumer Electricals Limited	0.26
Asian Paints Limited	0.25
Mahindra & Mahindra Limited	0.23
Marico Limited	0.21
State Bank of India	0.21
Dr Reddy Laboratories	0.19
ACC Limited	0.19
IndusInd Bank Limited	0.18
GAIL (India) Limited	0.18
Petronet LNG Limited	0.18
Bajaj Finserv Limited	0.16
Yes Bank Limited	0.15
Maruti Suzuki India Limited	0.13
Bharti Airtel Limited	0.12
Tech Mahindra Limited	0.11
Majesco Limited	0.11
Ambuja Cements Limited	0.11
S.P.Apparels Limited	0.11
NTPC Limited	0.11
Indian Oil Corporation Limited	0.10
Titan Company Limited	0.10
Ultratech Cement Limited	0.09
Welspun India Limited	0.05
Cyient Limited	0.05
Dabur India Limited	0.05
Persistent Systems Limited	0.05
6% Zee Entertainment Enterprises Ltd Cum Red Non Con	0.01
Pref Share	0.01
MMI, Deposits, CBLO & Others	3.75

Pret Snare	
MMI, Deposits, CBLO & Others	3.75
Reliance Liquid Fund-Growth Option	1.16
Cash & Cash Equivalent	2.59
Danaian Costath Found	

Pension Growth Fund	
Government Securities	27.25
7.59% GOI 2029 (MD 20/03/2029)	9.50
8.24% GOI 2033 (MD 10/11/2033)	6.65
8.83% GOI 2041 (MD 12/12/2041)	3.55
7.50% GOI 2034 (10.08.2034)	3.42
8.28% GOI 2027 (MD 21/09/2027)	1.18
8.30% GOI 2042 (MD 31/12/2042)	1.13
8.83% GOI 2023 (MD 25/11/2023)	1.04
6.01% GOI 2028 (MD 25/03/2028)	0.78
Corporate Debt	41.24

8.90% Steel Authority Of India (MD 01/05/2019) Call Fr 01/05	8.42
9.37% Power Finance Corporation Ltd NCD (MD 19/08/2024)	6.70
7.52% NHPC Ltd NCD SR-V2 STRRP A (MD 06/06/202	23) 5.85
HDFC Ltd. ZCB (MD 10/05/2021)Series P-010	5.40
9.24% LIC Housing Finance Ltd NCD (MD 30/09/202	4) 4.40
7.89% Can Fin Homes Ltd. NCD MD (18/05/2022) Se	eries 6 2.55
8.30% Rural Electrification Corpn. Ltd. NCD (MD 10/04/2025)	2.53
7.79% HDB Fin.Ser.Ltd NCD SR-A/1/104 Op 1 (MD 14/06/2019)	1.68
8.70% Power Finance Corporation Ltd. NCD (MD 14/05/2025)	1.29
8.51% NABARD NCD (MD 19/12/2033) Series LTIF 3	IC 1.29
9.70% L&T Infra Debt Fund Ltd NCD (MD 10/06/2024) Option	1.14
Equity	20.38
Reliance Industries Limited	2.14
UDEC Paply Limited	2.00

Equity	20.38
Reliance Industries Limited	2.14
HDFC Bank Limited	2.08
Housing Development Finance Corporation	1.69
Infosys Limited	1.31
Larsen & Toubro Limited	0.99
Asian Paints Limited	0.94
ICICI Bank Limited	0.92
Kotak Mahindra Bank Limited	0.89
Tata Consultancy Services Limited	0.80
ITC Limited	0.78
IndusInd Bank Limited	0.70
Axis Bank Limited	0.69
Nestle India Limited	0.60
Divis Laboratories Limited	0.50
Mahindra & Mahindra Limited	0.49
Hindustan Unilever Limited	0.48
Marico Limited	0.47
State Bank of India	0.42
Sun Pharmaceuticals Industries Limited	0.41
Maruti Suzuki India Limited	0.39
Delta Corp Limited	0.38
Tech Mahindra Limited	0.37
GAIL (India) Limited	0.28
NTPC Limited	0.24
Ambuja Cements Limited	0.24
Chambal Fertilisers N Chemicals Limited	0.22
Titan Company Limited	0.20
Grasim Industries Limited	0.17
Hindustan Petroleum Corporation Limited FV10	0.17
Yes Bank Limited	0.15
Coal India Limited	0.14
Tata Steel Limited	0.09
6% Zee Entertainment Enterprises Ltd Cum Red Non Con	0.00
Pref Share	0.02
Tata Steel Ltd Partly Paid Shares	0.001
MMI, Deposits, CBLO & Others	11.13

_	Cash & Cash Equivalent	6.18
	Pension Enrich Fund	
	Government Securities	24.78
	8.28% GOI 2027 (MD 21/09/2027)	9.80
	8.30% GOI 2042 (MD 31/12/2042)	4.81

4.17

0.79

4.56

9.75% State Bank Of Bikaner FD QTR Comp

Kotak Liquid Regular Plan Growth

7.59% GOI 2026 (MD 11/01/2026)

(MD 24/05/2019)

9.95% Food Corporation Of India NCD (MD 07/03/2022)	2.38
9.15% GOI 2024 (MD 14/11/2024)	1.63
8.60% GOI 2028 (MD 02/06/2028)	1.60
Corporate Debt	31.23
9.25% Power Grid Corporation Ltd NCD (MD 09/03/2027)	7.91
8.12% Export Import Bank Of India NCD (MD 25/04/2031) SR-T02	3.56
9.55% Hindalco Industries Ltd. NCD (MD 25/04/2022)	2.33
8.90% Steel Authority Of India (MD 01/05/2019) Call Fr 01/05	2.24
8.74% Mahindra Rural Housing Finance NCD (MD 05/08/2019)	1.87
9.37% Power Finance Corporation Ltd NCD (MD 19/08/2024)	1.59
8.51% NABARD NCD (MD 19/12/2033) Series LTIF 3C	1.53
8.40% Larsen & Toubro Ltd NCD (MD 24/09/2020)	1.51
8.05% NTPC Ltd NCD (MD 05/05/2026)-Series 60	1.48

10.70% IRFC NCD (MD 11/09/2023)	1.25
9.02% Rural Electrification Corpn. Ltd. NCD	0.94
(MD 19/11/2022)	0.94
8.72% Kotak Mahindra Bank Ltd NCD (MD 14/01/2022)	0.77
8.25% Indian Railway Fin Corp NCD (MD 28/02/2024)	0.76
8.49% L&T Infra Debt Fund Ltd NCD (MD 28/01/2025)	0.76
8.02% BPCL Ltd NCD (MD 11/03/2024)	0.75
8.50% Repco Home Finance Ltd NCD (MD 04/10/2019)	0.75
9.15% Export Import Bank Of India NCD (MD 05/09/2022)	0.63
9.70% L&T Infra Debt Fund Ltd NCD (MD 10/06/2024)	0.61
Option	0.01

Equity	34.85
HDFC Bank Limited	3.53
Reliance Industries Limited	3.12
ITC Limited	2.10
Housing Development Finance Corporation	1.95
Infosys Limited	1.92
ICICI Bank Limited	1.58
Larsen & Toubro Limited	1.30
Tata Consultancy Services Limited	1.22
Kotak Mahindra Bank Limited	1.11
Axis Bank Limited	0.94
Hindustan Unilever Limited	0.76
Mahindra & Mahindra Limited	0.75
Bajaj Finance Limited	0.73
State Bank of India	0.73
Delta Corp Limited	0.69
ACC Limited	0.56
Maruti Suzuki India Limited	0.54
Container Corporation Of India Limited	0.53
Future Retail Limited	0.52
IndusInd Bank Limited	0.50
Majesco Limited	0.48
Titan Company Limited	0.47
NTPC Limited	0.47
Divis Laboratories Limited	0.46
Asian Paints Limited	0.45
Nestle India Limited	0.43
Bandhan Bank Ltd	0.42
Fedral Bank Limited	0.41
Chambal Fertilisers N Chemicals Limited	0.39
Siemens Limited	0.39
Indian Hotels Co. Limited	0.39
Carborundum Universal Limited	0.38
Hindustan Petroleum Corporation Limited FV10	0.38
Tech Mahindra Limited	0.37
Marico Limited	0.36
GAIL (India) Limited	0.36
Hindalco Industries Limited	0.36
Dr Reddy Laboratories	0.35
Crompton Greaves Consumer Electricals Limited	0.34
ICICI Lombard General Insurance Company Limited	0.31
NCC Limited	0.30
Bajaj Finserv Limited	0.29
Cyient Limited	0.27
Zee Entertainment Enterprises Limited	0.26
Cipla Limited FV 2	0.25
Ambuja Cements Limited	0.23
Sonata Software Limited	0.15
6% Zee Entertainment Enterprises Ltd Cum Red Non Con	
Pref Share	0.02
MMI, Deposits, CBLO & Others	9.14

MMI, Deposits, CBLO & Others	9.14
Trep - 02 Apr 2019	1.89
Aditya Birla Sun Life Liquid Fund - Growth	1.17
SBI Liquid Fund - Regular Plan - Growth	0.75
UTI - Liquid Fund-Cash Plan-Inst Growth	0.75
Axis Liquid Fund - Growth Option	0.75
Sundaram Money Fund Regular Growth	0.75
Reliance Liquid Fund-Growth Option	0.75
Kotak Liquid Regular Plan Growth	0.75
Cash & Cash Equivalent	1.58

For any service related queries, please contact us:





care.lifeinsurance@adityabirlacapital.com



adityabirlasunlifeinsurance.com

Aditya Birla Sun Life Insurance Company Limited

(Formerly known as Birla Sun Life Insurance Company Limited)

Write to us at: Customer Service, Aditya Birla Sun Life Insurance Company Limited, G Corp Tech Park, 6th Floor, Kasar Wadavali, Ghodbunder Road, Thane - 400601.

Registered office: Aditya Birla Sun Life Insurance Company Limited, One Indiabulls Centre, Tower 1, 16th Floor, Jupiter Mill Compound, 841, Senapati Bapat Marg, Elphinstone Road, Mumbai - 400 013 Tel. No. +91 22 6723 9100 | CIN: U99999MH2000PLC128110 | Reg. No. 109



adityabirlacapital.com

All Rights Reserved. No part of this publication may be reproduced or transmitted in any form or by any means, electronic or mechanical, including photocopy, recording or any information storage and retrieval system, without permission in writing from Aditya Birla Sun Life Insurance Company Limited.