Individual fund factsheet

July 2017





Index

Birla Sun Life Insurance

Market Outlook	Pg 1
Fund Management Details	Pg 4
Investment Performance	Pg 5
Liquid Plus	Pg 6
Assure Fund	Pg 7
Income Advantage Fund	Pg 8
Income Advantage Guaranteed Fund	Pg 9
Protector Fund	Pg 10
Builder Fund	Pg 11
Balancer Fund	Pg 12
Enhancer Fund	Pg 13
Creator Fund	Pg 14
Magnifier Fund	Pg 15
Maximiser Fund	Pg 16
Maximiser Guaranteed Fund	Pg 17
Super 20 Fund	Pg 18
Multiplier Fund	Pg 19
Pure Equity Fund	Pg 20
Value & Momentum Fund	Pg 21
Capped Nifty Index Fund	Pg 22
Asset Allocation Fund	Pg 23
Platinum Plus I Fund	Pg 24
Platinum Plus II Fund	Pg 25
Platinum Plus III Fund	Pg 26
Platinum Plus IV Fund	Pg 27
Platinum Premier Fund	Pg 28
Platinum Advantage Fund	Pg 29
Foresight Single Pay Fund	Pg 30
Foresight 5 Pay Fund	Pg 31
Titanium I Fund	Pg 32
Titanium II Fund	Pg 33
Titanium III Fund	Pg 34
Pension Nourish Fund	Pg 35
Pension Growth Fund	Pg 36
Pension Enrich Fund	Pg 37
Annexure	Pg 38

Market Update



Economy Review

July 2017 was a key month in the history of Indian equity markets as Nifty crossed 10,000 levels for the first time in the history aided by inflows from domestic investors.

The key events in the month were -

1. Domestic factors –

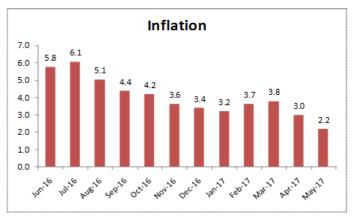
- **a.** Implementation of GST India's biggest tax reform, Goods and Services Tax (GST) replaced the indirect tax structure from 1 July 2017. The bill was passed in the parliament in August and was ratified by more than 50 per cent of states before being implemented.
- **b.** Change of alliances in Bihar Bihar Chief Minister resigned from his post due to differences with other parties in the grand alliance on corruption issues. A day later, he tied up with the ruling party at centre to form government in Bihar. This move makes the ruling party at centre, a part of 18 state governments which covers 70 per cent of country's population.
- c. Monsoon update As per data from Indian Met Department (IMD), rainfall has been 102% of long period average (LPA). The rainfall has been well distributed barring very few pockets in southern India.

2. Global factors -

a. Strong US jobs data – The US economy created more jobs which have increased the possibility of one more rate hike in the current year. Data showed that the non-farm payrolls jumped by 222,000 jobs in June, beating expectations for a 179,000 gain.

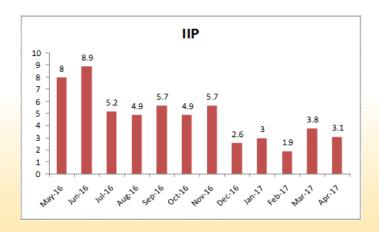
Domestic macro economic data was mixed.

Inflation (CPI) for June-17 was recorded at 1.5 per cent, lower than 2.2 per cent for the month of May-17 and lowest ever historically



Source: Tradingeconomics.com

On the economy front, IIP for May-17 grew by 1.7 per cent compared to 2.8 per cent in April-17.



Source: Tradingeconomics.com

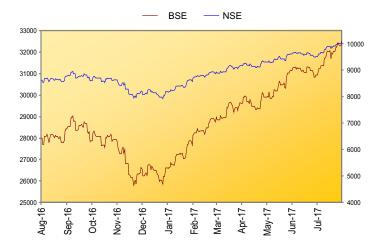
Market Update



Outlook for Equities

Sensex gained around 4.8% in the month of July. FIIs remained buyers in July. They bought \$393mn in the month. Cumulative they are net buyers of \$9.1bn in the current year. Domestic institutions remained net buyers for the month. They bought \$742mn in July taking their total YTD total to \$4bn.

At a 17.7 multiple of FY19 earnings, markets are trading slightly higher than their 15 year average. However, looking at the overall economic activates, investors in equity funds can expect significant gains in long-term.



INDEX	31-Jul-17	30-Jun-17	% Change
Nifty	10077.10	9520.90	5.84%
Sensex	32514.94	30921.61	5.15%
BSE 100	10432.76	9852.86	5.89%
Dow Jones	21891.12	21349.63	2.54%
Nikkei	19925.18	20033.43	-0.54%
Hang Seng	27323.99	25764.58	6.05%
Nasdaq	6348.12	6140.42	3.38%

Outlook for Debt

The 10 year government bond yield moved from 6.51 per cent to 6.47 per cent in the month.

We expect the 10 year G-sec yield to be in the range of 6.25 per cent to 6.5 per cent in the near term. The corporate bond yields are expected to maintain a spread of around 80 basis points on the upward side.



Key Indices	31-Jul-17	30-Jun-17	% Change
10 year G-Sec	6.47%	6.51%	-0.62%
5 Year G-Sec	6.56%	6.61%	-0.76%
91 Day T Bill	6.13%	6.29%	-2.61%
364 day T-Bill	6.24%	6.36%	-1.92%
Call Rates	5.88%	6.06%	-3.06%

Fund Management Details



Debt Fund	SFIN No	Fund Manager
Liquid Plus	ULIF02807/10/11BSLLIQPLUS109	Mr. Ajit Kumar PPB
Assure Fund	ULIF01008/07/05BSLIASSURE109	Mr. Ajit Kumar PPB
Income Advantage Fund	ULIF01507/08/08BSLIINCADV109	Mr. Ajit Kumar PPB
Income Advantage Guaranteed Fund	ULIF03127/08/13BSLIINADGT109	Mr. Ajit Kumar PPB

Balanced Fund	SFIN No	Fund Manager				
Dalarioca i aria	SI IIV IVO	Equity	Debt			
Protector Fund	ULIF00313/03/01BSLPROTECT109	Mr. Dhrumil Shah	Mr. Ajit Kumar PPB			
Builder Fund	ULIF00113/03/01BSLBUILDER109	Mr. Dhrumil Shah	Mr. Ajit Kumar PPB			
Balancer Fund	ULIF00931/05/05BSLBALANCE109	Mr. Sumit Poddar	Mr. Ajit Kumar PPB			
Enhancer Fund	ULIF00213/03/01BSLENHANCE109	Mr. Sameer Mistry	Mr. Ajit Kumar PPB			
Creator Fund	ULIF00704/02/04BSLCREATOR109	Mr. Dhrumil Shah	Mr. Ajit Kumar PPB			

Equity Fund	SFIN No	Fund Manager				
Equity I und	OF IN THE	Equity	Debt			
Magnifier Fund	ULIF00826/06/04BSLIIMAGNI109	Mr. Dhrumil Shah	Mr. Ajit Kumar PPB			
Maximiser Fund	ULIF01101/06/07BSLIINMAXI109	Mr. Sameer Mistry	-			
Maximiser Guaranteed Fund	ULIF03027/08/13BSLIMAXGT109	Mr. Sameer Mistry	-			
Super 20 Fund	ULIF01723/06/09BSLSUPER20109	Mr. Sameer Mistry	-			
Multiplier Fund	ULIF01217/10/07BSLINMULTI109	Mr. Dhrumil Shah	-			
Pure Equity Fund	ULIF02707/10/11BSLIPUREEQ109	Mr. Trilok Agarwal	-			
Value & Momentum Fund	ULIF02907/10/11BSLIVALUEM109	Mr. Sumit poddar	-			
Capped Nifty Index Fund	ULIF03530/10/14BSLICNFIDX109	Mr. Trilok Agarwal	-			

Asset allocation fund	SFIN No	Fund Manager				
7 1000t anotation fanta	Of IIV IVO	Equity	Debt			
Asset Allocation Fund	ULIF03430/10/14BSLIASTALC109	Mr. Trilok Agarwal	Mr. Ajit Kumar PPB			

Pension Funds	SFIN No	Fund Manager				
rension runus	Of IIV IVO	Equity	Debt			
Pension Nourish Fund	ULIF00604/03/03BSLNOURISH109	Mr. Sumit Poddar	Mr. Ajit Kumar PPB			
Pension Growth Fund	ULIF00504/03/03BSLIGROWTH109	Mr. Sumit Poddar	Mr. Ajit Kumar PPB			
Pension Enrich Fund	ULIF00404/03/03BSLIENRICH109	Mr. Dhrumil Shah	Mr. Ajit Kumar PPB			

Guaranteed NAV Funds	SFIN No	Fund Manager				
Cuaranteca NAV Tunus	Of IIV IVO	Equity	Debt			
Platinum Plus I Fund	ULIF01325/02/08BSLIIPLAT1109	Mr. Sumit Poddar	Mr. Ajit Kumar PPB			
Platinum Plus II Fund	ULIF01425/02/08BSLIIPLAT2109	Mr. Trilok Agarwal	Mr. Ajit Kumar PPB			
Platinum Plus III Fund	ULIF01628/04/09BSLIIPLAT3109	Mr. Trilok Agarwal	Mr. Ajit Kumar PPB			
Platinum Plus IV Fund	ULIF01816/09/09BSLIIPLAT4109	Mr. Trilok Agarwal	Mr. Ajit Kumar PPB			
Platinum Premier Fund	ULIF02203/02/10BSLPLATPR1109	Mr. Sumit Poddar	Mr. Ajit Kumar PPB			
Platinum Advantage Fund	ULIF02408/09/10BSLPLATADV109	Mr. Sumit Poddar	Mr. Ajit Kumar PPB			
Foresight Single Pay Fund	ULIF02610/02/11BSLFSITSP1109	Mr. Dhrumil Shah	Mr. Ajit Kumar PPB			
Foresight 5 Pay Fund	ULIF02510/02/11BSLFSIT5P1109	Mr. Dhrumil Shah	Mr. Ajit Kumar PPB			
Titanium I Fund	ULIF01911/12/09BSLITITAN1109	Mr. Sumit Poddar	Mr. Ajit Kumar PPB			
Titanium II Fund	ULIF02011/12/09BSLITITAN2109	Mr. Sumit Poddar	Mr. Ajit Kumar PPB			
Titanium III Fund	ULIF02111/12/09BSLITITAN3109	Mr. Sumit Poddar	Mr. Ajit Kumar PPB			

Fund Manager	No. of Funds Managed									
i una manager	Debt Fund	Debt Fund Balanced Fund		Asset allocation fund	Guaranteed NAV Fund	Pension Fund				
Mr. Ajit Kumar PPB	4	5	1	1	11	3				
Mr. Dhrumil Shah	-	3	2	-	2	1				
Mr. Sumit Poddar	-	1	1	-	6	2				
Mr. Sameer Mistry	-	1	3	-	-	-				
Mr. Trilok Agarwal	-	-	2	1	3	-				

Performance at a glance as on 31st July 2017



Returns	Period	Liqu Plu		BM Assure		CUITA RIM		Income Advanta	EM.		Income Advantage Guaranteed	Protector	ВМ
	1 month	0.58	3	0.48	0.84	0.1	71	0.83		0.81	0.85	1.27	1.33
	3 months	1.68	3	1.43	2.32	2.	16	3.91		3.05	3.35	3.67	3.67
Absolute	6 months	3.23	3	2.76	3.41	2.9	95	2.45		2.79	2.80	4.50	4.20
	1 Year	7.00)	5.64	7.72	7.5	20	8.47		8.14	8.02	9.78	9.26
	2 Years	7.20)	6.11	8.03	7.0	65	9.94		8.76	9.16	9.96	9.11
	3 Years	7.48	3	6.58	8.28	7.9	92	10.47		9.12	9.64	10.67	9.37
CAGR	4 Years	7.81		7.17	8.70	8.3	30	9.99		9.03	-	10.99	9.78
	5 Years	7.87	,	7.14	8.69	7.9	97	9.37	37 8.3		-	9.96	8.98
	Since Inception	7.74	ļ	7.24	9.06	7.	17	10.52	7.90		9.97	8.78	7.75
Returns	Period	Builder	ВМ	Bala	ancer	ВМ	Enha	ancer	ВМ	Creat	or BM	Magnifier	BM
	1 month	1.75	1.81	1.8	30 2	03	2.1	9 :	2.27	2.97	3.25	4.36	4.9
Absolute	3 months	3.79	4.08	4.4	13 4	21	4.6	62 ·	1.41	4.27	5.24	5.93	6.5
Absolute	6 months	5.87	5.61	6.8	36 6	18	7.8	37	6.89	10.28	9.79	16.95	14.9
	1 Year	11.73	10.07	7 11	.03 10	.16	11.	.99 1	0.55	14.43	12.11	18.80	14.4
	2 Years	10.94	9.16	; 10	.38 8	87	10.	.09	3.88	10.55	8.87	10.09	8.09
	3 Years	11.80	9.43	11	.30 9	14	10.	.70	9.15	12.00	9.16	11.96	8.40
	3 Teals	11.00				.36	12.	14 1	0.65	14.70	11.76	17.29	13.3
CAGR	4 Years	12.60	10.38	g 12	.70 10	.30	12.	. 14 1	0.03	14.70	11.70	17.20	13.3
CAGR			10.38 9.51			46			9.72	12.98			12.1

Returns	Period	Maximiser	ВМ	Maximiser Guaranteed	Super 20	ВМ	Multiplier	ВМ	Pure Equity	Value Momentum	ВМ	Capped Nifty Index	Asset Allocation
	1 month	4.87	5.21	4.63	4.64	4.55	5.23	3.90	3.69	3.98	5.21	5.29	2.31
Absolute	3 months	6.19	6.84	5.23	5.37	7.55	3.07	1.92	2.63	1.19	6.84	7.44	4.83
	6 months	18.47	15.70	17.03	17.43	15.21	19.44	17.48	16.36	12.53	15.70	15.95	9.54
	1 Year	19.51	14.96	16.15	17.78	13.28	25.00	21.61	18.51	27.83	14.96	15.03	14.94
CAGR	2 Years	9.10	7.99	9.16	7.95	5.98	17.78	13.61	11.53	17.19	7.98	-	-
	3 Years	11.71	8.37	10.62	9.60	6.33	23.11	16.66	16.89	16.60	8.37	-	-
	4 Years	18.31	13.83	-	15.63	11.69	32.13	24.24	22.83	26.32	13.82	-	-
	5 Years	15.29	12.53	-	14.38	11.40	23.97	17.92	20.64	18.75	12.53	-	-
	Since Inception	10.15	7.88	14.78	12.27	9.12	13.00	8.23	19.48	17.23	11.73	13.61	15.16

Fund Name			SFIN				
T did ivallic	Weightage	Index	Weightage	Index	Weightage	Index	OI IIV
Liquid Plus	-	-	-	-	100%	Crisil Liquid Fund Index	ULIF02807/10/11BSLLIQPLUS109
Assure	-	-	100%	Crisil Short Term Bond Fund Index	-	-	ULIF01008/07/05BSLIASSURE109
Income Advantage	-	-	80%	Crisil Composite Bond Fund Index	20%	Crisil Liquid Fund Index	ULIF01507/08/08BSLIINCADV109
Income Advantage Guaranteed	-	-	-	-	-	-	ULIF03127/08/13BSLIINADGT109
Protector	10%	BSE 100	80%	Crisil Composite Bond Fund Index	10%	Crisil Liquid Fund Index	ULIF00313/03/01BSLPROTECT109
Builder	20%	BSE 100	70%	Crisil Composite Bond Fund Index	10%	Crisil Liquid Fund Index	ULIF00113/03/01BSLBUILDER109
Balancer	25%	BSE 100	65%	Crisil Composite Bond Fund Index	10%	Crisil Liquid Fund Index	ULIF00931/05/05BSLBALANCE109
Enhancer	30%	BSE 100	60%	Crisil Composite Bond Fund Index	10%	Crisil Liquid Fund Index	ULIF00213/03/01BSLENHANCE109
Creator	50%	BSE 100	40%	Crisil Composite Bond Fund Index	10%	Crisil Liquid Fund Index	ULIF00704/02/04BSLCREATOR109
Magnifier	85%	BSE 100	-	-	15%	Crisil Liquid Fund Index	ULIF00826/06/04BSLIIMAGNI109
Maximiser	90%	BSE 100	-	-	10%	Crisil Liquid Fund Index	ULIF01101/06/07BSLIINMAXI109
Maximiser Guaranteed	-	-	-	-	-	-	ULIF03027/08/13BSLIMAXGT109
Super 20	90%	BSE Sensex	-	-	10%	Crisil Liquid Fund Index	ULIF01723/06/09BSLSUPER20109
Multiplier	90%	Nifty Free Float Midcap 100	-	-	10%	Crisil Liquid Fund Index	ULIF01217/10/07BSLINMULTI109
Pure Equity	-	-	-	-	-	-	ULIF02707/10/11BSLIPUREEQ109
Value & Momentum	90%	BSE 100	-	-	10%	Crisil Liquid Fund Index	ULIF02907/10/11BSLIVALUEM109
Asset Allocation	-	-	-	-	-	-	ULIF03430/10/14BSLIASTALC109
Capped Nifty Index	-	-	-	-	-	-	ULIF03530/10/14BSLICNFIDX109

Disclaimer:
This document is issued by BSLI. While all reasonable care has been taken in preparing this document, no responsibility or liability is accepted for errors of fact or for any opinion expressed herein. This document is for information purposes only. It does not constitute any offer, recommendation or solicitation to any person to enter into any transaction or adopt any investment strategy, nor does it constitute any prediction of likely future movements in NAVs. Past performance is not necessarily indicative of future performance. We have reviewed the report, and in so far as it includes current or historical information, it is believed to be reliable though its accuracy or completeness cannot be quaranteed. Neither Birla Sun Life Insurance Company Limited, nor any person connected with it, accepts any liability arising from the use of this document. You are advised to make your own independent judgment with respect to any matter contained herein. The investment risk in investment portfolio is borne by the policyholder. The name of the funds do not in any way indicate their quality, future prospects or returns. The premium paid in unit linked life insurance policies are subject to investment risk associated with capital markets and the unit price of the units may go up or down based on the performance of investment fund and factors influencing the capital market and the policyholder is responsible for his/her decisions Insurance is the subject matter of solicitation.

**REWARE CS PLIBIOLIS PHONE CALLS AND EXCITIOLIS (ERBALDILLENT ENDA carifies to public that IRDA or its officials do not involve inactivities like sale of any kind of insurance or financial.

BEWARE OF SPURIOUS PHONE CALLS AND FICTITIOUS/FRAUDULENT OFFERS: IRDA clarifies to public that IRDA or its officials do not involve inactivities like sale of any kind of insurance or financial products nor invest premiums. IRDA does not announce any bonus. Public receiving such phone calls are requested to lodge a police complaint along with details of phone call, number.

Performance at a glance as on 31st July 2017



Guaranteed I	Nav Funds				Fig	ures in percentage (%)
Returns	Period	Platinum Plus	Platinum Plus II	Platinum Plus III	Platinum Plus IV	Platinum Premier
	1 month	2.59	2.78	2.81	2.82	2.66
Absolute	3 months	4.07	4.31	4.40	4.47	4.31
Absolute	6 months	8.20	8.47	8.47	8.35	8.46
	1 Year	10.34	10.65	10.72	10.69	10.61
	2 Years	7.18	6.62	6.47	6.28	6.03
	3 Years	8.87	8.86	8.71	8.63	8.34
CAGR	4 Years	13.19	13.62	13.55	13.72	13.74
	5 Years	11.77	12.11	12.35	12.33	12.51
	Since Inception	7.34	12.23	9.77	8.63	9.01

Returns	Period	Platinum Advantage	Foresight - Single Pay	Foresight - 5 Pay	Titanium I	Titanium II	Titanium III
	1 month	2.88	3.12	2.85	3.41	3.52	3.69
Absolute	3 months	4.68	4.98	4.78	5.16	5.38	5.55
Absolute	6 months	9.39	10.26	8.81	10.14	10.48	11.39
	1 Year	11.14	12.11	11.20	11.85	11.78	12.62
	2 Years	6.36	6.50	7.16	7.34	7.30	7.85
	3 Years	8.62	8.30	8.65	9.60	9.52	9.97
CAGR	4 Years	14.67	14.03	12.34	14.32	14.17	13.36
	5 Years	13.40	13.19	11.38	12.83	12.69	11.94
	Since Inception	7.98	9.62	8.15	9.27	9.22	7.99

Figures in percentage (%) **Pension Funds**

Returns	Period	Pension - Nourish	BM	Pension Growth	ВМ	Pension - Enrich	ВМ
	1 month	1.35	1.33	1.84	1.81	2.47	2.52
Absolute	3 months	3.95	3.67	4.81	4.08	4.13	4.62
Absolute	6 months	4.38	4.20	6.51	5.61	8.36	7.61
	1 Year	9.79	9.26	11.88	10.07	14.33	10.94
	2 Years	9.92	9.11	11.14	9.16	11.94	8.88
	3 Years	10.74	9.37	11.61	9.43	12.73	9.16
CAGR	4 Years	10.93	9.78	12.53	10.38	14.17	10.94
	5 Years	9.90	8.98	11.30	9.51	12.44	9.97
	Since Inception	8.65	7.72	10.56	8.85	12.04	10.30

Fund Name Benchmark Composition						SFIN	
i una mame	Weightage	Index	Weightage	Index	Weightage	Index	OI IIV
Platinum Plus I	-	-	-	-	-	-	ULIF01325/02/08BSLIIPLAT1109
Platinum Plus II	-	-	-	-	-	-	ULIF01425/02/08BSLIIPLAT2109
Platinum Plus III	-	-	-	-	-	-	ULIF01628/04/09BSLIIPLAT3109
Platinum Plus IV	-	-	-	-	-	-	ULIF01816/09/09BSLIIPLAT4109
Platinum Premier	-	-	-	-	-	-	ULIF02203/02/10BSLPLATPR1109
Platinum Advantage	-	-	-	-	-	-	ULIF02408/09/10BSLPLATADV109
Foresight - Single Pay	-	-	-	-	-	-	ULIF02610/02/11BSLFSITSP1109
Foresight - 5 Pay	-	-	-	-	-	-	ULIF02510/02/11BSLFSIT5P1109
Titanium I	-	-	-	-	-	-	ULIF01911/12/09BSLITITAN1109
Titanium II	-	-	-	-	-	-	ULIF02011/12/09BSLITITAN2109
Titanium III	-	-	-	-	-	-	ULIF02111/12/09BSLITITAN3109
Pension Nourish	10%	BSE 100	80%	Crisil Composite Bond Fund Index	10%	Crisil Liquid Fund Index	ULIF00604/03/03BSLNOURISH109
Pension Growth	20%	BSE 100	70%	Crisil Composite Bond Fund Index	10%	Crisil Liquid Fund Index	ULIF00504/03/03BSLIGROWTH109
Pension Enrich	35%	BSE 100	55%	Crisil Composite Bond Fund Index	10%	Crisil Liquid Fund Index	ULIF00404/03/03BSLIENRICH109

This document is issued by BSLI. While all reasonable care has been taken in preparing this document, no responsibility or liability is accepted for errors of fact or for any opinion expressed herein. This document is for information purposes only. It does not constitute any offer, recommendation or solicitation to any person to enter into any transaction or adopt any investment strategy, nor does it constitute any prediction of likely future movements in NAVs. Past performance is not necessarily indicative of future performance. We have reviewed the report, and in so far as it includes current or historical information, it is believed to be reliable though its accuracy or completeness cannot be guaranteed. Neither Birla Sun Life Insurance Company Limited, nor any person connected with it, accepts any liability arising from the use of this document. You are advised to make your own independent judgment with respect to any matter contained herein. The investment risk in investment portfolio is borne by the policyholder. The name of the funds do not in any way indicate their quality, future prospects or returns. The premium paid in unit linked life insurance policies are subject to investment risk associated with capital markets and the unit price of the units may go up or down based on the performance of investment fund and factors influencing the capital market and the policyholder is responsible for his/her decisions Insurance is the subject matter of solicitation.

BEWARE OF SPURIOUS PHONE CALLS AND FICTITIOUS/FRAUDULENT OFFERS: IRDA clarifies to public that IRDA or its officials do not involve inactivities like sale of any kind of insurance or financial products nor invest premiums. IRDA does not announce any bonus. Public receiving such phone calls are requested to lodge a police complaint along with details of phone call, number.

Liquid Plus

SFIN No.ULIF02807/10/11BSLLIQPLUS109



About The Fund Date of Inception: 09-Mar-12

OBJECTIVE: To provide superior risk-adjusted returns with low volatility at a high level of safety and liquidity through investments in high quality short term fixed income instruments – upto one year maturity.

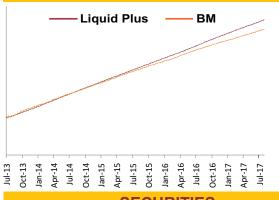
STRATEGY: Fund will invest in high quality short-term fixed income instruments – upto one year maturity. The endeavour will be to optimize returns while providing liquidity and safety with very low risk profile.

NAV as on 31st July 2017: ₹ 14.9568

BENCHMARK: Crisil Liquid Fund Index

Asset held as on 31st July 2017: ₹ 109.89 Cr

FUND MANAGER: Mr. Ajit Kumar PPB



SECURITIES

GOVERNMENT SECURITIES

Government Of India 2017

CORPORATE DEBT

9.43% Indian Railway Finance Corpn. Ltd. 2018
NABARD 2018
8.95% Power Finance Corpn. Ltd. 2018
9.4% Vedanta Limited 2022
8.35% Petronet LNG Ltd. 2018
7.93% Power Grid Corpn. Of India Ltd. 2018
8.9% Steel Authority Of India Ltd. 2019
8.6% LIC Housing Finance Ltd. 2018
9.64% Power Grid Corpn. Of India Ltd. 2018
9.75% LIC Housing Finance Ltd. 2018
Other Corporate Debt

MMI, Deposits, CBLO & Others

Holding

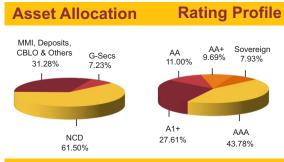
7.23%

7.23%

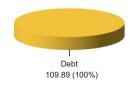
61.50%

9.31%
7.35%
7.28%
5.48%
4.59%
4.59%
4.55%
3.50%
3.26%
2.78%
8.81%

31.28%



AUM (in Cr)



Maturity (in years)	0.60
Viold to Moturity	7.400/
Yield to Maturity	7.12%

Modified Duration 0.40

Maturity Profile



Fund Update:

The average maturity of the fund has remain constant at $0.60\,\mathrm{years}$ on a MOM basis.

Liquid plus fund continues to be predominantly invested in highest rated fixed income instruments.

Assure Fund

SFIN No.ULIF01008/07/05BSLIASSURE109



About The Fund Date of Inception: 12-Sep-05

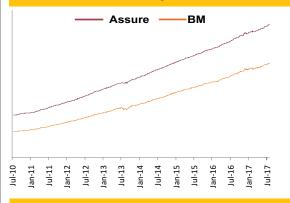
OBJECTIVE: To provide capital conservation at a high level of safety and liquidity through judicious investments in high quality short-term debt. **STRATEGY:** To generate better return with low level of risk through investment into fixed interest securities having short-term maturity profile.


NAV as on 31st July 2017: ₹ 28.0322

BENCHMARK: Crisil Short Term Bond Fund Index

Asset held as on 31st July 2017: ₹ 172.92 Cr







SECURITIES

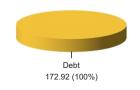
Holding

77.64%

CORPORATE DEBT

7.48% Gruh Finance Ltd. 2019	5.82%
7.55% Tube Investments Of India Ltd. 2020	5.80%
9.81% Power Finance Corpn. Ltd. 2018	5.55%
8.12% ONGC Mangalore Petrochemicals Limited 2019	3.53%
8.4% Larsen & Toubro Ltd. 2020	3.00%
8.37% Rural Electrification Corpn. Ltd. 2020	3.00%
8.4% Power Grid Corpn. Of India Ltd. 2020	3.00%
8.5% NHPC Ltd. 2019	2.98%
8.13% Power Grid Corpn. Of India Ltd. 2020	2.98%
9.13% Cholamandalam Investment And Finance Co. Ltd. 2019	2.96%
Other Corporate Debt	39.03%

AUM (in Cr)



Maturity (in years)	1.99

Yield to Maturity

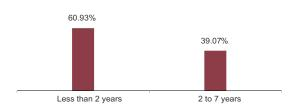
Modified Duration 1.60

7.35%

MMI, Deposits, CBLO & Others

22.36%

Maturity Profile



Fund Update:

The average maturity of the fund has decreased to 1.99 years from 2.10 years on a MOM basis.

Assure fund continues to be predominantly invested in highest rated fixed income instruments.

Income Advantage Fund

SFIN No.ULIF01507/08/08BSLIINCADV109



About The Fund Date of Inception: 22-Aug-08

OBJECTIVE: To provide capital preservation and regular income, at a high level of safety over a medium term horizon by investing in high quality debt instruments.

STRATEGY: To actively manage the fund by building a portfolio of fixed income instruments with medium term duration. The fund will invest in government securities, high rated corporate bonds, high quality money market instruments and other fixed income securities. The quality of the assets purchased would aim to minimize the credit risk and liquidity risk of the portfolio. The fund will maintain reasonable level of liquidity.

FUND MANAGER: Mr. Ajit Kumar PPB

NAV as on 31st July 2017: ₹ 24.4772

BENCHMARK: Crisil Composite Bond Fund Index & Crisil Liquid Fund Index

Asset held as on 31st July 2017: ₹ 675.03 Cr

— Income Advantage — BM

Jan-14

Tata Motors Finance Ltd. 2019

Other Corporate Debt

SECURITIES GOVERNMENT SECURITIES 6.79% Government Of India 2029 7.61% Government Of India 2030 6.97% Government Of India 2026 8.17% Government Of India 2044 8.24% Government Of India 2033 8.21% State Government Of Rajasthan 2026 6.57% Government Of India 2033 8.13% Government Of India 2045 6.79% Government Of India 2027 6.62% Government Of India 2051 Other Government Securities **CORPORATE DEBT** 8.05% NTPC Ltd. 2026 8.25% Tata Sons Ltd. 2022 8.85% Tata Capital Financial Services Limited 2019 8.12% ONGC Mangalore Petrochemicals Limited 2019 9.6% Hindalco Industries Ltd. 2022 8.45% Housing Development Finance Corpn. Ltd. 2026 8.2% Power Grid Corpn. Of India Ltd. 2025 8.72% Kotak Mahindra Bank Ltd. 2022 8.75% Housing Development Finance Corpn. Ltd. 2021

MMI, Deposits, CBLO & Others

3.60%
2.15%
1.52%
1.39%
2.13%
49.01%
2.33%
2.28%
2.27%
1.73%
1.60%
1.57%
1.56%
1.55%
1.54%
1.52%
31.06%
9.24%

Holding

41.75%

7.42%

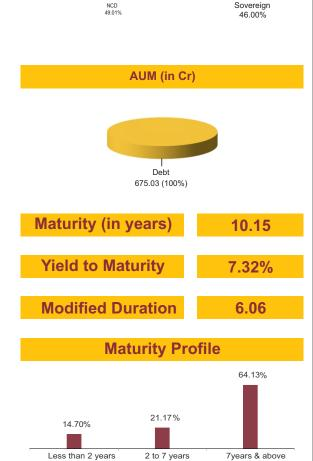
5.46%

5.28%

4.65%

4.25%

3.91%



Fund Update:

Exposure to G-secs has decreased to 41.75% from 42.62% and MMI has increased to 9.24% from 8.39% on a MOM basis.

Income Advantage fund continues to be predominantly invested in highest rated fixed income instruments.

Income Advantage Guaranteed Fund

SFIN No.ULIF03127/08/13BSLIINADGT109



About The Fund Date of Inception: 01-Jan-14

OBJECTIVE: To provide capital preservation and regular income, at a high level of safety over a medium term horizon by investing in high quality debt instruments.

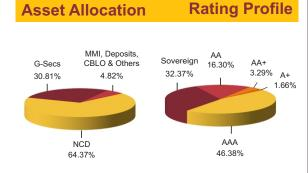
STRATEGY: To actively manage the fund by building a portfolio of fixed income instruments with medium term duration. The fund will invest in government securities, high rated corporate bonds, high quality money market instruments and other fixed income securities. The quality of the assets purchased would aim to minimize the credit risk and liquidity risk of the portfolio. The fund will maintain reasonable level of liquidity.

NAV as on 31st July 2017: ₹ 14.0539

Asset held as on 31s	st July	/ 2017 : ₹ 1	30.44 Cr
----------------------	---------	---------------------	----------

FUND MANAGER: Mr. Ajit Kumar PPB

SECURITIES	Holding
GOVERNMENT SECURITIES	30.81%
7.35% Government Of India 2024	7.91%
8.17% Government Of India 2044	4.53%
7.61% Government Of India 2030	4.04%
8.83% Government Of India 2041	3.63%
7.59% Government Of India 2029	3.61%
8.79% Government Of India 2021	2.81%
8.6% Government Of India 2028	1.71%
8.13% Government Of India 2045	1.71%
8.3% Government Of India 2040	0.86%
CORPORATE DEBT	64.37%
8.12% Export Import Bank Of India 2031	4.08%
7.89% Can Fin Homes Ltd. 2022	3.89%
8.5% Repco Home Finance Ltd 2019	3.86%
7.63% PNB Housing Finance Limited 2020	3.85%
7.55% Tube Investments Of India Ltd. 2020	3.84%
8.14% Nuclear Power Corpn. Of India Ltd. 2026	3.26%
8.13% Power Grid Corpn. Of India Ltd. 2022	3.19%
9.2% Cholamandalam Investment And Finance Co. Ltd. 2019	3.14%
8.72% Kotak Mahindra Bank Ltd. 2022	2.41%
9.13% Cholamandalam Investment And Finance Co. Ltd. 2019	2.35%
Other Corporate Debt	30.50%
MMI, Deposits, CBLO & Others	4.82%



AUM (in Cr)



Maturity (in years)	8.19

Yield to Maturity 8.18%

Modified Duration 4.94



Fund Update:

Exposure to G-secs has increased to 30.81% from 27.65% and MMI has decreased to 4.82% from 5.48% on a MOM basis.

Income Advantage Guaranteed fund continues to be predominantly invested in highest rated fixed income instruments.



Rating Profile

About The Fund

Date of Inception: 22-Mar-01

OBJECTIVE: To generate consistent returns through active management of a fixed income portfolio and focus on creating a long-term equity portfolio, which will enhance the yield of the composite portfolio with minimum risk appetite.

STRATEGY: To invest in fixed income securities with marginal exposure to equity up to 10% at low level of risk. This investment fund is suitable for those who want to preserve their capital and earn a steady return on investment through higher exposure to debt securities.

AUM (in Cr)

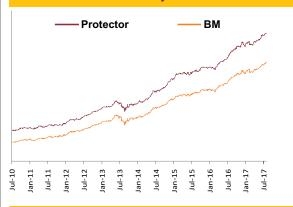
NAV as on 31st July 2017: ₹ 39.6721

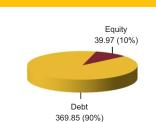
BENCHMARK: BSE 100, Crisil Composite Bond Fund Index & Crisil Liquid Fund Index

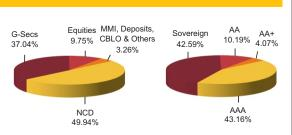
Asset Allocation

Asset held as on 31st July 2017: ₹ 409.82 Cr

FUND MANAGER: Mr. Dhrumil Shah (Equity), Mr. Ajit Kumar PPB (Debt)








SECURITIES

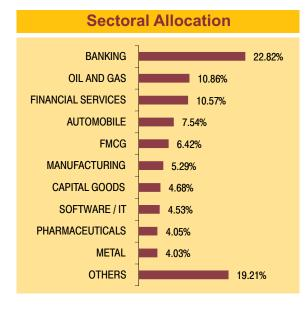
Holding

GOVERNMENT SECURITIES	37.04%	
overnment Of India 2030	9.16%	

1.00%	Government Of India	2030
7.59%	Government Of India	2029
7.59%	Government Of India	2026
8.33%	Government Of India	2026
9.23%	Government Of India	2043
8.28%	Government Of India	2027
8.24%	Government Of India	2027
7.95%	Government Of India	2032
8.3% (Government Of India 2	2042
8.6% (Government Of India 2	2028
Other 0	Government Securities	

7 000/ 04





CORPORATE DEBT

2% Tata Steel Ltd. 2022

9.57% Indian Railway Finance Corpn. Ltd. 2021 10.85% Rural Electrification Corpn. Ltd. 2018 8.9% Steel Authority Of India Ltd. 2019

8.51% India Infradebt Ltd 2021 8.7% Sundaram Finance Ltd. 2017

9.25% Power Grid Corpn. Of India Ltd. 2027 9.61% Power Finance Corpn. Ltd. 2021

9.25% Power Grid Corpn. Of India Ltd. 2021

9.4% Rural Electrification Corpn. Ltd. 2021 Other Corporate Debt

3.34%
2.66%
2.29%
1.95%
1.76%
1.54%
1.38%
1.32%
1.32%

49.94%

1.32% 31.06%



Maturity Profile

34.72%

2 to 7 years

49.59%

7years & above

EQUITY

Housing Development Finance Corpn. Ltd.

Reliance Industries Ltd.

Maruti Suzuki India Ltd.

Indusind Bank Ltd. HDFC Bank Ltd.

ICICI Bank Ltd.

Larsen & Toubro Ltd.

Infosys Ltd.

ITC I td.

Kotak Mahindra Bank Ltd.

Other Equity

MMI, Deposits, CBLO & Others

9.75% 0.56% 0.50% 0.49% 0.45% 0.42% 0.40% 0.36% 0.35% 0.32% 0.24% 5.68%

Less than 2 years **Fund Update:**

15.69%

Exposure to G-secs has slightly decreased to 37.04% from 37.10% and MMI has slightly decreased to 3.26% from 3.33% on a MOM basis.

Protector fund continues to be predominantly invested in highest rated fixed income instruments.

3.26%



About The Fund

Date of Inception: 22-Mar-01

OBJECTIVE: To build capital and generate better returns at moderate level of risk, over a medium or long-term period through a balance of investments in equity and debt.

STRATEGY: To generate better returns with moderate level of risk through active management of a fixed income portfolio and focus on creating a long-term equity portfolio, which will enhance the yield of the composite portfolio with low level of risk appetite.

NAV as on 31st July 2017: ₹ 51.8915

BENCHMARK: BSE 100, Crisil Composite Bond Fund Index & Crisil Liquid Fund Index

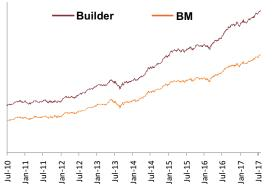
Asset held as on 31st July 2017: ₹ 289.71 Cr

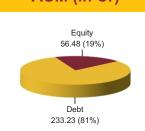
FUND MANAGER: Mr. Dhrumil Shah (Equity), Mr. Ajit Kumar PPB (Debt)

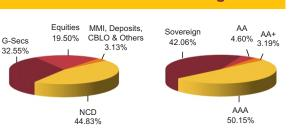
AUM (in Cr)

Asset Allocation

Rating Profile



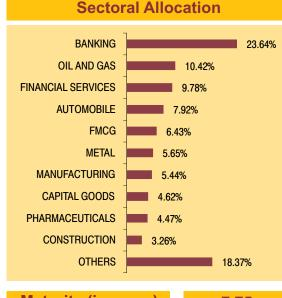




	SECURITIES
	GOVERNMENT SECURITIES
8.28%	Government Of India 2027
7.59%	Government Of India 2026
6.97%	Government Of India 2026
8.17%	Government Of India 2044
7.88%	Government Of India 2030
8.32%	Government Of India 2032
8.79%	Government Of India 2021
7.95%	Government Of India 2032
8.3% (Government Of India 2040
8.08%	Government Of India 2022
Other (Povernment Securities

J
32.55%
6.13%
5.43%
4.92%
3.85%
3.70%
2.97%
1.68%
1.59%
1.26%
0.91%
0.10%
44.83%
3.32%

Holdina



CORPORATE DEBI
8.76% HDB Financial Services Ltd 2017
9.25% Power Grid Corpn. Of India Ltd. 2027
8.65% Rural Electrification Corpn. Ltd. 2019
9.81% Power Finance Corpn. Ltd. 2018
8.5% Indian Railway Finance Corpn. Ltd. 2020
8.85% Axis Bank Ltd. 2024
8.12% Export Import Bank Of India 2031
8.5% NHPC Ltd. 2022
8.65% India Infradebt Ltd 2020
Tata Motors Finance Ltd. 2019
Other Corporate Debt
FOULTV

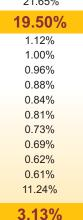
44.83%	
3.32%	
3.13%	
2.90%	
2.85%	
1.91%	
1.86%	
1.84%	
1.83%	
1.78%	
1.77%	
21.65%	
19.50%	
1.12%	



Other Corporate Debt	
EQUITY	
Housing Development Finance Corpn. Ltd.	
ITC Ltd.	
Reliance Industries Ltd.	
Maruti Suzuki India Ltd.	
Indusind Bank Ltd.	
HDFC Bank Ltd.	
ICICI Bank Ltd.	
Larsen & Toubro Ltd.	
Infosys Ltd.	

Kotak Mahindra Bank Ltd.

Other Equity





Fund Update: Exposure to NCD has slightly increased to 44.83% from 44.75% and MMI has slightly decreased to 3.13% from 3.63% on a MOM basis.

Builder fund continues to be predominantly invested in highest rated fixed income instruments.

MMI, Deposits, CBLO & Others

Balancer Fund

SFIN No.ULIF00931/05/05BSLBALANCE109



Date of Inception: 18-Jul-05 **About The Fund**

OBJECTIVE: The objective of this investment fund is to achieve value creation of the policyholder at an average risk level over medium to longterm period.

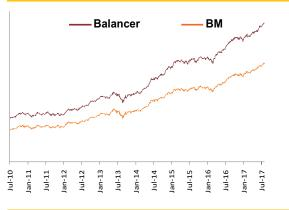
STRATEGY: The strategy is to invest predominantly in debt securities with an additional exposure to equity, maintaining medium term duration profile of the portfolio.

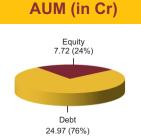
NAV as on 31st July 2017: ₹ 33.0620

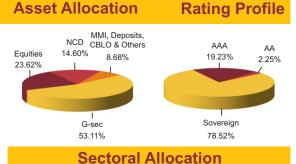
BENCHMARK: BSE 100, Crisil Composite Bond Fund Index & Crisil Liquid Fund Index

Asset held as on 31st July 2017: ₹ 32.69 Cr

FUND MANAGER: Mr. Sumit Poddar (Equity), Mr. Ajit Kumar (Debt)







SECURITIES

GOVERNMENT SECURITIES


8.17% Government Of India 2044
8.33% Government Of India 2026
8.97% Government Of India 2030
8.2% Government Of India 2022
8.6% Government Of India 2028
7.95% Government Of India 2032
5.64% Government Of India 2019
7.46% Government Of India 2017
8.32% Government Of India 2032
8.3% Government Of India 2042

9% Evnort Import Bank Of India 2019



CORPORATE DEBT

370 Export import bank of mula 2013
9.39% Power Finance Corpn. Ltd. 2019
9.47% Power Grid Corpn. Of India Ltd. 2022
9.35% Power Grid Corpn. Of India Ltd. 2021
8.9% Steel Authority Of India Ltd. 2019
10.85% Rural Electrification Corpn. Ltd. 2018
9.36% Power Finance Corpn. Ltd. 2021



6.68%
6.18%
5.52%
5.12%
2.98%
2.88%
2.30%
2.04%
1.72%
9.33%
14.60%

4.10%

3.19% 2.51% 1.65%

1.53% 0.95%

Holding

53.11%

8.37%



OTHERS

BANKING

OIL AND GAS

SOFTWARE / IT

AUTOMOBILE

FMCG

PHARMACEUTICALS

CAPITAL GOODS

MANUFACTURING

TELECOMMUNICATION

FINANCIAL SERVICES



15.62%

22.00%

11.59%

9.84%

9.82%

6.36%

5.89%

5.64%

4.87%

4.40%

3.96%

Yield to Maturity



Modified Duration



45.76%

7years & above

Equity

HDFC Bank Ltd.
Housing Development Finance Corpn. Ltd.
Reliance Industries Ltd.
ITO 111

ITC Ltd. Infosys Ltd. ICICI Bank Ltd. Larsen & Toubro Ltd. Bajaj Finance Ltd. Maruti Suzuki India Ltd. State Bank Of India

Other Equity

MMI, Deposits, CBLO & Others

0.66% 23.62% 2.07% 1.57% 1.53% 1.00% 0.99% 0.86% 0.76% 0.68% 0.62% 0.56% 12.98%

8.68%

Fund Update:

Exposure to equities has decreased to 23.62% from 24.73% and MMI has increased to 8.68% from 7.19% on a MOM basis.

Maturity Profile

27.60%

2 to 7 years

Balancer fund continues to be predominantly invested in highest rated fixed income instruments.



26.64%

Less than 2 years

Enhancer Fund

SFIN No.ULIF00213/03/01BSLENHANCE109



About The Fund Date of Inception: 22-Mar-01

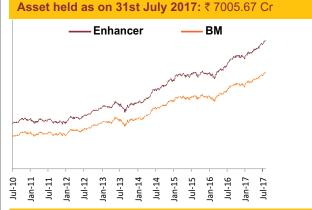
OBJECTIVE: To grow capital through enhanced returns over a medium to long-term period through investments in equity and debt instruments, thereby providing a good balance between risk and return. It is suitable for individuals seeking, higher returns with a balanced equity-debt exposure.

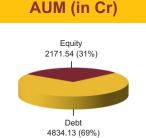
STRATEGY: To earn capital appreciation by maintaining a diversified equity portfolio and seek to earn regular returns on the fixed income portfolio by active management resulting in wealth creation for policy owners.

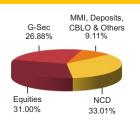
NAV as on 31st July 2017: ₹ 59.8041

BENCHMARK: BSE 100, Crisil Composite Bond Fund Index & Crisil Liquid Fund Index

FUND MANAGER: Mr. Sameer Mistry (Equity), Mr. Ajit Kumar PPB (Debt)







Asset Allocation



SECU	IKIII	IE3

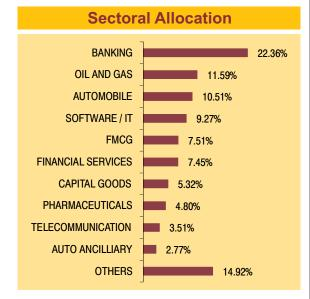
GOVERNMENT SECURITIES

9.23% Government Of India 2043
8.6% Government Of India 2028
8.83% Government Of India 2023
9.2% Government Of India 2030
8.17% Government Of India 2044
6.97% Government Of India 2026
7.88% Government Of India 2030
7.95% Government Of India 2032
8.26% Government Of India 2027
8.13% Government Of India 2045

Other Government Securities







CORPORATE DEBT

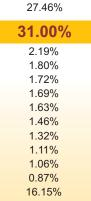
2% Tata Steel Ltd. 2022
10.75% Reliance Industries Ltd. 2018
9.05% State Bank Of India 2020
7.23% Power Finance Corpn. Ltd. 2027
9.1% State Bank Of Mysore 2019
8.55% Indian Railway Finance Corpn. Ltd. 2019
7.5% Apollo Tyres Ltd. 2023
10.85% Punjab National Bank 2023
9.02% Rural Electrification Corpn. Ltd. 2022
9.02% Tata Motors Ltd. 2021
Other Corporate Debt

33.01%	
1.01%	
0.82%	
0.70%	
0.56%	
0.45%	
0.43%	
0.42%	
0.40%	
0.39%	
0.38%	



Equity 31.00







Fund Update:

Exposure to equities has decreased to 31.00% from 32.41% and MMI has increased to 9.11% from 7.02% on a MOM basis.

Enhancer fund continues to be predominantly invested in highest rated fixed income instruments.

9.11%

Creator Fund

Infosys Ltd.

Other Equity

Kotak Mahindra Bank Ltd.

MMI, Deposits, CBLO & Others

SFIN No.ULIF00704/02/04BSLCREATOR109



Date of Inception: 23-Feb-04 **About The Fund**

OBJECTIVE: To achieve optimum balance between growth and stability to provide long-term capital appreciation with balanced level of risk by investing in fixed income securities and high quality equity security. This fund option is for those who are willing to take average to high level of risk to earn attractive returns over a long period of time.

STRATEGY: To invest into fixed income securities & maintaining diversified equity portfolio along with active fund management of the

policyholder's wealth in long run. NAV as on 31st July 2017: ₹ 49.6816 BENCHMARK: BSE 100, Crisil Composite Bond Fund Index & Crisil Liquid Fund Index Asset held as on 31st July 2017: ₹ 489.24 Cr FUND MANAGER: Mr. Dhrumil Shah (Equity), Mr. Ajit Kumar PPB (Debt) **Asset Allocation Rating Profile** Creator BM AUM (in Cr) Equity MMI. Deposits AA 5.66% AA+ 1.86% AAA CBLO & Others 227.48 (46%) NCD G-Secs 23.31% 42.23% 6.65% 23.54% Debt Sovereign Equities 261.76 (54%) 50.25% 46.50% Jan-12 Jul-13 Jan-14 Jul-14 Jul-15 Jan-16 Jul-12 Jan-15 Sectoral Allocation Holding **SECURITIES BANKING** 23.25% FINANCIAL SERVICES 10.47% **GOVERNMENT SECURITIES** 23.54% OIL AND GAS 10.32% 9.23% Government Of India 2043 5.06% 6.97% Government Of India 2026 3.12% **AUTOMOBILE** 7.71% 8.28% Government Of India 2027 2.79% **FMCG** 6.60% 8.33% Government Of India 2026 2.23% **MANUFACTURING** 7.88% Government Of India 2030 2.19% 5.23% 6.79% Government Of India 2029 1.43% **CAPITAL GOODS** 4.60% 8.6% Government Of India 2028 1.14% **PHARMACEUTICALS** 4.39% 7.59% Government Of India 2026 0.97% 8.24% Government Of India 2027 0.91% SOFTWARE / IT 4.23% 8.13% Government Of India 2022 0.70% MFTAI 4.13% Other Government Securities 3.00% **OTHERS** 19.06% CORPORATE DEBT 23.31% 9.4% Rural Electrification Corpn. Ltd. 2021 3.97% Maturity (in years) 9.22 8.75% Housing Development Finance Corpn. Ltd. 2021 2.13% 8.51% India Infradebt Ltd 2021 1.47% 8.5% Repco Home Finance Ltd 2019 1.24% **Yield to Maturity** 7.16% 11% Power Finance Corpn. Ltd. 2018 1.17% 8.85% Axis Bank Ltd. 2024 1.10% 8.12% Export Import Bank Of India 2031 1.09% **Modified Duration** 5.55 8.5% NHPC Ltd. 2023 1.08% 8.72% Kotak Mahindra Bank Ltd. 2022 1.07% **Maturity Profile** 8.85% Bajaj Finance Ltd. 2021 1.06% 50.36% Other Corporate Debt 7.92% 30.97% **EQUITY** 46.50% 18.67 % Housing Development Finance Corpn. Ltd. 2.62% ITC Ltd. 2.49% Reliance Industries Ltd. 2.28% Less than 2 years 7years & above 2 to 7years Indusind Bank Ltd. 2.07% Maruti Suzuki India Ltd. 2.03% Fund Update: HDFC Bank Ltd. 1.89% Exposure to equities has slightly increased to ICICII Bank I td 1.76% 46.50% from 46.11% and MMI has slightly increased to 6.65% from 6.32% on a MOM basis. Larsen & Toubro Ltd. 1.62%

1.41%

1.32%

27.02%

6.65% 14

sectors.

Creator fund continues to be predominantly invested

in large cap stocks and maintains a well diversified portfolio with investments made across various



About The Fund Date of Inception: 12-Aug-04

OBJECTIVE: To maximize wealth by actively managing a diversified equity portfolio.

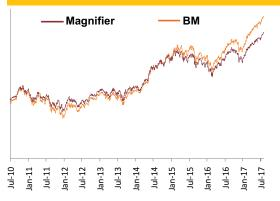
STRATEGY: To invest in high quality equity security to provide long-term capital appreciation with high level of risk. This fund is suitable for those who want to have wealth maximization over long-term period with equity market dynamics.

NAV as on 31st July 2017: ₹ 52.8523

BENCHMARK: BSE 100 & Crisil Liquid Fund Index

Asset held as on 31st July 2017: ₹ 1097.01 Cr

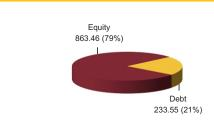
FUND MANAGER: Mr. Dhrumil Shah (Equity), Mr. Ajit Kumar PPB (Debt)



MMI, Deposits, CBLO & Others G-Secs 13.62% 6.49% NCD 1.18% Equities 78.71% Sovereign 86.94%


AUM (in Cr)

SECURITIES	Holding
GOVERNMENT SECURITIES	6.49%
Government Of India 2018	2.22%
Government Of India 2018	2.15%
Government Of India 2018	1.32%
Government Of India 2018	0.60%
Government Of India 2017	0.14%
8.24% Government Of India 2018	0.05%
7.46% Government Of India 2017	0.01%
COPPORATE DERT	1 18%



8.24% Government Of India 2018 7.46% Government Of India 2017	0.05% 0.01%
CORPORATE DEBT	1.18%
 8.58% Housing Development Finance Corpn. Ltd. 2018 9.43% Indian Railway Finance Corpn. Ltd. 2018 9.75% LIC Housing Finance Ltd. 2017 National Bank For Agri. And Rural Development 2018 9.81% Power Finance Corpn. Ltd. 2018 NABARD 2017 9.5% Housing Development Finance Corpn. Ltd. 2017 8.68% National Capital Region Planning Board 2020 9.1% HDFC Bank Ltd. 2022 	0.46% 0.19% 0.18% 0.15% 0.09% 0.05% 0.04% 0.02% 0.01%
EQUITY	78.71%
HDFC Bank Ltd. ITC Ltd. Reliance Industries Ltd. Infosys Ltd. Infosys Ltd. Maruti Suzuki India Ltd. Housing Development Finance Corpn. Ltd. ICICI Bank Ltd. Larsen & Toubro Ltd. Mahindra And Mahindra Ltd. State Bank Of India	78.71% 5.24% 4.60% 4.39% 4.28% 3.77% 3.72% 3.15% 2.84% 2.68% 2.21%

MMI, Deposits, CBLO & Others



Fund Update:

Exposure to equities has decreased to 78.71% from 82.70% and MMI has increased to 13.62% from 11.00% a MOM basis.

Magnifier fund continues to be predominantly invested in large cap stocks and maintains a well diversified portfolio with investments made across various sectors.

Modified Duration of the Fund is 0.07.

13.62%



Date of Inception: 12-Jun-07 **About The Fund**

OBJECTIVE: To provide long term capital appreciation by actively managing a well-diversified equity portfolio of fundamentally strong blue chip companies. Further, the fund seeks to provide a cushion against the sudden volatility in the equities through some investments in shortterm money market instruments.

STRATEGY: To build and actively manage a well-diversified equity portfolio of value and growth driven stocks by following a research focused investment approach. While appreciating the high risk associated with equities, the fund would attempt to maximize the risk-return pay off for the long-term advantage of the policyholders. The fund will also explore the option of having exposure to quality mid cap stocks. The non-equity portion of the fund will be invested in good rated (P1/A1 & above) money market instruments and fixed deposits. The fund will also maintain a reasonable level of liquidity.

NAV as on 31st July 2017: ₹ 26.6694

BENCHMARK: BSE 100 & Crisil Liquid Fund Index

FUND MANAGER: Mr. Sameer Mistry





SECURITIES

EQUITY

HDFC Bank Ltd. Reliance Industries Ltd. ITC Ltd. Infosys Ltd. ICICI Bank Ltd. Maruti Suzuki India Ltd.

Housing Development Finance Corpn. Ltd.

Larsen & Toubro Ltd.

Mahindra And Mahindra Ltd.

State Bank Of India

Other Equity

MMI, Deposits, CBLO & Others

Holding

22 70%

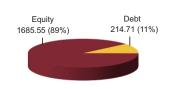
00.70	/(
6.47%	
5.20%	
4.85%	
4.65%	
4.40%	
3.79%	
3.62%	
3.28%	
2.99%	
2.80%	
46.65%)

11.30%

Asset Allocation



AUM (in Cr)



Sectoral Allocation



Fund Update:

Exposure to equities has decreased to 88.70% from 95.03% and MMI has increased to 11.30% from 4.97% on a MOM basis.

Maximiser fund is predominantly invested in large cap stocks and maintains a well diversified portfolio with investments made across various sectors.

Maximiser Guaranteed Fund

SFIN No.ULIF03027/08/13BSLIMAXGT109



About The Fund Date of Inception: 01-Jan-14

OBJECTIVE: To provide long term capital appreciation by actively managing a well-diversified equity portfolio of fundamentally strong blue chip companies. Further, the fund seeks to provide a cushion against the sudden volatility in the equities through some investments in short-term money market instruments.

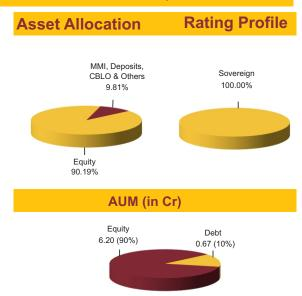
STRATEGY: To build and actively manage a well-diversified equity portfolio of value and growth driven stocks by following a research focused investment approach. While appreciating the high risk associated with equities, the fund would attempt to maximise the risk-return pay off for the long-term advantage of the policyholders. The fund will also explore the option of having exposure to quality mid-cap stocks. The non-equity portion of the fund will be nvested in good rated (P1/A1 & above) money market instruments and fixed deposits. The fund will also maintain a reasonable level of liquidity.

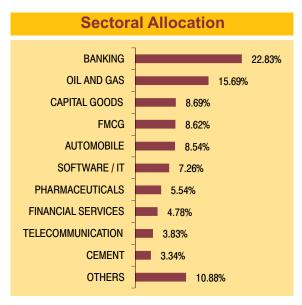
NAV as on 31st July 2017: ₹ 16.3825

Asset held as on 31st July 2017: ₹ 6.87 Cr

FUND MANAGER: Mr. Sameer Mistry

SECURITIES	Holding
EQUITY	90.19%
HDFC Bank Ltd.	8.41%
Reliance Industries Ltd.	5.46%
Infosys Ltd.	4.90%
ITC Ltd.	4.80%
State Bank Of India	4.20%
ICICI Bank Ltd.	4.09%
Larsen & Toubro Ltd.	3.99%
Mahindra And Mahindra Ltd.	3.59%
Tata Communications Ltd.	3.45%
GAIL (India) Ltd.	3.01%
Other Equity	44.31%
MMI, Deposits, CBLO & Others	9.81%





Fund Update:

Exposure to equities has increased to 90.19% from 85.41% and MMI has decreased to 9.81% from 14.59% on a MOM basis.

Maximiser Guaranteed fund is predominantly invested in large cap stocks and maintains a well diversified portfolio with investments made across various sectors.



About The Fund Date of Inception: 06-Jul-09

OBJECTIVE: To generate long-term capital appreciation for policy holders by making investments in fundamentally strong and liquid large cap companies.

STRATEGY: To build and actively manage an equity portfolio of 20 fundamentally strong large cap stocks in terms of market capitalization by following an in-depth research-focused investment approach. The fund will attempt to adequately diversify across sectors. The fund will invest in companies having financial strength, robust, efficient & visionary management, enjoying competitive advantage along with good growth prospects & adequate market liquidity. The fund will adopt a disciplined yet flexible long-term approach towards investing with a focus on generating long-term capital appreciation. The non-equity portion of the fund will be invested in high rated money market instruments and fixed deposits. The fund will also maintain reasonable level of liquidity.

NAV as on 31st July 2017: ₹ 25.4622

BENCHMARK: BSE Sensex & Crisil Liquid Fund Index

FUND MANAGER: Mr. Sameer Mistry

Asset held as on 31st July 2017: ₹ 898.63 Cr



MMI, Deposits, CBLO & Others 10.79% 100.00% Equities 89.21%

SECURITIES

EQUITY

HDFC Bank Ltd. Reliance Industries Ltd. Infosys Ltd. ITC Ltd.

ICICI Bank Ltd.

Larsen & Toubro Ltd.

Maruti Suzuki India Ltd.

Housing Development Finance Corpn. Ltd.

Mahindra And Mahindra Ltd.

Tata Consultancy Services Ltd.

Other Equity

MMI, Deposits, CBLO & Others

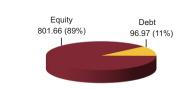
Holding

89.21%

9.99%
7.73%
7.69%
6.75%
6.40%
5.23%
5.00%
4.98%
4.93%
4.02%
26.49%

10.79%

AUM (in Cr)



Sectoral Allocation



Fund Update:

Exposure to equities has decreased to 89.21% from 98.77% and MMI has increased to 10.79% from 1.23% on a MOM basis.

Super 20 fund is predominantly invested in large cap stocks and maintains a concentrated portfolio.



About The Fund Date of Inception: 30-Oct-07

OBJECTIVE: To provide long-term wealth maximization by actively managing a well-diversified equity portfolio, predominantly comprising of companies whose market capitalisation is close to Rs. 1000 crores and above.

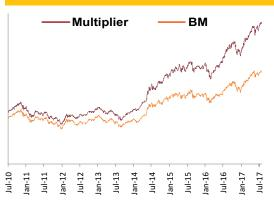
STRATEGY: To build and actively manage a well-diversified equity portfolio of value and growth driven stocks by following a research driven investment approach. The investments would be predominantly made in mid-cap stocks, with an option to invest 30% in large-cap stocks as well. While appreciating the high risk associated with equities, the fund would attempt to maximize the risk-return pay-off for the long-term advantage of the policyholders. The fund will also maintain reasonable level of liquidity.

NAV as on 31st July 2017: ₹ 32.9633

BENCHMARK: Nifty Free Float Midcap 100 & Crisil Liquid Fund Index

Asset held as on 31st July 2017: ₹ 645.14 Cr

FUND MANAGER: Mr. Dhrumil Shah





SECURITIES

EQUITY 93.03%

Bajaj Finance Ltd.
Indusind Bank Ltd.
Bajaj Electricals Ltd.
Hindalco Industries Ltd.
Federal Bank Ltd.
KEC International Ltd.
Deepak Nitrite
Yes Bank Ltd.

Zee Entertainment Enterprises Ltd. Raymond Ltd.

Other Equity

MMI, Deposits, CBLO & Others

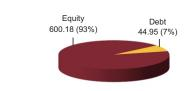
93.03%

4.12%
3.65%
2.68%
2.64%
2.26%
2.27%
2.26%
2.23%
2.10%
2.01%
66.60%

Holding

6.97%

AUM (in Cr)



Sectoral Allocation



Fund Update:

Exposure to equities has increased to 93.03% from 92.92% and MMI has decreased to 6.97% from 7.08% on MOM basis.

Multiplier fund is predominantly invested in high quality mid cap stocks and maintains a well diversified portfolio with investments made across various sectors.

Pure Equity Fund

SFIN No.ULIF02707/10/11BSLIPUREEQ109



About The Fund Date of Inception: 09-Mar-12

OBJECTIVE: To provide long-term wealth creation by actively managing portfolio through investment in selective businesses. Fund will not invest in businesses that provide goods or services in gambling, lottery /contests, animal produce, liquor, tobacco, entertainment like films or hotels, banks and financial institutions.

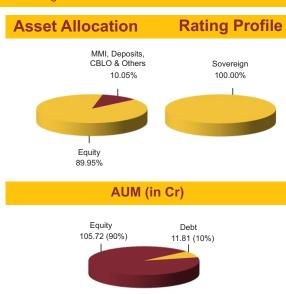
STRATEGY: To build and actively manage a well-diversified equity portfolio of value and growth driven fundamentally strong companies by following a research-focused investment approach. Equity investments in companies will be made in strict compliance with the objective of the fund. The fund will not invest in banks and financial institutions and companies whose interest income exceeds 3% of total revenues. Investment in leveraged-firms is restrained on the provision that heavily indebted companies ought to serve a considerable amount of their revenue in interest payments.

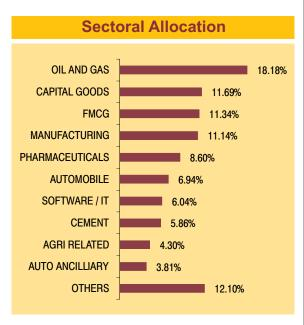
NAV as on 31st July 2017: ₹ 26.1366

Asset held as on 31st July 2017: ₹ 117.53 Cr

FUND MANAGER: Mr. Trilok Agarwal

SECURITIES	Holding
	00.070/
EQUITY	89.95%
Reliance Industries Ltd.	6.44%
Maruti Suzuki India Ltd.	2.93%
Larsen & Toubro Ltd.	2.64%
Nestle India Ltd.	2.51%
Manpasand Beverages Limited	2.50%
GAIL (India) Ltd.	2.31%
Indian Oil Corpn. Ltd.	2.17%
Hindustan Unilever Ltd.	2.13%
Britannia Industries Ltd.	1.95%
PSP Projects	1.91%
Other Equity	62.46%
MMI, Deposits, CBLO & Others	10.05%





Fund Update:

Exposure to equities has decreased to 89.95% from 92.24% and MMI has increased to 10.05% from 7.76% on a MOM basis.

Pure Equity fund maintains a diversified portfolio across various sectors excluding Media, Financial and Liquor sector.

Value & Momentum Fund

SFIN No.ULIF02907/10/11BSLIVALUEM109



Date of Inception: 09-Mar-12 **About The Fund**

OBJECTIVE: To provide long-term wealth maximization by managing a well-diversified equity portfolio predominantly comprising of deep value stocks with strong price and earnings momentum.

STRATEGY: To build and manage a well-diversified equity portfolio of value and momentum driven stocks by following a prudent mix of qualitative and quantitative investment factors. This strategy has outperformed the broader market indices over long-term. The fund would seek to identify companies, which have attractive business fundamentals, competent management and prospects of robust future growth and are yet available at a discount to their intrinsic value and display good momentum. The fund will also maintain reasonable levels of liquidity.

NAV as on 31st July 2017: ₹ 23.5866

BENCHMARK: BSE 100 & Crisil Liquid Fund Index



FUND MANAGER: Mr. Sumit poddar



SECURITIES

EQUITY

Bajaj Corp Ltd. PTC India Ltd. D B Corp Ltd. Sonata Software Ltd Interglobe Aviation Limited Bharat Petroleum Corpn. Ltd. Hindustan Petroleum Corpn. Ltd. NHPC Ltd. National Aluminium Co. Ltd. Indiabulls Housing Finance Ltd Other Equity

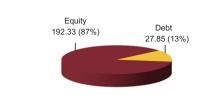
MMI, Deposits, CBLO & Others

Holding

87.35%
3.72%
3.23%
3.23%
3.20%
3.18%
3.15%
3.06%
3.01%
2.99%
2.98%
55.59%

12.65%

AUM (in Cr)



Sectoral Allocation



Fund Update:

Exposure to equities has increased to 87.35% from 86.64% and MMI has decreased to 12.65% from 13.36% on a MOM basis.

Value & Momentum fund is predominantly invested in quality midcap stocks complying with value criteria.

Capped Nifty Index Fund

SFIN No.ULIF03530/10/14BSLICNFIDX109



About The Fund Date of Inception: 24-Sep-15

OBJECTIVE: To provide capital appreciation by investing in a portfolio of equity shares that form part of a capped nifty Index

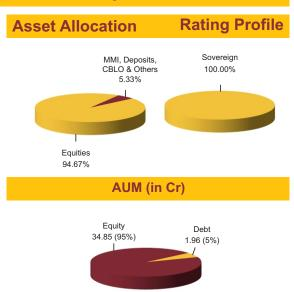
STRATEGY: To invest in all the equity shares that form part of the Capped Nifty in the same proportion as the Capped Nifty. The Capped Nifty Index will have all 50 companies that form part of Nifty index and will be rebalanced on a quarterly basis. The index composition will change with every change in the price of Nifty constituents. Rebalancing to meet the capping requirements will be done on a quarterly basis.

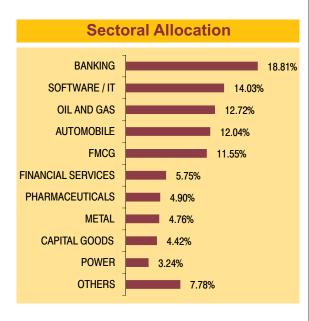
NAV as on 31st July 2017: ₹ 12.6663

Asset held as on 31st July 2017: ₹ 36.81 Cr

FUND MANAGER: Mr. Trilok Agarwal

SECURITIES	Holding
EQUITY	94.67%
Reliance Industries Ltd.	7.63%
ITC Ltd.	7.06%
Infosys Ltd.	6.07%
HDFC Bank Ltd.	6.01%
Housing Development Finance Corpn. Ltd.	4.80%
Larsen & Toubro Ltd.	4.19%
Tata Consultancy Services Ltd.	4.00%
ICICI Bank Ltd.	3.27%
Maruti Suzuki India Ltd.	2.93%
Tata Motors Ltd.	2.81%
Other Equity	45.90%
MMI, Deposits, CBLO & Others	5.33%





Fund Update:

Exposure to equities has decreased to 94.67% from 97.83% and MMI has increased to 5.33% from 2.17% on a MOM basis.

Capped Nifty Index fund continues to be invested in all equity shares forming part of the nifty index.

Asset Allocation Fund

SFIN No.ULIF03430/10/14BSLIASTALC109



About The Fund Date of Inception: 24-Sept-15

OBJECTIVE: To provide capital appreciation by investing in a suitable mix of cash, debt and equities. The investment strategy will involve a flexible policy for allocating assets among equities, bonds and cash.

STRATEGY: To appropriately allocate money between equity, debt and money market instruments, to take advantage of the movement of asset prices resulting from changing financial and economic conditions.

NAV as on 31st July 2017: ₹ 12.9878

Asset held as on 31st July 2017: ₹ 64.82 Cr

FUND MANAGER: Mr. Trilok Agarwal (Equity), Mr. Ajit Kumar PPB (Debt)

SECURITIES
GOVERNMENT SECURITIES
9.16% State Government Of Rajasthan 2028 8.17% Government Of India 2044 7.8% Government Of India 2020 8.24% Government Of India 2033 8.28% Government Of India 2032 7.88% Government Of India 2030
CORPORATE DEBT
7.89% Can Fin Homes Ltd. 2022 Tata Motors Finance Ltd. 2019

7.89% Can Fin Homes Ltd. 2022
Tata Motors Finance Ltd. 2019
8.5% Indiabulls Housing Finance Ltd 2020
8.4% Power Grid Corpn. Of India Ltd. 2030
8.4% Nuclear Power Corpn. Of India Ltd. 2026
8.45% Housing Development Finance Corpn. Ltd. 2026
8.32% Power Grid Corpn. Of India Ltd. 2030

EQUITY HDFC Bank Ltd.

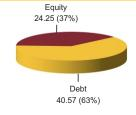
Reliance Industries Ltd. ITC Ltd. ICICI Bank Ltd. Infosys Ltd. Kotak Mahindra Bank Ltd. Larsen & Toubro Ltd. Maruti Suzuki India Ltd.

Housing Development Finance Corpn. Ltd. State Bank Of India

Other Equity

MMI, Deposits, CBLO & Others

AUM (in Cr)



Holding Asset

28.99% 8.77% 8.61% 7.97% 1.88% 1.44% 0.33%

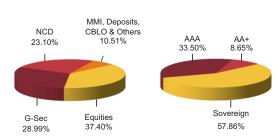
23.10%

7.82% 4.74% 4.39% 2.01% 1.67% 1.64% 0.83%

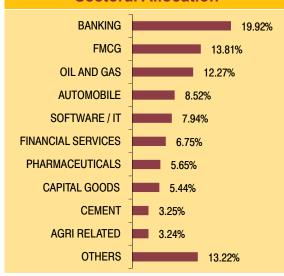
37.40%

2.59% 2.47% 2.04% 1.61% 1.40% 1.24% 1.15% 1.07% 1.04% 0.91% 21.88%

Asset Allocation Rating Profile



Sectoral Allocation

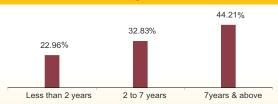


Maturity (in years) 9.78

Yield to Maturity 7.22%

Modified Duration 5.52

Maturity Profile



Fund Update:

Exposure to equities has slightly decreased to 37.40% from 37.83% and MMI has increased to 10.51% from 6.93% on a MOM basis.

Asset Allocation fund continues to be predominantly invested in large cap stocks and highest rated fixed income instruments.

Platinum Plus I Fund

SFIN No.ULIF01325/02/08BSLIIPLAT1109



Rating Profile

7.82%

25.67%

Sovereign

24.69%

AAA

67.49%

13.84%

0.68

6.73%

0.61

12.55%

10.82%

9.26%

7.29%

4.61%

4.01%

3.40%

3.17%

5.38%

Date of Inception: 17-Mar-08 **About The Fund**

OBJECTIVE: To optimize the participation in an actively managed well diversified equity portfolio of fundamentally strong blue chip companies while using debt instruments & derivatives to lock ☐ incapital appreciations.

STRATEGY: The strategy of the fund is to have an optimum mix of equities & fixed income instruments, with up to 100% exposure in both equities & fixed income assets & up to 40% in Money Market Instruments. The equity investment strategy will revolve around building and actively managing a welldiversified equity portfolio of value & growth driven fundamentally strong blue chip companies by following a research focused investment approach. On the fixed income side, investments will be made in government securities, high rated corporate bonds and money market instruments. At inception, 80% □100% of the assets will be invested in equities. However, subsequently and particularly in case of a market decline, the assets may be more heavily reallocated in debt. instruments and money market funds. As a result, the future returns of Platinum Plus Fund IV may be lower than those of the equity market.

8.89%

3.93%

2.73%

2.21%

0.01%

0.002%

5.95%

5.47%

4.55%

4.18%

3.10%

2.08%

2.07%

2.06%

2.06%

2.05%

10.23%

3.74%

3.27%

2.93%

2.76%

2.35%

2.05%

1.93%

1.82%

1.51%

1.39%

15.78%

7.76%


NAV as on 31st July 2017: ₹ 19.4225

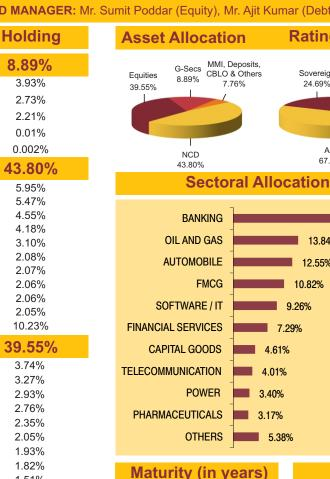
ITC Ltd.

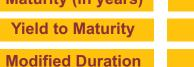
FUND MANAGER: Mr. Sumit Poddar (Equity), Mr. Ajit Kumar (Debt)

Asset held as on 31st July 2017: ₹ 244.91 Cr **SECURITIES GOVERNMENT SECURITIES** Government Of India 2018 8.24% Government Of India 2018 7.83% Government Of India 2018 5.69% Government Of India 2018 8.27% Government Of India 2020 CORPORATE DEBT 9.3% Power Grid Corpn. Of India Ltd. 2018 NABARD 2017 9.05% Sundaram Finance Ltd. 2018 9.43% Indian Railway Finance Corpn. Ltd. 2018 8.3% NABARD 2018 8.71% HDB Financial Services Ltd 2018 8.39% Gruh Finance Ltd. 2018 8.6% Kotak Mahindra Prime Ltd. 2018 8.34% LIC Housing Finance Ltd. 2018 9.57% LIC Housing Finance Ltd. 2017 Other Corporate Debt **EQUITY**

HDFC Bank Ltd. Reliance Industries Ltd. Housing Development Finance Corpn. Ltd. Maruti Suzuki India Ltd. ICICI Bank Ltd. Infosys Ltd. Larsen & Toubro Ltd. State Bank Of India Kotak Mahindra Bank Ltd. Other Fauity MMI, Deposits, CBLO & Others









Fund Update:

Exposure to equities has increased to 39.55% from 38.18% and MMI has decreased to 7.76% from 9.00% on a MOM basis.

Platinum Plus I fund continues to be predominantly invested in large cap stocks and highest rated fixed income instruments.

24

Platinum Plus II Fund

SFIN No.ULIF01425/02/08BSLIIPLAT2109



About The Fund Date of Inception: 08-Sep-08

OBJECTIVE: To optimize the participation in an actively managed well diversified equity portfolio of fundamentally strong blue chip companies while using debt instruments & derivatives to lock-incapital appreciations.

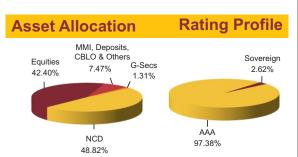
STRATEGY: To have an optimum mix of equities & fixed income instruments, with up to 100% exposure in both equities & fixed income assets & up to 40% in Money Market Instruments (MMI). At inception, 80%-100% of investible amount to be invested in equities with dynamic rebalancing of asset allocation thereafter. Utmost thrust to be laid on building a good quality portfolio. The fund would be managed within internal & regulatory guidelines

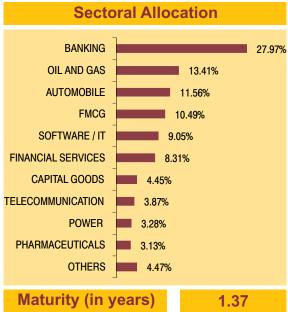
NAV as on 31st July 2017: ₹ 27.9273

Asset held as on 31st July 2017: ₹ 465.86 Cr

FUND MANAGER: Mr. Trilok Agarwal (Equity), Mr. Ajit Kumar PPB (Debt)

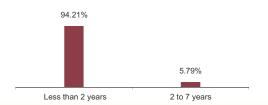
Holding **SECURITIES GOVERNMENT SECURITIES** 1.31% 7.83% Government Of India 2018 0.72% 5.69% Government Of India 2018 0.45% 8.24% Government Of India 2018 0.14% **CORPORATE DEBT** 48.82% NABARD 2019 6.73% National Housing Bank 2018 6.44% 9.7% Power Finance Corpn. Ltd. 2018 4.67% 8.55% Indian Railway Finance Corpn. Ltd. 2019 2.20% 8.93% Power Grid Corpn. Of India Ltd. 2018 2 20% 7.57% Ultratech Cement Ltd. 2019 2.17% 9.35% Power Grid Corpn. Of India Ltd. 2018 1.87% 10.85% Rural Electrification Corpn. Ltd. 2018 1.70% LIC Housing Finance Ltd. 2018 1.57% 9.43% Indian Railway Finance Corpn. Ltd. 2018 1.34% Other Corporate Debt 17.93% **EQUITY** 42.40% HDFC Bank Ltd. 3.72% Housing Development Finance Corpn. Ltd. 3.48% 3.39% Reliance Industries Ltd. ITC I td. 3.04% ICICI Bank Ltd. 2.73% Maruti Suzuki India Ltd. 2.19% Infosys Ltd. 2.03% Larsen & Toubro Ltd. 1.89% State Bank Of India 1.57% Kotak Mahindra Bank Ltd. 1.45% Other Equity 16.92% MMI, Deposits, CBLO & Others 7.47%







Maturity Profile



Fund Update:

Exposure to equities has increased to 42.40% from 41.16% and MMI has increased to 7.47% from 6.40% on a MOM basis.

Platinum Plus II fund continues to be predominantly invested in large cap stocks and highest rated fixed income instruments.

Equity 197.52 (42%)

AUM (in Cr)

Debt 268.34 (58%)

Platinum Plus III Fund

SFIN No. ULIF01628/04/09BSLIIPLAT3109



Date of Inception: 15-May-09 **About The Fund**

OBJECTIVE: To optimize the participation in an actively managed well-diversified equity portfolio of fundamentally strong blue chip companies while using debt instruments and derivatives to lockin capital appreciations. The use of derivatives will be for hedging purposes & and as approved by the IRDA.

STRATEGY: To have an optimum mix of equities & fixed income instruments, with up to 100% exposure in both equities & fixed income assets & up to 40% in Money Market Instruments (MMI). At inception, 80%-100% of investible amount to be invested in equities with dynamic rebalancing of asset allocation thereafter. Utmost thrust to be laid on building a good quality portfolio. The fund would be managed within internal & regulatory guidelines

NAV as on 31st July 2017: ₹ 21.5135

ITC Ltd.

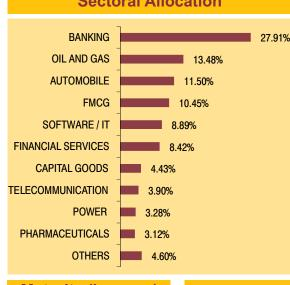
Asset held as on 31st July 2017: ₹ 540.19 Cr

FUND MANAGER: Mr. Trilok Agarwal (Equity), Mr. Ajit Kumar PPB (Debt)

SECURITIES Holdina **GOVERNMENT SECURITIES** 3.86% 6.9% Government Of India 2019 3.43% 5.64% Government Of India 2019 0.24% 7.8% Government Of India 2020 0.11% 6.05% Government Of India 2019 0.08% CORPORATE DEBT 47.59% 8.33% Indian Railway Finance Corpn. Ltd. 2019 4.17% National Housing Bank 2019 4.16% 8.97% LIC Housing Finance Ltd. 2019 2.87% 8.65% NTPC Ltd. 2019 2.85% 8.2% Small Industries Development Bank Of India 2018 2.81% 7.57% Ultratech Cement Ltd. 2019 2.81% NABARD 2019 2.24% 9.39% Power Finance Corpn. Ltd. 2019 2.13% 8.85% Power Grid Corpn. Of India Ltd. 2019 1.93% 9.43% Tata Sons Ltd. 2019

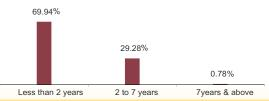


Rating Profile Asset Allocation MMI, Deposits, CBLO & Others Sovereign G-Secs Equities 6.27% 7.50% 42.28% 3.86% 0.55% AAA 91.95% **Sectoral Allocation BANKING**











Debt 311.79 (58%)

AUM (in Cr)

Equity 228.40 (42%)

Fund Update:

Exposure to equities has increased to 42.28% from 41.11% and MMI has been slightly decreased to 6.27% from 6.78% on a MOM basis.

Platinum Plus III fund continues to be predominantly invested in large cap stocks and highest rated fixed income instruments.

Platinum Plus IV Fund

SFIN No.ULIF01816/09/09BSLIIPLAT4109



Date of Inception: 15-Sep-09 **About The Fund**

OBJECTIVE: To optimize the participation in an actively managed well diversified equity portfolio of fundamentally strong blue chip companies while using debt instruments & derivatives to lock-in capital appreciations

STRATEGY: To have an optimum mix of equities & fixed income instruments, with up to 100% exposure in both equities & fixed income assets & up to 40% in Money Market Instruments (MMI). At inception, 80%-100% of investible amount to be invested in equities with dynamic rebalancing of asset allocation thereafter. Utmost thrust to be laid on building a good quality portfolio. The fund would be managed within internal & regulatory guidelines

NAV as on 31st July 2017: ₹ 19.1988

Asset held as on 31st July 2017: ₹ 403.35 Cr

FUND MANAGER: Mr. Trilok Agarwal (Equity), Mr. Ajit Kumar PPB (Debt)

Holding **SECURITIES GOVERNMENT SECURITIES** 3.38% 8.19% Government Of India 2020 2.58% 6.9% Government Of India 2019 0.64% 8.24% Government Of India 2018 0.17% CORPORATE DEBT 46.88% 9.04% Rural Electrification Corpn. Ltd. 2019 5.17%

9.32% Power Finance Corpn. Ltd. 2019		
9.05% Petronet L N G Ltd. 2019		
NABARD 2019		
9.4% Housing Development Finance Corpn. Ltd. 2019		
9.63% Rural Electrification Corpn. Ltd. 2019		
8.68% Aditya Birla Nuvo Ltd. 2020		
8.93% Power Grid Corpn. Of India Ltd. 2019		
8.37% NABARD 2020		
8.68% LIC Housing Finance Ltd. 2020		
Other Cornorate Deht		

EQUITY

HDFC Bank Ltd. Housing Development Finance Corpn. Ltd.

Reliance Industries Ltd. ITC Ltd.

ICICI Bank Ltd.

Maruti Suzuki India Ltd.

Infosys Ltd.

Larsen & Toubro Ltd.

State Bank Of India

Kotak Mahindra Bank Ltd.

Other Equity

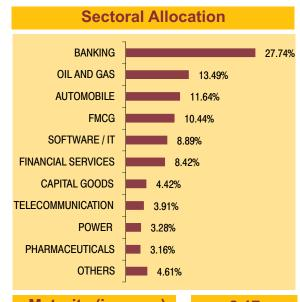
5.07% 4.87% 4.52% 3.87% 3.73% 3.15% 2.58% 2.57% 2 31% 9.05%

42.07%

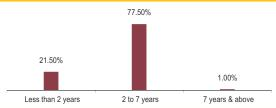
3.63% 3.49% 3.41% 3.00% 2.64% 2.22% 1.95% 1.86% 1.57% 1.47% 16.84%

7.67%

Rating Profile **Asset Allocation** MMI. Deposits Equities CBLO & Others AA+ Sovereign G-Secs 7.67% 9.45% 9.00% 42.07% 3.38% 2.55% NCD AAA 46.88% 79.00%







AUM (in Cr)

MMI, Deposits, CBLO & Others



Fund Update:

Exposure to equities has increased to 42.07% from 40.96% and MMI has increased to 7.67% from 6.83% on a MOM basis.

Platinum Plus IV fund is continues to be predominantly invested in large cap stocks and highest rated fixed income instruments.

Platinum Premier Fund

SFIN No.ULIF02203/02/10BSLPLATPR1109



Date of Inception: 15-Feb-10 **About The Fund**

OBJECTIVE: To optimise the participation in an actively managed well-diversified equity portfolio of fundamentally strong blue chip companies while using debt instruments and derivatives to lock-in capital appreciations. The use of derivatives will be for hedging purposes only and as approved by the IRDA.

STRATEGY: To dynamically manage the allocation between equities and fixed income instruments, while using derivatives when necessary and for hedging purposes only. The equity investment strategy will revolve around building and actively managing a well-diversified equity portfolio of value & growth driven fundamentally strong blue chip companies by following a research-focused investment approach. On the fixed income side, investments will be made in government securities, high rated corporate bonds and money market instruments.

4.80%

3.78% 3.19%

2.95%

2.92% 2.92%

2.88%

1.99%

10.57%

38.02%

3.57%

3.06%

2.91%

2.65%

2.46%

2.16%

2.12%

1.64%

1.36%

1.31%

14.78%

5.54%

NAV as on 31st July 2017: ₹ 19.0310

Asset held as on 31st July 2017: ₹ 533.99 Cr

FUND MANAGER: Mr. Sumit Poddar (Equity), Mr. Ajit Kumar PPB (Debt)

Holding SECURITIES GOVERNMENT SECURITIES 10.46% 6.35% Government Of India 2020 4.92% 8.19% Government Of India 2020 3.79% 7.8% Government Of India 2020 1.25% 8.15% Government Of India 2022 0.50% **CORPORATE DEBT** 45.98% 8.37% National Bank For Agri. And Rural Development 2020 5.17% opment 2020 4.81%

8.18% National Bank For Agri. And Rural Develo
Housing Development Finance Corpn. Ltd. 2020
8.3% Steel Authority Of India Ltd. 2020
8.68% Aditya Birla Nuvo Ltd. 2020
8.95% Larsen And Toubro Ltd. 2020
8.97% Tata Sons Ltd. 2020
8.7% Power Finance Corpn. Ltd. 2020
7.93% Power Grid Corpn. Of India Ltd. 2020
9.3% Power Grid Corpn. Of India Ltd. 2020
Other Corporate Debt

EQUITY

HDFC Bank Ltd.

Housing Development Finance Corpn. Ltd.

Reliance Industries Ltd.

ITC Ltd.

ICICI Bank Ltd.


Infosys Ltd.

Maruti Suzuki India Ltd.

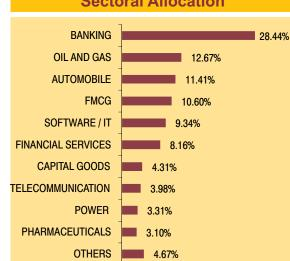
Larsen And Toubro Ltd.

Kotak Mahindra Bank Ltd. State Bank Of India

Other Equity



73.05% **Sectoral Allocation**

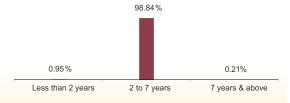


Maturity (in years) 2.68 **Yield to Maturity** 7.10%

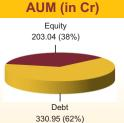
Maturity Profile

2.23

Modified Duration



MMI, Deposits, CBLO & Others



Fund Update:

Exposure to equities has increased to 38.02% from 36.74% and MMI has decreased to 5.54% from 6.99% on a MOM basis.

Platinum Premier fund continues to be predominantly invested in large cap stocks and highest rated fixed income instruments.

Platinum Advantage Fund

SFIN No.ULIF02408/09/10BSLPLATADV109



About The Fund Date of Inception: 20-Sep-10

OBJECTIVE: To optimize the participation in an actively managed well-diversified equity portfolio of fundamentally strong blue chip companies while using debt instruments and derivatives to lock-in capital appreciations. The use of derivatives will be for hedgingpurposes only and as approved by the IRDA.

STRATEGY: To dynamically manage the allocation between equities and fixed income instruments, while using derivatives when necessary and for hedging purposes only. The equity investment strategy will revolve around building and actively managing awell-diversified equity portfolio of value & growth driven fundamentally strong blue-chipcompanies by following a research-focused investment approach. On the fixed income side, investments will be made in government securities, high rated corporate bonds and money market instruments.

Holding

NAV as on 31st July 2017: ₹ 16.9455

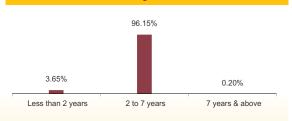
Asset held as on 31st July 2017: ₹ 828.10 Cr

SECURITIES

FUND MANAGER: Mr. Sumit Poddar (Equity), Mr. Ajit Kumar PPB (Debt)

SECURITIES	Holding
GOVERNMENT SECURITIES	18.34%
 8.12% Government Of India 2020 8.27% Government Of India 2020 8.43% State Government Of Kerala 2020 8.42% State Government Of Andhra Pradesh 2020 7.8% Government Of India 2020 	14.19% 2.84% 0.63% 0.63% 0.05%
CORPORATE DEBT	36.74%
8.35% LIC Housing Finance Ltd. 2020 8.93% Power Grid Corpn. Of India Ltd. 2020 8.85% Power Grid Corpn. Of India Ltd. 2020 8.78% Power Finance Corpn. Ltd. 2020 8.4% Larsen & Toubro Ltd. 2020 8.67% LIC Housing Finance Ltd. 2020 Rural Electrification Corpn. Ltd. 2020 7.5% ICICI Home Finance Co. Ltd. 2020 8.88% LIC Housing Finance Ltd. 2020 8.18% NTPC Ltd. 2020 Other Corporate Debt	4.10% 3.19% 3.18% 3.16% 3.13% 3.13% 2.61% 2.43% 1.89% 1.88% 8.03%
EQUITY	40.59%
HDFC Bank Ltd. Housing Development Finance Corpn. Ltd. Reliance Industries Ltd. ICICI Bank Ltd. ITC Ltd. Infosys Ltd. Maruti Suzuki India Ltd. Kotak Mahindra Bank Ltd. Larsen & Toubro Ltd. State Bank Of India Other Equity	3.28% 3.21% 3.20% 2.81% 2.60% 2.55% 2.15% 1.62% 1.60% 1.40% 16.18%
MMI, Deposits, CBLO & Others	4.32%

Rating Profile Asset Allocation MMI, Deposits, CBLO & Others G-Secs Sovereign NCD 18.34% 33.92% 4.32% 36.74% AAA Equities 66.08% **Sectoral Allocation BANKING** 27.06% OIL AND GAS 13.25% **AUTOMOBILE** 11.55% **FMCG** 10.48% SOFTWARE / IT 10.33% FINANCIAL SERVICES 8.05% TELECOMMUNICATION 4.04% **CAPITAL GOODS** 3.95% **POWER** 3.51% **PHARMACEUTICALS** 3.37% **OTHERS** 4.42% **Maturity (in years)** 3.18 **Yield to Maturity** 6.88% **Modified Duration** 2.66



Maturity Profile





Fund Update:

Exposure to equities has decreased to 40.59% from 41.36% and MMI has increased to 4.32% from 3.60% on a MOM basis.

Platinum advantage fund continues to be predominantly invested in large cap stocks and highest rated fixed income instruments.

Foresight Single Pay Fund

SFIN No.ULIF02610/02/11BSLFSITSP1109



About The Fund Date of Inception: 22-Feb-11

OBJECTIVE: To optimise the participation in an actively managed well-diversified equity portfolio of fundamentally strong blue chip companies while using debt instruments and derivatives tolock-in capital appreciations. The use of derivatives will be for hedging purposes only and as approved by the IRDA.

STRATEGY: To optimise the participation in an actively managed well-diversified equity portfolio of fundamentally strong blue chip companies while using debt instruments and derivatives to lock-in capital appreciations. The use of derivatives will be for hedging purposes only and as approved by the IRDA.


NAV as on 31st July 2017: ₹ 18.0652

Asset held as on 31st July 2017: ₹ 79.85 Cr

FUND MANAGER: Mr. Dhrumil Shah (Equity), Mr. Ajit Kumar (Debt)

SECURITIES	Holding
GOVERNMENT SECURITIES	8.89%
7.8% Government Of India 2021	5.34%
8.79% Government Of India 2021	2.23%
8.66% State Government Of Andhra Pradesh 2021	1.32%
CORPORATE DEBT	38.43%
9.36% Power Finance Corpn. Ltd. 2021	6.73%
8.54% NHPC Ltd. 2021	6.60%
8.44% Rural Electrification Corpn. Ltd. 2021	6.57%
8.93% Power Grid Corpn. Of India Ltd. 2021	6.01%
8.6% India Infradebt Ltd 2021	5.39%
9.57% Indian Railway Finance Corpn. Ltd. 2021	4.09%
9.15% Export Import Bank Of India 2021	2.67%
8.33% NTPC Ltd. 2021	0.26%
8.49% NTPC Ltd. 2025	0.09%
EQUITY	45.53%
HDFC Bank Ltd.	3.74%
Reliance Industries Ltd.	3.71%
Housing Development Finance Corpn. Ltd.	3.61%
ICICI Bank Ltd.	3.14%
ITC Ltd.	2.91%
Infosys Ltd. Maruti Suzuki India Ltd.	2.72% 2.54%
Larsen And Toubro Ltd.	2.54% 1.79%
Kotak Mahindra Bank Ltd.	1.79%
State Bank Of India	1.67%
Other Equity	17.91%
MMI, Deposits, CBLO & Others	7.15%

Asset	Allocation	Rating Profile
NCD 38.43%	G-Secs MMI, Deposits, 8.89% CBLO & Others 7.15%	Sovereign 22.96%
	Equities 45.53%	AAA 77.04%

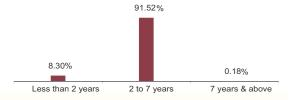


Maturity (in years)	3.79
Yield to Maturity	6.99%

Modified Duration

Maturity Profile

3.02



Fund Update:

Exposure to equities has decreased to 45.53% from 46.14% and MMI has increased to 7.15% from 6.36% on a MOM basis.

Foresight single pay fund continues to be predominantly invested in large cap stocks and highest rated fixed income instruments.

Equity 36.36 (46%)

Debt 43.49 (54%)

AUM (in Cr)

Foresight 5 Pay Fund

SFIN No.ULIF02510/02/11BSLFSIT5P1109



About The Fund Date of Inception: 22-Feb-11

OBJECTIVE: To optimise the participation in an actively managed well-diversified equity portfolio of fundamentally strong blue chip companies while using debt instruments and derivatives tolock-in capital appreciations. The use of derivatives will be for hedging purposes only and as approved by the IRDA.

STRATEGY: To optimise the participation in an actively managed well-diversified equity portfolio of fundamentally strong blue chip companies while using debt instruments and derivatives to lock-in capital appreciations. The use of derivatives will be for hedging purposes only and as approved by the IRDA.

NAV as on 31st July 2017: ₹ 16.5659

FUND MANAGER: Mr. Dhrumil Shah (Equity), Mr. Ajit Kumar PPB (Debt)

14AV 43 011 013t 0411 2011. \ 10.0000			
Asset held as on 31st July 2017: ₹ 2548.64 Cr	FUND MANAGER: Mr.		
SECURITIES	Holding		
GOVERNMENT SECURITIES	14.40%		
7.8% Government Of India 2021 8.79% Government Of India 2021 7.94% Government Of India 2021 8.66% State Government Of Andhra Pradesh 2021 6.65% Government Of India 2023 8.56% State Government Of Andhra Pradesh 2021 7.8% Government Of India 2020 10.25% Government Of India 2021 8.15% Government Of India 2022 8.24% Government Of India 2018 Other Government Securities	5.84% 3.37% 1.53% 1.00% 0.50% 0.41% 0.28% 0.21% 0.19% 0.17% 0.91%		
CORPORATE DEBT	39.26%		
9.57% Indian Railway Finance Corpn. Ltd. 2021 8.33% NTPC Ltd. 2021 8.44% Rural Electrification Corpn. Ltd. 2021 8.55% Power Finance Corpn. Ltd. 2021 8.54% NHPC Ltd. 2021 9.75% Larsen & Toubro Ltd. 2022 7.5% Power Finance Corpn. Ltd. 2021 9.61% Power Finance Corpn. Ltd. 2021 9.48% Rural Electrification Corpn. Ltd. 2021 9.3% Export Import Bank Of India 2022 Other Corporate Debt	3.59% 2.03% 1.65% 1.61% 1.45% 1.08% 0.99% 0.91% 0.87% 0.85% 24.23%		
EQUITY	41.09%		
HDFC Bank Ltd. Housing Development Finance Corpn. Ltd. Reliance Industries Ltd. ICICI Bank Ltd. ITC Ltd. Maruti Suzuki India Ltd. Infosys Ltd. Kotak Mahindra Bank Ltd. Larsen And Toubro Ltd. State Bank Of India Other Equity	3.52% 3.24% 3.15% 2.77% 2.66% 2.32% 2.16% 1.67% 1.64% 1.47%		

Rating Profile Asset Allocation G-Secs MMI, Deposits, Sovereign 14.40% CBLO & Others AA 0.01% 5.25% 27.04% NCD Equities AAA 39.26% **Sectoral Allocation BANKING** 28.48% OIL AND GAS 12.91% **AUTOMOBILE** 11.63% **FMCG** 10.12% SOFTWARE / IT 9.93% FINANCIAL SERVICES 8.01% TELECOMMUNICATION 4.09% **CAPITAL GOODS** 3.99% **POWER** 3.36% **PHARMACEUTICALS** 3.22% **OTHERS** 4.25% **Maturity (in years)** 3.88 Yield to Maturity 6.97% **Modified Duration** 3.10 **Maturity Profile** 87.61% 11.14% 1.25%

MMI, Deposits, CBLO & Others

AUM (in Cr)



Fund Update:

Less than 2 years

Exposure to equities has slightly decreased to 41.09% from 41.35% and MMI has increased to 5.25% from 4.12% a MOM basis.

2 to 7 years

7 years & above

Foresight 5 pay fund continues to be predominantly invested in large cap stocks and highest rated fixed income instruments.

5.25%



About The Fund Date of Inception: 16-Dec-09

OBJECTIVE: To optimize the participation in an actively managed well-diversified equity portfolio of fundamentally strong blue chip companies which using debt instruments and derivatives to ensure capital protection after five years. The use of derivatives will be for hedging purposes only and as approved by the IRDA.

STRATEGY: To dynamically manage the allocation between equities and fixed income instruments, while using derivatives when necessary and for hedging purposes only. The equity investment strategy will revolve around building and actively managing a well-diversified equity portfolio of value & growth driven fundamentally strong blue chip companies by following a research-focused investment approach. On the fixed income side, investments will be made in government securities, high rated corporate bonds and money market instruments.

NAV as on 31st July 2017: ₹ 19.6624

HDFC Bank Ltd. Reliance Industries Ltd.

ICICI Bank Ltd. Maruti Suzuki India Ltd.

Kotak Mahindra Bank Ltd.

Infosys Ltd. Larsen & Toubro Ltd. State Bank Of India

Other Equity

Housing Development Finance Corpn. Ltd.

ITC Ltd.

Asset held as on 31st July 2017: ₹ 26.65 Cr

FUND MANAGER: Mr. Sumit Poddar (Equity), Mr. Ajit Kumar (Debt)

7.0000 1.010 do 01.010 daily 20111 (20100 0.	. 5.12
SECURITIES	Holding
GOVERNMENT SECURITIES	3.97%
7.8% Government Of India 2020	3.97%
CORPORATE DEBT	38.09%
9.25% Power Grid Corpn. Of India Ltd. 2019	7.89%
8.6% Steel Authority Of India Ltd. 2019	7.65%
9.4% Housing Development Finance Corpn. Ltd. 2019	6.24%
8.7% Power Finance Corpn. Ltd. 2020	5.83%
8.76% Power Finance Corpn. Ltd. 2019	3.88%
8.55% Tata Sons Ltd. 2020	3.48%
8.37% National Bank For Agri. And Rural Development 2020	1.95%
9.63% Rural Electrification Corpn. Ltd. 2019	1.17
EQUITY	54.37%

5.83%	
3.88%	
3.48%	
1.95%	
1.17	
54.37%	
4.90%	
4.90% 4.41%	
4.41%	
4.41% 3.84%	
4.41% 3.84% 3.77%	
4.41% 3.84% 3.77% 3.41%	
4.41% 3.84% 3.77% 3.41% 3.08%	
4.41% 3.84% 3.77% 3.41% 3.08% 2.64%	

1.89% 22.01%

3.56%



Sectoral Allocation		
BANKING		28.13%
OIL AND GAS	13.57%	
AUTOMOBILE	12.10%	
FMCG	10.43%	
SOFTWARE / IT	9.17%	
FINANCIAL SERVICES	7.06%	
CAPITAL GOODS	4.39%	
TELECOMMUNICATION	3.90%	
PHARMACEUTICALS	3.33%	
POWER	3.29%	
OTHERS	4.64%	

Maturity (in years)	2.38
Yield to Maturity	7 09%

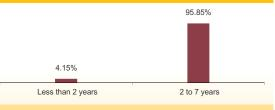
Modified Duration 2.01

Equity 14.49 (54%)	
	Debt 12.16 (46%)

MMI, Deposits, CBLO & Others

AUM (in Cr)

Maturity Profile



Fund Update:

Exposure to equities has increased to 54.37% from 53.38% and MMI has increased to 3.56% from 2.38% on a MOM basis.

Titanium I fund continues to be predominantly invested in large cap stocks and highest rated fixed income instruments.

Titanium II Fund

SFIN No.ULIF02011/12/09BSLITITAN2109



About The Fund Date of Inception: 16-Mar-10

OBJECTIVE: To optimize the participation in an actively managed well-diversified equity portfolio of fundamentally strong blue chip companies which using debt instruments and derivatives to ensure capital protection after five years. The use of derivatives will be for hedging purposes only and as approved by the IRDA.

STRATEGY: To dynamically manage the allocation between equities and fixed incomeinstruments, while using derivatives when necessary and for hedging purposes only. The equity investment strategy will revolve around building and actively managing a well-diversified equity portfolio of value & growth driven fundamentally strong bluechip companies by following a research-focused investment approach. On the fixed income side, investments will be made in government securities, high rated corporate bonds and money market instruments.

NAV as on 31st July 2017: ₹ 19.1717

Asset held as on 31st July 2017: ₹ 7.32 Cr

FUND MANAGER: Mr. Sumit Poddar (Equity), Mr. Ajit Kumar (Debt)

SECURITIES

GOVERNMENT SECURITIES

8.27% Government Of India 2020 7.8% Government Of India 2020

CORPORATE DEBT

8.49% NHPC Ltd. 2020

8.37% National Bank For Agri. And Rural Development 2020

8.75% Reliance Industries Ltd. 2020

EQUITY

HDFC Bank Ltd.

Housing Development Finance Corpn. Ltd.

Reliance Industries Ltd.

ITC Ltd.

ICICI Bank I td.

Maruti Suzuki India Ltd.

Infosys Ltd.

Larsen & Toubro Ltd.

State Bank Of India

Kotak Mahindra Bank Ltd.

Other Equity

MMI, Deposits, CBLO & Others

AUM (in Cr)



Holding

22.05%

14.29% 7.76%

17.07%

7.14%

5.67% 4.27%

56.81%

5.07%

4.66%

4.46%

4.01% 3.51%

3.17%

2.68% 2.50%

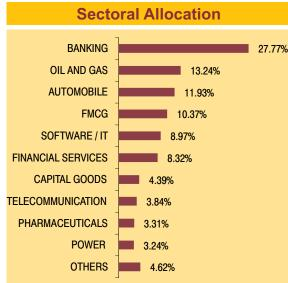
2.09%

1.93%

22.73%

4.07%



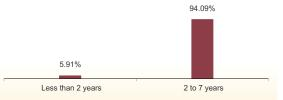


Maturity (in years) 2.73

Yield to Maturity 6.62%

Modified Duration 2.36

Maturity Profile



Fund Update:

Exposure to equities has slightly increased to 56.81% from 56.63% and MMI has increased to 4.07% from 1.81% on a MOM basis.

Titanium II fund continues to be predominantly invested in large cap stocks and highest rated fixed income instruments.

Titanium III Fund

SFIN No.ULIF02111/12/09BSLITITAN3109



Date of Inception: 16-Jun-10 **About The Fund**

OBJECTIVE: To optimize the participation in an actively managed well-diversified equity portfolio of fundamentally strong blue chip companies which using debt instruments and derivatives to ensure capital protection after five years. The use of derivatives will be for hedging purposes only and as approved by the IRDA.

STRATEGY: To dynamically manage the allocation between equities and fixed income instruments, while using derivatives when necessary and for hedging purposes only. The equity investment strategy will revolve around building and actively managing a well-diversified equity portfolio of value & growth driven fundamentally strong bluechip companies by following a research-focused investment approach. On the fixed income side, investments will be made in government securities, high rated corporate bonds and money market instruments.

14.25%

20.02%

14.25%

8.61%

5.71% 2.87%

2.83%

5.59%

4.61%

4.58%

4.45%

3.62%

3.51%

2.96%

2.78%

2.23%

2.07%

25.62%

3.71%

62.02%

NAV as on 31st July 2017: ₹ 17.3014

Asset held as on 31st July 2017: ₹ 3.64 Cr FUND MANAGER: Mr. Sumit Poddar (Equity), Mr. Ajit Kumar (Debt)

SECURITIES

GOVERNMENT SECURITIES

8.27% Government Of India 2020

CORPORATE DEBT

8.95% LIC Housing Finance Ltd. 2020 8.37% National Bank For Agri. And Rural Development 2020 8.75% Reliance Industries Ltd. 2020

Tata Sons Ltd. 2020

EQUITY

HDFC Bank Ltd. Housing Development Finance Corpn. Ltd.

Reliance Industries Ltd.

ITC Ltd. Maruti Suzuki India Ltd.

ICICI Bank Ltd. Infosys Ltd.

Larsen & Toubro Ltd.

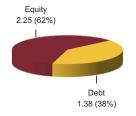
Kotak Mahindra Bank Ltd.

State Bank Of India

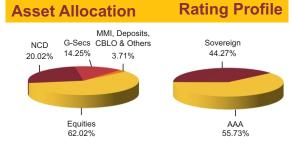
Other Equity

MMI, Deposits, CBLO & Others

AUM (in Cr)



Holding



Sectoral Allocation



2.80

Yield to Maturity

6.83%

Modified Duration

2.37

Maturity Profile



Fund Update:

Exposure to equities has increased to 62.02% from 59.51% and MMI has slightly decreased to 3.71% from 3.79% on a MOM basis.

Titanium III fund continues to be predominantly invested in large cap stocks and highest rated fixed income instruments.

Pension Nourish Fund

SFIN No.ULIF00604/03/03BSLNOURISH109



Rating Profile

About The Fund

Date of Inception: 12-Mar-03

OBJECTIVE: The objective of this Investment Fund Option is to generate consistent returns through active management of fixed income portfolio and focus on creating long-term equity portfolio, which will enhance yield of composite portfolio with minimum risk.

STRATEGY: To invest in fixed income securities with marginal exposure to equity up to 10% at low level of risk. This product is suitable for those who want to preserve their capital and earn steady return on investment through higher exposure to debt securities.

NAV as on 31st July 2017: ₹ 33.0087

Asset held as on 31st July 2017: ₹ 10.27 Cr

BENCHMARK: BSE 100, Crisil Composite Bond Fund Index & Crisil Liquid Fund Index

Asset Allocation

FUND MANAGER: Mr. Sumit Poddar (Equity), Mr. Ajit Kumar PPB (Debt)

Pension Nourish ---- BM

AUM (in Cr) Equity 0.98 (10%)

Debt 9.29 (90%)

MMI, Deposits, Equities G-Sec Sovereign CBLO & Others 9.51% 41.17% 5 43% 3.43% NCD AAA 50.04% 55.39%

Sectoral Allocation

Jul-14 Jan-16 Jul-13 Jan-14 Jul-15

SECURITIES

Holding

GOVERNMENT SECURITIES

8.33% Government Of India 2026 8.3% Government Of India 2040 8.28% Government Of India 2027

7.59% Government Of India 2026

35.03%

15.94% 8.11% 6.38% 4.60%

50.04%

9.58%

9.13%

8.92%

5.39%

4.30%

3.44%

2.92%

2.14%

2.11% 2.09%

0.01%

BANKING 22.42% FINANCIAL SERVICES 11.94% OIL AND GAS 10.27% SOFTWARE / IT 8.57% **AUTOMOBILE** 6.08% **PHARMACEUTICALS** 5 65% **FMCG** 5.48% **CAPITAL GOODS** 4.74% **TELECOMMUNICATION** 4.41% MANUFACTURING 4.14% **OTHERS** 16.30%

CORPORATE DEBT

8.4% Nuclear Power Corpn. Of India Ltd. 2028 9.04% Rural Electrification Corpn. Ltd. 2019

8.12% Ongc Mangalore Petrochemicals Limited 2019

9.95% Food Corporation Of India 2022

9.37% Power Finance Corpn. Ltd. 2024

10.7% Indian Railway Finance Corpn. Ltd. 2023

8.9% Steel Authority Of India Ltd. 2019

9.74% Tata Sons Ltd. 2024

9.15% Export Import Bank Of India 2022

9.36% Power Finance Corpn. Ltd. 2021

Other Corporate Debt

Maturity (in years)

8.13

Yield to Maturity

7.13%

EQUITY 9.51%

HDFC Bank Ltd.

Housing Development Finance Corpn. Ltd.

Reliance Industries Ltd.

ITC Ltd.

Infosys Ltd. ICICI Bank Ltd.

Bajaj Finance Ltd.

Larsen & Toubro Ltd.

State Bank Of India

Maruti Suzuki India Ltd.

Other Equity

0.83% 0.62% 0.61% 0.41% 0.39% 0.35% 0.32%

0.30%

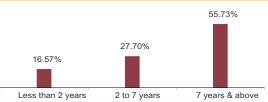
0.25% 0.23%

5.22%

5.43%

Modified Duration 5.25

Maturity Profile



MMI, Deposits, CBLO & Others

Fund Update:

Exposure to equities has slightly decreased to 9.51% from 9.90% and MMI has increased to 5.43% from 4.70% on a MOM basis.

Pension nourish fund continues to be predominantly invested in highest rated fixed income instruments.

Pension Growth Fund

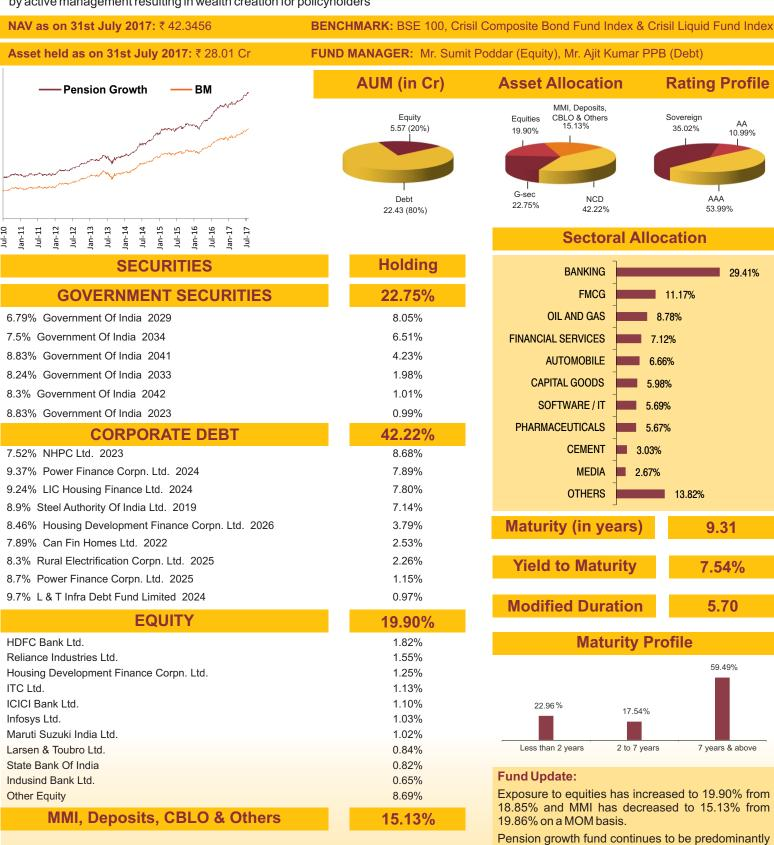
SFIN No.ULIF00504/03/03BSLIGROWTH109



About The Fund Date of Inception: 18-Mar-03

OBJECTIVE: This Investment Fund Option helps you grow your capital through enhanced returns over a medium to long term period through investments in equity and debt instruments, thereby providing a good balance between risk and return. This Investment Fund Option is suitable for those who want to earn a higher return on investment through balanced exposure to equity and debt securities.

STRATEGY: To earn capital appreciation by maintaining diversified equity portfolio and seek to earn regular return on the fixed income portfolio by active management resulting in wealth creation for policyholders



invested in highest rated fixed income instruments.

Pension Enrich Fund

SFIN No.ULIF00404/03/03BSLIENRICH109



Date of Inception: 12-Mar-03 **About The Fund**

OBJECTIVE: This Investment Fund Option helps build your capital and generate better returns at moderate level of risk, over a medium or long-term period through a proper balance of investment in equity and debt.

STRATEGY: To generate better return with moderate level of risk through active management of fixed income portfolio and focus on creating a long-term equity portfolio, which will enhance yield of the composite portfolio with low level of risk.

NAV as on 31st July 2017: ₹ 51.3840

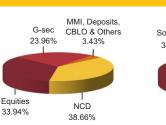
Asset held as on 31st July 2017: ₹ 147.68 Cr

BENCHMARK: BSE 100, Crisil Composite Bond Fund Index & Crisil Liquid Fund Index

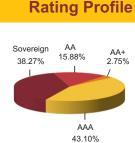
FUND MANAGER: Mr. Dhrumil Shah (Equity), Mr. Ajit Kumar PPB (Debt)

Pension Enrich -Jul-13 Jan-14 Jul-15 Jan-16

AUM (in Cr) Equity 50.13 (34%) Debt



Asset Allocation



SECURITIES

GOVERNMENT SECURITIES

8.28% Government Of India 2027 7.59% Government Of India 2026

8.6% Government Of India 2028

8.3% Government Of India 2042 9.15% Government Of India 2024

Holding 23.96%

97.55 (66%)

9.24% 7.11% 4.58% 1.52% 1.51%

BANKING 23.88% OIL AND GAS 10.94% FINANCIAL SERVICES 9.30% **AUTOMOBILE** 8.24% **FMCG** 6.45% MANUFACTURING 5.57% **CAPITAL GOODS** 4.82% **METAL** 4.62% **PHARMACEUTICALS** 4.18% CONSTRUCTION 3.47% **OTHERS** 18.53%

Sectoral Allocation

CORPORATE DEBT

9.25% Power Grid Corpn. Of India Ltd. 2027 9.2% Cholamandalam Investment And Finance Co. Ltd. 2019

8.12% Export Import Bank Of India 2031 9.95% Food Corporation Of India 2022

9.55% Hindalco Industries Ltd. 2022 8.9% Steel Authority Of India Ltd. 2019

9.18% Housing Development Finance Corpn. Ltd. 2018

9.81% Power Finance Corpn. Ltd. 2018

8.74% Mahindra Rural Housing Finance Ltd 2019

9.37% Power Finance Corpn. Ltd. 2024

Other Corporate Debt

38.66%

7.69% 5.05% 3.46% 2.25% 2.18% 2.03% 1.92% 1.89% 1.72% 1.50% 8.98%

Maturity (in years)

8.27

Yield to Maturity

7.24%

Modified Duration

5.26

EQUITY

Housing Development Finance Corpn. Ltd. Reliance Industries Ltd. ITC Ltd. HDFC Bank Ltd. Maruti Suzuki India Ltd. Indusind Bank Ltd.

Larsen & Toubro Ltd. ICICI Bank Ltd.

Kotak Mahindra Bank Ltd.

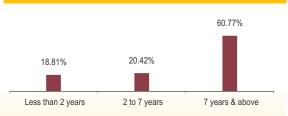
Infosys Ltd. Other Equity

MMI, Deposits, CBLO & Others

33.94% 1.78% 1.77% 1.74% 1.73% 1.57% 1.45% 1.26% 1.26% 1.13% 1.11% 19.13%

3.43%

Maturity Profile



Fund Update:

Exposure to equities has slightly increased to 33.94% from 33.69% and MMI has increased to 3.43% from 2.56% on a MOM basis.

Pension enrich fund continues to be predominantly invested in large cap stocks and highest rated fixed income instruments.

Annexure as on 31st July 2017

Figures in percentage(%)



r iguies in personage(70)				mourance	
Distribution Confidence Const.		9.75% State Bank Of Bikaner And Jaipur 2019	0.57	9.37% Power Finance Corpn. Ltd. 2024	0.33
Birla Liquid Plus Fund		9.75% State Bank Of Bikaner And Jaipur 2020	0.57	9.25% LIC Housing Finance Ltd. 2022	0.32
Government Securities	7.23	9.75% State Bank Of Bikaner And Jaipur 2018	0.57	8.85% Axis Bank Ltd. 2024	0.32
Government of India 2017	7.23	9.75% State Bank Of Bikaner And Jaipur 2018	0.57	9.45% LIC Housing Finance Ltd. 2022	0.32
Corporate Debt	61.50	9.75% State Bank Of Bikaner And Jaipur 2018	0.57	9.5% Housing Development Finance Corpn. Ltd. 2	0.16
9.43% Indian Railway Finance Corpn. Ltd. 2018	9.31	9.75% State Bank Of Bikaner And Jaipur 2018	0.57	10.1% Power Grid Corpn. Of India Ltd. 2022	0.10
NABARD 2018	7.35	9.75% State Bank Of Bikaner And Jaipur 2018	0.57	2% Tata Steel Ltd. 2022	0.08
8.95% Power Finance Corpn. Ltd. 2018	7.28	9.75% State Bank Of Bikaner And Jaipur 2019	0.57	MMI, Deposits, CBLO & Others	9.24
9.4% Vedanta Limited 2022	5.48	LIC Mutual Fund	0.39	LIC Mutual Fund	1.48
8.35% Petronet LNG Ltd. 2018	4.59	Cash & Cash Equivalent	6.68	UTI Mutual Fund	0.80
7.93% Power Grid Corpn. Of India Ltd. 2018	4.59	Pirla Income Adventage Fund		9% Corporation Bank 2018	0.74
8.9% Steel Authority Of India Ltd. 2019	4.55	Birla Income Advantage Fund		9% Corporation Bank 2018 8.5% Bank Of Baroda 2018	0.74 0.60
8.6% LIC Housing Finance Ltd. 2018	3.50	Government Securities	41.75	8.5% Corporation Bank 2018	0.15
9.64% Power Grid Corpn. Of India Ltd. 2018	3.26	6.79% Government of India 2029	7.42	8.75% Corporation Bank 2019	0.15
9.75% LIC Housing Finance Ltd. 2018	2.78	7.61% Government of India 2030	5.46	9.75% State Bank Of Bikaner And Jaipur 2019 9.75% State Bank Of Bikaner And Jaipur 2019	0.15 0.15
8.96% Hero Fincorp Ltd 2018 7.45% Tata Industries Ltd 2018	2.76 2.73	6.97% Government of India 2026	5.28	9.75% State Bank Of Bikaner And Jaipur 2018	0.15
8.9% Power Finance Corpn. Ltd. 2018	1.47	8.17% Government of India 2044	4.65	9.75% State Bank Of Bikaner And Jaipur 2019	0.15
9.05% Sundaram Finance Ltd. 2018	1.47	8.24% Government of India 2033	4.25	9.75% State Bank Of Bikaner And Jaipur 2018	0.15
9.5% Housing Development Finance Corpn. Ltd. 2		8.21% State Government Of Rajasthan 2026	3.91	9.75% State Bank Of Bikaner And Jaipur 2019 9.75% State Bank Of Bikaner And Jaipur 2019	0.15 0.15
		6.57% Government of India 2033 8.13% Government of India 2045	3.60 2.15	9.75% State Bank Of Bikaner And Jaipur 2019	0.15
MMI, Deposits, CBLO & Others	31.28	6.79% Government of India 2027	1.52	9.75% State Bank Of Bikaner And Jaipur 2019	0.15
Tata Motors Ltd. 2018	7.71	6.62% Government of India 2027	1.39	Cash & Cash Equivalent	3.26
Bharat Financial Inclusion Ltd 2017	7.51	8.83% Government of India 2041	0.88	Birla Income Advantage Guarante	ed
Equitas Finance Limited 2017	4.97	8.97% Government of India 2030	0.51	6	20.04
Housing Development Finance Corpn. Ltd. 2017	2.24	8.3% Government of India 2040	0.50	7.35% Government of India 2024	30.81
UTI Mutual Fund	1.07	8.28% Government of India 2027	0.24	8.17% Government of India 2024	7.91 4.53
8.75% Corporation Bank 2018	0.90	Corporate Debt	49.01	7.61% Government of India 2030	4.53
8.75% Corporation Bank 2018	0.90	8.05% NTPC Ltd. 2026	2.33	8.83% Government of India 2041	3.63
Birla Sun Life Mutual Fund	0.90	8.25% Tata Sons Ltd. 2022	2.28	7.59% Government of India 2029	3.61
7.4% Corporation Bank 2017	0.86	8.85% Tata Capital Financial Services Limited 2019	2.27	8.79% Government of India 2021	2.81
9.11% Corporation Bank 2018	0.86	8.12% ONGC Mangalore Petrochemicals Limited 2	019 1.73	8.6% Government of India 2028	1.71
9.11% Corporation Bank 2018	0.86	9.6% Hindalco Industries Ltd. 2022	1.60	8.13% Government of India 2045	1.71
Cash & Cash Equivalent	2.48	8.45% Housing Development Finance Corpn. Ltd.		8.3% Government of India 2040	0.86
Birla Assure Fund		8.2% Power Grid Corpn. Of India Ltd. 2025	1.56	Corporate Debt	64.37
2		8.72% Kotak Mahindra Bank Ltd. 2022	1.55	8.12% Export Import Bank Of India 2031	4.08
Corporate Debt	77.64	8.75% Housing Development Finance Corpn. Ltd. 2 Tata Motors Finance Ltd. 2019	1.52	7.89% Can Fin Homes Ltd. 2022	3.89
7.48% Gruh Finance Ltd. 2019	5.82	9.13% Cholamandalam Investment	1.52	8.5% Repco Home Finance Ltd 2019	3.86
7.55% Tube Investments Of India Ltd. 2020	5.80	And Finance Co. Ltd. 2019	1.21	7.63% PNB Housing Finance Limited 2020	3.85
9.81% Power Finance Corpn. Ltd. 2018	5.55	9.55% Hindalco Industries Ltd. 2022	1.19	7.55% Tube Investments Of India Ltd. 2020 8.14% Nuclear Power Corpn. Of India Ltd. 2026	3.84 3.26
8.12% ONGC Mangalore Petrochemicals Limited 2		8.83% Export Import Bank Of India 2023	1.11	8.13% Power Grid Corpn. Of India Ltd. 2022	3.19
8.4% Larsen & Toubro Ltd. 20208.37% Rural Electrification Corpn. Ltd. 2020	3.00 3.00	7.54% Gruh Finance Ltd. 2019	1.04	9.2% Cholamandalam Investment	0.10
8.4% Power Grid Corpn. Of India Ltd. 2020	3.00	6.99% Ultratech Cement Ltd. 2021	0.88	And Finance Co. Ltd. 2019	3.14
8.5% NHPC Ltd. 2019	2.98	9.34% Rural Electrification Corpn. Ltd. 2024	0.82	8.72% Kotak Mahindra Bank Ltd. 2022	2.41
8.13% Power Grid Corpn. Of India Ltd. 2020	2.98	8.93% Power Grid Corpn. Of India Ltd. 20258.4% Nuclear Power Corpn. Of India Ltd. 2029	0.81 0.81	9.13% Cholamandalam Investment And Finance Co. Ltd. 2019	2.35
9.13% Cholamandalam Investment And		8.85% NHPC Ltd. 2026	0.81	8.5% Indiabulls Housing Finance Ltd 2020	2.34
Finance Co. Ltd. 2019	2.96	8.4% Power Grid Corpn. Of India Ltd. 2029	0.80	7.9% Nirma Ltd. 2020	2.32
8.85% Axis Finance Limited 2019	2.95	8.4% Power Grid Corpn. Of India Ltd. 2027	0.80	8.5% NHPC Ltd. 2030	2.10
7.89% Can Fin Homes Ltd. 2022 8.95% Power Finance Corpn. Ltd. 2018	2.93 2.93	8.5% NHPC Ltd. 2026	0.80	9.25% Power Grid Corpn. Of India Ltd. 2027	1.74
8.5% Repco Home Finance Ltd 2019	2.93	8.4% Power Grid Corpn. Of India Ltd. 2028	0.80	9.4% Rural Electrification Corpn. Ltd. 2021 8.2% Power Finance Corpn. Ltd. 2025	1.65 1.60
7.15% Indian Railway Finance Corpn. Ltd. 2018	2.91	9.25% Reliance Jio Infocomm Limited 2024	0.80	10.5% AU Small Finance Bank Limited 2019	1.58
9.63% Rural Electrification Corpn. Ltd. 2019	2.70	8.5% NHPC Ltd. 2025	0.79	Tata Motors Finance Ltd. 2019	1.57
8.37% NABARD 2020	1.80	8.4% Power Grid Corpn. Of India Ltd. 2026	0.79	8.74% Mahindra Rural Housing Finance Ltd 2019	1.56
8.74% Mahindra Rural Housing Finance Ltd 2019	1.77	8.44% Housing Development Finance Corpn. Ltd. 3		8.14% Nuclear Power Corpn. Of India Ltd. 2027	1.23
7.63% PNB Housing Finance Limited 2020	1.74	9.39% Power Finance Corpn. Ltd. 2029 8.55% LIC Housing Finance Ltd. 2025	0.79 0.79	8.85% Axis Bank Ltd. 2024 9.36% Power Finance Corpn. Ltd. 2021	0.83 0.82
6.99% Ultratech Cement Ltd. 2021	1.72	8.65% India Infradebt Ltd 2026	0.79	9.25% Reliance Jio Infocomm Limited 2024	0.82
10.5% AU Small Finance Bank Limited 2019	1.49	8.13% Power Grid Corpn. Of India Ltd. 2021	0.77	8.84% Power Finance Corpn. Ltd. 2023	0.82
9.3% Power Grid Corpn. Of India Ltd. 2018 9% LIC Housing Finance Ltd. 2020	1.48 1.21	10.5% AU Small Finance Bank Limited 2019	0.76	9.44% LIC Housing Finance Ltd. 2019	0.80
9% LIC Housing Finance Ltd. 2020 9.97% HDB Financial Services Ltd 2018	1.21	8.49% L&T Infra Debt Fund Limited 2025	0.76	8.4% Larsen & Toubro Ltd. 2020	0.80
8.33% Indian Railway Finance Corpn. Ltd. 2019	1.18	9.2% Cholamandalam Investment		8.37% NABARD 2020	0.80
9% Indiabulls Housing Finance Ltd 2019	1.18	And Finance Co. Ltd. 2023	0.76	8.51% India Infradebt Ltd 2021	0.79
7.9% Nirma Ltd. 2020	1.17	7.6% ICICI Bank Ltd. 2023	0.75 0.75	8.49% L&T Infra Debt Fund Limited 2025 9% Indiabulls Housing Finance Ltd 2019	0.79 0.78
9.75% Tata Motors Ltd. 2020	1.04	7.6% Axis Bank Ltd. 2023 7.9% Nirma Ltd. 2020	0.75	7.54% Gruh Finance Ltd. 2019	0.77
9.2% Cholamandalam Investment And Finance Co. Ltd. 2019	1.01	8.5% Repco Home Finance Ltd 2019	0.75	9.23% LIC Housing Finance Ltd. 2022	0.58
8.71% Can Fin Homes Ltd. 2018	0.88	8.5% LIC Housing Finance Ltd. 2025	0.69	9.81% Power Finance Corpn. Ltd. 2018	0.55
8.6% LIC Housing Finance Ltd. 2018	0.88	8.5% Indiabulls Housing Finance Ltd 2020	0.60	10.7% Indian Railway Finance Corpn. Ltd. 2023	0.45
9.05% Sundaram Finance Ltd. 2018	0.70	7.53% Ultratech Cement Ltd. 2026	0.60	9.48% Rural Electrification Corpn. Ltd. 2021 8.7% Power Grid Corpn. Of India Ltd. 2023	0.41 0.41
9.7% Power Finance Corpn. Ltd. 2021	0.63	9.7% Tata Sons Ltd. 2022	0.56	7.93% Power Grid Corpn. Of India Ltd. 2028	0.41
9.61% Power Finance Corpn. Ltd. 2021	0.63	9.75% Tata Motors Ltd. 2020	0.55	9.04% Rural Electrification Corpn. Ltd. 2019	0.40
MMI, Deposits, CBLO & Others	22.36	8.37% Rural Electrification Corpn. Ltd. 2020	0.54	8.85% NHPC Ltd. 2019	0.39
Bharat Financial Inclusion Ltd 2017	22.36	8.95% HDFC Bank Ltd. 2022	0.52	7.6% Axis Bank Ltd. 2023	0.39
Tata Motors Ltd. 2018	4.60 3.54	9.74% Tata Sons Ltd. 2024 8.4% Power Grid Corpn. Of India Ltd. 2030	0.49 0.48	MMI, Deposits, CBLO & Others	4.82
UTI Mutual Fund	3.54 1.61	8.4% Power Grid Corpn. Of India Ltd. 2030 8.87% Export Import Bank Of India 2022	0.48 0.48	Birla Sun Life Mutual Fund	2.36
Birla Sun Life Mutual Fund	0.95	8.2% Power Finance Corpn. Ltd. 2025	0.46	Cash & Cash Equivalent	2.47
	0.50				



Birla Protector Fund					
Government Securities	37.04	Equity	9.75	Corporate Debt	44.83
7.88% Government of India 2030	9.16	Housing Development Finance Corpn. Ltd.	0.56	8.76% HDB Financial Services Ltd 2017	3.32
7.59% Government of India 2029	5.10	ITC Ltd.	0.50	9.25% Power Grid Corpn. Of India Ltd. 2027	3.13
7.59% Government of India 2026	3.84	Reliance Industries Ltd. Maruti Suzuki India Ltd.	0.49 0.45	8.65% Rural Electrification Corpn. Ltd. 2019	2.90
8.33% Government of India 2026	3.06	IndusInd Bank Ltd.	0.42	9.81% Power Finance Corpn. Ltd. 2018	2.85
9.23% Government of India 2043	2.87	HDFC Bank Ltd.	0.40	8.5% Indian Railway Finance Corpn. Ltd. 2020	1.91
8.28% Government of India 2027 8.24% Government of India 2027	2.00 1.93	ICICI Bank Ltd. Larsen & Toubro Ltd.	0.36 0.35	8.85% Axis Bank Ltd. 2024	1.86
7.95% Government of India 2032	1.70	Infosys Ltd.	0.32	8.12% Export Import Bank Of India 2031	1.84
8.3% Government of India 2042	1.37	Kotak Mahindra Bank Ltd.	0.24	8.5% NHPC Ltd. 2022	1.83
8.6% Government of India 2028	1.36	Hindalco Industries Ltd. Federal Bank Ltd.	0.23 0.22	8.65% India Infradebt Ltd 2020	1.78
7.5% Government of India 2034	1.28	Zee Entertainment Enterprises Ltd.	0.21	Tata Motors Finance Ltd. 2019	1.77
8.83% Government of India 2041	1.16	Hindustan Petroleum Corpn. Ltd.	0.20	8.042% Bajaj Finance Ltd. 2021	1.75
8.32% Government of India 2032	0.95	NBCC India Limited	0.20	8.45% Housing Development Finance Corpn. Ltd. 202	26 1.47
6.79% Government of India 2029	0.73	Sun Pharmaceutical Inds. Ltd. UPL Limited	0.19 0.19	8.4% Larsen & Toubro Ltd. 2020	1.43
8.13% Government of India 2022	0.42	State Bank of India	0.18	8.19% Indian Railway Finance Corpn. Ltd. 2019	1.41
7.8% Government of India 2020	0.10	Bajaj Finance Ltd.	0.16	8.9% Steel Authority Of India Ltd. 2019	1.38
Corporate Debt	49.94 3.34	Petronet LNG Ltd. Mahindra And Mahindra Ltd.	0.16 0.15	8.5% Repco Home Finance Ltd 2019	1.04
2% Tata Steel Ltd. 2022 9.57% Indian Railway Finance Corpn. Ltd. 2021	2.66	Tata Chemicals Ltd.	0.15	9.39% Power Finance Corpn. Ltd. 2029	1.00
10.85% Rural Electrification Corpn. Ltd. 2018	2.29	DCB Bank Limited	0.14	9.35% Rural Electrification Corpn. Ltd. 2022	0.94
8.9% Steel Authority Of India Ltd. 2019	1.95	Tata Communications Ltd.	0.14	8.7% Power Finance Corpn. Ltd. 2020	0.93
8.51% India Infradebt Ltd 2021	1.76	Finolex Cables Asian Paints Ltd.	0.13 0.13	9.35% Power Grid Corpn. Of India Ltd. 2018	0.89
8.7% Sundaram Finance Ltd. 2017	1.54	Raymond Ltd.	0.13	8.84% Axis Finance Limited 2018	0.87
9.25% Power Grid Corpn. Of India Ltd. 2027	1.38	S.P. Apparels Limited	0.12	10.85% Rural Electrification Corpn. Ltd. 2018	0.83
9.61% Power Finance Corpn. Ltd. 2021	1.32	Yes Bank Ltd. Bajaj Finserv Ltd.	0.12 0.12	8.48% LIC Housing Finance Ltd. 2026	0.73
9.25% Power Grid Corpn. Of India Ltd. 2021	1.32	Indraprastha Gas Ltd.	0.12	9.95% Tata Motors Ltd. 2020	0.73
9.4% Rural Electrification Corpn. Ltd. 2021	1.32	NMDC Ltd	0.11	8.3% Rural Electrification Corpn. Ltd. 2025	0.73
8.85% Axis Bank Ltd. 2024	1.31	Glenmark Pharmaceuticals Ltd.	0.11	8.72% Kotak Mahindra Bank Ltd. 2022	0.72
8.88% Export Import Bank Of India 2022	1.31	Delta Corp Ltd. Chennai Petroleum Corporation Limited	0.11 0.11	8.74% Mahindra Rural Housing Finance Ltd 2019	0.70
9.55% Hindalco Industries Ltd. 20228.45% Housing Development Finance Corpn. Ltd. 202	1.31	Indian Bank	0.10	8.64% Power Grid Corpn. Of India Ltd. 2018	0.70
8.5% NHPC Ltd. 2021	1.28	MRF Ltd.	0.10	9.39% Power Finance Corpn. Ltd. 2024	0.57
9.32% Power Finance Corpn. Ltd. 2019	1.27	GAIL (India) Ltd. Bharat Forge Ltd.	0.10 0.10	9.7% Power Finance Corpn. Ltd. 2018	0.54
8.85% Bajaj Finance Ltd. 2021	1.27	Container Corpn. Of India Ltd.	0.09	9.61% Power Finance Corpn. Ltd. 2021	0.37
8.96% Power Finance Corpn. Ltd. 2019	1.27	Aurobindo Pharma Ltd.	0.09	8.85% Power Grid Corpn. Of India Ltd. 2022	0.37
Tata Motors Finance Ltd. 2019	1.25	Tata Motors Ltd. Capital First Limited	0.08 0.08	9.75% Tata Motors Ltd. 2020	0.37
8.042% Bajaj Finance Ltd. 2021	1.24	Fortis Healthcare	0.08	8.49% L&T Infra Debt Fund Limited 2025	0.35
8.76% HDB Financial Services Ltd 2017	1.22	Grasim Industries Ltd.	0.08	8.12% ONGC Mangalore Petrochemicals Limited 2019	
7.6% Axis Bank Ltd. 2023	1.11	Dalmia Bharat Limited	0.07	7.6% Housing Development Finance Corpn. Ltd. 2017	
9.35% Rural Electrification Corpn. Ltd. 2022	1.04	Persistent Systems Ltd. Interglobe Aviation Limited	0.07 0.07	11.95% HDFC Ltd. 2018	0.11
9.34% Rural Electrification Corpn. Ltd. 20249.95% Food Corporation Of India 2022	1.03 0.95	Shoppers Stop Ltd.	0.06	NABARD 2017	0.07
9.95% Tata Motors Ltd. 2020	0.95	Ujjivan Financial Services Ltd	0.06	9.74% Tata Sons Ltd. 2024	0.04
8.05% NTPC Ltd. 2026	0.77	Ramkrishna Forgings Limited Hero Motocorp Limited	0.06 0.06	8.6% Steel Authority Of India Ltd. 2019	0.04
8.74% Mahindra Rural Housing Finance Ltd 2019	0.75	Bajaj Electricals Ltd.	0.05	Equity	19.50
8.5% Repco Home Finance Ltd 2019	0.74	HCL Technologies Ltd.	0.05	Housing Development Finance Corpn. Ltd.	1.12
9.5% Housing Development Finance Corpn. Ltd. 201	7 0.73	Siemens Ltd. Maharashtra Seamless Ltd.	0.05 0.05	ITC Ltd.	1.00
10.85% Rural Electrification Corpn. Ltd. 2018	0.69	India Cements Ltd.	0.05	Reliance Industries Ltd. Maruti Suzuki India Ltd.	0.96 0.88
9.35% Power Grid Corpn. Of India Ltd. 2018	0.63	Escorts Limited	0.05	IndusInd Bank Ltd.	0.84
8.84% Axis Finance Limited 2018	0.62	Karur Vysya Bank Ltd.	0.04 0.04	HDFC Bank Ltd.	0.81
9.25% LIC Housing Finance Ltd. 2022	0.53	Muthoot Finance Ltd. Deepak Nitrite	0.04	ICICI Bank Ltd. Larsen & Toubro Ltd.	0.73 0.69
8.85% Power Grid Corpn. Of India Ltd. 2022	0.52	MOIL Ltd	0.03	Infosys Ltd.	0.62
8.48% LIC Housing Finance Ltd. 2026 8.72% Kotak Mahindra Bank Ltd. 2022	0.52 0.51	Sonata Software Ltd	0.03	Kotak Mahindra Bank Ltd.	0.61
9.65% Cholamandalam Investment	0.51	Aditya Birla Capital Limited 6% Zee Telefilms 2022	0.02 0.01	Hindalco Industries Ltd. Federal Bank Ltd.	0.46 0.46
And Finance Co. Ltd. 2018	0.50	MMI, Deposits, CBLO & Others	3.26	Zee Entertainment Enterprises Ltd.	0.42
7.54% Gruh Finance Ltd. 2019	0.49	Birla Sun Life Mutual Fund	0.33	Mahindra And Mahindra Ltd.	0.40
8.68% National Capital Region Planning Board 2020	0.49	Cash & Cash Equivalent	2.93	Hindustan Petroleum Corpn. Ltd. NBCC India Limited	0.40 0.39
8.8% Power Grid Corpn. Of India Ltd. 2019	0.44	Birla Builder Fund		Sun Pharmaceutical Inds. Ltd.	0.38
9.7% Power Finance Corpn. Ltd. 2018	0.43			State Bank of India	0.35
8.65% Rural Electrification Corpn. Ltd. 2020	0.40	Government Securities	32.55	Bajaj Finance Ltd.	0.32
8.7% Power Finance Corpn. Ltd. 2020 11% Power Finance Corpn. Ltd. 2018	0.38 0.28	8.28% Government of India 2027	6.13	Finolex Cables Tata Chemicals Ltd.	0.30
9.75% Tata Motors Ltd. 2020	0.28	7.59% Government of India 2026 6.97% Government of India 2026	5.43 4.92	DCB Bank Limited	0.28
8.3% Rural Electrification Corpn. Ltd. 2025	0.26	8.17% Government of India 2044	3.85	Vedanta Limited	0.27
8.37% NABARD 2020	0.25	7.88% Government of India 2030	3.70	Asian Paints Ltd. Raymond Ltd.	0.25 0.25
8.19% Indian Railway Finance Corpn. Ltd. 2019	0.25	8.32% Government of India 2032	2.97	ITD Cementation India Limited	0.25
8.33% Indian Railway Finance Corpn. Ltd. 2019	0.25	8.79% Government of India 2021 7.95% Government of India 2032	1.68 1.59	S.P. Apparels Limited	0.25
8.71% Can Fin Homes Ltd. 2018	0.25	8.3% Government of India 2040	1.26	Yes Bank Ltd. Petronet LNG Ltd.	0.24 0.24
8.4% Power Grid Corpn. Of India Ltd. 2030	0.21	8.08% Government of India 2022	0.91	Petronet LNG Ltd. Bajaj Finserv Ltd.	0.24
		7.8% Government of India 2021	0.10		

Birla Sun Life
Insurance

	0.00	A 1- D - 1 141	0.00	7 F00/ Courses to finding 2000	0.04
Indraprastha Gas Ltd. UPL Limited	0.23 0.23	Axis Bank Ltd. Deepak Nitrite	0.38 0.37	7.59% Government of India 2029 7.8% Government of India 2020	0.01
NMDC Ltd	0.23	Muthoot Finance Ltd.	0.34		00001
Glenmark Pharmaceuticals Ltd.	0.22	Britannia Industries Ltd. Indian Oil Corpn. Ltd.	0.34 0.29	Corporate Debt 3	33.01
Delta Corp Ltd.	0.22	Glenmark Pharmaceuticals Ltd.	0.29		
Chennai Petroleum Corporation Limited	0.21	NBCC India Limited	0.28	2% Tata Steel Ltd. 2022 10.75% Reliance Industries Ltd. 2018	1.01
Indian Bank	0.21	Hindalco Industries Ltd. Delta Corp Ltd.	0.28 0.27	9.05% State Bank of India 2020	0.70
GAIL (India) Ltd.	0.20	Cyient Limited	0.27	7.23% Power Finance Corpn. Ltd. 2027	0.56
Bharat Forge Ltd.	0.20	DCB Bank Limited	0.26	9.1% State Bank Of Mysore 2019	0.45
MRF Ltd.	0.19	Kalpataru Power Transmission Ltd.	0.26	8.55% Indian Railway Finance Corpn. Ltd. 2019	0.43
Container Corpn. Of India Ltd.	0.19	ITD Cementation India Limited Himatsingka Seide Limited	0.25 0.24	7.5% Apollo Tyres Ltd. 2023	0.42
Aurobindo Pharma Ltd.	0.18 0.16	Narayana Hrudayalaya Limited	0.24	10.85% Punjab National Bank 2023	0.40
Fortis Healthcare Tata Motors Ltd.	0.16	Aurobindo Pharma Ltd.	0.24	9.02% Rural Electrification Corpn. Ltd. 2022	0.39
Dalmia Bharat Limited	0.15	GAIL (India) Ltd. Tata Communications Ltd.	0.23 0.22	9.02% Tata Motors Ltd. 2021	0.38
Interglobe Aviation Limited	0.13	Interglobe Aviation Limited	0.21	9.15% Larsen & Toubro Ltd. 2020	0.38
Grasim Industries Ltd.	0.13	S.P. Apparels Limited	0.19	8.27% Rural Electrification Corpn. Ltd. 2025	0.38
Shoppers Stop Ltd.	0.13	Hindustan Petroleum Corpn. Ltd.	0.16	8.95% Larsen & Toubro Ltd. 2020	0.37
Ujjivan Financial Services Ltd	0.12	Prestige Estates Ltd Ujjivan Financial Services Ltd	0.16 0.15	8.03% Power Finance Corpn. Ltd. 2026 8.525% LIC Housing Finance Ltd. 2020	0.37
Ramkrishna Forgings Limited	0.12	Ambuja Cements Ltd.	0.14	8.15% Tata Steel Ltd. 2026	0.36
Hero Motocorp Limited	0.12	Sobha Limited	0.13	7.3% Power Grid Corpn. Of India Ltd. 2027	0.36
Bajaj Electricals Ltd.	0.11	Manpasand Beverages Limited Bharat Electronics Ltd.	0.13 0.13	9.35% Rural Electrification Corpn. Ltd. 2022	0.34
Siemens Ltd.	0.10	Future Retail Limited	0.13	8.57% Rural Electrification Corpn. Ltd. 2024	0.31
Maharashtra Seamless Ltd.	0.10	Maharashtra Seamless Ltd.	0.13	9.75% Tata Motors Ltd. 2020	0.30
Sonata Software Ltd	0.10	Federal Bank Ltd.	0.13	8.37% NABARD 2020	0.30
India Cements Ltd.	0.10	NTPC Ltd. Tata Chemicals Ltd.	0.12 0.12	10.7% Indian Railway Finance Corpn. Ltd. 2023	0.30
Narayana Hrudayalaya Limited	0.10	India Cements Ltd.	0.12	8.7% Power Finance Corpn. Ltd. 2020	0.30
Escorts Limited	0.09	Petronet LNG Ltd.	0.12	8.36% Power Finance Corpn. Ltd. 2020	0.30
Karur Vysya Bank Ltd. Muthoot Finance Ltd.	0.09 0.08	Dr. Reddys Laboratories Ltd. 6% Zee Telefilms 2022	0.11 0.03	8.63% L&T Infra Debt Fund Limited 2026	0.30
Muthoot Finance Ltd. Deepak Nitrite	0.08	MMI, Deposits, CBLO & Others	8.68	9.9% Housing Development Finance Corpn. Ltd. 2018	
MOIL Ltd	0.05			7.95% LIC Housing Finance Ltd. 2022	0.29
Vedanta Limited	0.04	LIC Mutual Fund UTI Mutual Fund	1.52 1.50		0.29
6% Zee Telefilms 2022	0.04	Kotak MF	1.41	7.6% Axis Bank Ltd. 2023 7.6% Tata Sons Ltd. 2021	0.29
Aditya Birla Capital Limited	0.03	Birla Sun Life Mutual Fund Tata Mutual Fund	1.01	11.95% Housing Development Finance Corpn. Ltd. 2018	
MMI, Deposits, CBLO & Others	3.13	Clearing Corporation Of India Ltd. 2017	0.75 0.24	9.55% Hindalco Industries Ltd. 2022	0.28
Birla Sun Life Mutual Fund	0.15	Cash & Cash Equivalent	2.23	9% Export Import Bank Of India 2019	0.27
Cash & Cash Equivalent	2.98	Birla Enhancer Fund		9.15% Larsen & Toubro Ltd. 2019	0.26
·		Diria Elinander i and		8.5% Indian Railway Finance Corpn. Ltd. 2020	0.25
Birla Balancer Fund		Government Securities	26.88	9.25% LIC Housing Finance Ltd. 2023	0.24
		9.23% Government of India 2043	3.41	9.15% State Bank Of Patiala 2020	0.24
Government Securities	53.11	8.6% Government of India 2028	2.97	8.48% Power Finance Corpn. Ltd. 2024	0.23
8.17% Government of India 2044	8.37	8.83% Government of India 2023	1.87	9.3% Housing Development Finance Corpn. Ltd. 2021	0.23
8.33% Government of India 2026	6.68	9.2% Government of India 2030	1.55	8.78% Power Finance Corpn. Ltd. 2020	0.22
					0.22
8.97% Government of India 2030	6.18	8.17% Government of India 2044	1.53	8.97% Tata Sons Ltd. 2020	
8.2% Government of India 2022	5.52	6.97% Government of India 2026	1.36	8.65% India Infradebt Ltd 2020	0.22
8.2% Government of India 2022 8.6% Government of India 2028	5.52 5.12	6.97% Government of India 2026 7.88% Government of India 2030	1.36 1.30	8.65% India Infradebt Ltd 2020 8.44% Can Fin Homes Ltd. 2018	0.22 0.22
8.2% Government of India 20228.6% Government of India 20287.95% Government of India 2032	5.52 5.12 2.98	6.97% Government of India 2026 7.88% Government of India 2030 7.95% Government of India 2032	1.36 1.30 1.27	8.65% India Infradebt Ltd 2020 8.44% Can Fin Homes Ltd. 2018 7.6% ICICI Bank Ltd. 2023	0.22 0.22 0.22
8.2% Government of India 20228.6% Government of India 20287.95% Government of India 20325.64% Government of India 2019	5.52 5.12 2.98 2.88	6.97% Government of India 2026 7.88% Government of India 2030	1.36 1.30	8.65% India Infradebt Ltd 20208.44% Can Fin Homes Ltd. 20187.6% ICICI Bank Ltd. 20238.8% Power Grid Corpn. Of India Ltd. 2019	0.22 0.22 0.22 0.21
8.2% Government of India 20228.6% Government of India 20287.95% Government of India 20325.64% Government of India 20197.46% Government of India 2017	5.52 5.12 2.98 2.88 2.30	6.97% Government of India 2026 7.88% Government of India 2030 7.95% Government of India 2032 8.26% Government of India 2027 8.13% Government of India 2045 8.28% Government of India 2032	1.36 1.30 1.27 1.00 0.98 0.76	 8.65% India Infradebt Ltd 2020 8.44% Can Fin Homes Ltd. 2018 7.6% ICICI Bank Ltd. 2023 8.8% Power Grid Corpn. Of India Ltd. 2019 9.1% HDFC Bank Ltd. 2022 	0.22 0.22 0.22 0.21 0.20
 8.2% Government of India 2022 8.6% Government of India 2028 7.95% Government of India 2032 5.64% Government of India 2019 7.46% Government of India 2017 8.32% Government of India 2032 	5.52 5.12 2.98 2.88 2.30 2.04	6.97% Government of India 2026 7.88% Government of India 2030 7.95% Government of India 2032 8.26% Government of India 2027 8.13% Government of India 2045 8.28% Government of India 2032 8.33% Government of India 2026	1.36 1.30 1.27 1.00 0.98 0.76 0.73	8.65% India Infradebt Ltd 20208.44% Can Fin Homes Ltd. 20187.6% ICICI Bank Ltd. 20238.8% Power Grid Corpn. Of India Ltd. 2019	0.22 0.22 0.22 0.21 0.20
 8.2% Government of India 2022 8.6% Government of India 2028 7.95% Government of India 2032 5.64% Government of India 2019 7.46% Government of India 2017 8.32% Government of India 2032 8.3% Government of India 2042 	5.52 5.12 2.98 2.88 2.30 2.04 1.72	6.97% Government of India 2026 7.88% Government of India 2030 7.95% Government of India 2032 8.26% Government of India 2027 8.13% Government of India 2045 8.28% Government of India 2032 8.33% Government of India 2026 8.24% Government of India 2027	1.36 1.30 1.27 1.00 0.98 0.76 0.73	 8.65% India Infradebt Ltd 2020 8.44% Can Fin Homes Ltd. 2018 7.6% ICICI Bank Ltd. 2023 8.8% Power Grid Corpn. Of India Ltd. 2019 9.1% HDFC Bank Ltd. 2022 8.58% Housing Development Finance Corpn. Ltd. 2018 	0.22 0.22 0.22 0.21 0.20 0.20
8.2% Government of India 2022 8.6% Government of India 2028 7.95% Government of India 2032 5.64% Government of India 2019 7.46% Government of India 2017 8.32% Government of India 2032 8.3% Government of India 2042 8.79% Government of India 2021	5.52 5.12 2.98 2.88 2.30 2.04 1.72 1.65	6.97% Government of India 2026 7.88% Government of India 2030 7.95% Government of India 2032 8.26% Government of India 2027 8.13% Government of India 2045 8.28% Government of India 2032 8.33% Government of India 2026 8.24% Government of India 2027 7.06% Government of India 2046	1.36 1.30 1.27 1.00 0.98 0.76 0.73 0.66 0.64	 8.65% India Infradebt Ltd 2020 8.44% Can Fin Homes Ltd. 2018 7.6% ICICI Bank Ltd. 2023 8.8% Power Grid Corpn. Of India Ltd. 2019 9.1% HDFC Bank Ltd. 2022 8.58% Housing Development Finance Corpn. Ltd. 2018 9.15% ICICI Bank Ltd. 2022 	0.22 0.22 0.22 0.21 0.20 0.20 0.18
 8.2% Government of India 2022 8.6% Government of India 2028 7.95% Government of India 2032 5.64% Government of India 2019 7.46% Government of India 2017 8.32% Government of India 2032 8.3% Government of India 2042 	5.52 5.12 2.98 2.88 2.30 2.04 1.72 1.65 1.62	6.97% Government of India 2026 7.88% Government of India 2030 7.95% Government of India 2032 8.26% Government of India 2027 8.13% Government of India 2045 8.28% Government of India 2032 8.33% Government of India 2026 8.24% Government of India 2027	1.36 1.30 1.27 1.00 0.98 0.76 0.73	 8.65% India Infradebt Ltd 2020 8.44% Can Fin Homes Ltd. 2018 7.6% ICICI Bank Ltd. 2023 8.8% Power Grid Corpn. Of India Ltd. 2019 9.1% HDFC Bank Ltd. 2022 8.58% Housing Development Finance Corpn. Ltd. 2018 9.15% ICICI Bank Ltd. 2022 8.71% Can Fin Homes Ltd. 2018 8.93% Power Grid Corpn. Of India Ltd. 2025 9.1% State Bank of India 2019 	0.22 0.22 0.21 0.20 0.20 0.18 0.18 0.18
8.2% Government of India 2022 8.6% Government of India 2028 7.95% Government of India 2032 5.64% Government of India 2019 7.46% Government of India 2017 8.32% Government of India 2032 8.3% Government of India 2042 8.79% Government of India 2021 8.15% Government of India 2021	5.52 5.12 2.98 2.88 2.30 2.04 1.72 1.65	6.97% Government of India 2026 7.88% Government of India 2030 7.95% Government of India 2032 8.26% Government of India 2027 8.13% Government of India 2045 8.28% Government of India 2032 8.33% Government of India 2026 8.24% Government of India 2027 7.06% Government of India 2027 8.28% Government of India 2046 8.28% Government of India 2027	1.36 1.30 1.27 1.00 0.98 0.76 0.73 0.66 0.64	 8.65% India Infradebt Ltd 2020 8.44% Can Fin Homes Ltd. 2018 7.6% ICICI Bank Ltd. 2023 8.8% Power Grid Corpn. Of India Ltd. 2019 9.1% HDFC Bank Ltd. 2022 8.58% Housing Development Finance Corpn. Ltd. 2018 9.15% ICICI Bank Ltd. 2022 8.71% Can Fin Homes Ltd. 2018 8.93% Power Grid Corpn. Of India Ltd. 2025 9.1% State Bank of India 2019 8.72% Kotak Mahindra Bank Ltd. 2022 	0.22 0.22 0.21 0.20 0.20 0.18 0.18 0.18 0.18
8.2% Government of India 2022 8.6% Government of India 2028 7.95% Government of India 2032 5.64% Government of India 2019 7.46% Government of India 2017 8.32% Government of India 2032 8.3% Government of India 2042 8.79% Government of India 2021 8.15% Government of India 2021 8.15% Government of India 2022 6.9% Government of India 2019	5.52 5.12 2.98 2.88 2.30 2.04 1.72 1.65 1.62	6.97% Government of India 2026 7.88% Government of India 2030 7.95% Government of India 2032 8.26% Government of India 2027 8.13% Government of India 2045 8.28% Government of India 2032 8.33% Government of India 2026 8.24% Government of India 2027 7.06% Government of India 2027 7.06% Government of India 2027 8.28% Government of India 2027 8.3% Government of India 2022 8.15% Government of India 2029 8.15% Government of India 2029	1.36 1.30 1.27 1.00 0.98 0.76 0.73 0.66 0.64 0.63 0.62 0.57	8.65% India Infradebt Ltd 2020 8.44% Can Fin Homes Ltd. 2018 7.6% ICICI Bank Ltd. 2023 8.8% Power Grid Corpn. Of India Ltd. 2019 9.1% HDFC Bank Ltd. 2022 8.58% Housing Development Finance Corpn. Ltd. 2018 9.15% ICICI Bank Ltd. 2022 8.71% Can Fin Homes Ltd. 2018 8.93% Power Grid Corpn. Of India Ltd. 2025 9.11% State Bank of India 2019 8.72% Kotak Mahindra Bank Ltd. 2022 9.7% Tata Sons Ltd. 2022	0.22 0.22 0.21 0.20 0.20 0.18 0.18 0.18 0.18 0.18
8.2% Government of India 2022 8.6% Government of India 2028 7.95% Government of India 2032 5.64% Government of India 2019 7.46% Government of India 2017 8.32% Government of India 2032 8.3% Government of India 2042 8.79% Government of India 2021 8.15% Government of India 2022 6.9% Government of India 2019 7% Government of India 2022	5.52 5.12 2.98 2.88 2.30 2.04 1.72 1.65 1.62 1.54	6.97% Government of India 2026 7.88% Government of India 2030 7.95% Government of India 2032 8.26% Government of India 2027 8.13% Government of India 2045 8.28% Government of India 2032 8.33% Government of India 2026 8.24% Government of India 2027 7.06% Government of India 2027 7.06% Government of India 2046 8.28% Government of India 2047 8.3% Government of India 2042 8.79% Government of India 2029 8.15% Government of India 2022	1.36 1.30 1.27 1.00 0.98 0.76 0.73 0.66 0.64 0.63 0.62 0.57 0.54	8.65% India Infradebt Ltd 2020 8.44% Can Fin Homes Ltd. 2018 7.6% ICICI Bank Ltd. 2023 8.8% Power Grid Corpn. Of India Ltd. 2019 9.1% HDFC Bank Ltd. 2022 8.58% Housing Development Finance Corpn. Ltd. 2018 9.15% ICICI Bank Ltd. 2022 8.71% Can Fin Homes Ltd. 2018 8.93% Power Grid Corpn. Of India Ltd. 2025 9.1% State Bank of India 2019 8.72% Kotak Mahindra Bank Ltd. 2022 9.7% Tata Sons Ltd. 2022	0.22 0.22 0.21 0.20 0.20 0.18 0.18 0.18 0.18 0.18 0.18
8.2% Government of India 2022 8.6% Government of India 2028 7.95% Government of India 2032 5.64% Government of India 2019 7.46% Government of India 2017 8.32% Government of India 2032 8.3% Government of India 2042 8.79% Government of India 2021 8.15% Government of India 2022 6.9% Government of India 2019 7% Government of India 2019 7% Government of India 2022 8.08% Government of India 2022	5.52 5.12 2.98 2.88 2.30 2.04 1.72 1.65 1.62 1.54 1.52	6.97% Government of India 2026 7.88% Government of India 2030 7.95% Government of India 2032 8.26% Government of India 2027 8.13% Government of India 2045 8.28% Government of India 2032 8.33% Government of India 2026 8.24% Government of India 2027 7.06% Government of India 2027 7.06% Government of India 2027 8.3% Government of India 2046 8.28% Government of India 2042 6.79% Government of India 2022 8.15% Government of India 2022 8.25% Government of India 2022 8.25% State Government Of Punjab 2026	1.36 1.30 1.27 1.00 0.98 0.76 0.73 0.66 0.64 0.63 0.62 0.57 0.54 0.38	8.65% India Infradebt Ltd 2020 8.44% Can Fin Homes Ltd. 2018 7.6% ICICI Bank Ltd. 2023 8.8% Power Grid Corpn. Of India Ltd. 2019 9.1% HDFC Bank Ltd. 2022 8.58% Housing Development Finance Corpn. Ltd. 2018 9.15% ICICI Bank Ltd. 2022 8.71% Can Fin Homes Ltd. 2018 8.93% Power Grid Corpn. Of India Ltd. 2025 9.1% State Bank of India 2019 8.72% Kotak Mahindra Bank Ltd. 2022 9.7% Tata Sons Ltd. 2022 9.18% Tata Sons Ltd. 2020 8.9% Steel Authority Of India Ltd. 2019	0.22 0.22 0.21 0.20 0.20 0.18 0.18 0.18 0.18 0.18 0.16 0.16
8.2% Government of India 2022 8.6% Government of India 2028 7.95% Government of India 2032 5.64% Government of India 2019 7.46% Government of India 2017 8.32% Government of India 2032 8.3% Government of India 2042 8.79% Government of India 2021 8.15% Government of India 2021 6.9% Government of India 2022 6.9% Government of India 2022 8.08% Government of India 2022 8.08% Government of India 2022 8.28% Government of India 2032	5.52 5.12 2.98 2.88 2.30 2.04 1.72 1.65 1.62 1.54 1.52 1.30 0.85 0.84	6.97% Government of India 2026 7.88% Government of India 2030 7.95% Government of India 2032 8.26% Government of India 2027 8.13% Government of India 2045 8.28% Government of India 2032 8.33% Government of India 2026 8.24% Government of India 2027 7.06% Government of India 2027 7.06% Government of India 2027 8.3% Government of India 2027 8.3% Government of India 2022 8.2% Government of India 2022 8.15% Government of India 2022 8.2% State Government of India 2025 8.22% State Government of Punjab 2026 7.59% Government of India 2026	1.36 1.30 1.27 1.00 0.98 0.76 0.73 0.66 0.64 0.63 0.62 0.57 0.54 0.38	8.65% India Infradebt Ltd 2020 8.44% Can Fin Homes Ltd. 2018 7.6% ICICI Bank Ltd. 2023 8.8% Power Grid Corpn. Of India Ltd. 2019 9.1% HDFC Bank Ltd. 2022 8.58% Housing Development Finance Corpn. Ltd. 2018 9.15% ICICI Bank Ltd. 2022 8.71% Can Fin Homes Ltd. 2018 8.93% Power Grid Corpn. Of India Ltd. 2025 9.1% State Bank of India 2019 8.72% Kotak Mahindra Bank Ltd. 2022 9.7% Tata Sons Ltd. 2022 9.18% Tata Sons Ltd. 2020 8.9% Steel Authority Of India Ltd. 2019 9.9% Tata Sons Ltd. 2024	0.22 0.22 0.21 0.20 0.20 0.18 0.18 0.18 0.18 0.18 0.16 0.16
8.2% Government of India 2022 8.6% Government of India 2028 7.95% Government of India 2032 5.64% Government of India 2019 7.46% Government of India 2017 8.32% Government of India 2032 8.3% Government of India 2042 8.79% Government of India 2021 8.15% Government of India 2021 8.15% Government of India 2022 8.9% Government of India 2022 8.08% Government of India 2022 8.08% Government of India 2022 8.28% Government of India 2032 8.83% Government of India 2032	5.52 5.12 2.98 2.88 2.30 2.04 1.72 1.65 1.62 1.54 1.52 1.30 0.85	6.97% Government of India 2026 7.88% Government of India 2030 7.95% Government of India 2032 8.26% Government of India 2027 8.13% Government of India 2045 8.28% Government of India 2032 8.33% Government of India 2026 8.24% Government of India 2027 7.06% Government of India 2027 7.06% Government of India 2027 8.3% Government of India 2046 8.28% Government of India 2042 6.79% Government of India 2029 8.15% Government of India 2022 8.25% Government of India 2025 8.22% State Government Of Punjab 2026	1.36 1.30 1.27 1.00 0.98 0.76 0.73 0.66 0.64 0.63 0.62 0.57 0.54 0.38	8.65% India Infradebt Ltd 2020 8.44% Can Fin Homes Ltd. 2018 7.6% ICICI Bank Ltd. 2023 8.8% Power Grid Corpn. Of India Ltd. 2019 9.1% HDFC Bank Ltd. 2022 8.58% Housing Development Finance Corpn. Ltd. 2018 9.15% ICICI Bank Ltd. 2022 8.71% Can Fin Homes Ltd. 2018 8.93% Power Grid Corpn. Of India Ltd. 2025 9.1% State Bank of India 2019 8.72% Kotak Mahindra Bank Ltd. 2022 9.7% Tata Sons Ltd. 2022 9.18% Tata Sons Ltd. 2020 8.9% Steel Authority Of India Ltd. 2019 9.9% Tata Sons Ltd. 2024 8.7% Power Finance Corpn. Ltd. 2020	0.22 0.22 0.21 0.20 0.20 0.18 0.18 0.18 0.18 0.16 0.16 0.16
8.2% Government of India 2022 8.6% Government of India 2028 7.95% Government of India 2032 5.64% Government of India 2019 7.46% Government of India 2017 8.32% Government of India 2032 8.3% Government of India 2042 8.79% Government of India 2021 8.15% Government of India 2022 8.9% Government of India 2022 8.9% Government of India 2022 8.08% Government of India 2022 8.08% Government of India 2022 8.28% Government of India 2022 8.28% Government of India 2032 8.83% Government of India 2023	5.52 5.12 2.98 2.88 2.30 2.04 1.72 1.65 1.62 1.54 1.52 1.30 0.85 0.84	6.97% Government of India 2026 7.88% Government of India 2030 7.95% Government of India 2032 8.26% Government of India 2027 8.13% Government of India 2045 8.28% Government of India 2045 8.28% Government of India 2026 8.24% Government of India 2027 7.06% Government of India 2027 7.06% Government of India 2027 8.3% Government of India 2042 6.79% Government of India 2042 6.79% Government of India 2022 8.25% Government of India 2022 8.26% Government of India 2025 8.22% State Government Of Punjab 2026 7.59% Government of India 2026 6.79% Government of India 2027 8.08% Government of India 2027 8.08% Government of India 2022 8.2% Government of India 2027	1.36 1.30 1.27 1.00 0.98 0.76 0.73 0.66 0.64 0.63 0.62 0.57 0.54 0.38 0.38 0.38 0.37 0.36 0.37	8.65% India Infradebt Ltd 2020 8.44% Can Fin Homes Ltd. 2018 7.6% ICICI Bank Ltd. 2023 8.8% Power Grid Corpn. Of India Ltd. 2019 9.1% HDFC Bank Ltd. 2022 8.58% Housing Development Finance Corpn. Ltd. 2018 9.15% ICICI Bank Ltd. 2022 8.71% Can Fin Homes Ltd. 2018 8.93% Power Grid Corpn. Of India Ltd. 2025 9.1% State Bank of India 2019 8.72% Kotak Mahindra Bank Ltd. 2022 9.7% Tata Sons Ltd. 2022 9.18% Tata Sons Ltd. 2020 8.9% Steel Authority Of India Ltd. 2019 9.9% Tata Sons Ltd. 2024	0.22 0.22 0.21 0.20 0.20 0.18 0.18 0.18 0.18 0.18 0.16 0.16
8.2% Government of India 2022 8.6% Government of India 2028 7.95% Government of India 2032 5.64% Government of India 2019 7.46% Government of India 2017 8.32% Government of India 2032 8.3% Government of India 2042 8.79% Government of India 2021 8.15% Government of India 2021 8.15% Government of India 2022 6.9% Government of India 2022 6.9% Government of India 2022 8.08% Government of India 2022 8.28% Government of India 2022 8.28% Government of India 2022 8.28% Government of India 2023 8.83% Government of India 2023 Corporate Debt 9% Export Import Bank Of India 2019 9.39% Power Finance Corpn. Ltd. 2019	5.52 5.12 2.98 2.88 2.30 2.04 1.72 1.65 1.62 1.54 1.52 1.30 0.85 0.84 14.60 4.10 3.19	6.97% Government of India 2026 7.88% Government of India 2030 7.95% Government of India 2032 8.26% Government of India 2027 8.13% Government of India 2045 8.28% Government of India 2032 8.33% Government of India 2026 8.24% Government of India 2027 7.06% Government of India 2027 7.06% Government of India 2027 8.3% Government of India 2027 8.3% Government of India 2022 8.2% Government of India 2022 8.15% Government of India 2022 8.2% State Government of India 2022 8.2% State Government of India 2026 6.79% Government of India 2026 6.79% Government of India 2027 8.08% Government of India 2027 8.08% Government of India 2022 8.2% Government of India 2022 8.2% Government of India 2022 8.2% Government of India 2022 8.32% Government of India 2022 8.32% Government of India 2022	1.36 1.30 1.27 1.00 0.98 0.76 0.73 0.66 0.64 0.63 0.62 0.57 0.54 0.38 0.38 0.37 0.36 0.36 0.31 0.26	8.65% India Infradebt Ltd 2020 8.44% Can Fin Homes Ltd. 2018 7.6% ICICI Bank Ltd. 2023 8.8% Power Grid Corpn. Of India Ltd. 2019 9.1% HDFC Bank Ltd. 2022 8.58% Housing Development Finance Corpn. Ltd. 2018 9.15% ICICI Bank Ltd. 2022 8.71% Can Fin Homes Ltd. 2018 8.93% Power Grid Corpn. Of India Ltd. 2025 9.19% State Bank of India 2019 8.72% Kotak Mahindra Bank Ltd. 2022 9.7% Tata Sons Ltd. 2022 9.18% Tata Sons Ltd. 2022 9.9% Steel Authority Of India Ltd. 2019 9.9% Tata Sons Ltd. 2024 8.7% Power Finance Corpn. Ltd. 2020 8.5% NHPC Ltd. 2029	0.22 0.22 0.21 0.20 0.20 0.18 0.18 0.18 0.18 0.16 0.16 0.16 0.16
8.2% Government of India 2022 8.6% Government of India 2028 7.95% Government of India 2032 5.64% Government of India 2019 7.46% Government of India 2017 8.32% Government of India 2032 8.3% Government of India 2042 8.79% Government of India 2021 8.15% Government of India 2021 8.15% Government of India 2022 6.9% Government of India 2022 6.9% Government of India 2022 8.08% Government of India 2022 8.28% Government of India 2022 8.28% Government of India 2022 8.28% Government of India 2032 8.83% Government of India 2023 Corporate Debt 9% Export Import Bank Of India 2019 9.39% Power Finance Corpn. Ltd. 2019 9.47% Power Grid Corpn. Of India Ltd. 2022	5.52 5.12 2.98 2.88 2.30 2.04 1.72 1.65 1.62 1.54 1.52 1.30 0.85 0.84 14.60 4.10 3.19 2.51	6.97% Government of India 2026 7.88% Government of India 2030 7.95% Government of India 2032 8.26% Government of India 2027 8.13% Government of India 2045 8.28% Government of India 2032 8.33% Government of India 2026 8.24% Government of India 2027 7.06% Government of India 2027 7.06% Government of India 2027 8.3% Government of India 2027 8.3% Government of India 2029 8.15% Government of India 2029 8.15% Government of India 2025 8.22% State Government of Punjab 2026 7.55% Government of India 2025 8.28% Government of India 2027 8.08% Government of India 2022 8.29% Government of India 2022 8.32% Government of India 2022 8.32% Government of India 2032 8.4% Government of India 2024	1.36 1.30 1.27 1.00 0.98 0.76 0.73 0.66 0.64 0.63 0.62 0.57 0.54 0.38 0.38 0.38 0.37 0.36 0.31 0.26 0.23	8.65% India Infradebt Ltd 2020 8.44% Can Fin Homes Ltd. 2018 7.6% ICICI Bank Ltd. 2023 8.8% Power Grid Corpn. Of India Ltd. 2019 9.1% HDFC Bank Ltd. 2022 8.58% Housing Development Finance Corpn. Ltd. 2018 9.15% ICICI Bank Ltd. 2022 8.71% Can Fin Homes Ltd. 2018 8.93% Power Grid Corpn. Of India Ltd. 2025 9.1% State Bank of India 2019 8.72% Kotak Mahindra Bank Ltd. 2022 9.7% Tata Sons Ltd. 2022 9.18% Tata Sons Ltd. 2020 8.9% Steel Authority Of India Ltd. 2019 9.9% Tata Sons Ltd. 2024 8.7% Power Finance Corpn. Ltd. 2020 8.5% NHPC Ltd. 2029 8.5% NHPC Ltd. 2028	0.22 0.22 0.22 0.21 0.20 0.20 0.18 0.18 0.18 0.18 0.16 0.16 0.16 0.16 0.16 0.16 0.15
8.2% Government of India 2022 8.6% Government of India 2028 7.95% Government of India 2032 5.64% Government of India 2019 7.46% Government of India 2017 8.32% Government of India 2032 8.3% Government of India 2042 8.79% Government of India 2021 8.15% Government of India 2021 8.15% Government of India 2022 6.9% Government of India 2022 6.9% Government of India 2022 8.08% Government of India 2022 8.28% Government of India 2022 8.28% Government of India 2032 8.83% Government of India 2032 8.83% Government of India 2023 Corporate Debt 9% Export Import Bank Of India 2019 9.39% Power Finance Corpn. Ltd. 2019 9.47% Power Grid Corpn. Of India Ltd. 2022 9.35% Power Grid Corpn. Of India Ltd. 2021	5.52 5.12 2.98 2.88 2.30 2.04 1.72 1.65 1.62 1.54 1.52 1.30 0.85 0.84 14.60 4.10 3.19 2.51 1.65	6.97% Government of India 2026 7.88% Government of India 2030 7.95% Government of India 2032 8.26% Government of India 2027 8.13% Government of India 2045 8.28% Government of India 2032 8.33% Government of India 2026 8.24% Government of India 2027 7.06% Government of India 2027 7.06% Government of India 2027 8.3% Government of India 2027 8.3% Government of India 2022 8.2% Government of India 2022 8.15% Government of India 2022 8.2% State Government of India 2022 8.2% State Government of India 2026 6.79% Government of India 2026 6.79% Government of India 2027 8.08% Government of India 2027 8.08% Government of India 2022 8.2% Government of India 2022 8.2% Government of India 2022 8.2% Government of India 2022 8.32% Government of India 2022 8.32% Government of India 2022	1.36 1.30 1.27 1.00 0.98 0.76 0.73 0.66 0.64 0.63 0.62 0.57 0.54 0.38 0.38 0.37 0.36 0.36 0.31 0.26	8.65% India Infradebt Ltd 2020 8.44% Can Fin Homes Ltd. 2018 7.6% ICICI Bank Ltd. 2023 8.8% Power Grid Corpn. Of India Ltd. 2019 9.1% HDFC Bank Ltd. 2022 8.58% Housing Development Finance Corpn. Ltd. 2018 9.15% ICICI Bank Ltd. 2022 8.71% Can Fin Homes Ltd. 2018 8.93% Power Grid Corpn. Of India Ltd. 2025 9.19% State Bank of India 2019 8.72% Kotak Mahindra Bank Ltd. 2022 9.79% Tata Sons Ltd. 2022 9.18% Tata Sons Ltd. 2020 8.9% Steel Authority Of India Ltd. 2019 9.9% Tata Sons Ltd. 2024 8.7% Power Finance Corpn. Ltd. 2020 8.5% NHPC Ltd. 2029 8.5% NHPC Ltd. 2029 8.55% Power Grid Corpn. Of India Ltd. 2021 9.6% Hindalco Industries Ltd. 2022 8.82% Rural Electrification Corpn. Ltd. 2023	0.22 0.22 0.21 0.20 0.20 0.18 0.18 0.16 0.16 0.16 0.16 0.16 0.16 0.15 0.15
8.2% Government of India 2022 8.6% Government of India 2028 7.95% Government of India 2032 5.64% Government of India 2019 7.46% Government of India 2017 8.32% Government of India 2032 8.3% Government of India 2042 8.79% Government of India 2021 8.15% Government of India 2021 8.15% Government of India 2022 6.9% Government of India 2022 8.08% Government of India 2022 8.28% Government of India 2023 Corporate Debt 9% Export Import Bank Of India 2019 9.39% Power Finance Corpn. Ltd. 2019 9.47% Power Grid Corpn. Of India Ltd. 2022 9.35% Power Grid Corpn. Of India Ltd. 2021 8.9% Steel Authority Of India Ltd. 2019	5.52 5.12 2.98 2.88 2.30 2.04 1.72 1.65 1.62 1.54 1.52 1.30 0.85 0.84 14.60 4.10 3.19 2.51 1.65 1.65	6.97% Government of India 2026 7.88% Government of India 2030 7.95% Government of India 2032 8.26% Government of India 2027 8.13% Government of India 2045 8.28% Government of India 2022 8.33% Government of India 2026 8.24% Government of India 2027 7.06% Government of India 2027 7.06% Government of India 2027 8.3% Government of India 2042 8.28% Government of India 2042 8.29% Government of India 2022 8.29% Government of India 2022 8.29% Government of India 2025 8.22% State Government Of Punjab 2026 7.59% Government of India 2026 6.79% Government of India 2027 8.08% Government of India 2022 8.29% Government of India 2022 8.29% Government of India 2022 8.32% Government of India 2022 8.32% Government of India 2022 8.32% Government of India 2022 8.49% Government of India 2024 8.79% Government of India 2021	1.36 1.30 1.27 1.00 0.98 0.76 0.73 0.66 0.64 0.63 0.62 0.57 0.54 0.38 0.38 0.38 0.37 0.36 0.31 0.26 0.23 0.20	8.65% India Infradebt Ltd 2020 8.44% Can Fin Homes Ltd. 2018 7.6% ICICI Bank Ltd. 2023 8.8% Power Grid Corpn. Of India Ltd. 2019 9.1% HDFC Bank Ltd. 2022 8.58% Housing Development Finance Corpn. Ltd. 2018 9.15% ICICI Bank Ltd. 2022 8.71% Can Fin Homes Ltd. 2018 8.93% Power Grid Corpn. Of India Ltd. 2025 9.19% State Bank of India 2019 8.72% Kotak Mahindra Bank Ltd. 2022 9.77% Tata Sons Ltd. 2022 9.18% Tata Sons Ltd. 2022 9.18% Tata Sons Ltd. 2020 8.9% Steel Authority Of India Ltd. 2019 9.9% Tata Sons Ltd. 2024 8.7% Power Finance Corpn. Ltd. 2020 8.5% NHPC Ltd. 2028 9.35% Power Grid Corpn. Of India Ltd. 2021 9.6% Hindalco Industries Ltd. 2022 8.82% Rural Electrification Corpn. Ltd. 2023 8.83% Export Import Bank Of India 2023	0.22 0.22 0.22 0.21 0.20 0.18 0.18 0.18 0.16 0.16 0.16 0.16 0.16 0.15 0.15 0.15
8.2% Government of India 2022 8.6% Government of India 2028 7.95% Government of India 2032 5.64% Government of India 2019 7.46% Government of India 2017 8.32% Government of India 2032 8.3% Government of India 2042 8.79% Government of India 2021 8.15% Government of India 2021 8.15% Government of India 2022 6.9% Government of India 2022 8.88% Government of India 2022 8.28% Government of India 2023 Corporate Debt 9% Export Import Bank Of India 2019 9.39% Power Finance Corpn. Ltd. 2019 9.47% Power Grid Corpn. Of India Ltd. 2022 9.35% Power Grid Corpn. Of India Ltd. 2021 8.9% Steel Authority Of India Ltd. 2019 10.85% Rural Electrification Corpn. Ltd. 2018	5.52 5.12 2.98 2.88 2.30 2.04 1.72 1.65 1.62 1.54 1.52 1.30 0.85 0.84 14.60 4.10 3.19 2.51 1.65 1.65	6.97% Government of India 2026 7.88% Government of India 2030 7.95% Government of India 2032 8.26% Government of India 2027 8.13% Government of India 2045 8.28% Government of India 2032 8.33% Government of India 2026 8.24% Government of India 2027 7.06% Government of India 2027 7.06% Government of India 2027 8.3% Government of India 2027 8.3% Government of India 2029 8.15% Government of India 2029 8.15% Government of India 2029 8.29% Government of India 2025 8.22% State Government of India 2025 8.22% State Government of India 2026 6.79% Government of India 2026 6.79% Government of India 2022 8.28% Government of India 2022 8.28% Government of India 2022 8.32% Government of India 2022 8.32% Government of India 2022 8.35% Government of India 2021	1.36 1.30 1.27 1.00 0.98 0.76 0.73 0.66 0.64 0.63 0.62 0.57 0.54 0.38 0.38 0.38 0.37 0.36 0.31 0.26 0.23 0.20 0.19 0.14 0.13	8.65% India Infradebt Ltd 2020 8.44% Can Fin Homes Ltd. 2018 7.6% ICICI Bank Ltd. 2023 8.8% Power Grid Corpn. Of India Ltd. 2019 9.1% HDFC Bank Ltd. 2022 8.58% Housing Development Finance Corpn. Ltd. 2018 9.15% ICICI Bank Ltd. 2022 8.71% Can Fin Homes Ltd. 2018 8.93% Power Grid Corpn. Of India Ltd. 2025 9.1% State Bank of India 2019 8.72% Kotak Mahindra Bank Ltd. 2022 9.7% Tata Sons Ltd. 2022 9.18% Tata Sons Ltd. 2022 9.18% Tata Sons Ltd. 2020 8.9% Steel Authority Of India Ltd. 2019 9.9% Tata Sons Ltd. 2024 8.7% Power Finance Corpn. Ltd. 2020 8.5% NHPC Ltd. 2029 9.35% Power Grid Corpn. Of India Ltd. 2021 9.6% Hindalco Industries Ltd. 2022 8.82% Rural Electrification Corpn. Ltd. 2023 8.83% Export Import Bank Of India 2023 9.6% LIC Housing Finance Ltd. 2021	0.22 0.22 0.22 0.21 0.20 0.18 0.18 0.18 0.16 0.16 0.16 0.16 0.15 0.15 0.15
8.2% Government of India 2022 8.6% Government of India 2028 7.95% Government of India 2032 5.64% Government of India 2019 7.46% Government of India 2017 8.32% Government of India 2032 8.3% Government of India 2042 8.79% Government of India 2021 8.15% Government of India 2021 8.15% Government of India 2022 6.9% Government of India 2022 8.08% Government of India 2022 8.28% Government of India 2023 Corporate Debt 9% Export Import Bank Of India 2019 9.39% Power Finance Corpn. Ltd. 2019 9.47% Power Grid Corpn. Of India Ltd. 2022 9.35% Power Grid Corpn. Of India Ltd. 2021 8.9% Steel Authority Of India Ltd. 2019 10.85% Rural Electrification Corpn. Ltd. 2018 9.36% Power Finance Corpn. Ltd. 2021	5.52 5.12 2.98 2.88 2.30 2.04 1.72 1.65 1.62 1.54 1.52 1.30 0.85 0.84 14.60 4.10 3.19 2.51 1.65 1.65	6.97% Government of India 2026 7.88% Government of India 2030 7.95% Government of India 2032 8.26% Government of India 2027 8.13% Government of India 2045 8.28% Government of India 2032 8.33% Government of India 2026 8.24% Government of India 2027 7.06% Government of India 2027 7.06% Government of India 2027 8.3% Government of India 2027 8.3% Government of India 2027 8.3% Government of India 2029 8.15% Government of India 2022 8.2% State Government Of Punjab 2026 7.59% Government of India 2025 8.22% State Government of India 2026 6.75% Government of India 2026 8.75% Government of India 2022 8.2% Government of India 2022 8.32% Government of India 2022 8.32% Government of India 2022 8.32% Government of India 2022 8.35% Government of India 2022 8.35% Government of India 2021 8.35% Government of India 2022 8.33% Government of India 2022 8.33% Government of India 2022 8.24% Government of India 2022	1.36 1.30 1.27 1.00 0.98 0.76 0.73 0.66 0.64 0.63 0.62 0.57 0.54 0.38 0.38 0.38 0.37 0.36 0.31 0.26 0.23 0.20 0.19 0.14 0.13 0.13	8.65% India Infradebt Ltd 2020 8.44% Can Fin Homes Ltd. 2018 7.6% ICICI Bank Ltd. 2023 8.8% Power Grid Corpn. Of India Ltd. 2019 9.1% HDFC Bank Ltd. 2022 8.58% Housing Development Finance Corpn. Ltd. 2018 9.15% ICICI Bank Ltd. 2022 8.71% Can Fin Homes Ltd. 2018 8.93% Power Grid Corpn. Of India Ltd. 2025 9.1% State Bank of India 2019 8.72% Kotak Mahindra Bank Ltd. 2022 9.7% Tata Sons Ltd. 2022 9.18% Tata Sons Ltd. 2022 9.18% Tata Sons Ltd. 2020 8.9% Steel Authority Of India Ltd. 2019 9.9% Tata Sons Ltd. 2024 8.7% Power Finance Corpn. Ltd. 2020 8.5% NHPC Ltd. 2029 8.5% NHPC Ltd. 2028 9.35% Power Grid Corpn. Of India Ltd. 2021 9.6% Hindalco Industries Ltd. 2022 8.82% Rural Electrification Corpn. Ltd. 2023 8.83% Export Import Bank Of India 2023 9.6% LIC Housing Finance Ltd. 2021	0.22 0.22 0.21 0.20 0.20 0.20 0.20 0.18 0.18 0.18 0.16 0.16 0.16 0.16 0.16 0.15 0.15 0.15 0.15
8.2% Government of India 2022 8.6% Government of India 2028 7.95% Government of India 2032 5.64% Government of India 2019 7.46% Government of India 2017 8.32% Government of India 2032 8.3% Government of India 2042 8.79% Government of India 2021 8.15% Government of India 2021 8.15% Government of India 2022 6.9% Government of India 2022 8.08% Government of India 2022 8.28% Government of India 2022 8.28% Government of India 2022 8.28% Government of India 2032 8.83% Government of India 2032 8.83% Government of India 2023 Corporate Debt 9% Export Import Bank Of India 2019 9.39% Power Finance Corpn. Ltd. 2019 9.47% Power Grid Corpn. Of India Ltd. 2022 9.35% Power Grid Corpn. Of India Ltd. 2021 8.9% Steel Authority Of India Ltd. 2019 10.85% Rural Electrification Corpn. Ltd. 2018 9.36% Power Finance Corpn. Ltd. 2021 Equity	5.52 5.12 2.98 2.88 2.30 2.04 1.72 1.65 1.62 1.54 1.52 1.30 0.85 0.84 14.60 4.10 3.19 2.51 1.65 1.53 0.95 0.66 23.62	6.97% Government of India 2026 7.88% Government of India 2030 7.95% Government of India 2032 8.26% Government of India 2027 8.13% Government of India 2045 8.28% Government of India 2026 8.24% Government of India 2026 8.24% Government of India 2027 7.06% Government of India 2027 7.06% Government of India 2046 8.28% Government of India 2042 6.79% Government of India 2042 6.79% Government of India 2022 8.2% Government of India 2022 8.2% Government of India 2022 8.2% State Government Of Punjab 2026 7.59% Government of India 2026 6.79% Government of India 2022 8.2% Government of India 2022 8.3% Government of India 2022 8.4% Government of India 2024 8.79% Government of India 2021 8.35% Government of India 2021 8.34% Government of India 2021 8.35% Government of India 2021 8.36% Government of India 2021 8.36% Government of India 2033 9.63% State Government Of Maharashtra 2024	1.36 1.30 1.27 1.00 0.98 0.76 0.73 0.66 0.64 0.63 0.62 0.57 0.54 0.38 0.38 0.38 0.38 0.37 0.36 0.31 0.26 0.23 0.20 0.19 0.14 0.13 0.13	8.65% India Infradebt Ltd 2020 8.44% Can Fin Homes Ltd. 2018 7.6% ICICI Bank Ltd. 2023 8.8% Power Grid Corpn. Of India Ltd. 2019 9.1% HDFC Bank Ltd. 2022 8.58% Housing Development Finance Corpn. Ltd. 2018 9.15% ICICI Bank Ltd. 2022 8.71% Can Fin Homes Ltd. 2018 8.93% Power Grid Corpn. Of India Ltd. 2025 9.1% State Bank of India 2019 8.72% Kotak Mahindra Bank Ltd. 2022 9.7% Tata Sons Ltd. 2022 9.18% Tata Sons Ltd. 2022 9.18% Tata Sons Ltd. 2020 8.9% Steel Authority Of India Ltd. 2019 9.9% Tata Sons Ltd. 2024 8.7% Power Finance Corpn. Ltd. 2020 8.5% NHPC Ltd. 2029 8.5% NHPC Ltd. 2028 9.35% Power Grid Corpn. Of India Ltd. 2021 9.6% Hindalco Industries Ltd. 2022 8.82% Rural Electrification Corpn. Ltd. 2023 8.83% Export Import Bank Of India 2023 9.6% LIC Housing Finance Ltd. 2021 8.14% Nuclear Power Corpn. Of India Ltd. 2026 8.32% Power Grid Corpn. Of India Ltd. 2026	0.22 0.22 0.21 0.20 0.20 0.18 0.18 0.18 0.16 0.16 0.16 0.16 0.16 0.15 0.15 0.15 0.15 0.15 0.15
8.2% Government of India 2022 8.6% Government of India 2028 7.95% Government of India 2032 5.64% Government of India 2019 7.46% Government of India 2017 8.32% Government of India 2032 8.3% Government of India 2032 8.3% Government of India 2042 8.79% Government of India 2021 8.15% Government of India 2022 6.9% Government of India 2019 7% Government of India 2022 8.28% Government of India 2023 8.83% Government of India 2023 Corporate Debt 9% Export Import Bank Of India 2019 9.39% Power Finance Corpn. Ltd. 2019 9.47% Power Grid Corpn. Of India Ltd. 2022 9.35% Power Grid Corpn. Of India Ltd. 2021 8.9% Steel Authority Of India Ltd. 2019 10.85% Rural Electrification Corpn. Ltd. 2018 9.36% Power Finance Corpn. Ltd. 2021 Equity HDFC Bank Ltd.	5.52 5.12 2.98 2.88 2.30 2.04 1.72 1.65 1.62 1.54 1.52 1.30 0.85 0.84 14.60 4.10 3.19 2.51 1.65 1.53 0.95 0.66 23.62 2.07	6.97% Government of India 2026 7.88% Government of India 2030 7.95% Government of India 2032 8.26% Government of India 2027 8.13% Government of India 2045 8.28% Government of India 2032 8.33% Government of India 2026 8.24% Government of India 2026 8.24% Government of India 2027 7.06% Government of India 2027 8.3% Government of India 2027 8.3% Government of India 2027 8.3% Government of India 2029 8.15% Government of India 2029 8.15% Government of India 2029 8.25% State Government of India 2025 8.22% State Government of India 2026 6.79% Government of India 2027 8.08% Government of India 2027 8.08% Government of India 2022 8.2% Government of India 2022 8.2% Government of India 2022 8.32% Government of India 2022 8.32% Government of India 2022 8.33% Government of India 2021 8.35% Government of India 2021 8.35% Government of India 2022 8.83% Government of India 2022 8.83% Government of India 2022 8.83% Government of India 2022 8.24% Government of India 2022 8.24% Government of India 2022 8.25% Government of India 2023 8.26% Government of India 2023 8.26% Government of India 2023 8.27% Government of India 2023 8.28% Government of India 2023 8.29% Government of India 2023	1.36 1.30 1.27 1.00 0.98 0.76 0.73 0.66 0.64 0.63 0.62 0.57 0.54 0.38 0.38 0.37 0.36 0.31 0.26 0.23 0.20 0.19 0.14 0.13 0.13 0.13 0.13 0.12 0.12	8.65% India Infradebt Ltd 2020 8.44% Can Fin Homes Ltd. 2018 7.6% ICICI Bank Ltd. 2023 8.8% Power Grid Corpn. Of India Ltd. 2019 9.1% HDFC Bank Ltd. 2022 8.58% Housing Development Finance Corpn. Ltd. 2018 9.15% ICICI Bank Ltd. 2022 8.71% Can Fin Homes Ltd. 2018 8.93% Power Grid Corpn. Of India Ltd. 2025 9.19% State Bank of India 2019 8.72% Kotak Mahindra Bank Ltd. 2022 9.79% Tata Sons Ltd. 2022 9.18% Tata Sons Ltd. 2020 8.9% Steel Authority Of India Ltd. 2019 9.9% Tata Sons Ltd. 2020 8.5% NHPC Ltd. 2024 8.7% Power Finance Corpn. Ltd. 2020 8.5% NHPC Ltd. 2029 8.55% NHPC Ltd. 2028 9.35% Power Grid Corpn. Of India Ltd. 2021 9.6% Hindalco Industries Ltd. 2022 8.82% Rural Electrification Corpn. Ltd. 2023 9.6% LIC Housing Finance Ltd. 2021 9.14% Nuclear Power Corpn. Of India Ltd. 2026 9.9% Tata Motors Ltd. 2020	0.22 0.22 0.22 0.21 0.20 0.20 0.18 0.18 0.18 0.16 0.16 0.16 0.16 0.15 0.15 0.15 0.15 0.15
8.2% Government of India 2022 8.6% Government of India 2028 7.95% Government of India 2032 5.64% Government of India 2019 7.46% Government of India 2017 8.32% Government of India 2032 8.3% Government of India 2032 8.3% Government of India 2042 8.79% Government of India 2021 8.15% Government of India 2022 8.09% Government of India 2022 8.08% Government of India 2022 8.08% Government of India 2022 8.28% Government of India 2022 8.28% Government of India 2032 8.83% Government of India 2023 Corporate Debt 9% Export Import Bank Of India 2019 9.39% Power Finance Corpn. Ltd. 2019 9.47% Power Grid Corpn. Of India Ltd. 2022 9.35% Power Grid Corpn. Of India Ltd. 2021 8.9% Steel Authority Of India Ltd. 2011 10.85% Rural Electrification Corpn. Ltd. 2018 9.36% Power Finance Corpn. Ltd. 2021 Equity HDFC Bank Ltd. Housing Development Finance Corpn. Ltd.	5.52 5.12 2.98 2.88 2.30 2.04 1.72 1.65 1.62 1.54 1.52 1.30 0.85 0.84 14.60 4.10 3.19 2.51 1.65 1.53 0.95 0.66 23.62 2.07 1.57	6.97% Government of India 2026 7.88% Government of India 2030 7.95% Government of India 2032 8.26% Government of India 2027 8.13% Government of India 2045 8.28% Government of India 2032 8.33% Government of India 2026 8.24% Government of India 2027 7.06% Government of India 2027 7.06% Government of India 2027 8.3% Government of India 2027 8.3% Government of India 2027 8.3% Government of India 2029 8.15% Government of India 2029 8.15% Government of India 2025 8.22% State Government of India 2025 8.22% State Government of India 2026 6.79% Government of India 2026 6.79% Government of India 2027 8.08% Government of India 2022 8.2% Government of India 2022 8.2% Government of India 2022 8.32% Government of India 2024 8.79% Government of India 2021 8.35% Government of India 2021 8.35% Government of India 2021 8.35% Government of India 2021 8.36% Government of India 2021 8.36% Government of India 2033 9.63% State Government of India 2033 9.63% State Government of India 2023 7.94% Government of India 2023 7.94% Government of India 2023	1.36 1.30 1.27 1.00 0.98 0.76 0.73 0.66 0.64 0.63 0.62 0.57 0.54 0.38 0.38 0.38 0.37 0.36 0.31 0.26 0.23 0.20 0.19 0.14 0.13 0.13 0.13 0.12 0.12 0.09	8.65% India Infradebt Ltd 2020 8.44% Can Fin Homes Ltd. 2018 7.6% ICICI Bank Ltd. 2023 8.8% Power Grid Corpn. Of India Ltd. 2019 9.1% HDFC Bank Ltd. 2022 8.58% Housing Development Finance Corpn. Ltd. 2018 9.15% ICICI Bank Ltd. 2022 8.71% Can Fin Homes Ltd. 2018 8.93% Power Grid Corpn. Of India Ltd. 2025 9.11% State Bank of India 2019 8.72% Kotak Mahindra Bank Ltd. 2022 9.77% Tata Sons Ltd. 2022 9.18% Tata Sons Ltd. 2022 9.18% Tata Sons Ltd. 2022 9.99% Steel Authority Of India Ltd. 2019 9.99% Tata Sons Ltd. 2024 8.7% Power Finance Corpn. Ltd. 2020 8.5% NHPC Ltd. 2029 8.5% NHPC Ltd. 2028 9.35% Power Grid Corpn. Of India Ltd. 2021 9.6% Hindalco Industries Ltd. 2022 8.82% Rural Electrification Corpn. Ltd. 2023 9.6% LIC Housing Finance Ltd. 2021 8.14% Nuclear Power Corpn. Of India Ltd. 2026 8.32% Power Grid Corpn. Of India Ltd. 2026 8.32% Power Grid Corpn. Of India Ltd. 2026 9.99% Tata Motors Ltd. 2020 8.29% Mahanagar Telephone Nigam Ltd. 2024	0.22 0.22 0.22 0.21 0.20 0.20 0.18 0.18 0.18 0.16 0.16 0.16 0.16 0.15 0.15 0.15 0.15 0.15
8.2% Government of India 2022 8.6% Government of India 2028 7.95% Government of India 2032 5.64% Government of India 2019 7.46% Government of India 2017 8.32% Government of India 2032 8.3% Government of India 2042 8.79% Government of India 2021 8.15% Government of India 2022 6.9% Government of India 2022 6.9% Government of India 2022 8.28% Government of India 2032 8.83% Government of India 2022 8.28% Government of India 2022 8.28% Government of India 2022 8.28% Government of India 2022 8.35% Fovernment of India 2022 9.35% Power Finance Corpn. Ltd. 2019 9.47% Power Grid Corpn. Of India Ltd. 2021 8.9% Steel Authority Of India Ltd. 2021 8.9% Steel Authority Of India Ltd. 2019 10.85% Rural Electrification Corpn. Ltd. 2018 9.36% Power Finance Corpn. Ltd. 2021 Equity HDFC Bank Ltd. Housing Development Finance Corpn. Ltd. Reliance Industries Ltd. ITC Ltd.	5.52 5.12 2.98 2.88 2.30 2.04 1.72 1.65 1.62 1.54 1.52 1.30 0.85 0.84 14.60 4.10 3.19 2.51 1.65 1.53 0.95 0.66 23.62 2.07 1.57 1.53 1.00	6.97% Government of India 2026 7.88% Government of India 2030 7.95% Government of India 2032 8.26% Government of India 2027 8.13% Government of India 2045 8.28% Government of India 2032 8.33% Government of India 2026 8.24% Government of India 2026 8.24% Government of India 2027 7.06% Government of India 2027 8.3% Government of India 2027 8.3% Government of India 2027 8.3% Government of India 2029 8.15% Government of India 2029 8.15% Government of India 2029 8.25% State Government of India 2025 8.22% State Government of India 2026 6.79% Government of India 2027 8.08% Government of India 2027 8.08% Government of India 2022 8.2% Government of India 2022 8.2% Government of India 2022 8.32% Government of India 2022 8.32% Government of India 2022 8.33% Government of India 2021 8.35% Government of India 2021 8.35% Government of India 2022 8.83% Government of India 2022 8.83% Government of India 2022 8.83% Government of India 2022 8.24% Government of India 2022 8.24% Government of India 2022 8.24% Government of India 2023 8.36% State Government Of Maharashtra 2024 8.2% Government of India 2023	1.36 1.30 1.27 1.00 0.98 0.76 0.73 0.66 0.64 0.63 0.62 0.57 0.54 0.38 0.38 0.37 0.36 0.31 0.26 0.23 0.20 0.19 0.14 0.13 0.13 0.13 0.13 0.12 0.12	8.65% India Infradebt Ltd 2020 8.44% Can Fin Homes Ltd. 2018 7.6% ICICI Bank Ltd. 2023 8.8% Power Grid Corpn. Of India Ltd. 2019 9.1% HDFC Bank Ltd. 2022 8.58% Housing Development Finance Corpn. Ltd. 2018 9.15% ICICI Bank Ltd. 2022 8.71% Can Fin Homes Ltd. 2018 8.93% Power Grid Corpn. Of India Ltd. 2025 9.19% State Bank of India 2019 8.72% Kotak Mahindra Bank Ltd. 2022 9.7% Tata Sons Ltd. 2022 9.18% Tata Sons Ltd. 2022 9.18% Tata Sons Ltd. 2020 8.9% Steel Authority Of India Ltd. 2019 9.9% Tata Sons Ltd. 2024 8.7% Power Finance Corpn. Ltd. 2020 8.5% NHPC Ltd. 2029 8.5% NHPC Ltd. 2028 9.35% Power Grid Corpn. Of India Ltd. 2021 9.6% Hindalco Industries Ltd. 2022 8.82% Rural Electrification Corpn. Ltd. 2023 9.6% LIC Housing Finance Ltd. 2021 8.14% Nuclear Power Corpn. Of India Ltd. 2026 8.32% Power Grid Corpn. Of India Ltd. 2026 8.32% Power Grid Corpn. Of India Ltd. 2025 9.9% Tata Motors Ltd. 2020 8.29% Mahanagar Telephone Nigam Ltd. 2024 8.95% HDFC Bank Ltd. 2022	0.22 0.22 0.22 0.21 0.20 0.20 0.20 0.18 0.18 0.18 0.16 0.16 0.16 0.16 0.15 0.15 0.15 0.15 0.15 0.15
8.2% Government of India 2022 8.6% Government of India 2028 7.95% Government of India 2032 5.64% Government of India 2019 7.46% Government of India 2017 8.32% Government of India 2032 8.3% Government of India 2032 8.3% Government of India 2042 8.79% Government of India 2021 8.15% Government of India 2022 8.09% Government of India 2022 8.08% Government of India 2022 8.08% Government of India 2022 8.28% Government of India 2032 8.83% Government of India 2032 8.83% Government of India 2023 Corporate Debt 9% Export Import Bank Of India 2019 9.39% Power Finance Corpn. Ltd. 2019 9.47% Power Grid Corpn. Of India Ltd. 2022 9.35% Power Grid Corpn. Of India Ltd. 2021 8.9% Steel Authority Of India Ltd. 2011 9.85% Rural Electrification Corpn. Ltd. 2018 9.36% Power Finance Corpn. Ltd. 2021 Equity HDFC Bank Ltd. Housing Development Finance Corpn. Ltd. Reliance Industries Ltd. ITC Ltd. Infosys Ltd.	5.52 5.12 2.98 2.88 2.30 2.04 1.72 1.65 1.62 1.54 1.52 1.30 0.85 0.84 14.60 4.10 3.19 2.51 1.65 1.53 0.95 0.66 23.62 2.07 1.57 1.53 1.00 0.99	6.97% Government of India 2026 7.88% Government of India 2030 7.95% Government of India 2032 8.26% Government of India 2027 8.13% Government of India 2045 8.28% Government of India 2026 8.33% Government of India 2026 8.24% Government of India 2027 7.06% Government of India 2027 7.06% Government of India 2027 8.3% Government of India 2027 8.3% Government of India 2027 8.3% Government of India 2029 8.15% Government of India 2029 8.15% Government of India 2028 8.22% State Government of India 2025 8.22% State Government of India 2026 6.79% Government of India 2027 8.08% Government of India 2027 8.08% Government of India 2022 8.2% Government of India 2022 8.2% Government of India 2022 8.32% Government of India 2022 8.32% Government of India 2022 8.33% Government of India 2021 8.35% Government of India 2023 8.4% Government of India 2023 8.4% Government of India 2021 8.24% Government of India 2021 8.25% Government of India 2023 8.26% Government of India 2023 8.26% Government of India 2023 8.27% Government of India 2021 8.28% Government of India 2021 8.29% Government of India 2021 8.39% Government of India 2021	1.36 1.30 1.27 1.00 0.98 0.76 0.73 0.66 0.64 0.63 0.62 0.57 0.54 0.38 0.38 0.37 0.36 0.31 0.26 0.23 0.20 0.19 0.14 0.13 0.13 0.12 0.19 0.12 0.09 0.07 0.06	8.65% India Infradebt Ltd 2020 8.44% Can Fin Homes Ltd. 2018 7.6% ICICI Bank Ltd. 2023 8.8% Power Grid Corpn. Of India Ltd. 2019 9.1% HDFC Bank Ltd. 2022 8.58% Housing Development Finance Corpn. Ltd. 2018 9.15% ICICI Bank Ltd. 2022 8.71% Can Fin Homes Ltd. 2018 8.93% Power Grid Corpn. Of India Ltd. 2025 9.11% State Bank of India 2019 8.72% Kotak Mahindra Bank Ltd. 2022 9.77% Tata Sons Ltd. 2022 9.18% Tata Sons Ltd. 2022 9.18% Tata Sons Ltd. 2022 9.99% Steel Authority Of India Ltd. 2019 9.99% Tata Sons Ltd. 2024 8.7% Power Finance Corpn. Ltd. 2020 8.5% NHPC Ltd. 2029 8.5% NHPC Ltd. 2028 9.35% Power Grid Corpn. Of India Ltd. 2021 9.6% Hindalco Industries Ltd. 2022 8.82% Rural Electrification Corpn. Ltd. 2023 9.6% LIC Housing Finance Ltd. 2021 8.14% Nuclear Power Corpn. Of India Ltd. 2026 8.32% Power Grid Corpn. Of India Ltd. 2026 8.32% Power Grid Corpn. Of India Ltd. 2026 9.99% Tata Motors Ltd. 2020 8.29% Mahanagar Telephone Nigam Ltd. 2024	0.22 0.22 0.22 0.21 0.20 0.20 0.18 0.18 0.18 0.16 0.16 0.16 0.16 0.15 0.15 0.15 0.15 0.15
8.2% Government of India 2022 8.6% Government of India 2028 7.95% Government of India 2032 5.64% Government of India 2019 7.46% Government of India 2019 7.46% Government of India 2017 8.32% Government of India 2032 8.3% Government of India 2042 8.79% Government of India 2021 8.15% Government of India 2022 6.9% Government of India 2022 6.9% Government of India 2022 8.08% Government of India 2022 8.28% Government of India 2022 8.28% Government of India 2032 8.83% Government of India 2023 Corporate Debt 9% Export Import Bank Of India 2019 9.39% Power Finance Corpn. Ltd. 2019 9.47% Power Grid Corpn. Of India Ltd. 2021 8.9% Steel Authority Of India Ltd. 2019 10.85% Rural Electrification Corpn. Ltd. 2018 9.36% Power Finance Corpn. Ltd. 2018 9.36% Power Finance Corpn. Ltd. 2021 Equity HDFC Bank Ltd. Housing Development Finance Corpn. Ltd. Reliance Industries Ltd. ITC Ltd. Infosys Ltd. ICICI Bank Ltd.	5.52 5.12 2.98 2.88 2.30 2.04 1.72 1.65 1.62 1.54 1.52 1.30 0.85 0.84 14.60 4.10 3.19 2.51 1.65 1.53 0.95 0.66 23.62 2.07 1.57 1.53 1.00 0.99 0.86	6.97% Government of India 2026 7.88% Government of India 2030 7.95% Government of India 2032 8.26% Government of India 2027 8.13% Government of India 2045 8.28% Government of India 2022 8.33% Government of India 2026 8.24% Government of India 2027 7.06% Government of India 2027 7.06% Government of India 2027 8.3% Government of India 2027 8.3% Government of India 2027 8.3% Government of India 2029 8.15% Government of India 2029 8.15% Government of India 2029 8.25% Government of India 2025 8.22% State Government of India 2025 8.22% State Government of India 2026 6.79% Government of India 2027 8.08% Government of India 2022 8.2% Government of India 2022 8.2% Government of India 2022 8.32% Government of India 2024 8.79% Government of India 2024 8.79% Government of India 2021 8.35% Government of India 2021 8.35% Government of India 2021 8.35% Government of India 2021 8.36% Government of India 2033 9.63% State Government of India 2033 9.63% State Government of India 2021 10.45% Government of India 2021 10.45% Government of India 2021 10.45% Government of India 2020 10.18% Government of India 2026 9.15% Government of India 2026	1.36 1.30 1.27 1.00 0.98 0.76 0.73 0.66 0.64 0.63 0.62 0.57 0.54 0.38 0.38 0.38 0.37 0.36 0.31 0.26 0.23 0.20 0.19 0.14 0.13 0.13 0.12 0.12 0.09 0.07 0.07 0.07 0.06 0.06	8.65% India Infradebt Ltd 2020 8.44% Can Fin Homes Ltd. 2018 7.6% ICICI Bank Ltd. 2023 8.8% Power Grid Corpn. Of India Ltd. 2019 9.1% HDFC Bank Ltd. 2022 8.58% Housing Development Finance Corpn. Ltd. 2018 9.15% ICICI Bank Ltd. 2022 8.71% Can Fin Homes Ltd. 2018 8.93% Power Grid Corpn. Of India Ltd. 2025 9.1% State Bank of India 2019 8.72% Kotak Mahindra Bank Ltd. 2022 9.7% Tata Sons Ltd. 2022 9.18% Tata Sons Ltd. 2022 9.18% Tata Sons Ltd. 2020 8.9% Steel Authority Of India Ltd. 2019 9.9% Tata Sons Ltd. 2024 8.7% Power Finance Corpn. Ltd. 2020 8.5% NHPC Ltd. 2029 8.5% NHPC Ltd. 2028 9.35% Power Grid Corpn. Of India Ltd. 2021 9.6% Hindalco Industries Ltd. 2022 8.82% Rural Electrification Corpn. Ltd. 2023 9.6% LIC Housing Finance Ltd. 2021 8.14% Nuclear Power Corpn. Of India Ltd. 2025 9.9% Tata Motors Ltd. 2020 8.29% Mahanagar Telephone Nigam Ltd. 2024 8.95% HDFC Bank Ltd. 2022 8.3% Rural Electrification Corpn. Ltd. 2024	0.22 0.22 0.21 0.20 0.20 0.20 0.20 0.18 0.18 0.18 0.16 0.16 0.16 0.16 0.15 0.15 0.15 0.15 0.15 0.15 0.15 0.15
8.2% Government of India 2022 8.6% Government of India 2028 7.95% Government of India 2019 7.46% Government of India 2019 7.46% Government of India 2017 8.32% Government of India 2032 8.3% Government of India 2032 8.3% Government of India 2042 8.79% Government of India 2021 8.15% Government of India 2022 8.09% Government of India 2022 8.08% Government of India 2022 8.08% Government of India 2022 8.28% Government of India 2032 8.83% Government of India 2032 8.83% Government of India 2023 Corporate Debt 9% Export Import Bank Of India 2019 9.39% Power Finance Corpn. Ltd. 2019 9.47% Power Grid Corpn. Of India Ltd. 2022 9.35% Power Grid Corpn. Of India Ltd. 2021 8.9% Steel Authority Of India Ltd. 2011 9.36% Power Finance Corpn. Ltd. 2018 9.36% Power Finance Corpn. Ltd. 2018 9.36% Power Finance Corpn. Ltd. 2011 Equity HDFC Bank Ltd. Housing Development Finance Corpn. Ltd. Reliance Industries Ltd. ITC Ltd. Infosys Ltd. ICICI Bank Ltd. Larsen & Toubro Ltd. Bajaj Finance Ltd.	5.52 5.12 2.98 2.88 2.30 2.04 1.72 1.65 1.62 1.54 1.52 1.30 0.85 0.84 14.60 4.10 3.19 2.51 1.65 1.53 0.95 0.66 23.62 2.07 1.57 1.53 1.00 0.99 0.86 0.76 0.68	6.97% Government of India 2026 7.88% Government of India 2030 7.95% Government of India 2032 8.26% Government of India 2027 8.13% Government of India 2045 8.28% Government of India 2026 8.33% Government of India 2026 8.24% Government of India 2027 7.06% Government of India 2027 7.06% Government of India 2027 8.3% Government of India 2027 8.3% Government of India 2027 8.3% Government of India 2029 8.15% Government of India 2029 8.15% Government of India 2022 8.2% State Government Of Punjab 2026 7.59% Government of India 2025 8.22% State Government of India 2022 8.2% Government of India 2022 8.2% Government of India 2022 8.32% Government of India 2022 8.33% Government of India 2022 8.33% Government of India 2021 8.35% Government of India 2021 8.35% Government of India 2021 8.36% Government of India 2022 8.24% Government of India 2021 8.24% Government of India 2021 8.25% Government of India 2021 8.26% Government of India 2021 8.27% Government of India 2021 8.28% Government of India 2021 8.29% Government of India 2020	1.36 1.30 1.27 1.00 0.98 0.76 0.73 0.66 0.64 0.63 0.62 0.57 0.54 0.38 0.38 0.38 0.37 0.36 0.31 0.26 0.23 0.20 0.19 0.14 0.13 0.12 0.12 0.19 0.07 0.07 0.07 0.06 0.06 0.05	8.65% India Infradebt Ltd 2020 8.44% Can Fin Homes Ltd. 2018 7.6% ICICI Bank Ltd. 2023 8.8% Power Grid Corpn. Of India Ltd. 2019 9.1% HDFC Bank Ltd. 2022 8.58% Housing Development Finance Corpn. Ltd. 2018 9.15% ICICI Bank Ltd. 2022 8.71% Can Fin Homes Ltd. 2018 8.93% Power Grid Corpn. Of India Ltd. 2025 9.1% State Bank of India 2019 8.72% Kotak Mahindra Bank Ltd. 2022 9.7% Tata Sons Ltd. 2022 9.18% Tata Sons Ltd. 2022 9.18% Tata Sons Ltd. 2020 8.9% Steel Authority Of India Ltd. 2019 9.9% Tata Sons Ltd. 2024 8.7% Power Finance Corpn. Ltd. 2020 8.5% NHPC Ltd. 2029 8.5% NHPC Ltd. 2028 9.35% Power Grid Corpn. Of India Ltd. 2021 9.6% Hindalco Industries Ltd. 2022 8.82% Rural Electrification Corpn. Ltd. 2023 9.6% LIC Housing Finance Ltd. 2021 8.14% Nuclear Power Corpn. Of India Ltd. 2025 9.9% Tata Motors Ltd. 2020 8.29% Mahanagar Telephone Nigam Ltd. 2024 8.95% HDFC Bank Ltd. 2022 8.33% Rural Electrification Corpn. Ltd. 2025 8.23% Rural Electrification Corpn. Ltd. 2025	0.22 0.22 0.22 0.21 0.20 0.20 0.18 0.18 0.18 0.16 0.16 0.16 0.15 0.15 0.15 0.15 0.15 0.15 0.15 0.15
8.2% Government of India 2022 8.6% Government of India 2028 7.95% Government of India 2032 5.64% Government of India 2019 7.46% Government of India 2019 7.46% Government of India 2017 8.32% Government of India 2032 8.3% Government of India 2042 8.79% Government of India 2021 8.15% Government of India 2021 8.15% Government of India 2022 6.9% Government of India 2022 8.08% Government of India 2022 8.08% Government of India 2022 8.28% Government of India 2022 8.28% Government of India 2023 8.83% Government of India 2023 Corporate Debt 9% Export Import Bank Of India 2019 9.39% Power Finance Corpn. Ltd. 2019 9.47% Power Grid Corpn. Of India Ltd. 2021 8.9% Steel Authority Of India Ltd. 2019 10.85% Rural Electrification Corpn. Ltd. 2018 9.36% Power Finance Corpn. Ltd. 2018 9.36% Power Finance Corpn. Ltd. 2021 Equity HDFC Bank Ltd. Housing Development Finance Corpn. Ltd. Reliance Industries Ltd. ITC Ltd. Infosys Ltd. ICICI Bank Ltd. Larsen & Toubro Ltd. Bajaj Finance Ltd. Maruti Suzuki India Ltd.	5.52 5.12 2.98 2.88 2.30 2.04 1.72 1.65 1.62 1.54 1.52 1.30 0.85 0.84 14.60 4.10 3.19 2.51 1.65 1.53 0.95 0.66 23.62 2.07 1.57 1.53 1.00 0.99 0.86 0.76 0.68 0.62	6.97% Government of India 2026 7.88% Government of India 2030 7.95% Government of India 2032 8.26% Government of India 2027 8.13% Government of India 2045 8.28% Government of India 2026 8.34% Government of India 2026 8.24% Government of India 2027 7.06% Government of India 2027 7.06% Government of India 2027 8.3% Government of India 2027 8.3% Government of India 2022 8.2% Government of India 2022 8.15% Government of India 2022 8.2% State Government of India 2026 6.79% Government of India 2026 6.79% Government of India 2027 8.08% Government of India 2027 8.08% Government of India 2027 8.08% Government of India 2022 8.2% Government of India 2022 8.32% Government of India 2022 8.32% Government of India 2022 8.35% Government of India 2024 8.79% Government of India 2024 8.79% Government of India 2021 8.35% Government of India 2021 8.35% Government of India 2021 8.36% Government of India 2023 7.94% Government of India 2023 7.94% Government of India 2023 7.94% Government of India 2021 8.19% Government of India 2021 8.19% Government of India 2021 8.19% Government of India 2024 8.19% Government of India 2024 8.19% Government of India 2024 8.13% Government of India 2024	1.36 1.30 1.27 1.00 0.98 0.76 0.73 0.66 0.64 0.63 0.62 0.57 0.54 0.38 0.38 0.37 0.36 0.31 0.26 0.23 0.20 0.19 0.14 0.13 0.112 0.19 0.14 0.13 0.112 0.19 0.07 0.06 0.06 0.06 0.06	8.65% India Infradebt Ltd 2020 8.44% Can Fin Homes Ltd. 2018 7.6% ICICI Bank Ltd. 2023 8.8% Power Grid Corpn. Of India Ltd. 2019 9.1% HDFC Bank Ltd. 2022 8.58% Housing Development Finance Corpn. Ltd. 2018 9.15% ICICI Bank Ltd. 2022 8.71% Can Fin Homes Ltd. 2018 8.93% Power Grid Corpn. Of India Ltd. 2025 9.19% State Bank of India 2019 8.72% Kotak Mahindra Bank Ltd. 2022 9.77% Tata Sons Ltd. 2022 9.18% Tata Sons Ltd. 2022 9.18% Tata Sons Ltd. 2020 8.9% Steel Authority Of India Ltd. 2019 9.9% Tata Sons Ltd. 2024 8.7% Power Finance Corpn. Ltd. 2020 8.5% NHPC Ltd. 2029 8.5% NHPC Ltd. 2028 9.35% Power Grid Corpn. Of India Ltd. 2021 9.6% Hindalco Industries Ltd. 2022 8.82% Rural Electrification Corpn. Ltd. 2023 9.6% LIC Housing Finance Ltd. 2021 8.14% Nuclear Power Corpn. Of India Ltd. 2026 8.32% Power Grid Corpn. Of India Ltd. 2025 9.99% Tata Motors Ltd. 2020 8.29% Mahanagar Telephone Nigam Ltd. 2024 8.95% HDFC Bank Ltd. 2022 8.33% Rural Electrification Corpn. Ltd. 2025 9.29% State Bank Of Hyderabad 2020 8.33% GAlL (India) Ltd. 2023 8.78% NTPC Ltd. 2020	0.22 0.22 0.22 0.20 0.20 0.20 0.18 0.18 0.18 0.16 0.16 0.16 0.16 0.15 0.15 0.15 0.15 0.15 0.15 0.15 0.15
8.2% Government of India 2022 8.6% Government of India 2028 7.95% Government of India 2032 5.64% Government of India 2019 7.46% Government of India 2017 8.32% Government of India 2032 8.3% Government of India 2042 8.79% Government of India 2021 8.15% Government of India 2022 6.9% Government of India 2019 7% Government of India 2022 8.28% Government of India 2022 8.28% Government of India 2022 8.28% Government of India 2032 8.83% Government of India 2022 8.28% Government of India 2022 8.88% Fover Government of India 2022 8.88% Government of India 2022 8.88% Government of India 2022 8.88% Fover Government of India 2019 9.39% Power Finance Corpn. Ltd. 2019 9.39% Power Grid Corpn. Of India Ltd. 2021 8.9% Steel Authority Of India Ltd. 2021 8.9% Steel Authority Of India Ltd. 2019 10.85% Rural Electrification Corpn. Ltd. 2018 9.36% Power Finance Corpn. Ltd. 2018 9.36% Power Finance Corpn. Ltd. 2021 Equity HDFC Bank Ltd. Housing Development Finance Corpn. Ltd. Reliance Industries Ltd. ITC Ltd. Infosys Ltd. ICICI Bank Ltd. Larsen & Toubro Ltd. Bajaj Finance Ltd. Maruti Suzuki India Ltd. State Bank of India	5.52 5.12 2.98 2.88 2.30 2.04 1.72 1.65 1.62 1.54 1.52 1.30 0.85 0.84 14.60 4.10 3.19 2.51 1.65 1.53 0.95 0.66 23.62 2.07 1.57 1.53 1.00 0.99 0.86 0.76 0.68 0.62 0.56	6.97% Government of India 2026 7.88% Government of India 2030 7.95% Government of India 2032 8.26% Government of India 2027 8.13% Government of India 2045 8.28% Government of India 2026 8.33% Government of India 2026 8.24% Government of India 2027 7.06% Government of India 2027 7.06% Government of India 2027 8.3% Government of India 2027 8.3% Government of India 2027 8.3% Government of India 2029 8.15% Government of India 2029 8.15% Government of India 2022 8.2% State Government Of Punjab 2026 7.59% Government of India 2025 8.22% State Government of India 2022 8.2% Government of India 2022 8.2% Government of India 2022 8.32% Government of India 2022 8.33% Government of India 2022 8.33% Government of India 2021 8.35% Government of India 2021 8.35% Government of India 2021 8.36% Government of India 2022 8.24% Government of India 2021 8.24% Government of India 2021 8.25% Government of India 2021 8.26% Government of India 2021 8.27% Government of India 2021 8.28% Government of India 2021 8.29% Government of India 2020	1.36 1.30 1.27 1.00 0.98 0.76 0.73 0.66 0.64 0.63 0.62 0.57 0.54 0.38 0.38 0.38 0.37 0.36 0.31 0.26 0.23 0.20 0.19 0.14 0.13 0.12 0.12 0.19 0.07 0.07 0.07 0.06 0.06 0.05	8.65% India Infradebt Ltd 2020 8.44% Can Fin Homes Ltd. 2018 7.6% ICICI Bank Ltd. 2023 8.8% Power Grid Corpn. Of India Ltd. 2019 9.1% HDFC Bank Ltd. 2022 8.58% Housing Development Finance Corpn. Ltd. 2018 9.15% ICICI Bank Ltd. 2022 8.71% Can Fin Homes Ltd. 2018 8.93% Power Grid Corpn. Of India Ltd. 2025 9.1% State Bank of India 2019 8.72% Kotak Mahindra Bank Ltd. 2022 9.7% Tata Sons Ltd. 2022 9.18% Tata Sons Ltd. 2022 9.18% Tata Sons Ltd. 2020 8.9% Steel Authority Of India Ltd. 2019 9.9% Tata Sons Ltd. 2024 8.7% Power Finance Corpn. Ltd. 2020 8.5% NHPC Ltd. 2029 8.5% NHPC Ltd. 2029 9.35% Power Grid Corpn. Of India Ltd. 2021 9.6% Hindalco Industries Ltd. 2022 8.82% Rural Electrification Corpn. Ltd. 2023 9.6% LIC Housing Finance Ltd. 2021 8.14% Nuclear Power Corpn. Of India Ltd. 2026 8.32% Power Grid Corpn. Of India Ltd. 2025 9.9% Tata Motors Ltd. 2020 8.29% Mahanagar Telephone Nigam Ltd. 2024 8.95% HDFC Bank Ltd. 2022 8.3% Rural Electrification Corpn. Ltd. 2025 9.05% State Bank Of Hyderabad 2020 8.3% GAlL (India) Ltd. 2023 8.78% NTPC Ltd. 2020 8.32% Power Grid Corpn. Of India Ltd. 2025 9.05% State Bank Of Hyderabad 2020 8.37% NTPC Ltd. 2020 8.32% Power Grid Corpn. Of India Ltd. 2025	0.22 0.22 0.21 0.20 0.20 0.20 0.20 0.18 0.18 0.18 0.16 0.16 0.16 0.16 0.15 0.15 0.15 0.15 0.15 0.15 0.15 0.15
8.2% Government of India 2022 8.6% Government of India 2028 7.95% Government of India 2032 5.64% Government of India 2019 7.46% Government of India 2019 7.46% Government of India 2017 8.32% Government of India 2032 8.3% Government of India 2042 8.79% Government of India 2021 8.15% Government of India 2021 8.15% Government of India 2022 6.9% Government of India 2022 8.08% Government of India 2022 8.08% Government of India 2022 8.28% Government of India 2022 8.28% Government of India 2023 8.83% Government of India 2023 Corporate Debt 9% Export Import Bank Of India 2019 9.39% Power Finance Corpn. Ltd. 2019 9.47% Power Grid Corpn. Of India Ltd. 2021 8.9% Steel Authority Of India Ltd. 2019 10.85% Rural Electrification Corpn. Ltd. 2018 9.36% Power Finance Corpn. Ltd. 2018 9.36% Power Finance Corpn. Ltd. 2021 Equity HDFC Bank Ltd. Housing Development Finance Corpn. Ltd. Reliance Industries Ltd. ITC Ltd. Infosys Ltd. ICICI Bank Ltd. Larsen & Toubro Ltd. Bajaj Finance Ltd. Maruti Suzuki India Ltd.	5.52 5.12 2.98 2.88 2.30 2.04 1.72 1.65 1.62 1.54 1.52 1.30 0.85 0.84 14.60 4.10 3.19 2.51 1.65 1.53 0.95 0.66 23.62 2.07 1.57 1.53 1.00 0.99 0.86 0.76 0.68 0.62	6.97% Government of India 2026 7.88% Government of India 2030 7.95% Government of India 2032 8.26% Government of India 2027 8.13% Government of India 2045 8.28% Government of India 2026 8.33% Government of India 2026 8.24% Government of India 2027 7.06% Government of India 2027 7.06% Government of India 2027 8.3% Government of India 2027 8.3% Government of India 2029 8.15% Government of India 2029 8.15% Government of India 2029 8.25% Government of India 2025 8.22% State Government Of Punjab 2026 6.79% Government of India 2022 8.2% Government of India 2022 8.2% Government of India 2022 8.32% Government of India 2022 8.33% Government of India 2022 8.33% Government of India 2022 8.35% Government of India 2021 8.35% Government of India 2021 8.35% Government of India 2021 8.36% Government of India 2022 8.24% Government of India 2021 8.24% Government of India 2021 8.25% Government of India 2022 8.24% Government of India 2022 8.24% Government of India 2020 10.18% Government of India 2020 10.18% Government of India 2024 8.13% Government of India 2025 8.25% Government of India 2025	1.36 1.30 1.27 1.00 0.98 0.76 0.73 0.66 0.64 0.63 0.62 0.57 0.54 0.38 0.38 0.38 0.37 0.36 0.31 0.26 0.23 0.20 0.19 0.14 0.13 0.12 0.12 0.12 0.19 0.07 0.07 0.06 0.05 0.05 0.05 0.05	8.65% India Infradebt Ltd 2020 8.44% Can Fin Homes Ltd. 2018 7.6% ICICI Bank Ltd. 2023 8.8% Power Grid Corpn. Of India Ltd. 2019 9.1% HDFC Bank Ltd. 2022 8.58% Housing Development Finance Corpn. Ltd. 2018 9.15% ICICI Bank Ltd. 2022 8.71% Can Fin Homes Ltd. 2018 8.93% Power Grid Corpn. Of India Ltd. 2025 9.1% State Bank of India 2019 8.72% Kotak Mahindra Bank Ltd. 2022 9.7% Tata Sons Ltd. 2022 9.18% Tata Sons Ltd. 2020 8.9% Steel Authority Of India Ltd. 2019 9.9% Tata Sons Ltd. 2020 8.7% Power Finance Corpn. Ltd. 2020 8.5% NHPC Ltd. 2029 8.5% NHPC Ltd. 2028 9.35% Power Grid Corpn. Of India Ltd. 2021 9.6% Hindalco Industries Ltd. 2022 8.82% Rural Electrification Corpn. Ltd. 2023 9.6% LIC Housing Finance Ltd. 2021 8.14% Nuclear Power Corpn. Of India Ltd. 2025 9.9% Tata Motors Ltd. 2020 8.29% Mahanagar Telephone Nigam Ltd. 2024 8.95% HDFC Bank Ltd. 2022 8.33% Rural Electrification Corpn. Ltd. 2025 9.29% Mahanagar Telephone Nigam Ltd. 2025 9.25% State Bank Of Hyderabad 2020 8.33% GAIL (India) Ltd. 2023 8.36% NTPC Ltd. 2020 8.37% Power Grid Corpn. Of India Ltd. 2025 9.25% State Bank Of Hyderabad 2020 8.38% NTPC Ltd. 2020 8.38% NTPC Ltd. 2020 8.38% NTPC Ltd. 2020 8.32% Power Grid Corpn. Of India Ltd. 2025 9.2% L&T Housing Finance 2020	0.22 0.22 0.21 0.20 0.20 0.20 0.20 0.18 0.18 0.18 0.16 0.16 0.16 0.15 0.15 0.15 0.15 0.15 0.15 0.15 0.15
8.2% Government of India 2022 8.6% Government of India 2028 7.95% Government of India 2019 7.46% Government of India 2019 7.46% Government of India 2017 8.32% Government of India 2032 8.3% Government of India 2042 8.79% Government of India 2021 8.15% Government of India 2022 6.9% Government of India 2019 7% Government of India 2022 8.28% Government of India 2022 8.28% Government of India 2022 8.28% Government of India 2032 8.83% Government of India 2022 8.28% G	5.52 5.12 2.98 2.88 2.30 2.04 1.72 1.65 1.62 1.54 1.52 1.30 0.85 0.84 14.60 4.10 3.19 2.51 1.65 1.53 0.95 0.66 23.62 2.07 1.57 1.53 1.00 0.99 0.86 0.76 0.68 0.62 0.56 0.54 0.552 0.51	6.97% Government of India 2026 7.88% Government of India 2030 7.95% Government of India 2032 8.26% Government of India 2027 8.13% Government of India 2045 8.28% Government of India 2026 8.33% Government of India 2026 8.24% Government of India 2027 7.06% Government of India 2027 7.06% Government of India 2027 8.3% Government of India 2027 8.3% Government of India 2029 8.15% Government of India 2029 8.15% Government of India 2029 8.15% Government of India 2022 8.2% State Government of India 2026 6.79% Government of India 2027 8.08% Government of India 2027 8.08% Government of India 2027 8.08% Government of India 2022 8.2% Government of India 2022 8.2% Government of India 2022 8.32% Government of India 2022 8.32% Government of India 2022 8.33% Government of India 2024 8.79% Government of India 2021 8.35% Government of India 2021 8.35% Government of India 2021 8.35% Government of India 2021 8.24% Government of India 2023 7.94% Government of India 2023 7.94% Government of India 2023 7.94% Government of India 2021 8.13% Government of India 2020 10.18% Government of India 2021 6.25% Government of India 2021 7.46% Government of India 2021 6.25% Government of India 2017 7.8% Government of India 2021 6.25% Government of India 2021	1.36 1.30 1.27 1.00 0.98 0.76 0.73 0.66 0.64 0.63 0.62 0.57 0.54 0.38 0.38 0.37 0.36 0.31 0.26 0.23 0.20 0.19 0.14 0.13 0.112 0.12 0.09 0.07 0.06 0.06 0.05 0.05 0.05 0.05 0.05	8.65% India Infradebt Ltd 2020 8.44% Can Fin Homes Ltd. 2018 7.6% ICICI Bank Ltd. 2023 8.8% Power Grid Corpn. Of India Ltd. 2019 9.1% HDFC Bank Ltd. 2022 8.58% Housing Development Finance Corpn. Ltd. 2018 9.15% ICICI Bank Ltd. 2022 8.71% Can Fin Homes Ltd. 2018 8.93% Power Grid Corpn. Of India Ltd. 2025 9.11% State Bank of India 2019 8.72% Kotak Mahindra Bank Ltd. 2022 9.77% Tata Sons Ltd. 2022 9.18% Tata Sons Ltd. 2020 8.9% Steel Authority Of India Ltd. 2019 9.9% Tata Sons Ltd. 2020 8.9% Steel Authority Of India Ltd. 2019 9.9% Tata Sons Ltd. 2024 8.7% Power Finance Corpn. Ltd. 2020 8.5% NHPC Ltd. 2029 8.5% NHPC Ltd. 2029 8.5% NHPC Ltd. 2028 9.35% Power Grid Corpn. Of India Ltd. 2021 9.6% LIC Housing Finance Ltd. 2021 8.14% Nuclear Power Corpn. Of India Ltd. 2026 8.32% Power Grid Corpn. Of India Ltd. 2025 9.9% Tata Motors Ltd. 2020 8.29% Mahanagar Telephone Nigam Ltd. 2024 8.95% HDFC Bank Ltd. 2022 8.33% Rural Electrification Corpn. Ltd. 2025 9.29% State Bank Of Hyderabad 2020 8.33% GAIL (India) Ltd. 2023 8.75% Aflty Birla Finance Ltd. 2020 8.32% Power Grid Corpn. Of India Ltd. 2025 9.05% State Bank Of Hyderabad 2020 8.33% GAIL (India) Ltd. 2023	0.22 0.22 0.21 0.20 0.20 0.20 0.18 0.18 0.18 0.18 0.16 0.16 0.16 0.15 0.15 0.15 0.15 0.15 0.15 0.15 0.15
8.2% Government of India 2022 8.6% Government of India 2028 7.95% Government of India 2032 5.64% Government of India 2019 7.46% Government of India 2017 8.32% Government of India 2032 8.3% Government of India 2042 8.79% Government of India 2021 8.15% Government of India 2022 8.9% Government of India 2022 8.9% Government of India 2022 8.08% Government of India 2022 8.28% Government of India 2022 8.28% Government of India 2022 8.28% Government of India 2032 8.83% Government of India 2023 Corporate Debt 9% Export Import Bank Of India 2019 9.39% Power Finance Corpn. Ltd. 2019 9.47% Power Grid Corpn. Of India Ltd. 2022 9.35% Power Grid Corpn. Of India Ltd. 2021 8.9% Steel Authority Of India Ltd. 2011 9.36% Power Finance Corpn. Ltd. 2018 9.36% Power Finance Corpn. Ltd. 2018 9.36% Power Finance Corpn. Ltd. 2021 Equity HDFC Bank Ltd. Housing Development Finance Corpn. Ltd. Reliance Industries Ltd. ITC Ltd. Infosys Ltd. ICICI Bank Ltd. Larsen & Toubro Ltd. Bajaj Finance Ltd. Maruti Suzuki India Ltd. State Bank of India Persistent Systems Ltd. HCL Technologies Ltd. Sun Pharmaceutical Inds. Ltd. Tata Motors Ltd.	5.52 5.12 2.98 2.88 2.30 2.04 1.72 1.65 1.62 1.54 1.52 1.30 0.85 0.84 14.60 4.10 3.19 2.51 1.65 1.53 0.95 0.66 23.62 2.07 1.57 1.53 1.00 0.99 0.86 0.76 0.68 0.62 0.54 0.52 0.51 0.50	6.97% Government of India 2026 7.88% Government of India 2030 7.95% Government of India 2032 8.26% Government of India 2027 8.13% Government of India 2045 8.28% Government of India 2026 8.33% Government of India 2026 8.24% Government of India 2027 7.06% Government of India 2027 7.06% Government of India 2027 8.3% Government of India 2027 8.3% Government of India 2027 8.3% Government of India 2029 8.15% Government of India 2029 8.15% Government of India 2028 8.22% State Government of India 2025 8.22% State Government of India 2026 6.79% Government of India 2027 8.08% Government of India 2027 8.08% Government of India 2022 8.2% Government of India 2022 8.2% Government of India 2022 8.32% Government of India 2022 8.32% Government of India 2022 8.34% Government of India 2024 8.79% Government of India 2021 8.35% Government of India 2021 8.24% Government of India 2021 8.25% Government of India 2021 8.26% Government of India 2021 8.27% Government of India 2021 8.28% Government of India 2021 8.29% Government of India 2021 8.39% Government of India 2021	1.36 1.30 1.27 1.00 0.98 0.76 0.73 0.66 0.64 0.63 0.62 0.57 0.54 0.38 0.38 0.37 0.36 0.31 0.26 0.23 0.20 0.19 0.14 0.13 0.13 0.12 0.09 0.07 0.06 0.06 0.05 0.05 0.05 0.05 0.05 0.05	8.65% India Infradebt Ltd 2020 8.44% Can Fin Homes Ltd. 2018 7.6% ICICI Bank Ltd. 2023 8.8% Power Grid Corpn. Of India Ltd. 2019 9.1% HDFC Bank Ltd. 2022 8.58% Housing Development Finance Corpn. Ltd. 2018 9.15% ICICI Bank Ltd. 2022 8.71% Can Fin Homes Ltd. 2018 8.93% Power Grid Corpn. Of India Ltd. 2025 9.11% State Bank of India 2019 8.72% Kotak Mahindra Bank Ltd. 2022 9.77% Tata Sons Ltd. 2022 9.18% Tata Sons Ltd. 2022 9.18% Tata Sons Ltd. 2020 8.9% Steel Authority Of India Ltd. 2019 9.99% Tata Sons Ltd. 2024 8.7% Power Finance Corpn. Ltd. 2020 8.5% NHPC Ltd. 2029 8.5% NHPC Ltd. 2028 9.35% Power Grid Corpn. Of India Ltd. 2021 9.6% Hindalco Industries Ltd. 2022 8.82% Rural Electrification Corpn. Ltd. 2023 8.83% Export Import Bank Of India 2023 9.6% LIC Housing Finance Ltd. 2021 8.14% Nuclear Power Corpn. Of India Ltd. 2026 8.32% Power Grid Corpn. Of India Ltd. 2026 8.32% Power Grid Corpn. Of India Ltd. 2026 8.32% Nahanagar Telephone Nigam Ltd. 2024 8.95% HDFC Bank Ltd. 2022 8.33% Rural Electrification Corpn. Ltd. 2025 9.05% State Bank Of Hyderabad 2020 8.33% GAIL (India) Ltd. 2023 8.34% NTPC Ltd. 2020 8.32% Power Grid Corpn. Of India Ltd. 2025 9.25% L&T Housing Finance Ltd. 2021 8.32% Power Grid Corpn. Of India Ltd. 2025 9.25% L&T Housing Finance Ltd. 2021 8.32% Power Grid Corpn. Of India Ltd. 2020 8.32% Power Grid Corpn. Of India Ltd. 2025 8.33% Rural Electrification Corpn. Ltd. 2025 8.34% NTPC Ltd. 2020 8.35% Aditya Birla Finance Ltd. 2021 9.28% Export Import Bank Of India 2018	0.22 0.22 0.21 0.20 0.20 0.20 0.18 0.18 0.18 0.18 0.16 0.16 0.16 0.16 0.15 0.15 0.15 0.15 0.15 0.15 0.15 0.15
8.2% Government of India 2022 8.6% Government of India 2032 7.95% Government of India 2019 7.46% Government of India 2019 7.46% Government of India 2017 8.32% Government of India 2032 8.3% Government of India 2042 8.79% Government of India 2021 8.15% Government of India 2021 8.15% Government of India 2022 6.9% Government of India 2022 8.08% Government of India 2022 8.08% Government of India 2022 8.28% Government of India 2022 8.28% Government of India 2032 8.83% Government of India 2023 Corporate Debt 9% Export Import Bank Of India 2019 9.39% Power Finance Corpn. Ltd. 2019 9.47% Power Grid Corpn. Of India Ltd. 2022 9.35% Power Grid Corpn. Of India Ltd. 2021 8.9% Steel Authority Of India Ltd. 2019 10.85% Rural Electrification Corpn. Ltd. 2018 9.36% Power Finance Corpn. Ltd. 2021 Equity HDFC Bank Ltd. Housing Development Finance Corpn. Ltd. Reliance Industries Ltd. ITC Ltd. Infosys Ltd. ICICI Bank Ltd. Larsen & Toubro Ltd. Bajaj Finance Ltd. Maruti Suzuki India Ltd. State Bank of India Persistent Systems Ltd. HCL Technologies Ltd. Sun Pharmaceutical Inds. Ltd. Tata Motors Ltd. Ramkrishna Forgings Limited	5.52 5.12 2.98 2.88 2.30 2.04 1.72 1.65 1.62 1.54 1.52 1.30 0.85 0.84 14.60 4.10 3.19 2.51 1.65 1.53 0.95 0.66 23.62 2.07 1.57 1.53 1.00 0.99 0.86 0.76 0.68 0.62 0.56 0.54 0.52 0.51 0.50 0.49	6.97% Government of India 2026 7.88% Government of India 2030 7.95% Government of India 2032 8.26% Government of India 2027 8.13% Government of India 2045 8.28% Government of India 2022 8.33% Government of India 2026 8.24% Government of India 2027 7.06% Government of India 2027 7.06% Government of India 2027 8.3% Government of India 2027 8.3% Government of India 2027 8.3% Government of India 2029 8.15% Government of India 2029 8.15% Government of India 2025 8.22% State Government of India 2025 8.22% State Government of India 2026 6.79% Government of India 2026 6.79% Government of India 2027 8.08% Government of India 2022 8.2% Government of India 2022 8.2% Government of India 2022 8.32% Government of India 2022 8.32% Government of India 2024 8.79% Government of India 2021 8.35% Government of India 2021 8.35% Government of India 2021 8.35% Government of India 2021 8.36% Government of India 2021 8.24% Government of India 2021 8.29% Government of India 2021 8.19% Government of India 2021 9.15% Government of India 2021 9.15% Government of India 2024 8.13% Government of India 2024 8.13% Government of India 2024 8.13% Government of India 2021 9.15% Government of India 2024	1.36 1.30 1.27 1.00 0.98 0.76 0.73 0.66 0.64 0.63 0.62 0.57 0.54 0.38 0.38 0.38 0.37 0.36 0.31 0.26 0.23 0.20 0.19 0.14 0.13 0.13 0.12 0.19 0.07 0.07 0.07 0.06 0.05 0.05 0.05 0.05 0.05 0.04 0.04 0.04	8.65% India Infradebt Ltd 2020 8.44% Can Fin Homes Ltd. 2018 7.6% ICICI Bank Ltd. 2023 8.8% Power Grid Corpn. Of India Ltd. 2019 9.1% HDFC Bank Ltd. 2022 8.58% Housing Development Finance Corpn. Ltd. 2018 9.15% ICICI Bank Ltd. 2022 8.71% Can Fin Homes Ltd. 2018 8.93% Power Grid Corpn. Of India Ltd. 2025 9.11% State Bank of India 2019 8.72% Kotak Mahindra Bank Ltd. 2022 9.77% Tata Sons Ltd. 2022 9.18% Tata Sons Ltd. 2022 9.18% Tata Sons Ltd. 2020 8.9% Steel Authority Of India Ltd. 2019 9.9% Tata Sons Ltd. 2024 8.7% Power Finance Corpn. Ltd. 2020 8.5% NHPC Ltd. 2029 8.5% NHPC Ltd. 2028 9.35% Power Grid Corpn. Of India Ltd. 2021 9.6% Hindalco Industries Ltd. 2022 8.82% Rural Electrification Corpn. Ltd. 2023 9.6% LIC Housing Finance Ltd. 2021 8.14% Nuclear Power Corpn. Of India Ltd. 2026 8.32% Power Grid Corpn. Of India Ltd. 2025 9.9% Tata Motors Ltd. 2020 8.29% Mahanagar Telephone Nigam Ltd. 2024 8.95% HDFC Bank Ltd. 2022 8.33% Rural Electrification Corpn. Ltd. 2025 9.29% State Bank Of Hyderabad 2020 8.33% Rural Electrification Corpn. Ltd. 2025 9.25% State Bank Of Hyderabad 2020 8.37% Narle Llectrification Corpn. Ltd. 2025 9.25% State Bank Of Hyderabad 2020 8.37% Aditya Birla Finance Ltd. 2021 9.28% Export Import Bank Of India Ltd. 2020 9.28% Export Import Bank Of India Ltd. 2020 9.28% Export Import Bank Of India 2018 10.7% HDFC Bank Ltd. 2018	0.22 0.22 0.21 0.20 0.20 0.20 0.18 0.18 0.18 0.18 0.16 0.16 0.16 0.15 0.15 0.15 0.15 0.15 0.15 0.15 0.15
8.2% Government of India 2022 8.6% Government of India 2028 7.95% Government of India 2019 7.46% Government of India 2019 7.46% Government of India 2017 8.32% Government of India 2032 8.3% Government of India 2042 8.79% Government of India 2021 8.15% Government of India 2022 8.15% Government of India 2022 8.9% Government of India 2022 8.9% Government of India 2022 8.08% Government of India 2022 8.28% Government of India 2022 8.28% Government of India 2032 8.83% Government of India 2023 Corporate Debt 9% Export Import Bank Of India 2019 9.39% Power Finance Corpn. Ltd. 2019 9.47% Power Grid Corpn. Of India Ltd. 2022 9.35% Power Grid Corpn. Of India Ltd. 2021 8.9% Steel Authority Of India Ltd. 2011 9.36% Power Finance Corpn. Ltd. 2018 9.36% Power Finance Corpn. Ltd. 2018 9.36% Power Finance Corpn. Ltd. 2011 Equity HDFC Bank Ltd. Infosys Ltd. ICICI Bank Ltd. Larsen & Toubro Ltd. Bajaj Finance Ltd. Maruti Suzuki India Ltd. State Bank of India Persistent Systems Ltd. HCL Technologies Ltd. Sun Pharmaceutical Inds. Ltd. Tata Motors Ltd. Ramkrishna Forgings Limited IndusInd Bank Ltd. Ramkrishna Forgings Limited IndusInd Bank Ltd. Kotak Mahindra Bank Ltd.	5.52 5.12 2.98 2.88 2.30 2.04 1.72 1.65 1.62 1.54 1.52 1.30 0.85 0.84 14.60 4.10 3.19 2.51 1.65 1.53 0.95 0.66 23.62 2.07 1.57 1.53 1.00 0.99 0.86 0.76 0.68 0.62 0.54 0.52 0.51 0.50 0.49 0.48 0.45	6.97% Government of India 2026 7.88% Government of India 2030 7.95% Government of India 2032 8.26% Government of India 2027 8.13% Government of India 2045 8.28% Government of India 2026 8.33% Government of India 2026 8.24% Government of India 2027 7.06% Government of India 2027 7.06% Government of India 2027 8.3% Government of India 2027 8.3% Government of India 2027 8.3% Government of India 2029 8.15% Government of India 2029 8.15% Government of India 2022 8.2% State Government Of Punjab 2026 7.59% Government of India 2022 8.2% State Government Of Punjab 2026 6.79% Government of India 2022 8.2% Government of India 2022 8.2% Government of India 2022 8.32% Government of India 2024 8.79% Government of India 2024 8.79% Government of India 2021 8.35% Government of India 2021 8.36% Government of India 2021 8.379 Government of India 2021 8.24% Government of India 2022 8.24% Government of India 2021 10.45% Government of India 2020 10.18% Government of India 2021 6.25% Government of India 2024 8.3% Government of India 2024	1.36 1.30 1.27 1.00 0.98 0.76 0.73 0.66 0.64 0.63 0.62 0.57 0.54 0.38 0.38 0.37 0.36 0.31 0.26 0.23 0.20 0.19 0.14 0.13 0.12 0.12 0.09 0.07 0.07 0.06 0.06 0.05 0.05 0.05 0.05 0.05 0.05	 8.65% India Infradebt Ltd. 2020 8.44% Can Fin Homes Ltd. 2018 7.6% ICICI Bank Ltd. 2023 8.8% Power Grid Corpn. Of India Ltd. 2019 9.1% HDFC Bank Ltd. 2022 8.58% Housing Development Finance Corpn. Ltd. 2018 9.15% ICICI Bank Ltd. 2022 8.71% Can Fin Homes Ltd. 2018 8.93% Power Grid Corpn. Of India Ltd. 2025 9.1% State Bank of India 2019 8.72% Kotak Mahindra Bank Ltd. 2022 9.7% Tata Sons Ltd. 2022 9.18% Tata Sons Ltd. 2022 9.18% Tata Sons Ltd. 2020 8.9% Steel Authority Of India Ltd. 2019 9.9% Tata Sons Ltd. 2024 8.7% Power Finance Corpn. Ltd. 2020 8.5% NHPC Ltd. 2029 8.5% NHPC Ltd. 2028 9.35% Power Grid Corpn. Of India Ltd. 2021 9.6% Hindalco Industries Ltd. 2022 8.82% Rural Electrification Corpn. Ltd. 2023 8.83% Export Import Bank Of India 2023 9.6% LIC Housing Finance Ltd. 2021 8.14% Nuclear Power Corpn. Of India Ltd. 2026 8.32% Power Grid Corpn. Of India Ltd. 2025 9.9% Tata Motors Ltd. 2020 8.29% Mahanagar Telephone Nigam Ltd. 2024 8.95% HDFC Bank Ltd. 2022 8.3% Rural Electrification Corpn. Ltd. 2025 9.05% State Bank Of Hyderabad 2020 8.3% State Bank Of Hyderabad 2020 8.37% Aditya Birla Finance Ldd. 2021 9.28% Export Import Bank Of India Ltd. 2020 9.2% L&T Housing Finance Ltd. 2021 9.28% Export Import Bank Of India 2018 10.7% HDFC Bank Ltd. 2018 8.2% Power Grid Corpn. Of India Ltd. 2020 9.27% L&T Housing Finance Ltd. 2021 9.28% Export Import Bank Of India 2018 10.7% HDFC Bank Ltd. 2018 8.2% Power Grid Corpn. Of India Ltd. 2020 	0.22 0.22 0.21 0.20 0.20 0.20 0.18 0.18 0.18 0.18 0.16 0.16 0.16 0.16 0.15 0.15 0.15 0.15 0.15 0.15 0.15 0.15
8.2% Government of India 2022 8.6% Government of India 2032 7.95% Government of India 2019 7.46% Government of India 2019 7.46% Government of India 2017 8.32% Government of India 2032 8.3% Government of India 2042 8.79% Government of India 2021 8.15% Government of India 2022 8.9% Government of India 2022 8.9% Government of India 2022 8.08% Government of India 2022 8.08% Government of India 2022 8.28% Government of India 2022 8.28% Government of India 2023 8.83% Fower Finance Corpn. Ltd. 2019 9.39% Power Finance Corpn. Of India Ltd. 2021 9.35% Power Grid Corpn. Of India Ltd. 2021 8.9% Steel Authority Of India Ltd. 2019 10.85% Rural Electrification Corpn. Ltd. 2018 9.36% Power Finance Corpn. Ltd. 2021 Equity HDFC Bank Ltd. ITC Ltd. Infosys Ltd. ICICI Bank Ltd. Larsen & Toubro Ltd. Bajaj Finance Ltd. Maruti Suzuki India Ltd. State Bank of India Persistent Systems Ltd. HCL Technologies Ltd. Sun Pharmaceutical Inds. Ltd. Tata Motors Ltd. Ramkrishna Forgings Limited IndusInd Bank Ltd. Cae Entertainment Enterprises Ltd.	5.52 5.12 2.98 2.88 2.30 2.04 1.72 1.65 1.62 1.54 1.52 1.30 0.85 0.84 14.60 4.10 3.19 2.51 1.65 1.53 0.95 0.66 23.62 2.07 1.57 1.53 1.00 0.99 0.86 0.76 0.68 0.62 0.56 0.54 0.52 0.51 0.50 0.49 0.48 0.45 0.44	6.97% Government of India 2026 7.88% Government of India 2030 7.95% Government of India 2032 8.26% Government of India 2027 8.13% Government of India 2045 8.28% Government of India 2022 8.33% Government of India 2026 8.24% Government of India 2027 7.06% Government of India 2027 7.06% Government of India 2027 8.3% Government of India 2027 8.3% Government of India 2027 8.3% Government of India 2029 8.15% Government of India 2029 8.15% Government of India 2025 8.22% State Government of India 2025 8.22% State Government of India 2026 6.79% Government of India 2026 6.79% Government of India 2027 8.08% Government of India 2022 8.2% Government of India 2022 8.2% Government of India 2022 8.32% Government of India 2022 8.32% Government of India 2024 8.79% Government of India 2021 8.35% Government of India 2021 8.35% Government of India 2021 8.35% Government of India 2021 8.36% Government of India 2021 8.24% Government of India 2021 8.29% Government of India 2021 8.19% Government of India 2021 9.15% Government of India 2021 9.15% Government of India 2024 8.13% Government of India 2024 8.13% Government of India 2024 8.13% Government of India 2021 9.15% Government of India 2024	1.36 1.30 1.27 1.00 0.98 0.76 0.73 0.66 0.64 0.63 0.62 0.57 0.54 0.38 0.38 0.38 0.37 0.36 0.31 0.26 0.23 0.20 0.19 0.14 0.13 0.13 0.12 0.19 0.07 0.07 0.07 0.06 0.05 0.05 0.05 0.05 0.05 0.04 0.04 0.04	8.65% India Infradebt Ltd 2020 8.44% Can Fin Homes Ltd. 2018 7.6% ICICI Bank Ltd. 2023 8.8% Power Grid Corpn. Of India Ltd. 2019 9.1% HDFC Bank Ltd. 2022 8.58% Housing Development Finance Corpn. Ltd. 2018 9.15% ICICI Bank Ltd. 2022 8.71% Can Fin Homes Ltd. 2018 8.93% Power Grid Corpn. Of India Ltd. 2025 9.1% State Bank of India 2019 8.72% Kotak Mahindra Bank Ltd. 2022 9.7% Tata Sons Ltd. 2022 9.18% Tata Sons Ltd. 2020 8.9% Steel Authority Of India Ltd. 2019 9.9% Tata Sons Ltd. 2020 8.7% Power Finance Corpn. Ltd. 2020 8.5% NHPC Ltd. 2029 8.5% NHPC Ltd. 2029 8.5% NHPC Ltd. 2028 9.35% Power Grid Corpn. Of India Ltd. 2021 9.6% Hindalco Industries Ltd. 2022 8.82% Rural Electrification Corpn. Ltd. 2023 9.6% LIC Housing Finance Ltd. 2021 8.14% Nuclear Power Corpn. Of India Ltd. 2025 9.9% Tata Motors Ltd. 2020 8.32% Power Grid Corpn. Of India Ltd. 2025 9.9% Tata Motors Ltd. 2022 8.39% Rural Electrification Corpn. Ltd. 2025 8.29% Mahanagar Telephone Nigam Ltd. 2024 8.95% HDFC Bank Ltd. 2022 8.33% Rural Electrification Corpn. Ltd. 2025 8.23% Rural Electrification Corpn. Ltd. 2025 8.33% GAIL (India) Ltd. 2022 8.37% NTPC Ltd. 2020 8.37% NTPC Ltd. 2020 8.37% Aditya Birla Finance Ltd. 2021 9.28% Export Import Bank Of India Ltd. 2020 9.29% L&T Housing Finance 2020 8.75% Aditya Birla Finance Ltd. 2021 9.28% Export Import Bank Of India Ltd. 2020 9.29% L&T Housing Finance Ltd. 2021 9.28% Export Import Bank Of India 2018 10.7% HDFC Bank Ltd. 2018 8.2% Power Grid Corpn. Of India Ltd. 2020 7.86% LIC Housing Finance Ltd. 2027	0.22 0.22 0.21 0.20 0.20 0.20 0.18 0.18 0.18 0.18 0.16 0.16 0.16 0.16 0.15 0.15 0.15 0.15 0.15 0.15 0.15 0.15
8.2% Government of India 2022 8.6% Government of India 2028 7.95% Government of India 2019 7.46% Government of India 2017 8.32% Government of India 2032 8.3% Government of India 2042 8.79% Government of India 2042 8.79% Government of India 2021 8.15% Government of India 2022 6.9% Government of India 2019 7% Government of India 2022 8.28% Government of India 2022 8.28% Government of India 2022 8.28% Government of India 2032 8.83% Government of India 2022 8.28% Government of India 2022 8.83% Fower Grid Corpn. Of India Ltd. 2019 9.39% Power Finance Corpn. Ltd. 2019 9.39% Power Grid Corpn. Of India Ltd. 2021 8.9% Steel Authority Of India Ltd. 2019 10.85% Rural Electrification Corpn. Ltd. 2018 9.36% Power Finance Corpn. Ltd. 2018 9.36% Power Finance Corpn. Ltd. 2018 10.65% Rural Electrification Corpn. Ltd. 2018	5.52 5.12 2.98 2.88 2.30 2.04 1.72 1.65 1.62 1.54 1.52 1.30 0.85 0.84 14.60 4.10 3.19 2.51 1.65 1.63 0.95 0.66 23.62 2.07 1.57 1.53 1.00 0.99 0.86 0.76 0.68 0.62 0.56 0.54 0.52 0.51 0.50 0.49 0.48 0.45 0.44	6.97% Government of India 2026 7.88% Government of India 2030 7.95% Government of India 2032 8.26% Government of India 2045 8.28% Government of India 2045 8.28% Government of India 2026 8.33% Government of India 2027 7.06% Government of India 2027 7.06% Government of India 2027 8.3% Government of India 2029 8.15% Government of India 2029 8.15% Government of India 2029 8.25% Government of India 2025 8.22% State Government of India 2026 6.79% Government of India 2026 6.79% Government of India 2027 8.08% Government of India 2022 8.2% Government of India 2022 8.2% Government of India 2022 8.32% Government of India 2022 8.32% Government of India 2024 8.79% Government of India 2021 8.35% Government of India 2021 8.35% Government of India 2021 8.35% Government of India 2021 8.36% Government of India 2021 8.24% Government of India 2021 8.24% Government of India 2021 8.25% Government of India 2021 8.26% Government of India 2021 8.27% Government of India 2021 8.28% Government of India 2021 8.29% Government of India 2020 8.15% Government of India 2021 8.25% Government of India 2021 8.25% Government of India 2021 8.39% Government of India 2028 8.39% Government of India 2024	1.36 1.30 1.27 1.00 0.98 0.76 0.73 0.66 0.64 0.63 0.62 0.57 0.54 0.38 0.38 0.38 0.37 0.36 0.31 0.26 0.23 0.20 0.19 0.14 0.13 0.13 0.12 0.19 0.07 0.07 0.07 0.06 0.05 0.05 0.05 0.05 0.05 0.05 0.05	 8.65% India Infradebt Ltd. 2020 8.44% Can Fin Homes Ltd. 2018 7.6% ICICI Bank Ltd. 2023 8.8% Power Grid Corpn. Of India Ltd. 2019 9.1% HDFC Bank Ltd. 2022 8.58% Housing Development Finance Corpn. Ltd. 2018 9.15% ICICI Bank Ltd. 2022 8.71% Can Fin Homes Ltd. 2018 8.93% Power Grid Corpn. Of India Ltd. 2025 9.1% State Bank of India 2019 8.72% Kotak Mahindra Bank Ltd. 2022 9.7% Tata Sons Ltd. 2022 9.18% Tata Sons Ltd. 2022 9.18% Tata Sons Ltd. 2020 8.9% Steel Authority Of India Ltd. 2019 9.9% Tata Sons Ltd. 2024 8.7% Power Finance Corpn. Ltd. 2020 8.5% NHPC Ltd. 2029 8.5% NHPC Ltd. 2028 9.35% Power Grid Corpn. Of India Ltd. 2021 9.6% Hindalco Industries Ltd. 2022 8.82% Rural Electrification Corpn. Ltd. 2023 8.83% Export Import Bank Of India 2023 9.6% LIC Housing Finance Ltd. 2021 8.14% Nuclear Power Corpn. Of India Ltd. 2026 8.32% Power Grid Corpn. Of India Ltd. 2025 9.9% Tata Motors Ltd. 2020 8.29% Mahanagar Telephone Nigam Ltd. 2024 8.95% HDFC Bank Ltd. 2022 8.3% Rural Electrification Corpn. Ltd. 2025 9.05% State Bank Of Hyderabad 2020 8.3% State Bank Of Hyderabad 2020 8.37% Aditya Birla Finance Ldd. 2021 9.28% Export Import Bank Of India Ltd. 2020 9.2% L&T Housing Finance Ltd. 2021 9.28% Export Import Bank Of India 2018 10.7% HDFC Bank Ltd. 2018 8.2% Power Grid Corpn. Of India Ltd. 2020 9.27% L&T Housing Finance Ltd. 2021 9.28% Export Import Bank Of India 2018 10.7% HDFC Bank Ltd. 2018 8.2% Power Grid Corpn. Of India Ltd. 2020 	0.22 0.22 0.21 0.20 0.20 0.20 0.18 0.18 0.18 0.18 0.16 0.16 0.16 0.16 0.15 0.15 0.15 0.15 0.15 0.15 0.15 0.15
8.2% Government of India 2022 8.6% Government of India 2032 7.95% Government of India 2019 7.46% Government of India 2019 7.46% Government of India 2017 8.32% Government of India 2032 8.3% Government of India 2042 8.79% Government of India 2021 8.15% Government of India 2022 8.9% Government of India 2022 8.9% Government of India 2022 8.08% Government of India 2022 8.08% Government of India 2022 8.28% Government of India 2022 8.28% Government of India 2023 8.83% Fower Finance Corpn. Ltd. 2019 9.39% Power Finance Corpn. Of India Ltd. 2021 9.35% Power Grid Corpn. Of India Ltd. 2021 8.9% Steel Authority Of India Ltd. 2019 10.85% Rural Electrification Corpn. Ltd. 2018 9.36% Power Finance Corpn. Ltd. 2021 Equity HDFC Bank Ltd. ITC Ltd. Infosys Ltd. ICICI Bank Ltd. Larsen & Toubro Ltd. Bajaj Finance Ltd. Maruti Suzuki India Ltd. State Bank of India Persistent Systems Ltd. HCL Technologies Ltd. Sun Pharmaceutical Inds. Ltd. Tata Motors Ltd. Ramkrishna Forgings Limited IndusInd Bank Ltd. Cae Entertainment Enterprises Ltd.	5.52 5.12 2.98 2.88 2.30 2.04 1.72 1.65 1.62 1.54 1.52 1.30 0.85 0.84 14.60 4.10 3.19 2.51 1.65 1.53 0.95 0.66 23.62 2.07 1.57 1.53 1.00 0.99 0.86 0.76 0.68 0.62 0.56 0.54 0.52 0.51 0.50 0.49 0.48 0.45 0.44	6.97% Government of India 2026 7.88% Government of India 2030 7.95% Government of India 2032 8.26% Government of India 2027 8.13% Government of India 2045 8.28% Government of India 2026 8.33% Government of India 2026 8.24% Government of India 2027 7.06% Government of India 2027 7.06% Government of India 2027 8.3% Government of India 2027 8.3% Government of India 2027 8.3% Government of India 2029 8.15% Government of India 2029 8.15% Government of India 2029 8.25% Government of India 2025 8.22% State Government of India 2026 6.79% Government of India 2027 8.08% Government of India 2027 8.08% Government of India 2022 8.2% Government of India 2022 8.2% Government of India 2022 8.32% Government of India 2022 8.33% Government of India 2024 8.79% Government of India 2024 8.79% Government of India 2021 8.35% Government of India 2021 8.24% Government of India 2021 8.29% Government of India 2021 8.39% Government of India 2020 8.19% Government of India 2020 8.19% Government of India 2021 8.39% Government of India 2024 8.39% Government of India 2028	1.36 1.30 1.27 1.00 0.98 0.76 0.73 0.66 0.64 0.63 0.62 0.57 0.54 0.38 0.38 0.37 0.36 0.31 0.26 0.23 0.20 0.19 0.14 0.13 0.13 0.12 0.09 0.07 0.07 0.06 0.06 0.05 0.05 0.05 0.05 0.05 0.05	8.65% India Infradebt Ltd 2020 8.44% Can Fin Homes Ltd. 2018 7.6% ICICI Bank Ltd. 2023 8.8% Power Grid Corpn. Of India Ltd. 2019 9.1% HDFC Bank Ltd. 2022 8.58% Housing Development Finance Corpn. Ltd. 2018 9.15% ICICI Bank Ltd. 2022 8.71% Can Fin Homes Ltd. 2018 8.93% Power Grid Corpn. Of India Ltd. 2025 9.11% State Bank of India 2019 8.72% Kotak Mahindra Bank Ltd. 2022 9.78 Tata Sons Ltd. 2022 9.18% Tata Sons Ltd. 2020 8.9% Steel Authority Of India Ltd. 2019 9.99% Tata Sons Ltd. 2020 8.9% Steel Authority Of India Ltd. 2019 9.99% Tata Sons Ltd. 2024 8.7% Power Finance Corpn. Ltd. 2020 8.5% NHPC Ltd. 2029 8.5% NHPC Ltd. 2029 8.5% NHPC Ltd. 2028 9.35% Power Grid Corpn. Of India Ltd. 2021 9.6% LIC Housing Finance Ltd. 2021 8.14% Nuclear Power Corpn. Of India Ltd. 2026 8.32% Power Grid Corpn. Of India Ltd. 2025 9.9% Tata Motors Ltd. 2020 8.29% Mahanagar Telephone Nigam Ltd. 2024 8.95% HDFC Bank Ltd. 2022 8.39% Rural Electrification Corpn. Ltd. 2025 9.9% Tata Motors Ltd. 2020 8.29% Mahanagar Telephone Nigam Ltd. 2024 8.95% HDFC Bank Ltd. 2022 8.33% Rural Electrification Corpn. Ltd. 2025 9.05% State Bank Of Hyderabad 2020 8.33% GAlt (India) Ltd. 2023 8.75% Aditya Birla Finance Ltd. 2021 9.28% Export Import Bank Of India Ltd. 2020 9.29% L&T Housing Finance Ltd. 2021 9.28% Export Import Bank Of India Ltd. 2020 9.29% L&T Housing Finance Ltd. 2021 9.28% Export Import Bank Of India Ltd. 2020 9.29% L&T Housing Finance Ltd. 2021 9.28% Export Import Bank Of India Ltd. 2020 9.29% L&T Housing Finance Ltd. 2021 9.28% Export Import Bank Of India Ltd. 2020 9.29% L&T Housing Finance Ltd. 2021	0.22 0.22 0.21 0.20 0.20 0.20 0.18 0.18 0.18 0.18 0.16 0.16 0.16 0.15 0.15 0.15 0.15 0.15 0.15 0.15 0.15



8.96% Hero Fincorp Ltd 2018	0.14	7.25% Nuclear Power Corpn. Of India Ltd. 2027	0.07	8.74% Mahindra Rural Housing Finance Ltd 2019	0.01
9.8% State Bank Of Mysore 2017	0.14	9.5% Housing Development Finance Corpn. Ltd. 2017	0.07	9.25% Power Grid Corpn. Of India Ltd. 2017	0.01
8.07% Energy Efficiency Services Limited 2021	0.14	7.25% Nuclear Power Corpn. Of India Ltd. 2029	0.07	9.48% Rural Electrification Corpn. Ltd. 2021	0.01
9.75% Punjab National Bank 2017	0.14	7.25% Nuclear Power Corpn. Of India Ltd. 2028	0.07	·	
9.23% LIC Housing Finance Ltd. 2022	0.14	7.25% Nuclear Power Corpn. Of India Ltd. 2030	0.07	8.76% HDB Financial Services Ltd 2017	0.01
9.7% Power Finance Corpn. Ltd. 2018	0.14	7.25% Nuclear Power Corpn. Of India Ltd. 2031	0.07	9.04% Rural Electrification Corpn. Ltd. 2019	0.003
8.81% HDB Financial Services Ltd 2018	0.14	9.64% Power Grid Corpn. Of India Ltd. 2019	0.07	8.49% NTPC Ltd. 2025	0.002
9.85% State Bank Of Bikaner And Jaipur 2018	0.13	10.6% Indian Railway Finance Corpn. Ltd. 2018	0.07	8.4% Power Grid Corpn. Of India Ltd. 2023	0.002
· · · · · · · · · · · · · · · · · · ·		· · · · · · · · · · · · · · · · · · ·		Equity	31.00
9.44% Power Finance Corpn. Ltd. 2021	0.13	8.32% Power Grid Corpn. Of India Ltd. 2030	0.07	HDFC Bank Ltd.	2.19
9% Punjab National Bank 2019	0.13	9.39% Rural Electrification Corpn. Ltd. 2019	0.07	ITC Ltd.	
9.75% Rural Electrification Corpn. Ltd. 2021	0.13	9.95% State Bank Of Hyderabad 2018	0.07		1.80
9.45% LIC Housing Finance Ltd. 2022	0.12	7.93% Power Grid Corpn. Of India Ltd. 2028	0.07	Reliance Industries Ltd.	1.72
8.84% Power Grid Corpn. Of India Ltd. 2019	0.12	10% HDB Financial Services Ltd 2019	0.07	Infosys Ltd.	1.69
8.14% Nuclear Power Corpn. Of India Ltd. 2027	0.11	8.4% Nuclear Power Corpn. Of India Ltd. 2028	0.06	Maruti Suzuki India Ltd.	1.63
8.13% Power Grid Corpn. Of India Ltd. 2026	0.11	9.5% Housing Development Finance Corpn. Ltd. 2022	0.06	Housing Development Finance Corpn. Ltd.	1.46
8.13% Power Grid Corpn. Of India Ltd. 2025	0.11	9.61% Power Finance Corpn. Ltd. 2021	0.06	ICICI Bank Ltd.	1.32
8.13% Power Grid Corpn. Of India Ltd. 2024	0.11	9.25% LIC Housing Finance Ltd. 2022	0.06	Larsen & Toubro Ltd.	1.11
8.13% Power Grid Corpn. Of India Ltd. 2023	0.11	8.14% Nuclear Power Corpn. Of India Ltd. 2028	0.06	Mahindra And Mahindra Ltd.	1.06
8.85% Axis Bank Ltd. 2024	0.11	11% Power Finance Corpn. Ltd. 2018	0.06	State Bank of India	0.87
9.3% Housing Development Finance Corpn. Ltd. 2017	0.11	11.08% LIC Housing Finance Ltd. 2018	0.06	Lakshmi Vilas Bank Ltd.	0.62
10.85% Power Finance Corpn. Ltd. 2018	0.10	9.25% Power Grid Corpn. Of India Ltd. 2018	0.06	Kotak Mahindra Bank Ltd.	0.61
9.78% State Bank Of Bikaner And Jaipur 2022	0.10	10.32% Sundaram Finance Ltd. 2018	0.06	Bharti Airtel Ltd.	0.57
9.75% LIC Housing Finance Ltd. 2018	0.10	9.35% Punjab National Bank 2023	0.06	Bajaj Finance Ltd.	0.56
9.35% State Bank Of Hyderabad 2023	0.10	9.95% State Bank Of Travancore 2018	0.06	Tata Motors Ltd.	0.56
NABARD 2018	0.10	9% Canara Bank 2018	0.05	Power Grid Corpn. Of India Ltd.	0.54
8.5% Repco Home Finance Ltd 2019	0.10	9.15% Export Import Bank Of India 2022	0.05	Hindustan Unilever Ltd.	0.53
9.39% Power Finance Corpn. Ltd. 2029	0.10	8.85% Power Grid Corpn. Of India Ltd. 2020	0.05	Tata Communications Ltd.	0.52
7.6% Housing Development Finance Corpn. Ltd. 2017		9.95% Food Corporation Of India 2022	0.05	GAIL (India) Ltd.	0.51
8.46% Housing Development Finance Corpn. Ltd. 2026		9.74% Tata Sons Ltd. 2024	0.05	Sun Pharmaceutical Inds. Ltd.	0.48
9.25% Power Grid Corpn. Of India Ltd. 2027	0.08	8.55% Power Finance Corpn. Ltd. 2021	0.04	Zee Entertainment Enterprises Ltd.	0.46
8.6% Power Finance Corpn. Ltd. 2019	0.08	8.82% Power Finance Corpn. Ltd. 2020	0.04	Aurobindo Pharma Ltd.	0.46
9.3% State Bank Of Patiala 2022	0.08	9.97% HDB Financial Services Ltd 2018	0.04	Bharat Forge Ltd.	0.45
8.12% Export Import Bank Of India 2031	0.08	9.05% Petronet LNG Ltd. 2019	0.04	Hindustan Petroleum Corpn. Ltd.	0.44
	0.08	8.4% Nuclear Power Corpn. Of India Ltd. 2029	0.04	Petronet LNG Ltd.	0.44
8.68% National Capital Region Planning Board 20209.34% Housing Development Finance Corpn. Ltd. 2024		·	0.04	HCL Technologies Ltd.	0.44
8.54% NHPC Ltd. 2029		9.43% Indian Railway Finance Corpn. Ltd. 2018	0.04	MRF Ltd.	0.42
	0.08	8.45% Bajaj Finance Ltd. 2026			
8.54% NHPC Ltd. 2028	0.08	11.15% Housing Development Finance Corpn. Ltd. 201		IndusInd Bank Ltd.	0.40
8.54% NHPC Ltd. 2027	0.08	8.5% NHPC Ltd. 2030	0.04	Hindalco Industries Ltd.	0.40
9.3% Power Grid Corpn. Of India Ltd. 2022	0.08	8.7% Sundaram Finance Ltd. 2017	0.04	Engineers India Ltd.	0.37
9.71% Tata Sons Ltd. 2022	0.08	8.13% Power Grid Corpn. Of India Ltd. 2031	0.04	Ambuja Cements Ltd.	0.35
8.4% Nuclear Power Corpn. Of India Ltd. 2026	0.08	8.13% Power Grid Corpn. Of India Ltd. 2030	0.04	Tata Chemicals Ltd.	0.35
9.67% Tata Sons Ltd. 2022	0.08	8.13% Power Grid Corpn. Of India Ltd. 2027	0.04	Tata Consultancy Services Ltd.	0.34
9.7% Power Finance Corpn. Ltd. 2021	0.08	8.13% Power Grid Corpn. Of India Ltd. 2029	0.04	Grasim Industries Ltd.	0.32
8.54% NHPC Ltd. 2026	0.08	8.13% Power Grid Corpn. Of India Ltd. 2028	0.04	Indian Oil Corpn. Ltd.	0.32
9.15% Axis Bank Ltd. 2022	0.08	8.13% Power Grid Corpn. Of India Ltd. 2022	0.04	Persistent Systems Ltd.	0.27
8.5% NHPC Ltd. 2026	0.08	8.13% Power Grid Corpn. Of India Ltd. 2021	0.04	Welspun India Limited	0.25
8.14% Nuclear Power Corpn. Of India Ltd. 2030	0.08	8.13% Power Grid Corpn. Of India Ltd. 2020	0.04	Glenmark Pharmaceuticals Ltd.	0.24
8.54% NHPC Ltd. 2025	0.08	7.52% NHPC Ltd. 2027	0.04	Federal Bank Ltd.	0.21
9.55% Hindalco Industries Ltd. 2022	0.08	9.47% Power Grid Corpn. Of India Ltd. 2022	0.04	NBCC India Limited	0.21
8.85% NHPC Ltd. 2023	0.08	9.3% Power Grid Corpn. Of India Ltd. 2018	0.03	Ujjivan Financial Services Ltd	0.20
8.8% Power Grid Corpn. Of India Ltd. 2023	0.08	9.95% State Bank of India 2026	0.03	Delta Corp Ltd.	0.19
8.54% NHPC Ltd. 2024	0.08	NABARD 2019	0.03	Asian Hotels (East) Ltd.	0.19
8.54% Nuclear Power Corpn. Of India Ltd. 2023	0.08	9.45% State Bank of India 2026	0.03	Yes Bank Ltd.	0.19
8.49% NHPC Ltd. 2024	0.08	9.57% Indian Railway Finance Corpn. Ltd. 2021	0.03	Tata Steel Ltd.	0.18
9.18% Power Finance Corpn. Ltd. 2021	0.08	8.87% Export Import Bank Of India 2022	0.03	Bank Of Baroda	0.18
8.54% NHPC Ltd. 2023	0.08	9% Export Import Bank Of India 2022	0.03	Future Retail Limited	0.18
8.15% Power Grid Corpn. Of India Ltd. 2030	0.08	9.51% LIC Housing Finance Ltd. 2019	0.03	Kalpataru Power Transmission Ltd.	0.17
8.54% NHPC Ltd. 2022	0.08	9.63% Rural Electrification Corpn. Ltd. 2019	0.03	NTPC Ltd.	0.17
8.6% Power Finance Corpn. Ltd. 2024	0.08	9.81% Power Finance Corpn. Ltd. 2018	0.03	Oil And Natural Gas Corpn. Ltd.	0.17
8.49% NHPC Ltd. 2023	0.08	9.2% Cholamandalam Investment	0.00	Axis Bank Ltd.	0.17
8.49% NHPC Ltd. 2022	0.08	And Finance Co. Ltd. 2019	0.03	S.P. Apparels Limited	0.17
8.93% NTPC Ltd. 2021	0.08	8.93% Power Grid Corpn. Of India Ltd. 2029	0.02	DCB Bank Limited	0.17
8.54% NHPC Ltd. 2021	0.08	8.93% Power Grid Corpn. Of India Ltd. 2028	0.02	Narayana Hrudayalaya Limited	0.17
	0.07	•		Vedanta Limited	0.17
8.15% Power Grid Corpn. Of India Ltd. 2025 7.93% Power Grid Corpn. Of India Ltd. 2027	0.07	8.93% Power Grid Corpn. Of India Ltd. 2027 8.93% Power Grid Corpn. Of India Ltd. 2026	0.02	Music Broadcast Limited	0.17
		•			
8.54% NHPC Ltd. 2020	0.07	8.93% Power Grid Corpn. Of India Ltd. 2024	0.02	Interglobe Aviation Limited	0.16
8.3% GAIL (India) Ltd. 2024	0.07	8.93% Power Grid Corpn. Of India Ltd. 2023	0.02	Mphasis Ltd.	0.15
8.3% GAIL (India) Ltd. 2025	0.07	8.93% Power Grid Corpn. Of India Ltd. 2022	0.02	Dr. Reddys Laboratories Ltd.	0.15
8.64% Power Grid Corpn. Of India Ltd. 2020	0.07	8.93% Power Grid Corpn. Of India Ltd. 2021	0.02	Sunteck Realty Limited	0.12
9.2% State Bank Of Hyderabad 2020	0.07	8.93% Power Grid Corpn. Of India Ltd. 2020	0.02	Aditya Birla Capital Limited	0.08
8.75% Reliance Industries Ltd. 2020	0.07	8.85% Tata Sons Ltd. 2023	0.02	6% Zee Telefilms 2022	0.03
7.93% Power Grid Corpn. Of India Ltd. 2026	0.07	8.93% Power Grid Corpn. Of India Ltd. 2019	0.02	PSP Projects	0.02
8.5% Nuclear Power Corpn. Of India Ltd. 2019	0.07	8.93% Power Grid Corpn. Of India Ltd. 2018	0.02	MMI, Deposits, CBLO & Others	9.11
7.93% Power Grid Corpn. Of India Ltd. 2025	0.07	9.65% Cholamandalam Investment	0.00	Birla Sun Life Mutual Fund	2.63
8.54% NHPC Ltd. 2019	0.07	And Finance Co. Ltd. 2018	0.02	Goldman Sachs Mutual Fund	1.28
8.49% NHPC Ltd. 2019	0.07	8.49% L&T Infra Debt Fund Limited 2025	0.02	LIC Mutual Fund	0.52
7.93% Power Grid Corpn. Of India Ltd. 2024	0.07	10.1% Power Grid Corpn. Of India Ltd. 2021	0.02	UTI Mutual Fund	0.39
8.6% Indian Railway Finance Corpn. Ltd. 2019	0.07	9.25% Power Grid Corpn. Of India Ltd. 2019	0.02	Clearing Corporation Of India Ltd. 2017	0.33
7.93% Power Grid Corpn. Of India Ltd. 2023	0.07	9.5% Housing Development Finance Corpn. Ltd. 2017	0.01	Kotak MF	0.32
9.18% Housing Development Finance Corpn. Ltd. 2018		9.36% Power Finance Corpn. Ltd. 2021	0.01	Tata Mutual Fund	0.23
8.9% Indiabulls Housing Finance Ltd 2021	0.07	National Housing Bank 2019	0.01	9.2% Axis Bank Ltd. 2019	0.14
8.15% Power Grid Corpn. Of India Ltd. 2020	0.07	NABARD 2017	0.01	7.25% HDFC Bank Ltd. 2017	0.07
9.15% Bank Of Baroda 2019	0.07	NABARD 2018	0.01	9.5% Canara Bank 2019	0.07
8.54% NHPC Ltd. 2018	0.07	9.9% Housing Development Finance Corpn. Ltd. 2021	0.01	9.75% State Bank Of Bikaner And Jaipur 2019	0.01
8.55% India Infradebt Ltd 2020	0.07	8.65% NTPC Ltd. 2019	0.01	7.4% Corporation Bank 2018	0.01
9.25% Power Grid Corpn. Of India Ltd. 2020	0.07	9.75% LIC Housing Finance Ltd. 2017	0.01	9.11% Corporation Bank 2018	0.01
9.07% Rural Electrification Corpn. Ltd. 2018	0.07	10.5% AU Small Finance Bank Limited 2019	0.01	Cash & Cash Equivalent	3.08



Birla Creator Fund		MMI, Deposits, CBLO & Others	6.65	Birla Maximiser Fund	
	.54	Birla Sun Life Mutual Fund UTI Mutual Fund	3.07 1.71	Equity	88.70
9.23% Government of India 2043 5.	5.06 3.12	Cash & Cash Equivalent	1.87	HDFC Bank Ltd. Reliance Industries Ltd.	6.47 5.20
8.28% Government of India 2027 2.	2.79	Birla Magnifier Fund		ITC Ltd. Infosys Ltd.	4.85 4.65
7.88% Government of India 2030 2.	2.19	Government Securities	6.49	ICICÍ Bank Ltd.	4.40
8.6% Government of India 2028 1.	.14	Government of India 2018	2.22	Housing Development Finance Corpn. Ltd. Maruti Suzuki India Ltd.	3.79 3.62
8.24% Government of India 2027 0.).91).70	Government of India 2018 Government of India 2018	2.15 1.32	Larsen & Toubro Ltd. Mahindra And Mahindra Ltd.	3.28 2.99
8.28% Government of India 2032 0.	0.68	Government of India 2018	0.60	State Bank of India	2.80
8.2% Government of India 2025 0.).60).44	Government of India 2017 8.24% Government of India 2018	0.14 0.05	Kotak Mahindra Bank Ltd. Nestle India Ltd.	2.52 1.53
8.79% Government of India 2021 0.).43).33	7.46% Government of India 2017	0.01	Tata Communications Ltd. Tata Motors Ltd.	1.42 1.40
).29).22	Corporate Debt 8.58% Housing Development Finance Corpn. Lt	1.18 d. 2018 0.46	Aurobindo Pharma Ltd.	1.37
	.31	9.43% Indian Railway Finance Corpn. Ltd. 2018	0.19	Ambuja Cements Ltd. Bharti Airtel Ltd.	1.32 1.32
8.75% Housing Development Finance Corpn. Ltd. 2021 2.		9.75% LIC Housing Finance Ltd. 2017 NABARD 2018	0.18 0.15	Sun Pharmaceutical Inds. Ltd. HCL Technologies Ltd.	1.31 1.22
8.5% Repco Home Finance Ltd 2019 1.	.47 .24	9.81% Power Finance Corpn. Ltd. 2018 NABARD 2017	0.09 0.05	Tata Chemicals Ltd.	1.21
	1.17 1.10	9.5% Housing Development Finance Corpn. Ltd	. 2017 0.04	GE Power India Limited Power Grid Corpn. Of India Ltd.	1.17 1.16
8.12% Export Import Bank Of India 2031 1.	.09	8.68% National Capital Region Planning Board 9.1% HDFC Bank Ltd. 2022	2020 0.02 0.01	Lakshmi Vilas Bank Ltd. Zee Entertainment Enterprises Ltd.	1.10 1.09
8.72% Kotak Mahindra Bank Ltd. 2022 1.	.07	Equity	78.71	Sanofi India Limited.	1.05
8.45% Indian Railway Finance Corpn. Ltd. 2018 1.	.06 .05	HDFC Bank Ltd.	5.24	Bajaj Finance Ltd. Hindustan Petroleum Corpn. Ltd.	1.05 1.04
9.39% Power Finance Corpn. Ltd. 2024 0.).92).79	ITC Ltd. Reliance Industries Ltd.	4.60 4.39	Tata Consultancy Services Ltd. GAIL (India) Ltd.	1.02
8.12% ONGC Mangalore Petrochemicals Limited 2019 0.).73).64	Infosys Ltd. Maruti Suzuki India Ltd.	4.28 3.77	Glenmark Pharmaceuticals Ltd.	1.01
8.95% HDFC Bank Ltd. 2022 0.).62).59	Housing Development Finance Corpn. Ltd.	3.72	Engineers India Ltd. Rural Electrification Corpn. Ltd.	1.00 0.95
10.6% Indian Railway Finance Corpn. Ltd. 2018 0.).53	ICICI Bank Ltd. Larsen & Toubro Ltd.	3.15 2.84	Grasim Industries Ltd. Indian Oil Corpn. Ltd.	0.92 0.91
9.95% Tata Motors Ltd. 2020 0.).43).43	Mahindra And Mahindra Ltd.	2.68	Mphasis Ltd.	0.89
).42).25	State Bank of India Kotak Mahindra Bank Ltd.	2.21 1.52	Dr. Reddys Laboratories Ltd. Hindalco Industries Ltd.	0.87 0.81
).22).21	Tata Motors Ltd. Bharti Airtel Ltd.	1.46 1.45	Vedanta Limited	0.80 0.80
9.75% Tata Motors Ltd. 2020 0.	0.06	Bajaj Finance Ltd.	1.42	Bharat Electronics Ltd. KEC International Ltd.	0.80
	.50	Tata Communications Ltd. Hindustan Unilever Ltd.	1.34 1.34	Bharat Forge Ltd. Persistent Systems Ltd.	0.79 0.79
Housing Development Finance Corpn. Ltd. 2 ITC Ltd. 2	2.62 2.49	GAIL (India) Ltd.	1.29	Shoppers Stop Ltd.	0.76
Reliance Industries Ltd. 2	2.28 2.07	Sun Pharmaceutical Inds. Ltd. Zee Entertainment Enterprises Ltd.	1.24 1.18	Bank Of Baroda Federal Bank Ltd.	0.76 0.75
Maruti Suzuki India Ltd. 2	2.03	Power Grid Corpn. Of India Ltd.	1.18 1.16	Raymond Ltd. Oil And Natural Gas Corpn. Ltd.	0.75 0.72
ICICI Bank Ltd. 1	1.89 1.76	Bharat Forge Ltd. Hindustan Petroleum Corpn. Ltd.	1.15	Bajaj Electricals Ltd.	0.69
Infosys Ltd. 1	1.62 1.41	Aurobindo Pharma Ltd. Petronet LNG Ltd.	1.15 1.11	Kalpataru Power Transmission Ltd. Coal India Ltd	0.69 0.68
Hindalco Industries Ltd. 1	1.32 1.11	HCL Technologies Ltd.	1.08	Petronet LNG Ltd. Blue Star Ltd.	0.67 0.66
Zee Entertainment Enterprises Ltd. 1 Mahindra And Mahindra Ltd. 0	1.05 0.98	MRF Ltd. Lakshmi Vilas Bank Ltd.	1.05 1.04	Deepak Nitrite	0.61
Federal Bank Ltd. 0	0.97 0.90	Hindalco Industries Ltd.	1.00 0.93	Delta Corp Ltd. BSE Limited	0.56 0.53
UPL Limited 0	0.88 0.88	Engineers India Ltd. Bank Of Baroda	0.93	NBCC India Limited Narayana Hrudayalaya Limited	0.50 0.47
Hindustan Petroleum Corpn. Ltd. 0	0.87	Ambuja Cements Ltd. Tata Chemicals Ltd.	0.89 0.88	ITD Cementation India Limited	0.45
Bajaj Finance Ltd. 0	0.82 0.76 0.74	Tata Consultancy Services Ltd.	0.88	Ujjivan Financial Services Ltd Aditya Birla Capital Limited	0.41 0.22
DCB Bank Limited 0	0.67 0.65	Sunteck Realty Limited Grasim Industries Ltd.	0.84 0.83	6% Zee Telefilms 2022	0.12
Finolex Cables 0	0.62	Indian Oil Corpn. Ltd. IndusInd Bank Ltd.	0.80 0.80	MMI, Deposits, CBLO & Others Clearing Corporation Of India Ltd. 2017	11.30 3.40
Raymond Ltd. 0	0.62 0.60	Welspun India Limited	0.76	Goldman Sachs Mutual Fund	3.05
S.P. Apparels Limited 0	0.60 0.59	Persistent Systems Ltd. GE Power India Limited	0.74 0.66	LIC Mutual Fund Tata Mutual Fund	1.12 1.07
Baiai Finsery Ltd. 0	0.58 0.58	Mphasis Ltd.	0.64	UTI Mutual Fund Kotak MF	1.06 1.06
Indraprastha Gas Ltd. 0	0.56 0.55	Glenmark Pharmaceuticals Ltd. NBCC India Limited	0.63 0.54	Birla Sun Life Mutual Fund	0.53
Delta Corp Ltd. 0	0.53	Federal Bank Ltd. Ujjivan Financial Services Ltd	0.53 0.52	Cash & Cash Equivalent	0.03
Indian Bank 0	0.50 0.49	Delta Corp Ltd.	0.48	Birla Maximiser Guaranteed Fu	nd
Chennai Petroleum Corporation Limited 0	0.49 0.48	Yes Bank Ltd. Tata Steel Ltd.	0.48 0.46	Equity	90.19
GAIL (India) Ltd. 0	0.47 0.46	Interglobe Aviation Limited	0.45	HDFC Bank Ltd. Reliance Industries Ltd.	8.41 5.46
Aurobindo Pharma Ltd. 0	0.40	Manpasand Beverages Limited Rural Electrification Corpn. Ltd.	0.45 0.45	Infosys Ltd.	4.90
Capital First Limited 0	0.39	Future Retail Limited Axis Bank Ltd.	0.45 0.44	ITC Ltd. State Bank of India	4.80 4.20
Interglobe Aviation Limited 0	0.36	Oil And Natural Gas Corpn. Ltd.	0.44	ICICI Bank Ltd.	4.09
Tata Motors I td 0	0.31 0.31	NTPC Ltd. Kalpataru Power Transmission Ltd.	0.44 0.44	Larsen & Toubro Ltd. Mahindra And Mahindra Ltd.	3.99 3.59
Ujjivan Financial Services Ltd 0 Grasim Industries Ltd. 0	0.29	Narayana Hrudayalaya Limited	0.42	Tata Communications Ltd.	3.45
Ramkrishna Forgings Limited 0	0.28	Vedanta Limited DCB Bank Limited	0.42 0.42	GAIL (India) Ltd. Kotak Mahindra Bank Ltd.	3.01 2.97
Hero Motocorp Limited 0	0.27	Dr. Reddys Laboratories Ltd.	0.37	Maruti Suzuki India Ltd.	2.32
Siemens Ltd. 0	0.26 0.25	Aditya Birla Capital Limited 6% Zee Telefilms 2022	0.20 0.09	Sun Pharmaceutical Inds. Ltd. Hindalco Industries Ltd.	1.99 1.98
India Cements Ltd. 0	0.25	MMI, Deposits, CBLO & Others	13.62	Raymond Ltd.	1.96
Narayana Hrudayalaya Limited 0	0.25	Goldman Sachs Mutual Fund Kotak MF	4.37 1.83	Tata Motors Ltd. Engineers India Ltd.	1.79 1.70
Karur Vysya Bank Ltd. 0	0.23	Clearing Corporation Of India Ltd. 2017	1.40	Tata Consultancy Services Ltd.	1.65
Deepak Nitrite 0	0.18 0.14	Birla Sun Life Mutual Fund LIC Mutual Fund	1.28 1.14	Hindustan Petroleum Corpn. Ltd. Hindustan Unilever Ltd.	1.60 1.54
MOIL Ltd 0 Sonata Software Ltd 0	0.13 0.12	UTI Mutual Fund	1.08	Indian Oil Corpn. Ltd.	1.52
Aditya Birla Capital Limited 0	0.07	Tata Mutual Fund Cash & Cash Equivalent	0.53 1.99	Grasim Industries Ltd. Nestle India Ltd.	1.50 1.44
0		1			

Birla Sun Life
Insurance

L&T Finance Holdings Ltd	1.32	Petronet LNG Ltd.	1.30	Coal India Ltd	0.95
Housing Development Finance Corpn. Ltd.	1.30	DCB Bank Limited	1.23	Karnataka Bank Ltd.	0.88
KEC International Ltd.	1.24	GE Power India Limited	1.17		
Indraprastha Gas Ltd.	1.12	Sun Pharmaceutical Inds. Ltd.	1.16	Gateway Distriparks Ltd.	0.79
Deepak Nitrite	1.06	Bajaj Finserv Ltd.	1.15	Swaraj Engines Limited	0.70
Ultratech Cement Ltd.	1.02	L&T Finance Holdings Ltd	1.14	Gandhi Special Tubes	0.60
Apollo Tyres Ltd.	1.01	Magma Fincorp Ltd.	1.13	Accelya Kale Solutions Limited	0.38
India Cements Ltd.	1.01	PSP Projects	1.09	MMI, Deposits, CBLO & Others	12.65
Aurobindo Pharma Ltd.	0.99	NMDC Ltd	1.07		
Ambuja Cements Ltd.	0.99	IFB Industries	1.07	Clearing Corporation Of India Ltd. 2017	6.87
IndusInd Bank Ltd.	0.94	Delta Corp Ltd.	1.06	Birla Sun Life Mutual Fund	2.55
Blue Star Ltd.	0.91	Fortis Healthcare	1.06	UTI Mutual Fund	1.30
Dr. Reddys Laboratories Ltd.	0.85	Future Retail Limited Bharat Electronics Ltd.	1.06 1.06	Kotak MF	1.05
Tata Chemicals Ltd.	0.83	Sanofi India Limited.	1.05	LIC Mutual Fund	0.94
ITD Cementation India Limited	0.83	Astral Poly Technik Limited	1.02		
LIC Housing Finance Ltd.	0.82	Lakshmi Vilas Bank Ltd.	1.01	Cash & Cash Equivalent	-0.06
Petronet LNG Ltd.	0.78	Sonata Software Ltd	1.01	Birla Capped Nifty Index Fund	
Oil And Natural Gas Corpn. Ltd.	0.68	Siemens Ltd.	1.00	Biria Capped Nifty Ilidex Fulld	
Power Grid Corpn. Of India Ltd.	0.64	MRF Ltd.	0.99	Equity	04.67
Cipla Ltd. Glenmark Pharmaceuticals Ltd.	0.63 0.53	Tata Chemicals Ltd.	0.98	Equity	94.67
Ujjivan Financial Services Ltd	0.50	National Aluminium Co. Ltd.	0.97	Reliance Industries Ltd.	7.63
Aditya Birla Capital Limited	0.36	Somany Ceramics Limited	0.97	ITC Ltd.	7.06
•		Indian Bank	0.97	Infosys Ltd.	6.07
MMI, Deposits, CBLO & Others	9.81	Bharat Forge Ltd.	0.95	HDFC Bank Ltd.	6.01
Clearing Corporation Of India Ltd. 2017	5.10	S.P. Apparels Limited	0.95	Housing Development Finance Corpn. Ltd.	4.80
LIC Mutual Fund	1.57	PI Industries Limited	0.68	Larsen & Toubro Ltd.	4.19 4.00
UTI Mutual Fund	1.51	Interglobe Aviation Limited	0.60	Tata Consultancy Services Ltd. ICICI Bank Ltd.	
Kotak MF	1.50	Kalpataru Power Transmission Ltd.	0.46	Maruti Suzuki India Ltd.	3.27 2.93
Cash & Cash Equivalent	0.13	Century Plyboards (India) Limited	0.46	Tata Motors Ltd.	2.53
Birla Super 20 Fund		Karur Vysya Bank Ltd.	0.44	Hindustan Unilever Ltd.	2.35
		Shoppers Stop Ltd.	0.39	Kotak Mahindra Bank Ltd.	2.14
Equity	89.21	Ujjivan Financial Services Ltd	0.39	State Bank of India	1.96
HDFC Bank Ltd.	9.99	Talwalkars Better Value Fitness Ltd	0.33	Mahindra And Mahindra Ltd.	1.90
Reliance Industries Ltd.	7.73	MOIL Ltd	0.27	Sun Pharmaceutical Inds. Ltd.	1.71
Infosys Ltd.	7.69	Grindwell Norton	0.09	Bharti Airtel Ltd.	1.65
ITC Ltd.	6.75	Blue Star Ltd.	0.05	Axis Bank Ltd.	1.60
ICICI Bank Ltd.	6.40	MMI, Deposits, CBLO & Others	6.97	Asian Paints Ltd.	1.52
Larsen & Toubro Ltd.	5.23			HCL Technologies Ltd.	1.52
Maruti Suzuki India Ltd.	5.00	Birla Sun Life Mutual Fund	1.65	Vedanta Limited	1.48
Housing Development Finance Corpn. Ltd.	4.98	LIC Mutual Fund	1.02	Oil And Natural Gas Corpn. Ltd.	1.44
Mahindra And Mahindra Ltd.	4.93	Kotak MF	1.00	Power Grid Corpn. Of India Ltd. Hero Motocorp Limited	1.43 1.41
Tata Consultancy Services Ltd. Nestle India Ltd.	4.02 3.96	Clearing Corporation Of India Ltd. 2017	0.87	IndusInd Bank Ltd.	1.41
State Bank of India	3.25	UTI Mutual Fund	0.79	Ultratech Cement Ltd.	1.28
Ambuja Cements Ltd.	2.99	Tata Mutual Fund	0.50	NTPC Ltd.	1.20
Indian Oil Corpn. Ltd.	2.78	Cash & Cash Equivalent	1.15	Bajaj Auto Ltd.	1.18
Tata Communications Ltd.	2.64			Eicher Motors Ltd.	1.17
Tata Chemicals Ltd.	2.48	Birla Value & Momentum Fund	i	Tata Steel Ltd.	1.14
Aurobindo Pharma Ltd.	2.32			Bharat Petroleum Corpn. Ltd.	1.14
Glenmark Pharmaceuticals Ltd.	2.17	Equity	87.35	Indian Oil Corpn. Ltd.	1.10
Zee Entertainment Enterprises Ltd.	2.11	Bajaj Corp Ltd.	3.72	Wipro Ltd.	1.10
Dr. Reddys Laboratories Ltd.	1.78	* * * *		Yes Bank Ltd.	1.09
MMI, Deposits, CBLO & Others	10.79	PTC India Ltd.	3.23	Coal India Ltd	1.00
Clearing Corporation Of India Ltd. 2017	4.48	DB Corp Ltd.	3.23	Adani Ports And Special Economic Zone Ltd	0.93
LIC Mutual Fund	1.32	Sonata Software Ltd	3.20	Zee Entertainment Enterprises Ltd. Hindalco Industries Ltd.	0.92 0.89
Tata Mutual Fund	1.13	Interglobe Aviation Limited	3.18	Cipla Ltd.	0.88
Kotak MF	1.12	Bharat Petroleum Corpn. Ltd.	3.15	Dr. Reddys Laboratories Ltd.	0.84
UTI Mutual Fund	0.78	Hindustan Petroleum Corpn. Ltd.		Bharti Infratel Ltd	0.82
Birla Sun Life Mutual Fund	0.74	•	3.06	Lupin Ltd.	0.77
Cash & Cash Equivalent	1.22	NHPC Ltd.	3.01	GAIL (India) Ltd.	0.74
Birla Multiplier Fund		National Aluminium Co. Ltd.	2.99	Indiabulls Housing Finance Ltd	0.64
		Indiabulls Housing Finance Ltd	2.98	Ambuja Cements Ltd.	0.63
Equity	93.03	Greaves Cotton Ltd.	2.97	Bosch Ltd.	0.63
Bajaj Finance Ltd.	4.12	HCL Technologies Ltd.	2.90	Tech Mahindra Ltd.	0.59
IndusInd Bank Ltd.	3.65	•		ACC Ltd. Aurobindo Pharma Ltd.	0.49 0.44
Bajaj Electricals Ltd.	2.68	Oracle Financial Services Software Ltd.	2.86	Tata Power Co. Ltd.	0.44
Hindalco Industries Ltd.	2.64	Rural Electrification Corpn. Ltd.	2.76	Bank Of Baroda	0.43
Federal Bank Ltd.	2.46	Oil And Natural Gas Corpn. Ltd.	2.68	Tata Motors Ltd.	0.30
KEC International Ltd.	2.27	SJVN Limited	2.61		
Deepak Nitrite	2.26	Mphasis Ltd.	2.39	MMI, Deposits, CBLO & Others	5.33
Yes Bank Ltd.	2.23	Vedanta Limited	2.35	Clearing Corporation Of India Ltd 2017	5.26
Zee Entertainment Enterprises Ltd.	2.10			Clearing Corporation Of India Ltd. 2017	
Raymond Ltd.	2.01	NIC India Limited	2.30	Cash & Cash Equivalent	0.07
Apollo Tyres Ltd.	1.96	Indian Oil Corpn. Ltd.	2.25	Birla Asset Allocation Fund	
Hindustan Petroleum Corpn. Ltd.	1.93	Gujarat Industries Power Company Limited	2.24	Dilla Asset Allocation Fulla	
Indraprastha Gas Ltd.	1.90	Indraprastha Medical Corporation Limited	2.02	Government Securities	28.99
Finolex Cables	1.87	Bharti Infratel Ltd	2.01		
Chennai Petroleum Corporation Limited	1.83	BSE Limited	1.97	9.16% State Government Of Rajasthan 2028	8.77
City Union Bank Nestle India Ltd.	1.80 1.74			8.17% Government of India 2044	8.61
Aurobindo Pharma Ltd.	1.74	Hero Motocorp Limited	1.96	7.8% Government of India 2020	7.97
Ratnamani Metals & Tubes Limited	1.73	Procter N Gamble Hygiene N Health Care Ltd.	1.87	8.24% Government of India 2033	1.88
Ramkrishna Forgings Limited	1.73	Akzo Nobel India	1.84	8.28% Government of India 2032	1.44
Maharashtra Seamless Ltd.	1.71	Hindustan Zinc Ltd.	1.74	7.88% Government of India 2030	0.33
Muthoot Finance Ltd.	1.71	Oil India Ltd.	1.53	Corporate Debt	23.10
Persistent Systems Ltd.	1.54			7.89% Can Fin Homes Ltd. 2022	7.82
NBCC India Limited	1.53	RSWM Ltd	1.40	Tata Motors Finance Ltd. 2019	4.74
Dalmia Bharat Limited	1.52	NTPC Ltd.	1.38		
Welspun India Limited	1.50	SQS India BFSI Ltd.	1.16	8.5% Indiabulls Housing Finance Ltd 2020	4.39
Glenmark Pharmaceuticals Ltd.	1.49	MOIL Ltd	1.07	8.4% Power Grid Corpn. Of India Ltd. 2030	2.01
India Cements Ltd.	1.47	NMDC Ltd	1.07	8.4% Nuclear Power Corpn. Of India Ltd. 2026	1.67
Sunteck Realty Limited	1.47	Infosys Ltd.	1.02	8.45% Housing Development Finance Corpn. Ltd.	2026 1 64
Manpasand Beverages Limited	1.35			8.32% Power Grid Corpn. Of India Ltd. 2030	0.83
Container Corpn. Of India Ltd.	1.33	PTC India Financial Services	0.96	2.1270 . Sild Sild Golphi. Of Muld Etd. 2000	0.00



Equity	37.40	9.57% LIC Housing Finance Ltd. 2017	2.05	9.15% Larsen & Toubro Ltd. 2019	0.82
HDFC Bank Ltd.	2.59	11.25% Power Finance Corpn. Ltd. 2018	1.94	NABARD 2019	0.76
Reliance Industries Ltd.	2.47	10.85% Rural Electrification Corpn. Ltd. 2018	1.45	9.25% Power Grid Corpn. Of India Ltd. 2020	0.69 0.67
ITC Ltd. ICICI Bank Ltd.	2.04 1.61	9.81% Power Finance Corpn. Ltd. 2018	1.01	9.25% Power Grid Corpn. Of India Ltd. 2018 9.63% Rural Electrification Corpn. Ltd. 2019	0.67
Infosys Ltd.	1.40	NABARD 2018	0.87	9% Export Import Bank Of India 2019	0.42
Kotak Mahindra Bank Ltd. Larsen & Toubro Ltd.	1.24 1.15	8.6% LIC Housing Finance Ltd. 2018	0.83	7.93% Power Grid Corpn. Of India Ltd. 2019	0.37
Maruti Suzuki India Ltd.	1.15	8.58% Housing Development Finance Corpn. Ltd. 2	2018 0.83	NABARD 2019 10.85% Rural Electrification Corpn. Ltd. 2018	0.32 0.25
Housing Development Finance Corpn. Ltd.	1.04	10.85% Rural Electrification Corpn. Ltd. 2018	0.76	10.75% Reliance Industries Ltd. 2018	0.20
State Bank of India Bajaj Finance Ltd.	0.91 0.89	9.68% Power Finance Corpn. Ltd. 2018	0.75	9.04% Rural Electrification Corpn. Ltd. 2019	0.11
IndusInd Bank Ltd.	0.83	8.64% Power Grid Corpn. Of India Ltd. 2018	0.68	8.37% NABARD 2020 8.65% Rural Electrification Corpn. Ltd. 2019	0.11 0.11
Hindustan Unilever Ltd.	0.83	9.18% Housing Development Finance Corpn. Ltd. 2	2018 0.45	8.81% HDB Financial Services Ltd 2018	0.11
Raymond Ltd. Tata Motors Ltd.	0.81 0.67	9.25% Power Grid Corpn. Of India Ltd. 2018	0.42	NABARD 2019	0.10
Indian Oil Corpn. Ltd.	0.67	8.73% LIC Housing Finance Ltd. 2018	0.21	9.4% Housing Development Finance Corpn. Ltd. 20	0.07
Nestle India Ltd.	0.60	9.4% Housing Development Finance Corpn. Ltd. 20	0.04	9.3% Power Grid Corpn. Of India Ltd. 2018 11% Power Finance Corpn. Ltd. 2018	0.03
Mahindra And Mahindra Ltd. ACC Ltd.	0.59 0.59	Equity	39.55	10.7% HDFC Bank Ltd. 2018	0.02
Asian Paints Ltd.	0.56	HDFC Bank Ltd.	3.74	Equity	42.40
GAIL (India) Ltd. Tata Consultancy Services Ltd.	0.55 0.54	Reliance Industries Ltd.	3.27	HDFC Bank Ltd.	3.72
Motherson Sumi Systems Ltd.	0.53	ITC Ltd.	2.93 2.76		
Blue Star Ltd.	0.52	Housing Development Finance Corpn. Ltd. Maruti Suzuki India Ltd.	2.76	Housing Development Finance Corpn. Ltd.	3.48
Dr. Reddys Laboratories Ltd. Petronet LNG Ltd.	0.51 0.51	ICICI Bank Ltd.	2.05	Reliance Industries Ltd.	3.39
Britannia Industries Ltd.	0.51	Infosys Ltd. Larsen & Toubro Ltd.	1.93 1.82	ITC Ltd.	3.04
Bajaj Auto Ltd.	0.50	State Bank of India	1.52	ICICI Bank Ltd.	2.73
Glenmark Pharmaceuticals Ltd. Sun Pharmaceutical Inds. Ltd.	0.48 0.48	Kotak Mahindra Bank Ltd.	1.39	Maruti Suzuki India Ltd.	2.19
PI Industries Limited	0.48	Ambuja Cements Ltd. Mahindra And Mahindra Ltd.	1.10 1.10	Infosys Ltd.	2.03
Sonata Software Ltd	0.45	HCL Technologies Ltd.	0.99		1.89
Gujarat State Fertilizers & Chemicals Ltd Zee Entertainment Enterprises Ltd.	0.45 0.43	Bharti Airtel Ltd.	0.98	Larsen & Toubro Ltd.	
Rallis India Ltd.	0.42	Hindustan Petroleum Corpn. Ltd. Hindustan Unilever Ltd.	0.95 0.91	State Bank of India	1.57
Ambuja Cements Ltd. Hindustan Petroleum Corpn. Ltd.	0.40 0.39	GAIL (India) Ltd.	0.86	Kotak Mahindra Bank Ltd.	1.45
BSE Limited	0.38	Sun Pharmaceutical Inds. Ltd. Yes Bank Ltd.	0.82 0.77	Ambuja Cements Ltd.	1.15
Cyient Limited	0.37	Tata Consultancy Services Ltd.	0.74	Mahindra And Mahindra Ltd.	1.14
Bajaj Electricals Ltd. Techno Electric & Engineering Co Ltd	0.37 0.37	Power Grid Corpn. Of India Ltd.	0.71	HCL Technologies Ltd.	1.02
Mphasis Ltd.	0.36	Axis Bank Ltd. Tata Motors Ltd.	0.68 0.64	Bharti Airtel Ltd.	1.02
Hero Motocorp Limited	0.35	NTPC Ltd.	0.63	Hindustan Petroleum Corpn. Ltd.	1.00
NIIT Technolgies Ltd Aurobindo Pharma Ltd.	0.34 0.33	Idea Cellular Ltd. Grasim Industries Ltd.	0.60 0.49		
NTPC Ltd.	0.33	Zee Entertainment Enterprises Ltd.	0.49	Hindustan Unilever Ltd.	0.94
Colgate-Palmolive (India) Ltd. UPL Limited	0.33 0.31	Hero Motocorp Limited	0.45	GAIL (India) Ltd.	0.89
Tata Chemicals Ltd.	0.31	Asian Paints Ltd. Lupin Ltd.	0.44 0.43	Sun Pharmaceutical Inds. Ltd.	0.88
Bajaj Corp Ltd.	0.30	Bajaj Auto Ltd.	0.41	Yes Bank Ltd.	0.80
Cipla Ltd. HCL Technologies Ltd.	0.30 0.29	Indian Oil Corpn. Ltd. Aditya Birla Capital Limited	0.39 0.12	Tata Consultancy Services Ltd.	0.79
Axis Bank Ltd.	0.28	6% Zee Telefilms 2022	0.12	Power Grid Corpn. Of India Ltd.	0.73
Power Grid Corpn. Of India Ltd. PSP Projects	0.26 0.26	MMI, Deposits, CBLO & Others	7.76	Axis Bank Ltd.	0.71
Mangalam Cement Ltd.	0.23	Clearing Corporation Of India Ltd. 2017	5.47	Tata Motors Ltd.	0.67
Crisil Ltd.	0.22	8.5% Bank Of Baroda 2018	3.30		
Rural Electrification Corpn. Ltd. Exide Industries Ltd.	0.22 0.21	Birla Sun Life Mutual Fund UTI Mutual Fund	0.94 0.30	NTPC Ltd.	0.66
		Cash & Cash Equivalent	-2.25	Idea Cellular Ltd.	0.62
MMI, Deposits, CBLO & Others	10.51	Birla Platinum Plus 2 Fund		Zee Entertainment Enterprises Ltd.	0.48
Clearing Corporation Of India Ltd. 2017	2.72	Diria Fiatiliulii Fius 2 Fulid		Hero Motocorp Limited	0.47
Birla Sun Life Mutual Fund Kotak MF	1.84 1.67	Government Securities	1.31	Lakshmi Vilas Bank Ltd.	0.47
LIC Mutual Fund	1.57	7.83% Government of India 2018	0.72	Asian Paints Ltd.	0.47
UTI Mutual Fund	1.57	5.69% Government of India 2018	0.45	Lupin Ltd.	0.45
Cash & Cash Equivalent	1.13	8.24% Government of India 2018	0.14	Bajaj Auto Ltd.	0.43
Birla Platinum Plus 1 Fund		Corporate Debt	48.82	Bank Of Baroda	0.41
Government Securities	8.89	NABARD 2019	6.73		
Government of India 2018	3.93	National Housing Bank 2018 9.7% Power Finance Corpn. Ltd. 2018	6.44 4.67	Indian Oil Corpn. Ltd.	0.41
8.24% Government of India 2018	2.73	8.55% Indian Railway Finance Corpn. Ltd. 2019	2.20	Grasim Industries Ltd.	0.20
7.83% Government of India 2018	2.21	8.93% Power Grid Corpn. Of India Ltd. 2018	2.20	6% Zee Telefilms 2022	0.07
5.69% Government of India 2018	0.01	7.57% Ultratech Cement Ltd. 2019 9.35% Power Grid Corpn. Of India Ltd. 2018	2.17 1.87	Aditya Birla Capital Limited	0.05
8.27% Government of India 2020	0.002	10.85% Rural Electrification Corpn. Ltd. 2018	1.70	MMI Donocite CBI O 9 Others	7.4-
Corporate Debt	43.80	LIC Housing Finance Ltd. 2018	1.57	MMI, Deposits, CBLO & Others	7.47
9.3% Power Grid Corpn. Of India Ltd. 2018	5.95	9.43% Indian Railway Finance Corpn. Ltd. 2018 9.81% Power Finance Corpn. Ltd. 2018	1.34 1.33	8.5% Corporation Bank 2018	3.69
NABARD 2017	5.47	9.65% Housing Development Finance Corpn. Ltd. 2		LIC Mutual Fund	0.58
9.05% Sundaram Finance Ltd. 2018	4.55	10.6% Indian Railway Finance Corpn. Ltd. 2018	1.12	Cash & Cash Equivalent	3.20
9.43% Indian Railway Finance Corpn. Ltd. 2018	4.18	9.63% Export Import Bank Of India 2018 9.63% LIC Housing Finance Ltd. 2019	1.11 1.11	Birla Platinum Plus 3 Fund	
8.3% NABARD 2018	3.10	8.8% Power Grid Corpn. Of India Ltd. 2018	1.10		
8.71% HDB Financial Services Ltd 2018	2.08	8.49% NHPC Ltd. 2018	1.10	Government Securities	3.86
8.39% Gruh Finance Ltd. 2018	2.07	8.85% Axis Finance Limited 2019 8.71% HDB Financial Services Ltd 2018	1.09 1.09	6.9% Government of India 2019	3.43 0.24
8.6% Kotak Mahindra Prime Ltd. 2018	2.06	8.5% HDB Financial Services Ltd 2018	1.09	5.64% Government of India 2019 7.8% Government of India 2020	0.24
8.34% LIC Housing Finance Ltd. 2018	2.06	11.25% Power Finance Corpn. Ltd. 2018	0.97	6.05% Government of India 2019	0.11
				2.11. Solominon of maid 2010	3.00



Cormovete Dobt	47.50			Emilia	40.07
8.33% Indian Railway Finance Corpn. Ltd. 2019	47.59 4.17			Equity HDFC Bank Ltd.	42.07 3.63
National Housing Bank 2019	4.17	Tata Motors Ltd.	0.67	Housing Development Finance Corpn. Ltd.	3.49
8.97% LIC Housing Finance Ltd. 2019	2.87	NTPC Ltd.	0.66	Reliance Industries Ltd. ITC Ltd.	3.41 3.00
8.65% NTPC Ltd. 20198.2% Small Industries Development Bank Of India 20	2.85	Idea Cellular Ltd.	0.62	ICICI Bank Ltd. Maruti Suzuki India Ltd.	2.64 2.22
7.57% Ultratech Cement Ltd. 2019	2.81	Zee Entertainment Enterprises Ltd.	0.48	Infosys Ltd.	1.95
NABARD 2019	2.24	Lakshmi Vilas Bank Ltd.	0.47	Larsen & Toubro Ltd. State Bank of India	1.86 1.57
9.39% Power Finance Corpn. Ltd. 2019 8.85% Power Grid Corpn. Of India Ltd. 2019	2.13 1.93			Kotak Mahindra Bank Ltd.	1.47
9.43% Tata Sons Ltd. 2019	1.92	Hero Motocorp Limited	0.46	Ambuja Cements Ltd. Mahindra And Mahindra Ltd.	1.13 1.13
8.6% Indian Railway Finance Corpn. Ltd. 2019	1.91	Asian Paints Ltd.	0.45	HCL Technologies Ltd.	1.03
8.76% Power Finance Corpn. Ltd. 2019 9.44% LIC Housing Finance Ltd. 2019	1.72 1.64	Lupin Ltd.	0.45	Bharti Airtel Ltd. Hindustan Petroleum Corpn. Ltd.	1.02 0.96
9.35% Power Grid Corpn. Of India Ltd. 2019	1.55	Bajaj Auto Ltd.	0.43	Hindustan Unilever Ltd. GAIL (India) Ltd.	0.94 0.90
NABARD 2019	1.05	Bank Of Baroda	0.41	Sun Pharmaceutical Inds. Ltd.	0.88
NABARD 2019 9.63% Rural Electrification Corpn. Ltd. 2019	1.02 1.02			Yes Bank Ltd. Tata Consultancy Services Ltd.	0.80 0.76
9.81% Power Finance Corpn. Ltd. 2018	0.96	Indian Oil Corpn. Ltd.	0.40	Power Grid Corpn. Of India Ltd.	0.73
8.19% Indian Railway Finance Corpn. Ltd. 2019 8.39% Gruh Finance Ltd. 2018	0.95	Grasim Industries Ltd.	0.20	Axis Bank Ltd. Tata Motors Ltd.	0.70 0.67
NABARD 2018	0.94 0.89	6% Zee Telefilms 2022	0.12	NTPC Ltd. Idea Cellular Ltd.	0.65 0.62
7.93% Power Grid Corpn. Of India Ltd. 2019	0.62	Aditya Birla Capital Limited	0.05	Zee Entertainment Enterprises Ltd.	0.48
9.51% LIC Housing Finance Ltd. 2019 NABARD 2019	0.58			Lakshmi Vilas Bank Ltd. Hero Motocorp Limited	0.46 0.46
9.3% Power Grid Corpn. Of India Ltd. 2019	0.57 0.48	MMI, Deposits, CBLO & Others	6.27	Asian Paints Ltd.	0.45
8.64% Power Grid Corpn. Of India Ltd. 2019	0.48			Lupin Ltd. Bajaj Auto Ltd.	0.45 0.43
9.95% State Bank of India 2026	0.40	9% Corporation Bank 2019	1.85	Bank Of Baroda	0.40
8.68% Aditya Birla Nuvo Ltd. 2020 8.4% Power Grid Corpn. Of India Ltd. 2019	0.40 0.38	LIC Mutual Fund 9.75% State Bank Of Bikaner And Jaipur 2019	0.31 0.18	Indian Oil Corpn. Ltd. Grasim Industries Ltd.	0.40 0.19
9.25% Power Grid Corpn. Of India Ltd. 2019	0.29	9.75% State Bank Of Bikaner And Jaipur 2019	0.18	6% Zee Telefilms 2022 Aditya Birla Capital Limited	0.13 0.05
8.6% Steel Authority Of India Ltd. 2019	0.28	9.75% State Bank Of Bikaner And Jaipur 2019	0.18	MMI, Deposits, CBLO & Others	7.67
9.25% Power Grid Corpn. Of India Ltd. 2018 9.15% Larsen & Toubro Ltd. 2019	0.19 0.19	Birla Sun Life Mutual Fund	0.16	9% Corporation Bank 2019	2.48
8.64% Power Grid Corpn. Of India Ltd. 2018	0.19	9.75% State Bank Of Bikaner And Jaipur 2019	0.01	Clearing Corporation Of India Ltd. 2017	1.25
8.3% NABARD 2018	0.19	Cash & Cash Equivalent	3.39	8.75% Bank Of Baroda 2019	0.25 3.69
9.5% Housing Development Finance Corpn. Ltd. 2019% Export Import Bank Of India 2019	17 0.19 0.17			Cash & Cash Equivalent	3.09
8.37% NABARD 2020	0.12	Birla Platinum Plus 4 Fund		Birla Platinum Premier Fund	
10% HDB Financial Services Ltd 2019 9% Indiabulls Housing Finance Ltd 2019	0.10 0.09	Government Securities	3.38	Government Securities	10.46
9.35% Power Grid Corpn. Of India Ltd. 2018	0.09	8.19% Government of India 2020	2.58	6.35% Government of India 2020	4.92
9.44% Power Finance Corpn. Ltd. 2021	0.04	6.9% Government of India 2019	0.64	8.19% Government of India 2020 7.8% Government of India 2020	3.79 1.25
9.45% State Bank of India 2026 11.25% Power Finance Corpn. Ltd. 2018	0.02 0.02	8.24% Government of India 2018	0.17	8.15% Government of India 2022	0.50
9.32% Power Finance Corpn. Ltd. 2019	0.02	Comparate Daht	40.00	Corporate Debt	45.98
Equity	42.28	Corporate Debt	46.88	8.37% NABARD 2020	5.17
HDFC Bank Ltd.	3.58	9.04% Rural Electrification Corpn. Ltd. 2019	5.17	8.18% NABARD 2020 Housing Development Finance Corpn. Ltd. 2020	4.81 4.80
Housing Development Finance Corpn. Ltd.	3.51	9.32% Power Finance Corpn. Ltd. 2019	5.07	8.3% Steel Authority Of India Ltd. 2020	3.78
		9.05% Petronet LNG Ltd. 2019	4.87	8.68% Aditya Birla Nuvo Ltd. 2020	3.19
Reliance Industries Ltd.	3.43		4.52	8.95% Larsen & Toubro Ltd. 2020	2.95
ITC Ltd.	3.02	NABARD 2019		8.97% Tata Sons Ltd. 2020 8.7% Power Finance Corpn. Ltd. 2020	2.92 2.92
ICICI Bank Ltd.	2.79	9.4% Housing Development Finance Corpn. Ltd.	2019 3.87	7.93% Power Grid Corpn. Of India Ltd. 2020	2.88
Maruti Suzuki India Ltd.	2.17	9.63% Rural Electrification Corpn. Ltd. 2019	3.73	9.3% Power Grid Corpn. Of India Ltd. 2020	1.99
Infosys Ltd.	1.96	8.68% Aditya Birla Nuvo Ltd. 2020	3.15	8.87% Rural Electrification Corpn. Ltd. 2020 8.55% India Infradebt Ltd 2020	1.95 1.91
		8.93% Power Grid Corpn. Of India Ltd. 2019	2.58	Rural Electrification Corpn. Ltd. 2020	1.02
Larsen & Toubro Ltd.	1.87	8.37% NABARD 2020	2.57	8.78% NTPC Ltd. 2020	0.98
State Bank of India	1.58			8.55% Indian Railway Finance Corpn. Ltd. 2020	0.97
Kotak Mahindra Bank Ltd.	1.48	8.68% LIC Housing Finance Ltd. 2020	2.31	8.99% Tata Sons Ltd. 2020 9.3% Steel Authority Of India Ltd. 2020	0.97 0.97
Ambuja Cements Ltd.	1.14	9.39% Power Finance Corpn. Ltd. 2019	2.07	8.75% Reliance Industries Ltd. 2020	0.78
Mahindra And Mahindra Ltd.	1.13	8.49% NHPC Ltd. 2019	1.28	9.2% Power Grid Corpn. Of India Ltd. 2020	0.39
	1.04	8.65% Steel Authority Of India Ltd. 2019	1.26	8.95% Bajaj Finance Ltd. 2020 8.49% NTPC Ltd. 2025	0.39 0.13
HCL Technologies Ltd.		8.8% Larsen & Toubro Ltd. 2020	1.06	8.49% NHPC Ltd. 2020	0.10
Bharti Airtel Ltd.	1.03			Equity	38.02
Hindustan Petroleum Corpn. Ltd.	0.96	9.15% Larsen & Toubro Ltd. 2019	1.00	HDFC Bank Ltd. Housing Development Finance Corpn. Ltd.	3.57 3.06
Hindustan Unilever Ltd.	0.95	9.95% State Bank of India 2026	0.54	Reliance Industries Ltd.	2.91
GAIL (India) Ltd.	0.90	9.2% Power Grid Corpn. Of India Ltd. 2020	0.52	ITC Ltd. ICICI Bank Ltd.	2.65 2.46
Sun Pharmaceutical Inds. Ltd.		0.040/ 1. II. D. II. D. II. 0.004	0.47	Infosys Ltd.	2.16
Our i Haimaceuliodi IIIUS. Liu.	0.87	8.64% Indian Railway Finance Corpn. Ltd. 2021	0.47		
.,	0.87			Maruti Suzuki India Ltd. Larsen & Toubro Ltd.	2.12 1.64
Yes Bank Ltd.	0.87 0.80	8.85% NHPC Ltd. 2019	0.36	Larsen & Toubro Ltd. Kotak Mahindra Bank Ltd.	1.64 1.36
Yes Bank Ltd. Tata Consultancy Services Ltd.		8.85% NHPC Ltd. 2019 8.7% Power Finance Corpn. Ltd. 2020	0.36 0.26	Larsen & Toubro Ltd.	1.64
	0.80	8.85% NHPC Ltd. 2019	0.36	Larsen & Toubro Ltd. Kotak Mahindra Bank Ltd. State Bank of India Ambuja Cements Ltd. Mahindra And Mahindra Ltd.	1.64 1.36 1.31 1.00 1.00
Tata Consultancy Services Ltd.	0.80 0.76	8.85% NHPC Ltd. 2019 8.7% Power Finance Corpn. Ltd. 2020	0.36 0.26	Larsen & Toubro Ltd. Kotak Mahindra Bank Ltd. State Bank of India Ambuja Cements Ltd.	1.64 1.36 1.31 1.00

Annexure as on 31st July 2017

Figures in percentage(%)



Hindustan Unilever Ltd.	0.89	Idea Cellular Ltd.	0.49	Ambuja Cements Ltd.	1.51
Hindustan Petroleum Corpn. Ltd.	0.83	Zee Entertainment Enterprises Ltd.	0.49	Mahindra And Mahindra Ltd.	1.49
Sun Pharmaceutical Inds. Ltd.	0.75	Bank Of Baroda	0.45	Bharti Airtel Ltd. HCL Technologies Ltd.	1.36 1.36
GAIL (India) Ltd.	0.73 0.70	Indian Oil Corpn. Ltd. Grasim Industries Ltd.	0.39 0.24	Hindustan Petroleum Corpn. Ltd.	1.33
Yes Bank Ltd. Power Grid Corpn. Of India Ltd.	0.70	Hero Motocorp Limited	0.22	Sun Pharmaceutical Inds. Ltd.	1.28
Axis Bank Ltd.	0.62	6% Zee Telefilms 2022	0.07	Hindustan Unilever Ltd. GAIL (India) Ltd.	1.26 1.19
NTPC Ltd.	0.62	Aditya Birla Capital Limited	0.06	Tata Consultancy Services Ltd.	1.06
Tata Motors Ltd. Idea Cellular Ltd.	0.61 0.55	MMI, Deposits, CBLO & Others	4.32	Yes Bank Ltd. Power Grid Corpn. Of India Ltd.	1.06 0.96
Asian Paints Ltd.	0.33	LIC Mutual Fund Birla Sun Life Mutual Fund	0.64 0.53	Axis Bank Ltd.	0.95
Lupin Ltd.	0.43	Clearing Corporation Of India Ltd. 2017	0.52	Tata Motors Ltd.	0.89
Tata Consultancy Services Ltd.	0.43	Cash & Cash Equivalent	2.63	NTPC Ltd. Idea Cellular Ltd.	0.88 0.82
Bajaj Auto Ltd. Zee Entertainment Enterprises Ltd.	0.42 0.41	Birla Titanium 1 Fund		Hero Motocorp Limited	0.65
Lakshmi Vilas Bank Ltd.	0.41	Diria Htailium 11 unu		Zee Entertainment Enterprises Ltd. Asian Paints Ltd.	0.63 0.62
Bank Of Baroda	0.38	Government Securities	3.97	Lakshmi Vilas Bank Ltd.	0.62
Indian Oil Corpn. Ltd.	0.34	7.8% Government of India 2020	3.97	Lupin Ltd.	0.60
Hero Motocorp Limited Grasim Industries Ltd.	0.20 0.19	Corporate Debt	38.09	Bajaj Auto Ltd. Bank Of Baroda	0.57 0.55
6% Zee Telefilms 2022	0.17	9.25% Power Grid Corpn. Of India Ltd. 2019	7.89	Indian Oil Corpn. Ltd.	0.53
Aditya Birla Capital Limited	0.05	8.6% Steel Authority Of India Ltd. 2019	7.65	Grasim Industries Ltd. 6% Zee Telefilms 2022	0.28 0.20
MMI, Deposits, CBLO & Others	5.54	9.4% Housing Development Finance Corpn. Ltd.		Aditya Birla Capital Limited	0.20
9% Corporation Bank 2020	2.81	8.7% Power Finance Corpn. Ltd. 2020	5.83	MMI, Deposits, CBLO & Others	4.07
LIC Mutual Fund	0.37	8.76% Power Finance Corpn. Ltd. 2020	3.88	Clearing Corporation Of India Ltd. 2017	2.46
Birla Sun Life Mutual Fund	0.19	8.55% Tata Sons Ltd. 2020	3.88	0 1	2.46 1.61
Cash & Cash Equivalent	2.16	8.37% NABARD 2020	3.48 1.95	Cash & Cash Equivalent	1.01
		9.63% Rural Electrification Corpn. Ltd. 2019	1.95	Birla Titanium 3 Fund	
Birla Platinum Advantage Fund					
Government Sequeities	9 2 4	Equity	54.37	Government Securities	14.25
	8.34	HDFC Bank Ltd.	4.90	8.27% Government of India 2020	14.25
8.12% Government of India 2020	14.19	Reliance Industries Ltd. ITC Ltd.	4.41 3.84	Corporate Debt	20.02
8.27% Government of India 2020 8.43% State Government Of Kerala 2020	2.84 0.63	Housing Development Finance Corpn. Ltd.	3.04	8.95% LIC Housing Finance Ltd. 2020	8.61
8.42% State Government Of Andhra Pradesh 2020	0.63	ICICI Bank Ltd.	3.41	8.37% NABARD 2020	5.71
7.8% Government of India 2020	0.05	Maruti Suzuki India Ltd.	3.08	8.75% Reliance Industries Ltd. 2020 8.55% Tata Sons Ltd. 2020	2.87 2.83
Corporate Debt 3	6.74	Infosys Ltd. Larsen & Toubro Ltd.	2.64 2.39	Equity	62.02
8.35% LIC Housing Finance Ltd. 2020	4.10	State Bank of India	2.04	HDFC Bank Ltd.	5.59
8.93% Power Grid Corpn. Of India Ltd. 2020	3.19	Kotak Mahindra Bank Ltd.	1.89	Housing Development Finance Corpn. Ltd.	4.61
8.85% Power Grid Corpn. Of India Ltd. 2020	3.18	Ambuja Cements Ltd.	1.46	Reliance Industries Ltd.	4.58
8.78% Power Finance Corpn. Ltd. 2020 8.4% Larsen & Toubro Ltd. 2020	3.16 3.13	Mahindra And Mahindra Ltd. HCL Technologies Ltd.	1.44 1.33	ITC Ltd. Maruti Suzuki India Ltd.	4.45 3.62
8.67% LIC Housing Finance Ltd. 2020	3.13	Bharti Airtel Ltd.	1.32	ICICI Bank Ltd.	3.51
Rural Electrification Corpn. Ltd. 2020	2.61	Hindustan Petroleum Corpn. Ltd.	1.31	Infosys Ltd. Larsen & Toubro Ltd.	2.96 2.78
7.5% ICICI Home Finance Co. Ltd. 2020	2.43	Hindustan Unilever Ltd.	1.22	Kotak Mahindra Bank Ltd.	2.73
8.88% LIC Housing Finance Ltd. 2020	1.89 1.88	Sun Pharmaceutical Inds. Ltd. GAIL (India) Ltd.	1.22 1.16	State Bank of India	2.07
8.18% NTPC Ltd. 2020 8.49% NHPC Ltd. 2020	1.64	Yes Bank Ltd.	1.02	Mahindra And Mahindra Ltd. Ambuja Cements Ltd.	1.69 1.68
8.8% Rural Electrification Corpn. Ltd. 2020	1.27	Tata Consultancy Services Ltd.	1.02	HCL Technologies Ltd.	1.57
Housing Development Finance Corpn. Ltd. 2020	0.77	Power Grid Corpn. Of India Ltd.	0.93	Bharti Airtel Ltd.	1.56
8.95% LIC Housing Finance Ltd. 2020	0.64	Axis Bank Ltd. Tata Motors Ltd.	0.90 0.87	Hindustan Petroleum Corpn. Ltd. Hindustan Unilever Ltd.	1.46 1.43
8.95% Housing Development Finance Corpn. Ltd. 20209.1% Tata Sons Ltd. 2020	0.63	NTPC Ltd.	0.86	Sun Pharmaceutical Inds. Ltd.	1.42
8.9% Housing Development Finance Corpn. Ltd. 2020	0.63	Idea Cellular Ltd.	0.80	GAIL (India) Ltd. Yes Bank Ltd.	1.35 1.19
8.5% NHPC Ltd. 2020	0.63	Hero Motocorp Limited	0.62	Tata Consultancy Services Ltd.	1.19
9.15% Larsen & Toubro Ltd. 2019	0.39	Zee Entertainment Enterprises Ltd. Asian Paints Ltd.	0.61 0.61	Power Grid Corpn. Of India Ltd.	1.10
9.9% Housing Development Finance Corpn. Ltd. 2021	0.16	Lakshmi Vilas Bank Ltd.	0.59	Axis Bank Ltd. Tata Motors Ltd.	1.06 1.02
8.8% Larsen & Toubro Ltd. 2020 8.37% NABARD 2020	0.13 0.13	Lupin Ltd.	0.59	NTPC Ltd.	0.99
8.36% Power Finance Corpn. Ltd. 2020	0.13	Bajaj Auto Ltd.	0.57	Idea Cellular Ltd.	0.94
8.49% NTPC Ltd. 2025	0.11	Bank Of Baroda Indian Oil Corpn. Ltd.	0.53 0.52	Zee Entertainment Enterprises Ltd. Hero Motocorp Limited	0.73 0.70
8.5% Indian Railway Finance Corpn. Ltd. 2020	0.09	Grasim Industries Ltd.	0.32	Asian Paints Ltd.	0.69
8.55% Tata Sons Ltd. 2020 8.75% Reliance Industries Ltd. 2020	0.04	6% Zee Telefilms 2022	0.19	Bajaj Auto Ltd. Lakshmi Vilas Bank Ltd.	0.69 0.69
	0.03	Aditya Birla Capital Limited	0.06	Lupin Ltd.	0.67
	40.59	MMI, Deposits, CBLO & Others	3.56	Bank Of Baroda	0.62
HDFC Bank Ltd.	3.28	Clearing Corporation Of India Ltd. 2017	0.60	Indian Oil Corpn. Ltd. Grasim Industries Ltd.	0.61 0.34
Housing Development Finance Corpn. Ltd. Reliance Industries Ltd.	3.21 3.20	Cash & Cash Equivalent	2.96	6% Zee Telefilms 2022	0.16
ICICI Bank Ltd.	2.81	District OF		Aditya Birla Capital Limited	0.08
ITC Ltd.	2.60	Birla Titanium 2 Fund		MMI, Deposits, CBLO & Others	3.71
Infosys Ltd. Maruti Suzuki India Ltd.	2.55 2.15	Government Securities	22.05	Clearing Corporation Of India Ltd. 2017	1.65
Kotak Mahindra Bank Ltd.	1.62	8.27% Government of India 2020	14.29	Cash & Cash Equivalent	2.06
Larsen & Toubro Ltd.	1.60	7.8% Government of India 2020	7.76	Birla Foresight Fund - SP	
State Bank of India Bharti Airtel Ltd.	1.40 1.15	Corporate Debt	17.07		
HCL Technologies Ltd.	1.14	8.49% NHPC Ltd. 2020	7.14	Government Securities	8.89
Mahindra And Mahindra Ltd.	1.10	8.37% NABARD 2020	5.67	7.8% Government of India 2021	5.34
Hindustan Unilever Ltd. Ambuja Cements Ltd.	1.06 1.00	8.75% Reliance Industries Ltd. 2020	4.27	8.79% Government of India 2021	2.23
Hindustan Petroleum Corpn. Ltd.	0.95	Equity	56.81	8.66% State Government Of Andhra Pradesh 202	
Sun Pharmaceutical Inds. Ltd.	0.85			Corporate Debt	38.43
GAIL (India) Ltd. Yes Bank Ltd.	0.84 0.77	HDFC Bank Ltd. Housing Development Finance Corpn. Ltd.	5.07 4.66	9.36% Power Finance Corpn. Ltd. 2021 8.54% NHPC Ltd. 2021	6.73 6.60
NTPC Ltd.	0.72	Reliance Industries Ltd.	4.46	8.44% Rural Electrification Corpn. Ltd. 2021	6.57
Tata Motors Ltd.	0.71	ITC Ltd.	4.01	8.93% Power Grid Corpn. Of India Ltd. 2021	6.01
Power Grid Corpn. Of India Ltd. Axis Bank Ltd.	0.71 0.65	ICICI Bank Ltd. Maruti Suzuki India Ltd.	3.51 3.17	8.6% India Infradebt Ltd 2021	5.39
Asian Paints Ltd.	0.59	Infosys Ltd.	2.68	9.57% Indian Railway Finance Corpn. Ltd. 2021	4.09
Lupin Ltd.	0.51	Larsen & Toubro Ltd. State Bank of India	2.50 2.09	9.15% Export Import Bank Of India 2021 8.33% NTPC Ltd. 2021	2.67 0.26
Tata Consultancy Services Ltd. Bajaj Auto Ltd.	0.51 0.50	Kotak Mahindra Bank Ltd.	1.93	8.49% NTPC Ltd. 2025	0.20
	5.00				



Equity	45.53			Equity	41.09
HDFC Bank Ltd.	3.74	9.25% Power Grid Corpn. Of India Ltd. 2021	0.42	HDFC Bank Ltd.	3.52
Reliance Industries Ltd.	3.71	9.3% LIC Housing Finance Ltd. 2022	0.42	Housing Development Finance Corpn. Ltd.	3.24
Housing Development Finance Corpn. Ltd. ICICI Bank Ltd.	3.61 3.14	9.35% Power Grid Corpn. Of India Ltd. 2020 9.15% Export Import Bank Of India 2021	0.42 0.42	Reliance Industries Ltd. ICICI Bank Ltd.	3.15 2.77
ITC Ltd.	2.91	8.84% Power Grid Corpn. Of India Ltd. 2021	0.41	ITC Ltd.	2.66
Infosys Ltd.	2.72	8.5% NHPC Ltd. 2021	0.41	Maruti Suzuki India Ltd.	2.32
Maruti Suzuki India Ltd. Larsen & Toubro Ltd.	2.54 1.79	8.2% Power Grid Corpn. Of India Ltd. 2022 7.66% LIC Housing Finance Ltd. 2021	0.41 0.40	Infosys Ltd. Kotak Mahindra Bank Ltd.	2.16 1.67
Kotak Mahindra Bank Ltd.	1.79	8.4% Larsen & Toubro Ltd. 2020	0.39	Larsen & Toubro Ltd.	1.64
State Bank of India Bharti Airtel Ltd.	1.67 1.26	8.68% Aditya Birla Nuvo Ltd. 2020	0.37	State Bank of India	1.47 1.09
HCL Technologies Ltd.	1.25	9% Export Import Bank Of India 2019 8.55% Tata Sons Ltd. 2020	0.36 0.35	Bharti Airtel Ltd. HCL Technologies Ltd.	1.09
Mahindra And Mahindra Ltd.	1.23	9.74% Tata Sons Ltd. 2024	0.35	Mahindra And Mahindra Ltd.	1.09
Hindustan Unilever Ltd. Ambuja Cements Ltd.	1.16 1.13	9.95% State Bank of India 2026	0.34	Ambuja Cements Ltd. Hindustan Unilever Ltd.	1.02 1.00
Hindustan Petroleum Corpn. Ltd.	1.06	8.64% Indian Railway Finance Corpn. Ltd. 2021 8.84% Power Grid Corpn. Of India Ltd. 2018	0.34 0.32	Hindustan Petroleum Corpn. Ltd.	0.94
Sun Pharmaceutical Inds. Ltd. GAIL (India) Ltd.	0.95 0.93	9.02% Rural Electrification Corpn. Ltd. 2022	0.28	Sun Pharmaceutical Inds. Ltd.	0.84
Yes Bank Ltd.	0.93	8.49% NHPC Ltd. 2020	0.25 0.22	Tata Consultancy Services Ltd. GAIL (India) Ltd.	0.84 0.82
Power Grid Corpn. Of India Ltd.	0.79	9.39% Rural Electrification Corpn. Ltd. 2019 9.18% Nuclear Power Corpn. Of India Ltd. 2025	0.22	Yes Bank Ltd.	0.76
Tata Motors Ltd. NTPC Ltd.	0.79 0.79	9.95% Food Corporation Of India 2022	0.22	Power Grid Corpn. Of India Ltd.	0.70 0.69
Axis Bank Ltd.	0.74	9.25% Power Grid Corpn. Of India Ltd. 2022	0.21	Tata Motors Ltd. NTPC Ltd.	0.68
Asian Paints Ltd.	0.63 0.57	9.64% Power Grid Corpn. Of India Ltd. 2021 9.04% Export Import Bank Of India 2022	0.21	Axis Bank Ltd.	0.66
Lupin Ltd. Idea Cellular Ltd.	0.57	9.27% Indian Railway Finance Corpn. Ltd. 2021	0.21	Idea Cellular Ltd.	0.59 0.50
Bajaj Auto Ltd.	0.54	8.85% Power Grid Corpn. Of India Ltd. 2022	0.21	Asian Paints Ltd. Lupin Ltd.	0.50
Tata Consultancy Services Ltd. Zee Entertainment Enterprises Ltd.	0.54 0.54	9.3% Power Grid Corpn. Of India Ltd. 2021 9.81% Power Finance Corpn. Ltd. 2018	0.21	Bajaj Auto Ltd.	0.47
Bank Of Baroda	0.48	9.15% Export Import Bank Of India 2021	0.21	Zee Entertainment Enterprises Ltd. Bank Of Baroda	0.46 0.44
Indian Oil Corpn. Ltd.	0.44	9.15% Export Import Bank Of India 2021	0.21	Lakshmi Vilas Bank Ltd.	0.44
Grasim Industries Ltd. Hero Motocorp Limited	0.26 0.25	9.1% L&T Shipbuilding Ltd 2023 8.85% Power Grid Corpn. Of India Ltd. 2021	0.21 0.21	Indian Oil Corpn. Ltd.	0.39
6% Zee Telefilms 2022	0.11	9.18% Power Finance Corpn. Ltd. 2021	0.21	Grasim Industries Ltd. Hero Motocorp Limited	0.22 0.22
Aditya Birla Capital Limited	0.06	8.5% NHPC Ltd. 2022	0.21	Aditya Birla Capital Limited	0.22
MMI, Deposits, CBLO & Others	7.15	8.85% Tata Sons Ltd. 2023 8.5% Indian Railway Finance Corpn. Ltd. 2020	0.21	6% Zee Telefilms 2022	0.04
Clearing Corporation Of India Ltd. 2017	2.55	8.4% Power Grid Corpn. Of India Ltd. 2021	0.20	MMI, Deposits, CBLO & Others	5.25
LIC Mutual Fund	1.73	8.85% NHPC Ltd. 2020	0.20	Birla Sun Life Mutual Fund	0.94
Cash & Cash Equivalent	2.86	8.9% LIC Housing Finance Ltd. 2020 7.93% Power Grid Corpn. Of India Ltd. 2022	0.20 0.20	8.5% Corporation Bank 2019 7.05% DCB Bank Limited 2018	0.79 0.39
Birla Foresight Fund - FP		7.5% ICICI Home Finance Co. Ltd. 2020	0.20	UTI Mutual Fund	0.39
		6.99% Ultratech Cement Ltd. 2021 9.35% Power Grid Corpn. Of India Ltd. 2021	0.19 0.19	Clearing Corporation Of India Ltd. 2017	0.15
Government Securities	14.40	8.36% Power Finance Corpn. Ltd. 2020	0.19	Cash & Cash Equivalent	2.59
7.8% Government of India 2021 8.79% Government of India 2021	5.84 3.37	9.35% Rural Electrification Corpn. Ltd. 2022	0.15	Birla Pension Nourish Fund	
7.94% Government of India 2021	1.53	9.2% Power Finance Corpn. Ltd. 2021 9.15% Export Import Bank Of India 2021	0.13 0.13		
8.66% State Government Of Andhra Pradesh 202		8.85% NHPC Ltd. 2019	0.13	Government Securities	35.03
6.65% Government of India 2023 8.56% State Government Of Andhra Pradesh 202	0.50 1 0.41	8.37% NABARD 2020	0.11	8.33% Government of India 2026	15.94
7.8% Government of India 2020	0.28	10.6% Indian Railway Finance Corpn. Ltd. 2018 9.3% Power Grid Corpn. Of India Ltd. 2019	0.10 0.10	8.3% Government of India 2040 8.28% Government of India 2027	8.11 6.38
10.25% Government of India 2021 8.15% Government of India 2022	0.21 0.19	8.4% Power Grid Corpn. Of India Ltd. 2023	0.10	7.59% Government of India 2026	4.60
8.24% Government of India 2018	0.19	9.5% Housing Development Finance Corpn. Ltd. 2017 10.1% Power Grid Corpn. Of India Ltd. 2021	0.10 0.10	Corporate Debt	50.04
6.35% Government of India 2020	0.13	8.7% Power Finance Corpn. Ltd. 2020	0.10	8.4% Nuclear Power Corpn. Of India Ltd. 2028	9.58
8.08% Government of India 2022 6.05% Government of India 2019	0.11 0.11	9.25% Power Grid Corpn. Of India Ltd. 2017	0.09	9.04% Rural Electrification Corpn. Ltd. 2019	9.13
8.12% Government of India 2020	0.10	9.25% LIC Housing Finance Ltd. 2022 9.25% Power Grid Corpn. Of India Ltd. 2019	0.08 0.08	8.12% ONGC Mangalore Petrochemicals Limited	2019 8.92
6.9% Government of India 2019	0.10	9.35% Power Grid Corpn. Of India Ltd. 2019	0.08	9.95% Food Corporation Of India 2022	5.39
8.2% Government of India 2023 8.13% Government of India 2022	0.09 0.06	8.82% Power Finance Corpn. Ltd. 2020	0.08	9.37% Power Finance Corpn. Ltd. 2024 10.7% Indian Railway Finance Corpn. Ltd. 2023	4.30 3.44
8.2% Government of India 2022	0.05	9.15% Larsen & Toubro Ltd. 2019 7.63% PNB Housing Finance Limited 2020	0.08 0.08	8.9% Steel Authority Of India Ltd. 2019	2.92
8.27% Government of India 2020 8.19% Government of India 2020	0.04 0.04	9.29% LIC Housing Finance Ltd. 2024	0.06	9.74% Tata Sons Ltd. 2024	2.14
5.64% Government of India 2020	0.04	9.63% Rural Electrification Corpn. Ltd. 2019	0.06	9.15% Export Import Bank Of India 2022	2.11
5.69% Government of India 2018	0.03	8.37% Rural Electrification Corpn. Ltd. 2020 8.7% Power Finance Corpn. Ltd. 2020	0.06	9.36% Power Finance Corpn. Ltd. 2021	2.09
8.83% Government of India 2023 8.35% Government of India 2022	0.02 0.0004	9.45% State Bank of India 2026	0.06	8.49% NTPC Ltd. 2025	0.01
7.16% Government of India 2022	0.0004	9.5% Housing Development Finance	0.06	Equity HDFC Bank Ltd.	9.51 0.83
Corporate Debt	39.26	Corpn. Ltd. 2022 9.35% Power Grid Corpn. Of India Ltd. 2018	0.05	Housing Development Finance Corpn. Ltd.	0.62
9.57% Indian Railway Finance Corpn. Ltd. 2021	3.59	8.95% LIC Housing Finance Ltd. 2020	0.05	Reliance Industries Ltd. ITC Ltd.	0.61 0.41
8.33% NTPC Ltd. 2021	2.03	11.95% HDFC Ltd.2018 11.25% Power Finance Corpn. Ltd. 2018	0.04 0.04	Infosys Ltd.	0.41
8.44% Rural Electrification Corpn. Ltd. 2021 8.55% Power Finance Corpn. Ltd. 2021	1.65 1.61	9.2% Power Grid Corpn. Of India Ltd. 2020	0.04	ICICI Bank Ltd.	0.35
8.54% NHPC Ltd. 2021	1.45	8.65% Rural Electrification Corpn. Ltd. 2019	0.04	Bajaj Finance Ltd. Larsen & Toubro Ltd.	0.32 0.30
9.75% Larsen & Toubro Ltd. 2022	1.08	8.49% NTPC Ltd. 2025 8.58% HDFC Ltd.2018	0.03	State Bank of India	0.25
7.5% Power Finance Corpn. Ltd. 2021 9.61% Power Finance Corpn. Ltd. 2021	0.99 0.91	8.49% L&T Infra Debt Fund Limited 2025	0.03	Maruti Suzuki India Ltd. IndusInd Bank Ltd.	0.23 0.23
9.48% Rural Electrification Corpn. Ltd. 2021	0.87	9.3% Power Grid Corpn. Of India Ltd. 2018	0.03	Sun Pharmaceutical Inds. Ltd.	0.21
9.3% Export Import Bank Of India 2022	0.85	8.6% India Infradebt Ltd 2021 9.34% Rural Electrification Corpn. Ltd. 2024	0.02 0.02	HCL Technologies Ltd. Ramkrishna Forgings Limited	0.21 0.20
9.9% Housing Development Finance Corpn. Ltd. 28.49% NHPC Ltd. 2021	0.85 0.83	10.85% Rural Electrification Corpn. Ltd. 2018	0.02	Tata Motors Ltd.	0.20
7.6% Axis Bank Ltd. 2023	0.83	8.96% Power Finance Corpn. Ltd. 2019	0.02	Zee Entertainment Enterprises Ltd.	0.20 0.18
7.6% Tata Sons Ltd. 2021	0.79	7.74% Indian Railway Finance Corpn. Ltd. 2020 8.64% Power Grid Corpn. Of India Ltd. 2018	0.02 0.02	Kotak Mahindra Bank Ltd. Bharti Airtel Ltd.	0.18
Rural Electrification Corpn. Ltd. 2020 9.25% Power Grid Corpn. Of India Ltd. 2018	0.78 0.65	8.6% LIC Housing Finance Ltd. 2018	0.02	Deepak Nitrite	0.17
9.9% Housing Development Finance Corpn. Ltd. 2		8.75% Reliance Industries Ltd. 2020	0.02	Idea Cellular Ltd. Sonata Software Ltd	0.16 0.16
9.4% Rural Electrification Corpn. Ltd. 2021	0.63	9.32% Power Finance Corpn. Ltd. 2019 9.04% Rural Electrification Corpn. Ltd. 2019	0.01	Muthoot Finance Ltd.	0.15
9.6% LIC Housing Finance Ltd. 2021 8.1% NTPC Ltd. 2021	0.63 0.61	8.95% Power Finance Corpn. Ltd. 2018	0.01	Axis Bank Ltd. Mahindra And Mahindra Ltd.	0.15 0.15
9.36% Power Finance Corpn. Ltd. 2021	0.46	8.95% HDFC Bank Ltd. 2022	0.01	Indian Oil Corpn. Ltd.	0.14
9.15% Export Import Bank Of India 2022	0.46 0.44	8.6% Steel Authority Of India Ltd. 2019 9.75% Rural Electrification Corpn. Ltd. 2021	0.01	NBCC India Limited Cyient Limited	0.14 0.12
9.95% Indian Railway Finance Corpn. Ltd. 2022 8.93% Power Grid Corpn. Of India Ltd. 2021	0.44	10.7% HDFC Bank Ltd. 2018	0.004	Britannia Industries Ltd.	0.11
National Housing Bank 2019	0.43	8.12% ONGC Mangalore Petrochemicals Ltd. 2019	0.004	Hindalco Industries Ltd.	0.11

Annexure as on 31st July 2017

Figures in percentage(%)



Delta Corp Ltd. DCB Bank Limited	0.11 0.10	MMI, Deposits, CBLO & Others	15.13
GAIL (India) Ltd.	0.10	9.75% State Bank Of Bikaner And Jaipur 2019	3.53
Kalpataru Power Transmission Ltd.	0.10	UTI Mutual Fund LIC Mutual Fund	1.64 1.55
ITD Cementation India Limited Aurobindo Pharma Ltd.	0.10 0.10	Kotak MF	1.50
Himatsingka Seide Limited	0.10	Birla Sun Life Mutual Fund	0.99
Narayana Hrudayalaya Limited Persistent Systems Ltd.	0.10 0.09	Tata Mutual Fund	0.87
Tata Communications Ltd.	0.09	Cash & Cash Equivalent	5.03
Glenmark Pharmaceuticals Ltd.	0.09 0.09	Birla Pension Enrich Fund	
Interglobe Aviation Limited Hindustan Petroleum Corpn. Ltd.	0.09	Dilla i cholon Emion i ana	
S.P. Apparels Limited	0.08	Government Securities	23.96
Prestige Estates Ltd Sobha Limited	0.07 0.06	8.28% Government of India 2027	9.24
Manpasand Beverages Limited	0.05	7.59% Government of India 2026	7.11
NTPC Ltd. Ambuja Cements Ltd.	0.05 0.05	8.3% Government of India 2042	4.58
Bharat Electronics Ltd.	0.05	9.15% Government of India 2024 8.6% Government of India 2028	1.52 1.51
Future Retail Limited	0.05		
Maharashtra Seamless Ltd. Federal Bank Ltd.	0.05 0.05	Corporate Debt	38.66
Tata Chemicals Ltd.	0.05	9.25% Power Grid Corpn. Of India Ltd. 2027	7.69
India Cements Ltd. Petronet LNG Ltd.	0.05 0.05	9.2% Cholamandalam Investment And Finance Co. Ltd. 2019	5.05
Ujjivan Financial Services Ltd	0.05	8.12% Export Import Bank Of India 2031	3.46
Dr. Reddys Laboratories Ltd.	0.05	9.95% Food Corporation Of India 2022	2.25
6% Zee Telefilms 2022	0.01	9.55% Hindalco Industries Ltd. 2022	2.25
MMI, Deposits, CBLO & Others	5.43		2.18
UTI Mutual Fund LIC Mutual Fund	1.54	8.9% Steel Authority Of India Ltd. 2019	
Cash & Cash Equivalent	1.16 2.73	9.18% Housing Development Finance Corpn. Ltd. 2	1.89
·		9.81% Power Finance Corpn. Ltd. 2018	1.89
Birla Pension Growth Fund		8.74% Mahindra Rural Housing Finance Ltd 2019	1.72
Government Securities	22.75	9.37% Power Finance Corpn. Ltd. 2024 8.05% NTPC Ltd. 2026	1.50
6.79% Government of India 2029	8.05	8.4% Larsen & Toubro Ltd. 2020	1.42
7.5% Government of India 2034	6.51		1.41
8.83% Government of India 2041	4.23	10.7% Indian Railway Finance Corpn. Ltd. 20239.02% Rural Electrification Corpn. Ltd. 2022	0.88
8.24% Government of India 2033	1.98		0.00
8.3% Government of India 2042 8.83% Government of India 2023	1.01 0.99	9.15% Export Import Bank Of India 2022	
Corporate Debt	42.22	8.72% Kotak Mahindra Bank Ltd. 2022	0.71 0.71
7.52% NHPC Ltd. 2023	8.68	8.13% Power Grid Corpn. Of India Ltd. 2022	
9.37% Power Finance Corpn. Ltd. 2024	7.89	8.49% L&T Infra Debt Fund Limited 2025	0.69
9.24% LIC Housing Finance Ltd. 2024	7.80	8.5% Repco Home Finance Ltd 2019	0.68
8.9% Steel Authority Of India Ltd. 2019	7.14	9.7% L&T Infra Debt Fund Limited 2024	0.55
8.46% Housing Development Finance Corpn. Ltd. 7.89% Can Fin Homes Ltd. 2022	2026 3.79 2.53	Equity	33.94
8.3% Rural Electrification Corpn. Ltd. 2025	2.26	Housing Development Finance Corpn. Ltd.	1.78
8.7% Power Finance Corpn. Ltd. 2025	1.15	Reliance Industries Ltd.	1.77
9.7% L&T Infra Debt Fund Limited 2024	0.97	ITC Ltd.	1.74
Equity	19.90	HDFC Bank Ltd.	1.73
		Maruti Curulti India I td	1 57
HDFC Bank Ltd.	1.82 1.55	Maruti Suzuki India Ltd.	1.57 1.45
	1.82 1.55 1.25	IndusInd Bank Ltd.	1.45
HDFC Bank Ltd. Reliance Industries Ltd. Housing Development Finance Corpn. Ltd. ITC Ltd.	1.55 1.25 1.13		
HDFC Bank Ltd. Reliance Industries Ltd. Housing Development Finance Corpn. Ltd. ITC Ltd. ICICI Bank Ltd.	1.55 1.25	IndusInd Bank Ltd. Larsen & Toubro Ltd.	1.45 1.26
HDFC Bank Ltd. Reliance Industries Ltd. Housing Development Finance Corpn. Ltd. ITC Ltd. ICICI Bank Ltd. Infosys Ltd. Maruti Suzuki India Ltd.	1.55 1.25 1.13 1.10 1.03 1.02	IndusInd Bank Ltd. Larsen & Toubro Ltd. ICICI Bank Ltd.	1.45 1.26 1.26 1.13 1.11
HDFC Bank Ltd. Reliance Industries Ltd. Housing Development Finance Corpn. Ltd. ITC Ltd. ICICI Bank Ltd. Infosys Ltd. Maruti Suzuki India Ltd. Larsen & Toubro Ltd.	1.55 1.25 1.13 1.10 1.03 1.02 0.84	IndusInd Bank Ltd. Larsen & Toubro Ltd. ICICI Bank Ltd. Kotak Mahindra Bank Ltd. Infosys Ltd. Federal Bank Ltd.	1.45 1.26 1.26 1.13 1.11 0.84
HDFC Bank Ltd. Reliance Industries Ltd. Housing Development Finance Corpn. Ltd. ITC Ltd. ICICI Bank Ltd. Infosys Ltd. Maruti Suzuki India Ltd. Larsen & Toubro Ltd. State Bank of India IndusInd Bank Ltd.	1.55 1.25 1.13 1.10 1.03 1.02 0.84 0.82 0.65	IndusInd Bank Ltd. Larsen & Toubro Ltd. ICICI Bank Ltd. Kotak Mahindra Bank Ltd. Infosys Ltd. Federal Bank Ltd. Zee Entertainment Enterprises Ltd.	1.45 1.26 1.26 1.13 1.11 0.84 0.74
HDFC Bank Ltd. Reliance Industries Ltd. Housing Development Finance Corpn. Ltd. ITC Ltd. ICICI Bank Ltd. Infosys Ltd. Maruti Suzuki India Ltd. Larsen & Toubro Ltd. State Bank of India IndusInd Bank Ltd. Kotak Mahindra Bank Ltd.	1.55 1.25 1.13 1.10 1.03 1.02 0.84 0.82 0.65 0.51	IndusInd Bank Ltd. Larsen & Toubro Ltd. ICICI Bank Ltd. Kotak Mahindra Bank Ltd. Infosys Ltd. Federal Bank Ltd. Zee Entertainment Enterprises Ltd. Hindustan Petroleum Corpn. Ltd.	1.45 1.26 1.26 1.13 1.11 0.84 0.74
HDFC Bank Ltd. Reliance Industries Ltd. Housing Development Finance Corpn. Ltd. ITC Ltd. ICICI Bank Ltd. Infosys Ltd. Maruti Suzuki India Ltd. Larsen & Toubro Ltd. State Bank of India IndusInd Bank Ltd.	1.55 1.25 1.13 1.10 1.03 1.02 0.84 0.82 0.65	IndusInd Bank Ltd. Larsen & Toubro Ltd. ICICI Bank Ltd. Kotak Mahindra Bank Ltd. Infosys Ltd. Federal Bank Ltd. Zee Entertainment Enterprises Ltd. Hindustan Petroleum Corpn. Ltd. NBCC India Limited	1.45 1.26 1.26 1.13 1.11 0.84 0.74 0.71
HDFC Bank Ltd. Reliance Industries Ltd. Housing Development Finance Corpn. Ltd. ITC Ltd. ICICI Bank Ltd. Infosys Ltd. Maruti Suzuki India Ltd. Larsen & Toubro Ltd. State Bank of India IndusInd Bank Ltd. Kotak Mahindra Bank Ltd. Zee Entertainment Enterprises Ltd. Axis Bank Ltd. Aurobindo Pharma Ltd.	1.55 1.25 1.13 1.10 1.03 1.02 0.84 0.82 0.65 0.51 0.50 0.50	IndusInd Bank Ltd. Larsen & Toubro Ltd. ICICI Bank Ltd. Kotak Mahindra Bank Ltd. Infosys Ltd. Federal Bank Ltd. Zee Entertainment Enterprises Ltd. Hindustan Petroleum Corpn. Ltd.	1.45 1.26 1.26 1.13 1.11 0.84 0.74
HDFC Bank Ltd. Reliance Industries Ltd. Housing Development Finance Corpn. Ltd. ITC Ltd. ICICI Bank Ltd. Infosys Ltd. Maruti Suzuki India Ltd. Larsen & Toubro Ltd. State Bank of India IndusInd Bank Ltd. Kotak Mahindra Bank Ltd. Zee Entertainment Enterprises Ltd. Axis Bank Ltd. Aurobindo Pharma Ltd. Hindustan Unilever Ltd.	1.55 1.25 1.13 1.10 1.03 1.02 0.84 0.82 0.65 0.51 0.50 0.50	IndusInd Bank Ltd. Larsen & Toubro Ltd. ICICI Bank Ltd. Kotak Mahindra Bank Ltd. Infosys Ltd. Federal Bank Ltd. Zee Entertainment Enterprises Ltd. Hindustan Petroleum Corpn. Ltd. NBCC India Limited Sun Pharmaceutical Inds. Ltd.	1.45 1.26 1.26 1.13 1.11 0.84 0.74 0.71 0.69
HDFC Bank Ltd. Reliance Industries Ltd. Housing Development Finance Corpn. Ltd. ITC Ltd. ICICI Bank Ltd. Infosys Ltd. Maruti Suzuki India Ltd. Larsen & Toubro Ltd. State Bank of India IndusInd Bank Ltd. Kotak Mahindra Bank Ltd. Zee Entertainment Enterprises Ltd. Axis Bank Ltd. Aurobindo Pharma Ltd. Hindustan Unilever Ltd. Ultratech Cement Ltd. Engineers India Ltd.	1.55 1.25 1.13 1.10 1.03 1.02 0.84 0.65 0.51 0.50 0.44 0.40 0.40 0.39 0.35	IndusInd Bank Ltd. Larsen & Toubro Ltd. ICICI Bank Ltd. Kotak Mahindra Bank Ltd. Infosys Ltd. Federal Bank Ltd. Zee Entertainment Enterprises Ltd. Hindustan Petroleum Corpn. Ltd. NBCC India Limited Sun Pharmaceutical Inds. Ltd. Mahindra And Mahindra Ltd.	1.45 1.26 1.26 1.13 1.11 0.84 0.74 0.71 0.69 0.69
HDFC Bank Ltd. Reliance Industries Ltd. Housing Development Finance Corpn. Ltd. ITC Ltd. ICICI Bank Ltd. Infosys Ltd. Maruti Suzuki India Ltd. Larsen & Toubro Ltd. State Bank of India IndusInd Bank Ltd. Kotak Mahindra Bank Ltd. Zee Entertainment Enterprises Ltd. Axis Bank Ltd. Aurobindo Pharma Ltd. Hindustan Unilever Ltd. Ultratech Cement Ltd. Engineers India Ltd. Multi Commodity Exchange Of India Ltd.	1.55 1.25 1.13 1.10 1.03 1.02 0.84 0.82 0.65 0.51 0.50 0.50 0.44 0.40 0.39 0.35	IndusInd Bank Ltd. Larsen & Toubro Ltd. ICICI Bank Ltd. Kotak Mahindra Bank Ltd. Infosys Ltd. Federal Bank Ltd. Zee Entertainment Enterprises Ltd. Hindustan Petroleum Corpn. Ltd. NBCC India Limited Sun Pharmaceutical Inds. Ltd. Mahindra And Mahindra Ltd. State Bank of India	1.45 1.26 1.26 1.13 1.11 0.84 0.74 0.71 0.69 0.69 0.69
HDFC Bank Ltd. Reliance Industries Ltd. Housing Development Finance Corpn. Ltd. ITC Ltd. ICICI Bank Ltd. Infosys Ltd. Maruti Suzuki India Ltd. Larsen & Toubro Ltd. State Bank of India IndusInd Bank Ltd. Kotak Mahindra Bank Ltd. Zee Entertainment Enterprises Ltd. Axis Bank Ltd. Aurobindo Pharma Ltd. Hindustan Unilever Ltd. Ultratech Cement Ltd. Engineers India Ltd.	1.55 1.25 1.13 1.10 1.03 1.02 0.84 0.65 0.51 0.50 0.44 0.40 0.40 0.39 0.35	IndusInd Bank Ltd. Larsen & Toubro Ltd. ICICI Bank Ltd. Kotak Mahindra Bank Ltd. Infosys Ltd. Federal Bank Ltd. Zee Entertainment Enterprises Ltd. Hindustan Petroleum Corpn. Ltd. NBCC India Limited Sun Pharmaceutical Inds. Ltd. Mahindra And Mahindra Ltd. State Bank of India Bajaj Finance Ltd. Finolex Cables Vedanta Limited	1.45 1.26 1.26 1.13 1.11 0.84 0.74 0.71 0.69 0.69 0.69 0.62 0.58 0.56
HDFC Bank Ltd. Reliance Industries Ltd. Housing Development Finance Corpn. Ltd. ITC Ltd. ICICI Bank Ltd. Infosys Ltd. Maruti Suzuki India Ltd. Larsen & Toubro Ltd. State Bank of India IndusInd Bank Ltd. Kotak Mahindra Bank Ltd. Zee Entertainment Enterprises Ltd. Axis Bank Ltd. Aurobindo Pharma Ltd. Hindustan Unilever Ltd. Ultratech Cement Ltd. Engineers India Ltd. Multi Commodity Exchange Of India Ltd. Finolex Cables Power Grid Corpn. Of India Ltd. Mahindra And Mahindra Ltd.	1.55 1.25 1.13 1.10 1.03 1.02 0.84 0.82 0.65 0.51 0.50 0.44 0.40 0.39 0.35 0.35	IndusInd Bank Ltd. Larsen & Toubro Ltd. ICICI Bank Ltd. Kotak Mahindra Bank Ltd. Infosys Ltd. Federal Bank Ltd. Zee Entertainment Enterprises Ltd. Hindustan Petroleum Corpn. Ltd. NBCC India Limited Sun Pharmaceutical Inds. Ltd. Mahindra And Mahindra Ltd. State Bank of India Bajaj Finance Ltd. Finolex Cables Vedanta Limited Tata Chemicals Ltd.	1.45 1.26 1.26 1.13 1.11 0.84 0.74 0.71 0.69 0.69 0.69 0.62 0.58 0.56 0.53
HDFC Bank Ltd. Reliance Industries Ltd. Housing Development Finance Corpn. Ltd. ITC Ltd. ICICI Bank Ltd. Infosys Ltd. Maruti Suzuki India Ltd. Larsen & Toubro Ltd. State Bank of India IndusInd Bank Ltd. Kotak Mahindra Bank Ltd. Zee Entertainment Enterprises Ltd. Axis Bank Ltd. Aurobindo Pharma Ltd. Hindustan Unilever Ltd. Ultratech Cement Ltd. Engineers India Ltd. Multi Commodity Exchange Of India Ltd. Finolex Cables Power Grid Corpn. Of India Ltd. Mahindra And Mahindra Ltd.	1.55 1.25 1.13 1.10 1.03 1.02 0.84 0.82 0.65 0.51 0.50 0.44 0.49 0.39 0.35 0.35 0.34 0.32	IndusInd Bank Ltd. Larsen & Toubro Ltd. ICICI Bank Ltd. Kotak Mahindra Bank Ltd. Infosys Ltd. Federal Bank Ltd. Zee Entertainment Enterprises Ltd. Hindustan Petroleum Corpn. Ltd. NBCC India Limited Sun Pharmaceutical Inds. Ltd. Mahindra And Mahindra Ltd. State Bank of India Bajaj Finance Ltd. Finolex Cables Vedanta Limited Tata Chemicals Ltd. DCB Bank Limited	1.45 1.26 1.26 1.13 1.11 0.84 0.74 0.71 0.69 0.69 0.69 0.58 0.58 0.56 0.53 0.52
HDFC Bank Ltd. Reliance Industries Ltd. Housing Development Finance Corpn. Ltd. ITC Ltd. ICICI Bank Ltd. Infosys Ltd. Maruti Suzuki India Ltd. Larsen & Toubro Ltd. State Bank of India IndusInd Bank Ltd. Kotak Mahindra Bank Ltd. Zee Entertainment Enterprises Ltd. Axis Bank Ltd. Aurobindo Pharma Ltd. Hindustan Unilever Ltd. Ultratech Cement Ltd. Engineers India Ltd. Multi Commodity Exchange Of India Ltd. Finolex Cables Power Grid Corpn. Of India Ltd. Mahindra And Mahindra Ltd.	1.55 1.25 1.13 1.10 1.03 1.02 0.84 0.82 0.65 0.51 0.50 0.44 0.40 0.39 0.35 0.35	IndusInd Bank Ltd. Larsen & Toubro Ltd. ICICI Bank Ltd. Kotak Mahindra Bank Ltd. Infosys Ltd. Federal Bank Ltd. Zee Entertainment Enterprises Ltd. Hindustan Petroleum Corpn. Ltd. NBCC India Limited Sun Pharmaceutical Inds. Ltd. Mahindra And Mahindra Ltd. State Bank of India Bajaj Finance Ltd. Finolex Cables Vedanta Limited Tata Chemicals Ltd. DCB Bank Limited Petronet LNG Ltd.	1.45 1.26 1.26 1.13 1.11 0.84 0.74 0.71 0.69 0.69 0.69 0.58 0.56 0.56 0.53 0.52 0.50
HDFC Bank Ltd. Reliance Industries Ltd. Housing Development Finance Corpn. Ltd. ITC Ltd. ICICI Bank Ltd. Infosys Ltd. Maruti Suzuki India Ltd. Larsen & Toubro Ltd. State Bank of India IndusInd Bank Ltd. Kotak Mahindra Bank Ltd. Zee Entertainment Enterprises Ltd. Axis Bank Ltd. Aurobindo Pharma Ltd. Hindustan Unilever Ltd. Ultratech Cement Ltd. Engineers India Ltd. Multi Commodity Exchange Of India Ltd. Finolex Cables Power Grid Corpn. Of India Ltd. Mahindra And Mahindra Ltd. Asian Paints Ltd. Pidilite Industries Ltd. Tata Chemicals Ltd. Tata Chemicals Ltd. Yes Bank Ltd.	1.55 1.25 1.13 1.10 1.03 1.02 0.84 0.82 0.65 0.51 0.50 0.44 0.39 0.35 0.34 0.32 0.30 0.27 0.26 0.26 0.25	IndusInd Bank Ltd. Larsen & Toubro Ltd. ICICI Bank Ltd. Kotak Mahindra Bank Ltd. Infosys Ltd. Federal Bank Ltd. Zee Entertainment Enterprises Ltd. Hindustan Petroleum Corpn. Ltd. NBCC India Limited Sun Pharmaceutical Inds. Ltd. Mahindra And Mahindra Ltd. State Bank of India Bajaj Finance Ltd. Finolex Cables Vedanta Limited Tata Chemicals Ltd. DCB Bank Limited Petronet LNG Ltd. ITD Cementation India Limited	1.45 1.26 1.26 1.13 1.11 0.84 0.74 0.71 0.69 0.69 0.62 0.58 0.56 0.53 0.52 0.50 0.48
HDFC Bank Ltd. Reliance Industries Ltd. Housing Development Finance Corpn. Ltd. ITC Ltd. ICICI Bank Ltd. Infosys Ltd. Maruti Suzuki India Ltd. Larsen & Toubro Ltd. State Bank of India IndusInd Bank Ltd. Kotak Mahindra Bank Ltd. Zee Entertainment Enterprises Ltd. Axis Bank Ltd. Aurobindo Pharma Ltd. Hindustan Unilever Ltd. Ultratech Cement Ltd. Engineers India Ltd. Multi Commodity Exchange Of India Ltd. Finolex Cables Power Grid Corpn. Of India Ltd. Mahindra And Mahindra Ltd. Asian Paints Ltd. Pidilite Industries Ltd. Tata Chemicals Ltd. Yes Bank Ltd. Sun Pharmaceutical Inds. Ltd.	1.55 1.25 1.13 1.10 1.03 1.02 0.84 0.82 0.65 0.51 0.50 0.44 0.40 0.39 0.35 0.35 0.34 0.32 0.30 0.27 0.26 0.26 0.26 0.25 0.23	IndusInd Bank Ltd. Larsen & Toubro Ltd. ICICI Bank Ltd. Kotak Mahindra Bank Ltd. Infosys Ltd. Federal Bank Ltd. Zee Entertainment Enterprises Ltd. Hindustan Petroleum Corpn. Ltd. NBCC India Limited Sun Pharmaceutical Inds. Ltd. Mahindra And Mahindra Ltd. State Bank of India Bajaj Finance Ltd. Finolex Cables Vedanta Limited Tata Chemicals Ltd. DCB Bank Limited Petronet LNG Ltd. ITD Cementation India Limited Asian Paints Ltd.	1.45 1.26 1.26 1.13 1.11 0.84 0.74 0.71 0.69 0.69 0.62 0.58 0.56 0.53 0.52 0.50 0.48 0.48
HDFC Bank Ltd. Reliance Industries Ltd. Housing Development Finance Corpn. Ltd. ITC Ltd. ICICI Bank Ltd. Infosys Ltd. Maruti Suzuki India Ltd. Larsen & Toubro Ltd. State Bank of India IndusInd Bank Ltd. Kotak Mahindra Bank Ltd. Zee Entertainment Enterprises Ltd. Axis Bank Ltd. Aurobindo Pharma Ltd. Hindustan Unilever Ltd. Ultratech Cement Ltd. Engineers India Ltd. Multi Commodity Exchange Of India Ltd. Finolex Cables Power Grid Corpn. Of India Ltd. Mahindra And Mahindra Ltd. Asian Paints Ltd. Pidilite Industries Ltd. Tata Chemicals Ltd. Yes Bank Ltd. Sun Pharmaceutical Inds. Ltd. NMDC Ltd Delta Corp Ltd.	1.55 1.25 1.13 1.10 1.03 1.02 0.84 0.82 0.65 0.51 0.50 0.44 0.39 0.35 0.34 0.32 0.30 0.27 0.26 0.26 0.25 0.23 0.23 0.23	IndusInd Bank Ltd. Larsen & Toubro Ltd. ICICI Bank Ltd. Kotak Mahindra Bank Ltd. Infosys Ltd. Federal Bank Ltd. Zee Entertainment Enterprises Ltd. Hindustan Petroleum Corpn. Ltd. NBCC India Limited Sun Pharmaceutical Inds. Ltd. Mahindra And Mahindra Ltd. State Bank of India Bajaj Finance Ltd. Finolex Cables Vedanta Limited Tata Chemicals Ltd. DCB Bank Limited Petronet LNG Ltd. ITD Cementation India Limited	1.45 1.26 1.26 1.13 1.11 0.84 0.74 0.71 0.69 0.69 0.69 0.58 0.56 0.53 0.52 0.50 0.48
HDFC Bank Ltd. Reliance Industries Ltd. Housing Development Finance Corpn. Ltd. ITC Ltd. ICICI Bank Ltd. Infosys Ltd. Maruti Suzuki India Ltd. Larsen & Toubro Ltd. State Bank of India IndusInd Bank Ltd. Kotak Mahindra Bank Ltd. Zee Entertainment Enterprises Ltd. Axis Bank Ltd. Aurobindo Pharma Ltd. Hindustan Unilever Ltd. Ultratech Cement Ltd. Engineers India Ltd. Multi Commodity Exchange Of India Ltd. Finolex Cables Power Grid Corpn. Of India Ltd. Mahindra And Mahindra Ltd. Asian Paints Ltd. Pidilite Industries Ltd. Tata Chemicals Ltd. Yes Bank Ltd. Sun Pharmaceutical Inds. Ltd. NMDC Ltd Delta Corp Ltd. Ambuja Cements Ltd.	1.55 1.25 1.13 1.10 1.03 1.02 0.84 0.82 0.65 0.51 0.50 0.44 0.39 0.35 0.35 0.34 0.32 0.30 0.27 0.26 0.26 0.26 0.25 0.23 0.23 0.23 0.23 0.23	IndusInd Bank Ltd. Larsen & Toubro Ltd. ICICI Bank Ltd. Kotak Mahindra Bank Ltd. Infosys Ltd. Federal Bank Ltd. Zee Entertainment Enterprises Ltd. Hindustan Petroleum Corpn. Ltd. NBCC India Limited Sun Pharmaceutical Inds. Ltd. Mahindra And Mahindra Ltd. State Bank of India Bajaj Finance Ltd. Finolex Cables Vedanta Limited Tata Chemicals Ltd. DCB Bank Limited Petronet LNG Ltd. ITD Cementation India Limited Asian Paints Ltd. Raymond Ltd.	1.45 1.26 1.26 1.13 1.11 0.84 0.74 0.71 0.69 0.69 0.62 0.58 0.56 0.53 0.52 0.50 0.48
HDFC Bank Ltd. Reliance Industries Ltd. Housing Development Finance Corpn. Ltd. ITC Ltd. ICICI Bank Ltd. Infosys Ltd. Maruti Suzuki India Ltd. Larsen & Toubro Ltd. State Bank of India IndusInd Bank Ltd. Kotak Mahindra Bank Ltd. Zee Entertainment Enterprises Ltd. Axis Bank Ltd. Aurobindo Pharma Ltd. Hindustan Unilever Ltd. Ultratech Cement Ltd. Engineers India Ltd. Multi Commodity Exchange Of India Ltd. Finolex Cables Power Grid Corpn. Of India Ltd. Mahindra And Mahindra Ltd. Asian Paints Ltd. Pidilite Industries Ltd. Tata Chemicals Ltd. Yes Bank Ltd. Sun Pharmaceutical Inds. Ltd. NMDC Ltd Delta Corp Ltd.	1.55 1.25 1.13 1.10 1.03 1.02 0.84 0.82 0.65 0.51 0.50 0.44 0.39 0.35 0.34 0.32 0.30 0.27 0.26 0.26 0.25 0.23 0.23 0.23	IndusInd Bank Ltd. Larsen & Toubro Ltd. ICICI Bank Ltd. Kotak Mahindra Bank Ltd. Infosys Ltd. Federal Bank Ltd. Zee Entertainment Enterprises Ltd. Hindustan Petroleum Corpn. Ltd. NBCC India Limited Sun Pharmaceutical Inds. Ltd. Mahindra And Mahindra Ltd. State Bank of India Bajaj Finance Ltd. Finolex Cables Vedanta Limited Tata Chemicals Ltd. DCB Bank Limited Petronet LNG Ltd. ITD Cementation India Limited Asian Paints Ltd. Raymond Ltd. S.P. Apparels Limited	1.45 1.26 1.26 1.13 1.11 0.84 0.74 0.71 0.69 0.69 0.62 0.58 0.56 0.53 0.52 0.50 0.48 0.48
HDFC Bank Ltd. Reliance Industries Ltd. Housing Development Finance Corpn. Ltd. ITC Ltd. ICICI Bank Ltd. Infosys Ltd. Maruti Suzuki India Ltd. Larsen & Toubro Ltd. State Bank of India IndusInd Bank Ltd. Kotak Mahindra Bank Ltd. Zee Entertainment Enterprises Ltd. Axis Bank Ltd. Aurobindo Pharma Ltd. Hindustan Unilever Ltd. Ultratech Cement Ltd. Engineers India Ltd. Multi Commodity Exchange Of India Ltd. Finolex Cables Power Grid Corpn. Of India Ltd. Mahindra And Mahindra Ltd. Asian Paints Ltd. Pidilite Industries Ltd. Tata Chemicals Ltd. Yes Bank Ltd. Sun Pharmaceutical Inds. Ltd. NMDC Ltd Delta Corp Ltd. Ambuja Cements Ltd. Hindalco Industries Ltd. DCB Bank Limited NTPC Ltd.	1.55 1.25 1.13 1.10 1.03 1.02 0.84 0.82 0.65 0.51 0.50 0.40 0.39 0.35 0.35 0.34 0.32 0.30 0.27 0.26 0.26 0.25 0.23 0.23 0.23 0.23 0.23 0.22 0.21 0.21 0.21	IndusInd Bank Ltd. Larsen & Toubro Ltd. ICICI Bank Ltd. Kotak Mahindra Bank Ltd. Infosys Ltd. Federal Bank Ltd. Zee Entertainment Enterprises Ltd. Hindustan Petroleum Corpn. Ltd. NBCC India Limited Sun Pharmaceutical Inds. Ltd. Mahindra And Mahindra Ltd. State Bank of India Bajaj Finance Ltd. Finolex Cables Vedanta Limited Tata Chemicals Ltd. DCB Bank Limited Tata Chemicals Ltd. ITD Cementation India Limited Asian Paints Ltd. Raymond Ltd. S.P. Apparels Limited Yes Bank Ltd. Glenmark Pharmaceuticals Ltd. Bajaj Finserv Ltd.	1.45 1.26 1.26 1.13 1.11 0.84 0.74 0.71 0.69 0.69 0.69 0.58 0.56 0.58 0.50 0.48 0.48 0.45 0.44 0.44 0.42 0.41 0.41
HDFC Bank Ltd. Reliance Industries Ltd. Housing Development Finance Corpn. Ltd. ITC Ltd. ICICI Bank Ltd. Infosys Ltd. Maruti Suzuki India Ltd. Larsen & Toubro Ltd. State Bank of India IndusInd Bank Ltd. Kotak Mahindra Bank Ltd. Zee Entertainment Enterprises Ltd. Axis Bank Ltd. Aurobindo Pharma Ltd. Hindustan Unilever Ltd. Ultratech Cement Ltd. Engineers India Ltd. Multi Commodity Exchange Of India Ltd. Finolex Cables Power Grid Corpn. Of India Ltd. Mahindra And Mahindra Ltd. Asian Paints Ltd. Pidlilte Industries Ltd. Tata Chemicals Ltd. Yes Bank Ltd. Sun Pharmaceutical Inds. Ltd. NMDC Ltd Delta Corp Ltd. Ambuja Cements Ltd. Hindalco Industries Ltd. DCB Bank Limited NTPC Ltd. Hindustan Petroleum Corpn. Ltd.	1.55 1.25 1.13 1.10 1.03 1.02 0.84 0.82 0.65 0.51 0.50 0.44 0.40 0.39 0.35 0.35 0.34 0.32 0.30 0.27 0.26 0.26 0.25 0.23 0.23 0.22 0.21 0.21 0.21 0.21	IndusInd Bank Ltd. Larsen & Toubro Ltd. ICICI Bank Ltd. Kotak Mahindra Bank Ltd. Infosys Ltd. Federal Bank Ltd. Zee Entertainment Enterprises Ltd. Hindustan Petroleum Corpn. Ltd. NBCC India Limited Sun Pharmaceutical Inds. Ltd. Mahindra And Mahindra Ltd. State Bank of India Bajaj Finance Ltd. Finolex Cables Vedanta Limited Tata Chemicals Ltd. DCB Bank Limited Petronet LNG Ltd. ITD Cementation India Limited Asian Paints Ltd. Raymond Ltd. S.P. Apparels Limited Yes Bank Ltd. Glenmark Pharmaceuticals Ltd. Bajaj Finserv Ltd. Indraprastha Gas Ltd.	1.45 1.26 1.26 1.13 1.11 0.84 0.74 0.71 0.69 0.69 0.69 0.62 0.58 0.56 0.53 0.52 0.50 0.48 0.48 0.45 0.44 0.44 0.44 0.44 0.41 0.41 0.40
HDFC Bank Ltd. Reliance Industries Ltd. Housing Development Finance Corpn. Ltd. ITC Ltd. ICICI Bank Ltd. Infosys Ltd. Maruti Suzuki India Ltd. Larsen & Toubro Ltd. State Bank of India IndusInd Bank Ltd. Kotak Mahindra Bank Ltd. Zee Entertainment Enterprises Ltd. Axis Bank Ltd. Aurobindo Pharma Ltd. Hindustan Unilever Ltd. Ultratech Cement Ltd. Engineers India Ltd. Multi Commodity Exchange Of India Ltd. Finolex Cables Power Grid Corpn. Of India Ltd. Mahindra And Mahindra Ltd. Asian Paints Ltd. Pidilite Industries Ltd. Tata Chemicals Ltd. Yes Bank Ltd. Sun Pharmaceutical Inds. Ltd. NMDC Ltd Delta Corp Ltd. Ambuja Cements Ltd. Hindalco Industries Ltd. DCB Bank Limited NTPC Ltd.	1.55 1.25 1.13 1.10 1.03 1.02 0.84 0.82 0.65 0.51 0.50 0.40 0.39 0.35 0.34 0.32 0.32 0.27 0.26 0.26 0.25 0.23 0.23 0.23 0.22 0.21 0.21 0.21 0.21 0.20 0.18	IndusInd Bank Ltd. Larsen & Toubro Ltd. ICICI Bank Ltd. Kotak Mahindra Bank Ltd. Infosys Ltd. Federal Bank Ltd. Zee Entertainment Enterprises Ltd. Hindustan Petroleum Corpn. Ltd. NBCC India Limited Sun Pharmaceutical Inds. Ltd. Mahindra And Mahindra Ltd. State Bank of India Bajaj Finance Ltd. Finolex Cables Vedanta Limited Tata Chemicals Ltd. DCB Bank Limited Petronet LNG Ltd. ITD Cementation India Limited Asian Paints Ltd. Raymond Ltd. S.P. Apparels Limited Yes Bank Ltd. Glenmark Pharmaceuticals Ltd. Bajaj Finserv Ltd. Indraprastha Gas Ltd. Hindalco Industries Ltd.	1.45 1.26 1.26 1.13 1.11 0.84 0.74 0.71 0.69 0.69 0.69 0.58 0.56 0.53 0.52 0.50 0.48 0.48 0.45 0.44 0.44 0.42 0.41 0.41 0.40 0.39
HDFC Bank Ltd. Reliance Industries Ltd. Housing Development Finance Corpn. Ltd. ITC Ltd. ICICI Bank Ltd. Infosys Ltd. Maruti Suzuki India Ltd. Larsen & Toubro Ltd. State Bank of India IndusInd Bank Ltd. Kotak Mahindra Bank Ltd. Zee Entertainment Enterprises Ltd. Axis Bank Ltd. Aurobindo Pharma Ltd. Hindustan Unilever Ltd. Ultratech Cement Ltd. Engineers India Ltd. Multi Commodity Exchange Of India Ltd. Finolex Cables Power Grid Corpn. Of India Ltd. Mahindra And Mahindra Ltd. Asian Paints Ltd. Pidlitte Industries Ltd. Tata Chemicals Ltd. Yes Bank Ltd. Sun Pharmaceutical Inds. Ltd. NMDC Ltd Delta Corp Ltd. Ambuja Cements Ltd. Hindalco Industries Ltd. CB Bank Limited NTPC Ltd. Hindustan Petroleum Corpn. Ltd. Sanofi India Limited. Grasim Industries Ltd. Bosch Ltd.	1.55 1.25 1.13 1.10 1.03 1.02 0.84 0.82 0.65 0.51 0.50 0.50 0.44 0.40 0.39 0.35 0.35 0.34 0.32 0.30 0.27 0.26 0.26 0.25 0.23 0.23 0.22 0.21 0.21 0.21 0.21 0.21 0.20 0.20	IndusInd Bank Ltd. Larsen & Toubro Ltd. ICICI Bank Ltd. Kotak Mahindra Bank Ltd. Infosys Ltd. Federal Bank Ltd. Zee Entertainment Enterprises Ltd. Hindustan Petroleum Corpn. Ltd. NBCC India Limited Sun Pharmaceutical Inds. Ltd. Mahindra And Mahindra Ltd. State Bank of India Bajaj Finance Ltd. Finolex Cables Vedanta Limited Tata Chemicals Ltd. DCB Bank Limited Petronet LNG Ltd. ITD Cementation India Limited Asian Paints Ltd. Raymond Ltd. S.P. Apparels Limited Yes Bank Ltd. Glenmark Pharmaceuticals Ltd. Bajaj Finserv Ltd. Indraprastha Gas Ltd. Hindalco Industries Ltd. UPL Limited	1.45 1.26 1.26 1.13 1.11 0.84 0.74 0.71 0.69 0.69 0.69 0.62 0.58 0.56 0.53 0.52 0.50 0.48 0.48 0.45 0.44 0.42 0.41 0.41 0.40 0.39 0.39
HDFC Bank Ltd. Reliance Industries Ltd. Housing Development Finance Corpn. Ltd. ITC Ltd. ICICI Bank Ltd. Infosys Ltd. Maruti Suzuki India Ltd. Larsen & Toubro Ltd. State Bank of India IndusInd Bank Ltd. Kotak Mahindra Bank Ltd. Zee Entertainment Enterprises Ltd. Axis Bank Ltd. Aurobindo Pharma Ltd. Hindustan Unilever Ltd. Ultratech Cement Ltd. Engineers India Ltd. Multi Commodity Exchange Of India Ltd. Finolex Cables Power Grid Corpn. Of India Ltd. Mahindra And Mahindra Ltd. Asian Paints Ltd. Yes Bank Ltd. Yes Bank Ltd. Sun Pharmaceutical Inds. Ltd. NMDC Ltd Delta Corp Ltd. Ambuja Cements Ltd. Hindalco Industries Ltd. CB Bank Limited NTPC Ltd. Hindustan Petroleum Corpn. Ltd. Sanofi India Limited. Grasim Industries Ltd. Bosch Ltd.	1.55 1.25 1.13 1.10 1.03 1.02 0.84 0.82 0.65 0.51 0.50 0.50 0.44 0.40 0.39 0.35 0.35 0.34 0.32 0.27 0.26 0.25 0.23 0.22 0.21 0.21 0.21 0.21 0.21 0.20 0.18 0.17 0.17	IndusInd Bank Ltd. Larsen & Toubro Ltd. ICICI Bank Ltd. Kotak Mahindra Bank Ltd. Infosys Ltd. Federal Bank Ltd. Zee Entertainment Enterprises Ltd. Hindustan Petroleum Corpn. Ltd. NBCC India Limited Sun Pharmaceutical Inds. Ltd. Mahindra And Mahindra Ltd. State Bank of India Bajaj Finance Ltd. Finolex Cables Vedanta Limited Tata Chemicals Ltd. DCB Bank Limited Petronet LNG Ltd. ITD Cementation India Limited Asian Paints Ltd. Raymond Ltd. S.P. Apparels Limited Yes Bank Ltd. Glenmark Pharmaceuticals Ltd. Bajaj Finserv Ltd. Indraprastha Gas Ltd. Hindalco Industries Ltd. UPL Limited NMDC Ltd	1.45 1.26 1.26 1.13 1.11 0.84 0.74 0.71 0.69 0.69 0.62 0.58 0.56 0.53 0.52 0.50 0.48 0.48 0.44 0.42 0.41 0.41 0.40 0.39 0.39 0.39
HDFC Bank Ltd. Reliance Industries Ltd. Housing Development Finance Corpn. Ltd. ITC Ltd. ICICI Bank Ltd. Infosys Ltd. Maruti Suzuki India Ltd. Larsen & Toubro Ltd. State Bank of India IndusInd Bank Ltd. Kotak Mahindra Bank Ltd. Zee Entertainment Enterprises Ltd. Axis Bank Ltd. Aurobindo Pharma Ltd. Hindustan Unilever Ltd. Ultratech Cement Ltd. Engineers India Ltd. Multi Commodity Exchange Of India Ltd. Finolex Cables Power Grid Corpn. Of India Ltd. Mahindra And Mahindra Ltd. Asian Paints Ltd. Pidlilte Industries Ltd. Tata Chemicals Ltd. Yes Bank Ltd. Sun Pharmaceutical Inds. Ltd. NMDC Ltd Delta Corp Ltd. Ambuja Cements Ltd. Hindalco Industries Ltd. CB Bank Limited NTPC Ltd. Hindustan Petroleum Corpn. Ltd. Sanofi India Ltimited. Grasim Industries Ltd. Rosch Ltd. Rosch Ltd. Ramkrishna Forgings Limited Glenmark Pharmaceuticals Ltd.	1.55 1.25 1.13 1.10 1.03 1.02 0.84 0.82 0.65 0.51 0.50 0.50 0.44 0.40 0.39 0.35 0.35 0.34 0.32 0.30 0.27 0.26 0.26 0.25 0.23 0.22 0.21 0.21 0.21 0.21 0.21 0.21 0.20 0.20	IndusInd Bank Ltd. Larsen & Toubro Ltd. ICICI Bank Ltd. Kotak Mahindra Bank Ltd. Infosys Ltd. Federal Bank Ltd. Zee Entertainment Enterprises Ltd. Hindustan Petroleum Corpn. Ltd. NBCC India Limited Sun Pharmaceutical Inds. Ltd. Mahindra And Mahindra Ltd. State Bank of India Bajaj Finance Ltd. Finolex Cables Vedanta Limited Tata Chemicals Ltd. DCB Bank Limited Petronet LNG Ltd. ITD Cementation India Limited Asian Paints Ltd. S.P. Apparels Limited Yes Bank Ltd. Glenmark Pharmaceuticals Ltd. Bajaj Finserv Ltd. Indraprastha Gas Ltd. Hindalco Industries Ltd. UPL Limited NMDC Ltd Delta Corp Ltd.	1.45 1.26 1.26 1.13 1.11 0.84 0.74 0.71 0.69 0.69 0.69 0.62 0.58 0.56 0.53 0.52 0.50 0.48 0.48 0.45 0.44 0.42 0.41 0.41 0.40 0.39 0.39 0.39 0.39
HDFC Bank Ltd. Reliance Industries Ltd. Housing Development Finance Corpn. Ltd. ITC Ltd. ICICI Bank Ltd. Infosys Ltd. Maruti Suzuki India Ltd. Larsen & Toubro Ltd. State Bank of India IndusInd Bank Ltd. Kotak Mahindra Bank Ltd. Zee Entertainment Enterprises Ltd. Axis Bank Ltd. Aurobindo Pharma Ltd. Hindustan Unilever Ltd. Ultratech Cement Ltd. Engineers India Ltd. Multi Commodity Exchange Of India Ltd. Finolex Cables Power Grid Corpn. Of India Ltd. Mahindra And Mahindra Ltd. Asian Paints Ltd. Yes Bank Ltd. Sun Pharmaceutical Inds. Ltd. NMDC Ltd Delta Corp Ltd. Ambuja Cements Ltd. Hindustaries Ltd. Hindustaries Ltd. Hindustaries Ltd. Corp Ltd. Ambuja Cements Ltd. Hindustan Petroleum Corpn. Ltd. Sanofi India Limited. Grasim Industries Ltd. Bosch Ltd. Nestle India Ltd. Ramkrishna Forgings Limited Glenmark Pharmaceuticals Ltd. Bajaj Finance Ltd.	1.55 1.25 1.13 1.10 1.03 1.02 0.84 0.82 0.65 0.51 0.50 0.50 0.44 0.40 0.39 0.35 0.35 0.34 0.32 0.27 0.26 0.25 0.23 0.22 0.21 0.21 0.21 0.21 0.21 0.21 0.21	IndusInd Bank Ltd. Larsen & Toubro Ltd. ICICI Bank Ltd. Kotak Mahindra Bank Ltd. Infosys Ltd. Federal Bank Ltd. Zee Entertainment Enterprises Ltd. Hindustan Petroleum Corpn. Ltd. NBCC India Limited Sun Pharmaceutical Inds. Ltd. Mahindra And Mahindra Ltd. State Bank of India Bajaj Finance Ltd. Finolex Cables Vedanta Limited Tata Chemicals Ltd. DCB Bank Limited Petronet LNG Ltd. ITD Cementation India Limited Asian Paints Ltd. Raymond Ltd. S.P. Apparels Limited Yes Bank Ltd. Glenmark Pharmaceuticals Ltd. Bajaj Finserv Ltd. Indraprastha Gas Ltd. Hindalco Industries Ltd. UPL Limited NMDC Ltd Delta Corp Ltd. Chennai Petroleum Corporation Limited	1.45 1.26 1.26 1.13 1.11 0.84 0.74 0.71 0.69 0.69 0.62 0.58 0.56 0.53 0.52 0.50 0.48 0.48 0.44 0.42 0.41 0.41 0.40 0.39 0.39 0.39
HDFC Bank Ltd. Reliance Industries Ltd. Housing Development Finance Corpn. Ltd. ITC Ltd. ICICI Bank Ltd. Infosys Ltd. Maruti Suzuki India Ltd. Larsen & Toubro Ltd. State Bank of India IndusInd Bank Ltd. Kotak Mahindra Bank Ltd. Zee Entertainment Enterprises Ltd. Axis Bank Ltd. Aurobindo Pharma Ltd. Hindustan Unilever Ltd. Ultratech Cement Ltd. Engineers India Ltd. Multi Commodity Exchange Of India Ltd. Finolex Cables Power Grid Corpn. Of India Ltd. Mahindra And Mahindra Ltd. Asian Paints Ltd. Pidlilte Industries Ltd. Tata Chemicals Ltd. Yes Bank Ltd. Sun Pharmaceutical Inds. Ltd. NMDC Ltd Delta Corp Ltd. Ambuja Cements Ltd. Hindalco Industries Ltd. CB Bank Limited NTPC Ltd. Hindustan Petroleum Corpn. Ltd. Sanofi India Ltimited. Grasim Industries Ltd. Rosch Ltd. Rosch Ltd. Ramkrishna Forgings Limited Glenmark Pharmaceuticals Ltd.	1.55 1.25 1.13 1.10 1.03 1.02 0.84 0.82 0.65 0.51 0.50 0.50 0.44 0.40 0.39 0.35 0.35 0.34 0.32 0.30 0.27 0.26 0.26 0.25 0.23 0.22 0.21 0.21 0.21 0.21 0.21 0.21 0.20 0.20	IndusInd Bank Ltd. Larsen & Toubro Ltd. ICICI Bank Ltd. Kotak Mahindra Bank Ltd. Infosys Ltd. Federal Bank Ltd. Zee Entertainment Enterprises Ltd. Hindustan Petroleum Corpn. Ltd. NBCC India Limited Sun Pharmaceutical Inds. Ltd. Mahindra And Mahindra Ltd. State Bank of India Bajaj Finance Ltd. Finolex Cables Vedanta Limited Tata Chemicals Ltd. DCB Bank Limited Petronet LNG Ltd. ITD Cementation India Limited Asian Paints Ltd. S.P. Apparels Limited Yes Bank Ltd. Glenmark Pharmaceuticals Ltd. Bajaj Finserv Ltd. Indraprastha Gas Ltd. Hindalco Industries Ltd. UPL Limited NMDC Ltd Delta Corp Ltd.	1.45 1.26 1.26 1.13 1.11 0.84 0.74 0.71 0.69 0.69 0.69 0.58 0.56 0.53 0.52 0.50 0.48 0.48 0.45 0.44 0.42 0.41 0.41 0.40 0.39 0.39 0.39 0.38 0.38
HDFC Bank Ltd. Reliance Industries Ltd. Housing Development Finance Corpn. Ltd. ITC Ltd. ICICI Bank Ltd. Infosys Ltd. Maruti Suzuki India Ltd. Larsen & Toubro Ltd. State Bank of India IndusInd Bank Ltd. Kotak Mahindra Bank Ltd. Zee Entertainment Enterprises Ltd. Axis Bank Ltd. Aurobindo Pharma Ltd. Hindustan Unilever Ltd. Ultratech Cement Ltd. Engineers India Ltd. Multi Commodity Exchange Of India Ltd. Finolex Cables Power Grid Corpn. Of India Ltd. Mahindra And Mahindra Ltd. Asian Paints Ltd. Yes Bank Ltd. Sun Pharmaceutical Inds. Ltd. NMDC Ltd Delta Corp Ltd. Ambuja Cements Ltd. Hindustaries Ltd. Hindustaries Ltd. Hindustar Petroleum Corpn. Ltd. Sanofi India Limited. Grasim Industries Ltd. Bosch Ltd. Nestle India Ltd. Ramkrishna Forgings Limited Glenmark Pharmaceuticals Ltd. Bajaj Finance Ltd. Deepak Nitrite HCL Technologies Ltd. Narayana Hrudayalaya Limited	1.55 1.25 1.25 1.13 1.10 1.03 1.02 0.84 0.82 0.65 0.51 0.50 0.50 0.44 0.40 0.39 0.35 0.35 0.34 0.32 0.30 0.27 0.26 0.25 0.23 0.22 0.21 0.21 0.21 0.21 0.21 0.21 0.21	IndusInd Bank Ltd. Larsen & Toubro Ltd. ICICI Bank Ltd. Kotak Mahindra Bank Ltd. Infosys Ltd. Federal Bank Ltd. Zee Entertainment Enterprises Ltd. Hindustan Petroleum Corpn. Ltd. NBCC India Limited Sun Pharmaceutical Inds. Ltd. Mahindra And Mahindra Ltd. State Bank of India Bajaj Finance Ltd. Finolex Cables Vedanta Limited Tata Chemicals Ltd. DCB Bank Limited Petronet LNG Ltd. ITD Cementation India Limited Asian Paints Ltd. Raymond Ltd. S.P. Apparels Limited Yes Bank Ltd. Glenmark Pharmaceuticals Ltd. Bajaj Finserv Ltd. Indraprastha Gas Ltd. Hindalco Industries Ltd. UPL Limited NMDC Ltd Delta Corp Ltd. Chennai Petroleum Corporation Limited GAIL (India) Ltd.	1.45 1.26 1.26 1.13 1.11 0.84 0.74 0.71 0.69 0.69 0.69 0.58 0.56 0.53 0.52 0.50 0.48 0.48 0.45 0.44 0.42 0.41 0.41 0.40 0.39 0.39 0.39 0.39 0.38 0.38
HDFC Bank Ltd. Reliance Industries Ltd. Housing Development Finance Corpn. Ltd. ITC Ltd. ICICI Bank Ltd. Infosys Ltd. Maruti Suzuki India Ltd. Larsen & Toubro Ltd. State Bank of India IndusInd Bank Ltd. Kotak Mahindra Bank Ltd. Zee Entertainment Enterprises Ltd. Axis Bank Ltd. Aurobindo Pharma Ltd. Hindustan Unilever Ltd. Ultratech Cement Ltd. Engineers India Ltd. Multi Commodity Exchange Of India Ltd. Finolex Cables Power Grid Corpn. Of India Ltd. Mahindra And Mahindra Ltd. Asian Paints Ltd. Pidlilte Industries Ltd. Tata Chemicals Ltd. Yes Bank Ltd. Sun Pharmaceutical Inds. Ltd. NMDC Ltd Delta Corp Ltd. Ambuja Cements Ltd. Hindalco Industries Ltd. CB Bank Limited NTPC Ltd. Hindustan Petroleum Corpn. Ltd. Sanofi India Ltimited. Grasim Industries Ltd. Bosch Ltd. Nestle India Ltd. Ramkrishna Forgings Limited Glenmark Pharmaceuticals Ltd. Bajaj Finance Ltd. Deepak Nitrite HCL Technologies Ltd.	1.55 1.25 1.25 1.13 1.10 1.03 1.02 0.84 0.82 0.65 0.51 0.50 0.50 0.44 0.40 0.39 0.35 0.35 0.34 0.32 0.30 0.27 0.26 0.26 0.25 0.23 0.23 0.22 0.21 0.21 0.21 0.21 0.21 0.21 0.21	IndusInd Bank Ltd. Larsen & Toubro Ltd. ICICI Bank Ltd. Kotak Mahindra Bank Ltd. Infosys Ltd. Federal Bank Ltd. Zee Entertainment Enterprises Ltd. Hindustan Petroleum Corpn. Ltd. NBCC India Limited Sun Pharmaceutical Inds. Ltd. Mahindra And Mahindra Ltd. State Bank of India Bajaj Finance Ltd. Finolex Cables Vedanta Limited Tata Chemicals Ltd. DCB Bank Limited Petronet LNG Ltd. ITD Cementation India Limited Asian Paints Ltd. Raymond Ltd. S.P. Apparels Limited Yes Bank Ltd. Glenmark Pharmaceuticals Ltd. Bajaj Finserv Ltd. Indraprastha Gas Ltd. UPL Limited NMDC Ltd Delta Corp Ltd. Chennai Petroleum Corporation Limited GAIL (India) Ltd. Bharat Forge Ltd.	1.45 1.26 1.26 1.13 1.11 0.84 0.74 0.71 0.69 0.69 0.69 0.62 0.58 0.56 0.53 0.52 0.50 0.48 0.48 0.45 0.44 0.44 0.44 0.41 0.41 0.40 0.39 0.39 0.39 0.39 0.38 0.38 0.35 0.34

Tata Motors Ltd.	0.33
Aurobindo Pharma Ltd.	0.32
Fortis Healthcare	0.28
Dalmia Bharat Limited	0.25
Shoppers Stop Ltd.	0.24
Grasim Industries Ltd.	0.24
Interglobe Aviation Limited	0.23
Ramkrishna Forgings Limited	0.21
Ujjivan Financial Services Ltd	0.21
Hero Motocorp Limited	0.20
Sonata Software Ltd	0.20
Bajaj Electricals Ltd.	0.19
Siemens Ltd.	0.18
Maharashtra Seamless Ltd.	0.18
India Cements Ltd.	0.18
Escorts Limited	0.16
Karur Vysya Bank Ltd.	0.16
Muthoot Finance Ltd.	0.13
Deepak Nitrite	0.10
MOIL Ltd	0.09
Vedanta Limited	0.08
Aditya Birla Capital Limited	0.06
6% Zee Telefilms 2022	0.04
MMI, Deposits, CBLO & Others	3.43
Birla Sun Life Mutual Fund	1.10
Cash & Cash Equivalent	2.33