

LIFE INSURANCE





PROTECTING INVESTING FINANCING ADVISING

Index	Page No.
Market Outlook	1
Fund Management Details	3
Investment Performance	4
Liquid Plus	6
Assure Fund	7
Income Advantage Fund	8
Income Advantage Guaranteed Fund	9
Protector Fund	10
Builder Fund	11
Balancer Fund	12
Enhancer Fund	13
Creator Fund	14
Magnifier Fund	15
Maximiser Fund	16
Maximiser Guaranteed Fund	17
Super 20 Fund	18
Multiplier Fund	19
Pure Equity Fund	20
Value & Momentum Fund	21
Capped Nifty Index Fund	22
Asset Allocation Fund	23
Platinum Plus II Fund	24
Platinum Plus III Fund	25
Platinum Plus IV Fund	26
Platinum Premier Fund	27
Platinum Advantage Fund	28
Foresight Single Pay Fund	29
Foresight 5 Pay Fund	30
Titanium I Fund	31
Titanium II Fund	32
Titanium III Fund	33
Pension Nourish Fund	34
Pension Growth Fund	35
Pension Enrich Fund	36
Annexure	37

Market Update

Economy Review

The key events in the month were -

Domestic Factors

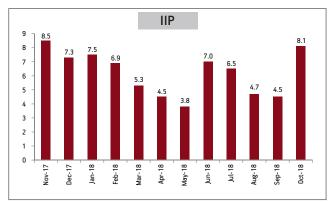
- a) Credit Growth: Credit growth for the fortnight ended 7th December'18 has improved to 15.1% from 14.9% growth in the month of November'18.
- b) PMI (Purchasing Managers Index): The Nikkei India manufacturing PMI has moderated to 53.2 in December'18 Vs 54.0 in November'18, but still indicating good inflow of new orders.
- c) Fiscal Deficit: The fiscal deficit for April-November'18 stood at Rs 7.17 tn, 114.8% of the budgeted target of Rs 6.24 tn. YTD Tax revenue up 4.6% yoy, due direct tax revenue up 16.5% while there is a shortfall in GST collection. YTD expenditure is up 9.1% yoy.
- d) GST: India cut GST rates on 23 items including TV monitors, screens, power banks etc. 7 items removes from the 28% tax bracket, leaving only 28 items that includes luxury and sin goods.
- e) RBI: In December'18 RBI governor Mr. Urjit Patel resigned and Mr. Shaktikanta Das was appointed as the new governor. The change of guard at RBI is not likely to affect monetary policy as decisions are now taken by the MPC (Monetary Policy

Global Factors

- a) FED: FED increased interest rates for the fourth time in 2018 taking the FED rate range to 2.25-2.50%. The FED also indicated 2 rate hikes in 2019 from an earlier expectation of 3.
- b) Tariff War: US trade team is expected to go to Beijing in January first week to hold talks on the ongoing tariff war indicating easing of tension.
- c) China PMI: China's manufacturing contracted for the first time in two years as its PMI dropped to 49.4 in December'18.

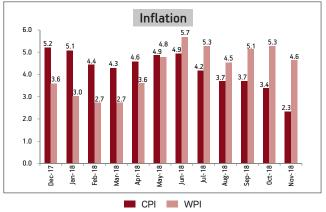
Domestic macro economic data.

On the economy front, IIP increased to 8.1% in October'18 v/s 4.5% in September'18. Apart from the low base, strong growth witnessed in infrastructure, consumer non-durables and capital goods.



Source: Tradingeconomics.com

Inflation-CPI came in at a 17-month low in November'18 at 2.3% against 3.4% in October'18. WPI came in at 4.64% in November'18 v/s 5.28% in October'18.



Source: Tradingeconomics.com

Outlook for Equities

In December, Sensex and Nifty remained flat despite concerns on global front with expected slowdown in growth in US and Chinese economies. India's macro-economics improved with crude oil falling below \$55/barrel and consequently rupee appreciated against dollar by approx 4%. In the assembly poll results for 5 states, BJP lost 3 key states (Rajasthan, Chattisgarh and Madhya Pradesh) to the Congress while Telangana went to TRS and Mizoram to MNF. Government announced additional capital of Rs 410 bn for recapitalization of PSU banks in order to pull some lenders out of PCA (Prompt Corrective Action).

FIIs were net buyers in the month of December'18. They bought around \$0.4 bn in December'18, taking the CYTD net outflow to \$4.4 bn. While, DIIs has been investing constantly, they invested \$45 mn in December'18 taking the CYTD tally to \$15.9 bn.

Sensex is trading at 18x FY20e earnings slightly above its long term average. India's economic growth is expected to remain strong. Key driver will be private consumption supported by investments in infrastructure. Credit growth will also remain strong as banks step in place of NBFCs. Liquidity issues in the credit market are being addressed by RBI on a continuous basis via OMOs. We expect earnings growth of 18% CAGR for FY19 and FY20. Investors in equity funds can continue to invest for long-term as corporate earnings are expected to revive from the current levels.

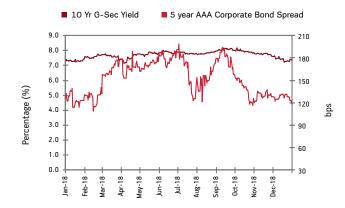


INDEX	31-Dec-18	30-Nov-18	% Change
Nifty	10862.55	10876.75	-0.13%
Sensex	36068.33	36194.30	-0.35%
BSE 100	E 100 11161.02		0.38%
Dow Jones	23327.46	25538.46	-8.66%
Nikkei	20014.77	22351.06	-10.45%
Hang Seng	lang Seng 25845.70		-2.49%
Nasdaq	6635.28	7330.54	-9.48%

Outlook for Debt

In a supportive macro environment, domestic fiscal concerns have taken centre stage for the bond market. Global bond yields have declined on growth concerns. 2 year US treasury is inverse in relation to 5 year US treasury. In the last 1 year, crude oil is down around 18% and major metals have also corrected by 20%. RBI has continued with OMO purchases and so far has conducted OMO's worth Rs 1.86 tn with January OMO calendar at Rs 500 bn. Banking system liquidity has now moved to a marginal positive of Rs 27 bn from a peak deficit of Rs 1,850 bn in December. On the supply side SDL auction calendar for Q4 disappointed by higher than anticipated borrowing schedule. Fiscal concerns were aggravated by recent news items pegging centre expenditure on farm loan waivers and direct benefit transfer to farmers to the extent of Rs 2.3 tn and upto Rs 3 tn.

Yield on the 10 year Government bond has fallen to 7.37% from 7.61% in the month of December. In the near term, we expect yields to be in the range of 7.25% to 7.50%. Corporate bond spread over G-sec is likely to be around 100 basis points.



Key Indices	31-Dec-18	30-Nov-18	% Change		
10 Year G-Sec	7.37%	7.61%	-3.26%		
5 Year G-Sec	7.19%	7.47%	-3.89%		
90 Day T Bill	6.75%	6.74%	0.15%		
364 Day T-Bill	6.92%	7.19%	-3.90%		
Call Rates	6.33%	6.36%	-0.47%		

Fund Management Details

Debt Funds	SFIN No	Fund Manager
Liquid Plus	ULIF02807/10/11BSLLIQPLUS109	Ms. Richa Sharma
Assure Fund	ULIF01008/07/05BSLIASSURE109	Ms. Richa Sharma
Income Advantage Fund	ULIF01507/08/08BSLIINCADV109	Ms. Richa Sharma
Income Advantage Guaranteed Fund	ULIF03127/08/13BSLIINADGT109	Ms. Richa Sharma

Balanced Funds	SFIN No	Fund Manager			
	Of its No	Equity	Debt		
Protector Fund	ULIF00313/03/01BSLPROTECT109	Mr. Sandeep Jain	Ms. Richa Sharma		
Builder Fund	ULIF00113/03/01BSLBUILDER109	Mr. Sandeep Jain	Ms. Richa Sharma		
Balancer Fund	ULIF00931/05/05BSLBALANCE109	Mr. Deven Sangoi	Ms. Richa Sharma		
Enhancer Fund	ULIF00213/03/01BSLENHANCE109	Mr. Deven Sangoi	Ms. Richa Sharma		
Creator Fund	ULIF00704/02/04BSLCREATOR109	Mr. Trilok Agarwal	Ms. Richa Sharma		

Equity Funds	SFIN No	Fund Manager				
		Equity	Debt			
Magnifier Fund	ULIF00826/06/04BSLIIMAGNI109	Mr. Deven Sangoi	Ms. Richa Sharma			
Maximiser Fund	ULIF01101/06/07BSLIINMAXI109	Mr. Sameer Mistry	-			
Maximiser Guaranteed Fund	ULIF03027/08/13BSLIMAXGT109	Mr. Sameer Mistry	-			
Super 20 Fund	ULIF01723/06/09BSLSUPER20109	Mr. Sameer Mistry	-			
Multiplier Fund	ULIF01217/10/07BSLINMULTI109	Mr. Bhaumik Bhatia	-			
Pure Equity Fund	ULIF02707/10/11BSLIPUREEQ109	Mr. Trilok Agarwal	-			
Value & Momentum Fund	ULIF02907/10/11BSLIVALUEM109	Mr. Deven Sangoi	-			
Capped Nifty Index Fund	ULIF03530/10/14BSLICNFIDX109	Mr. Deven Sangoi	-			

Asset allocation Fund	SFIN No	Fund Manager			
	5 1.5	Equity	Debt		
Asset Allocation Fund	ULIF03430/10/14BSLIASTALC109	Mr. Trilok Agarwal	Ms. Richa Sharma		

Pension Funds	SFIN No	Fund Manager			
Tonoron runad		Equity	Debt		
Pension Nourish Fund	ULIF00604/03/03BSLNOURISH109	Mr. Deven Sangoi	Ms. Richa Sharma		
Pension Growth Fund	ULIF00504/03/03BSLIGROWTH109	Mr. Deven Sangoi	Ms. Richa Sharma		
Pension Enrich Fund	ULIF00404/03/03BSLIENRICH109	Mr. Trilok Agarwal	Ms. Richa Sharma		

Guaranteed NAV Funds	SFIN No	Fund Manager			
	S 113	Equity	Debt		
Platinum Plus II Fund	ULIF01425/02/08BSLIIPLAT2109	Mr. Deven Sangoi	Ms. Richa Sharma		
Platinum Plus III Fund	ULIF01628/04/09BSLIIPLAT3109	Mr. Deven Sangoi	Ms. Richa Sharma		
Platinum Plus IV Fund	ULIF01816/09/09BSLIIPLAT4109	Mr. Deven Sangoi	Ms. Richa Sharma		
Platinum Premier Fund	ULIF02203/02/10BSLPLATPR1109	Mr. Deven Sangoi	Ms. Richa Sharma		
Platinum Advantage Fund	ULIF02408/09/10BSLPLATADV109	Mr. Deven Sangoi	Ms. Richa Sharma		
Foresight Single Pay Fund	ULIF02610/02/11BSLFSITSP1109	Mr. Deven Sangoi	Ms. Richa Sharma		
Foresight 5 Pay Fund	ULIF02510/02/11BSLFSIT5P1109	Mr. Deven Sangoi	Ms. Richa Sharma		
Titanium I Fund	ULIF01911/12/09BSLITITAN1109	Mr. Deven Sangoi	Ms. Richa Sharma		
Titanium II Fund	ULIF02011/12/09BSLITITAN2109	Mr. Deven Sangoi	Ms. Richa Sharma		
Titanium III Fund	ULIF02111/12/09BSLITITAN3109	Mr. Deven Sangoi	Ms. Richa Sharma		

Fund Manager		No. of Funds Managed							
rullu Mallagei	Debt Fund	Balanced Fund	Equity Fund	Asset allocation fund	Guaranteed NAV Fund	Pension Fund			
Mr. Deven Sangoi	-	2	3	-	10	2			
Mr. Sameer Mistry	-	-	3	-	-	-			
Mr. Trilok Agarwal	-	1	1	1	-	1			
Mr. Sandeep Jain	-	2	-	-	-	-			
Mr. Bhaumik Bhatia	-	-	1	-	-	-			
Ms. Richa Sharma	4	5	1	1	10	3			

Performance at a glance as on 31st December 2018

Individual Funds

Figures in percentage (%)

Returns	Period	Liquid Plus	ВМ	Assure	ВМ	Income Advantage	ВМ	Income Advantage Guarantee		ВМ
	1 month	0.62	0.55	0.83	0.87	1.63	1.32	1.56	1.38	1.29
Absolute	3 months	1.87	1.66	2.78	2.70	5.06	3.91	4.70	4.43	3.75
, 15001410	6 months	3.49	3.23	4.34	3.79	6.29	4.69	5.83	5.29	4.52
	1 Year	6.90	6.38	6.85	5.46	6.88	5.06	6.13	5.28	4.51
	2 Years	6.62	5.92	6.69	5.16	5.16	4.50	5.11	6.08	5.34
04.00	3 Years	6.88	6.04	7.28	6.29	7.77	6.48	7.17	7.97	6.96
CAGR	4 Years	7.08	6.29	7.48	6.58	7.65	6.70	7.23	7.61	6.79
	5 Years	7.41	6.63	7.89	7.11	8.84	7.74	-	9.34	8.13
	Since Inception	7.50	6.99	8.76	6.89	9.72	7.31	8.39	8.42	7.38

Returns	Period	Builder	ВМ	Balancer	вм	Enhancer	ВМ	Creator	ВМ	Magnifier	ВМ
	1 month	1.19	1.17	1.38	1.08	0.95	1.02	0.79	0.77	-0.06	0.29
Absolute	3 months	3.70	3.29	4.50	3.00	3.01	2.77	2.64	1.86	-0.40	0.08
	6 months	4.57	4.16	5.43	3.82	3.42	3.63	3.57	2.85	-0.35	1.22
	1 Year	4.50	4.11	5.47	3.61	2.59	3.40	2.46	2.50	-1.18	0.71
	2 Years	7.24	6.36	8.18	6.57	7.46	7.07	10.29	9.07	13.76	12.47
CACD	3 Years	8.77	7.37	9.12	7.26	8.35	7.45	10.04	8.18	10.99	9.12
CAGR	4 Years	8.33	6.84	8.30	6.56	7.49	6.57	8.27	6.57	8.57	6.08
	5 Years	10.45	8.48	10.64	8.35	9.60	8.51	11.70	9.13	12.81	9.76
	Since Inception	10.09	8.23	9.88	7.86	10.87	9.09	11.88	9.19	12.72	11.94

Returns	Period	Maximiser		Maximiser Guarantee		вм	Multiplier		Pure Equity	Value Momentum		Capped Nifty Index	Asset Allocation
	1 month	0.36	0.27	-0.52	-0.90	-0.38	2.29	1.85	0.87	2.47	0.27	-0.15	1.53
Absolute	3 months	0.90	-0.01	0.02	-0.45	-0.56	3.15	3.58	0.78	-2.35	-0.01	-1.93	4.06
	6 months	1.30	1.09	1.36	2.08	1.30	-2.11	-1.77	1.07	-7.16	1.08	0.98	5.15
	1 Year	-1.37	0.37	-1.02	3.48	4.57	-12.47	-14.48	-4.22	-19.06	0.36	2.47	5.84
CAGR	2 Years	15.24	12.86	14.07	15.98	13.76	15.02	9.64	14.00	3.21	12.85	14.00	11.19
	3 Years	11.45	9.28	10.69	11.37	9.34	13.62	8.30	11.63	8.30	9.28	10.50	11.91
	4 Years	8.02	5.93	7.82	8.12	5.54	13.24	7.51	10.71	5.24	5.93	-	-
	5 Years	13.42	10.00	-	12.11	9.31	21.89	14.67	16.98	14.36	10.00	-	_
	Since Inception	9.47	7.34	11.79	11.46	8.65	11.66	6.76	16.32	11.35	9.97	9.84	11.36

			05111				
Fund Name	Weightage	Index	Weightage	Index	Weightage	Index	SFIN
Liquid Plus	-	-	- 1	-	100%	Crisil Liquid Fund Index	ULIF02807/10/11BSLLIQPLUS109
Assure	-	-	100%	Crisil Short Term Bond Fund Index	-	-	ULIF01008/07/05BSLIASSURE109
Income Advantage	-	-	80%	Crisil Composite Bond Fund Index	20%	Crisil Liquid Fund Index	ULIF01507/08/08BSLIINCADV109
Income Advantage Guaranteed	-	-	-	-	-	-	ULIF03127/08/13BSLIINADGT109
Protector	10%	BSE 100	80%	Crisil Composite Bond Fund Index	10%	Crisil Liquid Fund Index	ULIF00313/03/01BSLPROTECT109
Builder	20%	BSE 100	70%	Crisil Composite Bond Fund Index	10%	Crisil Liquid Fund Index	ULIF00113/03/01BSLBUILDER109
Balancer	25%	BSE 100	65%	Crisil Composite Bond Fund Index	10%	Crisil Liquid Fund Index	ULIF00931/05/05BSLBALANCE109
Enhancer	30%	BSE 100	60%	Crisil Composite Bond Fund Index	10%	Crisil Liquid Fund Index	ULIF00213/03/01BSLENHANCE109
Creator	50%	BSE 100	40%	Crisil Composite Bond Fund Index	10%	Crisil Liquid Fund Index	ULIF00704/02/04BSLCREATOR109
Magnifier	85%	BSE 100	-	-	15%	Crisil Liquid Fund Index	ULIF00826/06/04BSLIIMAGNI109
Maximiser	90%	BSE 100	-	-	10%	Crisil Liquid Fund Index	ULIF01101/06/07BSLIINMAXI109
Maximiser Guaranteed	-	-	-	-	-	-	ULIF03027/08/13BSLIMAXGT109
Super 20	90%	BSE Sensex	-	_	10%	Crisil Liquid Fund Index	ULIF01723/06/09BSLSUPER20109
Multiplier	90%	Nifty Midcap 100	-	-	10%	Crisil Liquid Fund Index	ULIF01217/10/07BSLINMULTI109
Pure Equity	-	-	-	-	-	-	ULIF02707/10/11BSLIPUREEQ109
Value & Momentum	90%	BSE 100	-	-	10%	Crisil Liquid Fund Index	ULIF02907/10/11BSLIVALUEM109
Asset Allocation	-	-	-	-	-	-	ULIF03430/10/14BSLIASTALC109
Capped Nifty Index	-	-	-	-	-	-	ULIF03530/10/14BSLICNFIDX109

Disclaimer

This document is issued by ABSLI. While all reasonable care has been taken in preparing this document, no responsibility or liability is accepted for errors of fact or for any opinion expressed herein. This document is for information purposes only. It does not constitute any offer, recommendation or solicitation to any person to enter into any transaction or adopt any investment strategy, nor does it constitute any prediction of likely future movements in NAVs. Past performance is not necessarily indicative of future performance. We have reviewed the report, and in so far as it includes current or historical information, it is believed to be reliable though its accuracy or completeness cannot be guaranteed. Neither Aditya Birla Sun Life Insurance Company Limited, nor any person connected with it, accepts any liability arising from the use of this document. You are advised to make your own independent judgment with respect to any matter contained herein. The investment risk in investment portfolio is borne by the policyholder. The name of the funds do not in any way indicate their quality, future prospects or returns. The premium paid in unit linked life insurance policies are subject to investment risk associated with capital markets and the unit price of the units may go up or down based on the performance of investment find and factors influencing the capital market and the policyholder is responsible for his/her decisions Insurance is the subject matter of solicitation.

BEWARE OF SPURIOUS PHONE CALLS AND FICTITIOUS/FRAUDULENT OFFERS: IRDA clarifies to public that IRDA or its officials do not involve inactivities like sale of any kind of insurance or financial products nor invest premiums. IRDA does not announce any bonus. Public receiving such phone calls are requested to lodge a police complaint along with details of phone call, number.

Performance at a glance as on 31st December 2018

Guaranteed NAV Funds

Figures in percentage (%)

Returns	Period	Platinum Plus II	Platinum Plus III	Platinum Plus IV	Platinum Premier	Platinum Advantage
	1 month	0.45	0.52	0.41	0.30	0.48
Absolute	3 months	-2.16	-1.31	-0.82	0.04	0.78
	6 months	-0.57	0.09	0.61	1.21	2.03
	1 Year	1.30	1.94	2.22	2.57	2.94
	2 Years	7.17	7.49	7.59	7.90	8.41
0400	3 Years	6.75	7.07	7.22	7.11	7.36
CAGR	4 Years	5.77	5.81	5.79	5.57	5.69
	5 Years	10.03	10.15	10.29	10.30	10.75
	Since Inception	10.90	8.79	7.82	8.12	7.21

Returns	Period	Foresight - Single Pay	Foresight - 5 Pay	Titanium I	Titanium II	Titanium III
	1 month	0.43	0.39	-0.01	0.14	0.03
Absolute	3 months	1.56	1.43	-0.78	-0.80	-1.14
	6 months	2.91	2.52	0.66	0.41	0.31
	1 Year	3.44	2.99	2.04	1.68	1.84
	2 Years	9.24	7.89	8.74	8.69	9.61
0400	3 Years	8.19	7.55	7.78	7.70	8.52
CAGR	4 Years	5.94	6.02	6.40	6.24	6.75
	5 Years	10.39	9.52	10.88	10.64	10.30
	Since Inception	8.56	7.27	8.35	8.23	7.27

Pension Funds

Figures in percentage (%)

Returns	Period	Pension - Nourish	ВМ	Pension - Growth	ВМ	Pension - Enrich	вм
	1 month	1.30	1.29	1.20	1.17	0.97	0.96
Absolute	3 months	4.04	3.75	3.61	3.29	3.25	2.54
	6 months	5.29	4.52	4.95	4.16	3.97	3.44
	1 Year	5.48	4.51	5.68	4.11	2.80	3.18
	2 Years	6.11	5.34	8.01	6.36	8.63	7.57
0400	3 Years	8.00	6.96	9.48	7.37	9.68	7.64
CAGR	4 Years	7.71	6.79	8.64	6.84	8.69	6.58
	5 Years	9.45	8.13	10.59	8.48	11.47	8.67
	Since Inception	8.27	7.33	10.09	8.37	11.32	9.67

Fund Name			OFIN				
Fund Name	Weightage	Index	Weightage	Index	Weightage	Index	SFIN
Platinum Plus II	-	-	- 1	-	-	-	ULIF01425/02/08BSLIIPLAT2109
Platinum Plus III	-	-	-	-	-	-	ULIF01628/04/09BSLIIPLAT3109
Platinum Plus IV	-	-	-	-	-	-	ULIF01816/09/09BSLIIPLAT4109
Platinum Premier	-	-	-	-	-	-	ULIF02203/02/10BSLPLATPR1109
Platinum Advantage	-	-	-	-	-	-	ULIF02408/09/10BSLPLATADV109
Foresight - Single Pay	-	-	-	-	-	-	ULIF02610/02/11BSLFSITSP1109
Foresight - 5 Pay	-	-	-	-	-	-	ULIF02510/02/11BSLFSIT5P1109
Titanium I	-	-	-	-	-	-	ULIF01911/12/09BSLITITAN1109
Titanium II	-	-	-	-	-	-	ULIF02011/12/09BSLITITAN2109
Titanium III	-	-	-	-	-	-	ULIF02111/12/09BSLITITAN3109
Pension Nourish	10%	BSE 100	80%	Crisil Composite Bond Fund Index	10%	Crisil Liquid Fund Index	ULIF00604/03/03BSLNOURISH109
Pension Growth	20%	BSE 100	70%	Crisil Composite Bond Fund Index	10%	Crisil Liquid Fund Index	ULIF00504/03/03BSLIGROWTH109
Pension Enrich	35%	BSE 100	55%	Crisil Composite Bond Fund Index	10%	Crisil Liquid Fund Index	ULIF00404/03/03BSLIENRICH109

Disclaimer

This document is issued by ABSLI. While all reasonable care has been taken in preparing this document, no responsibility or liability is accepted for errors of fact or for any opinion expressed herein. This document is for information purposes only, It does not constitute any offer, recommendation or solicitation to any person to enter into any transaction or adopt any investment strategy, nor does it constitute any prediction of likely future movements in NAVs. Past performance is not necessarily indicative of future performance. We have reviewed the report, and in so far as it includes current or historical information, it is believed to be reliable though its accuracy or completeness cannot be guaranteed. Neither Aditya Birla Sun Life Insurance Company Limited, nor any person connected with it, accepts any liability arising from the use of this document. You are advised to make your own independent judgment with respect to any matter contained herein. The investment risk in investment portfolio is bome by the policyholder. The name of the funds do not in any way indicate their quality, future prospects or returns. The premium paid in unit linked life insurance policies are subject to investment risk associated with capital markets and the unit price of the units may go up or down based on the performance of investment fund and factors influencing the capital market and the policyholder is responsible for his/her decisions Insurance is the subject matter of solicitation.

BEWARE OF SPURIOUS PHONE CALLS AND FICTITIOUS/FRAJUDILENT OFFERS: IRDA clarifies to public that IRDA or its officials do not involve inactivities like sale of any kind of insurance or financial products nor invest premiums. IRDA does not announce any bonus. Public receiving such phone calls are requested to lodge a police complaint along with details of phone call, number.

Date of Inception: 09-Mar-12

OBJECTIVE: To provide superior risk-adjusted returns with low volatility at a high level of safety and liquidity through investments in high quality short term fixed income instruments - upto one year maturity.

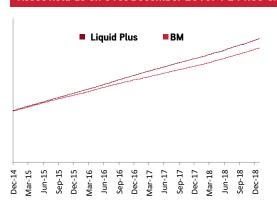
STRATEGY: Fund will invest in high quality short-term fixed income instruments – upto one year maturity. The endeavour will be to optimize returns while providing liquidity and safety with very low risk profile.

NAV as on 31st December 2018: ₹ 16.3754

BENCHMARK: Crisil Liquid Fund Index

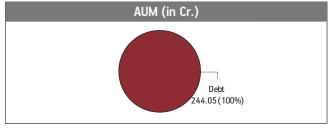
Asset held as on 31st December 2018: ₹ 244.05 Cr





Asset Alloc	ation	Rating Profile
MMI, Deposits, CBLO & Others 36.34%	G-Secs 0.97% NCD 62.69%	AA- Sovereign 11.25% 1.09% AAA 59.09%

SECURITIES	Holding
GOVERNMENT SECURITIES	0.97%
364 Days Tbill (MD 10/10/2019)	0.97%
CORPORATE DEBT	62.69%
8.90% Steel Authority of India (MD 01/05/2019) Call FR 01/05 8.12% ONGC Mangalore Petrochemicals Limited NCD	8.22%
(MD 10/06/2019)	7.21%
7.85% NABARD NCD (MD 31/05/2019)	6.13%
8.55% IRFC NCD (MD 15/01/2019) 8.35% LIC Housing Finance Ltd.NCD (MD 18/10/2019)	4.10%



CORPORATE DEBT	62.69%
8.90% Steel Authority of India (MD 01/05/2019)	•
Call FR 01/05	8.22%
8.12% ONGC Mangalore Petrochemicals Limited NCD	
(MD 10/06/2019)	7.21%
7.85% NABARD NCD (MD 31/05/2019)	6.13%
8.55% IRFC NCD (MD 15/01/2019)	4.10%
8.35% LIC Housing Finance Ltd.NCD (MD 18/10/2019)	
NCD TR 272	4.10%
7.85% Power Finance Corporation Ltd NCD	
(MD 15/04/2019)	4.09%
7.72% IRFC NCD (MD 07/06/2019) Series 128	3.88%
9.02% REC Ltd. NCD (MD 18/06/2019)	2.87%
8.93% Power Grid Corporation Of India Ltd NCD	
(MD 20/10/2019)	2.47%
7.85% HDFC Ltd NCD (MD 21/06/2019)	2.45%
Other Corporate Debt	17.17%
MMI, Deposits, CBLO & Others	36.34%



Fund Update:

The average maturity of the fund has slightly decreased at 0.45 years from 0.48 years on a MOM basis.

Liquid plus fund continues to be predominantly invested in highest rated fixed income instruments.

About The Fund Date of Inception: 12-Sep-05

OBJECTIVE: To provide capital conservation at a high level of safety and liquidity through judicious investments in high quality short-term debt.

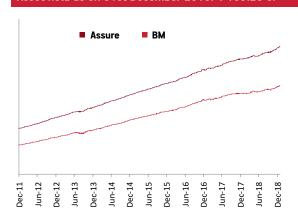
STRATEGY: To generate better return with low level of risk through investment into fixed interest securities having short-term maturity profile.

NAV as on 31st December 2018: ₹ 30.5742

BENCHMARK: Crisil Short Term Bond Fund Index

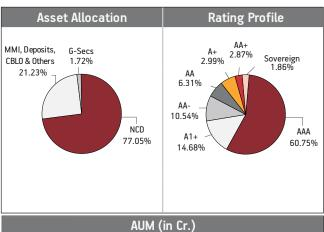
FUND MANAGER: Ms. Richa Sharma

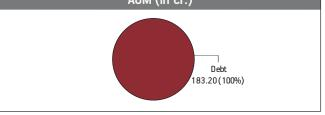
Asset held as on 31st December 2018: ₹ 183.20 Cr



SECURITIES	Holding
GOVERNMENT SECURITIES	1.72%
9.23% State Developement -Gujrat 2022 (MD 30/03/2022) 9.14% State Developement -Andhra Pradesh 2022	1.05%
(MD 25/04/2022)	0.67%

(IND 23/04/2022)	0.07 /0
CORPORATE DEBT	77.05%
8.90% Steel Authority of India (MD 01/05/2019)	
Call FR 01/05	6.81%
7.90% Nirma Ltd NCD SR III (MD 28/02/2020)	4.33%
8.12% ONGC Mangalore Petrochemicals Limited NCD	
(MD 10/06/2019)	3.82%
10.90% AU Small Finance Bank Limited NCD	
(MD 30/05/2025)	2.92%
HDB Financial Services Limited Series 124 ZCB	
MD 29/10/2021	2.87%
9.10% Fullerton India Credit Co.Ltd.NCD	
(15/12/2021) S-68 OPT-II	2.79%
9.75% U.P.Power Corp Series B (MD 20/10/20)	2.76%
8.60% ONGC Petro Additions Limited NCD	
(MD 11/03/2022)	2.76%
8.37% REC Ltd. NCD (MD 14/08/2020)	2.74%
8.40% Larsen & Toubro Ltd NCD (MD 24/09/2020)	2.74%
Other Corporate Debt	42.53%
MMI, Deposits, CBLO & Others	21.23%









Fund Update:

The average maturity of the fund has slightly increased to 1.61 years from $1.57\,\mathrm{years}$ on a MOM basis.

Assure fund continues to be predominantly invested in highest rated fixed income instruments.

About The Fund Date of Inception: 22-Aug-08

OBJECTIVE: To provide capital preservation and regular income, at a high level of safety over a medium term horizon by investing in high quality debt instruments

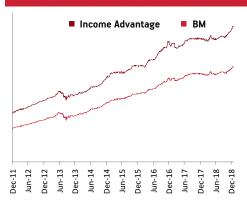
STRATEGY: To actively manage the fund by building a portfolio of fixed income instruments with medium term duration. The fund will invest in government securities, high rated corporate bonds, high quality money market instruments and other fixed income securities. The quality of the assets purchased would aim to minimize the credit risk and liquidity risk of the portfolio. The fund will maintain reasonable level of liquidity.

NAV as on 31st December 2018: ₹ 26.1474

BENCHMARK: Crisil Composite Bond Fund Index & Crisil Liquid Fund Index

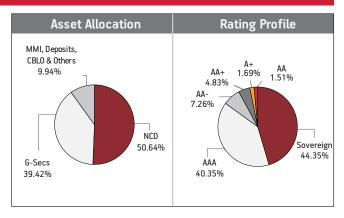
Asset held as on 31st December 2018: ₹ 661.32 Cr






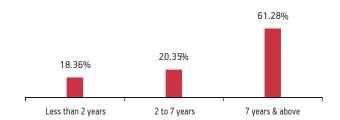
SECURITIES	Holding
GOVERNMENT SECURITIES	39.42%
7.95% GOI 2032 (28.08.2032)	9.38%
7.61% GOI 2030 (MD 09/05/2030)	5.31%
7.17% GOI 2028 (MD 08/01/2028)	5.22%
7.59% GOI 2026 (MD 11/01/2026)	4.03%
7.88% GOI 2030 (MD 19/03/2030)	3.88%
8.15% State Developement Loan-Tamilnadu 2028	
(MD 09/05/2028)	3.79%
6.79% GOI 2027 (MD 15/05/2027)	3.63%
7.59% GOI 2029 (MD 20/03/2029)	1.52%
8.18% State Developement Loan-Tamilnadu 2028	
(MD 19/12/2028)	1.07%
6.57% GOI 2033 (MD 05/12/2033)	0.69%
Other Government Securities	0.89%
CORPORATE DERT	50.64%

other government Securities	0.09%
CORPORATE DEBT	50.64%
9.05% Reliance Industries Ltd NCD (MD 17/10/2028)	6.30%
9.05 HDFC Ltd. NCD Series U-001 (MD 16/10/2028)	3.94%
8.45% IRFC NCD (MD 04/12/2028)	3.80%
LIC Housing Finance Ltd. ZCB OPT-1 (MD 25/03/2021)	3.06%
HDFC Ltd. ZCB (MD 10/05/2021) Series P-010	2.82%
10.90% AU Small Finance Bank Limited NCD	
(MD 30/05/2025)	2.43%
LIC Housing Finance Ltd. TR 363 ZCB (MD 25/02/2020)	2.32%
8.05% NTPC Ltd NCD (MD 05/05/2026)-Series 60	2.22%
9.25% Reliance Jio Infocomm Limited NCD	
(MD 16/06/2024)	1.88%
7.99% Tata Motors Fin Ltd NCD. Zero Coupon	
(7.99% XIIR) NCD	1.72%
Other Corporate Debt	20.15%
MMI, Deposits, CBLO & Others	9.94%
-	





Maturity (in years)	7.63
Yield to Maturity	8.07%
Modified Duration	5.09
Maturity Profile	:



Fund Update:

Exposure to G-secs has decreased to 39.42% from 42.39% and MMI has increased to 9.94% from 6.66% on a MOM basis.

Income Advantage fund continues to be predominantly invested in highest rated fixed income instruments.

About The Fund Date of Inception: 01-Jan-14

OBJECTIVE: To provide capital preservation and regular income, at a high level of safety over a medium term horizon by investing in high quality debt

STRATEGY: To actively manage the fund by building a portfolio of fixed income instruments with medium term duration. The fund will invest in government securities, high rated corporate bonds, high quality money market instruments and other fixed income securities. The quality of the assets purchased would aim to minimize the credit risk and liquidity risk of the portfolio. The fund will maintain reasonable level of liquidity.

NAV as on 31st December 2018: ₹ 14.9618

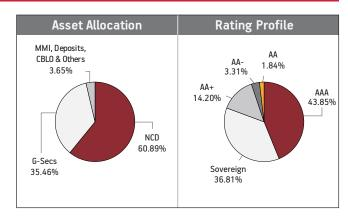
Asset held as on 31st December 2018: ₹ 167.69 Cr

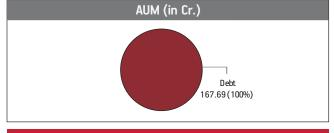
SECURITIES	Holding		
GOVERNMENT SECURITIES	35.46%		
7.95% GOI 2032 (28/08/2032) 7.35% GOI (MD 22/06/2024) 7.59% GOI 2029 (MD 20/03/2029) 7.17% GOI 2028 (MD 08/01/2028) 8.17% GOI 2044 (MD 01/12/2044) 7.61% GOI 2030 (MD 09/05/2030) 8.83% GOI 2041 (MD 12/12/2041) 8.13% GOI 2045 (MD 22/06/2045) 8.60% GOI 2028 (MD 02/06/2028) 8.18% State Developement Loan-Tamilnadu 2028 (MD 19/12/2028)	6.16% 5.98% 5.70% 3.53% 3.38% 2.99% 2.70% 1.29%		
Other Government Securities	0.64%		

CORPORATE DEBT	60.89%
7.50% Tata Motors Ltd NCD (MD 22/06/2022)	5.79%
8.51% NABARD NCD GOI (MD 19/12/2033) Series LTIF 3C	3.60%
10.90% AU Small Finance Bank Limited NCD (MD 30/05/20)	25) 3.19%
9.475% Aditya Birla Finance Ltd NCD G-8 (MD 18/03/2022)	3.08%
8.29% MTNL NCD (MD 28/11/2024) Series IV-D 2014	2.99%
7.55% Tube Investments Of India Ltd NCD (MD 20/02/2020) 2.95%
7.63% PNB Housing Finance Ltd NCD (MD 15/12/2020)	2.95%
7.89% Can Fin Homes Ltd. NCD MD (18/05/2022) Series 6	2.95%
8.12% Export Import Bank Of India NCD (MD 25/04/2031) SR-T02	2.92%
9.20% Cholamandalam Invt And Fin Co Ltd NCD	
(MD 29/03/2019)	2.39%
Other Corporate Debt	28.08%

MMI, Deposits, CBLO & Others

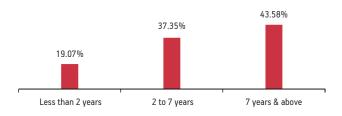
FUND MANAGER: Ms. Richa Sharma





Maturity (in years)	7.97
Yield to Maturity	8.06%
Modified Duration	4.86





Fund Update:

Exposure to G-secs has increased to 35.46% from 28.99% and MMI has decreased to 3.65% from 10.34% on a MOM basis.

Income Advantage Guaranteed fund continues to be predominantly invested in highest rated fixed income instruments.

3.65%

About The Fund Date of Inception: 22-Mar-01

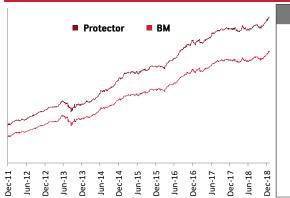
OBJECTIVE: To generate consistent returns through active management of a fixed income portfolio and focus on creating a long-term equity portfolio, which will enhance the yield of the composite portfolio with minimum risk appetite.


STRATEGY: To invest in fixed income securities with marginal exposure to equity up to 10% at low level of risk. This investment fund is suitable for those who want to preserve their capital and earn steady return on investment through higher exposure to debt securities.

NAV as on 31st December 2018: ₹ 42.1336

BENCHMARK: BSE 100, Crisil Composite Bond Fund Index & Crisil Liquid Fund Index

Asset held as on 31st December 2018: ₹ 347.45 Cr FUND MANAGER: Mr. Sandeep Jain (Equity), Ms. Richa Sharma (Debt)





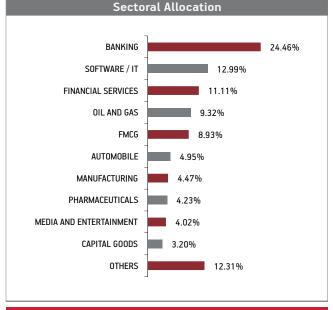
Rating Profile	
AA 2.83% 11.32% Soverei 45.996 AAA 39.86%	

SECURITIES	notaing
GOVERNMENT SECURITIES	41.69%
7.88% GOI 2030 (MD 19/03/2030) 7.59% GOI 2029 (MD 20/03/2029) 9.23% GOI 2043 (MD 23/12/2043) 7.59% GOI 2026 (MD 11/01/2026) 8.28% GOI 2027 (MD 21/09/2027) 8.24% GOI (MD 15/02/2027) 8.33% GOI 2026 (MD 09/07/2026) 7.95% GOI 2032 (28/08/2032) 8.60% GOI 2028 (MD 02/06/2028) 8.30% GOI 2042 (MD 31/12/2042)	10.34% 5.79% 3.21% 2.91% 2.27% 2.20% 1.97% 1.92% 1.55%
Other Government Securities	7.97%

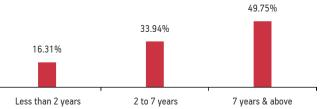
CORPORATE DEBT	46.66%
2% Tata Steel Ltd NCD (MD 23/04/2022)	4.18%
9.57% IRFC NCD (MD 31/05/2021)	2.97%
9.55% Hindalco Industries Ltd. NCD (MD 25/04/2022)	2.93%
Housing Developement Finance Corp ZCB SR-Q 013	
(MD 09/03/2020)	2.64%
8.51% India Infradebt Ltd NCD (MD 10/05/2021) SR I	2.03%
7.99% Tata Motors Fin Ltd NCD. Zero Coupon	
(7.99% XIRR) NCD	1.63%
9.25% Power Grid Corporation Ltd NCD (MD 09/03/2027)	1.51%
9.61% Power Finance Corporation Ltd (MD 29/06/2021)	1.48%
9.40% REC Ltd. NCD (MD 17/07/2021)	1.47%
8.85% Axis Bank NCD (MD 05/12/2024)	1.47%
Other Corporate Debt	24.33%
ENIITY	0 15%

EQUITY	9.15%
HDFC Bank Limited	0.94%
Reliance Industries Limited	0.77%
Housing Development Finance Corporation	0.58%
ICICI Bank Limited	0.53%
Infosys Limited	0.49%
ITC Limited	0.36%
Larsen & Toubro Limited	0.29%
Zee Entertainment Enterprises Limited	0.27%
Tata Consultancy Services Limited	0.26%
United Breweries Limited	0.22%
Other Equity	4.43%
MMI, Deposits, CBLO & Others	2.51%

Refer annexure for complete portfolio details.



Maturity (in years)	7.29
Yield to Maturity	7.96%
Modified Duration	4.63
Maturity Profile	
	49.75%
33 94%	



Fund Update:

Exposure to G-secs has increased to 41.69% from 40.53% and MMI has decreased to 2.51% from 4.18% on a MOM basis.

Protector fund continues to be predominantly invested in highest rated fixed income instruments.

Date of Inception: 22-Mar-01 **About The Fund**


OBJECTIVE: To build your capital and generate better returns at moderate level of risk, over a medium or long-term period through a balance of investment in equity and debt.

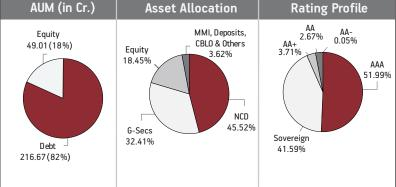
STRATEGY: To generate better return with moderate level of risk through active management of fixed income portfolio and focus on creating long term equity portfolio, which will enhance yield of composite portfolio with low level of risk appetite.

NAV as on 31st December 2018: ₹ 55.2826

BENCHMARK: BSE 100, Crisil Composite Bond Fund Index & Crisil Liquid Fund Index

Asset held as on 31st December 2018: ₹ 265.68 Cr FUND MANAGER: Mr. Sandeep Jain (Equity), Ms. Richa Sharma (Debt)





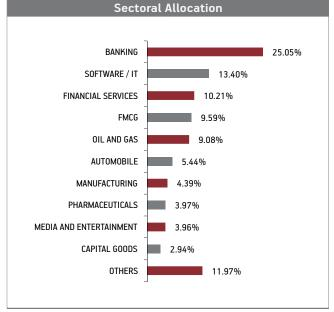
				– D	uitae	: r		- DI	VI		سمور	W. CAL	W-W1		١.
									للممير	_P ANDANAN	,				49.
						سمير	mysym	المدينية	<i>y</i>		سر	Money	صور روسان الماريان ا	W.	
					marken.	مس	_	~~	سممير	مام _م ميسو	,,,,,,				
_ ا	بمسميد	maaaaa	~~	A CHARLES	, m	سمسر		- 4							
		سمسر	~~~	A CONTRACTOR OF THE PARTY OF TH											
-11	-12	-12	-13	-13	-14	-14	-15	-15	-16	-16	-17	-17	-18	-18	216.6
Dec-11	Jun-12	Dec-12	Jun-13	Dec-13	Jun-14	Dec-14	Jun-15	Dec-15	Jun-16	Dec-16	Jun-17	Dec-17	Jun-18	Dec-18	
														_	
					S	ECU	IRIT	IES						TH	lolding

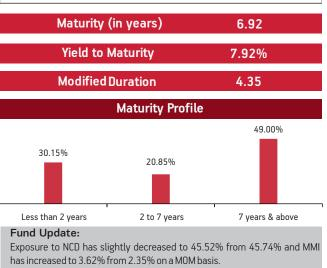
JECOMITIES	110141115
GOVERNMENT SECURITIES	32.41%
8.28% GOI 2027 (MD 21/09/2027)	6.43%
7.59% GOI 2026 (MD 11/01/2026)	5.71%
6.97% GOI 2026 (MD 06/09/2026)	5.15%
8.17% GOI 2044 (MD 01/12/2044)	4.02%
7.88% GOI 2030 (MD 19/03/2030)	3.86%
8.32% GOI (MD 02/08/2032)	3.09%
7.95% GOI 2032 (28/08/2032)	1.65%
8.30% GOI 2040 (MD 02/07/2040)	1.41%
8.08% GOI (MD 02/08/2022)	0.97%
7.80% GOI (MD 11/04/2021)	0.11%
	/ E E 00/

CURPURATE DEBT	45.52%
Housing Developement Finance Corp ZCB SR-	Q 013
(MD 09/03/2020)	4.32%
9.25% Power Grid Corporation Ltd NCD (MD 09	9/03/2027) 3.16%
9.475% Aditya Birla Finance Ltd NCD G-8 (MD	18/03/2022) 3.11%
8.65% RECL Ltd NCD (MD 15/01/2019)	3.09%
7.99% Tata Motors Fin Ltd NCD. Zero Coupon	
(7.99% XIRR) NCD	2.14%
8.50% IRFC NCD (MD 22/06/2020)	2.01%
8.85% Axis Bank NCD (MD 05/12/2024)	1.92%
8.50% NHPC Ltd NCD SR-T STRRP D (MD 14/0)	7/2022) 1.89%
8.65% India Infradebt Ltd NCD (MD 21/08/202	20) 1.89%
8.29% MTNL NCD (MD 28/11/2024) Series IV-	D 2014 1.89%
Other Corporate Debt	20.11%

EQUITY	18.45%
HDFC Bank Limited	1.88%
Reliance Industries Limited	1.52%
Housing Development Finance Corporation	1.15%
ICICI Bank Limited	1.09%
Infosys Limited	0.95%
ITC Limited	0.86%
Tata Consultancy Services Limited	0.73%
Kotak Mahindra Bank Limited	0.55%
Larsen & Toubro Limited	0.54%
Zee Entertainment Enterprises Limited	0.53%
Other Equity	8.63%
MMI, Deposits, CBLO & Others	3.62%

Refer annexure for complete portfolio details.





Builder fund continues to be predominantly invested in highest rated fixed

income instruments.

About The Fund Date of Inception: 18-Jul-05

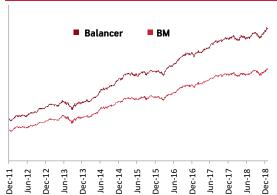
OBJECTIVE: The objective of this investment fund is to achieve value creation of the policyholder at an average risk level over medium to long-term period.

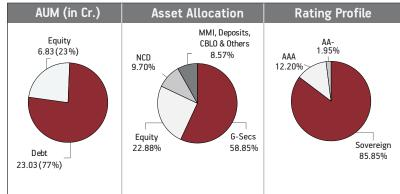
STRATEGY: The strategy is to invest predominantly in debt securities with an additional exposure to equity, maintaining medium term duration profile of the portfolio.

NAV as on 31st December 2018: ₹ 35.5615

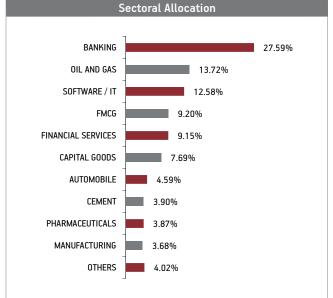
BENCHMARK: BSE 100, Crisil Composite Bond Fund Index & Crisil Liquid Fund Index

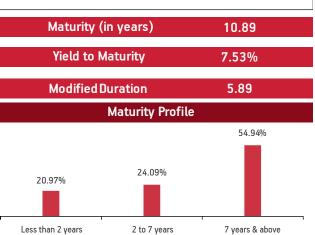
Asset held as on 31st December 2018: ₹ 29.87 Cr FUND MANAGER: Mr. Deven Sangoi (Equity), Ms. Richa Sharma (Debt)





SECURITIES	Holding
GOVERNMENT SECURITIES	58.85%
8.17% GOI 2044 (MD 01/12/2044)	8.77%
8.33% GOI 2026 (MD 09/07/2026)	7.05%
8.97% GOI 2030 (MD 05/12/2030)	6.52%
9.23% GOI 2043 (MD 23/12/2043)	5.90%
8.20% GOI (MD 15/02/2022)	5.86%
8.60% GOI 2028 (MD 02/06/2028)	5.42%
7.95% GOI 2032 (28/08/2032)	3.11%
5.64% GOI (MD 02/01/2019)	2.34%
8.32% GOI (MD 02/08/2032)	2.13%
8.30% GOI 2042 (MD 31/12/2042) Other Government Securities	1.80% 9.94%
	-1.5 1,1
CORPORATE DEBT	9.70%
9.39% Power Finance Corporation Ltd NCD (MD 27/08/2019)	3.37%
9.47% Power Grid Corporation Ltd NCD (MD 31/03/2022)	2.59%
9.35% Power Grid Corporation NCD (MD 29/08/2021)	1.72%
8.90% Steel Authority of India (MD 01/05/2019)	
Call FR 01/05	1.34%
9.36% Power Finance Corpn. Ltd. NCD (MD 01/08/2021)	0.69%
EQUITY	22.88%
HDFC Bank Limited	2.43%
Reliance Industries Limited	2.08%
Housing Development Finance Corporation	1.81%
ITC Limited	1.47%
ICICI Bank Limited	1.33%
Larsen & Toubro Limited	1.14%
Infosys Limited	1.12%
Kotak Mahindra Bank Limited	1.02%
Axis Bank Limited	0.66%
Mahindra & Mahindra Limited	0.65%
Other Equity	9.16%





Fund Update:

Exposure to equities has decreased to 22.88% from 23.06% and MMI has slightly decreased to 8.57% from 8.82% on a MOM basis.

Balancer fund continues to be predominantly invested in highest rated fixed income instruments.

Refer annexure for complete portfolio details.

MMI, Deposits, CBLO & Others

8.57%

OBJECTIVE: To grow capital through enhanced returns over a medium to long-term period through investments in equity and debt instruments, thereby providing a good balance between risk and return. This investment fund is suitable for those who want to earn higher return on investment through balanced exposure to equity and debt securities.

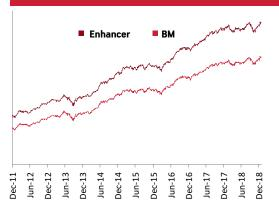
STRATEGY: To earn capital appreciation by maintaining a diversified equity portfolio and seek to earn regular returns on the fixed income portfolio by active management resulting in wealth creation for policy owners.

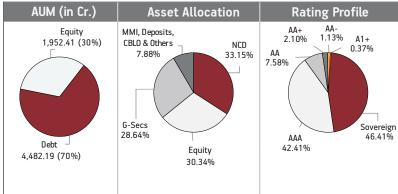
NAV as on 31st December 2018: ₹ 62.7223

BENCHMARK: BSE 100, Crisil Composite Bond Fund Index & Crisil Liquid Fund Index

Date of Inception: 22-Mar-01

Asset held as on 31st December 2018: ₹ 6434.60 Cr FUND MANAGER: Mr. Deven Sangoi (Equity), Ms. Richa Sharma (Debt)



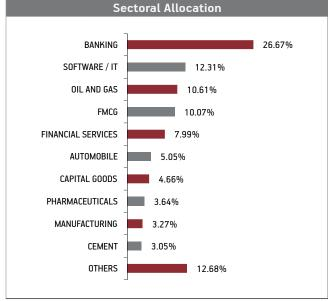


SECURITIES	Holding
GOVERNMENT SECURITIES	28.64%
9.23% GOI 2043 (MD 23/12/2043)	3.25%
8.60% GOI 2028 (MD 02/06/2028)	3.13%
9.20% GOI 2030 (MD 30/09/2030)	1.66%
8.13% GOI 2045 (MD 22/06/2045)	1.61%
7.06% GOI 2046 (MD 10/10/2046)	1.53%
7.88% GOI 2030 (MD 19/03/2030)	1.36%
6.97% GOI 2026 (MD 06/09/2026)	1.27%
7.59% GOI 2029 (MD 20/03/2029)	1.18%
8.17% GOI 2044 (MD 01/12/2044)	1.15%
8.26% GOI 2027 (MD - 02/08/2027)	0.99%
Other Government Securities	11.51%

CORPORATE DEBT	33.15%
2% Tata Steel Ltd NCD (MD 23/04/2022)	1.17%
8.90% SBI 10 Year Basel 3 Compliant Tier 2 SR 1(02/11/28	0.80%
9.55% Hindalco Industries Ltd. NCD (MD 25/04/2022)	0.76%
9.05% SBI Perpetual NCD (Call 27/01/2020) Step Up Rate 9.55	0.74%
7.23% Power Finance Corpn. Ltd. NCD (MD 05/01/2027) (SR:155)	0.58%
9.475% Aditya Birla Finance Ltd NCD G-8 (MD 18/03/2022)	0.51%
9.10% SBI Perpetual NCD Call/Step-Up 25/11/2019	0.47%
7.50% Apollo Tyres Limited Maturity 20Th Oct 2023	0.45%
9.39% Power Finance Corporation Ltd NCD (MD 27/08/2029	0.42%
Aditya Birla Fashion & Retail Ltd ZCB (MD 14/08/2021)	0.40%
Other Corporate Debt	26.84%

EQUITY	30.34%
HDFC Bank Limited	3.05%
Reliance Industries Limited	2.35%
ICICI Bank Limited	2.09%
Housing Development Finance Corporation	1.79%
ITC Limited	1.75%
Infosys Limited	1.63%
Tata Consultancy Services Limited	1.35%
Larsen & Toubro Limited	1.30%
Mahindra & Mahindra Limited	0.94%
State Bank of India	0.85%
Other Equity	13.23%
MMI, Deposits, CBLO & Others	7.88%

Refer annexure for complete portfolio details.



Maturity (in years)	9.00
Yield to Maturity	7.96%
Modified Duration	5.24



Fund Update:

Exposure to equities has slightly increased to 30.34% from 30.08% and MMI has decreased to 7.88% from 8.43% on a MOM basis.

Enhancer fund continues to be predominantly invested in highest rated fixed income instruments.

Date of Inception: 23-Feb-04

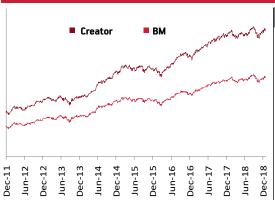
OBJECTIVE: To achieve optimum balance between growth and stability to provide long-term capital appreciation with balanced level of risk by investing in fixed income securities and high quality equity security. This fund option is for those who are willing to take average to high level of risk to earn attractive returns over a long period of time.

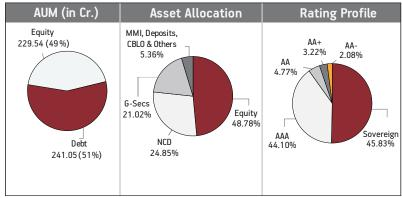
STRATEGY: To invest into fixed income securities & maintaining diversified equity portfolio along with active fund management of the policyholder's wealth in long run.

NAV as on 31st December 2018: ₹ 53.0740

BENCHMARK: BSE 100, Crisil Composite Bond Fund Index & Crisil Liquid Fund Index

Asset held as on 31st December 2018: ₹ 470.60 Cr FUND MANAGER: Mr. Trilok Agarwal (Equity), Ms. Richa Sharma (Debt)



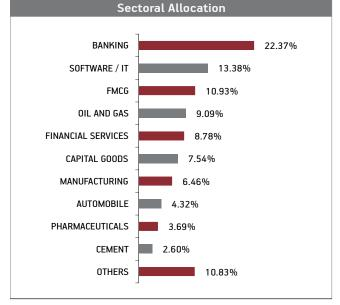


SECURITIES	Holding
GOVERNMENT SECURITIES	21.02%
9.23% GOI 2043 (MD 23/12/2043) 8.28% GOI 2027 (MD 21/09/2027) 8.33% GOI 2026 (MD 09/07/2026) 6.97% GOI 2026 (MD 06/09/2026) 7.59% GOI 2026 (MD 11/01/2026) 7.17% GOI 2028 (MD 08/01/2028) 8.60% GOI 2028 (MD 02/06/2028) 7.88% GOI 2030 (MD 19/03/2030) 8.24% GOI (MD 15/02/2027) 8.13% GOI (MD 21/09/2022)	3.93% 2.79% 2.24% 2.08% 2.04% 1.42% 1.15% 1.09% 0.91% 0.71%
Other Government Securities CORPORATE DEBT	2.66%
LUKPUKATE DEDI	24.85%

CURPURATE DEBT	24.85%
9.40% REC Ltd. NCD (MD 17/07/2021)	3.92%
8.29% MTNL NCD (MD 28/11/2024) Series IV-D 2014	2.13%
9.475% Aditya Birla Finance Ltd NCD G-8 (MD 18/03/2022)	1.54%
8.51% India Infradebt Ltd NCD (MD 10/05/2021) SR I	1.50%
8.50% Repco Home Finance Ltd NCD (MD 04/10/2019)	1.27%
7.69% BPCL Ltd NCD (MD 16/01/2023)-2018-Series I	1.25%
8.85% Axis Bank NCD (MD 05/12/2024)	1.08%
8.72% Kotak Mahindra Bank Ltd NCD (MD 14/01/2022)	1.08%
8.85% Bajaj Finance Limited NCD (MD 23/03/2021)	
(Series 159)	1.07%
8.50% NHPC Ltd NCD SR-T STRRP E (MD 14/07/2023)	1.07%
Other Corporate Debt	8.93%
EOUITY	48.78%

EQUITY	48.78%
HDFC Bank Limited	4.81%
Reliance Industries Limited	3.64%
Housing Development Finance Corporation	3.02%
ICICI Bank Limited	2.64%
ITC Limited	2.55%
Infosys Limited	2.25%
Tata Consultancy Services Limited	1.96%
Larsen & Toubro Limited	1.95%
Axis Bank Limited	1.31%
Mahindra & Mahindra Limited	1.26%
Other Equity	23.39%
MMI, Deposits, CBLO & Others	5.36%

Refer annexure for complete portfolio details.



Maturity (in years)	7.37	
Yield to Maturity	7.92%	
Modified Duration	4.50	
Maturity Drafila		



Fund Update:

Exposure to equities has slightly increased to 48.78% from 48.53% and MMI has increased to 5.36% from 4.70% on a MOM basis.

Creator fund continues to be predominantly invested in large cap stocks and maintains a well diversified portfolio with investments made across various About The Fund Date of Inception: 12-Aug-04

OBJECTIVE: To maximize wealth by actively managing a diversified equity portfolio.

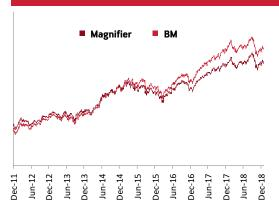
STRATEGY: To invest in high quality equity security to provide long-term capital appreciation with high level of risk. This fund is suitable for those who want to have wealth maximization over long-term period with equity market dynamics.

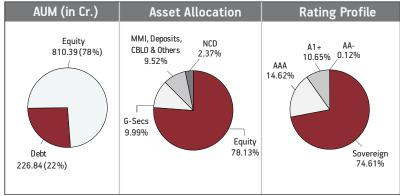
NAV as on 31st December 2018: ₹ 56.0658

BENCHMARK: BSE 100 & Crisil Liquid Fund Index

Asset held as on 31st December 2018: ₹ 1037.22 Cr

FUND MANAGER: Mr. Deven Sangoi (Equity), Ms. Richa Sharma (Debt)

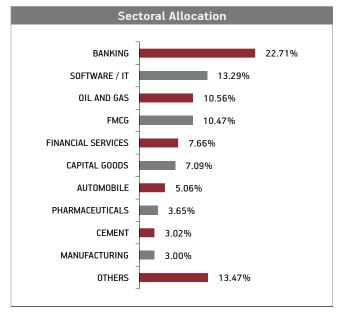




SECURITIES	Holding
GOVERNMENT SECURITIES	9.99%
182 Days Dtbill (MD 08/03/2019)	7.14%
364 Days Tbill (MD 18/07/2019)	1.86%
182 Days Tbill (MD 17/01/2019)	0.96%
5.64% GOI (MD 02/01/2019)	0.02%

CORPORATE DEBT	2.37%
8.80% RECL Ltd NCD (MD 06/10/2019)	0.97%
7.085% LIC Housing Finance Ltd NCD TR-348 Op-II	
(MD 23/04/2019)	0.43%
7.85% HDFC Ltd NCD (MD 21/06/2019)	0.29%
7.60% HDFC Ltd NCD-Series R 014 (MD 26/06/2020)	0.19%
9.63% REC Ltd. NCD (MD 05/02/2019)	0.18%
9.02% REC Ltd. NCD (MD 18/06/2019)	0.10%
National Housing Bank ZCB (MD 31/03/2019)	0.09%
9.40% HDFC Ltd NCD (MD 26/08/2019)	
Put 26/08/2016 Series M -	0.04%
9.51% LIC Housing Finance Ltd NCD (MD 24/07/2019)	0.03%
8.70% Power Finance Corpn Ltd NCD (MD 15/01/2020)	0.02%
Other Corporate Debt	0.03%

EQUITY	78.13%
HDFC Bank Limited	7.01%
Reliance Industries Limited	6.00%
ICICI Bank Limited	5.01%
ITC Limited	4.74%
Housing Development Finance Corporation	4.58%
Infosys Limited	4.19%
Larsen & Toubro Limited	3.81%
Tata Consultancy Services Limited	3.49%
Mahindra & Mahindra Limited	2.48%
Axis Bank Limited	2.13%
Other Equity	34.70%
MMI, Deposits, CBLO & Others	9.52%





Fund Update:

Exposure to equities has increased to 78.13% from 76.19% and MMI has slightly increased to 9.52% from 9.25% on a M0M basis.

Magnifier fund continues to be predominantly invested in large cap stocks and maintains a well diversified portfolio with investments made across various sectors.

Modified Duration of the Fund is 0.06.

About The Fund Date of Inception: 12-Jun-07

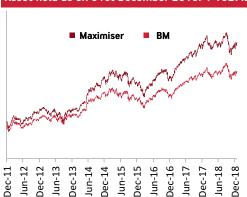
OBJECTIVE: To provide long term capital appreciation by actively managing a well-diversified equity portfolio of fundamentally strong blue chip companies. Further, the fund seeks to provide a cushion against the sudden volatility in the equities through some investments in short term money market instruments.

STRATEGY: To build and actively manage a well-diversified equity portfolio of value and growth driven stocks by following a research focused investment approach. While appreciating the high risk associated with equities, the fund would attempt to maximize the risk-return pay off for the long-term advantage of the policyholders. The fund will also explore the option of having exposure to quality mid cap stocks. The non-equity portion of the fund will be invested in good rated (P1/A1 & above) money market instruments and fixed deposits. The fund will also maintain a reasonable level of liquidity.

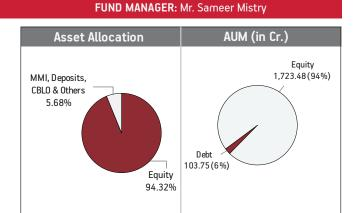
NAV as on 31st December 2018: ₹ 28.4533

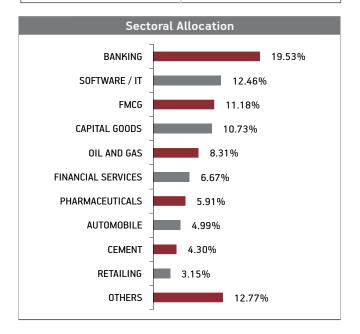
BENCHMARK: BSE 100 & Crisil Liquid Fund Index

Asset held as on 31st December 2018: ₹ 1827.22 Cr



SECURITIES	Holding
EQUITY	94.32%
HDFC Bank Limited	8.12%
Reliance Industries Limited	7.01%
Infosys Limited	4.93%
ITC Limited	4.92%
ICICI Bank Limited	4.58%
Larsen & Toubro Limited	4.52%
Housing Development Finance Corporation	3.94%
Mahindra & Mahindra Limited	3.47%
Tata Consultancy Services Limited	3.25%
Axis Bank Limited	2.77%
Other Equity	46.81%
MMI, Deposits, CBLO & Others	5.68%







Fund Update:

Exposure to equities has increased to 94.32% from 93.84% and MMI has decreased to 5.68% from 6.16% on a MOM basis.

Maximiser fund is predominantly invested in large cap stocks and maintains a well diversified portfolio with investments made across various sectors.

About The Fund Date of Inception: 01-Jan-14

OBJECTIVE: To provide long term capital appreciation by actively managing a well-diversified equity portfolio of fundamentally strong bluechip companies. Further, the fund seeks to provide a cushion against the sudden volatility in the equities through some investments in short-term money market instruments.

STRATEGY: To build and actively manage a well-diversified equity portfolio of value and growth driven stocks by following a research focused investment approach. While appreciating the high risk associated with equities, the fund would attempt to maximise the risk-return pay off for the long-term advantage of the policyholders. The fund will also explore the option of having exposure to quality mid-cap stocks. The non-equity portion of the fund will be invested in good rated (P1/A1 & above) money market instruments and fixed deposits. The fund will also maintain a reasonable level of liquidity.


2.71%

NAV as on 31st December 2018: ₹ 17.4571

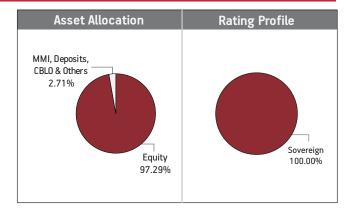
Asset held as on 31st December 2018: ₹ 7.26 Cr

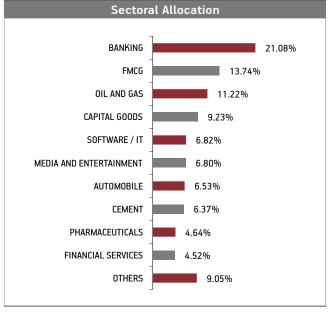
MMI, Deposits, CBLO & Others

SECURITIES	Holding
EQUITY	97.29%
HDFC Bank Limited	9.02%
Reliance Industries Limited	8.05%
ITC Limited	5.85%
Sun TV Network Limited	5.25%
ICICI Bank Limited	4.60%
Larsen & Toubro Limited	4.54%
Infosys Limited	4.27%
Housing Development Finance Corporation	4.00%
Mahindra & Mahindra Limited	3.89%
Ultratech Cement Limited	2.49%
Other Equity	45.31%

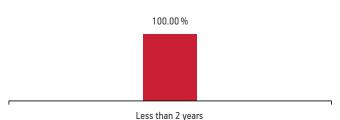


FUND MANAGER: Mr. Sameer Mistry









Fund Update:

Exposure to equities has slightly increased to 97.29% from 97.22% and MMI has slightly decreased to 2.71% from 2.78% on a M0M basis.

Maximiser Guaranteed fund is predominantly invested in large cap stocks and maintains a well diversified portfolio with investments made across various sectors.

Date of Inception: 06-Jul-09 **About The Fund**

OBJECTIVE: To generate long-term capital appreciation for policy holders by making investments in fundamentally strong and liquid large cap

STRATEGY: To build and actively manage an equity portfolio of 20 fundamentally strong large cap stocks in terms of market capitalization by following an in-depth research-focused investment approach. The fund will attempt to adequately diversify across sectors. The fund will invest in companies having financial strength, robust, efficient & visionary management, enjoying competitive advantage along with good growth prospects & adequate market liquidity. The fund will adopt a disciplined yet flexible long-term approach towards investing with a focus on generating long-term capital appreciation. The non-equity portion of the fund will be invested in high rated money market instruments and fixed deposits. The fund will also maintain reasonable level of liquidity.

NAV as on 31st December 2018: ₹ 28.0208

BENCHMARK: BSE Sensex & Crisil Liquid Fund Index

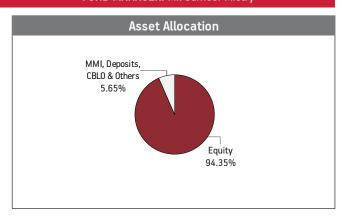
Asset held as on 31st December 2018: ₹ 944.52 Cr

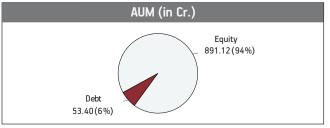
FUND MANAGER: Mr. Sameer Mistry

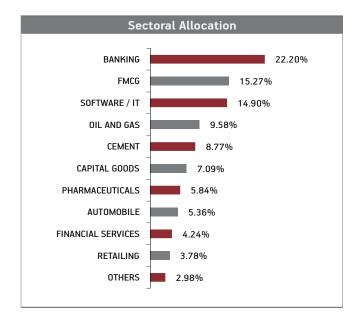


\\	*	from	and when	~~\ ~~\ ~~\	gyfrynd gyfrynd	mynd mynd	Market Market	144°	منامح سعم ويو	AND PROPERTY.	√ *'	W.	
Dec-12	Jun-13	Dec-13 -	Jun-14 -	Dec-14 -	Jun-15	Dec-15 -	Jun-16	Dec-16	Jun-17	Dec-17 -	Jun-18	Dec-18	
				S	ECU	RITI	ES					Н	oldi
					ΕQ	UITY	′					9,	4.3
		lank L ce Ind			nited								9.62 9.04

SECURITIES	Holding
EQUITY	94.35%
HDFC Bank Limited	9.62%
Reliance Industries Limited	9.04%
ITC Limited	6.97%
Infosys Limited	6.80%
Larsen & Toubro Limited	6.69%
ICICI Bank Limited	6.55%
Mahindra & Mahindra Limited	5.05%
Tata Consultancy Services Limited	4.66%
Ultratech Cement Limited	4.25%
Ambuja Cements Limited	4.02%
Other Equity	30.68%
MMI, Deposits, CBLO & Others	5.65%







Fund Update:

Exposure to equities has increased to 94.35% from 93.44% and MMI has decreased to 5.65% from 6.56% on a MOM basis.

Super 20 fund is predominantly invested in large cap stocks and maintains a concentrated portfolio.

About The Fund Date of Inception: 30-0ct-07

OBJECTIVE: To provide long-term wealth maximization by actively managing a well-diversified equity portfolio, predominantly comprising of companies whose market capitalisation is close to Rs. 1000 crores and above.

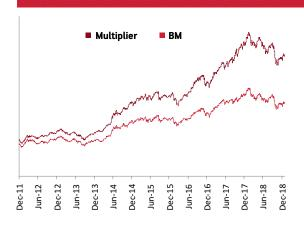
STRATEGY: To build and actively manage a well-diversified equity portfolio of value and growth driven stocks by following a research driven investment approach. The investments would be predominantly made in mid-cap stocks, with an option to invest 30% in large-cap stocks as well. While appreciating the high risk associated with equities, the fund would attempt to maximize the risk-return pay-off for the long-term advantage of the policyholders. The fund will also maintain reasonable level of liquidity.

NAV as on 31st December 2018: ₹ 34.3002

BENCHMARK: Nifty Midcap 100 & Crisil Liquid Fund Index


Asset held as on 31st December 2018: ₹ 820.94 Cr

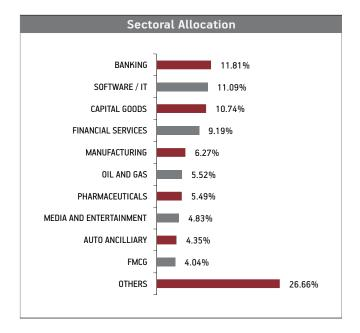




Asset Allocation
MMI, Deposits, CBL0 & Others 5.12% Equity 94.88%

SECURITIES	Holding
EQUITY	94.88%
Majesco Limited	2.98%
Crompton Greaves Consumer Electricals Limited	2.98%
Delta Corp Limited	2.84%
Future Retail Limited	2.71%
City Union Bank	2.64%
Zee Entertainment Enterprises Limited	2.55%
Container Corporation Of India Limited	2.46%
Sterlite Technologies Limited	2.44%
ICICI Bank Limited	2.32%
Exide Industries Limited	2.30%
Other Equity	68.66%
MMI Denosits CRI 0 & Others	5 1 20%





Fund Update:

Exposure to equities has increased to 94.88% from 93.31% and MMI has increased to 5.12% from 0.39% on MOM basis.

Multiplier fund is predominantly invested in high quality mid cap stocks and maintains a well diversified portfolio with investments made across various sectors.

Date of Inception: 09-Mar-12

OBJECTIVE: To provide long-term wealth creation by actively managing portfolio through investment in selective businesses. Fund will not invest in businesses that provide goods or services in gambling, lottery /contests, animal produce, liquor, tobacco, entertainment like films or hotels, banks and financial institutions.

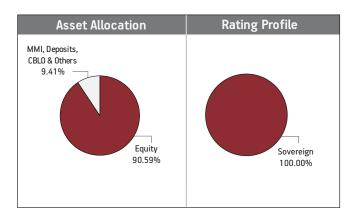
STRATEGY: To build and actively manage a well-diversified equity portfolio of value and growth driven fundamentally strong companies by following a research-focused investment approach. Equity investments in companies will be made in strict compliance with the objective of the fund. The fund will not invest in banks and financial institutions and companies whose interest income exceeds 3% of total revenues. Investment in leveraged-firms is restrained on the provision that heavily indebted companies ought to serve a considerable amount of their revenue in interest payments.

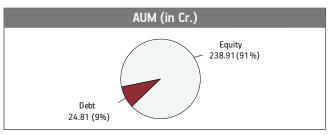
NAV as on 31st December 2018: ₹ 28.0182

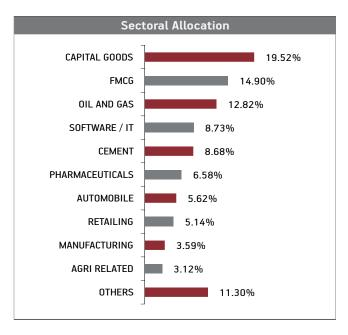
Asset held as on 31st December 2018: ₹ 263.72 Cr

FUND MANAGER: Mr. Trilok Agarwal

SECURITIES	Holding
EQUITY	90.59%
Reliance Industries Limited	6.91%
Larsen & Toubro Limited	4.68%
Marico Limited	3.25%
Mahindra & Mahindra Limited	3.17%
Ultratech Cement Limited	3.06%
Hindustan Unilever Limited	3.06%
Crompton Greaves Consumer Electricals Limited	2.93%
Asian Paints Limited	2.90%
Nestle India Limited	2.89%
Rallis India Limited	2.82%
Other Equity	54.93%
MMI, Deposits, CBLO & Others	9.41%







Fund Update:

Exposure to equities has slightly decreased to 90.59% from 90.68% and MMI has slightly increased to 9.41% from 9.32% on a M0M basis.

Pure Equity fund maintains a diversified portfolio across various sectors excluding Media, Financial and Liquor sector.

About The Fund Date of Inception: 09-Mar-12

OBJECTIVE: To provide long-term wealth maximization by managing a well-diversified equity portfolio predominantly comprising of deep value stocks with strong price and earnings momentum.

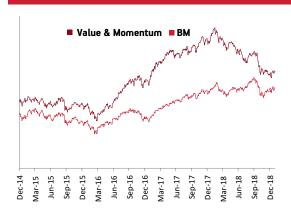
STRATEGY: To build and manage a well-diversified equity portfolio of value and momentum driven stocks by following a prudent mix of qualitative and quantitative investment factors. This strategy has outperformed the broader market indices over long-term. The fund would seek to identify companies, which have attractive business fundamentals, competent management and prospects of robust future growth and are yet available at a discount to their intrinsic value and display good momentum. The fund will also maintain reasonable levels of liquidity.

NAV as on 31st December 2018: ₹ 20.8122

BENCHMARK: BSE 100 & Crisil Liquid Fund Index

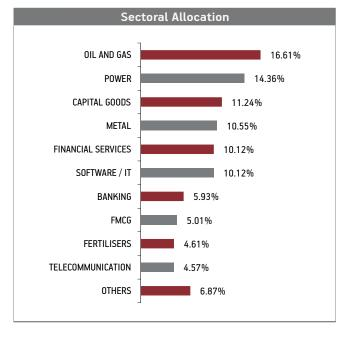
Asset held as on 31st December 2018: ₹ 314.83 Cr





Asset Allocation	AUM (in Cr.)
MMI, Deposits, G-Secs CBL0 & Others 7.82% Equity 85.90%	Equity 270.45 (86%) Debt 44.38 (14%)

SECURITIES	Holding
GOVERNMENT SECURITIES	6.27%
182 Days Dtbill (MD 08/03/2019)	6.27%
EQUITY	85.90%
Karnataka Bank Limited PTC India Limited BSE Limited NTPC Limited Oracle Financial Services Software Limited Hindustan Petroleum Corporation Limited FV10 Bajaj Corp Limited Tata Chemicals Limited Bharti Infratel Limited Infosys Limited Other Equity	5.10% 4.87% 4.71% 4.67% 4.54% 4.53% 4.31% 3.96% 3.93% 3.86% 41.43%
MMI, Deposits, CBLO & Others	7.82%





Fund Update:

Exposure to equities has increased to 85.90% from 84.44% and MMI has decreased to 7.82% from 9.07% on a MOM basis.

Value & Momentum fund is predominantly invested in quality midcap stocks complying with value criteria.

About The Fund Date of Inception: 24-Sep-15

OBJECTIVE: To provide capital appreciation by investing in a portfolio of equity shares that form part of a capped nifty Index.

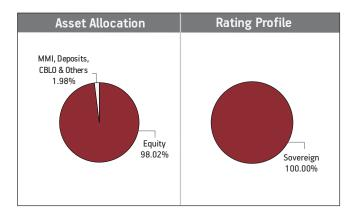
STRATEGY: To invest in all the equity shares that form part of the Capped Nifty in the same proportion as the Capped Nifty. The Capped Nifty Index will have all 50 companies that form part of Nifty index and will be rebalanced on a quarterly basis. The index composition will change with every change in the price of Nifty constituents. Rebalancing to meet the capping requirements will be done on a quarterly basis.

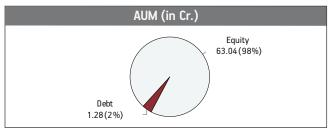
NAV as on 31st December 2018: ₹ 13.5947

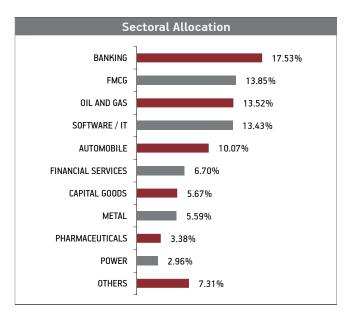
Asset held as on 31st December 2018: ₹ 64.32 Cr

SECURITIES	Holding
EQUITY	98.02%
Reliance Industries Limited	8.50%
ITC Limited	7.56%
HDFC Bank Limited	6.53%
Larsen & Toubro Limited	5.56%
Infosys Limited	5.53%
Housing Development Finance Corporation	4.62%
Tata Consultancy Services Limited	4.54%
Hindustan Unilever Limited	4.08%
ICICI Bank Limited	3.36%
Maruti Suzuki India Limited	3.11%
Other Equity	44.63%
MMI. Deposits. CBLO & Others	1 98%

FUND MANAGER: Mr. Deven Sangoi







Fund Update:

Exposure to equities has increased to 98.02% from 96.83% and MMI has decreased to 1.98% from 3.17% on a MOM basis.

Capped Nifty Index fund continues to be invested in all equity shares forming part of the nifty index.

About The Fund Date of Inception: 24-Sep-15

OBJECTIVE: To provide capital appreciation by investing in a suitable mix of cash, debt and equities. The investment strategy will involve a flexible policy for allocating assets among equities, bonds and cash.

STRATEGY: To appropriately allocate money between equity, debt and money market instruments, to take advantage of the movement of asset prices resulting from changing financial and economic conditions.

NAV as on 31st December 2018: ₹ 14.2193

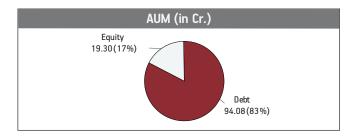
Asset held as on 31st December 2018: ₹ 113.37 Cr

FUND MANAGER: Mr. Trilok Agarwal (Equity), Ms. Richa Sharma (Debt)

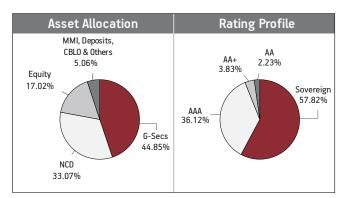
SECURITIES	Holding
GOVERNMENT SECURITIES	44.85%
7.17% GOI 2028 (MD 08/01/2028)	17.82%
6.68% GOI 2031 (MD 17/09/2031)	8.21%
8.17% GOI 2044 (MD 01/12/2044)	4.71%
9.16% State Developement -Rajasthan 2028 SPL SDL	
(MD 18/10/2)	4.69%
8.40% GOI 2024 (MD 28/07/2024)	4.62%
6.35% GOI 2020 (MD 2/01/2020)	2.80%
8.24% GOI 2033 (MD 10/11/2033)	1.03%
8.28% GOI (MD 15/02/2032)	0.78%
7.88% GOI 2030 (MD 19/03/2030)	0.18%
CORROBATE REPT	22.070/

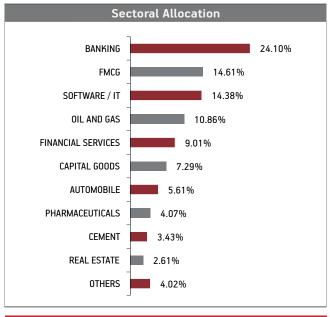
0070
33.07%
8.87%
4.49%
4.36%
3.46%
3.01%
2.74%
1.74%
1.06%
0.94%
0.89%
1.50%

EQUITY	17.02%
HDFC Bank Limited	1.86%
Reliance Industries Limited	1.36%
ICICI Bank Limited	1.00%
ITC Limited	0.91%
Housing Development Finance Corporation	0.88%
Infosys Limited	0.86%
Tata Consultancy Services Limited	0.75%
Crompton Greaves Consumer Electricals Limited	0.63%
Mahindra & Mahindra Limited	0.62%
Larsen & Toubro Limited	0.61%
Other Equity	7.53%
MMI, Deposits, CBLO & Others	5.06%

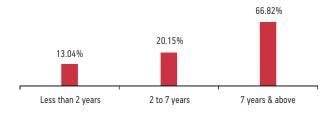


Refer annexure for complete portfolio details.









Fund Update:

Exposure to equities has slightly decreased to 17.02% from 17.79% and MMI has decreased to 5.06% from 13.95% on a MOM basis.

Asset Allocation fund continues to be predominantly invested in large cap stocks and highest rated fixed income instruments.

About The Fund Date of Inception: 08-Sep-08

OBJECTIVE: To optimize the participation in an actively managed well diversified equity portfolio of fundamentally strong blue chip companies while using debt instruments & derivatives to lock - in capital appreciations.

STRATEGY: To have an optimum mix of equities & fixed income instruments, with up to 100% exposure in both equities & fixed income assets & up to 40% in Money Market Instruments (MMI). At inception, 80%-100% of investible amount to be invested in equities with dynamic rebalancing of asset allocation thereafter. Utmost thrust to be laid on building a good quality portfolio. The fund would be managed within internal & regulatory guidelines.

0.10%

NAV as on 31st December 2018: ₹ 29.0752

Asset held as on 31st December 2018: ₹ 253.56 Cr


FUND MANAGER: Mr. D	even Sangoi (Ed	uity). Ms. Richa S	Sharma (Debt)

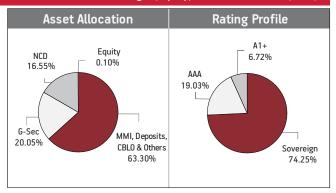
SECURITIES	Holding
GOVERNMENT SECURITIES	20.05%
91 Days DTBILL (MD 18/01/2019)	19.66%
364 Days TBL (MD 03-01-2019)	0.39%
CORPORATE DEPT	40 550/

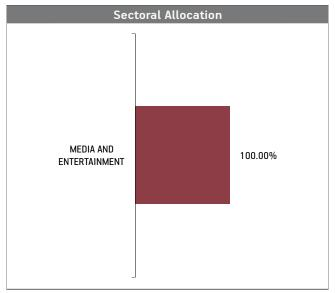
CORPORATE DEBT	16.55%
7.57% Ultratech Cement Ltd NCD (MD 13/08/2019)	3.92%
9.65% HDFC Ltd NCD (MD 19/01/2019)	2.09%
9.63% LIC Housing Finance Ltd NCD (MD 22/01/2019)	1.97%
8.85% Axis Finance Limited (MD 29/01/19)	1.97%
9.15% Larsen & Toubro Ltd NCD (MD 05/01/2019)	1.46%
9.25% Power Grid Corporation NCD (MD 26/12/2020)	1.20%
NABARD ZCB (MD 31/03/2019)	0.75%
9.63% Rural Electrification Corpn. Ltd. NCD (MD 05/02/2019) 0.75%
7.93% Power Grid Corporation NCD (MD 20/05/2019) [C]	0.67%
NABARD ZCB (MD 01/03/2019)	0.65%
Other Corporate Debt	1.10%

MMI, Deposits, CBLO & Others	63.30%
Pref Share	0.10%
6% Zee Entertainment Enterprises Ltd Cum Red Non Con	

EQUITY







Maturity (in years)	0.09	
Yield to Maturity	6.63%	
Modified Duration	0.05	
Maturity Profile		

Maturity Profile 100.00%

Less than 2 years

Fund Update:

Exposure to equities has slightly increased to 0.10% from 0.07% and MMI has increased to 63.30% from 53.57% on a MOM basis.

Platinum Plus II fund continues to be predominantly invested in large cap stocks and highest rated fixed income instruments.

About The Fund Date of Inception: 15-May-09

OBJECTIVE: To optimize the participation in an actively managed well-diversified equity portfolio of fundamentally strong blue chip companies while using debt instruments and derivatives to lock in capital appreciations. The use of derivatives will be for hedging purposes & and as approved by the IRDA.

STRATEGY: To have an optimum mix of equities & fixed income instruments, with up to 100% exposure in both equities & fixed income assets & up to 40% in Money Market Instruments (MMI). At inception, 80%-100% of investible amount to be invested in equities with dynamic rebalancing of asset allocation thereafter. Utmost thrust to be laid on building a good quality portfolio. The fund would be managed within internal & regulatory guidelines.

NAV as on 31st December 2018: ₹22.5210

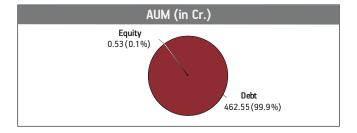
Asset held as on 31st December 2018: ₹ 463.08 Cr

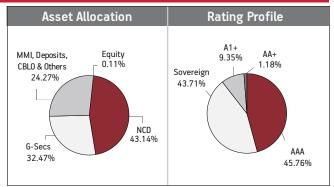
FUND MANAGER: Mr. Deven Sangoi (Equity), Ms. Richa Sharma (Debt)

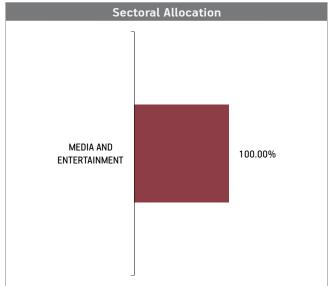
SECURITIES	Holding
GOVERNMENT SECURITIES	32.47%
182 Days DTBILL (MD 16/05/2019)	10.53%
364 Days DTBILL (MD 06/06/2019)	7.33%
364 Days TBILL (MD 23/05/2019)	5.26%
182 Days DTBILL (MD 08/03/2019)	4.27%
6.90% GOI (MD 13/07/2019)	3.44%
364 Days TBILL (MD 07/03/2019)	1.07%
5.64% GOI (MD 02/01/2019)	0.28%
7.80% GOI (MD 03/05/2020)	0.20%
6.05% GOI (MD 02/02/2019)	0.10%
CORRORATE REPT	10 4 10/

CORPORATE DEBT	43.14%
National Housing Bank ZCB (MD 31/03/2019)	5.08%
8.97% LIC Housing Finance Ltd. NCD (MD 29/10/2019)	
Put (28/1)	3.26%
8.65% NTPC Ltd NCD (MD 04/02/2019)	3.24%
7.57% Ultratech Cement Ltd NCD (MD 13/08/2019)	3.22%
NABARD ZCB (MD 01/02/2019)	2.87%
9.39% Power Finance Corporation Ltd NCD (MD 27/08/2019)	2.39%
8.85% Power Grid Corpn. Of India Ltd. NCD (MD 19/10/2019)	2.17%
8.60% IRFC Ltd NCD (MD 11/06/2019)	2.16%
8.76% Power Finance Corpn. Ltd. NCD (MD 07/11/2019)	1.95%
9.44% LIC Housing Finance Ltd NCD (MD 30/08/2019)	1.85%
Other Corporate Debt	14.95%

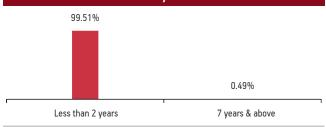
EQUITY	0.11%
6% Zee Entertainment Enterprises Ltd Cum Red Non Con Pref Share	0.11%
MMI, Deposits, CBLO & Others	24.27%







Maturity (in years)	0.43
Yield to Maturity	7.47%
Modified Duration	0.18
Maturity Profile	



Fund Update:

Exposure to equities has remain constant to 0.11% and MMI has decreased to 24.27% from 27.20% on a M0M basis.

Platinum Plus III fund continues to be predominantly invested in large cap stocks and highest rated fixed income instruments.

About The Fund Date of Inception: 15-Sep-09

OBJECTIVE: To optimize the participation in an actively managed well diversified equity portfolio of fundamentally strong blue chip companies while using debt instruments & derivatives to lock-in capital appreciations

STRATEGY: To have an optimum mix of equities & fixed income instruments, with up to 100% exposure in both equities & fixed income assets & up to 40% in Money Market Instruments (MMI). At inception, 80%-100% of investible amount to be invested in equities with dynamic rebalancing of asset allocation thereafter. Utmost thrust to be laid on building a good quality portfolio. The fund would be managed within internal & regulatory guidelines.

NAV as on 31st December 2018: ₹ 20.1414

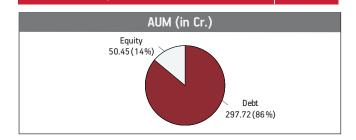
Asset held as on 31st December 2018: ₹ 348.17 Cr

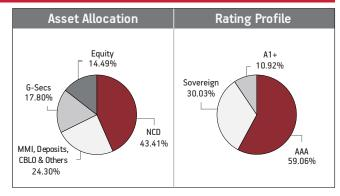
FUND MANAGER: Mr. Deven Sangoi (Equity), Ms. Richa Sharma (Debt)

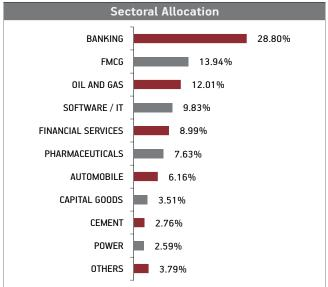
SECURITIES	Holding
GOVERNMENT SECURITIES	17.80%
364 Days DTBILL (MD 06/09/2019) 364 Days DTBILL (MD 31/10/2019) 364 Days TBILL(MD 13/09/2019) 8.19% GOI 2020 (MD 16/01/2020)	6.84% 6.77% 2.74% 1.46%

CORPORATE DEBT	43.41%
9.32% Power Finance Corporation Ltd (MD 17/09/2019)	5.66%
9.05% Petronet LNG Ltd NCD (MD 28/10/2019)	5.48%
9.40% HDFC Ltd NCD (MD 26/08/2019)	
Put 26/08/2016 Series M -	4.36%
8.93% Power Grid Corporation Of India Ltd NCD	
(MD 20/10/2019)	4.33%
8.68% Grasim Industries Ltd. NCD (MD 02/02/2020)	3.55%
9.04% REC Ltd. NCD (MD 12/10/2019)	3.09%
8.37% NABARD NCD (MD 22/06/2020) 16C	2.88%
6.91% NHPC Ltd NCD (MD 15/09/2019) W1	2.85%
8.68% LIC Housing Finance Ltd. NCD (MD 30/03/2020)	2.60%
8.49% NHPC Ltd NCD (MD 26/11/2019) (SR S1)	1.44%
Other Corporate Debt	7.18%

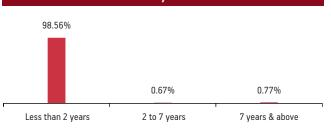
EQUITY	14.49%
HDFC Bank Limited	1.32%
Reliance Industries Limited	1.32%
Housing Development Finance Corporation	1.11%
ICICI Bank Limited	1.08%
ITC Limited	0.94%
Infosys Limited	0.72%
Tata Consultancy Services Limited	0.71%
Dr Reddy Laboratories	0.70%
Hindustan Unilever Limited	0.59%
Larsen & Toubro Limited	0.51%
Other Equity	5.50%
MMI, Deposits, CBLO & Others	24.30%







Maturity (in years)	0.87
Yield to Maturity	7.91%
Modified Duration	0.52
Maturity Profile	



Fund Update:

Exposure to equities has slightly decreased to 14.49% from 14.57% and MMI has increased to 24.30% from 18.73% on a M0M basis.

Platinum Plus IV fund is continues to be predominantly invested in large cap stocks and highest rated fixed income instruments.

About The Fund Date of Inception: 15-Feb-10

OBJECTIVE: To optimise the participation in an actively managed well-diversified equity portfolio of fundamentally strong blue chip companies while using debt instruments and derivatives to lock-in capital appreciations. The use of derivatives will be for hedging purposes only and as approved by the IRDA.

STRATEGY: To dynamically manage the allocation between equities and fixed income instruments, while using derivatives when necessary and for hedging purposes only. The equity investment strategy will revolve around building and actively managing a well-diversified equity portfolio of value & growth driven fundamentally strong blue chip companies by following a research-focused investment approach. On the fixed income side, investments will be made in government securities, high rated corporate bonds and money market instruments.

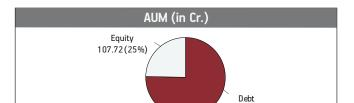
NAV as on 31st December 2018: ₹ 20.0018

Asset held as on 31st December 2018: ₹ 426.85 Cr

SECURITIES	Holding
GOVERNMENT SECURITIES	11.57%
6.65% GOI 2020 (MD 09/04/2020)	5.84%
6.35% GOI 2020 (MD 2/01/2020)	2.64%
7.80% GOI (MD 03/05/2020)	1.53%
8.19% GOI 2020 (MD 16/01/2020)	1.07%
8.15% GOI 2022 (MD 11/06/2022)	0.49%

CORPORATE DEBT	39.62%
HDFC Ltd. ZCB (MD 15/01/2020) Series N-003	6.57%
8.18% NABARD NCD (MD 10/02/2020)	5.85%
8.37% NABARD NCD (MD 22/06/2020) 16C	4.03%
8.68% Grasim Industries Ltd. NCD (MD 02/02/2020)	3.88%
8.68% LIC Housing Finance Ltd. NCD (MD 30/03/2020)	3.62%
8.65% Larsen & Tubro Ltd. Reset 8.95% (MD 26/05/2020)	3.54%
7.93% Power Grid Corporation NCD (MD 20/05/2020) [D]	3.50%
9.30% PGC Of India Ltd. NCD (MD 28/06/2020)	2.37%
Rural Electrification Corpn Ltd ZCB (MD 15/12/2020)	1.38%
8.78% NTPC Ltd NCD (MD 09/03/2020)	1.18%
Other Corporate Debt	3.68%

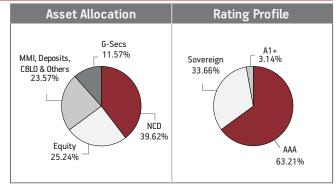
EQUITY	25.24%
Reliance Industries Limited	2.44%
HDFC Bank Limited	2.37%
Housing Development Finance Corporation	1.99%
ICICI Bank Limited	1.94%
ITC Limited	1.68%
Infosys Limited	1.35%
Tata Consultancy Services Limited	1.28%
State Bank of India	1.06%
Larsen & Toubro Limited	0.92%
Hindustan Unilever Limited	0.87%
Other Equity	9.35%

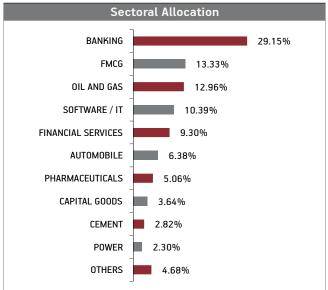


319.13 (75%)

MMI, Deposits, CBLO & Others

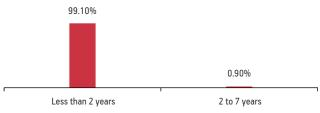
FUND MANAGER: Mr. Deven Sangoi (Equity), Ms. Richa Sharma (Debt)





Maturity (in years)	1.08
Yield to Maturity	7.72%
Modified Duration	0.88

Maturity Profile



Fund Update:

Exposure to equities has slightly increased to 25.24% from 25.23% and MMI has decreased to 23.57% from 25.14% on a MOM basis.

Platinum Premier fund continues to be predominantly invested in large cap stocks and highest rated fixed income instruments.

Refer annexure for complete portfolio details.

23.57%

Date of Inception: 20-Sep-10

OBJECTIVE: To optimize the participation in an actively managed well-diversified equity portfolio of fundamentally strong blue chip companies while using debt instruments and derivatives to lock-in capital appreciations. The use of derivatives will be for hedgingpurposes only and as approved by the IPDA

STRATEGY: To dynamically manage the allocation between equities and fixed income instruments, while using derivatives when necessary and for hedging purposes only. The equity investment strategy will revolve around building and actively managing awell-diversified equity portfolio of value & growth driven fundamentally strong blue-chipcompanies by following a research-focused investment approach. On the fixed income side, investments will be made in government securities, high rated corporate bonds and money market instruments.

NAV as on 31st December 2018: ₹ 17.8071

Asset held as on 31st December 2018: ₹ 636.21 Cr

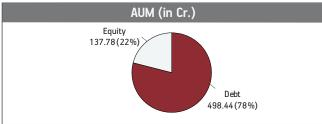
SECURITIES	Holding
GOVERNMENT SECURITIES	20.39%
8.12% GOI 2020 (MD 10/12/2020)	12.74%
8.27% GOI 2020 (MD 09/06/2020)	4.41%
7.80% GOI (MD 03/05/2020)	1.65%

8.43% State Developement - Kerala 2020 (MD 10/11/2020) 0.80% 8.42% State Developement - Andhra Pradesh 2020 (MD 25/08/2020) 0.80%

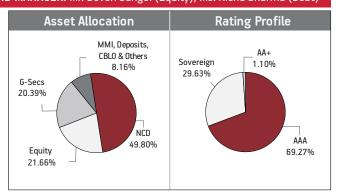
CORPORATE DEBT	49.80%
8.85% Power Grid Corpn. Of India Ltd. NCD (MD 19/10/2020)	4.17%
8.93% Power Grid Corporation Of India Ltd NCD	
(MD 20/10/2020)	3.97%
8.78% Power Finance Corpn. Ltd. NCD (MD 15/11/2020)	3.96%
8.67% LIC Housing Finance Ltd. NCD (MD 26/08/2020)	3.95%
8.40% Larsen & Toubro Ltd NCD (MD 24/09/2020)	3.94%
6.98% NABARD NCD (MD 30/09/2020) 18G	3.85%
Rural Electrification Corpn Ltd ZCB (MD 15/12/2020)	3.66%
8.35% LIC Housing Finance Ltd. NCD (MD 23/10/2020)	3.46%
7.50% ICICI Home Finance Company Ltd NCD	
(MD 26/06/2020)	3.11%
8.88% LIC Housing Finance Ltd. NCD (MD 13/10/2020)	2.38%
Other Corporate Debt	13.34%

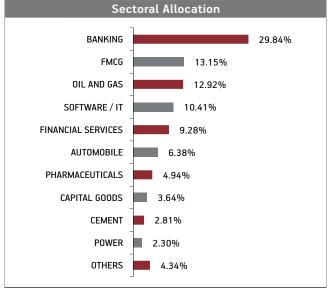
EQUITY	21.66%
Reliance Industries Limited	2.09%
HDFC Bank Limited	2.03%
Housing Development Finance Corporation	1.70%
ICICI Bank Limited	1.66%
ITC Limited	1.44%
Infosys Limited	1.16%
Tata Consultancy Services Limited	1.10%
State Bank of India	0.90%
Larsen & Toubro Limited	0.79%
Hindustan Unilever Limited	0.75%
Other Equity	8.04%

MMI, Deposits, CBLO & Others	8.16%



FUND MANAGER: Mr. Deven Sangoi (Equity), Ms. Richa Sharma (Debt)





Maturity (in years)	1.76
Yield to Maturity	7.86%
Modified Duration	1.57
M : ': D C	91



Fund Update:

Exposure to equities has slightly increased to 21.66% from 21.56% and MMI has slightly decreased to 8.16% from 8.37% on a MOM basis.

Platinum advantage fund continues to be predominantly invested in large cap stocks and highest rated fixed income instruments.

Date of Inception: 22-Feb-11

OBJECTIVE: To optimise the participation in an actively managed well-diversified equity portfolio of fundamentally strong blue chip companies while using debt instruments and derivatives to lock-in capital appreciations. The use of derivatives will be for hedging purposes only and as approved by the IPDA

STRATEGY: To dynamically manage the allocation between equities and fixed income instruments, while using derivatives when necessary and for hedging purposes only. The equity investment strategy will revolve around building and actively managing a well-diversified equity portfolio of value & growth driven fundamentally strong blue-chip companies by following a research-focused investment approach. On the fixed income side, investments will be made in government securities, high rated corporate bonds and money market instruments.

NAV as on 31st December 2018: ₹ 19.0730

Asset held as on 31st December 2018: ₹ 64.81 Cr

SECURITIES	Holding
GOVERNMENT SECURITIES	9.08%
7.80% GOI (MD 11/04/2021)	4.85%
8.79% GOI 2021 (MD 08/11/2021)	2.66%
8.66% State Developement -Andhra Pradesh 2021	
(MD 06/07/2021)	1.58%

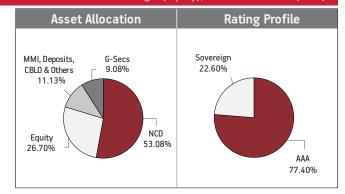
CORPORATE DEBT	53.08%
9.36% Power Finance Corpn. Ltd. NCD (MD 01/08/2021)	7.90%
8.54% NHPC Ltd NCD (MD 26/11/2021) (SR S2)	7.77%
8.44% REC Ltd. NCD (MD 04/12/2021)	7.75%
7.48% Benett Coleman & Co Ltd NCD (MD 26/04/2021)	7.59%
8.93% Power Grid Corporation Of India Ltd NCD	
(MD 20/10/2021)	7.05%
8.60% India Infradebt Ltd NCD (MD 08/01/2021) Series I	6.52%
9.57% IRFC NCD (MD 31/05/2021)	4.78%
9.15% Export Import Bank Of India NCD (MD 08/03/2021)	3.14%
8.33% NTPC Ltd NCD (MD 24/02/2021)-Series 59	0.31%
9.40% HDFC Ltd NCD (MD 26/08/2019)	
Put 26/08/2016 Series M	0.16%
Other Corporate Debt	0.11%

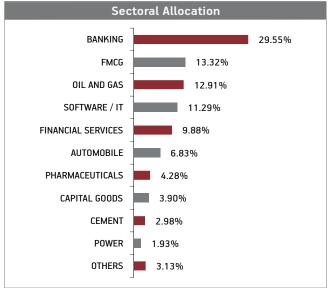
EQUITY	26.70%
Reliance Industries Limited	2.69%
HDFC Bank Limited	2.68%
Housing Development Finance Corporation	2.25%
ICICI Bank Limited	2.20%
ITC Limited	1.90%
Infosys Limited	1.57%
Tata Consultancy Services Limited	1.45%
Larsen & Toubro Limited	1.04%
Hindustan Unilever Limited	0.99%
State Bank of India	0.98%
Other Equity	8.96%

AUM (in Cr.)	
Equity 17.31 (27%) Debt 47.51 (73%)	

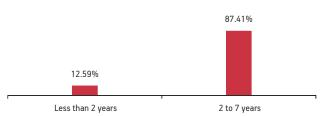
MMI, Deposits, CBLO & Others

FUND MANAGER: Mr. Deven Sangoi (Equity), Ms. Richa Sharma (Debt)





Maturity (in years)	2.32	
Yield to Maturity	7.89%	
Modified Duration	1.96	
Maturity Profile		
	87.41%	



Fund Update:

Exposure to equities has slightly decreased to 26.70% from 26.83% and MMI has slightly decreased to 11.13% from 11.28% on a MOM basis.

For esight single pay fund continues to be predominantly invested in large cap stocks and highest rated fixed income instruments.

Refer annexure for complete portfolio details.

11.13%

Date of Inception: 22-Feb-11

OBJECTIVE: To optimise the participation in an actively managed well-diversified equity portfolio of fundamentally strong blue chip companies while using debt instruments and derivatives to lock-in capital appreciations. The use of derivatives will be for hedging purposes only and as approved by the IRDA

STRATEGY: To dynamically manage the allocation between equities and fixed income instruments, while using derivatives when necessary and for hedging purposes only. The equity investment strategy will revolve around building and actively managing a well-diversified equity portfolio of value & growth driven fundamentally strong blue-chip companies by following a research-focused investment approach. On the fixed income side, investments will be made in government securities, high rated corporate bonds and money market instruments.

NAV as on 31st December 2018: ₹ 17.3633

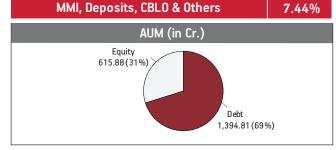
Asset held as on 31st December 2018: ₹ 2010.68 Cr

FUND MANAGER: Mr. Deven Sa	ngni (Fauity)	Ms. Richa Sha	rma (Neht)
I OND MANAGEN. MI. DEVELLOG	rigor (Equity),	IVIS. MICHA SHA	11110 (DCDL <i>)</i>

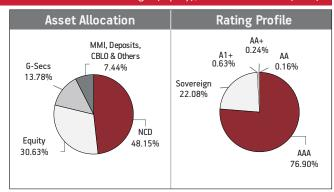
SECURITIES	Holding
GOVERNMENT SECURITIES	13.78%
8.12% GOI 2020 (MD 10/12/2020) 7.80% GOI (MD 11/04/2021) 8.79% GOI 2021 (MD 08/11/2021) 8.66% State Developement -Andhra Pradesh 2021 (MD 06/07/2021)	3.80% 2.92% 2.12%
7.94% GOI Bond 24-05-2021 6.65% Fertiliser GOI Bond 2023 (MD 29/01/2023) 8.56% State Developement -Andhra Pradesh 2021	1.13% 0.63%
(MD 10/08/2021) 7.80% GOI (MD 03/05/2020) 9.95% Food Corporation Of India NCD (MD 07/03/2022) 10.25% GOI (MD 30/05/2021) Other Government Securities	0.51% 0.35% 0.26% 0.25% 0.60%

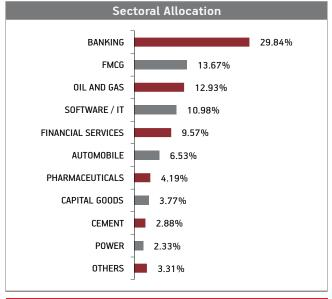
CORPORATE DEBT	48.15%
9.57% IRFC NCD (MD 31/05/2021)	4.40%
8.33% NTPC Ltd NCD (MD 24/02/2021)-Series 59	2.48%
7.48% Benett Coleman & Co Ltd NCD (MD 26/04/2021)	2.20%
8.44% REC Ltd. NCD (MD 04/12/2021)	2.00%
8.55% Power Finance Corpn. Ltd. NCD	
(09/12/2021) Series 124	1.95%
8.54% NHPC Ltd NCD (MD 26/11/2021) (SR S2)	1.75%
9.75% Larsen & Toubro Ltd NCD (MD 11/04/2022)	
Stepup Forrati	1.29%
8.38608% Indiabulls Housing Finance Ltd NCD	
(15/03/2020) SI-017	1.25%
LIC Housing Finance Ltd. ZCB Opt-1 (MD 25/03/2021)	1.23%
7.50% Power Finance Corpn. Ltd. NCD (Srs: 150 Option: A)	1.22%
Other Corporate Debt	28.37%
FUIITY	30.63%

EQUITY	30.63%
Reliance Industries Limited	3.00%
HDFC Bank Limited	2.98%
Housing Development Finance Corporation	2.50%
ICICI Bank Limited	2.45%
ITC Limited	2.10%
Infosys Limited	1.75%
Tata Consultancy Services Limited	1.61%
Larsen & Toubro Limited	1.16%
State Bank of India	1.11%
Hindustan Unilever Limited	1.09%
Other Equity	10.90%



Refer annexure for complete portfolio details.





Maturity (in years)	2.46
Yield to Maturity	7.97%
Modified Duration	2.07



Fund Update:

Exposure to equities has slightly increased to 30.63% from 30.53% and MMI has slightly decreased to 7.44% from 7.49% on a MOM basis.

For esight 5 pay fund continues to be predominantly invested in large cap stocks and highest rated fixed income instruments.

Date of Inception: 16-Dec-09

OBJECTIVE: To optimize the participation in an actively managed well-diversified equity portfolio of fundamentally strong blue chip companies which using debt instruments and derivatives to ensure capital protection after five years. The use of derivatives will be for hedging purposes only and as approved by the IRDA.

STRATEGY: To dynamically manage the allocation between equities and fixed income instruments, while using derivatives when necessary and for hedging purposes only. The equity investment strategy will revolve around building and actively managing a well-diversified equity portfolio of value & growth driven fundamentally strong blue-chip companies by following a research-focused investment approach. On the fixed income side, investments will be made in government securities, high rated corporate bonds and money market instruments.

NAV as on 31st December 2018: ₹ 20.6630

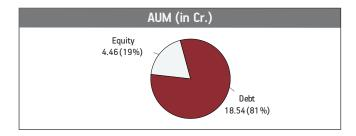
Asset held as on 31st December 2018: ₹ 23.00 Cr

SECURITIES	Holding
GOVERNMENT SECURITIES	4.50%
7.80% GOI (MD 03/05/2020)	4.50%

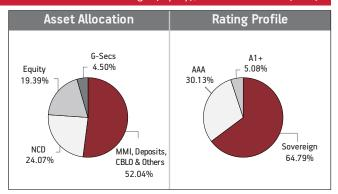
CORPORATE DEBT	24.07%
9.25% Power Grid Corporation NCD (MD 26/12/2019)	8.78%
8.70% Power Finance Corpn Ltd NCD (MD 15/01/2020)	4.81%
9.40% HDFC Ltd NCD (MD 26/08/2019) Put 26/08/2016	
Series M -	4.37%
8.76% Power Finance Corpn. Ltd. NCD (MD 07/11/2019)	3.93%
8.37% NABARD NCD (MD 22/06/2020) 16C	2.18%

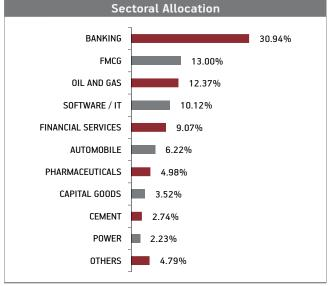
EQUITY	19.39%
Reliance Industries Limited	1.82%
HDFC Bank Limited	1.77%
ICICI Bank Limited	1.61%
Housing Development Finance Corporation	1.48%
ITC Limited	1.25%
Infosys Limited	1.01%
Tata Consultancy Services Limited	0.95%
State Bank of India	0.79%
Larsen & Toubro Limited	0.68%
Hindustan Unilever Limited	0.67%
Other Equity	7.35%

MMI, Deposits, CBLO & Others

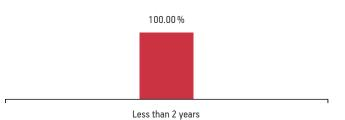


FUND MANAGER: Mr. Deven Sangoi (Equity), Ms. Richa Sharma (Debt)





Maturity (in years)	0.41	
Yield to Maturity	6.94%	
Modified Duration	0.33	
Maturity Profile		



Fund Update:

Exposure to equities has decreased to 19.39% from 37.57% and MMI has increased to 52.04% from 30.48% on a M0M basis.

Titanium I fund continues to be predominantly invested in large cap stocks and highest rated fixed income instruments.

Refer annexure for complete portfolio details.

52.04%

Date of Inception: 16-Mar-10

OBJECTIVE: To optimize the participation in an actively managed well-diversified equity portfolio of fundamentally strong blue chip companies which using debt instruments and derivatives to ensure capital protection after five years. The use of derivatives will be for hedging purposes only and as approved by the IRDA.

STRATEGY: To dynamically manage the allocation between equities and fixed income instruments, while using derivatives when necessary and for hedging purposes only. The equity investment strategy will revolve around building and actively managing a well-diversified equity portfolio of value & growth driven fundamentally strong blue-chip companies by following a research-focused investment approach. On the fixed income side, investments will be made in government securities, high rated corporate bonds and money market instruments.

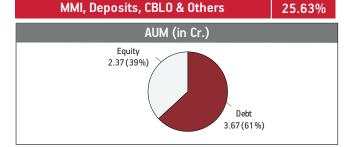
NAV as on 31st December 2018: ₹ 20.0520

Asset held as on 31st December 2018: ₹ 6.04 Cr

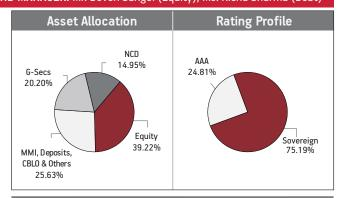
SECURITIES	Holding
GOVERNMENT SECURITIES	20.20%
8.27% GOI 2020 (MD 09/06/2020)	16.85%
7.80% GOI (MD 03/05/2020)	3.35%

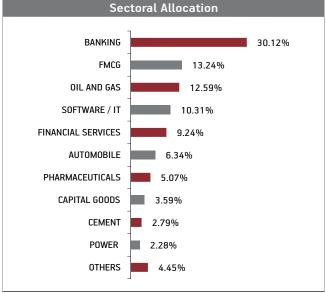
CORPORATE DEBT	14.95%
8.49% NHPC Ltd NCD (MD 26/11/2020) (SR S1)	8.31%
8.37% NABARD NCD (MD 22/06/2020) 16C	6.63%

EQUITY	39.22%
Reliance Industries Limited	3.75%
HDFC Bank Limited	3.65%
ICICI Bank Limited	3.31%
Housing Development Finance Corporation	3.05%
ITC Limited	2.58%
Infosys Limited	2.08%
Tata Consultancy Services Limited	1.96%
State Bank of India	1.63%
Larsen & Toubro Limited	1.41%
Hindustan Unilever Limited	1.37%
Other Equity	14.42%
Housing Development Finance Corporation ITC Limited Infosys Limited Tata Consultancy Services Limited State Bank of India Larsen & Toubro Limited Hindustan Unilever Limited	3.05% 2.58% 2.08% 1.96% 1.63% 1.41% 1.37%



FUND MANAGER: Mr. Deven Sangoi (Equity), Ms. Richa Sharma (Debt)





Maturity (in years)	0.90	
Yield to Maturity	6.95%	
Modified Duration	0.82	
Maturity Profile		

100.00 % Less than 2 years

Fund Update:

Exposure to equities has increased to 39.22% from 38.99% and MMI has decreased to 25.63% and from 26.38% on a MOM basis.

Titanium II fund continues to be predominantly invested in large cap stocks and highest rated fixed income instruments.

Date of Inception: 16-Jun-10

OBJECTIVE: To optimize the participation in an actively managed well-diversified equity portfolio of fundamentally strong blue chip companies which using debt instruments and derivatives to ensure capital protection after five years. The use of derivatives will be for hedging purposes only and as approved by the IRDA.

STRATEGY: To dynamically manage the allocation between equities and fixed income instruments, while using derivatives when necessary and for hedging purposes only. The equity investment strategy will revolve around building and actively managing a well-diversified equity portfolio of value & growth driven fundamentally strong blue-chip companies by following a research-focused investment approach. On the fixed income side, investments will be made in government securities, high rated corporate bonds and money market instruments.

NAV as on 31st December 2018: ₹ 18.2184

Asset held as on 31st December 2018: ₹ 3.09 Cr

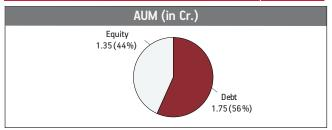
SECURITIES	Holding
GOVERNMENT SECURITIES	11.35%
8.27% GOI 2020 (MD 09/06/2020)	11.35%

	CORPORATE DEBT	13.00%
0.050/	E	0.500/

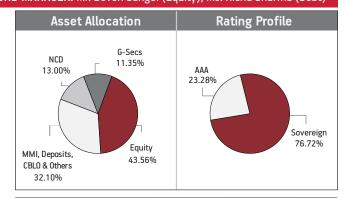
8.95% LIC Housing Finance Ltd NCD (MD 15/09/2020) 6.53% 8.37% NABARD NCD (MD 22/06/2020) 16C 6.47%

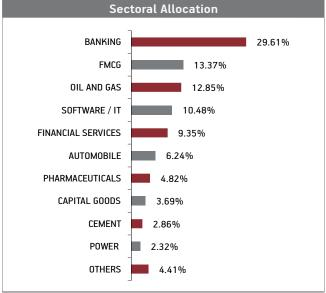
EQUITY	43.56%
Reliance Industries Limited	4.25%
HDFC Bank Limited	4.17%
ICICI Bank Limited	3.62%
Housing Development Finance Corporation	3.47%
ITC Limited	2.93%
Infosys Limited	2.35%
Tata Consultancy Services Limited	2.21%
State Bank of India	1.66%
Larsen & Toubro Limited	1.61%
Hindustan Unilever Limited	1.53%
Other Equity	15.75%
1414 D : CDI O 0 0:1	00 4004

MMI, Deposits, CBLO & Others 32.10%



FUND MANAGER: Mr. Deven Sangoi (Equity), Ms. Richa Sharma (Debt)





Maturity (in years)	0.67	
Yield to Maturity	6.82%	
Modified Duration	0.60	
Maturity Profile		

100.00%

Less than 2 years

Fund Update:

Exposure to equities has slightly decreased to 43.56% from 43.97% and MMI has increased to 32.10% from 31.66% on a M0M basis.

Titanium III fund continues to be predominantly invested in large cap stocks and highest rated fixed income instruments.

About The Fund Date of Inception: 12-Mar-03

OBJECTIVE: The objective of this Investment Fund Option is to generate consistent returns through active management of fixed income portfolio and focus on creating long-term equity portfolio, which will enhance yield of composite portfolio with minimum risk.

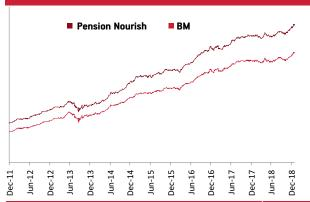
STRATEGY: To invest in fixed income securities with marginal exposure to equity up to 10% at low level of risk. This product is suitable for those who want to preserve their capital and earn steady return on investment through higher exposure to debt securities.

NAV as on 31st December 2018: ₹ 35.1379

BENCHMARK: BSE 100, Crisil Composite Bond Fund Index & Crisil Liquid Fund Index

Asset held as on 31st December 2018: ₹ 9.18 Cr

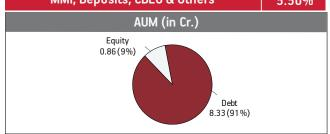
FUND MANAGER: Mr. Deven Sangoi (Equity), Ms. Richa Sharma (Debt)

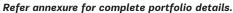


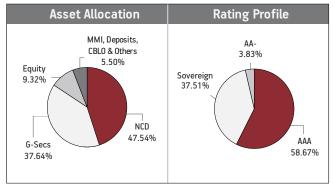
SECURITIES	Holding
GOVERNMENT SECURITIES	37.64%
8.33% GOI 2026 (MD 09/07/2026)	17.20%
8.28% GOI 2027 (MD 21/09/2027)	6.87%
9.95% Food Corporation Of India NCD (MD 07/03/2022)	5.69%
7.59% GOI 2026 (MD 11/01/2026)	4.90%
8.30% GOI 2040 (MD 02/07/2040)	2.34%
7.17% GOI 2028 (MD 08/01/2028)	0.64%

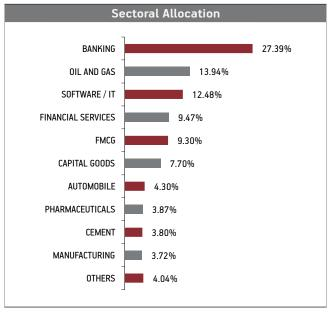
CORPORATE DEBT	47.54%
8.40% NPC Of India Ltd (D) (MD 28/11/2028) SE	9.92%
9.04% REC Ltd. NCD (MD 12/10/2019)	8.76%
8.12% ONGC Mangalore Petrochemicals Limited NCD	
(MD 10/06/2019)	7.62%
8.00% Reliance Jio Infocomm Limited NCD (MD 16/04/2023)	5.39%
9.37% Power Finance Corporation Ltd NCD (MD 19/08/2024)	4.53%
10.70% IRFC NCD (MD 11/09/2023)	3.59%
8.90% Steel Authority of India (MD 01/05/2019) Call FR 01/0	3.26%
9.15% Export Import Bank Of India NCD (MD 05/09/2022)	2.24%
9.36% Power Finance Corpn. Ltd. NCD (MD 01/08/2021)	2.23%
8.49% NTPC Ltd Bonus NCD Part Redemption MD	
(25/03/2025) (FV)	0.01%

EQUITY	9.32%
HDFC Bank Limited	0.98%
Reliance Industries Limited	0.85%
Housing Development Finance Corporation	0.74%
ITC Limited	0.59%
ICICI Bank Limited	0.54%
Larsen & Toubro Limited	0.47%
Infosys Limited	0.45%
Kotak Mahindra Bank Limited	0.41%
Axis Bank Limited	0.27%
Mahindra & Mahindra Limited	0.26%
Other Equity	3.75%
MML Denosits CBLO & Others	5 50%









Maturity (in years)	5.72	
Yield to Maturity		7.92%	
Modified [Ouration	3.93	
Maturity Profile			
25.11%	27.06%	47.83%	
Less than 2 years	2 to 7 years	7 years & above	

Fund Update:

Exposure to equities has slightly decreased to 9.32% from 9.40% and MMI has increased to 5.50% from 3.76% on a MOM basis.

Pension nourish fund continues to be predominantly invested in highest rated fixed income instruments.

About The Fund Date of Inception: 18-Mar-03

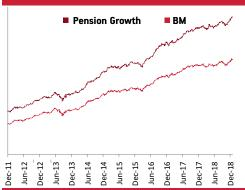
OBJECTIVE: This Investment Fund Option helps you grow your capital through enhanced returns over a medium to long term period through investments in equity and debt instruments, thereby providing a good balance between risk and return. This Investment Fund Option is suitable for those who want to earn a higher return on investment through balanced exposure to equity and debt securities.

STRATEGY: To earn capital appreciation by maintaining diversified equity portfolio and seek to earn regular return on the fixed income portfolio by active management resulting in wealth creation for policyholders.

NAV as on 31st December 2018: ₹ 45.6535

BENCHMARK: BSE 100, Crisil Composite Bond Fund Index & Crisil Liquid Fund Index

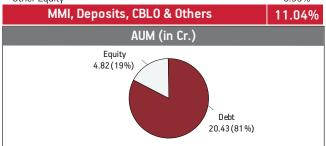
Asset held as on 31st December 2018: ₹ 25.25 Cr FUND MANAGER: Mr. Deven Sangoi (Equity), Ms. Richa Sharma (Debt)



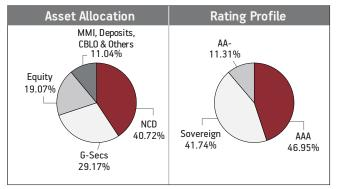
SECURITIES	Holaing
GOVERNMENT SECURITIES	29.17%
7.59% GOI 2029 (MD 20/03/2029)	8.97%
7.17% GOI 2028 (MD 08/01/2028)	6.65%
8.83% GOI 2041 (MD 12/12/2041)	4.26%
7.50% GOI 2034 (10/08/2034)	3.23%
8.24% GOI 2033 (MD 10/11/2033)	2.10%
8.28% GOI 2027 (MD 21/09/2027)	1.12%
8.30% GOI 2042 (MD 31/12/2042)	1.07%
8.83% GOI 2023 (MD 25/11/2023)	1.05%
6.01% GOI 2028 (MD 25/03/2028)	0.74%
CORPORATE DEBT	40.72%
	GOVERNMENT SECURITIES 7.59% GOI 2029 (MD 20/03/2029) 7.17% GOI 2028 (MD 08/01/2028) 8.83% GOI 2041 (MD 12/12/2041) 7.50% GOI 2034 (10/08/2034) 8.24% GOI 2033 (MD 10/11/2033) 8.28% GOI 2027 (MD 21/09/2027) 8.30% GOI 2042 (MD 31/12/2042) 8.83% GOI 2023 (MD 25/11/2023) 6.01% GOI 2028 (MD 25/03/2028)

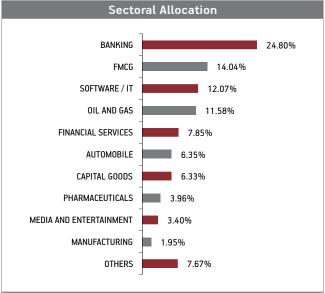
CORPORATE DEDI	40.72%
9.37% Power Finance Corporation Ltd NCD (MD 19/08/2024)	8.25%
8.90% Steel Authority of India (MD 01/05/2019)	
Call FR 01/05	7.91%
7.52% NHPC Ltd NCD SR-V2 STRRP A (MD 06/06/2023)	5.39%
HDFC Ltd. ZCB (MD 10/05/2021)Series P-010	4.92%
9.24% LIC Housing Finance Ltd NCD (MD 30/09/2024)	4.11%
8.30% REC Ltd. NCD (MD 10/04/2025)	2.37%
7.89% Can Fin Homes Ltd. NCD MD (18/05/2022) Series 6	2.35%
7.79% HDB Fin.Ser.Ltd NCD Sr-A/1/104 Op 1 (MD 14/06/2019	,
8.70% Power Finance Corporation Ltd. NCD (MD 14/05/2025)	1.20%
8.51% NABARD NCD GOI (MD 19/12/2033) Series LTIF 3C	1.20%
Other Corporate Debt	1.05%
FNIIITY	10 070/

EQUITY	19.07%
HDFC Bank Limited	1.79%
Reliance Industries Limited	1.74%
Housing Development Finance Corporation	1.29%
Infosys Limited	1.18%
Larsen & Toubro Limited	0.97%
Tata Consultancy Services Limited	0.80%
ITC Limited	0.79%
Kotak Mahindra Bank Limited	0.79%
Mahindra & Mahindra Limited	0.68%
ICICI Bank Limited	0.66%
Other Equity	8.39%
MMI Deposite CDI 0 0 Others	44 0 / 0/



Refer annexure for complete portfolio details.





Maturity (in years)	7.36
Yield to Maturity	8.14%
Modified Duration	4.61



Fund Update:

Exposure to equities has slightly decreased to 19.07% from 19.14% and MMI has decreased to 11.04% from 19.65% on a MOM basis.

Pension growth fund continues to be predominantly invested in highest rated

About The Fund Date of Inception: 12-Mar-03

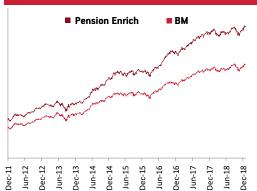
OBJECTIVE: This Investment Fund Option helps build your capital and generate better returns at moderate level of risk, over a medium or long-term period through a proper balance of investment in equity and debt.

STRATEGY: To generate better return with moderate level of risk through active management of fixed income portfolio and focus on creating a longterm equity portfolio, which will enhance yield of the composite portfolio with low level of risk.

NAV as on 31st December 2018: ₹ 54.5312

BENCHMARK: BSE 100, Crisil Composite Bond Fund Index & Crisil Liquid Fund Index

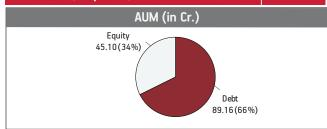
Asset held as on 31st December 2018: ₹ 134.26 Cr FUND MANAGER: Mr. Trilok Agarwal (Equity), Ms. Richa Sharma (Debt)



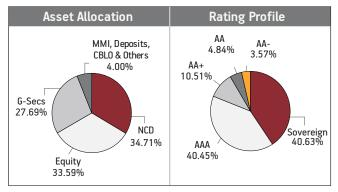
SECURITIES	Holding
GOVERNMENT SECURITIES	27.69%
8.28% GOI 2027 (MD 21/09/2027)	9.79%
7.59% GOI 2026 (MD 11/01/2026)	7.53%
8.30% GOI 2042 (MD 31/12/2042)	4.81%
9.95% Food Corporation Of India NCD (MD 07/03/2022)	2.34%
9.15% GOI 2024 (MD 14/11/2024)	1.62%
8.60% GOI 2028 (MD 02/06/2028)	1.61%

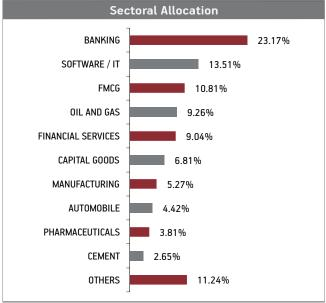
CORPORATE DEBT	34.71%
9.25% Power Grid Corporation Ltd NCD (MD 09/03/2027)	7.81%
9.20% Cholamandalam Invt And Fin Co Ltd NCD	
(MD 29/03/2019)	4.69%
8.12% Export Import Bank Of India NCD (MD 25/04/2031)	
SR-T02	3.50%
9.55% Hindalco Industries Ltd. NCD (MD 25/04/2022)	2.28%
8.90% Steel Authority of India (MD 01/05/2019)	
Call FR 01/05	2.23%
8.74% Mahindra Rural Housing Finance NCD (MD 05/08/20	,
9.37% Power Finance Corporation Ltd NCD (MD 19/08/2024	1.55%
8.51% NABARD NCD GOI (MD 19/12/2033) Series LTIF 3C	1.50%
8.40% Larsen & Toubro Ltd NCD (MD 24/09/2020)	1.49%
8.05% NTPC Ltd NCD (MD 05/05/2026)-Series 60	1.46%
Other Corporate Debt	6.33%
ENLITY	22 E00/

EQUITY	33.59%
HDFC Bank Limited	3.38%
Reliance Industries Limited	2.56%
Housing Development Finance Corporation	2.14%
ICICI Bank Limited	1.96%
ITC Limited	1.82%
Infosys Limited	1.58%
Tata Consultancy Services Limited	1.39%
Larsen & Toubro Limited	1.35%
Axis Bank Limited	0.93%
Mahindra & Mahindra Limited	0.89%
Other Equity	15.60%
MMI, Deposits, CBLO & Others	4.00%



Refer annexure for complete portfolio details.





Maturity (in years)	7.58
Yield to Maturity	8.04%
Modified Duration	4.73



Fund Update:

Exposure to equities has slightly decreased to 33.59% from 33.60% and MMI has decreased to 4.00% from 6.01% on a MOM basis.

Pension enrich fund continues to be predominantly invested in large cap stocks and highest rated fixed income instruments.

Liquid Plus Fund	
Government Securities	0.97
364 Days TBILL (MD 10/10/2019)	0.97
Corporate Debt	62.69
8.90% Steel Authority Of India (MD 01/05/2019)	
Call Fr 01/05 8.12% ONGC Mangalore Petrochemicals Limited NCD (MD	7.21
10/06/2	
7.85% NABARD NCD (MD 31/05/2019) 8.55% IRFC NCD (MD 15/01/2019)	6.13 4.10
8.35% LIC Housing Finance Ltd.NCD (MD 18/10/2019) NCD Tr 272	4.10
7.85% Power Finance Corporation Ltd NCD	4.09
(MD 15/04/2019) 7.72% IRFC NCD (MD 07/06/2019) Series 128	3.88
9.02% Rural Electrification Corpn. Ltd. NCD	
(MD 18/06/2019) 8.93% Power Grid Corporation Of India Ltd NCD	2.87
(MD 20/10/2019	
7.85% HDFC Ltd NCD (MD 21/06/2019) 9.02% Rural Electrification Corpn. Ltd. NCD	2.45
(MD 19/11/2019)	2.06
8.54% NHPC Ltd NCD (MD 26/11/2019) (SR S2)	2.05
8.65% HDB Financial Services Limited NCD (MD 12/02/2019)	2.05
7.79% HDB Fin.Ser.Ltd NCD Sr-A/1/104 Op 1 (MD 14/06/2019)	2.04
7.085%LIC Housing Finance Ltd NCD Tr-348 0p-II MD 23/04/2019)	2.04
10.50% AU Small Finance Bank Limited NCD (MD 19/04/2019)	1.81
7.8% Power Finance Corporation Ltd NCD (MD 07/06/2019)	1.63
6.91% NHPC Ltd NCD (MD 15/09/2019) W1	1.22
9.51% LIC Housing Finance Ltd NCD (MD 24/07/2019)	0.82
9.15% Larsen & Toubro Ltd NCD (MD 05/01/2019) 8.64% Power Grid NCD MD (08/07/2019)	0.82
MMI, Deposits, CBLO & Others	36.34
Reliance Industries Ltd CP (MD 01/03/2019)	5.35
NABARD CD (MD 10/12/19)	3.04
Axis Bank CD (MD 06/03/2019)	3.03
Aditya Birla Sun Life Liquid Fund - Growth	2.97
Kotak Mahindra Prime Ltd CP (MD 11/09/2019) Reliance Industries Ltd CP (MD 25/02/2019)	2.90 2.84
Fullerton India Credit Co. Ltd. CP (MD 03/05/2019)	2.00
Small Industries Development Bank Of India CD	1.99
(MD 28/05/19) Hero Fincorp Limited CP (MD 21/06/2019)	1.97
Axis Bank CD (MD 08/08/2019)	1.56
8.50% Corp Bank FD Qtr Comp (MD 15/05/2019) (Fv 1.01 Crs)	0.83
8.50% Ujjivan Small Finance Bank-Fd (MD 11/09/2019)	0.82
7.85% Dcb Bank (MD 14/08/2020)	0.82
Indiabulls Housing Finance Ltd CP (MD 14/06/2019) 9.75% State Bank Of Bikaner FD QTR Comp	0.79
(MD 21/05/2019) 9.75% State Bank Of Bikaner FD QTR Comp	0.41
(MD 27/05/2019) 8.75% Bank Of Baroda FD Comp (MD 17/09/2019)	0.41
FV (99 Lac) HDFC Liquid Fund-Growth	0.16
Cash & Cash Equivalent	4.07
'	
Assure Fund	
Assure Fund Government Securities	1.72
Assure Fund Government Securities 9.23% State Developement -Gujrat 2022 (MD 30/03/2022)	1.72
Assure Fund Government Securities 9.23% State Developement -Gujrat 2022	
Assure Fund Government Securities 9.23% State Developement -Gujrat 2022 (MD 30/03/2022) 9.14% State Developement -Andhra Pradesh 2022 (MD 25/04/2022) Corporate Debt	1.05
Assure Fund Government Securities 9.23% State Developement -Gujrat 2022 (MD 30/03/2022) 9.14% State Developement -Andhra Pradesh 2022 (MD 25/04/2022)	1.05 0.67
Assure Fund Government Securities 9.23% State Developement -Gujrat 2022 (MD 30/03/2022) 9.14% State Developement -Andhra Pradesh 2022 (MD 25/04/2022) Corporate Debt 8.90% Steel Authority 0f India (MD 01/05/2019) Call Fr 01/05 7.90% Nirma Ltd NCD SR III (MD 28/02/2020)	1.05 0.67
Assure Fund Government Securities 9.23% State Developement -Gujrat 2022 (MD 30/03/2022) 9.14% State Developement -Andhra Pradesh 2022 (MD 25/04/2022) Corporate Debt 8.90% Steel Authority Of India (MD 01/05/2019) Call Fr 01/05 7.90% Nirma Ltd NCD SR III (MD 28/02/2020) 8.12% ONGC Mangalore Petrochemicals Limited NCD	1.05 0.67 77.03 6.81
Assure Fund Government Securities 9.23% State Developement -Gujrat 2022 (MD 30/03/2022) 9.14% State Developement -Andhra Pradesh 2022 (MD 25/04/2022) Corporate Debt 8.90% Steel Authority Of India (MD 01/05/2019) Call Fr 01/05 7.90% Nirma Ltd NCD SR III (MD 28/02/2020) 8.12% ONGC Mangalore Petrochemicals Limited NCD (MD 10/06/2019) 10.90% AU Small Finance Bank Limited NCD	1.05 0.67 77.09 6.81 4.33
Assure Fund Government Securities 9.23% State Developement -Gujrat 2022 (MD 30/03/2022) 9.14% State Developement -Andhra Pradesh 2022 (MD 25/04/2022) Corporate Debt 8.90% Steel Authority Of India (MD 01/05/2019) Call Fr 01/05 7.90% Nirma Ltd NCD SR III (MD 28/02/2020) 8.12% ONGC Mangalore Petrochemicals Limited NCD (MD 10/06/2019)	1.05 0.67 77.09 6.81 4.33 3.82

S-68 Opt-II

9.75% U.P.Power Corp Series B (MD 20/10/20)	2.76
8.60% ONGC Petro Additions Limited NCD	
(MD 11/03/2022)	2.76
8.37% Rural Electrification Corpn. Ltd. NCD	2.74
(MD 14/08/2020)	2.74
8.40% Larsen & Toubro Ltd NCD (MD 24/09/2020)	2.74
8.40% Power Grid Corporation NCD (MD 27/05/2020) [B]	2.73
8.30% GAIL (India) Ltd. NCD 2015-Series-1(A)	2.73
(MD 23/02/2022)	
8.50% NHPC Ltd NCD SR-T STRRP A (MD 14/07/2019)	2.73
8.85% Axis Finance Limited (MD 29/01/19)	2.73
8.13% Power Grid Corporation NCD (MD 25/04/2020) [A]	2.72
7.48% GRUH Finance Ltd NCD (MD 10/06/19) F-013	2.72
7.60% HDFC Ltd NCD-Series R 014 (MD 26/06/2020)	2.70
7.89% Can Fin Homes Ltd. NCD MD (18/05/2022) Series 6	2.70
7.24% Rural Electrification Corpn. Ltd. NCD	2.66
(MD 21/10/2021)	2.05
7.50% Tata Motors Ltd NCD (MD 22/06/2022)	2.65
Housing Developement Finance Corp ZCB SR-Q 013 (MD 09/03/2020)	2.51
9.63% Rural Electrification Corpn. Ltd. NCD	
(MD 05/02/2019)	2.46
8.37% NABARD NCD (MD 22/06/2020) 16C	1.64
7.63% PNB Housing Finance Ltd NCD (MD 15/12/2020)	1.62
6.99% Ultratech Cement Ltd NCD (MD 24/11/2021)	1.59
HDFC Ltd. ZCB (MD 10/05/2021)Series P-010	1.36
9.00% LIC Housing Finance Ltd NCD (MD 23/11/2020)	1.11
9.75% Tata Motors Ltd NCD (MD 24/05/2020)	0.94
9.70% Power Finance Corpn. Ltd. NCD (MD 09/06/2021)	0.56
9.61% Power Finance Corporation Ltd (MD 29/06/2021)	0.56
9.60% Hindalco Industries Ltd. NCD (MD 02/08/2022)	0.56
7.8% Power Finance Corporation Ltd NCD	
	0.54
(MD 07/06/2019)	0.54
(MD 07/06/2019) MMI, Deposits, CBLO & Others	21.23
MMI, Deposits, CBLO & Others	
	21.23
MMI, Deposits, CBLO & Others Ujjivan Small Finance Bank Ltd CD (MD 15/03/2019)	21.23 5.38 4.48
MMI, Deposits, CBLO & Others Ujjivan Small Finance Bank Ltd CD (MD 15/03/2019) NABARD CD (MD 11/06/19)	21.23
MMI, Deposits, CBLO & Others Ujjivan Small Finance Bank Ltd CD (MD 15/03/2019) NABARD CD (MD 11/06/19) Small Industries Development Bank Of India CD (MD 28/05/19) 8.50% Ujjivan Small Finance Bank-Fd (MD 11/09/2019)	21.23 5.38 4.48
MMI, Deposits, CBLO & Others Ujjivan Small Finance Bank Ltd CD (MD 15/03/2019) NABARD CD (MD 11/06/19) Small Industries Development Bank Of India CD (MD 28/05/19) 8.50% Ujjivan Small Finance Bank-Fd (MD 11/09/2019) 9.75% State Bank Of Bikaner FD QTR Comp	21.23 5.38 4.48 3.70 1.09
MMI, Deposits, CBLO & Others Ujjivan Small Finance Bank Ltd CD (MD 15/03/2019) NABARD CD (MD 11/06/19) Small Industries Development Bank Of India CD (MD 28/05/19) 8.50% Ujjivan Small Finance Bank-Fd (MD 11/09/2019) 9.75% State Bank Of Bikaner FD QTR Comp (MD 23/05/2019)	21.23 5.38 4.48 3.70
MMI, Deposits, CBLO & Others Ujjivan Small Finance Bank Ltd CD (MD 15/03/2019) NABARD CD (MD 11/06/19) Small Industries Development Bank Of India CD (MD 28/05/19) 8.50% Ujjivan Small Finance Bank-Fd (MD 11/09/2019) 9.75% State Bank Of Bikaner FD QTR Comp (MD 23/05/2019) 9.75% State Bank Of Bikaner FD QTR Comp	21.23 5.38 4.48 3.70 1.09
MMI, Deposits, CBLO & Others Ujjivan Small Finance Bank Ltd CD (MD 15/03/2019) NABARD CD (MD 11/06/19) Small Industries Development Bank Of India CD (MD 28/05/19) 8.50% Ujjivan Small Finance Bank-Fd (MD 11/09/2019) 9.75% State Bank Of Bikaner FD QTR Comp (MD 23/05/2019) 9.75% State Bank Of Bikaner FD QTR Comp (MD 12/09/2019)	5.38 4.48 3.70 1.09 0.54
MMI, Deposits, CBLO & Others Ujjivan Small Finance Bank Ltd CD (MD 15/03/2019) NABARD CD (MD 11/06/19) Small Industries Development Bank Of India CD (MD 28/05/19) 8.50% Ujjivan Small Finance Bank-Fd (MD 11/09/2019) 9.75% State Bank Of Bikaner FD QTR Comp (MD 23/05/2019) 9.75% State Bank Of Bikaner FD QTR Comp (MD 12/09/2019) 9.75% State Bank Of Bikaner FD QTR Comp (MD 12/09/2019)	5.38 4.48 3.70 1.09 0.54
MMI, Deposits, CBLO & Others Ujjivan Small Finance Bank Ltd CD (MD 15/03/2019) NABARD CD (MD 11/06/19) Small Industries Development Bank Of India CD (MD 28/05/19) 8.50% Ujjivan Small Finance Bank-Fd (MD 11/09/2019) 9.75% State Bank Of Bikaner FD QTR Comp (MD 23/05/2019) 9.75% State Bank Of Bikaner FD QTR Comp (MD 12/09/2019) 9.75% State Bank Of Bikaner FD QTR Comp (MD 12/09/2019) 9.75% State Bank Of Bikaner FD QTR Comp (MD 13/02/2020)	21.23 5.38 4.48 3.70 1.09 0.54 0.54
MMI, Deposits, CBLO & Others Ujjivan Small Finance Bank Ltd CD (MD 15/03/2019) NABARD CD (MD 11/06/19) Small Industries Development Bank Of India CD (MD 28/05/19) 8.50% Ujjivan Small Finance Bank-Fd (MD 11/09/2019) 9.75% State Bank Of Bikaner FD QTR Comp (MD 23/05/2019) 9.75% State Bank Of Bikaner FD QTR Comp (MD 12/09/2019) 9.75% State Bank Of Bikaner FD QTR Comp (MD 13/08/2019) 9.75% State Bank Of Bikaner FD QTR Comp (MD 13/02/2020) HDFC Liquid Fund-Growth	21.23 5.38 4.48 3.70 1.09 0.54 0.54 0.54
MMI, Deposits, CBLO & Others Ujjivan Small Finance Bank Ltd CD (MD 15/03/2019) NABARD CD (MD 11/06/19) Small Industries Development Bank Of India CD (MD 28/05/19) 8.50% Ujjivan Small Finance Bank-Fd (MD 11/09/2019) 9.75% State Bank Of Bikaner FD QTR Comp (MD 23/05/2019) 9.75% State Bank Of Bikaner FD QTR Comp (MD 12/09/2019) 9.75% State Bank Of Bikaner FD QTR Comp (MD 12/09/2019) 9.75% State Bank Of Bikaner FD QTR Comp (MD 13/02/2020)	21.23 5.38 4.48 3.70 1.09 0.54 0.54
MMI, Deposits, CBLO & Others Ujjivan Small Finance Bank Ltd CD (MD 15/03/2019) NABARD CD (MD 11/06/19) Small Industries Development Bank Of India CD (MD 28/05/19) 8.50% Ujjivan Small Finance Bank-Fd (MD 11/09/2019) 9.75% State Bank Of Bikaner FD QTR Comp (MD 23/05/2019) 9.75% State Bank Of Bikaner FD QTR Comp (MD 12/09/2019) 9.75% State Bank Of Bikaner FD QTR Comp (MD 13/02/2020) HDFC Liquid Fund-Growth Cash & Cash Equivalent	21.23 5.38 4.48 3.70 1.09 0.54 0.54 0.54
MMI, Deposits, CBLO & Others Ujjivan Small Finance Bank Ltd CD (MD 15/03/2019) NABARD CD (MD 11/06/19) Small Industries Development Bank Of India CD (MD 28/05/19) 8.50% Ujjivan Small Finance Bank-Fd (MD 11/09/2019) 9.75% State Bank Of Bikaner FD QTR Comp (MD 23/05/2019) 9.75% State Bank Of Bikaner FD QTR Comp (MD 12/09/2019) 9.75% State Bank Of Bikaner FD QTR Comp (MD 13/08/2019) 9.75% State Bank Of Bikaner FD QTR Comp (MD 13/02/2020) HDFC Liquid Fund-Growth	21.23 5.38 4.48 3.70 1.09 0.54 0.54 0.54
MMI, Deposits, CBLO & Others Ujjivan Small Finance Bank Ltd CD (MD 15/03/2019) NABARD CD (MD 11/06/19) Small Industries Development Bank Of India CD (MD 28/05/19) 8.50% Ujjivan Small Finance Bank-Fd (MD 11/09/2019) 9.75% State Bank Of Bikaner FD QTR Comp (MD 23/05/2019) 9.75% State Bank Of Bikaner FD QTR Comp (MD 12/09/2019) 9.75% State Bank Of Bikaner FD QTR Comp (MD 13/02/2020) HDFC Liquid Fund-Growth Cash & Cash Equivalent	21.23 5.38 4.48 3.70 1.09 0.54 0.54 0.05 4.91
MMI, Deposits, CBLO & Others Ujjivan Small Finance Bank Ltd CD (MD 15/03/2019) NABARD CD (MD 11/06/19) Small Industries Development Bank Of India CD (MD 28/05/19) 8.50% Ujjivan Small Finance Bank-Fd (MD 11/09/2019) 9.75% State Bank Of Bikaner FD QTR Comp (MD 23/05/2019) 9.75% State Bank Of Bikaner FD QTR Comp (MD 12/09/2019) 9.75% State Bank Of Bikaner FD QTR Comp (MD 13/02/2020) HDFC Liquid Fund-Growth Cash & Cash Equivalent	21.23 5.38 4.48 3.70 1.09 0.54 0.54 0.54

Government Securities	39.42
7.95% GOI 2032 (28/08/2032)	9.38
7.61% GOI 2030 (MD 09/05/2030)	5.31
7.17% GOI 2028 (MD 08/01/2028)	5.22
7.59% GOI 2026 (MD 11/01/2026)	4.03
7.88% GOI 2030 (MD 19/03/2030)	3.88
8.15% State Developement Loan-Tamilnadu 2028	3.79
(MD 09/05/2028)	
6.79% GOI 2027 (MD 15/05/2027)	3.63
7.59% GOI 2029 (MD 20/03/2029)	1.52
8.18% State Developement Loan-Tamilnadu 2028	1.07
(MD 19/12/2028)	
6.57% GOI 2033 (MD 05/12/2033)	0.69
8.97% GOI 2030 (MD 05/12/2030)	0.50
8.28% GOI 2027 (MD 21/09/2027)	0.24
8.24% GOI 2033 (MD 10/11/2033)	0.14
Corporate Debt	50.64
Corporate Debt 9.05% Reliance Industries Ltd NCD (MD 17/10/2028)	50.64 6.30
·	
9.05% Reliance Industries Ltd NCD (MD 17/10/2028)	6.30
9.05% Reliance Industries Ltd NCD (MD 17/10/2028) 9.05 HDFC Ltd. NCD Series U-001 (MD 16/10/2028)	6.30 3.94
9.05% Reliance Industries Ltd NCD (MD 17/10/2028) 9.05 HDFC Ltd. NCD Series U-001 (MD 16/10/2028) 8.45% IRFC NCD (MD 04/12/2028)	6.30 3.94 3.80
9.05% Reliance Industries Ltd NCD (MD 17/10/2028) 9.05 HDFC Ltd. NCD Series U-001 (MD 16/10/2028) 8.45% IRFC NCD (MD 04/12/2028) LIC Housing Finance Ltd. ZCB 0pt-1 (MD 25/03/2021)	6.30 3.94 3.80 3.06 2.82
9.05% Reliance Industries Ltd NCD (MD 17/10/2028) 9.05 HDFC Ltd. NCD Series U-001 (MD 16/10/2028) 8.45% IRFC NCD (MD 04/12/2028) LIC Housing Finance Ltd. ZCB 0pt-1 (MD 25/03/2021) HDFC Ltd. ZCB (MD 10/05/2021)Series P-010	6.30 3.94 3.80 3.06
9.05% Reliance Industries Ltd NCD (MD 17/10/2028) 9.05 HDFC Ltd. NCD Series U-001 (MD 16/10/2028) 8.45% IRFC NCD (MD 04/12/2028) LIC Housing Finance Ltd. ZCB 0pt-1 (MD 25/03/2021) HDFC Ltd. ZCB (MD 10/05/2021)Series P-010 10.90% AU Small Finance Bank Limited NCD	6.30 3.94 3.80 3.06 2.82
9.05% Reliance Industries Ltd NCD (MD 17/10/2028) 9.05 HDFC Ltd. NCD Series U-001 (MD 16/10/2028) 8.45% IRFC NCD (MD 04/12/2028) LIC Housing Finance Ltd. ZCB 0pt-1 (MD 25/03/2021) HDFC Ltd. ZCB (MD 10/05/2021)Series P-010 10.90% AU Small Finance Bank Limited NCD (MD 30/05/2025) LIC Housing Finance Ltd. Tr 363 ZCB (MD 25/02/2020) 8.05% NTPC Ltd NCD (MD 05/05/2026)-Series 60	6.30 3.94 3.80 3.06 2.82 2.43
9.05% Reliance Industries Ltd NCD (MD 17/10/2028) 9.05 HDFC Ltd. NCD Series U-001 (MD 16/10/2028) 8.45% IRFC NCD (MD 04/12/2028) LIC Housing Finance Ltd. ZCB 0pt-1 (MD 25/03/2021) HDFC Ltd. ZCB (MD 10/05/2021)Series P-010 10.90% AU Small Finance Bank Limited NCD (MD 30/05/2025) LIC Housing Finance Ltd. Tr 363 ZCB (MD 25/02/2020) 8.05% NTPC Ltd NCD (MD 05/05/2026)-Series 60 9.25% Reliance Jio Infocomm Limited NCD	6.30 3.94 3.80 3.06 2.82 2.43 2.32 2.22
9.05% Reliance Industries Ltd NCD (MD 17/10/2028) 9.05 HDFC Ltd. NCD Series U-001 (MD 16/10/2028) 8.45% IRFC NCD (MD 04/12/2028) LIC Housing Finance Ltd. ZCB Opt-1 (MD 25/03/2021) HDFC Ltd. ZCB (MD 10/05/2021)Series P-010 10.90% AU Small Finance Bank Limited NCD (MD 30/05/2025) LIC Housing Finance Ltd. Tr 363 ZCB (MD 25/02/2020) 8.05% NTPC Ltd NCD (MD 05/05/2026)-Series 60 9.25% Reliance Jio Infocomm Limited NCD (MD 16/06/2024)	6.30 3.94 3.80 3.06 2.82 2.43 2.32
9.05% Reliance Industries Ltd NCD (MD 17/10/2028) 9.05 HDFC Ltd. NCD Series U-001 (MD 16/10/2028) 8.45% IRFC NCD (MD 04/12/2028) LIC Housing Finance Ltd. ZCB Opt-1 (MD 25/03/2021) HDFC Ltd. ZCB (MD 10/05/2021)Series P-010 10.90% AU Small Finance Bank Limited NCD (MD 30/05/2025) LIC Housing Finance Ltd. Tr 363 ZCB (MD 25/02/2020) 8.05% NTPC Ltd NCD (MD 05/05/2026)-Series 60 9.25% Reliance Jio Infocomm Limited NCD (MD 16/06/2024) 7.99% Tata Motors Fin Ltd NCD. Zero Coupon	6.30 3.94 3.80 3.06 2.82 2.43 2.32 2.22
9.05% Reliance Industries Ltd NCD (MD 17/10/2028) 9.05 HDFC Ltd. NCD Series U-001 (MD 16/10/2028) 8.45% IRFC NCD (MD 04/12/2028) LIC Housing Finance Ltd. ZCB Opt-1 (MD 25/03/2021) HDFC Ltd. ZCB (MD 10/05/2021)Series P-010 10.90% AU Small Finance Bank Limited NCD (MD 30/05/2025) LIC Housing Finance Ltd. Tr 363 ZCB (MD 25/02/2020) 8.05% NTPC Ltd NCD (MD 05/05/2026)-Series 60 9.25% Reliance Jio Infocomm Limited NCD (MD 16/06/2024) 7.99% Tata Motors Fin Ltd NCD. Zero Coupon (7.99% XIRR) NCD	6.30 3.94 3.80 3.06 2.82 2.43 2.32 2.22
9.05% Reliance Industries Ltd NCD (MD 17/10/2028) 9.05 HDFC Ltd. NCD Series U-001 (MD 16/10/2028) 8.45% IRFC NCD (MD 04/12/2028) LIC Housing Finance Ltd. ZCB Opt-1 (MD 25/03/2021) HDFC Ltd. ZCB (MD 10/05/2021)Series P-010 10.90% AU Small Finance Bank Limited NCD (MD 30/05/2025) LIC Housing Finance Ltd. Tr 363 ZCB (MD 25/02/2020) 8.05% NTPC Ltd NCD (MD 05/05/2026)-Series 60 9.25% Reliance Jio Infocomm Limited NCD (MD 16/06/2024) 7.99% Tata Motors Fin Ltd NCD. Zero Coupon (7.99% XIRR) NCD HDB Financial Services Limited Series 124 ZCB	6.30 3.94 3.80 3.06 2.82 2.43 2.32 2.22
9.05% Reliance Industries Ltd NCD (MD 17/10/2028) 9.05 HDFC Ltd. NCD Series U-001 (MD 16/10/2028) 8.45% IRFC NCD (MD 04/12/2028) LIC Housing Finance Ltd. ZCB Opt-1 (MD 25/03/2021) HDFC Ltd. ZCB (MD 10/05/2021)Series P-010 10.90% AU Small Finance Bank Limited NCD (MD 30/05/2025) LIC Housing Finance Ltd. Tr 363 ZCB (MD 25/02/2020) 8.05% NTPC Ltd NCD (MD 05/05/2026)-Series 60 9.25% Reliance Jio Infocomm Limited NCD (MD 16/06/2024) 7.99% Tata Motors Fin Ltd NCD. Zero Coupon (7.99% XIRR) NCD	6.30 3.94 3.80 3.06 2.82 2.43 2.32 2.22 1.88

7.50% Tata Motors Ltd NCD (MD 22/06/2022)	1.47
8.51% NABARD NCD GOI (MD 19/12/2033) Series Ltif 3C	1.37
9.13% Cholamandalam Investment And Finance Co. Ltd.	1.21
NCD (MD 31/05/2019) 8.90% Steel Authority Of India (MD 01/05/2019)	
	1.21
Call Fr 01/05 8.33% Hinduja Leyland Finance Limited (MD 27/09/2019)	0.90
9.50% GRUH Finance Ltd NCD (MD 30/10/28) F 016	0.81
8.85% NHPC Ltd NCD R-2 STRRP 14 (MD 11/02/2026)	0.77
9.75% U.P.Power Corp Series D (MD 20/10/22)	0.77
9.75% U.P.Power Corp Series C (MD 20/10/21)	0.77
8.55% LIC Housing Finance Ltd. NCD (MD 14/08/2025)	0.77
9.30% Steel Authority Of India (MD 25/05/2020)	0.76
8.29% MTNL NCD (MD 28/11/2024) Series IV-D 2014 8.44% HDFC Ltd. NCD MD (01/06/2026) Put 01/12/2017	0.76
	0.76
SR P - 15 8.65% Steel Authority Of India (MD 30/12/2019)	0.75
7.99% Power Finance Corpn.Ltd.NCD S-176(A&B)	0.75
(MD 20/12/2022)	0.75
7.90% Nirma Ltd NCD SR III (MD 28/02/2020)	0.75
7.60% ICICI Bank Ltd NCD (MD 07/10/2023)	0.75
8.60% Steel Authority Of India (MD 19/11/2019)	0.74
9.75% Tata Motors Ltd NCD (MD 24/05/2020)	0.54
<u> </u>	
8.87% Export Import Bank Of India NCD (MD 10/10/2022)	0.46
8.20% Power Finance Corpn. Ltd. NCD (MD 10/03/2025)	0.45
9.37% Power Finance Corporation Ltd NCD (MD	0.31
19/08/2024) 9.25% LIC Housing Finance Ltd NCD (MD 12/11/2022)	0.31
8.85% Axis Bank NCD (MD 05/12/2024)	0.31
8.12% ONGC Mangalore Petrochemicals Limited NCD	
(MD 10/06/2019)	0.23
2% Tata Steel Ltd NCD (MD 23/04/2022)	0.09
MMI, Deposits, CBLO & Others	9.94
UTI - Liquid Fund-Cash Plan-Inst Growth	1.51
Reliance Liquid Fund-Growth Option	1.22
HDFC Liquid Fund-Growth	1.21
Trep - 01 Jan 2019	0.95
Aditya Birla Sun Life Liquid Fund - Growth	0.77
9.75% SBI FD QTR Comp (MD 15/05/2019)	0.15
8.75% Corp Bank FD QTR Comp (MD 20/03/2019)	
(FV 99 Lac)	0.15
9.75% State Bank Of Bikaner FD QTR Comp	0.15
(MD 13/05/2019)	0.15
9.75% State Bank Of Bikaner FD QTR Comp	0.15
(MD 11/09/2019)	0.13
9.75% State Bank Of Bikaner FD QTR Comp	0.15
(MD 09/05/2019)	5.15
9.75% State Bank Of Bikaner FD QTR Comp	0.15
(MD 10/05/2019)	
9.75% State Bank Of Bikaner FD QTR Comp	0.15
(MD 13/09/2019) 9.75% State Bank Of Bikaner FD QTR Comp	
(MD 14/05/2019)	0.15
Cash & Cash Equivalent	3.08
casii a casii Equivaterit	3.00

Income Advantage Guaranteed	
Government Securities	35.46
7.95% GOI 2032 (28/08/2032)	6.16
7.35% GOI (MD 22/06/2024)	5.98
7.59% GOI 2029 (MD 20/03/2029)	5.70
7.17% GOI 2028 (MD 08/01/2028)	3.53
8.17% GOI 2044 (MD 01/12/2044)	3.38
7.61% GOI 2030 (MD 09/05/2030)	2.99
8.83% GOI 2041 (MD 12/12/2041)	2.70
8.13% GOI 2045 (MD 22/06/2045)	1.90
8.60% GOI 2028 (MD 02/06/2028)	1.29
8.18% State Developement Loan-Tamilnadu 2028 (MD 19/12/2028)	1.20
8.30% GOI 2040 (MD 02/07/2040)	0.64
Corporate Debt	60.89
7.50% Tata Motors Ltd NCD (MD 22/06/2022)	5.79
8.51% NABARD NCD GOI (MD 19/12/2033) Series LTIF 3C	3.60
10.90% AU Small Finance Bank Limited NCD (MD 30/05/2025)	3.19
9.475% Aditya Birla Finance Ltd NCD G-8 (MD 18/03/2022)	3.08
8.29% Mtnl NCD (MD 28/11/2024) Series IV-D 2014	2.99
7.55% Tube Investments Of India Ltd NCD (MD 20/02/2020)	2.95
7.63% PNB Housing Finance Ltd NCD (MD 15/12/2020)	2.95
7.89% Can Fin Homes Ltd. NCD MD (18/05/2022) Series 6	2.95

2.79

8.12% Export Import Bank 0f India NCD (MD 25/04/2031) SR-T02	2.92
9.20% Cholamandalam Invt And Fin Co Ltd NCD	
(MD 29/03/2019)	2.39
8.13% Power Grid Corporation NCD (MD 25/04/2022) [C]	2.38
8.14% Nuclear Power Corpn Of India Ltd	2.37
(MD 25/03/2026) SR-X	2.37
8.72% Kotak Mahindra Bank Ltd NCD (MD 14/01/2022)	1.81
8.50% Indiabulls Housing Finance Ltd NCD SR I-010	1.79
(MD 27/03/2020)	
7.90% Nirma Ltd NCD SR III (MD 28/02/2020)	1.77
8.50% NHPC Ltd NCD SR-T STRRP L (MD 14/07/2030)	1.50
7.99% Tata Motors Fin Ltd NCD. Zero Coupon (7.99% XIRR) NCD	1.35
9.25% Power Grid Corporation Ltd NCD (MD 09/03/2027)	1.25
9.40% Rural Electrification Corpn. Ltd. NCD	
(MD 17/07/2021)	1.22
8.74% Mahindra Rural Housing Finance NCD	1 10
(MD 05/08/2019)	1.19
8.20% Power Finance Corpn. Ltd. NCD (MD 10/03/2025)	1.18
8.14% Nuclear Power Corpn Of India Ltd (MD 25/03/2027)	0.89
SR-XX	0.03
Housing Developement Finance Corp ZCB SR-Q 013	0.68
(MD 09/03/2020) 9.25% Reliance Jio Infocomm Limited NCD	
(MD 16/06/2024)	0.62
9.36% Power Finance Corpn. Ltd. NCD (MD 01/08/2021)	0.61
8.85% Axis Bank NCD (MD 05/12/2024)	0.61
8.84% Power Finance Corporation Ltd NCD	
(MD 04/03/2023)	0.61
8.51% India Infradebt Ltd NCD (MD 10/05/2021) SR I	0.60
9.44% LIC Housing Finance Ltd NCD (MD 30/08/2019)	0.60
8.49% L&T Infra Debt Fund Ltd NCD (MD 28/01/2025)	0.60
9.00% Indiabulls Housing Finance Ltd NCD	0.00
(MD 21/06/2019)	0.60
8.40% Larsen & Toubro Ltd NCD (MD 24/09/2020)	0.60
7.54% GRUH Finance Ltd NCD (MD 15/03/19) F-011	0.60
9.23% LIC Housing Finance Ltd NCD (MD 13/12/2022)	0.43
10.10% Power Grid Corporation NCD (12/06/2022)	0.39
10.70% IRFC NCD (MD 11/09/2023)	0.33
9.48% REC Ltd. NCD (MD 10/08/2021)	0.31
8.70% Power Grid Corporation NCD (MD 15/07/2023) [B]	0.30
8.85% NHPC Ltd NCD (MD 11/02/2019) (SR R2)	0.30
7.60% Axis Bank Ltd NCD (MD 20/10/2023)	0.29
7.93% Power Grid Corporation NCD (MD 20/05/2028) [L]	0.29
MMI, Deposits, CBLO & Others	3.65

7.93% Power Grid Corporation NCD (MD 20/05/2028) [L]	0.29
MMI, Deposits, CBLO & Others	3.65
HDFC Liquid Fund-Growth	0.55
Reliance Liquid Fund - Growth Option	0.18
Cash & Cash Equivalent	2.92

Protector Fund	
Government Securities	41.69
7.88% GOI 2030 (MD 19/03/2030)	10.34
7.59% GOI 2029 (MD 20/03/2029)	5.79
9.23% GOI 2043 (MD 23/12/2043)	3.21
7.59% GOI 2026 (MD 11/01/2026)	2.91
8.28% GOI 2027 (MD 21/09/2027)	2.27
8.24% GOI (MD 15/02/2027)	2.20
8.33% GOI 2026 (MD 09/07/2026)	1.97
7.95% GOI 2032 (28.08.2032)	1.92
8.60% GOI 2028 (MD 02/06/2028)	1.55
8.30% GOI 2042 (MD 31/12/2042)	1.55
7.50% GOI 2034 (10/08/2034)	1.44
6.79% GOI 2027 (MD 15/05/2027)	1.38
8.83% GOI 2041 (MD 12/12/2041)	1.30
8.32% GOI (MD 02/08/2032)	1.07
9.95% Food Corporation Of India NCD (MD 07/03/2022)	1.05
6.79% GOI 2029 (MD 26/12/2029)	0.82
8.13% GOI (MD 21/09/2022)	0.48
8.13% GOI 2045 (MD 22/06/2045)	0.30
7.80% GOI (MD 03/05/2020)	0.11
Corporate Debt	46.66
2% Tata Steel Ltd NCD (MD 23/04/2022)	4.18
9.57% IRFC NCD (MD 31/05/2021)	2.97
9.55% Hindalco Industries Ltd. NCD (MD 25/04/2022)	2.93
Housing Developement Finance Corp ZCB	2.64
SR-Q 013 (MD 09/03/2020)	
8.51% India Infradebt Ltd NCD (MD 10/05/2021) SR I	2.03
7.99% Tata Motors Fin Ltd NCD. Zero Coupon (7.99% XIRR) NCD	1.63

9.25% Power Grid Corporation Ltd NCD (MD 09/03/2	2027) 1.51
9.61% Power Finance Corporation Ltd (MD 29/06/20	021) 1.48
9.40% Rural Electrification Corpn. Ltd. NCD (MD 17/07/2021)	1.47
8.85% Axis Bank NCD (MD 05/12/2024)	1.47
8.88% Export Import Bank Of India NCD (MD 18/10/	2022) 1.47
8.85% Bajaj Finance Limited NCD (MD 23/03/2021)	1.46
(Series 159-) 9.32% Power Finance Corporation Ltd (MD 17/09/20	019) 1.45
8.50% NHPC Ltd NCD SR-T STRRP C (MD 14/07/202	
8.96% Power Finance Corporation Ltd NCD	1.45
(MD 21/10/2019)	
8.45% HDFC Ltd. NCD MD (18/05/2026) (Series P - 1 8.042% Bajaj Finance Limited NCD (Option I)	
(MD 10/05/2021)	1.43
7.40% GRUH Finance Ltd NCD (MD 30/09/20) F-010	
7.60% Axis Bank Ltd NCD (MD 20/10/2023) 9.35% Rural Electrification Corpn. Ltd. NCD	1.26
(MD 15/06/2022)	1.16
7.17% NHAI NCD MD (23/12/2021)	0.98
9.95% Tata Motors Ltd. NCD (MD 02/03/2020)	0.87
8.74% Mahindra Rural Housing Finance NCD (MD 05/08/2019)	0.86
8.50% Repco Home Finance Ltd NCD (MD 04/10/20	19) 0.86
8.05% Repco Home Finance Ltd NCD Series 4	0.85
(MD 03/08/2020)	
8.05% NTPC Ltd NCD (MD 05/05/2026)-Series 60 9.25% Power Grid Corporation NCD (MD 26/12/2021	0.85
9.25% LIC Housing Finance Ltd NCD (MD 12/11/202	,
8.85% Power Grid Corpn. Of India Ltd. NCD	0.59
(MD 19/10/2022)	
8.72% Kotak Mahindra Bank Ltd NCD (MD 14/01/20 7.54% GRUH Finance Ltd NCD (MD 15/03/19) F-011	
8.65% Rural Electrification Corpn. Ltd. NCD	
(MD 22/01/2020)	0.46
8.70% Power Finance Corporation Ltd. NCD	0.43
(MD 14/05/2020) 9.75% Tata Motors Ltd NCD (MD 24/05/2020)	N 29
(MD 14/05/2020) 9.75% Tata Motors Ltd NCD (MD 24/05/2020) 8.19% IRFC NCD (MD 27/04/2019)	0.29 0.29
9.75% Tata Motors Ltd NCD (MD 24/05/2020)	0.29
9.75% Tata Motors Ltd NCD (MD 24/05/2020) 8.19% IRFC NCD (MD 27/04/2019) 8.30% Rural Electrification Corpn. Ltd. NCD (MD 10/04/2025)	0.29 0.29
9.75% Tata Motors Ltd NCD (MD 24/05/2020) 8.19% IRFC NCD (MD 27/04/2019) 8.30% Rural Electrification Corpn. Ltd. NCD (MD 10/04/2025) 8.40% Power Grid Corporation NCD (MD 27/05/2030)	0.29 0.29 0) [L] 0.23
9.75% Tata Motors Ltd NCD (MD 24/05/2020) 8.19% IRFC NCD (MD 27/04/2019) 8.30% Rural Electrification Corpn. Ltd. NCD (MD 10/04/2025) 8.40% Power Grid Corporation NCD (MD 27/05/2030)	0.29 0.29 0) [L] 0.23 9.15
9.75% Tata Motors Ltd NCD (MD 24/05/2020) 8.19% IRFC NCD (MD 27/04/2019) 8.30% Rural Electrification Corpn. Ltd. NCD (MD 10/04/2025) 8.40% Power Grid Corporation NCD (MD 27/05/2030)	0.29 0.29 0) [L] 0.23
9.75% Tata Motors Ltd NCD (MD 24/05/2020) 8.19% IRFC NCD (MD 27/04/2019) 8.30% Rural Electrification Corpn. Ltd. NCD (MD 10/04/2025) 8.40% Power Grid Corporation NCD (MD 27/05/2030) Equity HDFC Bank Limited	0.29 0.29 0) [L] 0.23 9.15 0.94
9.75% Tata Motors Ltd NCD (MD 24/05/2020) 8.19% IRFC NCD (MD 27/04/2019) 8.30% Rural Electrification Corpn. Ltd. NCD (MD 10/04/2025) 8.40% Power Grid Corporation NCD (MD 27/05/2030) Equity HDFC Bank Limited Reliance Industries Limited Housing Development Finance Corporation ICICI Bank Limited	0.29 0.29 0.29 0) [L] 0.23 9.15 0.94 0.77 0.58 0.53
9.75% Tata Motors Ltd NCD (MD 24/05/2020) 8.19% IRFC NCD (MD 27/04/2019) 8.30% Rural Electrification Corpn. Ltd. NCD (MD 10/04/2025) 8.40% Power Grid Corporation NCD (MD 27/05/2030) Equity HDFC Bank Limited Reliance Industries Limited Housing Development Finance Corporation ICICI Bank Limited Infosys Limited	0.29 0.29 0.23 9.15 0.94 0.77 0.58 0.53 0.49
9.75% Tata Motors Ltd NCD (MD 24/05/2020) 8.19% IRFC NCD (MD 27/04/2019) 8.30% Rural Electrification Corpn. Ltd. NCD (MD 10/04/2025) 8.40% Power Grid Corporation NCD (MD 27/05/2030) Equity HDFC Bank Limited Reliance Industries Limited Housing Development Finance Corporation ICICI Bank Limited Infosys Limited Infosys Limited	0.29 0.29 0.23 9.15 0.94 0.77 0.58 0.53 0.49 0.36
9.75% Tata Motors Ltd NCD (MD 24/05/2020) 8.19% IRFC NCD (MD 27/04/2019) 8.30% Rural Electrification Corpn. Ltd. NCD (MD 10/04/2025) 8.40% Power Grid Corporation NCD (MD 27/05/2030) Equity HDFC Bank Limited Reliance Industries Limited Housing Development Finance Corporation ICICI Bank Limited Infosys Limited	0.29 0.29 0.23 9.15 0.94 0.77 0.58 0.53 0.49
9.75% Tata Motors Ltd NCD (MD 24/05/2020) 8.19% IRFC NCD (MD 27/04/2019) 8.30% Rural Electrification Corpn. Ltd. NCD (MD 10/04/2025) 8.40% Power Grid Corporation NCD (MD 27/05/2030) Equity HDFC Bank Limited Reliance Industries Limited Housing Development Finance Corporation ICICI Bank Limited Infosys Limited ITC Limited Larsen & Toubro Limited	0.29 0.29 0.15 0.94 0.77 0.58 0.53 0.49 0.36 0.29
9.75% Tata Motors Ltd NCD (MD 24/05/2020) 8.19% IRFC NCD (MD 27/04/2019) 8.30% Rural Electrification Corpn. Ltd. NCD (MD 10/04/2025) 8.40% Power Grid Corporation NCD (MD 27/05/2030) Equity HDFC Bank Limited Reliance Industries Limited Housing Development Finance Corporation ICICI Bank Limited Infosys Limited ITC Limited Larsen & Toubro Limited Zee Entertainment Enterprises Limited Tata Consultancy Services Limited United Breweries Limited	0.29 0.29 0.29 0.23 9.15 0.94 0.77 0.58 0.53 0.49 0.36 0.29 0.27 0.26 0.22
9.75% Tata Motors Ltd NCD (MD 24/05/2020) 8.19% IRFC NCD (MD 27/04/2019) 8.30% Rural Electrification Corpn. Ltd. NCD (MD 10/04/2025) 8.40% Power Grid Corporation NCD (MD 27/05/2030) Equity HDFC Bank Limited Reliance Industries Limited Housing Development Finance Corporation ICICI Bank Limited Infosys Limited ITC Limited Larsen & Toubro Limited Zee Entertainment Enterprises Limited Tata Consultancy Services Limited United Breweries Limited Kotak Mahindra Bank Limited	0.29 0.29 0.29 0.21 0.23 0.21 0.23 0.24 0.77 0.58 0.53 0.49 0.36 0.29 0.27 0.26 0.22 0.21
9.75% Tata Motors Ltd NCD (MD 24/05/2020) 8.19% IRFC NCD (MD 27/04/2019) 8.30% Rural Electrification Corpn. Ltd. NCD (MD 10/04/2025) 8.40% Power Grid Corporation NCD (MD 27/05/2030) Equity HDFC Bank Limited Reliance Industries Limited Housing Development Finance Corporation ICICI Bank Limited Infosys Limited ITC Limited Larsen & Toubro Limited Zee Entertainment Enterprises Limited Tata Consultancy Services Limited United Breweries Limited Kotak Mahindra Bank Limited Axis Bank Limited	0.29 0.29 0.29 0.21 0.23 0.25 0.94 0.77 0.58 0.53 0.49 0.36 0.29 0.27 0.26 0.22 0.21 0.20
9.75% Tata Motors Ltd NCD (MD 24/05/2020) 8.19% IRFC NCD (MD 27/04/2019) 8.30% Rural Electrification Corpn. Ltd. NCD (MD 10/04/2025) 8.40% Power Grid Corporation NCD (MD 27/05/2030) Equity HDFC Bank Limited Reliance Industries Limited Housing Development Finance Corporation ICICI Bank Limited Infosys Limited ITC Limited Larsen & Toubro Limited Zee Entertainment Enterprises Limited Tata Consultancy Services Limited United Breweries Limited Kotak Mahindra Bank Limited	0.29 0.29 0.29 0.21 0.23 0.21 0.23 0.24 0.77 0.58 0.53 0.49 0.36 0.29 0.27 0.26 0.22 0.21
9.75% Tata Motors Ltd NCD (MD 24/05/2020) 8.19% IRFC NCD (MD 27/04/2019) 8.30% Rural Electrification Corpn. Ltd. NCD (MD 10/04/2025) 8.40% Power Grid Corporation NCD (MD 27/05/2030) Equity HDFC Bank Limited Reliance Industries Limited Housing Development Finance Corporation ICICI Bank Limited Infosys Limited ITC Limited Larsen & Toubro Limited Zee Entertainment Enterprises Limited Tata Consultancy Services Limited United Breweries Limited Kotak Mahindra Bank Limited Axis Bank Limited Mahindra & Mahindra Limited State Bank of India	0.29 0.29 0.29 0.21 0.23 0.21 0.23 0.24 0.77 0.58 0.53 0.49 0.36 0.29 0.27 0.26 0.22 0.21 0.20
9.75% Tata Motors Ltd NCD (MD 24/05/2020) 8.19% IRFC NCD (MD 27/04/2019) 8.30% Rural Electrification Corpn. Ltd. NCD (MD 10/04/2025) 8.40% Power Grid Corporation NCD (MD 27/05/2030) Equity HDFC Bank Limited Reliance Industries Limited Housing Development Finance Corporation ICICI Bank Limited Infosys Limited ITC Limited Larsen & Toubro Limited Zee Entertainment Enterprises Limited Tata Consultancy Services Limited United Breweries Limited Kotak Mahindra Bank Limited Axis Bank Limited Mahindra & Mahindra Limited State Bank of India Delta Corp Limited Asian Paints Limited	0.29 0.29 0.29 0.29 0.29 0.91 0.94 0.77 0.58 0.53 0.49 0.36 0.29 0.27 0.26 0.22 0.21 0.20 0.20 0.20 0.19 0.19
9.75% Tata Motors Ltd NCD (MD 24/05/2020) 8.19% IRFC NCD (MD 27/04/2019) 8.30% Rural Electrification Corpn. Ltd. NCD (MD 10/04/2025) 8.40% Power Grid Corporation NCD (MD 27/05/2030) Equity HDFC Bank Limited Reliance Industries Limited Housing Development Finance Corporation ICICI Bank Limited Infosys Limited ITC Limited Larsen & Toubro Limited Larsen & Toubro Limited Tata Consultancy Services Limited United Breweries Limited Kotak Mahindra Bank Limited Axis Bank Limited Mahindra & Mahindra Limited State Bank of India Delta Corp Limited Asian Paints Limited Sun Pharmaceuticals Industries Limited	0.29 0.29 0.29 0.29 0.21 0.23 9.15 0.94 0.77 0.58 0.53 0.49 0.36 0.29 0.27 0.26 0.22 0.21 0.20 0.20 0.19 0.19 0.18
9.75% Tata Motors Ltd NCD (MD 24/05/2020) 8.19% IRFC NCD (MD 27/04/2019) 8.30% Rural Electrification Corpn. Ltd. NCD (MD 10/04/2025) 8.40% Power Grid Corporation NCD (MD 27/05/2030) Equity HDFC Bank Limited Reliance Industries Limited Housing Development Finance Corporation ICICI Bank Limited Infosys Limited ITC Limited Larsen & Toubro Limited Zee Entertainment Enterprises Limited Tata Consultancy Services Limited United Breweries Limited Kotak Mahindra Bank Limited Kotak Mahindra Bank Limited State Bank of India Delta Corp Limited State Bank of India Delta Corp Limited Sun Pharmaceuticals Industries Limited Maruti Suzuki India Limited	0.29 0.29 0.29 0.21 0.23 9.15 0.94 0.77 0.58 0.53 0.49 0.36 0.29 0.27 0.26 0.22 0.21 0.20 0.20 0.20 0.19 0.19 0.18 0.16
9.75% Tata Motors Ltd NCD (MD 24/05/2020) 8.19% IRFC NCD (MD 27/04/2019) 8.30% Rural Electrification Corpn. Ltd. NCD (MD 10/04/2025) 8.40% Power Grid Corporation NCD (MD 27/05/2030) Equity HDFC Bank Limited Reliance Industries Limited Housing Development Finance Corporation ICICI Bank Limited Infosys Limited ITC Limited Larsen & Toubro Limited Larsen & Toubro Limited Tata Consultancy Services Limited United Breweries Limited Kotak Mahindra Bank Limited Axis Bank Limited Mahindra & Mahindra Limited State Bank of India Delta Corp Limited Asian Paints Limited Sun Pharmaceuticals Industries Limited	0.29 0.29 0.29 0.29 0.21 0.23 9.15 0.94 0.77 0.58 0.53 0.49 0.36 0.29 0.27 0.26 0.22 0.21 0.20 0.20 0.19 0.19 0.18
9.75% Tata Motors Ltd NCD (MD 24/05/2020) 8.19% IRFC NCD (MD 27/04/2019) 8.30% Rural Electrification Corpn. Ltd. NCD (MD 10/04/2025) 8.40% Power Grid Corporation NCD (MD 27/05/2030) Equity HDFC Bank Limited Reliance Industries Limited Housing Development Finance Corporation ICICI Bank Limited Infosys Limited ITC Limited Larsen & Toubro Limited Zee Entertainment Enterprises Limited Tata Consultancy Services Limited United Breweries Limited Kotak Mahindra Bank Limited Axis Bank Limited Mahindra & Mahindra Limited State Bank of India Delta Corp Limited Sun Pharmaceuticals Industries Limited Maruti Suzuki India Limited IndusInd Bank Limited Baja Finserv Limited	0.29 0.29 0.29 0.29 0.29 0.91 0.94 0.77 0.58 0.53 0.49 0.36 0.29 0.27 0.26 0.22 0.21 0.20 0.20 0.20 0.19 0.19 0.18 0.16 0.16 0.16 0.15
9.75% Tata Motors Ltd NCD (MD 24/05/2020) 8.19% IRFC NCD (MD 27/04/2019) 8.30% Rural Electrification Corpn. Ltd. NCD (MD 10/04/2025) 8.40% Power Grid Corporation NCD (MD 27/05/2030) Equity HDFC Bank Limited Reliance Industries Limited Housing Development Finance Corporation ICICI Bank Limited Infosys Limited ITC Limited Larsen & Toubro Limited Zee Entertainment Enterprises Limited Tata Consultancy Services Limited United Breweries Limited Kotak Mahindra Bank Limited Axis Bank Limited Mahindra & Mahindra Limited State Bank of India Delta Corp Limited Sun Pharmaceuticals Industries Limited Maruti Suzuki India Limited IndusInd Bank Limited IndusInd Bank Limited Future Retail Limited Future Retail Limited Nestle India Limited	0.29 0.29 0.29 0.29 0.29 0.21 0.94 0.77 0.58 0.53 0.49 0.36 0.29 0.27 0.26 0.22 0.21 0.20 0.20 0.19 0.19 0.18 0.16 0.16 0.15 0.15
9.75% Tata Motors Ltd NCD (MD 24/05/2020) 8.19% IRFC NCD (MD 27/04/2019) 8.30% Rural Electrification Corpn. Ltd. NCD (MD 10/04/2025) 8.40% Power Grid Corporation NCD (MD 27/05/2030) Equity HDFC Bank Limited Reliance Industries Limited Housing Development Finance Corporation ICICI Bank Limited Infosys Limited ITC Limited Larsen & Toubro Limited Zee Entertainment Enterprises Limited United Breweries Limited Wotak Mahindra Bank Limited Axis Bank Limited Mahindra & Mahindra Limited State Bank of India Delta Corp Limited Asian Paints Limited Maruti Suzuki India Limited Maruti Suzuki India Limited IndusInd Bank Limited IndusInd Bank Limited Bajaj Finserv Limited Future Retail Limited Nestle India Limited Nestle India Limited Nestle India Limited	0.29 0.29 0.29 0.29 0.29 0.20 0.9 0.9 0.9 0.9 0.9 0.77 0.58 0.53 0.49 0.36 0.29 0.27 0.26 0.22 0.21 0.20 0.20 0.19 0.19 0.18 0.16 0.16 0.16 0.15 0.15
9.75% Tata Motors Ltd NCD (MD 24/05/2020) 8.19% IRFC NCD (MD 27/04/2019) 8.30% Rural Electrification Corpn. Ltd. NCD (MD 10/04/2025) 8.40% Power Grid Corporation NCD (MD 27/05/2030) Equity HDFC Bank Limited Reliance Industries Limited Housing Development Finance Corporation ICICI Bank Limited Infosys Limited ITC Limited Larsen & Toubro Limited Zee Entertainment Enterprises Limited Tata Consultancy Services Limited United Breweries Limited United Breweries Limited Axis Bank Limited Mahindra Bank Limited State Bank of India Delta Corp Limited State Bank of India Delta Corp Limited Sun Pharmaceuticals Industries Limited Maruti Suzuki India Limited Maruti Suzuki India Limited IndusInd Bank Limited Marute Suzuki India Limited Marute Suzuki India Limited Marute Suzuki India Limited IndusInd Bank Limited Nestle India Limited Nestle India Limited Nestle India Limited Wipro Limited Chambal Fertilisers N Chemicals Limited	0.29 0.29 0.29 0.29 0.9 [L] 0.23 9.15 0.94 0.77 0.58 0.53 0.49 0.36 0.29 0.27 0.26 0.22 0.21 0.20 0.20 0.19 0.19 0.18 0.16 0.16 0.16 0.15 0.15 0.14 0.14
9.75% Tata Motors Ltd NCD (MD 24/05/2020) 8.19% IRFC NCD (MD 27/04/2019) 8.30% Rural Electrification Corpn. Ltd. NCD (MD 10/04/2025) 8.40% Power Grid Corporation NCD (MD 27/05/2030) Equity HDFC Bank Limited Reliance Industries Limited Housing Development Finance Corporation ICICI Bank Limited Infosys Limited ITC Limited Larsen & Toubro Limited Zee Entertainment Enterprises Limited United Breweries Limited Wotak Mahindra Bank Limited Axis Bank Limited Mahindra & Mahindra Limited State Bank of India Delta Corp Limited Asian Paints Limited Maruti Suzuki India Limited Maruti Suzuki India Limited IndusInd Bank Limited IndusInd Bank Limited Bajaj Finserv Limited Future Retail Limited Nestle India Limited Nestle India Limited Nestle India Limited	0.29 0.29 0.29 0.29 0.29 0.20 0.9 0.9 0.9 0.9 0.9 0.77 0.58 0.53 0.49 0.36 0.29 0.27 0.26 0.22 0.21 0.20 0.20 0.19 0.19 0.18 0.16 0.16 0.16 0.15 0.15
9.75% Tata Motors Ltd NCD (MD 24/05/2020) 8.19% IRFC NCD (MD 27/04/2019) 8.30% Rural Electrification Corpn. Ltd. NCD (MD 10/04/2025) 8.40% Power Grid Corporation NCD (MD 27/05/2030) Equity HDFC Bank Limited Reliance Industries Limited Housing Development Finance Corporation ICICI Bank Limited Infosys Limited ITC Limited Larsen & Toubro Limited Zee Entertainment Enterprises Limited Tata Consultancy Services Limited United Breweries Limited Kotak Mahindra Bank Limited Axis Bank Limited Axis Bank Limited State Bank of India Delta Corp Limited State Bank of India Delta Corp Limited Sun Pharmaceuticals Industries Limited Maruti Suzuki India Limited IndusInd Bank Limited Bajaj Finserv Limited Future Retail Limited Nestle India Limited Nestle India Limited Container Corporation Of India Limited Majesco Limited Majesco Limited	0.29 0.29 0.29 0.29 0.29 0.29 0.94 0.77 0.58 0.53 0.49 0.36 0.29 0.27 0.26 0.22 0.21 0.20 0.20 0.19 0.19 0.18 0.16 0.16 0.16 0.15 0.15 0.15 0.14 0.13 0.13
9.75% Tata Motors Ltd NCD (MD 24/05/2020) 8.19% IRFC NCD (MD 27/04/2019) 8.30% Rural Electrification Corpn. Ltd. NCD (MD 10/04/2025) 8.40% Power Grid Corporation NCD (MD 27/05/2030) Equity HDFC Bank Limited Reliance Industries Limited Housing Development Finance Corporation ICICI Bank Limited Infosys Limited ITC Limited Larsen & Toubro Limited Zee Entertainment Enterprises Limited Tata Consultancy Services Limited United Breweries Limited Kotak Mahindra Bank Limited Axis Bank Limited Mahindra & Mahindra Limited State Bank of India Delta Corp Limited Sun Pharmaceuticals Industries Limited Maruti Suzuki India Limited IndusInd Bank Limited Future Retail Limited Nestle India Limited Vipro Limited Nestle India Limited Chambal Fertilisers N Chemicals Limited Container Corporation Of India Limited Majesco Limited Majesco Limited Tech Mahindra Limited	0.29 0.29 0.29 0.29 0.29 0.29 0.21 0.94 0.77 0.58 0.53 0.49 0.36 0.29 0.27 0.26 0.22 0.21 0.20 0.20 0.20 0.19 0.18 0.16 0.16 0.16 0.15 0.15 0.14 0.14 0.13 0.13 0.13 0.13
9.75% Tata Motors Ltd NCD (MD 24/05/2020) 8.19% IRFC NCD (MD 27/04/2019) 8.30% Rural Electrification Corpn. Ltd. NCD (MD 10/04/2025) 8.40% Power Grid Corporation NCD (MD 27/05/2030) Equity HDFC Bank Limited Reliance Industries Limited Housing Development Finance Corporation ICICI Bank Limited Infosys Limited ITC Limited Larsen & Toubro Limited Zee Entertainment Enterprises Limited United Breweries Limited United Breweries Limited Whited Breweries Limited Axis Bank Limited Mahindra Bank Limited State Bank of India Delta Corp Limited Sun Pharmaceuticals Industries Limited Maruti Suzuki India Limited IndusInd Bank Limited Maruti Suzuki India Limited Maruti Suzuki Ind	0.29 0.29 0.29 0.29 0.29 0.15 0.94 0.77 0.58 0.53 0.49 0.36 0.29 0.27 0.26 0.22 0.21 0.20 0.20 0.19 0.18 0.16 0.16 0.16 0.15 0.15 0.14 0.14 0.13 0.13 0.13 0.13
9.75% Tata Motors Ltd NCD (MD 24/05/2020) 8.19% IRFC NCD (MD 27/04/2019) 8.30% Rural Electrification Corpn. Ltd. NCD (MD 10/04/2025) 8.40% Power Grid Corporation NCD (MD 27/05/2030) Equity HDFC Bank Limited Reliance Industries Limited Housing Development Finance Corporation ICICI Bank Limited Infosys Limited ITC Limited Larsen & Toubro Limited Zee Entertainment Enterprises Limited Tata Consultancy Services Limited United Breweries Limited Whited Breweries Limited Axis Bank Limited Mahindra Bank Limited Axis Bank Imited Mahindra & Mahindra Limited State Bank of India Delta Corp Limited Asian Paints Limited Maruti Suzuki India Limited IndusInd Bank Limited Nerural Suzuki India Limited Nestel India Limited Chambal Fertilisers N Chemicals Limited Coal India Limited Majesco Limited Majesco Limited Hindustan Unilever Limited Hindustan Unilever Limited Marico Limited	0.29 0.29 0.29 0.29 0.9 (L) 0.23 0.94 0.77 0.58 0.53 0.49 0.36 0.29 0.27 0.26 0.22 0.21 0.20 0.20 0.19 0.19 0.18 0.16 0.16 0.16 0.16 0.15 0.15 0.14 0.14 0.13 0.13 0.13 0.12 0.12
9.75% Tata Motors Ltd NCD (MD 24/05/2020) 8.19% IRFC NCD (MD 27/04/2019) 8.30% Rural Electrification Corpn. Ltd. NCD (MD 10/04/2025) 8.40% Power Grid Corporation NCD (MD 27/05/2030) Equity HDFC Bank Limited Reliance Industries Limited Housing Development Finance Corporation ICICI Bank Limited Infosys Limited ITC Limited Larsen & Toubro Limited Zee Entertainment Enterprises Limited Tata Consultancy Services Limited United Breweries Limited United Breweries Limited Axis Bank Limited Mahindra Bank Limited State Bank of India Delta Corp Limited State Bank of India Delta Corp Limited Sun Pharmaceuticals Industries Limited Maruti Suzuki India Limited Maruti Suzuki India Limited IndusInd Bank Limited Meruti Suzuki India Limited Meruti Suzuki India Limited Meruti Suzuki India Limited Meruti Suzuki India Limited IndusInd Bank Limited Nestle India Limited Nestle India Limited Nestle India Limited Nestle India Limited Container Corporation Of India Limited Coal India Limited Majesco Limited Hindustan Unilever Limited	0.29 0.29 0.29 0.29 0.29 0.29 0.9 L] 0.23 9.15 0.94 0.77 0.58 0.53 0.49 0.36 0.29 0.27 0.26 0.22 0.21 0.20 0.20 0.19 0.18 0.16 0.16 0.16 0.15 0.15 0.14 0.14 0.13 0.13 0.13 0.13
9.75% Tata Motors Ltd NCD (MD 24/05/2020) 8.19% IRFC NCD (MD 27/04/2019) 8.30% Rural Electrification Corpn. Ltd. NCD (MD 10/04/2025) 8.40% Power Grid Corporation NCD (MD 27/05/2030) Equity HDFC Bank Limited Reliance Industries Limited Corporation ICICI Bank Limited Infosys Limited Infosys Limited ITC Limited Larsen & Toubro Limited Zee Entertainment Enterprises Limited Tata Consultancy Services Limited United Breweries Limited Axis Bank Limited Axis Bank Limited Axis Bank Limited State Bank of India Delta Corp Limited State Bank of India Delta Corp Limited Maruti Suzuki India Limited Maruti Suzuki India Limited HodusInd Bank Limited Nestle India Limited Nestle India Limited Vipro Limited Container Corporation Of India Limited Container Corporation Of India Limited Tech Mahindra Limited Hindustan Unilever Limited Hindustan Unilever Limited Marico Limited Hindustan Unilever Limited Bajaj Finance Limited Bajaj Finance Limited	0.29 0.29 0.29 0.29 0.29 0.29 0.94 0.77 0.58 0.53 0.49 0.36 0.29 0.27 0.26 0.22 0.21 0.20 0.20 0.19 0.19 0.18 0.16 0.16 0.15 0.15 0.15 0.14 0.14 0.13 0.13 0.13 0.13 0.12 0.12 0.10 0.10
9.75% Tata Motors Ltd NCD (MD 24/05/2020) 8.19% IRFC NCD (MD 27/04/2019) 8.30% Rural Electrification Corpn. Ltd. NCD (MD 10/04/2025) 8.40% Power Grid Corporation NCD (MD 27/05/2030) Equity HDFC Bank Limited Reliance Industries Limited Housing Development Finance Corporation ICICI Bank Limited Infosys Limited ITC Limited Larsen & Toubro Limited Zee Entertainment Enterprises Limited United Breweries Limited Wotak Mahindra Bank Limited Axis Bank Limited Axis Bank Limited Mahindra & Mahindra Limited State Bank of India Delta Corp Limited Sun Pharmaceuticals Industries Limited Maruti Suzuki India Limited IndusInd Bank Limited Bajaj Finserv Limited Vipro Limited Nestle India Limited Nestle India Limited Nestle India Limited Chambal Fertilisers N Chemicals Limited Container Corporation Of India Limited Majesco Limited Hindustan Unilever Limited Marico Limited Marico Limited Marico Limited Marico Limited Marico Limited Marico Limited Indian Hotels Co. Limited IciCi Lombard General Insurance Company Limited	0.29 0.29 0.29 0.29 0.29 0.29 0.21 0.36 0.29 0.27 0.26 0.22 0.21 0.20 0.20 0.20 0.19 0.18 0.16 0.16 0.15 0.15 0.14 0.14 0.13 0.13 0.13 0.13 0.12 0.12 0.10 0.10 0.10
9.75% Tata Motors Ltd NCD (MD 24/05/2020) 8.19% IRFC NCD (MD 27/04/2019) 8.30% Rural Electrification Corpn. Ltd. NCD (MD 10/04/2025) 8.40% Power Grid Corporation NCD (MD 27/05/2030) Equity HDFC Bank Limited Reliance Industries Limited Housing Development Finance Corporation ICICI Bank Limited Infosys Limited ITC Limited Larsen & Toubro Limited Zee Entertainment Enterprises Limited Tata Consultancy Services Limited United Breweries Limited Wotak Mahindra Bank Limited Axis Bank Limited Mahindra & Mahindra Limited State Bank of India Delta Corp Limited Sun Pharmaceuticals Industries Limited Maruti Suzuki India Limited Maruti Suzuki India Limited IndusInd Bank Limited Wipro Limited Wipro Limited Wipro Limited United Restil Limited Wipro Limited Majesco Limited Majesco Limited Hindustan Unilever Limited Marico Limited Divis Laboratories Limited Indian Hotels Co. Limited Indian Hotels Co. Limited IciCI Lombard General Insurance Company Limited IciCi Lombard General Insurance Company Limited	0.29 0.29 0.29 0.29 0.29 0.29 0.9 L] 0.23 9.15 0.94 0.77 0.58 0.53 0.49 0.36 0.29 0.27 0.26 0.22 0.21 0.20 0.20 0.19 0.18 0.16 0.16 0.16 0.15 0.15 0.14 0.14 0.13 0.13 0.13 0.13 0.13 0.12 0.12 0.10 0.10 0.10 0.10
9.75% Tata Motors Ltd NCD (MD 24/05/2020) 8.19% IRFC NCD (MD 27/04/2019) 8.30% Rural Electrification Corpn. Ltd. NCD (MD 10/04/2025) 8.40% Power Grid Corporation NCD (MD 27/05/2030) Equity HDFC Bank Limited Reliance Industries Limited Housing Development Finance Corporation ICICI Bank Limited Infosys Limited ITC Limited Larsen & Toubro Limited Zee Entertainment Enterprises Limited United Breweries Limited Wotak Mahindra Bank Limited Axis Bank Limited Axis Bank Limited Mahindra & Mahindra Limited State Bank of India Delta Corp Limited Sun Pharmaceuticals Industries Limited Maruti Suzuki India Limited IndusInd Bank Limited Bajaj Finserv Limited Vipro Limited Nestle India Limited Nestle India Limited Nestle India Limited Chambal Fertilisers N Chemicals Limited Container Corporation Of India Limited Majesco Limited Hindustan Unilever Limited Marico Limited Marico Limited Marico Limited Marico Limited Marico Limited Marico Limited Indian Hotels Co. Limited IciCi Lombard General Insurance Company Limited	0.29 0.29 0.29 0.29 0.29 0.29 0.21 0.36 0.29 0.27 0.26 0.22 0.21 0.20 0.20 0.20 0.19 0.18 0.16 0.16 0.15 0.15 0.14 0.14 0.13 0.13 0.13 0.13 0.12 0.12 0.10 0.10 0.10

Eicher Motors Limited Sun Tv Network Limited Castrol India Limited	
Castrol India Limited	0.09
	0.09
	0.08
Cholamandalam Investment And Finance Company	
Limited	0.08
S.P.Apparels Limited	0.08
Persistent Systems Limited	0.04
6% Zee Entertainment Enterprises Ltd Cum Red Non Con	0.04
Pref Share	0.01
Fine Organics Ltd	0.01
Time organics Eta	0.01
MMI, Deposits, CBLO & Others	2.51
HDFC Liquid Fund-Growth	0.23
Cash & Cash Equivalent	2.27
Cush & Cush Equivalent	2.21
Builder Fund	
Government Securities	32.41
8.28% GOI 2027 (MD 21/09/2027)	6.43
7.59% GOI 2026 (MD 11/01/2026)	5.71
6.97% GOI 2026 (MD 06/09/2026)	5.15
8.17% GOI 2044 (MD 01/12/2044)	4.02
7.88% GOI 2030 (MD 19/03/2030)	3.86
8.32% GOI (MD 02/08/2032)	3.09
· · · · · · · · · · · · · · · · · · ·	
7.95% GOI 2032 (28.08.2032)	1.65
8.30% GOI 2040 (MD 02/07/2040)	1.41
8.08% GOI (MD 02/08/2022)	0.97
7.80% GOI (MD 11/04/2021)	0.11
Corporate Debt	45.52
Housing Developement Finance Corp ZCB SR-Q 013	/ 22
(MD 09/03/2020)	4.32
9.25% Power Grid Corporation Ltd NCD (MD 09/03/2027)	3.16
9.475% Aditya Birla Finance Ltd NCD G-8	2 1 1
(MD 18/03/2022)	3.11
8.65% RECI Ltd NCD (MD 15/01/2019)	3.09
7.99% Tata Motors Fin Ltd NCD. Zero Coupon	21/
(7.99% XIRR) NCD	2.14
8.50% IRFC NCD (MD 22/06/2020)	2.01
8.85% Axis Bank NCD (MD 05/12/2024)	1.92
8.50% NHPC Ltd NCD SR-T STRRP D (MD 14/07/2022)	1.89
· · · · · ·	
8.65% India Infradebt Ltd NCD (MD 21/08/2020)	1.89
8.29% Mtnl NCD (MD 28/11/2024) Series IV-D 2014	1.89
8.042% Bajaj Finance Limited NCD (Option I)	1.87
(MD 10/05/2021)	
7.40% GRUH Finance Ltd NCD (MD 30/09/20) F-010	1.86
8.12% Export Import Bank Of India NCD (MD 25/04/2031)	1.84
SR-T02	
8.40% Larsen & Toubro Ltd NCD (MD 24/09/2020)	1.51
8.45% HDFC Ltd. NCD MD (18/05/2026) (Series P - 012)	1.51
8.19% IRFC NCD (MD 27/04/2019)	1.50
9.39% Power Finance Corporation Ltd NCD	1.00
(MD 27/08/2029)	1.00
8.70% Power Finance Corporation Ltd. NCD	0.98
(MD 14/05/2020)	0.50
9.35% Rural Electrification Corpn. Ltd. NCD	0.97
(MD 15/06/2022)	0.57
8.50% Repco Home Finance Ltd NCD (MD 04/10/2019)	0.94
9.95% Tata Motors Ltd. NCD (MD 02/03/2020)	0.76
8.72% Kotak Mahindra Bank Ltd NCD (MD 14/01/2022)	0.76
8.74% Mahindra Rural Housing Finance NCD	0.75
	0.73
(MD 05/08/2019)	0.75
8.30% Rural Electrification Corpn. Ltd. NCD	
8.30% Rural Electrification Corpn. Ltd. NCD (MD 10/04/2025)	0.70
8.30% Rural Electrification Corpn. Ltd. NCD (MD 10/04/2025) 9.39% Power Finance Corporation Ltd NCD	0.59
8.30% Rural Electrification Corpn. Ltd. NCD (MD 10/04/2025) 9.39% Power Finance Corporation Ltd NCD (MD 27/08/2024)	0.59
8.30% Rural Electrification Corpn. Ltd. NCD (MD 10/04/2025) 9.39% Power Finance Corporation Ltd NCD (MD 27/08/2024) 7.17% NHAI NCD MD (23/12/2021)	0.59
8.30% Rural Electrification Corpn. Ltd. NCD (MD 10/04/2025) 9.39% Power Finance Corporation Ltd NCD (MD 27/08/2024) 7.17% NHAI NCD MD (23/12/2021) 9.61% Power Finance Corporation Ltd (MD 29/06/2021)	0.59
8.30% Rural Electrification Corpn. Ltd. NCD (MD 10/04/2025) 9.39% Power Finance Corporation Ltd NCD (MD 27/08/2024) 7.17% NHAI NCD MD (23/12/2021) 9.61% Power Finance Corporation Ltd (MD 29/06/2021) 8.85% Power Grid Corpn. 0f India Ltd. NCD	0.59
8.30% Rural Electrification Corpn. Ltd. NCD (MD 10/04/2025) 9.39% Power Finance Corporation Ltd NCD (MD 27/08/2024) 7.17% NHAI NCD MD (23/12/2021) 9.61% Power Finance Corporation Ltd (MD 29/06/2021) 8.85% Power Grid Corpn. Of India Ltd. NCD (MD 19/10/2022)	0.59 0.55 0.39 0.38
8.30% Rural Electrification Corpn. Ltd. NCD (MD 10/04/2025) 9.39% Power Finance Corporation Ltd NCD (MD 27/08/2024) 7.17% NHAI NCD MD (23/12/2021) 9.61% Power Finance Corporation Ltd (MD 29/06/2021) 8.85% Power Grid Corpn. 0f India Ltd. NCD (MD 19/10/2022) 9.75% Tata Motors Ltd NCD (MD 24/05/2020)	0.59 0.55 0.39 0.38
8.30% Rural Electrification Corpn. Ltd. NCD (MD 10/04/2025) 9.39% Power Finance Corporation Ltd NCD (MD 27/08/2024) 7.17% NHAI NCD MD (23/12/2021) 9.61% Power Finance Corporation Ltd (MD 29/06/2021) 8.85% Power Grid Corpn. Of India Ltd. NCD (MD 19/10/2022) 9.75% Tata Motors Ltd NCD (MD 24/05/2020) 8.49% L&T Infra Debt Fund Ltd NCD (MD 28/01/2025)	0.59 0.55 0.39 0.38
8.30% Rural Electrification Corpn. Ltd. NCD (MD 10/04/2025) 9.39% Power Finance Corporation Ltd NCD (MD 27/08/2024) 7.17% NHAI NCD MD (23/12/2021) 9.61% Power Finance Corporation Ltd (MD 29/06/2021) 8.85% Power Grid Corpn. Of India Ltd. NCD (MD 19/10/2022) 9.75% Tata Motors Ltd NCD (MD 24/05/2020) 8.49% L&T Infra Debt Fund Ltd NCD (MD 28/01/2025) 8.12% ONGC Mangalore Petrochemicals Limited NCD	0.59 0.55 0.39 0.38
8.30% Rural Electrification Corpn. Ltd. NCD (MD 10/04/2025) 9.39% Power Finance Corporation Ltd NCD (MD 27/08/2024) 7.17% NHAI NCD MD (23/12/2021) 9.61% Power Finance Corporation Ltd (MD 29/06/2021) 8.85% Power Grid Corpn. Of India Ltd. NCD (MD 19/10/2022) 9.75% Tata Motors Ltd NCD (MD 24/05/2020) 8.49% L&T Infra Debt Fund Ltd NCD (MD 28/01/2025) 8.12% ONGC Mangalore Petrochemicals Limited NCD (MD 10/06/2019)	0.59 0.55 0.39 0.38 0.38 0.38
8.30% Rural Electrification Corpn. Ltd. NCD (MD 10/04/2025) 9.39% Power Finance Corporation Ltd NCD (MD 27/08/2024) 7.17% NHAI NCD MD (23/12/2021) 9.61% Power Finance Corporation Ltd (MD 29/06/2021) 8.85% Power Grid Corpn. Of India Ltd. NCD (MD 19/10/2022) 9.75% Tata Motors Ltd NCD (MD 24/05/2020) 8.49% L&T Infra Debt Fund Ltd NCD (MD 28/01/2025) 8.12% ONGC Mangalore Petrochemicals Limited NCD	0.59 0.55 0.39 0.38 0.38
8.30% Rural Electrification Corpn. Ltd. NCD (MD 10/04/2025) 9.39% Power Finance Corporation Ltd NCD (MD 27/08/2024) 7.17% NHAI NCD MD (23/12/2021) 9.61% Power Finance Corporation Ltd (MD 29/06/2021) 8.85% Power Grid Corpn. Of India Ltd. NCD (MD 19/10/2022) 9.75% Tata Motors Ltd NCD (MD 24/05/2020) 8.49% L&T Infra Debt Fund Ltd NCD (MD 28/01/2025) 8.12% ONGC Mangalore Petrochemicals Limited NCD (MD 10/06/2019) 8.60% Steel Authority Of India (MD 19/11/2019)	0.59 0.55 0.39 0.38 0.38 0.38 0.38
8.30% Rural Electrification Corpn. Ltd. NCD (MD 10/04/2025) 9.39% Power Finance Corporation Ltd NCD (MD 27/08/2024) 7.17% NHAI NCD MD (23/12/2021) 9.61% Power Finance Corporation Ltd (MD 29/06/2021) 8.85% Power Grid Corpn. Of India Ltd. NCD (MD 19/10/2022) 9.75% Tata Motors Ltd NCD (MD 24/05/2020) 8.49% L&T Infra Debt Fund Ltd NCD (MD 28/01/2025) 8.12% ONGC Mangalore Petrochemicals Limited NCD (MD 10/06/2019) 8.60% Steel Authority Of India (MD 19/11/2019)	0.59 0.55 0.39 0.38 0.38 0.38 0.04
8.30% Rural Electrification Corpn. Ltd. NCD (MD 10/04/2025) 9.39% Power Finance Corporation Ltd NCD (MD 27/08/2024) 7.17% NHAI NCD MD (23/12/2021) 9.61% Power Finance Corporation Ltd (MD 29/06/2021) 8.85% Power Grid Corpn. Of India Ltd. NCD (MD 19/10/2022) 9.75% Tata Motors Ltd NCD (MD 24/05/2020) 8.49% L&T Infra Debt Fund Ltd NCD (MD 28/01/2025) 8.12% ONGC Mangalore Petrochemicals Limited NCD (MD 10/06/2019) 8.60% Steel Authority Of India (MD 19/11/2019) Equity HDFC Bank Limited	0.59 0.55 0.39 0.38 0.38 0.38 0.38 0.04 18.45 1.88
8.30% Rural Electrification Corpn. Ltd. NCD (MD 10/04/2025) 9.39% Power Finance Corporation Ltd NCD (MD 27/08/2024) 7.17% NHAI NCD MD (23/12/2021) 9.61% Power Finance Corporation Ltd (MD 29/06/2021) 8.85% Power Grid Corpn. Of India Ltd. NCD (MD 19/10/2022) 9.75% Tata Motors Ltd NCD (MD 24/05/2020) 8.49% L&T Infra Debt Fund Ltd NCD (MD 28/01/2025) 8.12% ONGC Mangalore Petrochemicals Limited NCD (MD 10/06/2019) 8.60% Steel Authority Of India (MD 19/11/2019) Equity HDFC Bank Limited Reliance Industries Limited	0.59 0.55 0.39 0.38 0.38 0.38 0.04 18.45 1.88 1.52
8.30% Rural Electrification Corpn. Ltd. NCD (MD 10/04/2025) 9.39% Power Finance Corporation Ltd NCD (MD 27/08/2024) 7.17% NHAI NCD MD (23/12/2021) 9.61% Power Finance Corporation Ltd (MD 29/06/2021) 8.85% Power Grid Corpn. Of India Ltd. NCD (MD 19/10/2022) 9.75% Tata Motors Ltd NCD (MD 24/05/2020) 8.49% L&T Infra Debt Fund Ltd NCD (MD 28/01/2025) 8.12% ONGC Mangalore Petrochemicals Limited NCD (MD 10/06/2019) 8.60% Steel Authority Of India (MD 19/11/2019) Equity HDFC Bank Limited Reliance Industries Limited Housing Development Finance Corporation	0.59 0.55 0.39 0.38 0.38 0.38 0.04 18.45 1.88 1.52 1.15
8.30% Rural Electrification Corpn. Ltd. NCD (MD 10/04/2025) 9.39% Power Finance Corporation Ltd NCD (MD 27/08/2024) 7.17% NHAI NCD MD (23/12/2021) 9.61% Power Finance Corporation Ltd (MD 29/06/2021) 8.85% Power Grid Corpn. Of India Ltd. NCD (MD 19/10/2022) 9.75% Tata Motors Ltd NCD (MD 24/05/2020) 8.49% L&T Infra Debt Fund Ltd NCD (MD 28/01/2025) 8.12% ONGC Mangalore Petrochemicals Limited NCD (MD 10/06/2019) 8.60% Steel Authority Of India (MD 19/11/2019) Equity HDFC Bank Limited Reliance Industries Limited Housing Development Finance Corporation ICICI Bank Limited	0.59 0.55 0.39 0.38 0.38 0.38 0.04 18.45 1.88 1.52 1.15 1.09
8.30% Rural Electrification Corpn. Ltd. NCD (MD 10/04/2025) 9.39% Power Finance Corporation Ltd NCD (MD 27/08/2024) 7.17% NHAI NCD MD (23/12/2021) 9.61% Power Finance Corporation Ltd (MD 29/06/2021) 8.85% Power Grid Corpn. Of India Ltd. NCD (MD 19/10/2022) 9.75% Tata Motors Ltd NCD (MD 24/05/2020) 8.49% L&T Infra Debt Fund Ltd NCD (MD 28/01/2025) 8.12% ONGC Mangalore Petrochemicals Limited NCD (MD 10/06/2019) 8.60% Steel Authority Of India (MD 19/11/2019) Equity HDFC Bank Limited Housing Development Finance Corporation ICICI Bank Limited Infosys Limited	0.59 0.55 0.39 0.38 0.38 0.38 0.04 18.45 1.88 1.52 1.15
8.30% Rural Electrification Corpn. Ltd. NCD (MD 10/04/2025) 9.39% Power Finance Corporation Ltd NCD (MD 27/08/2024) 7.17% NHAI NCD MD (23/12/2021) 9.61% Power Finance Corporation Ltd (MD 29/06/2021) 8.85% Power Grid Corpn. Of India Ltd. NCD (MD 19/10/2022) 9.75% Tata Motors Ltd NCD (MD 24/05/2020) 8.49% L&T Infra Debt Fund Ltd NCD (MD 28/01/2025) 8.12% ONGC Mangalore Petrochemicals Limited NCD (MD 10/06/2019) 8.60% Steel Authority Of India (MD 19/11/2019) Equity HDFC Bank Limited Reliance Industries Limited Housing Development Finance Corporation ICICI Bank Limited	0.59 0.55 0.39 0.38 0.38 0.38 0.04 18.45 1.88 1.52 1.15 1.09

Kotak Mahindra Bank Limited	0.55
Larsen & Toubro Limited	0.54
Zee Entertainment Enterprises Limited	0.53
Mahindra & Mahindra Limited	0.50
United Breweries Limited	0.44
Axis Bank Limited	0.41
Asian Paints Limited	0.37
State Bank of India	0.36
Delta Corp Limited	0.36
Sun Pharmaceuticals Industries Limited	0.33
Maruti Suzuki India Limited	0.33
IndusInd Bank Limited	0.32
Bajaj Finserv Limited	0.32
Nestle India Limited	0.29
Wipro Limited	0.29
Chambal Fertilisers N Chemicals Limited	0.28
Future Retail Limited	0.27
Coal India Limited	0.27
Majesco Limited	0.26
Container Corporation Of India Limited	0.25
Tech Mahindra Limited	0.24
Hindustan Unilever Limited	0.24
Marico Limited	0.21
Divis Laboratories Limited	0.21
Bajaj Finance Limited	0.21
Indian Hotels Co. Limited	0.20
ICICI Lombard General Insurance Company Limited	0.20
ACC Limited	0.19
NTPC Limited	0.19
Dr Reddy Laboratories	0.19
KNR Constructions Limited	0.18
Eicher Motors Limited	0.17
Sun Tv Network Limited	0.16
Castrol India Limited	0.16
S.P.Apparels Limited	0.14
6% Zee Entertainment Enterprises Ltd Cum Red Non Con	0.03
Pref Share	
HG Infra Engineering Ltd	0.02
Fine Organics Ltd	0.02
MMI, Deposits, CBLO & Others	3.62
Reliance Liquid Fund-Growth Option	0.75
UTI- Liquid Fund-Cash Plan-Inst Growth	0.60
Cash & Cash Equivalent	2.27

iquia i una orowai opaon
id Fund-Cash Plan-Inst Growth
sh Equivalent

	Balancer Fund	
	Government Securities	58.85
	8.17% GOI 2044 (MD 01/12/2044)	8.77
	8.33% GOI 2026 (MD 09/07/2026)	7.05
	8.97% GOI 2030 (MD 05/12/2030)	6.52
	9.23% GOI 2043 (MD 23/12/2043)	5.90
	8.20% GOI (MD 15/02/2022)	5.86
	8.60% GOI 2028 (MD 02/06/2028)	5.42
	7.95% GOI 2032 (28/08/2032)	3.11
	5.64% GOI (MD 02/01/2019)	2.34
	8.32% GOI (MD 02/08/2032)	2.13
	8.30% GOI 2042 (MD 31/12/2042)	1.80
	8.79% GOI 2021 (MD 08/11/2021)	1.75
	8.15% GOI 2022 (MD 11/06/2022)	1.72
	6.90% GOI (MD 13/07/2019)	1.67
	7% Fertilizer Co SPL GOI 2022 (MD 10/12/2022)	1.65
	8.08% GOI (MD 02/08/2022)	1.38
	8.83% GOI 2023 (MD 25/11/2023)	0.89
	8.28% GOI (MD 15/02/2032)	0.89
	Corporate Debt	9.70
1	9.39% Power Finance Corporation Ltd NCD	3.37
	(MD 27/08/2019)	3.37
	9.47% Power Grid Corporation Ltd NCD (MD 31/03/2022)	2.59
Ì	0.35% Power Grid Corporation NCD (MD.20/08/2021)	1 72

9.35% Power Grid Corporation NCD (MD 29/08/2021) 8.90% Steel Authority Of India (MD 01/05/2019)

9.36% Power Finance Corpn. Ltd. NCD (MD 01/08/2021)

Call Fr 01/05

ITC Limited

ICICI Bank Limited

HDFC Bank Limited

Reliance Industries Limited

Housing Development Finance Corporation

1.72 1.34

0.69 22.88

2.43

2.08

1.81

1.47

1.33

	Larsen & Toubro Limited	1.14
	Infosys Limited	1.12
	Kotak Mahindra Bank Limited	1.02
	Axis Bank Limited	0.66
	Mahindra & Mahindra Limited	0.65
	Crompton Greaves Consumer Electricals Limited	0.62
	Marico Limited	0.54
	Asian Paints Limited	0.52
	Wipro Limited	0.50
	State Bank of India	0.46
	Sun Pharmaceuticals Industries Limited	0.46
	GAIL (India) Limited	0.44
	Dr Reddy Laboratories	0.43
	IndusInd Bank Limited	0.40
	Maruti Suzuki India Limited	0.40
	Zee Entertainment Enterprises Limited	0.40
	ACC Limited	0.39
	Petronet LNG Limited	0.38
	KPIT Technologies Limited	0.37
	Bajaj Finserv Limited	0.28
	Majesco Limited	0.27
	Bharti Airtel Limited	0.27
	Tech Mahindra Limited	0.26
	Ambuja Cements Limited	0.26
	Ultratech Cement Limited	0.24
	Indian Oil Corporation Limited	0.23
	NTPC Limited	0.23
	Cyient Limited	0.19
	S.P.Apparels Limited	0.18
	Persistent Systems Limited	0.16
	Welspun India Limited	0.12
	Dabur India Limited	0.11
	6% Zee Entertainment Enterprises Ltd Cum Red Non Con	0.02
	Pref Share	
	MMI, Deposits, CBLO & Others	8.57
	Aditya Birla Sun Life Liquid Fund - Growth	3.07
	HDFC Liquid Fund-Growth	2.18
	Reliance Liquid Fund-Growth Option	1.90
	Cash & Cash Equivalent	1.42
	Enhancer Fund	
	Government Securities	28.64
1	9.23% GOI 2043 (MD 23/12/2043)	3.25
_	<u> </u>	3.25
_	8.60% GOI 2028 (MD 02/06/2028)	
	9.20% GOI 2030 (MD 30/09/2030)	1.66

Government Securities	28.64
9.23% GOI 2043 (MD 23/12/2043)	3.25
8.60% GOI 2028 (MD 02/06/2028)	3.13
9.20% GOI 2030 (MD 30/09/2030)	1.66
8.13% GOI 2045 (MD 22/06/2045)	1.61
7.06% GOI 2046 (MD 10/10/2046)	1.53
7.88% GOI 2030 (MD 19/03/2030)	1.36
6.97% GOI 2026 (MD 06/09/2026)	1.27
7.59% GOI 2029 (MD 20/03/2029)	1.18
8.17% GOI 2044 (MD 01/12/2044)	1.15
8.26% GOI 2027 (MD 02/08/2027)	0.99
8.40% GOI 2024 (MD 28/07/2024)	0.98
8.28% GOI (MD 15/02/2032)	0.97
7.95% GOI 2032 (28/08/2032)	0.78
8.33% GOI 2026 (MD 09/07/2026)	0.77
7.40% GOI 2035 (MD 09/09/2035)	0.76
8.28% GOI 2027 (MD 21/09/2027)	0.71
8.24% GOI (MD 15/02/2027)	0.69
8.30% GOI 2042 (MD 31/12/2042)	0.64
6.79% GOI 2029 (MD 26/12/2029)	0.62
7.50% GOI 2034 (10/08/2034)	0.56
8.20% GOI 2025 (MD 24/09/2025)	0.41
8.22% State Developement -Punjab SPL 2026 (MD 30/03/2026)	0.39
8.33% GOI 2036 (07/06/2036)	0.38
8.83% GOI 2041 (MD 12/12/2041)	0.25
7.17% GOI 2028 (MD 08/01/2028)	0.23
8.32% GOI (MD 02/08/2032)	0.22
8.35% GOI 2022 (MD14/05/2022)	0.20
8.43% State Developement Loan-Tn 2028 (MD 07/03/2028)	0.16
7.73% GOI 2034 (MD 19/12/2034)	0.16
7% Fertilizer Co SPL GOI 2022 (MD 10/12/2022)	0.15
8.83% GOI 2023 (MD 25/11/2023)	0.14
6.62% GOI 2051 (MD 28/11/2051)	0.14

8.24% GOI 2033 (MD 10/11/2033)	0.13
9.63% State Developement -Maharashtra 2024	0.12
(MD 12/02/2024)	
8.20% GOI Oil SPL Bond 2023 (MD - 10/11/2023)	0.12
8.30% GOI 2040 (MD 02/07/2040)	0.10
8.91% State Developement -Andhra Pradesh 2022 (MD 21/11/2022)	0.08
8.85% State Developement Loan-Maharashtra2022	
(MD 03/10/2022)	0.08
9.95% Food Corporation Of India NCD (MD 07/03/2022)	0.08
8.19% GOI 2020 (MD 16/01/2020)	0.07
10.18% GOI 2026 (M/D 11/09/2026)	0.07
8.13% GOI (MD 21/09/2022)	0.06
8.30% Fertilizer Co GOI (MD 07/12/2023)	0.05
7.80% GOI (MD 11/04/2021)	0.05
6.13% GOI 2028 (MD 04/06/2028)	0.03
8.03% FCI SPL Bonds (MD 15/12/2024)	0.03
8.97% GOI 2030 (MD 05/12/2030)	0.03
5.64% GOI (MD 02/01/2019)	0.02
8.15% GOI FCI SB Bonds (MD 16/10/2022)	0.01
6.30% GOI 2023 (MD 09/04/2023)	0.01
7.94% GOI Bond 24-05-2021	0.01
8.20% GOI Oil (MD 12/02/2024)	0.01
8.40% Oil Mkt Co GOI Bond 2026 (MD 29/03/2026)	0.01
7.80% GOI (MD 03/05/2020)	0.01
8.15% GOI 2022 (MD 11/06/2022)	0.01
8.20% GOI (MD 15/02/2022)	0.01
7.95% GOI Fertilizers Co SPL Bonds (MD 18/02/2026)	0.002
8.23% FCI GOI Bond 2027 (MD 12/02/2027)	0.002
8.00% Oil Mkt Co GOI Bond 2026	0.001
6.90% Oil Mkt Co GOI Bond 2026 (MD 04/02/2026)	0.001
7.59% GOI 2026 (MD 11/01/2026)	0.001
10.70% GOI 22/04/2020	0.001
6.01% GOI 2028 (MD 25/03/2028)	0.0004
Corporate Debt	33.15
2% Tata Steel Ltd NCD (MD 23/04/2022)	1.17
8.90% SBI 10 Year Basel 3 Compliant Tier 2	0.80
SR 1(02/11/28)	
9.55% Hindalco Industries Ltd. NCD (MD 25/04/2022)	0.76

Corporate Debt	33.15
2% Tata Steel Ltd NCD (MD 23/04/2022)	1.17
8.90% SBI 10 Year Basel 3 Compliant Tier 2	0.80
SR 1(02/11/28)	0.00
9.55% Hindalco Industries Ltd. NCD (MD 25/04/2022)	0.76
9.05% SBI Perpetual NCD (Call- 27/01/2020) Step Up	0.74
Rate 9.55	
7.23% Power Finance Corpn. Ltd. NCD (MD 05/01/2027)	0.58
(SR:155) 9.475% Aditya Birla Finance Ltd NCD G-8	
(MD 18/03/2022)	0.51
9.10% SBI Perpetual NCD Call/Step-Up 25/11/2019	0.47
7.50% Apollo Tyres Limited Maturity 20Th Oct 2023	0.47
9.39% Power Finance Corporation Ltd NCD	0.43
(MD 27/08/2029)	0.42
Aditya Birla Fashion & Retail Ltd ZCB (MD 14/08/2021)	0.40
9.02% Rural Electrification Corpn. Ltd. NCD	
(MD 19/11/2022)	0.40
8.75% Larsen & Toubro Ltd Part Pay Stepup 9.15	
NCD 11/05/202	0.39
8.65% Larsen & Tubro Ltd. Reset 8.95%	0.20
(MD 26/05/2020)	0.39
9.02% Tata Motors Ltd NCD (MD 10/12/2021)	0.39
8.45% IRFC NCD (MD 04/12/2028)	0.39
8.5250% LIC Housing Finance Ltd. NCD (MD 24/09/2020)	0.39
8.39% NABARD NCD (MD 19/07/2021) Series 19D	0.39
8.03% Power Finance Corporation Ltd NCD	0.20
(MD 02/05/2026) (Put)	0.39
8.27% Rural Electrification Corpn. Ltd. NCD	0.39
(MD 06/02/2025)	
9.60% Hindalco Industries Ltd. NCD (MD 02/08/2022)	0.38
7.60% Axis Bank Ltd NCD (MD 20/10/2023)	0.38
Kotak Mahindra Investments Ltd 0% NCD	0.37
(MD 26/07/2019)	
8.15% Tata Steel Ltd NCD (MD 01/10/2026)	0.37
7.30% Power Grid Corporation NCD (MD 19/06/2027)	0.36
8.50% Repco Home Finance Ltd NCD (MD 04/10/2019)	0.35
9.35% Rural Electrification Corpn. Ltd. NCD	0.35
(MD 15/06/2022)	
8.72% Kotak Mahindra Bank Ltd NCD (MD 14/01/2022)	0.35
8.63% L&T Infra Debt Fund Ltd NCD (MD 07/01/2026)	0.31
Series	0.21
9.75% Tata Motors Ltd NCD (MD 24/05/2020)	0.31
8.57% Rural Electrification Corpn. Ltd. NCD	0.31
(MD 21/12/2024) 8.70% Power Finance Corpn Ltd NCD (MD 15/01/2020)	0.31
-	
8.39% HDFC Ltd NCD (MD 15/03/19) Series 0-008	0.31
8.30% Steel Authority Of India (MD 21/01/2020)	0.31

7.95% LIC Housing Finance Ltd. NCD (MD 24/03/2022)

0.31

7.60% Tata Sons Ltd. NCD (MD 11/09/2023) 0.31 10.70% IRFC NCD (MD 11/09/2023) 0.30 7.75% LICH Housing Finance Ltd NCD (MD 05/01/2019) 0.28 9.15% Larsen & Toubro Ltd NCD (MD 05/01/2019) 0.28 9.15% Larsen & Toubro Ltd NCD (MD 19/02/2021) Series 2 0.25 9.15% Larsen & Toubro Ltd NCD (MD 10/10/203) 0.25 9.25% LCH Chousing Finance Ltd NCD (MD 10/10/203) 0.25 9.25% Reliance Jio Infocorma Limited NCD 0.24 4.00 16/06/2024) 0.24 9.30% HDFC Ltd NCD (MD 18/01/2021) 0.24 8.65% India Infradeal Ltd NCD (MD 15/11/2020) 0.24 8.65% India Infradeal Ltd NCD (MD 17/10/2024) 0.23 8.65% India Infradeal Ltd NCD (MD 17/10/2023) 0.23 8.65% Tata Capital Financial Services Ltd NCD 0.23 M. 10/30/2020) 0.23 9.15% SB Perpetual NCD (Call- 14/08/2019) 0.19 Step Up Rate 9.6% 0.19 9.15% SB Perpetual NCD (Call- 14/08/2019) 0.16 MD 27/07/2025) 0.18 8.25% Royal Eric George Train NCD (MD 07/03/2021) 0.16 MD 27/07/2025) 0.16 8.25% Eric	8.50% IRFC NCD (MD 22/06/2020)	0.31
7.75% LIC Housing Finance Ltd NCD (MD 05/01/2019)	7.60% Tata Sons Ltd. NCD (MD 14/12/2021)	0.31
1.7.353 9.15% Larsen & Toubro Ltd NCD (MD 05/01/2019) 9.15% Larsen & Toubro Ltd NCD (MD 19/02/2021) Series 2 9.259 9.15% SBI Perp NCD Call 18/01/2020 Stepup 9.65 9.25% Reliance pilo Infocomm Limited NCD (MD 16/06/2024) 9.30% HDFC Ltd NCD (MD 18/01/2020) 9.30% HDFC Ltd NCD (MD 18/01/2021) 9.30% HDFC Ltd NCD (MD 18/01/2021) 9.30% HDFC Ltd NCD (MD 18/01/2021) 9.248 8.65% India Infradebt Ltd NCD (MD 21/08/2020) 9.28 8.48% Power Finance Corpn. Ltd. NCD (MD 15/11/2020) 9.24 8.65% India Infradebt Ltd NCD (MD 21/08/2020) 9.28 8.85% Tata Capital Financial Services Ltd NCD (MD 03/05/2019) 9.60% LCICl Bank Ltd NCD (MD 07/10/2023) 9.19% SBI Perpetual NCD (Gall-14/08/2019) 9.19% SBI Perpetual NCD (MD 07/03/2021) 9.16 9.59% SBI Perpetual Call 20/09/20 Step Up 50Bps 9.10% Lat Housing Finance Ltd NCD (MD 15/07/2028) (16 9.20% Lat' Housing Finance Ltd NCD MD 16/07/2029) 9.16 9.59% NBI Perpetual Call 20/09/20 Step Up 50Bps 9.20% Lat' Housing Finance Ltd NCD MD 16/07/2020) 9.16 9.59% NBI Perpetual Call 20/09/20 Step Up 50Bps 9.20% Lat' Housing Finance Ltd NCD MD 24/06/2021) 9.16 9.25% ND 16/07/2020) 9.16 9.25% Aditya Birla Finance Ltd NCD MD 24/06/2021) 9.16 9.25% Aditya Birla Finance Ltd NCD (MD 24/06/2021) 9.16 9.25% Aditya Birla Finance Ltd NCD (MD 24/06/2021) 9.16 9.25% Aditya Birla Finance Ltd NCD (MD 25/04/2023) 9.17 9.25% Edit Perry India (MD 27/04/2021) 9.15 9.25% Edit Perry India (MD 27/04/2021) 9.15 9.25% Edit Perry India (MD 27/04/2021) 9.15		0.30
Bharti Telecom Ltd. ZCB (MD 19/02/2021) Series 2 9.15% SBI Perp NCD Call 18/01/2020 Stepup 9.65 0.25 9.25% LLF ONUSIng Finance Ltd NCD (MD 10/12/023) 0.25 9.25% Reliance Jio Infocomm Limited NCD	Tr 353	
9.15% SBI Perp NCD Call 18/01/2020 Stepup 9.65 0.25 9.25% Reliance Io Infocomm Limited NCD 0.24 9.25% Reliance Io Infocomm Limited NCD 0.24 9.30% HDFC Ltd NCD (MD 18/01/2021) 0.24 9.30% HDFC Ltd NCD (MD 18/01/2020) 0.23 8.48% Power Finance Corpn. Ltd. NCD (09/12/2024) 0.23 8.48% Power Finance Corpn. Ltd. NCD (09/12/2024) 0.23 8.48% Power Finance Corpn. Ltd. NCD (09/12/2024) 0.23 8.48% Power Finance Corporation Ltd. NCD 0.23 M.D 03/05/2019) 0.23 8.70% Power Finance Corporation Ltd. NCD 0.20 M.D 14/05/2020) 0.20 9.19% SBI Perpetual NCD (Call - 14/08/2019) 0.19 9.15% ICIC Bank Ltd NCD (MD 31/12/2022) 0.19 9.15% ICIC Bank Ltd NCD (MD 31/12/2022) 0.19 9.19% SBI Perpetual NCD (CMD 15/07/2028) 0.10 8.29% Raria Electrification Corpn. Ltd. NCD 0.18 M.D 14/07/2023) 0.16 9.39% Power Grid Corporation NCD (MD 29/08/2021) 0.16 8.70% Power Grid Corporation NCD (MD 15/07/2028) [C] 0.16 8.70% NHPC Ltd NCD SR-T STRRP J (MD 14/07/2029) 0.16 <		
9.25% LIC Housing Finance Ltd NCD (MD 10/10/2023) 0.25 9.25% Reliance Jio Infocormm Limited NCD 0.24 9.30% HDFC Ltd NCD (MD 18/01/2021) 0.24 8.65% India Infradebt Ltd NCD (MD 15/11/2020) 0.23 8.65% India Infradebt Ltd NCD (MD 21/08/2020) 0.23 8.48% Power Finance Corpn. Ltd. NCD (09/12/2024) 0.23 8.65% India Infradebt Ltd NCD (MD 07/10/2023) 0.23 8.65% India Infradebt Ltd NCD (MD 07/10/2023) 0.23 8.70% Power Finance Corpnetion Ltd. NCD (MD 14/05/2020) 9.1% SBI Perpetual NCD (Call - 14/08/2019) 0.20 8.1% ICICI Bank Ltd NCD (MD 31/12/2022) 0.19 9.15% ICICI Bank Ltd NCD (MD 31/12/2022) 0.19 9.15% ICICI Bank Ltd NCD (MD 31/12/2022) 0.19 9.39% Power Grid Corporation OF India Ltd NCD 0.16 MD 21/02/2025) 0.16 8.82% Rural Electrification Corpn. Ltd. NCD 0.16 9.15% ICIC Bank Ltd NCD (MD 07/03/2020) 0.16 8.70% La Vita More Finance Ltd NCD (MD 27/03/2021) 0.16 8.70% Power Grid Corporation NCD (MD 29/08/2021) 0.16 8.70% Power Grid Corporation NCD (MD 29/08/2021) 0.16	·	
9.25% Reliance Jio Infocomm Limited NCD (MD 16/06/2024) 9.30% HDPC Ltd NCD (MD 18/01/2021) 9.24 8.75% Power Finance Corpn. Ltd. NCD (MD 15/11/2020) 9.23 8.65% India Infradebt Ltd NCD (MD 21/08/2020) 9.23 8.68% Power Finance Corpn. Ltd. NCD (99/12/2024) 9.23 8.68% Tata Capital Financial Services Ltd NCD (MD 03/05/2019) 9.23 8.760% ICICI Bank Ltd NCD (MD 07/10/2023) 9.156 SBI Perpetual NCD (Gall-14/08/2019) 9.156 SBI Perpetual NCD (Gall-14/08/2019) 9.158 ICICI Bank Ltd NCD (MD 31/12/2022) 9.196 SBI Perpetual NCD (Gall-14/08/2019) 9.158 ICICI Bank Ltd NCD (MD 31/12/2022) 9.196 SBI Perpetual NCD (Gall-14/08/2019) 9.158 ICICI Bank Ltd NCD (MD 31/12/2022) 9.196 SBI Perpetual NCD (Gall-14/08/2019) 9.158 ICICI Bank Ltd NCD (MD 31/12/2022) 9.196 SBI Perpetual NCD (MD 07/03/2021) 9.196 SBI Perpetual NCD (MD 07/03/2021) 9.196 SBI Perpetual NCD (MD 07/03/2021) 9.196 Nata Motors Ltd NCD (MD 07/03/2021) 9.196 Nata Motors Ltd NCD (MD 07/03/2021) 9.196 Nata Motors Ltd NCD (MD 07/03/2020) 9.196 SBI Perpetual Call 20/09/20 Step Up 50Bps 9.196 Nata Motors Ltd NCD (MD 07/03/2020) 9.1		
9.30% HDFC Ltd NCD (MD 18/01/2021) 0.24 8.78% Power Finance Corpn. Ltd. NCD (MD 15/11/2020) 0.23 8.65% India Infradebt Ltd NCD (MD 21/08/2020) 0.23 8.48% Power Finance Corpn. Ltd. NCD (09/12/2024) 0.23 8.48% Power Finance Corpn. Ltd. NCD (09/12/2024) 0.23 8.68% Tata Capital Financial Services Ltd NCD (MD 03/05/2019) 0.23 7.60% (ICIC Bank Ltd NCD (MD 07/10/2023) 0.23 8.70% Power Finance Corporation Ltd. NCD (MD 14/05/2020) 0.19 9.15% ICICI Bank Ltd NCD (MD 31/12/2022) 0.10 8.89% Power Grid Corporation Of India Ltd NCD (MD 20/03/2021) 0.16 9.15% RURL (Including Finance Ltd NCD (MD 29/08/2021) 0.16 9.20% Lax Housing Finance Ltd NCD (MD 15/07/2028) [C] 0.16 9.20% Lax Housing Finance NCD (MD 16/01/2020) 0.16 9.20% Lax Housing Finance NCD (MD 16/01/2020) 0.16 8.75% Indiabults Housing Finance Ltd NCD (MD 23/01/2020) 0.16 8.75% Indiabults Housing Finance Ltd NCD (MD 24/06/2021) 0.16	9.25% Reliance Jio Infocomm Limited NCD	
8.78% Power Finance Corpn. Ltd. NCD (MD 15/11/2020) 0.24 8.65% India Infradebt Ltd NCD (MD 21/08/2020) 0.23 8.48% Power Finance Corpn. Ltd. NCD (09/12/2024) 0.23 8.85% Tata Capital Financial Services Ltd NCD (MD 03/05/2019) 0.23 7.60% ICICI Bank Ltd NCD (MD 07/10/2023) 0.23 8.70% Power Finance Corporation Ltd. NCD (MD 14/05/2020) 0.19 9.1% SBI Perpetual NCD (Call- 14/08/2019) 0.19 9.15% ICICI Bank Ltd NCD (MD 31/12/2022) 0.19 8.29% Rural Electrification Corpn. Ltd. NCD 0.18 MD 20/10/2025) 0.16 9.60% LIC Housing Finance Ltd NCD (MD 07/03/2021) 0.16 9.70% Tata Motors Ltd NCD (MD 07/05/2020) 0.16 9.70% LXT Housing Finance NCD (MD 16/01/2020) 0.16 8.75% Indiabults Housing Finance NCD (MD 14/07/2028) 0.16 8.75% Indiabults Housing Finance Ltd NCD (MD 14/07/2028) 0.		N 24
8.48% Power Finance Corpn. Ltd. NCD (09/12/2024) 0.23 Series 124 8.85% Tata Capital Financial Services Ltd NCD MD 03/05/2019) 0.23 7.60% EICIC Bank Ltd NCD (MD 07/10/2023) 0.20 8.70% Power Finance Corporation Ltd. NCD 0.19 MD 14/05/2020) 0.19 9.15% ICICI Bank Ltd NCD (Call- 14/08/2019) 0.19 8.93% Power Grid Corporation Of India Ltd NCD 0.18 MD 20/10/2025) 0.18 8.82% Rural Electrification Corpn. Ltd. NCD 0.17 MD 20/10/2023) 0.16 9.60% LLG Housing Finance Ltd NCD (MD 07/03/2021) 0.16 9.35% Power Grid Corporation NCD (MD 15/07/2028) [C] 0.16 9.90% Tata Motors Ltd NCD (MD 07/05/2020) 0.16 9.90% Tata Motors Ltd NCD (MD 07/05/2020) 0.16 9.90% Tata Motors Ltd NCD (MD 16/01/2020) 0.16 9.90% Tata Motors Ltd NCD SR-T STRRP K (MD 14/07/2028) 0.16 9.20% L&T Housing Finance NCD (MD 16/01/2020) 0.16 8.50% NHPC Ltd NCD (MD 09/03/2020) 0.16 8.50% NHPC Ltd NCD GNT STRRP J (MD 14/07/2028) 0.16 8.75% Indiabulls Housing Finance Ltd NCD (MD 24/06/2021)		
Series 124 8.85% Tata Capital Financial Services Ltd NCD 0.23 8.85% Tata Capital Financial Services Ltd NCD 0.23 7.60% ICICI Bank Ltd NCD (MD 07/10/2023) 0.23 8.70% Power Finance Corporation Ltd. NCD 0.20 MMD 14/05/2020) 0.19 9.1% SBI Perpetual NCD (Call- 14/08/2019) 0.19 9.15% ICICI Bank Ltd NCD (MD 31/12/2022) 0.19 8.93% Power Grid Corporation Of India Ltd NCD 0.18 MB 20/10/2025) 0.17 8.82% Rural Electrification Corpn. Ltd. NCD 0.17 MD 12/04/2023) 0.16 9.60% LIC Housing Finance Ltd NCD (MD 07/03/2021) 0.16 8.70% Power Grid Corporation NCD (MD 15/07/2028) [C] 0.16 8.70% Power Grid Corporation NCD (MD 15/07/2028) [C] 0.16 9.90% Tata Mctors Ltd NCD (MD 07/05/2020) 0.16 9.50% SBI Perpetual Call 20/09/20 Step Up 50Bps 0.16 9.50% NHPC Ltd NCD SR-T STRRP K (MD 14/07/2029) 0.16 8.50% NHPC Ltd NCD SR-T STRRP K (MD 14/07/2028) 0.16 8.75% Indiabults Housing Finance Ltd NCD (MD 24/06/2021) 0.16 4.6 Y27016 0.16 8.29% Power Grid Corporation NCD	8.65% India Infradebt Ltd NCD (MD 21/08/2020)	0.23
MD 03/05/2019	•	0.23
8.70% Power Finance Corporation Ltd. NCD 0.20 (MD 14/05/2020) 0.19 9.1% SSIP Perpetual NCD (Call- 14/08/2019) 0.19 9.1% SSIP Perpetual NCD (Call- 14/08/2019) 0.19 9.1% SSIP Perpetual NCD (MD 31/12/2022) 0.19 9.3% Power Grid Corporation Of India Ltd NCD 0.18 MB 20/10/2025) 8.82% Rural Electrification Corpn. Ltd. NCD 8.82% Rural Electrification Corpn. Ltd. NCD 0.16 9.35% Power Grid Corporation NCD (MD 07/03/2021) 0.16 9.35% Power Grid Corporation NCD (MD 15/07/2028) [C] 0.16 9.90% Tata Motors Ltd NCD (MD 07/05/2020) 0.16 9.90% Tata Motors Ltd NCD (MD 07/05/2020) 0.16 9.90% Tata Motors Ltd NCD SR-T STRRP K (MD 14/07/2028) 0.16 9.20% L&T Housing Finance NCD (MD 16/01/2020) 0.16 8.50% NHPC Ltd NCD GNT STRRP J (MD 14/07/2028) 0.16 8.75% Indiabulls Housing Finance Ltd NCD SR L 0.16 8.75% Indiabulls Housing Finance Ltd NCD (MD 24/06/2021) 0.16 8.75% Aditya Birla Finance Ltd NCD (MD 23/01/2020) 0.16 8.75% Aditya Birla Finance Ltd NCD (MD 23/01/2020) 0.16 8.29% MTNL NCD (MD 28/11/2024) Series IV-D 2014	·	0.23
MD 14/05/2020) 9.1% SBI Perpetual NCD (Call- 14/08/2019) 9.15% ICICI Bank Ltd NCD (MD 31/12/2022) 0.19 9.35% Power Grid Corporation Of India Ltd NCD (MD 22/01/2023) 0.17 0.18		0.23
9.1% SBI Perpetual NCD (Call- 14/08/2019) 0.19 Step Up Rate 9.6% 0.19 9.15% ICICI Bank Ltd NCD (MD 31/12/2022) 0.18 8.93% Power Grid Corporation Of India Ltd NCD (MD 20/10/2025) 0.17 8.82% Rural Eleterification Corpn. Ltd. NCD (MD 12/04/2023) 0.16 9.5% Power Grid Corporation NCD (MD 29/08/2021) 0.16 8.70% Power Grid Corporation NCD (MD 15/07/2028) [C] 0.16 9.90% Tata Motors Ltd NCD (MD 07/05/2020) 0.16 9.90% Tata Motors Ltd NCD (MD 07/05/2020) 0.16 9.5% SBI Perpetual Call 20/09/20 Step Up 50Bps 0.16 9.50% NHPC Ltd NCD SR-T STRRP K (MD 14/07/2029) 0.16 8.50% NHPC Ltd NCD SR-T STRRP J (MD 14/07/2029) 0.16 8.75% Indiabults Housing Finance Ltd NCD SR L 0.16 MD 21/02/2020) 0.16 8.75% Indiabults Housing Finance Ltd NCD (MD 24/06/2021) 0.16 6.75% Indiabults Housing Finance Ltd NCD (MD 24/06/2021) 0.16 8.75% Indiabults Housing Finance Ltd NCD (MD 23/01/2020) 0.16 8.29% MTNL NCD (MD 28/11/2024) Series IV-D 2014 0.16 8.29% MTNL NCD (MD 28/11/2024) Series IV-D 2014 0.16 8.29% Power Grid Corporation NCD (MD 23/01	·	0.20
9.15% ICICI Bank Ltd NCD (MD 31/12/2022) 0.18 8.93% Power Grid Corporation Of India Ltd NCD (MD 20/10/2025) 0.18 8.82% Rural Electrification Corpn. Ltd. NCD (MD 12/04/2023) 0.17 9.60% LIC Housing Finance Ltd NCD (MD 29/08/2021) 0.16 8.70% Power Grid Corporation NCD (MD 29/08/2021) 0.16 8.70% Power Grid Corporation NCD (MD 15/07/2028) [C] 0.16 9.90% Tata Motors Ltd NCD (MD 07/05/2020) 0.16 9.05% SBI Perpetual Call 20/09/20 Step Up 50Bps 0.16 9.20% L&T Housing Finance NCD (MD 16/01/2020) 0.16 8.50% NHPC Ltd NCD SR-T STRRP K (MD 14/07/2029) 0.16 8.50% NHPC Ltd NCD SR-T STRRP J (MD 14/07/2028) 0.16 8.75% Indiabulls Housing Finance Ltd NCD SR L (MD 21/02/2020) 0.16 8.75% Aditya Birla Finance Ltd NCD (MD 24/06/2021) 0.16 6.75% Mitya Birla Finance Ltd NCD (MD 23/02/2023) 0.16 8.29% Power Grid Corporation Of India Ltd NCD (MD 23/12/2020) 0.16 8.32% Power Grid Corporation NCD (MD 23/01/2020) 0.15 8.32% Power Grid Corporation NCD (MD 23/01/2020) 0.15 8.32% Power Grid Corporation NCD (MD 23/01/2020) 0.15 8.32% Power Grid Corporation NCD (MD 25/04/2020)	9.1% SBI Perpetual NCD (Call- 14/08/2019)	0.19
8.93% Power Grid Corporation Of India Ltd NCD 0.18 (MD 20/10/2025) 0.17 8.82% Rural Electrification Corpn. Ltd. NCD 0.17 9.60% LIC Housing Finance Ltd NCD (MD 29/08/2021) 0.16 9.35% Power Grid Corporation NCD (MD 15/07/2028) [C] 0.16 9.90% Tata Motors Ltd NCD (MD 07/05/2020) 0.16 9.90% Tata Motors Ltd NCD (MD 07/05/2020) 0.16 9.05% SBI Perpetual Call 20/09/20 Step Up 50Bps 0.16 9.50% NHPC Ltd NCD SR-T STRRP K (MD 14/07/2029) 0.16 8.50% NHPC Ltd NCD SR-T STRRP J (MD 14/07/2029) 0.16 8.50% NHPC Ltd NCD SR-T STRRP J (MD 14/07/2029) 0.16 8.75% Indiabulls Housing Finance Ltd NCD MD 24/06/2021) 0.16 8.75% Indiabulls Housing Finance Ltd NCD (MD 24/06/2021) 0.16 8.75% Aditya Birla Finance Ltd NCD (MD 23/02/2023) 0.16 8.32% Power Grid Corporation Of India Ltd NCD 0.16 8.32% Power Grid Corporation NCD (MD 23/01/2020) 0.16 8.32% Power Grid Corporation Of India Ltd NCD 0.15 MD 23/12/2025) 0.15 8.39% Rural Electrification Corpn. Ltd. NCD 0.15 MD 25/03/2026) SR-X 0.25		0.19
8.82% Rural Electrification Corpn. Ltd. NCD (MD 12/04/2023) 0.16 9.60% LIC Housing Finance Ltd NCD (MD 29/08/2021) 0.16 9.35% Power Grid Corporation NCD (MD 15/07/2028) [C] 0.16 8.70% Power Grid Corporation NCD (MD 15/07/2028) [C] 0.16 9.90% Tata Motors Ltd NCD (MD 07/05/2020) 0.16 9.05% SBI Perpetual Call 20/09/20 Step Up 50Bps 0.16 9.20% L&T Housing Finance NCD (MD 16/01/2020) 0.16 8.50% NHPC Ltd NCD SR-T STRRP K (MD 14/07/2029) 0.16 8.50% NHPC Ltd NCD SR-T STRRP K (MD 14/07/2028) 0.16 8.75% Indiabulls Housing Finance Ltd NCD SR L 0.16 (MD 21/02/2020) 8.75% dridiabulls Housing Finance Ltd NCD SR L 0.16 K.75% Indiabulls Housing Finance Ltd NCD (MD 24/06/2021) 0.16 8.75% Aditya Birla Finance Ltd NCD (MD 23/01/2020) 0.16 8.32% Power Grid Corporation Of India Ltd NCD 0.16 8.32% Power Grid Corporation NCD (MD 23/01/2020) 0.16 8.20% Power Grid Corporation Of India Ltd NCD 0.15 MD 23/12/2025) 0.15 8.30% Rural Electrification Corpn. Ltd. NCD 0.15 MD 25/03/2025) 0.15 8.25% E	8.93% Power Grid Corporation Of India Ltd NCD	
MOI 12/04/2023 0.16 0.35% Power Grid Corporation NCD (MD 29/08/2021) 0.16 0.35% Power Grid Corporation NCD (MD 15/07/2028) C] 0.16 0.90% Tata Motors Ltd NCD (MD 07/05/2020) 0.16 0.90% Sal Perpetual Call 20/09/20 Step Up 50Bps 0.16 0.90% Sal Perpetual Call 20/09/20 Step Up 50Bps 0.16 0.90% Sal Perpetual Call 20/09/20 Step Up 50Bps 0.16 0.90% Sal Perpetual Call 20/09/20 Step Up 50Bps 0.16 0.90% Sal Perpetual Call 20/09/20 Step Up 50Bps 0.16 0.90% Sal MHPC Ltd NCD SR-T STRRP K (MD 14/07/2029) 0.16 0.90% S.50% NHPC Ltd NCD SR-T STRRP K (MD 14/07/2028) 0.16 0.90% S.75% Indiabulls Housing Finance Ltd NCD SR L (MD 21/02/2020) 0.16 0.90% S.75% Indiabulls Housing Finance Ltd NCD SR L (MD 21/02/2020) 0.16 0.90% S.75% Indiabulls Housing Finance Ltd NCD CALL S.20% Call 23/0 0.16 0.90% S.75% Indiabulls Housing Finance Ltd NCD (MD 24/06/2021) 0.16 0.90% S.75% Maitya Birla Finance Ltd NCD (MD 23/02/2023) 0.16 0.90% Power Grid Corporation Of India Ltd NCD (MD 23/12/2020) 0.16 0.90% S.75% Maitya Birla Finance Ltd NCD (MD 23/01/2020) 0.16 0.90% S.75% S.10% S.75% S.7	8.82% Rural Electrification Corpn. Ltd. NCD	0.17
9.35% Power Grid Corporation NCD (MD 29/08/2021) 0.16 8.70% Power Grid Corporation NCD (MD 15/07/2028) [C] 0.16 9.90% Tata Motors Ltd NCD (MD 07/05/2020) 0.16 9.05% SBI Perpetual Call 20/09/20 Step Up 50Bps 0.16 8.50% NHPC Ltd NCD SR-T STRRP UP (MD 14/07/2029) 0.16 8.50% NHPC Ltd NCD SR-T STRRP J (MD 14/07/2028) 0.16 8.75% Indiabults Housing Finance Ltd NCD SR L (MD 21/02/2020) 0.16 8.75% Indiabults Housing Finance Ltd NCD SR L (MD 21/02/2020) 0.16 8.29% MTNL NCD (MD 09/03/2020) 0.16 8.29% MTNL NCD (MD 28/11/2024) Series IV-D 2014 0.16 8.29% MTNL NCD (MD 28/11/2024) Series IV-D 2014 0.16 8.29% MTNL NCD (MD 28/11/2024) Series IV-D 2014 0.16 8.29% MTNL NCD (MD 28/11/2024) Series IV-D 2014 0.16 8.29% MTNL NCD (MD 28/11/2024) Series IV-D 2014 0.16 8.29% MTNL NCD (MD 28/11/2024) Series IV-D 2014 0.16 8.29% MTNL NCD (MD 28/11/2024) Series IV-D 2014 0.16 8.29% MTNL NCD (MD 28/11/2024) Series IV-D 2014 0.16 8.29% MTNL NCD (MD 28/11/2024) Series IV-D 2014 0.16 8.29% Power Grid Corporation Of India Ltd NCD 0.16 MD 23/12/2020) 0.16 8.30% GAIL (India) Ltd.Ib NCD (MD 23/01/2020) 0.16 8.30% Power Grid Corporation NCD (MD 23/01/2020) 0.15 8.30% ROWARD SERVE SER	• • • • • • • • • • • • • • • • • • • •	
8.70% Power Grid Corporation NCD (MD 15/07/2028) [C] 0.16 9.90% Tata Motors Ltd NCD (MD 07/05/2020) 0.16 9.05% SBI Perpetual Call 20/09/20 Step Up 50Bps 0.16 9.20% L&T Housing Finance NCD (MD 16/01/2020) 0.16 8.50% NHPC Ltd NCD SR-T STRRP K (MD 14/07/2028) 0.16 8.75% NHPC Ltd NCD SR-T STRRP J (MD 14/07/2028) 0.16 8.75% Indiabulls Housing Finance Ltd NCD SR L (MD 21/02/2020) 0.16 8.75% Aditya Birla Finance Ltd NCD (MD 24/06/2021) 0.16 8.75% Aditya Birla Finance Ltd NCD (MD 24/06/2021) 0.16 8.29% MTNL NCD (MD 28/11/2024) Series IV-D 2014 0.16 8.29% MTNL NCD (MD 28/11/2024) Series IV-D 2014 0.16 8.32% Power Grid Corporation Of India Ltd NCD (MD 23/12/2020) 0.16 8.329% Power Grid Corporation NCD (MD 23/01/2020) 0.16 8.29% Power Grid Corporation NCD (MD 23/01/2020) 0.15 8.32% Power Grid Corporation Of India Ltd NCD (MD 23/12/2025) 0.15 8.29% Power Grid Corporation Of India Ltd NCD (MD 10/04/2025) 0.15 8.32% Power Grid Corporation Of India Ltd NCD (MD 10/04/2025) 0.15 8.29% Rural Electrification Corpn. Ltd. NCD (MD 23/02/020) 0.15 8.29% Rural Electrification		
9.90% Tata Motors Ltd NCD (MD 07/05/2020) 0.16 9.05% SBI Perpetual Call 20/09/20 Step Up 50Bps 0.16 9.20% L&T Housing Finance NCD (MD 16/01/2020) 0.16 8.50% NHPC Ltd NCD SR-T STRRP I (MD 14/07/2028) 0.16 8.70% NHPC Ltd NCD SR-T STRRP J (MD 14/07/2028) 0.16 8.78% NTPC Ltd NCD (MD 09/03/2020) 0.16 8.75% Indiabulls Housing Finance Ltd NCD SR L (MD 21/02/2020) 0.16 8.75% Aditya Birla Finance Ltd NCD (MD 24/06/2021) 0.16 8.29% MTNL NCD (MD 28/11/2024) Series IV-D 2014 0.16 8.29% MTNL NCD (MD 28/11/2024) Series IV-D 2014 0.16 8.39% Power Grid Corporation Of India Ltd NCD (MD 23/12/2020) 0.16 8.29% MTNL NCD (MD 28/11/2024) Series IV-D 2014 0.16 8.39% Power Grid Corporation NCD (MD 23/01/2020) 0.16 8.29% MTML (India) Ltd.lb NCD (MD 23/02/2023) 0.16 8.29% Power Grid Corporation NCD (MD 23/01/2020) 0.15 8.30% Power Grid Corporation Of India Ltd NCD (MD 23/12/2025) 0.15 8.32% Power Grid Corporation NCD (MD 23/01/2020) 0.15 8.14% Nuclear Power Corpn Of India Ltd NCD (MD 10/04/2025) 0.15 8.14% Nuclear Power Corpn Of India Ltd NCD (MD 23/01/2020) 0.1	·	
9.05% SBI Perpetual Call 20/09/20 Step Up 50Bps 0.16 9.20% L&T Housing Finance NCD (MD 16/01/2020) 0.16 8.50% NHPC Ltd NCD SR-T STRRP K (MD 14/07/2028) 0.16 8.50% NHPC Ltd NCD SR-T STRRP J (MD 14/07/2028) 0.16 8.75% NHPC Ltd NCD (MD 09/03/2020) 0.16 8.75% NTPC Ltd NCD (MD 09/03/2020) 0.16 8.75% Nditya Birla Finance Ltd NCD (MD 24/06/2021) 0.16 4.572016 0.16 8.29% MTNL NCD (MD 28/11/2024) Series IV-D 2014 0.16 8.32% Power Grid Corporation Of India Ltd NCD 0.16 8.32% Power Grid Corporation Of India Ltd NCD 0.16 8.30% GAIL (India) Ltd.lb NCD (MD 23/02/2023) 0.16 8.32% Power Grid Corporation NCD (MD 23/01/2020) 0.16 8.32% Power Grid Corporation Of India Ltd NCD 0.15 8.32% Power Grid Corporation Of India Ltd NCD 0.15 MD 23/12/2025) 0.15 8.32% Power Grid Corporation Of India Ltd NCD 0.15 MD 23/12/2025) 0.15 8.32% Power Grid Corporation Of India Ltd 0.15 MD 23/12/2025) 0.15 8.14% Nuclear Power Grid Corporation NCD MCD COVA 0.15 </td <td></td> <td></td>		
9.20% L&T Housing Finance NCD (MD 16/01/2020) 0.16 8.50% NHPC Ltd NCD SR-T STRRP K (MD 14/07/2028) 0.16 8.50% NHPC Ltd NCD SR-T STRRP J (MD 14/07/2028) 0.16 8.78% NTPC Ltd NCD (MD 09/03/2020) 0.16 8.75% Indiabulls Housing Finance Ltd NCD SR L (MD 21/02/2020) 0.16 8.75% Aditya Birla Finance Ltd NCD (MD 24/06/2021) 0.16 4.72016 0.16 8.29% MTNL NCD (MD 28/11/2024) Series IV-D 2014 0.16 8.32% Power Grid Corporation Of India Ltd NCD (MD 23/12/2020) 0.16 8.39% GAIL (India) Ltd.Ib NCD (MD 23/02/2023) 0.16 8.32% Power Grid Corporation NCD (MD 23/01/2020) 0.16 8.32% Power Grid Corporation NCD (MD 23/01/2020) 0.16 8.32% Power Grid Corporation Of India Ltd NCD (MD 23/12/2025) 0.15 8.32% Power Grid Corporation Of India Ltd NCD (MD 19/04/2025) 0.15 8.14% Nuclear Power Corpn Of India Ltd (MD 25/03/2026) SR-X 0.15 8.14% Nuclear Power Corpn Of India Ltd (NCD (MD 23/01/2025) 0.15 8.25% Eid Parry India (MD 27/04/2021) 0.15 8.25% Eid Parry India (MD 27/04/2021) 0.15 8.51% NABARD NCD GOI (MD 19/12/2033) Series Ltif 3C 0.15 <		
8.50% NHPC Ltd NCD SR-T STRRP K (MD 14/07/2028) 0.16 8.50% NHPC Ltd NCD SR-T STRRP J (MD 14/07/2028) 0.16 8.75% NTPC Ltd NCD (MD 09/03/2020) 0.16 8.75% Indiabulls Housing Finance Ltd NCD SR L (MD 21/02/2020) 0.16 8.75% Aditya Birla Finance Ltd NCD (MD 24/06/2021) 0.16 6.29% MTNL NCD (MD 28/11/2024) Series IV-D 2014 0.16 8.29% MTNL NCD (MD 28/11/2024) Series IV-D 2014 0.16 8.29% Power Grid Corporation Of India Ltd NCD (MD 23/02/2023) 0.16 (MD 23/12/2020) 0.36 8.20% Power Grid Corporation NCD (MD 23/01/2020) 0.16 8.29% Power Grid Corporation NCD (MD 23/01/2020) 0.16 8.29% Power Grid Corporation Of India Ltd NCD (MD 23/12/2025) 0.15 8.30% Rural Electrification Corpn. Ltd. NCD (MD 10/04/2025) 0.15 8.14% Nuclear Power Corpn Of India Ltd (MD 25/03/2026) SR-X 0.15 8.23% Rural Electrification Corpn. Ltd. NCD (MD 23/01/2020) 0.15 8.25% Eid Parry India (MD 27/04/2021) 0.15 8.27% Erergy Efficiency Services Ltd NCD STRPP B (MD 20/09/2021) 0.15 8.51% NABARD NCD GOI (MD 19/12/2033) Series Ltif 3C 0.15 0.15 9.95% Tata Motors Ltd. NCD (MD 02/03/2020) 0		
8.50% NHPC Ltd NCD SR-T STRRP J (MD 14/07/2028) 0.16 8.78% NTPC Ltd NCD (MD 09/03/2020) 0.16 8.75% Indiabults Housing Finance Ltd NCD SR L (MD 21/02/2020) 0.16 8.75% Aditya Birla Finance Ltd NCD (MD 24/06/2021) 0.16 8.29% MTNL NCD (MD 28/11/2024) Series IV-D 2014 0.16 8.29% Power Grid Corporation Of India Ltd NCD (MD 23/12/2020) 0.16 8.30% GAIL (India) Ltd.Ib NCD (MD 23/02/2023) 0.16 8.20% Power Grid Corporation NCD (MD 23/01/2020) 0.16 8.32% Power Grid Corporation Of India Ltd NCD (MD 23/12/2025) 0.15 8.30% Rural Electrification Corpn. Ltd. NCD (MD 10/4/2025) 0.15 8.14% Nuclear Power Corpn Of India Ltd (MD 25/03/2026) SR-X 0.15 8.23% Rural Electrification Corpn. Ltd. NCD (MD 23/01/2025) 0.15 8.25% Eid Parry India (MD 27/04/2021) 0.15 8.27% Eid Parry India (MD 27/04/2021) 0.15 8.27% Eid Parry India (MD 27/03/2020) 0.15 8.51% NABARD NCD GOI (MD 19/12/2033) Series Ltif 3C 0.15 8.51% NABARD NCD GOI (MD 19/12/2033) Series Ltif 3C 0.15 9.95% Tata Motors Ltd. NCD (MD 02/03/2020) 0.15 7.20% Power Grid Corporation NCD (MD 13/12/2022) 0.15 7.20% Power Grid Corporation NCD (MD		
8.78% NTPC Ltd NCD (MD 09/03/2020) 0.16 8.75% Indiabulls Housing Finance Ltd NCD SR L 0.16 MD 21/02/2020) 0.16 8.75% Aditya Birla Finance Ltd NCD (MD 24/06/2021) 0.16 8.29% MTNL NCD (MD 28/11/2024) Series IV-D 2014 0.16 8.32% Power Grid Corporation Of India Ltd NCD 0.16 MD 23/12/2020) 0.16 8.30% GAIL (India) Ltd.Ib NCD (MD 23/02/2023) 0.16 8.29% Power Grid Corporation NCD (MD 23/01/2020) 0.16 8.74.WIII S 0.15 8.39% Power Grid Corporation Of India Ltd NCD 0.15 (MD 23/12/2025) 0.15 8.39% Rural Electrification Corpn. Ltd. NCD 0.15 (MD 10/04/2025) 0.15 8.14% Nuclear Power Corpn Of India Ltd 0.15 (MD 23/01/2025) 0.15 8.25% Eid Parry India (MD 27/04/2021) 0.15 8.25% Eid Parry India (MD 27/04/2021) 0.15 8.14% Nuclear Power Corpn Ettd. NCD STRPP B 0.15 (MD 23/01/2025) 0.15 8.25% Eid Parry India (MD 27/04/2021) 0.15 8.75% Atta Motors Ltd. NCD (MD 19/12/2033) Series Ltif 3C 0.15 (MD 23/01/2021) 0.15		
(MD 21/02/2020) 0.16 8.75% Aditya Biria Finance Ltd NCD (MD 24/06/2021) 0.16 8.29% MTNL NCD (MD 28/11/2024) Series IV-D 2014 0.16 8.29% MTNL NCD (MD 28/11/2024) Series IV-D 2014 0.16 8.32% Power Grid Corporation Of India Ltd NCD (MD 23/12/2023) 0.16 8.30% GAIL (India) Ltd.lb NCD (MD 23/02/2023) 0.16 8.20% Power Grid Corporation NCD (MD 23/01/2020) 0.16 8.32% Power Grid Corporation Of India Ltd NCD (MD 23/12/2025) 0.15 8.32% Power Grid Corporation Of India Ltd NCD (MD 23/12/2025) 0.15 8.30% Rural Electrification Corpn. Ltd. NCD (MD 10/04/2025) 0.15 8.14% Nuclear Power Corpn Of India Ltd (MD 25/03/2026) SR-X 0.15 8.23% Rural Electrification Corpn. Ltd. NCD (MD 23/01/2025) 0.15 8.25% Eid Parry India (MD 27/04/2021) 0.15 8.07% Energy Efficiency Services Ltd NCD STRPP B (MD 20/09/2021) 0.15 8.51% NABARD NCD GOI (MD 19/12/2033) Series Ltif 3C 0.15 9.95% Tata Motors Ltd. NCD (MD 02/03/2020) 0.15 9.23% LLG Housing Finance Ltd. NCD (MD 13/12/2022) 0.15 7.20% Power Grid Corporation NCD (MD 09/08/2027) 0.14 9.09% Punjab National Bank NCD (Perpetual) <		
C4 FY2016 8.29% MTNL NCD (MD 28/11/2024) Series IV-D 2014 8.32% Power Grid Corporation Of India Ltd NCD (MD 23/12/2020) 8.30% GAIL (India) Ltd.Ib NCD (MD 23/02/2023) Call - 23/0 8.20% Power Grid Corporation NCD (MD 23/01/2020) SR.XLVIII S 8.32% Power Grid Corporation Of India Ltd NCD (MD 23/12/2025) 8.30% Rural Electrification Corpn. Ltd. NCD (MD 10/04/2025) 8.14% Nuclear Power Corpn Of India Ltd (MD 25/03/2026) SR-X 8.23% Rural Electrification Corpn. Ltd. NCD (MD 23/01/2025) 8.15% Eid Parry India (MD 27/04/2021) 8.07% Energy Efficiency Services Ltd NCD STRPP B (MD 20/09/2021) 8.51% NABARD NCD GOI (MD 19/12/2033) Series Ltif 3C 9.95% Tata Motors Ltd. NCD (MD 02/03/2020) 7.86% LIC Housing Finance Ltd. NCD (MD 13/12/2022) 7.20% Power Grid Corporation NCD (MD 19/08/2027) 9.00% Punjab National Bank NCD (Perpetual) Call/Step- Up 27/1 10.50% AU Small Finance Bank Limited NCD (MD 19/04/2019) 9.75% Rural Electrification Corpn. Ltd. NCD (MD 19/04/2019) 9.75% Rural Electrification Corpn. Ltd. NCD (MD 11/11/2021) 9.45% LIC Housing Finance Ltd NCD (MD 30/01/2022) 0.13 8.13% Power Grid Corporation NCD (MD 25/04/2024) [E] 8.13% Power Grid Corporation NCD (MD 25/04/2024) [F] 8.13% Power Grid Corporation NCD (MD 25/04/2024) [F] 8.13% Power Grid Corporation NCD (MD 25/04/2025) [F] 8.13% Power Grid Corporation NCD (MD 25/04/2024) [F] 8.13% Power Grid Corporation NCD (MD 25/04/2025) [F] 8.13% Power Grid Corporation NCD (MD 25/04/2025) [F] 8.13% Power Grid Corporation NCD (MD 25/04/2024) [F] 8.13% Power Grid Corporation NCD (MD 25/04/2025) [F] 8.13% Power Grid Corporation NC	(MD 21/02/2020)	0.16
8.32% Power Grid Corporation Of India Ltd NCD 0.16 (MD 23/12/2020) 0.16 8.30% GAIL (India) Ltd.Ib NCD (MD 23/02/2023) 0.16 8.20% Power Grid Corporation NCD (MD 23/01/2020) 0.16 8.32% Power Grid Corporation Of India Ltd NCD 0.15 8.32% Power Grid Corporation Of India Ltd NCD 0.15 8.33% Rural Electrification Corpn. Ltd. NCD 0.15 (MD 10/04/2025) 0.15 8.14% Nuclear Power Corpn Of India Ltd 0.15 (MD 25/03/2026) SR-X 8.23% Rural Electrification Corpn. Ltd. NCD (MD 23/01/2025) 0.15 8.25% Eid Parry India (MD 27/04/2021) 0.15 8.07% Energy Efficiency Services Ltd NCD STRPP B 0.15 (MD 20/09/2021) 0.15 8.51% NABARRD NCD GOI (MD 19/12/2033) Series Ltif 3C 0.15 9.95% Tata Motors Ltd. NCD (MD 19/12/2033) Series Ltif 3C 0.15 9.85% Tata Motors Ltd. NCD (MD 19/12/2033) Series Ltif 3C 0.15 9.23% LIC Housing Finance Ltd. NCD (MD 13/12/2022) 0.15 9.23% LIC Housing Finance Ltd NCD (MD 13/12/2022) 0.15 9.23% LIC Housing Finance Ltd NCD (MD 13/12/2022) 0.14 10.50% AU Small		0.16
(MD 23/12/2020) 8.30% GAIL (India) Ltd.Ib NCD (MD 23/02/2023) call - 23/0 8.20% Power Grid Corporation NCD (MD 23/01/2020) SR-XLVIII S 8.32% Power Grid Corporation Of India Ltd NCD (MD 23/12/2025) 8.30% Rural Electrification Corpn. Ltd. NCD (MD 10/04/2025) 8.14% Nuclear Power Corpn Of India Ltd (MD 25/03/2026) SR-X 8.23% Rural Electrification Corpn. Ltd. NCD (MD 23/01/2025) 8.25% Eid Parry India (MD 27/04/2021) 8.25% Eid Parry India (MD 27/04/2021) 8.07% Energy Efficiency Services Ltd NCD STRPP B (MD 20/09/2021) 8.51% NABARD NCD GOI (MD 19/12/2033) Series Ltif 3C 9.95% Tata Motors Ltd. NCD (MD 02/03/2020) 0.15 7.86% LIC Housing Finance Ltd. NCD (MD 13/12/2022) 7.20% Power Grid Corporation NCD (MD 09/08/2027) 9.00% Punjab National Bank NCD (Perpetual) call/Step-Up 27/1 10.50% AU Small Finance Bank Limited NCD (MD 11/11/2021) 9.45% LIC Housing Finance Ltd NCD (MD 30/01/2022) 8.13% Power Grid Corporation NCD (MD 25/04/2023) [D] 8.14% Nuclear Power Corpn Of India Ltd (MD 25/03/2027) 9.45% LIC Housing Finance Ltd NCD (MD 30/01/2022) 8.13% Power Grid Corporation NCD (MD 25/04/2023) [D] 8.14% Nuclear Power Corpn Of India Ltd (MD 25/03/2027) SR-XX 8.13% Power Grid Corporation NCD (MD 25/04/2024) [E] 8.13% Power Grid Corporation NCD (MD 25/04/2024) [E] 8.13% Power Grid Corporation NCD (MD 25/04/2024) [F] 8.13% Power Grid Corporation NCD (MD 25/04/2025) [F] 8.13% Power Grid Corporation NCD (MD 25/04/2026) [G] 8.13% Fower Grid Corporation NCD (MD 25/04/20		0.16
Call - 23/0 0.16 8.20% Power Grid Corporation NCD (MD 23/01/2020) 0.16 8.70% Power Grid Corporation Of India Ltd NCD 0.15 8.32% Power Grid Corporation Of India Ltd NCD 0.15 8.30% Rural Electrification Corpn. Ltd. NCD 0.15 MD 10/04/2025) 0.15 8.14% Nuclear Power Corpn Of India Ltd 0.15 MD 25/03/2026) SR-X 0.15 8.23% Rural Electrification Corpn. Ltd. NCD 0.15 MD 23/01/2025) 0.15 8.25% Eid Parry India (MD 27/04/2021) 0.15 8.07% Energy Efficiency Services Ltd NCD STRPP B 0.15 MD 20/09/2021) 0.15 8.51% NABARD NCD GOI (MD 19/12/2033) Series Ltif 3C 0.15 9.55% Tata Motors Ltd. NCD (MD 02/03/2020) 0.15 9.55% Tata Motors Ltd. NCD (MD 19/12/2033) Series Ltif 3C 0.15 9.23% LIC Housing Finance Ltd. NCD (MD 13/12/2022) 0.15 9.23% LIC Housing Finance Ltd NCD (MD 13/12/2022) 0.15 9.20% Power Grid Corporation NCD (MD 09/08/2027) 0.14 200% Punjab National Bank NCD (Perpetual) 0.14 2all/Step-Up 27/1 0.14 10.50% AU	(MD 23/12/2020)	0.16
SR-XLVIII S 0.16 8.32% Power Grid Corporation Of India Ltd NCD 0.15 (MD 23/12/2025) 0.15 8.30% Rural Electrification Corpn. Ltd. NCD 0.15 8.14% Nuclear Power Corpn Of India Ltd 0.15 8.14% Nuclear Power Corpn Of India Ltd 0.15 8.23% Rural Electrification Corpn. Ltd. NCD 0.15 8.23% Rural Electrification Corpn. Ltd. NCD 0.15 8.25% Eid Parry India (MD 27/04/2021) 0.15 8.07% Energy Efficiency Services Ltd NCD STRPP B 0.15 KMD 20/09/2021) 0.15 8.51% NABARD NCD GOI (MD 19/12/2033) Series Ltif 3C 0.15 9.95% Tata Motors Ltd. NCD (MD 02/03/2020) 0.15 7.86% LIC Housing Finance Ltd. NCD (MD 13/12/2022) 0.15 9.23% LIC Housing Finance Ltd NCD (MD 13/12/2022) 0.15 7.20% Power Grid Corporation NCD (MD 09/08/2027) 0.14 0.10/Step-Up 27/1 0.14 10.50% AU Small Finance Bank Limited NCD 0.13 MM 11/11/2021) 0.13 9.45% LIC Housing Finance Ltd NCD (MD 30/01/2022) 0.13 8.13% Power Grid Corporation NCD (MD 25/04/2023) [D] 0.12	Call - 23/0	0.16
(MD 23/12/2025) 8.30% Rural Electrification Corpn. Ltd. NCD (MD 10/04/2025) 8.14% Nuclear Power Corpn Of India Ltd (MD 25/03/2026) SR-X 8.23% Rural Electrification Corpn. Ltd. NCD (MD 23/01/2025) 8.25% Edit Parry India (MD 27/04/2021) 8.07% Energy Efficiency Services Ltd NCD STRPP B (MD 20/09/2021) 8.51% NABARD NCD GOI (MD 19/12/2033) Series Ltif 3C 9.95% Tata Motors Ltd. NCD (MD 02/03/2020) 7.86% LIC Housing Finance Ltd. NCD (MD 13/12/2022) 9.23% LIC Housing Finance Ltd. NCD (MD 13/12/2022) 7.20% Power Grid Corporation NCD (MD 09/08/2027) 9.00% Punjab National Bank NCD (Perpetual) call/Step-Up 27/1 10.50% AU Small Finance Bank Limited NCD (MD 19/04/2019) 9.75% Rural Electrification Corpn. Ltd. NCD (MD 11/11/2021) 9.45% LIC Housing Finance Ltd NCD (MD 25/04/2024) [0.13 8.13% Power Grid Corporation NCD (MD 25/04/2024) [1] 8.14% Nuclear Power Corpn Of India Ltd (MD 25/03/2027) SR-XX 8.13% Power Grid Corporation NCD (MD 25/04/2024) [6] 8.13% Power Grid Corporation NCD (MD 25/04/2024) [6] 8.13% Power Grid Corporation NCD (MD 25/04/2024) [6] 8.13% Power Grid Corporation NCD (MD 25/04/2025) [7] 8.13% Power Grid Corporation NCD (MD 25/04/2025) [7] 8.13% Power Grid Corporation NCD (MD 25/04/2024) [6] 8.13% Power Grid Corporation NCD (MD 25/04/2025) [7]	SR-XLVIII S	0.16
MD 10/04/2025	(MD 23/12/2025)	0.15
MD 25/03/2026) SR-X	(MD 10/04/2025)	0.15
(MD 23/01/2025) 8.25% Eid Parry India (MD 27/04/2021) 8.07% Energy Efficiency Services Ltd NCD STRPP B (MD 20/09/2021) 8.51% NABARD NCD GOI (MD 19/12/2033) Series Ltif 3C 9.95% Tata Motors Ltd. NCD (MD 02/03/2020) 7.86% LIC Housing Finance Ltd. NCD (MD 17/05/2027) 9.25% LIC Housing Finance Ltd. NCD (MD 13/12/2022) 7.20% Power Grid Corporation NCD (MD 09/08/2027) 9.00% Punjab National Bank NCD (Perpetual) Call/Step-Up 27/1 10.50% AU Small Finance Bank Limited NCD (MD 19/04/2019) 9.75% Rural Electrification Corpn. Ltd. NCD (MD 11/11/2021) 9.45% LIC Housing Finance Ltd NCD (MD 30/01/2022) 8.13% Power Grid Corporation NCD (MD 25/04/2023) [D] 8.14% Nuclear Power Corpn Of India Ltd (MD 25/03/2027) SR-XX 8.13% Power Grid Corporation NCD (MD 25/04/2024) [E] 8.13% Power Grid Corporation NCD (MD 25/04/2024) [E] 9.12 8.13% Power Grid Corporation NCD (MD 25/04/2024) [E] 9.12 8.13% Power Grid Corporation NCD (MD 25/04/2025) [F] 9.13 8.13% Power Grid Corporation NCD (MD 25/04/2025) [F] 9.14 8.83% Export Import Bank Of India NCD (MD 09/01/2023) 9.15 8.35% LIC Housing Finance Ltd. NCD (MD 23/10/2000) 9.11 8.35% LIC Housing Finance Ltd. NCD (MD 28/01/2025) 9.10 8.46% HDFC Ltd. NCD MD (15/06/2026) Put 15/07/2017 9.10 9.45% LLT Hora Debt Fund Ltd NCD (MD 28/01/2025) 9.10 9.45% LLT Hora Debt Fund Ltd NCD (MD 28/01/2025) 9.10 9.45% LLT Hora Debt Fund Ltd NCD (MD 28/01/2025) 9.10 9.45% LLT Hora Debt Fund Ltd NCD (MD 28/01/2025) 9.10 9.46% HDFC Ltd. NCD MD (15/06/2026) Put 15/07/2017	(MD 25/03/2026) SR-X	0.15
8.07% Energy Efficiency Services Ltd NCD STRPP B 0.15 (MD 20/09/2021) 0.15 8.51% NABARD NCD GOI (MD 19/12/2033) Series Ltif 3C 0.15 9.95% Tata Motors Ltd. NCD (MD 02/03/2020) 0.15 7.86% LIC Housing Finance Ltd. NCD (MD 13/12/2022) 0.15 9.23% LIC Housing Finance Ltd. NCD (MD 13/12/2022) 0.15 7.20% Power Grid Corporation NCD (MD 09/08/2027) 0.14 9.00% Punjab National Bank NCD (Perpetual) 0.14 6.01% Step-Up 27/1 0.15 10.50% AU Small Finance Bank Limited NCD 0.13 (MD 19/04/2019) 0.13 9.75% Rural Electrification Corpn. Ltd. NCD 0.13 MD 11/11/2021) 0.13 9.45% LIC Housing Finance Ltd NCD (MD 30/01/2022) 0.13 8.13% Power Grid Corporation NCD (MD 25/04/2023) [D] 0.12 8.13% Power Grid Corporation NCD (MD 25/04/2024) [E] 0.12 8.13% Power Grid Corporation NCD (MD 25/04/2024) [E] 0.12 8.13% Power Grid Corporation NCD (MD 25/04/2025) [F] 0.11 8.13% Power Grid Corporation NCD (MD 25/04/2025) [F] 0.11 8.13% Power Grid Corporation NCD (MD 25/04/2025) [F] 0.11 8.13%	(MD 23/01/2025)	
(MD 20/09/2021) 8.51% NABARD NCD G0I (MD 19/12/2033) Series Ltif 3C 9.95% Tata Motors Ltd. NCD (MD 02/03/2020) 0.15 9.95% Tata Motors Ltd. NCD (MD 02/03/2020) 0.15 9.23% LIC Housing Finance Ltd. NCD (MD 13/12/2022) 7.20% Power Grid Corporation NCD (MD 09/08/2027) 9.00% Punjab National Bank NCD (Perpetual) 6.01/2016 6.01/2019 9.75% Rural Electrification Corpn. Ltd. NCD (MD 19/04/2019) 9.75% Rural Electrification Corpn. Ltd. NCD (MD 11/11/2021) 8.13% Power Grid Corporation NCD (MD 25/04/2023) [D] 8.13% Power Grid Corporation NCD (MD 25/04/2023) [D] 8.13% Power Grid Corporation NCD (MD 25/04/2024) [E] 8.13% Power Grid Corporation NCD (MD 25/04/2025) [F] 8.13% Power Grid Corporation NCD (MD 25/04/2025) [F] 8.13% Power Grid Corporation NCD (MD 25/04/2025) [G] 8.13% Power Grid C		
9.95% Tata Motors Ltd. NCD (MD 02/03/2020) 0.15 7.86% LIC Housing Finance Ltd. NCD (MD 17/05/2027) 0.15 9.23% LIC Housing Finance Ltd. NCD (MD 13/12/2022) 0.15 7.20% Power Grid Corporation NCD (MD 09/08/2027) 0.14 9.00% Punjab National Bank NCD (Perpetual) 0.14 Call/Step-Up 27/1 0.13 10.50% AU Small Finance Bank Limited NCD 0.13 (MD 19/04/2019) 0.13 9.75% Rural Electrification Corpn. Ltd. NCD 0.13 MMD 11/11/2021) 0.13 9.45% LIC Housing Finance Ltd NCD (MD 30/01/2022) 0.13 8.13% Power Grid Corporation NCD (MD 25/04/2023) [D] 0.12 8.13% Power Grid Corporation NCD (MD 25/04/2024) [E] 0.12 8.13% Power Grid Corporation NCD (MD 25/04/2024) [E] 0.12 8.13% Power Grid Corporation NCD (MD 25/04/2025) [F] 0.11 8.13% Power Grid Corporation NCD (MD 25/04/2026) [G] 0.11 8.13% Power Grid Corporation NCD (MD 05/12/2024) 0.11 8.13% Export Import Bank Of India NCD (MD 09/01/2023) 0.11 8.13% Export Import Bank Of India NCD (MD 09/01/2023) 0.11 8.35% LIC Housing Finance Ltd. NCD (MD 23/10/2020) 0.11	(MD 20/09/2021)	
7.86% LIC Housing Finance Ltd. NCD (MD 17/05/2027) 0.15 9.23% LIC Housing Finance Ltd NCD (MD 13/12/2022) 0.15 7.20% Power Grid Corporation NCD (MD 09/08/2027) 0.14 9.00% Punjab National Bank NCD (Perpetual) 0.14 6.01/55 AU Small Finance Bank Limited NCD (MD 19/04/2019) 0.13 9.75% Rural Electrification Corpn. Ltd. NCD (MD 11/11/2021) 0.13 9.45% LIC Housing Finance Ltd NCD (MD 30/01/2022) 0.13 8.13% Power Grid Corporation NCD (MD 25/04/2023) [D] 0.12 8.13% Power Grid Corporation NCD (MD 25/04/2023) [D] 0.12 8.13% Power Grid Corporation NCD (MD 25/04/2024) [E] 0.12 8.13% Power Grid Corporation NCD (MD 25/04/2024) [E] 0.12 8.13% Power Grid Corporation NCD (MD 25/04/2024) [E] 0.11 8.13% Power Grid Corporation NCD (MD 25/04/2025) [F] 0.11 8.85% Axis Bank NCD (MD 05/12/2024) 0.11 8.85% Axis Bank NCD (MD 05/12/2024) 0.11 8.85% Export Import Bank Of India NCD (MD 29/01/2023) 0.11 8.85% LIC Housing Finance Ltd. NCD (MD 23/10/2020) 0.11 8.35% LIC Housing Finance Ltd. NCD (MD 28/01/2025) 0.10 8.33% Hinduja Leyland Finance Limited (MD 27/09/2019) 0		
9.23% LIC Housing Finance Ltd NCD (MD 13/12/2022) 0.15 7.20% Power Grid Corporation NCD (MD 09/08/2027) 0.14 9.00% Punjab National Bank NCD (Perpetual) 0.14 6.00% Punjab National Bank NCD (Perpetual) 0.14 6.00% Punjab National Bank NCD (Perpetual) 0.13 6.15.50% AU Small Finance Bank Limited NCD 0.13 (MD 19/04/2019) 0.13 9.75% Rural Electrification Corpn. Ltd. NCD 0.13 (MD 11/11/2021) 0.13 9.45% LIC Housing Finance Ltd NCD (MD 30/01/2022) 0.13 8.13% Power Grid Corporation NCD (MD 25/04/2023) [D] 0.12 8.13% Power Grid Corporation NCD (MD 25/04/2024) [E] 0.12 8.13% Power Grid Corporation NCD (MD 25/04/2025) [F] 0.11 8.13% Power Grid Corporation NCD (MD 25/04/2025) [F] 0.11 8.13% Power Grid Corporation NCD (MD 05/12/2024) 0.11 8.85% Axis Bank NCD (MD 05/12/2024) 0.11 8.85% Axis Bank NCD (MD 05/12/2024) 0.11 8.83% Export Import Bank Of India NCD (MD 09/01/2023) 0.11 8.33% LIC Housing Finance Limited (MD 27/09/2019) 0.11 8.33% Hinduja Leyland Finance Limited (MD 27/09/2019) 0.11 </td <td></td> <td></td>		
7.20% Power Grid Corporation NCD (MD 09/08/2027) 0.14 9.00% Punjab National Bank NCD (Perpetual) 0.14 Call/Step-Up 27/1 0.14 10.50% AU Small Finance Bank Limited NCD (MD 19/04/2019) 0.13 9.75% Rural Electrification Corpn. Ltd. NCD (MD 11/11/2021) 0.13 9.45% LIC Housing Finance Ltd NCD (MD 30/01/2022) 0.13 8.13% Power Grid Corporation NCD (MD 25/04/2023) [D] 0.12 8.14% Nuclear Power Corpn Of India Ltd (MD 25/03/2027) 0.12 8.13% Power Grid Corporation NCD (MD 25/04/2024) [E] 0.12 8.13% Power Grid Corporation NCD (MD 25/04/2024) [E] 0.12 8.13% Power Grid Corporation NCD (MD 25/04/2025) [F] 0.11 8.13% Power Grid Corporation NCD (MD 25/04/2026) [G] 0.11 8.85% Axis Bank NCD (MD 05/12/2024) 0.11 8.85% Axis Bank NCD (MD 05/12/2024) 0.11 8.85% Export Import Bank Of India NCD (MD 09/01/2023) 0.11 8.35% LIC Housing Finance Ltd. NCD (MD 23/10/2020) 0.11 8.35% LIC Housing Finance Ltmited (MD 27/09/2019) 0.11 8.35% LIC Housing Finance Ltmited (MD 27/09/2019) 0.11 8.45% LIC Housing Finance Ltmited (MD 27/09/2019) 0.11 <		
9.00% Punjab National Bank NCD (Perpetual) 0.14 Call/Step-Up 27/1 0.13 10.50% AU Small Finance Bank Limited NCD 0.13 (MD 19/04/2019) 0.13 9.75% Rural Electrification Corpn. Ltd. NCD 0.13 (MD 11/11/2021) 0.13 8.13% Power Grid Corporation NCD (MD 25/04/2023) [D] 0.12 8.14% Nuclear Power Corpn Of India Ltd (MD 25/03/2027) 0.12 SR-XX 8.13% Power Grid Corporation NCD (MD 25/04/2024) [E] 0.12 8.13% Power Grid Corporation NCD (MD 25/04/2024) [E] 0.11 8.13% Power Grid Corporation NCD (MD 25/04/2025) [F] 0.11 8.85% Axis Bank NCD (MD 05/12/2024) 0.11 8.85% Export Import Bank Of India NCD (MD 09/01/2023) 0.11 8.35% LIC Housing Finance Ltd. NCD (MD 23/10/2020) 0.11 8.35% LIC Housing Leyland Finance Limited (MD 27/09/2019) 0.11 8.49% L&T Infra Debt Fund Ltd NCD (MD 28/01/2025) 0.10 8.46% HDFC Ltd. NCD MD (15/06/2026) Put 15/07/2017 0.09		
Lally Step-Up Z/71 10.50% AU Small Finance Bank Limited NCD (MD 19/04/2019) 9.75% Rural Electrification Corpn. Ltd. NCD (MD 11/11/2021) 9.45% LIC Housing Finance Ltd NCD (MD 30/01/2022) 9.45% LIC Housing Finance Ltd NCD (MD 25/04/2023) [D] 8.13% Power Grid Corporation NCD (MD 25/04/2023) [D] 8.14% Nuclear Power Corpn Of India Ltd (MD 25/03/2027) SR-XX 8.13% Power Grid Corporation NCD (MD 25/04/2024) [E] 8.13% Power Grid Corporation NCD (MD 25/04/2025) [F] 8.13% Power Grid Corporation NCD (MD 25/04/2025) [F] 8.13% Power Grid Corporation NCD (MD 25/04/2026) [G] 8.13% Export Import Bank Of India NCD (MD 09/01/2023) 8.13% Export Import Bank Of India NCD (MD 09/01/2023) 8.35% LIC Housing Finance Ltd. NCD (MD 23/10/2020) 8.33% Hinduja Leyland Finance Limited (MD 27/09/2019) 8.49% L8.T Infra Debt Fund Ltd NCD (MD 28/01/2025) 8.46% HDFC Ltd. NCD MD (15/06/2026) Put 15/07/2017	9.00% Punjab National Bank NCD (Perpetual)	
MID 19/04/2019/ 9.759	10.50% AU Small Finance Bank Limited NCD	
(MD 11/11/2021) 9.45% LIC Housing Finance Ltd NCD (MD 30/01/2022) 9.45% LIC Housing Finance Ltd NCD (MD 25/04/2023) [D] 8.13% Power Grid Corporation NCD (MD 25/04/2023) [D] 8.14% Nuclear Power Corpn Of India Ltd (MD 25/03/2027) SR-XX 8.13% Power Grid Corporation NCD (MD 25/04/2024) [E] 8.13% Power Grid Corporation NCD (MD 25/04/2025) [F] 8.13% Power Grid Corporation NCD (MD 25/04/2025) [F] 8.13% Power Grid Corporation NCD (MD 25/04/2026) [G] 8.85% Axis Bank NCD (MD 05/12/2024) 0.11 8.83% Export Import Bank Of India NCD (MD 09/01/2023) 0.11 8.35% LIC Housing Finance Ltd. NCD (MD 23/10/2020) 0.11 8.33% Hinduja Leyland Finance Limited (MD 27/09/2019) 0.11 8.49% L&T Infra Debt Fund Ltd NCD (MD 28/01/2025) 0.10 8.46% HDFC Ltd. NCD MD (15/06/2026) Put 15/07/2017	(MD 19/04/2019) 9.75% Rural Electrification Corpn. Ltd. NCD	
8.13% Power Grid Corporation NCD (MD 25/04/2023) [D] 0.12 8.14% Nuclear Power Corpn Of India Ltd (MD 25/03/2027) 0.12 SR-XX 0.12 8.13% Power Grid Corporation NCD (MD 25/04/2024) [E] 0.12 8.13% Power Grid Corporation NCD (MD 25/04/2025) [F] 0.11 8.13% Power Grid Corporation NCD (MD 25/04/2026) [G] 0.11 8.85% Axis Bank NCD (MD 05/12/2024) 0.11 8.85% Export Import Bank Of India NCD (MD 09/01/2023) 0.11 8.35% LIC Housing Finance Ltd. NCD (MD 23/10/2020) 0.11 8.33% Hinduja Leyland Finance Limited (MD 27/09/2019) 0.10 8.49% L8T Infra Debt Fund Ltd NCD (MD 28/01/2025) 0.10 8.46% HDFC Ltd. NCD MD (15/06/2026) Put 15/07/2017 0.09		
8.14% Nuclear Power Corpn Of India Ltd (MD 25/03/2027) 0.12 SR-XX 8.13% Power Grid Corporation NCD (MD 25/04/2024) [E] 0.12 8.13% Power Grid Corporation NCD (MD 25/04/2025) [F] 0.11 8.13% Power Grid Corporation NCD (MD 25/04/2026) [G] 0.11 8.85% Axis Bank NCD (MD 05/12/2024) 0.11 8.83% Export Import Bank Of India NCD (MD 09/01/2023) 0.11 8.35% LIC Housing Finance Ltd. NCD (MD 23/10/2020) 0.11 8.33% Hinduja Leyland Finance Limited (MD 27/09/2019) 0.11 8.49% L&T Infra Debt Fund Ltd NCD (MD 28/01/2025) 0.10 8.46% HDFC Ltd. NCD MD (15/06/2026) Put 15/07/2017 0.09		
8.13% Power Grid Corporation NCD (MD 25/04/2024) [E] 0.12 8.13% Power Grid Corporation NCD (MD 25/04/2025) [F] 0.11 8.13% Power Grid Corporation NCD (MD 25/04/2026) [G] 0.11 8.85% Axis Bank NCD (MD 05/12/2024) 0.11 8.83% Export Import Bank Of India NCD (MD 09/01/2023) 0.11 8.35% LIC Housing Finance Ltd. NCD (MD 23/10/2020) 0.11 8.33% Hinduja Leyland Finance Limited (MD 27/09/2019) 0.11 8.49% L&T Infra Debt Fund Ltd NCD (MD 28/01/2025) 0.10 8.46% HDFC Ltd. NCD MD (15/06/2026) Put 15/07/2017 0.09	8.14% Nuclear Power Corpn Of India Ltd (MD 25/03/2027)	
8.13% Power Grid Corporation NCD (MD 25/04/2025) [F] 0.11 8.13% Power Grid Corporation NCD (MD 25/04/2026) [G] 0.11 8.85% Axis Bank NCD (MD 05/12/2024) 0.11 8.83% Export Import Bank Of India NCD (MD 09/01/2023) 0.11 8.35% LIC Housing Finance Ltd. NCD (MD 23/10/2020) 0.11 8.33% Hinduja Leyland Finance Limited (MD 27/09/2019) 0.11 8.49% L&T Infra Debt Fund Ltd NCD (MD 28/01/2025) 0.10 8.46% HDFC Ltd. NCD MD (15/06/2026) Put 15/07/2017 0.09		0.12
8.13% Power Grid Corporation NCD (MD 25/04/2026) [G] 0.11 8.85% Axis Bank NCD (MD 05/12/2024) 0.11 8.83% Export Import Bank Of India NCD (MD 09/01/2023) 0.11 8.35% LIC Housing Finance Ltd. NCD (MD 23/10/2020) 0.11 8.33% Hinduja Leyland Finance Limited (MD 27/09/2019) 0.10 8.49% L&T Infra Debt Fund Ltd NCD (MD 28/01/2025) 0.10 8.46% HDFC Ltd. NCD MD (15/06/2026) Put 15/07/2017 0.09	·	
8.85% Axis Bank NCD (MD 05/12/2024) 0.11 8.83% Export Import Bank 0f India NCD (MD 09/01/2023) 0.11 8.35% LIC Housing Finance Ltd. NCD (MD 23/10/2020) 0.11 8.33% Hinduja Leyland Finance Limited (MD 27/09/2019) 0.11 8.49% L&T Infra Debt Fund Ltd NCD (MD 28/01/2025) 0.10 8.46% HDFC Ltd. NCD MD (15/06/2026) Put 15/07/2017 0.09	<u> </u>	
8.83% Export Import Bank Of India NCD (MD 09/01/2023) 0.11 8.35% LIC Housing Finance Ltd. NCD (MD 23/10/2020) 0.11 8.33% Hinduja Leyland Finance Limited (MD 27/09/2019) 0.11 8.49% L&T Infra Debt Fund Ltd NCD (MD 28/01/2025) 0.10 8.46% HDFC Ltd. NCD MD (15/06/2026) Put 15/07/2017 0.09	, , , , , , , , , , , , , , , , , , , ,	
8.35% LIC Housing Finance Ltd. NCD (MD 23/10/2020) 0.11 8.33% Hinduja Leyland Finance Limited (MD 27/09/2019) 0.11 8.49% L&T Infra Debt Fund Ltd NCD (MD 28/01/2025) 0.10 8.46% HDFC Ltd. NCD MD (15/06/2026) Put 15/07/2017 0.09		
8.33% Hinduja Leyland Finance Limited (MD 27/09/2019) 0.11 8.49% L&T Infra Debt Fund Ltd NCD (MD 28/01/2025) 0.10 8.46% HDFC Ltd. NCD MD (15/06/2026) Put 15/07/2017 0.09		
8.49% L&T Infra Debt Fund Ltd NCD (MD 28/01/2025) 0.10 8.46% HDFC Ltd. NCD MD (15/06/2026) Put 15/07/2017 0.09		
8.46% HDFC Ltd. NCD MD (15/06/2026) Put 15/07/2017	•	
	8.46% HDFC Ltd. NCD MD (15/06/2026) Put 15/07/2017	

0.09	0.020/ Katali Mahiradas Drima Ltd NCD C 2	
(MD 14/06/2019) 6.99% Ultratech Cement Ltd NCD (MD 24/11/2021) 6.99% Ultratech Cement Ltd NCD (MD 24/11/2021) 8.60% Power Finance Corporation Ltd NCD (MD 07/06/2019) 9.75% Cholamandalam Invt And Fin Co Ltd NCD (MD 07/06/2024) 9.75% Cholamandalam Invt And Fin Co Ltd NCD (MD 02/06/2024) 9.70% HDB Fin Ser. Ltd NCD T-II S-2014/1/7 Sub (MD 02/06/2024) 9.25% Power Grid Corporation Ltd NCD (MD 09/03/2027) 9.34% HDFC Ltd. NCD MD (28/08/2024) 9.30% India Infradebt Ltd NCD (MD 19/06/2024) Series I 9.30% Power Grid Corporation Ltd. NCD (MD 09/06/2021) 9.30% Power Grid Corporation Ltd. NCD (MD 09/06/2021) 9.30% Power Grid Corporation Ltd. NCD (MD 28/06/2022) 9.20% Cholamandalam Invt And Fin Co Ltd NCD (MD 09/11/2023) 8.55% India Infradebt Ltd NCD (MD 21/03/2026) Series II 9.55% Hindalco Industries Ltd. NCD (MD 27/06/2022) 9.18% Power Finance Corporation Ltd NCD (MD 15/04/2021) 8.35% NHPC Ltd NCD (MD 11/02/2023) SR 20.08 9.18% Power Finance Corporation Ltd NCD (MD 15/04/2021) 8.25% Alve Turd NCD (MD 11/02/2023) 8.25% Hindalco Industries Ltd. NCD (MD 27/06/2022) 9.80% Hindabulis Housing Finance Ltd NCD SR III B (MD 15/04/2021) 8.93% NTPC Ltd NCD (MD 19/01/2021) 8.93% NTPC Ltd NCD (MD 19/01/2021) 8.93% NTPC Ltd NCD (MD 26/11/2023) (SR S2) 9.00% State Bank Of Hyderabad NCD Perpetual (MD 26/02/2021) 8.93% NTPC Ltd NCD (MD 26/11/2023) (SR S2) 8.04% NHPC L	8.03% Kotak Mahindra Prime Ltd NCD S-2 (MD 14/02/2019)	0.09
MD 14/05/2019 0.09 9.15% Export Import Bank Of India NCD (MD 05/09/2022) 0.09 9.15% Export Import Bank Of India NCD (MD 05/09/2022) 0.09 9.75% Cholamandalam Invt And Fin Co Ltd NCD (MD 07/08/2019) 9.75% Cholamandalam Invt And Fin Co Ltd NCD (MD 07/08/2019) 9.75% Cholamandalam Invt And Fin Co Ltd NCD (MD 23/08/2028) 9.70% HDB Fin. Ser. Ltd NCD T-II S-2014/1/75 Sub (MD 22/00/2024) 9.25% Power Grid Corporation Ltd NCD (MD 09/03/2027) 9.34% HDFC Ltd. NCD MD (28/08/2024) 9.30% India Infradebt Ltd NCD (MD 19/06/2024) 9.30% India Infradebt Ltd NCD (MD 19/06/2024) 9.30% Power Grid Corpor. Of India Ltd. NCD (MD 99/06/2021) 9.15% Axis Bank NCD (MD 31/12/2022) 9.55% Hindia Infradebt Ltd NCD (MD 21/03/2026) 9.55% Hindia Infradebt Ltd NCD (MD 21/03/2026) 9.55% Hindia Infradebt Ltd NCD (MD 21/03/2026) 9.85% NHPC Ltd NCD (MD 11/02/2023) 8.85% NHPC Ltd NCD (MD 11/02/2023) 8.80% Power Finance Corporation Ltd NCD (MD 13/03/2023) 8.80% Power Find Corporation Of India Ltd NCD (MD 13/03/2023) 8.80% Power Find Corporation Of India Ltmited (MD 15/03/2023) 8.80% NHPC Ltd NCD (MD 19/01/2021) 8.39% NHPC Ltd NCD (MD 26/11/2023) (SR S2) 9.00% State Bank Of Hyderabad NCD Perpetual (MD 24/02/2020) 8.84% NHPC Ltd NCD (MD 26/11/2023) (SR S2) 9.08 8.40% NHPC Ltd NCD (MD 26/11/2023) (SR S2) 9.08 8.40% NHPC Ltd NCD (MD 26/11/2023) (SR S2) 0.08 8.40% NHPC Ltd NCD (MD 26/11/2023) (SR S2) 0.08 8.40% NHPC Ltd NCD (MD 26/11/2023) (SR S2) 0.08 8.40% NHPC Ltd NCD (MD 26/11/2023) (SR S2) 0.08 8.40% NHPC Ltd NCD (MD 26/11/2023) (SR S2) 0.08 8.40% NHPC Ltd NCD (MD 26/11/2023) (SR S2) 0.08 8.40% NHPC Ltd NCD (MD 26/11/2023) (SR S2) 0.08 8.40% NHPC Ltd NCD (MD 26/11/2023) (SR S2) 0.08 8.40% NHPC Ltd NCD (MD 26/11/2023) (SR S2) 0.08 8.40% NHPC Ltd NCD (MD 26/11/2023	7.79% HDB Fin.Ser.Ltd NCD SR-A/1/104 Op 1	0.09
9.15% Export Import Bank Of India NCD (MD 05/09/2022) 0.09 8.60% Power Finance Corporation Ltd NCD (MD 07/08/2019) 0.09 9.75% Cholamandalam Invt And Fin Co Ltd NCD (MD 07/08/2024) 0.08 9.70% HDB Fin.Ser.Ltd NCD T-II S-2014I/1/7 Sub (MD 22/05/2024) 0.08 9.70% HDB Fin.Ser.Ltd NCD T-II S-2014I/1/7 Sub (MD 22/05/2024) 0.08 9.35% Power Grid Corporation Ltd NCD (MD 09/05/2027) 0.08 9.30% HDFC Ltd. NCD MD (28/08/2024) 0.08 9.30% India Infradebt Ltd NCD (MD 19/06/2024) Series I 0.08 9.30% Power Grid Corpor. Of India Ltd. NCD (MD 19/06/2021) 0.08 9.30% Power Grid Corpor. Of India Ltd. NCD (MD 28/06/2022) 0.08 9.15% Axis Bank NCD (MD 31/12/2022) 0.08 9.15% Axis Bank NCD (MD 31/12/2022) 0.08 9.55% Hindia Infradebt Ltd NCD (MD 21/03/2026) Series II 0.08 9.55% Hindia Infradebt Ltd NCD (MD 21/03/2026) Series II 0.08 9.55% Hindia Infradebt Ltd NCD (MD 27/05/2022) 0.08 9.85% Hindia Infradebt Ltd NCD (MD 27/05/2022) 0.08 9.18% Power Finance Corporation Ltd NCD (MD 25/04/2021) 0.08 9.15% Axis Bort Import Bank Of India NCD (MD 15/04/2021) 0.08 9.18% Power Finance Corporation Ltd NCD (MD 15/04/2021) 0.08 9.18% Power Forid Corporation Of India Ltd NCD (MD 15/04/2021) 0.08 9.18% Power Forid Corporation Of India Ltd NCD (MD 15/04/2021) 0.08 9.18% NHPC Ltd NCD (MD 19/01/2021) 0.08 9.20% State Bank Of Hyderabad NCD Perpetual (MD 15/03/2023) 0.08 9.20% State Bank Of Hyderabad NCD Perpetual (MD 26/09/2021) 0.08 9.39% NTPC Ltd NCD (MD 26/11/2029) (SR S2) 0.08 9.20% State Bank Of Hyderabad NCD Perpetual (MD 24/02/2020) 0.08 9.34% NHPC Ltd NCD (MD 26/11/2029) (SR S2) 0.08 9.35% NHPC Ltd NCD (MD 26/11/2029) (SR S2) 0.08 9.36% NHPC Ltd NCD (MD 26/11/2029) (SR S2) 0.08 9.35% NHPC Ltd NCD (MD 26/11/2029) (SR S2) 0.08 9.35% NHPC Ltd NCD (MD 26/11/2029) (SR S2) 0.08 9.35% NHPC Ltd NCD (MD 26/11/2029) (SR S2) 0.08 9.35% NHPC Ltd NCD (MD 26/11/2029) (SR S2) 0.08 9.35% NHPC Ltd NCD (MD 26/11/2029) (SR S2) 0.08 9.35% NHPC Ltd NCD (MD 26/11/2029) (SR S2) 0.08 9.35% NHPC Ltd NCD (MD 26/11/2029) (SR S2) 0.08 9.35% NHPC Ltd NCD (MD 26/11/2029) (SR S2) 0.		
8.60% Power Finance Corporation Ltd NCD (MD 07/08/2019) 9.75% Cholamandalam Invt And Fin Co Ltd NCD (MD 23/08/2028) 9.70% HDB Fin Ser-Ltd NCD T-II S-2014I/1/7 Sub (MD 22/08/2024) 9.25% Power Grid Corporation Ltd NCD (MD 09/03/2027) 9.35% HDCT Ltd NCD MD (28/08/2024) 9.30% India Infradebt Ltd NCD (MD 19/06/2024) Series I 9.30% Power Finance Corpn. Ltd. NCD (MD 09/06/2021) 9.30% Power Finance Corpn. Ltd. NCD (MD 09/06/2021) 9.30% Power Finance Corpn. Ltd. NCD (MD 09/06/2021) 9.15% Axis Bank NCD (MD 311/12/2022) 9.15% Axis Bank NCD (MD 11/03/2026) Series II 0.08 9.55% Hindalco industries Ltd. NCD (MD 27/06/2022) 0.08 9.55% Hindalco industries Ltd. NCD (MD 27/06/2022) 0.08 9.15% Axis Bank NCD (MD 11/02/2023) (SR R2) 9.18% Power Finance Corporation Ltd NCD (MD 15/04/2021) 0.08 0.15% Export Import Bank Of India NCD (MD 15/04/2021) 0.08 0.15% Power Grid Corporation Of India Ltd NCD (MD 15/04/2021) 0.08 0.09/05/06/2031) SR-T02 0.08 0.09/06 Power Grid Corporation Of India Ltd NCD (MD 15/03/2023) 0.08 0.09/06 Power Grid Corporation Of India Ltd NCD (MD 15/03/2023) 0.08 0.09/06/06/2031) 0.08 0.09/06/06/2031 0.08 0.09/06/06/2031 0.08 0.09/06/06/06/06/06/06/06/06/06/06/06/06/06/		
(MD 07/08/2019) 9.75% Cholamandalam Invt And Fin Co Ltd NCD (MD 23/08/2028) 9.70% HDB Fin.Ser.Ltd NCD T-II S-2014/1/7 Sub (MD 20/08/2024) 9.25% Power Grid Corporation Ltd NCD (MD 09/03/2027) 9.34% HDFC Ltd. NCD MD (26/08/2024) 9.34% HDFC Ltd. NCD MD (26/08/2024) 9.30% India Infradebt Ltd NCD (MD 19/06/2024) Series 1 9.30% Power Frinance Corpn. Ltd. NCD (MD 09/06/2021) 9.30% Power Frinance Corpn. Ltd. NCD (MD 09/06/2021) 9.30% Power Frinance Lorpn. Ltd. NCD (MD 09/06/2021) 9.30% Power Grid Corpn. Of India Ltd. NCD (MD 28/06/2022) 9.15% Axis Bank NCD (MD 31/12/2022) 9.20% Cholamandalam Invt And Fin Co Ltd NCD (MD 09/11/2023) 8.55% Hindia Infradebt Ltd NCD (MD 21/03/2026) Series II 0.08 9.55% Hindia Infradebt Ltd NCD (MD 27/06/2022) 0.08 9.55% Hindia Infradebt Ltd NCD (MD 11/02/2023) (SR R2) 0.08 0.08 0.09 Fower Finance Corporation Ltd NCD (MD 13/03/2021) 0.08 0.08 0.09 Fower Finance Corporation Of India Ltd NCD (MD 13/03/2023) 0.08 0.08 0.08 0.09 Fower Grid Corporation Of India Ltmitted (MD 15/03/2023) 0.08 0.09 Fower Grid Corporation Of India Ltmitted (MD 15/03/2023) 0.08 0.09 Fower Grid Corporation Of India Ltmitted (MD 26/09/2021) 0.08 0.08 0.09 Fower Grid Corporation Of India Ltmitted (MD 26/09/2021) 0.08 0.09 Fower Grid Corporation Of India Ltmitted (MD 28/09/2021) 0.08 0.09 Fower Grid Corporation Of India Ltmitted (MD 28/09/2021) 0.08 0.09 Fower Grid Corporation Of India Ltmitted 0.09 Fower Grid Corporation Ltmitted 0.09 Fower Grid Corp		
MD 23/08/2028 9.70% HDB Fin.Ser.Ltd NCD T-II S-2014/1/7 Sub		0.09
9.70% HDB Fin.Ser.Ltd NCD T-II S-2014I/1/7 Sub (MD 20/06/2024) 9.25% Power Grid Corporation Ltd NCD (MD 09/03/2027) 9.34% HDFC Ltd. NCD MD (28/08/2024) 9.30% India Infradebt Ltd NCD (MD 19/06/2024) Series I 9.30% India Infradebt Ltd NCD (MD 19/06/2024) Series I 9.30% Power Finance Corpn. Ltd. NCD (MD 09/06/2021) 9.30% Power Grid Corpn. Of India Ltd. NCD (MD 28/06/2022) 9.20% Cholamandalam Invt And Fin Co Ltd NCD (MD 09/11/2023) 8.65% India Infradebt Ltd NCD (MD 21/03/2026) Series II 9.85% Hindalco Industries Ltd. NCD (MD 27/06/2022) 9.20% Cholamandalam Invt And Fin Co Ltd NCD (MD 15/04/2021) 8.85% HHPC Ltd NCD (MD 11/02/2023) (SR R2) 9.18% Power Finance Corporation Ltd NCD (MD 15/04/2021) 8.12% Export Import Bank Of India NCD (MD 15/04/2021) 8.12% Export Import Bank Of India NCD (MD 15/04/2021) 8.12% Export Import Bank Of India Ltd NCD (MD 15/04/2021) 8.85% NHPC Ltd NCD (MD 19/01/2021) 8.89% Nouclear Power Corporation Of India Ltmited (MD 15/03/2023) 8.54% Nuclear Power Corporation Of India Limited (MD 15/03/2023) 8.54% Nuclear Power Corporation Of India Limited (MD 15/03/2023) 8.99% Indiabults Housing Finance Ltd NCD SR. III B (MD 26/09/2021) 8.93% NTPC Ltd NCD (MD 19/01/2021) 0.08 8.93% NTPC Ltd NCD (MD 19/01/2021) 0.08 8.93% NTPC Ltd NCD (MD 26/11/2023) (SR S2) 0.08 8.93% NHPC Ltd NCD (MD 26/11/2029) (SR S2) 0.08 8.44% NHPC Ltd NCD (MD 26/11/2029) (SR S2) 0.08 8.54% NHPC Ltd NCD (MD 26/11/2029) (SR S2) 0.08 8.54% NHPC Ltd NCD (MD 26/11/2029) (SR S2) 0.08 8.54% NHPC Ltd NCD (MD 26/11/2029) (SR S2) 0.08 8.54% NHPC Ltd NCD (MD 26/11/2029) (SR S2) 0.08 8.54% NHPC Ltd NCD (MD 26/11/2029) (SR S2) 0.08 8.54% NHPC Ltd NCD (MD 26/11/2029) (SR S2) 0.08 8.54% NHPC Ltd NCD (MD 26/11/2029) (SR S2) 0.08 8.54% NHPC Ltd NCD (MD 26/11/2029) (SR S2) 0.08 8.54% NHPC Ltd NCD (MD 26/11/2029) (SR S2) 0.08 8.54% NHPC Ltd NCD (MD 26/11/2029) (SR S2) 0.08 8.54% NHPC Ltd NCD (MD 26/11/2029) (SR S2) 0.08 8.54% NHPC Ltd NCD (MD 26/11/2029) (SR S2) 0.08 8.54% NHPC Ltd NCD (MD 26/11/2029) (SR S2) 0.08 8.54% NHPC Ltd NCD (MD 26/11/2029) (0.08
MD 20/06/2024 0.08 9.25% Power Grid Corporation Ltd NCD (MD 09/03/2027) 0.08 9.34% HDFC Ltd. NCD MD (28/08/2024) 0.08 9.30% Power Finance Corpn. Ltd. NCD (MD 09/06/2021) 0.08 9.30% Power Find Corpn. Of India Ltd. NCD (MD 28/06/2021) 0.08 9.30% Power Find Corpn. Of India Ltd. NCD (MD 28/06/2022) 0.08 9.20% Cholamandalam Invt And Fin Co Ltd. NCD (MD 09/11/2023) 0.08 9.25% Cholamandalam Invt And Fin Co Ltd. NCD (MD 09/11/2023) 0.08 9.55% Hindalco Industries Ltd. NCD (MD 27/06/2022) 0.08 9.55% Hindalco Industries Ltd. NCD (MD 27/06/2021) 0.08 9.55% Hindalco Industries Ltd. NCD (MD 25/04/2021) 0.08 9.56% Napro Carporation Of India Ltd NCD (MD 13/03/2023) 0.08 9.06% Power Grid Corporation Of India Ltd NCD (MD 13/03/2023) 0.08 9.56% Napro Ltd NCD (MD 26/11/2021) 0.08 8.54% NHPC Ltd NCD (MD 26/11/2023) (SR S2) 0.08 9.54% NHPC Ltd NCD (MD 26/11/2023) (SR S2) 0.08 8.54% NHPC Ltd NCD (MD 26/11/2029) (SR S2) 0.08 8.54% NHPC Ltd NCD (MD 26/11/2029) (SR S2) 0.08 8.54% NHPC Ltd NCD (MD 26/11/2027) (SR S2) 0.08 8.54% NHPC Ltd NCD (MD 26/11/2027) (SR S2) 0.08 8.54% NHPC Ltd NCD (MD 26/11/2027) (SR S2) 0.08 8.54% NHPC Ltd NCD (MD 26/11/2027) (SR S2) 0.08 8.54% NHPC Ltd NCD (MD 26/11/2027) (SR S2) 0.08 8.54% NHPC Ltd NCD (MD 26/11/2027) (SR S2) 0.08 8.54% NHPC Ltd NCD (MD 26/11/2027) (SR S2) 0.08 8.54% NHPC Ltd NCD (MD 26/11/2027) (SR S2) 0.08 8.54% NHPC Ltd NCD (MD 26/11/2027) (SR S2) 0.08	9.70% HDB Fin.Ser.Ltd NCD T-II S-2014I/1/7 Sub	0.08
9.34% HDFC Ltd. NCD MD (28/08/2024) 0.08 9.30% India Infradebt Ltd NCD (MD 19/06/2024) Series I 0.08 9.70% Power Finance Corpn. Ltd. NCD (MD 09/06/2021) 0.08 9.30% Power Grid Corpn. Of India Ltd. NCD (MD 28/06/2022) 0.08 9.15% Axis Bank NCD (MD 31/12/2022) 0.08 9.29% Cholamandalam Invt And Fin Co Ltd NCD (MD 09/11/2023) 0.08 9.55% India Infradebt Ltd NCD (MD 21/03/2026) Series II 0.08 9.55% Hindia Infradebt Ltd NCD (MD 27/06/2022) 0.08 8.65% India Infradebt Ltd NCD (MD 27/06/2022) 0.08 9.18% Power Finance Corporation Ltd NCD (MD 15/04/2021) 0.08 9.18% Power Finance Corporation Ltd NCD (MD 15/04/2021) 0.08 9.18% Power Finance Corporation Of India Ltd NCD (MD 13/03/2023) 0.08 8.80% Power Grid Corporation Of India Ltd NCD (MD 13/03/2023) 0.08 8.54% Nuclear Power Corporation Of India Ltmited (MD 15/03/2023) 0.08 9.90% Indiabults Housing Finance Ltd NCD SR. III B 0.08 MD 26/09/2021) 0.08 8.54% NHPC Ltd NCD (MD 19/01/2021) 0.08 8.54% NHPC Ltd NCD (MD 26/11/2023) (SR S2) 0.08 9.20% State Bank Of Hyderabad NCD Perpetual (MD 24/02/2020) 0.08 8.54% NHPC Ltd NCD (MD 26/11/2029) (SR S2) 0.08 8.54% NHPC Ltd NCD (MD 26/11/2029) (SR S2) 0.08 8.54% NHPC Ltd NCD (MD 26/11/2029) (SR S2) 0.08 8.54% NHPC Ltd NCD (MD 26/11/2029) (SR S2) 0.08 8.54% NHPC Ltd NCD (MD 26/11/2023) (SR S2) 0.08 8.54% NHPC Ltd NCD (MD 26/11/2023) (SR S2) 0.08 8.54% NHPC Ltd NCD (MD 26/11/2023) (SR S2) 0.08 8.54% NHPC Ltd NCD (MD 26/11/2023) (SR S2) 0.08 8.54% NHPC Ltd NCD (MD 26/11/2023) (SR S2) 0.08 8.54% NHPC Ltd NCD (MD 26/11/2023) (SR S2) 0.08 8.54% NHPC Ltd NCD (MD 26/11/2023) (SR S2) 0.08 8.54% NHPC Ltd NCD (MD 26/11/2023) (SR S2) 0.08 8.54% NHPC Ltd NCD (MD 26/11/2023) (SR S2) 0.08 8.54% NHPC Ltd NCD (MD 26/11/2023) (SR S2) 0.08 8.54% NHPC Ltd NCD (MD 26/11/2023) (SR S2) 0.08 8.54% NHPC Ltd NCD (MD 26/11/2023) (SR S2) 0.08 8.54% NHPC Ltd NCD (MD 26/11/2023) (SR S2) 0.08 8.54% NHPC Ltd NCD (MD 26/11/2023) (SR S2) 0.08 8.54% NHPC Ltd NCD (MD 26/11/2023) (SR S2) 0.08 8.54% NHPC Ltd NCD (MD 26/11/2023) (SR S2) 0.08 8.54% NHPC Ltd NCD (MD 26/11/2023) (S		
9.30% India Infradebt Ltd NCD (MD 19/06/2024) Series I	·	
9.30% Power Grid Corpn. Of India Ltd. NCD (MD 28/06/2022) 9.15% Axis Bank NCD (MD 31/12/2022) 9.20% Cholamandalam Invt And Fin Co Ltd NCD (MD 09/11/2023) 9.55% Hindalco Industries Ltd. NCD (MD 27/06/2022) 9.85% Hindalco Industries Ltd. NCD (MD 27/06/2022) 9.18% Power Finance Corporation Ltd NCD (MD 15/04/2021) 8.12% Export Import Bank Of India NCD (MD 15/04/2021) 8.12% Export Import Bank Of India Ltd NCD (MD 13/03/2023) 8.54% Nuclear Power Corporation Of India Ltd NCD (MD 13/03/2023) 8.90% Indiabulls Housing Finance Ltd NCD SR. III B (MD 26/09/2021) 8.93% NTPC Ltd NCD (MD 19/01/2021) 8.93% NTPC Ltd NCD (MD 19/01/2021) 8.93% NTPC Ltd NCD (MD 26/11/2023) (SR S2) 9.20% State Bank Of Hyderabad NCD Perpetual (MD 24/02/2020) 8.84% NHPC Ltd NCD (MD 26/11/2029) (SR S2) 8.84% NHPC Ltd NCD (MD 26/11/2029) (SR S2) 8.84% NHPC Ltd NCD (MD 26/11/2029) (SR S2) 8.84% NHPC Ltd NCD (MD 26/11/2023) (SR S2) 0.08 8.54% NHPC Ltd NCD (MD 26/11/2023) (SR S2) 0.08 8.54% NHPC Ltd NCD (MD 26/11/2023) (SR S2) 0.08 8.54% NHPC Ltd NCD (MD 26/11/2023) (SR S2) 0.08 8.54% NHPC Ltd NCD (MD 26/11/2023) (SR S2) 0.08 8.54% NHPC Ltd NCD (MD 26/11/2023) (SR S2) 0.08 8.54% NHPC Ltd NCD (MD 26/11/2023) (SR S2) 0.08 8.54% NHPC Ltd NCD (MD 26/11/2023) (SR S2) 0.08 8.54% NHPC Ltd NCD (MD 26/11/2023) (SR S2) 0.08 8.54% NHPC Ltd NCD (MD 26/11/2023) (SR S2) 0.08 8.54% NHPC Ltd NCD (MD 26/11/2023) (SR S2) 0.08 8.54% NHPC Ltd NCD (MD 26/11/2023) (SR S2) 0.08 8.54% NHPC Ltd NCD (MD 26/11/2023) (SR S2) 0.08 8.54% NHPC Ltd NCD (MD 26/11/2023) (SR S2) 0.08 8.54% NHPC Ltd NCD (MD 26/11/2023) (SR S2) 0.08 8.54% NHPC Ltd NCD (MD 26/11/2023) (SR S2) 0.08 8.54% NHPC Ltd NCD (MD 26/11/2023) (SR S2) 0.08 8.54% NHPC Ltd NCD (MD 26/11/2023) (SR S2) 0.08 8.54% NHPC Ltd NCD (MD 26/11/2023) (SR S2) 0.08 8.55% NHPC Ltd NCD (MD 26/11/2023) (SR S2) 0.08 8.55% NHPC Ltd NCD (MD 26/11/2023) (SR S2) 0.08 8.55% NHPC Ltd NCD (MD 26/11/2023) (SR S2) 0.08 8.55% NHPC Ltd NCD (MD 26/11/2023) (SR S2) 0.08 8.55% NHPC Ltd NCD (MD 26/11/2023) (SR S2) 0.08 8.55% NHPC Ltd NCD (MD 26/11/2023) (
(MD 28/06/2022) 9.15% Axis Bank NCD (MD 31/12/2022) 9.15% Axis Bank NCD (MD 31/12/2022) 9.20% Cholamandalam Invt And Fin Co Ltd NCD (MD 09/11/2023) 8.65% India Infradebt Ltd NCD (MD 21/03/2026) Series II 9.55% Hindalco Industries Ltd. NCD (MD 27/06/2022) 0.08 8.85% NHPC Ltd NCD (MD 11/02/2023) (SR R2) 9.18% Power Finance Corporation Ltd NCD (MD 15/04/2011) 8.12% Export Import Bank Of India NCD (MD 25/04/2031) SR-T02 0.880% Power Grid Corporation Of India Ltd NCD (MD 15/04/2031) SR-T02 0.880% Power Grid Corporation Of India Ltd NCD (MD 13/03/2023) 8.54% Nuclear Power Corporation Of India Limited (MD 15/03/2023) 8.99% Indiabults Housing Finance Ltd NCD SR. III B (MD 26/09/2021) 0.93% NTPC Ltd NCD (MD 19/01/2021) 0.93% NTPC Ltd NCD (MD 16/11/2023) (SR S2) 0.08 9.20% State Bank Of Hyderabad NCD Perpetual (MD 24/02/2020) 0.854% NHPC Ltd NCD (MD 26/11/2029) (SR S2) 0.08 8.54% NHPC Ltd NC		0.08
9.15% Axis Bank NCD (MD 31/12/2022)	·	0.08
MD 09/11/2023 0.08		0.08
(MD 09/11/2023) 8.65% India Infradebt Ltd NCD (MD 27/05/2022) 0.08 8.65% India Infradebt Ltd NCD (MD 11/02/2023) (SR R2) 0.18% Power Finance Corporation Ltd NCD (MD 15/04/2021) 0.08 (MD 15/04/2021) 0.08 8.80% Power Grid Corporation Of India Ltd NCD (MD 15/04/2031) SR-T02 0.08 8.80% Power Grid Corporation Of India Ltd NCD (MD 13/03/2023) 0.08 8.54% Nuclear Power Corporation Of India Ltd NCD (MD 15/03/2023) 0.08 8.99% Indiabults Housing Finance Ltd NCD SR. III B (MD 26/09/2021) 0.08 8.99% NTPC Ltd NCD (MD 19/01/2021) 0.08 8.99% NTPC Ltd NCD (MD 19/01/2021) 0.08 0.92% State Bank Of Hyderabad NCD Perpetual (MD 24/02/2020) 0.854% NHPC Ltd NCD (MD 26/11/2023) (SR S2) 0.08 0.89% NHPC Ltd NCD (MD 26/11/2029) (SR S2) 0.08 0.80% Nuclear Power Corp Of India Ltd (B) (MD 28/01/2026) 0.854% NHPC Ltd NCD (MD 26/11/2029) (SR S2) 0.08 0.84% NHPC Ltd NCD (MD 26/11/2029) (SR S2) 0.08 0.84% NHPC Ltd NCD (MD 26/11/2029) (SR S2) 0.08 0.854% NHPC Ltd NCD (MD 26/11/2023) (SR S2) 0.08 0.854% NHPC Ltd NCD (MD 26/11/2023) (SR S2) 0.08 0.854% NHPC Ltd NCD (MD 26/11/2023) (SR S2) 0.08 0.854% NHPC Ltd NCD (MD 26/11/2023) (SR S2) 0.08 0.854% NHPC Ltd NCD (MD 26/11/2023) (SR S2) 0.08 0.854% NHPC Ltd NCD (MD 26/11/2023) (SR S2) 0.08 0.854% NHPC Ltd NCD (MD 26/11/2023) (SR S2) 0.08 0.854% NHPC Ltd NCD (MD 26/11/2023) (SR S2) 0.08 0.854% NHPC Ltd NCD (MD 26/11/2023) (SR S2) 0.08 0.854% NHPC Ltd NCD (MD 26/11/2023) (SR S2) 0.08 0.854% NHPC Ltd NCD (MD 26/11/2023) (SR S2) 0.08 0.854% NHPC Ltd NCD (MD 26/11/2023) (SR S2) 0.08 0.854% NHPC Ltd NCD (MD 26/11/2024) (SR S2) 0.08 0.854% NHPC Ltd NCD (MD 26/11/2024) (SR S2) 0.08 0.854% NHPC Ltd NCD (MD 26/11/2024) (SR S2) 0.08 0.854% NHPC Ltd NCD (MD 26/11/2024) (SR S2) 0.08 0.854% NHPC Ltd NCD (MD 26/11/2024) (SR S2) 0.08 0.854% NHPC Ltd NCD (MD 26/11/2024) (SR S2) 0.08 0.854% NHPC Ltd NCD (MD 26/11/2024) (SR S2) 0.08 0.854% NHPC Ltd NCD (MD 26/11/2024) (SR S2) 0.08 0.854% NHPC Ltd NCD (MD 26/11/2024) (SR S2) 0.08 0.854% NHPC Ltd NCD (MD 26/11/2024) (SR S2) 0.08 0.854% NHPC Ltd NCD (MD 26/11/2024) (SR S2		0.08
9.55% Hindalco Industries Ltd. NCD (MD 27/06/2022) 0.08 8.85% NHPC Ltd NCD (MD 11/02/2023) (SR R2) 0.08 9.18% Power Finance Corporation Ltd NCD 0.08 (MD 15/04/2021) 0.08 8.25% Export Import Bank Of India NCD 0.08 8.80% Power Grid Corporation Of India Ltd NCD 0.08 (MD 15/04/2031) SR-T02 0.08 8.80% Power Grid Corporation Of India Ltd NCD 0.08 (MD 13/03/2023) 0.08 8.54% Nuclear Power Corporation Of India Limited 0.08 (MD 15/03/2023) 0.08 8.90% Indiabulls Housing Finance Ltd NCD SR. III B 0.08 8.93% NTPC Ltd NCD (MD 19/01/2021) 0.08 8.54% NHPC Ltd NCD (MD 26/11/2023) (SR S2) 0.08 9.20% State Bank Of Hyderabad NCD Perpetual 0.08 (MD 24/02/2020) 0.08 8.54% NHPC Ltd NCD (MD 26/11/2029) (SR S2) 0.08 8.54% NHPC Ltd NCD (MD 26/11/2029) (SR S2) 0.08 8.54% NHPC Ltd NCD (MD 26/11/2029) (SR S2) 0.08 8.54% NHPC Ltd NCD (MD 26/11/2028) (SR S2) 0.08 8.54% NHPC Ltd NCD (MD 26/11/2023) (SR S2) 0.08 8.54% NHPC Ltd NCD (MD 26/11/2023) (SR S2) 0.08 8.54% NHPC Ltd NCD (MD 26/11/2023) (SR S2) 0.08 8.54% NHPC Ltd NCD (MD 26/11/2023) (SR S2) 0.08 8.54% NHPC Ltd NCD (MD 26/11/2023) (SR S2) 0.08 8.54% NHPC Ltd NCD (MD 26/11/2023) (SR S2) 0.08 8.54% NHPC Ltd NCD (MD 26/11/2023) (SR S2) 0.08 8.54% NHPC Ltd NCD (MD 26/11/2023) (SR S2) 0.08 8.54% NHPC Ltd NCD (MD 26/11/2023) (SR S2) 0.08 8.54% NHPC Ltd NCD (MD 26/11/2023) (SR S2) 0.08 8.54% NHPC Ltd NCD (MD 26/11/2023) (SR S2) 0.08 8.54% NHPC Ltd NCD (MD 26/11/2024) (SR S2) 0.08 8.54% NHPC Ltd NCD (MD 26/11/2024) (SR S2) 0.08 8.54% NHPC Ltd NCD (MD 26/11/2024) (SR S2) 0.08 8.54% NHPC Ltd NCD (MD 26/11/2024) (SR S2) 0.08 8.54% NHPC Ltd NCD (MD 26/11/2024) (SR S2) 0.08 8.54% NHPC Ltd NCD (MD 26/11/2024) (SR S2) 0.08 8.54% NHPC Ltd NCD (MD 26/11/2024) (SR S2) 0.08 8.54% NHPC Ltd NCD (MD 26/11/2024) (SR S2) 0.08 8.55% India Infradebt Ltd NCD (MD 26/11/2024) (SR S2) 0.08 8.55% India Infradebt Ltd NCD (MD 26/11/2024) (SR S2) 0.08 8.55% India Infradebt Ltd NCD (MD 26/11/2024) (SR S		
8.85% NHPC Ltd NCD (MD 11/02/2023) (SR R2) 9.18% Power Finance Corporation Ltd NCD (MD 15/04/2021) 8.12% Export Import Bank Of India NCD (MD 25/04/2031) SR-T02 8.80% Power Grid Corporation Of India Ltd NCD (MD 13/03/2023) 8.54% Nuclear Power Corporation Of India Limited (MD 13/03/2023) 8.90% Indiabults Housing Finance Ltd NCD SR. III B (MD 26/09/2021) 8.93% NTPC Ltd NCD (MD 19/01/2021) 8.93% NTPC Ltd NCD (MD 26/11/2023) (SR S2) 9.20% State Bank Of Hyderabad NCD Perpetual (MD 24/02/2020) 8.54% NHPC Ltd NCD (MD 26/11/2029) (SR S2) 9.20% State Bank Of Hyderabad NCD Perpetual (MD 24/02/2020) 8.54% NHPC Ltd NCD (MD 26/11/2029) (SR S2) 9.84% NHPC Ltd NCD (MD 26/11/2029) (SR S2) 9.54% NHPC Ltd NCD (MD 26/11/2029) (SR S2) 9.54% NHPC Ltd NCD (MD 26/11/2029) (SR S2) 9.54% NHPC Ltd NCD (MD 26/11/2027) (SR S2) 9.54% NHPC Ltd NCD (MD 26/11/2027) (SR S2) 9.68 9.54% NHPC Ltd NCD (MD 26/11/2027) (SR S2) 9.68 9.54% NHPC Ltd NCD (MD 26/11/2027) (SR S2) 9.68 9.54% NHPC Ltd NCD (MD 26/11/2027) (SR S2) 9.68 9.54% NHPC Ltd NCD (MD 26/11/2027) (SR S2) 9.68 9.54% NHPC Ltd NCD (MD 26/11/2027) (SR S2) 9.68 9.54% NHPC Ltd NCD (MD 26/11/2027) (SR S2) 9.68 9.54% NHPC Ltd NCD (MD 26/11/2027) (SR S2) 9.68 9.54% NHPC Ltd NCD (MD 26/11/2027) (SR S2) 9.68 9.54% NHPC Ltd NCD (MD 26/11/2027) (SR S2) 9.68 9.55% Reliance Industries Ltd NCD (MD 07/05/2020) 9.15% Bank Of Baroda Perpetual NCD Step Up 9.65% 8.54% NHPC Ltd NCD (MD 26/11/2024) (SR S2) 9.08 9.55% Reliance Industries Ltd NCD (MD 07/05/2020) 9.15% Bank Of Baroda Perpetual NCD Step Up 9.65% 8.54% NHPC Ltd NCD (MD 26/11/2024) (SR S2) 9.08 9.55% Reliance Industries Ltd NCD (MD 16/11/2019) 9.08 9.55% India Infradebt Ltd NCD (MD 26/11/2024) (SR S1) 9.08 9.55% India Infradebt Ltd NCD (MD 26/11/2024) 9.08 9.55% India Infradebt Ltd NCD (MD 26/11/2024) 9.08 9.35% Power Grid Corporation NCD (MD 10/07/2020) 9.08 9.15% Power Grid Corporation NCD (MD 10/07/2020) 9.08 9.15% Power Grid Corporation NCD (MD 20/05/2025) 9.08 9.15% Power Grid Corporation NCD (MD 20/05/2025) [I] 9.08 9.25% Power Grid Corporati		
MD 15/04/2021) 8.12% Export Import Bank Of India NCD 0.08		
8.12% Export Import Bank Of India NCD (MD 25/04/2031) SR-T02 8.80% Power Grid Corporation Of India Ltd NCD (MD 13/03/2023) 8.54% Nuclear Power Corporation Of India Limited (MD 15/03/2023) 8.90% Indiabulls Housing Finance Ltd NCD SR. III B (MD 26/09/2021) 8.93% NTPC Ltd NCD (MD 19/01/2021) 8.93% NTPC Ltd NCD (MD 26/11/2023) (SR S2) 9.20% State Bank Of Hyderabad NCD Perpetual (MD 24/02/2020) 8.54% NHPC Ltd NCD (MD 26/11/2023) (SR S2) 9.20% State Bank Of Hyderabad NCD Perpetual (MD 24/02/2020) 8.54% NHPC Ltd NCD (MD 26/11/2029) (SR S2) 8.64% NHPC Ltd NCD (MD 26/11/2029) (SR S2) 9.08 8.54% NHPC Ltd NCD (MD 26/11/2029) (SR S2) 9.08 8.54% NHPC Ltd NCD (MD 26/11/2022) (SR S2) 9.08 8.54% NHPC Ltd NCD (MD 26/11/2022) (SR S2) 9.08 8.54% NHPC Ltd NCD (MD 26/11/2022) (SR S2) 9.08 8.54% NHPC Ltd NCD (MD 26/11/2022) (SR S2) 9.08 8.54% NHPC Ltd NCD (MD 26/11/2022) (SR S2) 9.08 8.54% NHPC Ltd NCD (MD 26/11/2022) (SR S2) 9.08 8.54% NHPC Ltd NCD (MD 26/11/2021) (SR S2) 9.08 8.54% NHPC Ltd NCD (MD 26/11/2021) (SR S2) 9.08 8.54% NHPC Ltd NCD (MD 26/11/2025) (SR S2) 9.08 8.54% NHPC Ltd NCD		0.08
MD 25/04/2031) SR-T02		
(MD 13/03/2023) 8.54% Nuclear Power Corporation Of India Limited (MD 15/03/2023) 8.90% Indiabults Housing Finance Ltd NCD SR. III B (MD 26/09/2021) 8.93% NTPC Ltd NCD (MD 19/01/2021) 8.93% NTPC Ltd NCD (MD 19/01/2021) 8.93% NTPC Ltd NCD (MD 26/11/2023) (SR S2) 9.20% State Bank Of Hyderabad NCD Perpetual (MD 24/02/2020) 8.54% NHPC Ltd NCD (MD 26/11/2029) (SR S2) 8.40% NUclear Power Corp Of India Ltd (B) (MD 28/11/2026) SE 8.54% NHPC Ltd NCD (MD 26/11/2028) (SR S2) 8.54% NHPC Ltd NCD (MD 26/11/2029) (SR S2) 8.54% NHPC Ltd NCD (MD 26/11/2023) (SR S2) 8.54% NHPC Ltd NCD (MD 26/11/2023) (SR S2) 8.54% NHPC Ltd NCD (MD 26/11/2023) (SR S2) 8.60% Power Finance Corporation Ltd NCD (MD 07/08/2024) 8.54% NHPC Ltd NCD (MD 26/11/2021) (SR S2) 8.54% NHPC Ltd NCD (MD 26/11/2022) (SR S2) 8.54% NHPC Ltd NCD (MD 26/11/2022) (SR S2) 8.54% NHPC Ltd NCD (MD 26/11/2021) (SR S2) 8.54% NHPC Ltd NCD (MD 26/11/2022) (SR S2) 8.54% NHPC Ltd NCD (MD 26/11/2025) (SR S2) 8.54% NHPC Ltd NCD (MD 26/11/2025) (SR S2) 8.54% NHPC Ltd NCD (MD 26/11/2025) (SR S2) 8.55% Reliance Industries Ltd NCD (MD 07/05/2020) 9.15% Bank Of Baroda Perpetual NCD Step Up 9.65% Reset 23/11 8.54% NHPC Ltd NCD (MD 26/11/2020) (SR S2) 8.64% Power Grid NCD MD 08/07/2020) 8.59% NHPC Ltd NCD (MD 26/11/2020) (SR S1) 8.69% NHPC Ltd NCD (MD 26/11/2020) (SR S1) 8.69% NHPC Ltd NCD (MD 26/11/2020) (SR S1) 8.59% NHPC Ltd NCD (MD 26/11/2020) (SR S	(MD 25/04/2031) SR-T02	0.08
8.54% Nuclear Power Corporation Of India Limited (MD 15/03/2023) 8.90% Indiabulls Housing Finance Ltd NCD SR. III B (MD 26/09/2021) 8.93% NTPC Ltd NCD (MD 19/01/2021) 0.08 8.54% NHPC Ltd NCD (MD 26/11/2023) (SR S2) 9.20% State Bank Of Hyderabad NCD Perpetual (MD 24/02/2020) 8.54% NHPC Ltd NCD (MD 26/11/2029) (SR S2) 0.08 8.40% Nuclear Power Corp Of India Ltd (B) (MD 28/11/2026) SE 8.54% NHPC Ltd NCD (MD 26/11/2028) (SR S2) 0.08 8.54% NHPC Ltd NCD (MD 26/11/2022) (SR S2) 0.08 8.54% NHPC Ltd NCD (MD 26/11/2022) (SR S2) 0.08 8.54% NHPC Ltd NCD (MD 26/11/2027) (SR S2) 0.08 8.54% NHPC Ltd NCD (MD 26/11/2027) (SR S2) 0.08 8.54% NHPC Ltd NCD (MD 26/11/2027) (SR S2) 0.08 8.54% NHPC Ltd NCD (MD 26/11/2023) (SR S1) 0.08 8.60% Power Finance Corporation Ltd NCD (MD 07/08/2024) 0.08 8.54% NHPC Ltd NCD (MD 26/11/2026) (SR S2) 0.08 8.54% NHPC Ltd NCD (MD 26/11/2026) (SR S2) 0.08 8.54% NHPC Ltd NCD (MD 26/11/2026) (SR S2) 0.08 8.54% NHPC Ltd NCD (MD 26/11/2026) (SR S2) 0.08 8.54% NHPC Ltd NCD (MD 26/11/2022) (SR S1) 0.08 8.54% NHPC Ltd NCD (MD 26/11/2024) (SR S2) 0.08 8.54% NHPC Ltd NCD (MD 26/11/2024) (SR S2) 0.08 8.54% NHPC Ltd NCD (MD 26/11/2024) (SR S2) 0.08 8.75% Reliance Industries Ltd NCD (MD 07/05/2020) 0.08 9.15% Bank Of Baroda Perpetual NCD Step Up 9.65% Reset 23/11 0.08 8.54% NHPC Ltd NCD (MD 26/11/2020) (SR S2) 0.08 8.50% NHPC Ltd NCD (MD 26/11/2020) (SR S2) 0.08 8.50% NHPC Ltd NCD (MD 26/11/2020) (SR S1) 0.08 8.55% India Infradebt Ltd NCD (MD 04/02/2020) 0.08 8.50% NHPC Ltd NCD (MD 26/11/2024) (SR S1) 0.08 8.55% India Infradebt Ltd NCD (MD 09/03/2020) 0.08 8.30% GAIL (India) Ltd.Ic NCD (MD 23/02/2024) 0.08 8.30% GAIL (India) Ltd.Ic NCD (MD 23/02/2025) 0.08 8.30% GAIL (India) Ltd.Ic NCD (MD 23/02/2020) 0.08 8.30% GAIL (India) Ltd.Ic NCD (MD 23/02/2025) 0.08 8.15% Power Grid Corporation NCD (MD 09/03/2020) 0.08 8.30% GAIL (India) Ltd.Id NCD (MD 23/02/2025) 0.08 8.15% Power Grid Corporation NCD (MD 20/05/2023) [6] 0.08 7.93% Power Grid Corporation NCD (MD 20/05/2024) [7] 0.08 7.93% Power Grid Corporation NCD (MD 20/0	·	0.08
(MD 15/03/2023) 8.90% Indiabulls Housing Finance Ltd NCD SR. III B (MD 26/09/2021) 8.93% NTPC Ltd NCD (MD 19/01/2021) 0.08 8.54% NHPC Ltd NCD (MD 26/11/2023) (SR S2) 9.20% State Bank Of Hyderabad NCD Perpetual (MD 24/02/2020) 0.8.54% NHPC Ltd NCD (MD 26/11/2029) (SR S2) 0.08 8.54% NHPC Ltd NCD (MD 26/11/2029) (SR S2) 0.08 8.54% NHPC Ltd NCD (MD 26/11/2028) (SR S2) 0.08 8.54% NHPC Ltd NCD (MD 26/11/2028) (SR S2) 0.08 8.54% NHPC Ltd NCD (MD 26/11/2027) (SR S2) 0.08 8.54% NHPC Ltd NCD (MD 26/11/2027) (SR S2) 0.08 8.54% NHPC Ltd NCD (MD 26/11/2027) (SR S2) 0.08 8.54% NHPC Ltd NCD (MD 26/11/2023) (SR S1) 0.08 8.60% Power Finance Corporation Ltd NCD (MD 07/08/2024) 0.08 8.54% NHPC Ltd NCD (MD 26/11/2021) (SR S2) 0.08 8.54% NHPC Ltd NCD (MD 26/11/2021) (SR S2) 0.08 8.54% NHPC Ltd NCD (MD 26/11/2021) (SR S2) 0.08 8.54% NHPC Ltd NCD (MD 26/11/2021) (SR S2) 0.08 8.54% NHPC Ltd NCD (MD 26/11/2022) (SR S1) 0.08 8.54% NHPC Ltd NCD (MD 26/11/2022) (SR S1) 0.08 8.54% NHPC Ltd NCD (MD 26/11/2022) (SR S2) 0.08 8.54% NHPC Ltd NCD (MD 26/11/2022) (SR S2) 0.08 8.54% NHPC Ltd NCD (MD 26/11/2022) (SR S2) 0.08 8.55% NHPC Ltd NCD (MD 26/11/2022) (SR S2) 0.08 8.55% NHPC Ltd NCD (MD 26/11/2020) (SR S2) 0.08 8.55% NHPC Ltd NCD (MD 26/11/2020) (SR S2) 0.08 8.64% Power Grid NCD MD (08/07/2020) 0.08 8.59% NHPC Ltd NCD (MD 26/11/2020) (SR S2) 0.08 8.59% NHPC Ltd NCD (MD 26/11/2020) (SR S1) 0.08 8.59% NHPC Ltd NCD (MD 26/11/2020) (SR S1) 0.08 8.59% NHPC Ltd NCD (MD 26/11/2020) (SR S1) 0.08 8.59% NHPC Ltd NCD (MD 26/11/2020) (SR S1) 0.08 8.59% NHPC Ltd NCD (MD 26/11/2020) (SR S1) 0.08 8.59% NHPC Ltd NCD (MD 26/11/2020) (SR S1) 0.08 8.59% NHPC Ltd NCD (MD 26/11/2020) (SR S1) 0.08 8.59% NHPC Ltd NCD (MD 26/11/2020) (SR S1) 0.08 8.59% NHPC Ltd NCD (MD 26/11/2020) (SR S1) 0.08 8.59% NHPC Ltd NCD (MD 26/11/2020) (SR S1) 0.08 8.59% NHPC Ltd NCD (MD 26/11/2020) (SR S1) 0.08 8.59% NHPC Ltd NCD (MD 26/11/2020) (SR S1) 0.08 8.59% NHPC Ltd NCD (MD 26/11/2020) (SR S1) 0.08 8.59% NHPC Ltd NCD (MD 26/11/2020) (SR S1) 0.08 8.59% NHPC Ltd NCD (MD 26/11/2020)		0.00
MD 26/09/2021 8.93% NTPC Ltd NCD (MD 19/01/2021) 0.08 8.54% NHPC Ltd NCD (MD 26/11/2023) (SR S2) 0.08 9.20% State Bank Of Hyderabad NCD Perpetual 0.08 8.54% NHPC Ltd NCD (MD 26/11/2029) (SR S2) 0.08 8.40% Nuclear Power Corp Of India Ltd (B) 0.08 8.54% NHPC Ltd NCD (MD 26/11/2029) (SR S2) 0.08 8.54% NHPC Ltd NCD (MD 26/11/2028) (SR S2) 0.08 8.54% NHPC Ltd NCD (MD 26/11/2022) (SR S2) 0.08 8.54% NHPC Ltd NCD (MD 26/11/2027) (SR S2) 0.08 8.54% NHPC Ltd NCD (MD 26/11/2027) (SR S2) 0.08 8.54% NHPC Ltd NCD (MD 26/11/2023) (SR S1) 0.08 8.60% Power Finance Corporation Ltd NCD 0.08 8.60% Power Finance Corporation Ltd NCD 0.08 8.54% NHPC Ltd NCD (MD 26/11/2023) (SR S1) 0.08 8.54% NHPC Ltd NCD (MD 26/11/2021) (SR S2) 0.08 8.54% NHPC Ltd NCD (MD 26/11/2021) (SR S2) 0.08 8.54% NHPC Ltd NCD (MD 26/11/2021) (SR S2) 0.08 8.54% NHPC Ltd NCD (MD 26/11/2022) (SR S1) 0.08 8.54% NHPC Ltd NCD (MD 26/11/2022) (SR S2) 0.08 8.54% NHPC Ltd NCD (MD 26/11/2024) (SR S2) 0.08 8.54% NHPC Ltd NCD (MD 26/11/2024) (SR S2) 0.08 8.54% NHPC Ltd NCD (MD 26/11/2024) (SR S2) 0.08 8.55% Reliance Industries Ltd NCD (MD 07/05/2020) 0.08 9.15% Bank Of Baroda Perpetual NCD Step Up 9.65% 0.08 8.64% Power Grid NCD MD (08/07/2020) 0.08 8.50% NHPC Ltd NCD (MD 26/11/2024) (SR S1) 0.08 8.50% NHPC Ltd NCD (MD 26/11/2024) (SR S1) 0.08 8.50% NHPC Ltd NCD (MD 26/11/2024) (SR S1) 0.08 8.50% NHPC Ltd NCD (MD 26/11/2024) (SR S1) 0.08 8.50% NHPC Ltd NCD (MD 26/11/2024) (SR S1) 0.08 8.50% NHPC Ltd NCD (MD 26/11/2024) (SR S1) 0.08 8.50% NHPC Ltd NCD (MD 26/11/2024) (SR S1) 0.08 8.50% NHPC Ltd NCD (MD 26/11/2024) (SR S1) 0.08 8.50% NHPC Ltd NCD (MD 26/11/2024) (SR S1) 0.08 8.50% NHPC Ltd NCD (MD 26/11/2024) (SR S1) 0.08 8.50% NHPC Ltd NCD (MD 26/11/2024) (SR S1) 0.08 8.50% NHPC Ltd NCD (MD 26/11/2024) (SR S1) 0.08 8.50% NHPC Ltd NCD (MD 26/11/2024) (SR S1) 0.08 8.50% NHPC Ltd NCD (MD 26/11/2024) (SR S1) 0.08 8.50% N	(MD 15/03/2023)	0.08
8.93% NTPC Ltd NCD (MD 19/01/2021) 0.08 8.54% NHPC Ltd NCD (MD 26/11/2023) (SR S2) 0.08 9.20% State Bank Of Hyderabad NCD Perpetual (MD 24/02/2020) 8.54% NHPC Ltd NCD (MD 26/11/2029) (SR S2) 0.08 8.54% NHPC Ltd NCD (MD 26/11/2029) (SR S2) 0.08 8.54% NHPC Ltd NCD (MD 26/11/2028) (SR S2) 0.08 8.54% NHPC Ltd NCD (MD 26/11/2022) (SR S2) 0.08 8.54% NHPC Ltd NCD (MD 26/11/2022) (SR S2) 0.08 8.54% NHPC Ltd NCD (MD 26/11/2027) (SR S2) 0.08 8.54% NHPC Ltd NCD (MD 26/11/2023) (SR S1) 0.08 8.60% Power Finance Corporation Ltd NCD (MD 07/08/2024) 0.08 8.64% NHPC Ltd NCD (MD 26/11/2023) (SR S1) 0.08 8.65% NHPC Ltd NCD (MD 26/11/2023) (SR S1) 0.08 8.64% NHPC Ltd NCD (MD 26/11/2024) (SR S2) 0.08 8.54% NHPC Ltd NCD (MD 26/11/2021) (SR S2) 0.08 8.54% NHPC Ltd NCD (MD 26/11/2021) (SR S2) 0.08 8.54% NHPC Ltd NCD (MD 26/11/2022) (SR S1) 0.08 8.54% NHPC Ltd NCD (MD 26/11/2025) (SR S2) 0.08 8.54% NHPC Ltd NCD (MD 26/11/2025) (SR S2) 0.08 8.54% NHPC Ltd NCD (MD 26/11/2025) (SR S2) 0.08 8.54% NHPC Ltd NCD (MD 26/11/2025) (SR S2) 0.08 8.54% NHPC Ltd NCD (MD 26/11/2024) (SR S2) 0.08 8.55% Reliance Industries Ltd NCD (MD 07/05/2020) 0.08 9.15% Bank Of Baroda Perpetual NCD Step Up 9.65% Reset 23/11 0.08 8.64% Power Grid NCD MD (08/07/2020) 0.08 8.64% Power Grid NCD MD (08/07/2020) 0.08 8.59% NHPC Ltd NCD (MD 26/11/2024) (SR S1) 0.08 8.59% NHPC Ltd NCD (MD 26/11/2024) (SR S1) 0.08 8.59% NHPC Ltd NCD (MD 26/11/2024) (SR S1) 0.08 8.59% NHPC Ltd NCD (MD 26/11/2024) (SR S1) 0.08 8.49% NHPC Ltd NCD (MD 26/11/2024) (SR S1) 0.08 8.59% NHPC Ltd NCD (MD 26/11/2024) (SR S1) 0.08 8.59% NHPC Ltd NCD (MD 26/11/2024) (SR S1) 0.08 8.59% NHPC Ltd NCD (MD 26/11/2024) (SR S1) 0.08 8.59% NHPC Ltd NCD (MD 26/11/2024) (SR S1) 0.08 8.59% NHPC Ltd NCD (MD 26/11/2024) (SR S1) 0.08 8.59% NHPC Ltd NCD (MD 26/11/2024) (SR S1) 0.08 8.59% NHPC Ltd NCD (MD 26/11/2024) (SR S1) 0.08 8.59% NHPC Ltd NCD (MD 26/11/2024) (SR S1) 0.08 8.59% NHPC Ltd NCD (MD 26/11/2024) (SR S1) 0.08 8.59% NHPC Ltd NCD (MD 26/12/2020) 0.08 8.59% NHPC Ltd NCD (MD 26/12/2020) 0.08 8.59% NHPC Ltd N	_	0.08
8.54% NHPC Ltd NCD (MD 26/11/2023) (SR S2) 0.08 9.20% State Bank Of Hyderabad NCD Perpetual (MD 24/02/2020) 0.08 8.54% NHPC Ltd NCD (MD 26/11/2029) (SR S2) 0.08 8.54% NHPC Ltd NCD (MD 26/11/2028) (SR S2) 0.08 8.54% NHPC Ltd NCD (MD 26/11/2028) (SR S2) 0.08 8.54% NHPC Ltd NCD (MD 26/11/2022) (SR S2) 0.08 8.54% NHPC Ltd NCD (MD 26/11/2022) (SR S2) 0.08 8.54% NHPC Ltd NCD (MD 26/11/2022) (SR S2) 0.08 8.54% NHPC Ltd NCD (MD 26/11/2023) (SR S1) 0.08 8.60% Power Finance Corporation Ltd NCD (MD 07/08/2024) 0.08 8.54% NHPC Ltd NCD (MD 26/11/2023) (SR S1) 0.08 8.54% NHPC Ltd NCD (MD 26/11/2023) (SR S2) 0.08 8.54% NHPC Ltd NCD (MD 26/11/2021) (SR S2) 0.08 8.54% NHPC Ltd NCD (MD 26/11/2021) (SR S2) 0.08 8.54% NHPC Ltd NCD (MD 26/11/2021) (SR S2) 0.08 8.54% NHPC Ltd NCD (MD 26/11/2022) (SR S1) 0.08 8.54% NHPC Ltd NCD (MD 26/11/2025) (SR S2) 0.08 8.54% NHPC Ltd NCD (MD 26/11/2025) (SR S2) 0.08 8.54% NHPC Ltd NCD (MD 26/11/2025) (SR S2) 0.08 8.54% NHPC Ltd NCD (MD 26/11/2025) (SR S2) 0.08 8.54% NHPC Ltd NCD (MD 26/11/2024) (SR S2) 0.08 8.55% Reliance Industries Ltd NCD (MD 07/05/2020) 0.08 9.15% Bank 0f Baroda Perpetual NCD Step Up 9.65% 0.08 8.56% Nurle Ltd NCD (MD 26/11/2020) (SR S2) 0.08 8.64% Power Grid NCD MD (08/07/2020) 0.08 8.50% Nurle Ltd NCD (MD 26/11/2020) (SR S2) 0.08 8.50% Nurle Ltd NCD (MD 26/11/2020) (SR S2) 0.08 8.50% NHPC Ltd NCD SR-T STRRP H (MD 14/07/2026) 0.08 8.50% Nurle Ltd NCD SR-T STRRP H (MD 14/07/2026) 0.08 8.50% Nurle Ltd NCD (MD 26/11/2024) (SR S1) 0.08 8.50% Nurle Ltd NCD (MD 26/11/2024) (SR S1) 0.08 8.50% Nurle Ltd NCD (MD 26/11/2024) (SR S1) 0.08 8.50% Nurle Ltd NCD (MD 26/11/2024) (SR S1) 0.08 8.50% Nurle Ltd NCD (MD 26/11/2024) (SR S1) 0.08 8.50% Nurle Ltd NCD (MD 26/11/2024) (SR S1) 0.08 8.50% Nurle Ltd NCD (MD 26/11/2024) (SR S1) 0.08 8.50% Nurle Ltd NCD (MD 26/11/2024) (SR S1) 0.08 8.50% Nurle Ltd NCD (MD 26/11/2024) (SR S1) 0.08 8.50% OAR (Nurle Ltd NCD (MD 26/12/2020) 0.08 8.50% OAR (Nurle Ltd NCD (MD 26/05/2024) 0.08 8.50% OAR (Nurle Ltd NCD (MD 26/05/2024) 0.08 8.50% OAR (Nurle Ltd NCD		0.08
(MD 24/02/2020) 8.54% NHPC Ltd NCD (MD 26/11/2029) (SR S2) 8.40% Nuclear Power Corp Of India Ltd (B) (MD 28/11/2026) SE 8.54% NHPC Ltd NCD (MD 26/11/2028) (SR S2) 8.54% NHPC Ltd NCD (MD 26/11/2027) (SR S2) 8.54% NHPC Ltd NCD (MD 26/11/2027) (SR S2) 8.54% NHPC Ltd NCD (MD 26/11/2027) (SR S2) 8.49% NHPC Ltd NCD (MD 26/11/2027) (SR S2) 8.49% NHPC Ltd NCD (MD 26/11/2027) (SR S2) 8.49% NHPC Ltd NCD (MD 26/11/2023) (SR S1) 8.60% Power Finance Corporation Ltd NCD (MD 07/08/2024) 8.54% NHPC Ltd NCD (MD 26/11/2026) (SR S2) 8.54% NHPC Ltd NCD (MD 26/11/2021) (SR S2) 8.54% NHPC Ltd NCD (MD 26/11/2021) (SR S2) 8.54% NHPC Ltd NCD (MD 26/11/2021) (SR S2) 8.54% NHPC Ltd NCD (MD 26/11/2025) (SR S2) 8.54% NHPC Ltd NCD (MD 26/11/2025) (SR S2) 8.55% Reliance Industries Ltd NCD (MD 07/05/2020) 9.15% Bank Of Baroda Perpetual NCD Step Up 9.65% Reset 23/11 8.54% NHPC Ltd NCD (MD 26/11/2020) (SR S2) 8.64% Power Grid NCD MD (08/07/2020) 8.50% NHPC Ltd NCD (MD 26/11/2020) (SR S2) 8.59% NHPC Ltd NCD (MD 26/11/2020) (SR S1) 8.59% NHPC Ltd NCD (MD 26/11/2024) (SR S1) 8.59% NHPC Ltd NCD (MD 26/11/2024) (SR S1) 8.59% NHPC Ltd NCD (MD 26/11/2024) (SR S1) 8.49% NHPC Ltd NCD (MD 26/11/2024) (SR S1) 8.55% India Infradebt Ltd NCD (MD 08/02/2020) 8.50% NHPC Ltd NCD (MD 26/11/2019) (SR S1) 8.30% GAIL (India) Ltd.Ic NCD (MD 23/02/2024) Call - 23/0 9.13% Cholamandalam Investment And Finance Co. Ltd. NCD (MD 31/05/2019) 8.15% Power Grid Corporation NCD (MD 09/03/2020) 8.15% Power Grid Corporation NCD (MD 09/03/2020) 8.15% Power Grid Corporation NCD (MD 09/03/2020) 8.15% Power Grid Corporation NCD (MD 20/05/2023) [6] 9.08 8.15% Power Grid Corporation NCD (MD 20/05/2025) [1] 0.08 9.25% Power Grid Corporation NCD (MD 20/05/2025) [1] 0.08 9.25% Power Grid Corporation NCD (MD 20/05/2025) [1] 0.08 9.25% Power Grid Corporation NCD (MD 20/05/		
8.54% NHPC Ltd NCD (MD 26/11/2029) (SR S2) 8.40% Nuclear Power Corp Of India Ltd (B) (MD 28/11/2026) SE 8.54% NHPC Ltd NCD (MD 26/11/2022) (SR S2) 8.54% NHPC Ltd NCD (MD 26/11/2027) (SR S2) 8.54% NHPC Ltd NCD (MD 26/11/2023) (SR S2) 8.69% NHPC Ltd NCD (MD 26/11/2023) (SR S1) 8.60% Power Finance Corporation Ltd NCD (MD 07/08/2024) 8.54% NHPC Ltd NCD (MD 26/11/2023) (SR S1) 8.60% Power Finance Corporation Ltd NCD (MD 07/08/2024) 8.54% NHPC Ltd NCD (MD 26/11/2021) (SR S2) 8.54% NHPC Ltd NCD (MD 26/11/2021) (SR S2) 8.54% NHPC Ltd NCD (MD 26/11/2021) (SR S2) 8.54% NHPC Ltd NCD (MD 26/11/2022) (SR S1) 8.54% NHPC Ltd NCD (MD 26/11/2022) (SR S2) 8.54% NHPC Ltd NCD (MD 26/11/2022) (SR S2) 8.54% NHPC Ltd NCD (MD 26/11/2022) (SR S2) 8.54% NHPC Ltd NCD (MD 26/11/2024) (SR S2) 8.55% Reliance Industries Ltd NCD (MD 07/05/2020) 9.15% Bank Of Baroda Perpetual NCD Step Up 9.65% Reset 23/11 8.54% NHPC Ltd NCD (MD 26/11/2020) (SR S2) 8.64% Power Grid NCD MD (08/07/2020) 8.64% Power Grid NCD MD (08/07/2020) 8.50% Nuclear Power Corpn NCD (MD 16/11/2019) 8.49% NHPC Ltd NCD (MD 26/11/2024) (SR S1) 8.55% India Infradebt Ltd NCD (MD 04/02/2020) 8.8.95% NHPC Ltd NCD (MD 26/11/2024) (SR S1) 8.39% GAIL (India) Ltd.Ic NCD (MD 26/11/2024) Call - 23/0 9.13% Cholamandalam Investment And Finance Co. Ltd. NCD (MD 31/05/2019) 8.15% Power Grid Corporation NCD (MD 09/03/2020) 8.8.95% India Infradebt Ltd NCD (MD 23/02/2024) Call - 23/0 9.13% Cholamandalam Investment And Finance Co. Ltd. NCD (MD 31/05/2019) 8.15% Power Grid Corporation NCD (MD 09/03/2020) 8.8.95% Power Grid Corporation NCD (MD 09/03/2025) 7.93% Power Grid Corporation NCD (MD 09/03/2025) 7.93% Power Grid Corporation NCD (MD 20/05/2023) [G] 9.08 8.15% Power Grid Corporation NCD (MD 09/03/2025) 7.93% Power Grid Corporation NCD (MD 20/05/2024) [H] 9.25% Power Grid Corporation NCD (MD 20/05/2025) [I] 9.88 9.29% Power Grid Corporation NCD (MD 20/05/2026) [I] 9.08 9.25% Power Grid Corporation NCD (MD 20/05/2027) [K] 9.08 9.20% Cholamandalam		0.08
8.40% Nuclear Power Corp 0f India Ltd (B) (MD 28/11/2026) SE 8.54% NHPC Ltd NCD (MD 26/11/2022) (SR S2) 0.08 8.54% NHPC Ltd NCD (MD 26/11/2027) (SR S2) 0.08 8.54% NHPC Ltd NCD (MD 26/11/2023) (SR S1) 0.08 8.60% Power Finance Corporation Ltd NCD (MD 07/08/2024) 0.08 8.54% NHPC Ltd NCD (MD 26/11/2023) (SR S1) 0.08 8.60% Power Finance Corporation Ltd NCD (MD 07/08/2024) 0.08 8.54% NHPC Ltd NCD (MD 26/11/2026) (SR S2) 0.08 8.54% NHPC Ltd NCD (MD 26/11/2021) (SR S2) 0.08 8.54% NHPC Ltd NCD (MD 26/11/2021) (SR S2) 0.08 8.54% NHPC Ltd NCD (MD 26/11/2022) (SR S1) 0.08 8.54% NHPC Ltd NCD (MD 26/11/2025) (SR S2) 0.08 8.54% NHPC Ltd NCD (MD 26/11/2025) (SR S2) 0.08 8.54% NHPC Ltd NCD (MD 26/11/2025) (SR S2) 0.08 8.55% Reliance Industries Ltd NCD (MD 07/05/2020) 0.08 9.15% Bank 0f Baroda Perpetual NCD Step Up 9.65% Reset 23/11 0.08 8.64% Power Grid NCD MD 08/07/2020) 0.8 8.64% Power Grid NCD MD 08/07/2020) 0.8 8.50% Nuclear Power Corpn NCD (MD 16/11/2019) 0.8 8.50% NHPC Ltd NCD (MD 26/11/2024) (SR S1) 0.08 8.50% NHPC Ltd NCD (MD 26/11/2024) (SR S1) 0.08 8.55% India Infradebt Ltd NCD (MD 04/02/2020) 0.08 8.49% NHPC Ltd NCD (MD 26/11/2024) (SR S1) 0.08 8.59% OALL (India) Ltd.Ic NCD (MD 26/11/2024) 0.08 8.30% GAIL (India) Ltd.Ic NCD (MD 23/02/2024) 0.08 0.11 - 23/0 0.08 0.08 0.08 0.08 0.08 0.08 0.08 0.		0.08
(MD 28/11/2026) SE 8.54% NHPC Ltd NCD (MD 26/11/2022) (SR S2) 0.08 8.54% NHPC Ltd NCD (MD 26/11/2027) (SR S2) 0.08 8.54% NHPC Ltd NCD (MD 26/11/2023) (SR S1) 0.08 8.69% NHPC Ltd NCD (MD 26/11/2023) (SR S1) 0.08 8.69% NHPC Ltd NCD (MD 26/11/2023) (SR S1) 0.08 8.69% NHPC Ltd NCD (MD 26/11/2023) (SR S1) 0.08 8.69% NHPC Ltd NCD (MD 26/11/2026) (SR S2) 0.08 8.54% NHPC Ltd NCD (MD 26/11/2021) (SR S2) 0.08 8.54% NHPC Ltd NCD (MD 26/11/2021) (SR S2) 0.08 8.54% NHPC Ltd NCD (MD 26/11/2022) (SR S1) 0.08 8.54% NHPC Ltd NCD (MD 26/11/2022) (SR S1) 0.08 8.54% NHPC Ltd NCD (MD 26/11/2025) (SR S2) 0.08 8.54% NHPC Ltd NCD (MD 26/11/2025) (SR S2) 0.08 8.54% NHPC Ltd NCD (MD 26/11/2025) (SR S2) 0.08 8.55% Reliance Industries Ltd NCD (MD 07/05/2020) 0.08 9.15% Bank Of Baroda Perpetual NCD Step Up 9.65% Reset 23/11 0.08 8.64% Power Grid NCD MD 26/11/2020) (SR S2) 0.08 8.64% Power Grid NCD MD (08/07/2020) 0.08 8.50% NHPC Ltd NCD (MD 26/11/2020) (SR S2) 0.08 8.50% NHPC Ltd NCD (MD 26/11/2024) (SR S1) 0.08 8.50% NHPC Ltd NCD (MD 26/11/2024) (SR S1) 0.08 8.55% India Infradebt Ltd NCD (MD 16/11/2019) 0.08 8.49% NHPC Ltd NCD (MD 26/11/2024) (SR S1) 0.08 8.59% OALL (India) Ltd.Ic NCD (MD 26/12020) 0.08 8.49% NHPC Ltd NCD (MD 26/11/2024) (SR S1) 0.08 8.59% NHPC Ltd NCD (MD 26/11/2024) (SR S1) 0.08 8.59% NHPC Ltd NCD (MD 26/11/2024) (SR S1) 0.08 8.59% NHPC Ltd NCD (MD 26/11/2024) (SR S1) 0.08 8.59% NHPC Ltd NCD (MD 26/11/2024) (SR S1) 0.08 8.59% NHPC Ltd NCD (MD 26/11/2024) (SR S1) 0.08 8.59% NHPC Ltd NCD (MD 26/11/2024) (SR S1) 0.08 8.59% NHPC Ltd NCD (MD 26/11/2024) (SR S1) 0.08 8.59% NHPC Ltd NCD (MD 26/11/2024) (SR S1) 0.08 8.59% NHPC Ltd NCD (MD 26/11/2024) (SR S1) 0.08 8.59% India Infradebt Ltd NCD (MD 26/12/2020) 0.08 8.59% India Infradebt Ctd NCD (MD 26/12/2020) 0.08 8.59% NHPC Ltd NCD (MD 26/12/2020) 0.08 8.39% GAIL (India) Ltd.Ic NCD (MD 20/05/2024) 0.08 8.39% GAIL (India) Ltd.Ic NCD (MD 20/05/2025) 0.08 8.39% Power Grid Corporation NCD (MD 20/05/2025) 0.08 8.15% Power Grid Corporation NCD (MD 20/05/2024) (H) 0.08 7.93% Power Gri		
8.54% NHPC Ltd NCD (MD 26/11/2027) (SR S2) 0.08 8.49% NHPC Ltd NCD (MD 26/11/2023) (SR S1) 0.08 8.49% NHPC Ltd NCD (MD 26/11/2023) (SR S1) 0.08 8.60% Power Finance Corporation Ltd NCD 0.08 8.60% Power Finance Corporation Ltd NCD 0.08 8.54% NHPC Ltd NCD (MD 26/11/2026) (SR S2) 0.08 8.54% NHPC Ltd NCD (MD 26/11/2021) (SR S2) 0.08 8.54% NHPC Ltd NCD (MD 26/11/2021) (SR S2) 0.08 8.54% NHPC Ltd NCD (MD 26/11/2022) (SR S1) 0.08 8.54% NHPC Ltd NCD (MD 26/11/2022) (SR S1) 0.08 8.54% NHPC Ltd NCD (MD 26/11/2022) (SR S2) 0.08 8.54% NHPC Ltd NCD (MD 26/11/2024) (SR S2) 0.08 8.54% NHPC Ltd NCD (MD 26/11/2024) (SR S2) 0.08 8.54% NHPC Ltd NCD (MD 26/11/2024) (SR S2) 0.08 8.55% Reliance Industries Ltd NCD (MD 07/05/2020) 0.08 8.55% Reliance Industries Ltd NCD (MD 07/05/2020) 0.08 8.56% NHPC Ltd NCD (MD 26/11/2020) (SR S2) 0.08 8.56% NHPC Ltd NCD (MD 26/11/2020) (SR S2) 0.08 8.50% NHPC Ltd NCD (MD 26/11/2020) 0.08 8.50% Nuclear Power Corpn NCD (MD 16/11/2019) 0.08 8.49% NHPC Ltd NCD (MD 26/11/2024) (SR S1) 0.08 8.55% India Infradebt Ltd NCD (MD 04/02/2020) 0.08 8.30% GAIL (India) Ltd.lc NCD (MD 26/11/2019) (SR S1) 0.08 8.30% GAIL (India) Ltd.lc NCD (MD 26/11/2019) (SR S1) 0.08 8.30% GAIL (India) Ltd.lc NCD (MD 26/11/2019) (SR S1) 0.08 8.30% GAIL (India) Ltd.lc NCD (MD 26/11/2019) (SR S1) 0.08 8.30% GAIL (India) Ltd.lc NCD (MD 26/11/2019) (SR S1) 0.08 8.30% GAIL (India) Ltd.lc NCD (MD 26/12019) 0.08 8.30% GAIL (India) Ltd.lc NCD (MD 26/12019) 0.08 8.30% GAIL (India) Ltd.lc NCD (MD 20/02/2025) 0.08 8.30% GAIL (India) Ltd.lc NCD (MD 20/02/2025) 0.08 8.30% GAIL (India) Ltd.lc NCD (MD 20/02/2025) 0.08 8.15% Power Grid Corporation NCD (MD 09/03/2020) 0.08 8.15% Power Grid Corporation NCD (MD 09/03/2020) 0.08 8.15% Power Grid Corporation NCD (MD 20/05/2024) (H) 0.08 8.15% Power Grid Corporation NCD (MD 20/05/2024) (H) 0.08 8.15% Power Grid Corporation NCD (MD 20/05/2024) (H) 0.08 8.15% Power Grid Corporation NCD (MD 20/05/2024) (H) 0.08 8.15% Power Grid Corporation NCD (MD 20/05/2024) (H) 0.08 9.25% Power Grid Corporation NCD (MD 20/		
8.54% NHPC Ltd NCD (MD 26/11/2027) (SR S2) 0.08 8.49% NHPC Ltd NCD (MD 26/11/2023) (SR S1) 0.08 8.60% Power Finance Corporation Ltd NCD (MD 07/08/2024) 0.08 8.60% Power Finance Corporation Ltd NCD (MD 07/08/2024) 0.08 8.54% NHPC Ltd NCD (MD 26/11/2026) (SR S2) 0.08 8.54% NHPC Ltd NCD (MD 26/11/2021) (SR S2) 0.08 8.49% NHPC Ltd NCD (MD 26/11/2022) (SR S1) 0.08 8.54% NHPC Ltd NCD (MD 26/11/2022) (SR S1) 0.08 8.54% NHPC Ltd NCD (MD 26/11/2023) (SR S2) 0.08 8.54% NHPC Ltd NCD (MD 26/11/2024) (SR S2) 0.08 8.55% Reliance Industries Ltd NCD (MD 07/05/2020) 0.08 9.15% Bank 0f Baroda Perpetual NCD Step Up 9.65% Reset 23/11 0.08 8.64% Power Grid NCD MD 26/11/2020) (SR S2) 0.08 8.64% Power Grid NCD MD (08/07/2020) 0.08 8.50% NHPC Ltd NCD (MD 26/11/2024) (SR S1) 0.08 8.50% Nuclear Power Corpn NCD (MD 16/11/2019) 0.08 8.49% NHPC Ltd NCD (MD 26/11/2024) (SR S1) 0.08 8.55% India Infradebt Ltd NCD (MD 04/02/2020) 0.08 8.49% NHPC Ltd NCD (MD 26/11/2024) (SR S1) 0.08 8.30% GAIL (India) Ltd.Ic NCD (MD 03/02/2024) 0.08 8.30% GAIL (India) Ltd.Ic NCD (MD 23/02/2024) 0.08 8.30% GAIL (India) Ltd.Ic NCD (MD 23/02/2024) 0.08 8.30% GAIL (India) Ltd.Ic NCD (MD 23/02/2025) 0.08 8.30% GAIL (India) Ltd.Id NCD (MD 23/02/2025) 0.08 8.15% Power Grid Corporation NCD (MD 20/05/2023) [G] 0.08 7.93% Power Grid Corporation NCD (MD 20/05/2025) [I] 0.08 7.93% Power Grid Corporation NCD (MD 20/05/2024)		
8.60% Power Finance Corporation Ltd NCD (MD 07/08/2024) 8.54% NHPC Ltd NCD (MD 26/11/2021) (SR S2) 0.08 8.54% NHPC Ltd NCD (MD 26/11/2021) (SR S2) 0.08 8.49% NHPC Ltd NCD (MD 26/11/2021) (SR S2) 0.08 8.54% NHPC Ltd NCD (MD 26/11/2025) (SR S1) 0.08 8.54% NHPC Ltd NCD (MD 26/11/2025) (SR S2) 0.08 8.54% NHPC Ltd NCD (MD 26/11/2025) (SR S2) 0.08 8.54% NHPC Ltd NCD (MD 26/11/2024) (SR S2) 0.08 8.55% Reliance Industries Ltd NCD (MD 07/05/2020) 0.08 9.15% Bank Of Baroda Perpetual NCD Step Up 9.65% Reset 23/11 8.54% NHPC Ltd NCD (MD 26/11/2020) (SR S2) 0.08 8.64% Power Grid NCD MD (08/07/2020) 0.08 8.64% Power Grid NCD MD (08/07/2020) 0.08 8.50% NHPC Ltd NCD (MD 26/11/2020) (SR S2) 0.08 8.50% NHPC Ltd NCD (MD 26/11/2020) (SR S1) 0.08 8.59% India Infradebt Ltd NCD (MD 16/11/2019) 0.8 8.49% NHPC Ltd NCD (MD 26/11/2024) (SR S1) 0.08 8.55% India Infradebt Ltd NCD (MD 04/02/2020) 0.08 8.49% NHPC Ltd NCD (MD 26/11/2019) (SR S1) 0.08 8.30% GAIL (India) Ltd.Ic NCD (MD 23/02/2024) 0.08 0.08 0.08 0.08 0.08 0.08 0.08 0.0		
(MD 07/08/2024) 8.54% NHPC Ltd NCD (MD 26/11/2026) (SR S2) 8.54% NHPC Ltd NCD (MD 26/11/2021) (SR S2) 8.54% NHPC Ltd NCD (MD 26/11/2022) (SR S1) 8.54% NHPC Ltd NCD (MD 26/11/2022) (SR S2) 8.54% NHPC Ltd NCD (MD 26/11/2022) (SR S2) 8.54% NHPC Ltd NCD (MD 26/11/2024) (SR S2) 8.54% NHPC Ltd NCD (MD 26/11/2024) (SR S2) 8.75% Reliance Industries Ltd NCD (MD 07/05/2020) 9.15% Bank Of Baroda Perpetual NCD Step Up 9.65% Reset 23/11 8.54% NHPC Ltd NCD (MD 26/11/2020) (SR S2) 8.64% Power Grid NCD MD (08/07/2020) 8.50% NHPC Ltd NCD (MD 26/11/2020) (SR S2) 8.50% NHPC Ltd NCD SR-T STRRP H (MD 14/07/2026) 8.50% NHPC Ltd NCD SR-T STRRP H (MD 14/07/2026) 8.50% NHPC Ltd NCD (MD 26/11/2024) (SR S1) 8.49% NHPC Ltd NCD (MD 26/11/2024) (SR S1) 8.49% NHPC Ltd NCD (MD 26/11/2019) (SR S1) 8.30% GAIL (India) Ltd.Ic NCD (MD 04/02/2020) 9.13% Cholamandalam Investment And Finance Co. Ltd. NCD (MD 31/05/2019) 8.63% HDB Financial Services Limited NCD (MD 17/06/2019) 8.15% Power Grid Corporation NCD (MD 09/03/2020) 8.15% Power Grid Corporation NCD (MD 09/03/2025) Call - 23/0 HDFC Ltd. ZCB (MD 10/05/2021) Series P-010 0.08 8.15% Power Grid Corporation NCD (MD 09/03/2025) 0.08 8.15% Power Grid Corporation NCD (MD 09/03/2025) 0.08 8.15% Power Grid Corporation NCD (MD 09/03/2025) 1.08 8.15% Power Grid Corporation NCD (MD 09/05/2023) [6] 0.08 7.93% Power Grid Corporation NCD (MD 20/05/2025) [1] 0.08 7.93% Power Grid Corporation NCD (MD 20/05/2025) [1] 0.08 7.93% Power Grid Corporation NCD (MD 20/05/2025) [1] 0.08 7.93% Power Grid Corporation NCD (MD 20/05/2025) [1] 0.08 9.25% Power Grid Corporation NCD (MD 20/05/2025) [1] 0.08		0.08
8.54% NHPC Ltd NCD (MD 26/11/2026) (SR S2) 0.08 8.54% NHPC Ltd NCD (MD 26/11/2021) (SR S2) 0.08 8.49% NHPC Ltd NCD (MD 26/11/2022) (SR S1) 0.08 8.54% NHPC Ltd NCD (MD 26/11/2022) (SR S2) 0.08 8.54% NHPC Ltd NCD (MD 26/11/2024) (SR S2) 0.08 8.54% NHPC Ltd NCD (MD 26/11/2024) (SR S2) 0.08 8.54% NHPC Ltd NCD (MD 26/11/2024) (SR S2) 0.08 8.75% Reliance Industries Ltd NCD (MD 07/05/2020) 0.08 9.15% Bank Of Baroda Perpetual NCD Step Up 9.65% Reset 23/11 0.08 8.54% NHPC Ltd NCD (MD 26/11/2020) (SR S2) 0.08 8.54% NHPC Ltd NCD (MD 26/11/2020) (SR S2) 0.08 8.54% NHPC Ltd NCD (MD 26/11/2020) 0.08 8.50% NHPC Ltd NCD (MD 26/11/2020) 0.08 8.50% Nuclear Power Corpn NCD (MD 16/11/2019) 0.08 8.49% NHPC Ltd NCD (MD 26/11/2024) (SR S1) 0.08 8.55% India Infradebt Ltd NCD (MD 04/02/2020) 0.08 8.35% GAIL (India) Ltd.Ic NCD (MD 23/02/2024) 0.08 8.30% GAIL (India) Ltd.Ic NCD (MD 23/02/2024) 0.08 8.30% GAIL (India) Ltd.Ic NCD (MD 23/02/2024) 0.08 8.31% Cholamandalam Investment And Finance Co. Ltd. NCD (MD 31/05/2019) 0.08 8.35% GAIL (India) Ltd.Id NCD (MD 23/02/2025) 0.08 8.30% GAIL (India) Ltd.Id NCD (MD 23/02/2025) 0.08 8.30% GAIL (India) Ltd.Id NCD (MD 09/03/2020) 0.08 8.30% GAIL (India) Ltd.Id NCD (MD 09/03/2025) 0.08 8.30% GAIL (India) Ltd.Id NCD (MD 09/03/2025) 0.08 8.35% Power Grid Corporation NCD (MD 09/03/2025) 0.08 8.15% Power Grid Corporation NCD (MD 09/03/2025) 0.08 8.15% Power Grid Corporation NCD (MD 09/03/2025) 0.08 8.15% Power Grid Corporation NCD (MD 09/03/2030) 0.08 7.93% Power Grid Corporation NCD (MD 20/05/2024) [I] 0.08 7.93% Power Grid Corporation NCD (MD 20/05/2025) [I] 0.08 7.93% Power Grid Corporation NCD (MD 20/05/2027) [I] 0.08 7.93% Power Grid Corporation NCD (MD 20/05/2027) [I] 0.08 7.93% Power Grid Corporation NCD (MD 20/05/2027) [I] 0.08 7.93% Power Grid Corporation NCD (MD 20/05/2027) [I] 0.08 7.93% Power Grid Corporation NCD (MD 20/05/2027) [I] 0.08		0.08
8.49% NHPC Ltd NCD (MD 26/11/2022) (SR S1) 0.08 8.549% NHPC Ltd NCD (MD 26/11/2025) (SR S2) 0.08 8.549% NHPC Ltd NCD (MD 26/11/2024) (SR S2) 0.08 8.75% Reliance Industries Ltd NCD (MD 07/05/2020) 0.08 9.15% Bank 0f Baroda Perpetual NCD Step Up 9.65% Reset 23/11 0.08 8.54% NHPC Ltd NCD (MD 26/11/2020) (SR S2) 0.08 8.64% NHPC Ltd NCD (MD 26/11/2020) (SR S2) 0.08 8.64% Power Grid NCD MD (08/07/2020) 0.08 8.50% Nuclear Power Corpn NCD (MD 16/11/2019) 0.08 8.50% Nuclear Power Corpn NCD (MD 16/11/2019) 0.08 8.50% Nuclear Power Corpn NCD (MD 16/11/2019) 0.08 8.59% India Infradebt Ltd NCD (MD 04/02/2020) 0.08 8.59% NHPC Ltd NCD (MD 26/11/2024) (SR S1) 0.08 8.59% India Infradebt Ltd NCD (MD 26/02/2020) 0.08 8.49% NHPC Ltd NCD (MD 26/11/2019) (SR S1) 0.08 8.30% GAIL (India) Ltd.Ic NCD (MD 23/02/2024) 0.08 8.30% GAIL (India) Ltd.Ic NCD (MD 23/02/2024) 0.08 8.30% GAIL (India) Ltd.Ic NCD (MD 23/02/2024) 0.08 8.63% HDB Financial Services Limited NCD (MD 17/06/2019) 0.08 8.59% Power Grid Corporation NCD (MD 09/03/2020) 0.08 8.30% GAIL (India) Ltd.Id NCD (MD 23/02/2025) 0.08 8.30% GAIL (India) Ltd.Id NCD (MD 23/02/2025) 0.08 8.30% GAIL (India) Ltd.Id NCD (MD 20/05/2025) 0.08 8.30% GAIL (India) Ltd.Id NCD (MD 20/05/2025) 0.08 8.15% Power Grid Corporation NCD (MD 09/03/2025) 0.08 8.15% Power Grid Corporation NCD (MD 09/03/2030) 0.08 8.15% Power Grid Corporation NCD (MD 09/03/2030) 0.08 7.93% Power Grid Corporation NCD (MD 20/05/2024) [H] 0.08 7.93% Power Grid Corporation NCD (MD 20/05/2025) [I] 0.08 7.93% Power Grid Corporation NCD (MD 20/05/2025) [I] 0.08 7.93% Power Grid Corporation NCD (MD 20/05/2025) [I] 0.08 7.93% Power Grid Corporation NCD (MD 20/05/2025) [I] 0.08		0.08
8.54% NHPC Ltd NCD (MD 26/11/2025) (SR S2) 0.08 8.54% NHPC Ltd NCD (MD 26/11/2024) (SR S2) 0.08 8.75% Reliance Industries Ltd NCD (MD 07/05/2020) 0.08 9.15% Bank Of Baroda Perpetual NCD Step Up 9.65% Reset 23/11 0.08 8.54% NHPC Ltd NCD (MD 26/11/2020) (SR S2) 0.08 8.64% Power Grid NCD MD (08/07/2020) 0.08 8.64% Power Grid NCD MD (08/07/2020) 0.08 8.50% NHPC Ltd NCD SR-T STRRP H (MD 14/07/2026) 0.08 8.50% Nuclear Power Corpn NCD (MD 16/11/2019) 0.08 8.50% Nuclear Power Corpn NCD (MD 16/11/2019) 0.08 8.49% NHPC Ltd NCD (MD 26/11/2024) (SR S1) 0.08 8.49% NHPC Ltd NCD (MD 26/11/2019) (SR S1) 0.08 8.49% NHPC Ltd NCD (MD 26/11/2019) (SR S1) 0.08 8.30% GAIL (India) Ltd.Ic NCD (MD 23/02/2024) 0.08 8.49% NHPC Ltd NCD (MD 26/11/2019) (SR S1) 0.08 8.30% GAIL (India) Ltd.Ic NCD (MD 23/02/2024) 0.08 8.30% GAIL (India) Ltd.Ic NCD (MD 23/02/2024) 0.08 8.30% GAIL (India) Ltd.Ic NCD (MD 23/02/2024) 0.08 8.15% Power Grid Corporation NCD (MD 09/03/2020) 0.08 8.15% Power Grid Corporation NCD (MD 09/03/2025) 10.08 8.15% Power Grid Corporation NCD (MD 09/03/2025) 10.08 7.93% Power Grid Corporation NCD (MD 09/03/2025) 10.08 7.93% Power Grid Corporation NCD (MD 09/05/2024) (H) 0.08 7.93% Power Grid Corporation NCD (MD 20/05/2024) (H) 0.08 7.93% Power Grid Corporation NCD (MD 20/05/2025) [I] 0.08 7.93% Power Grid Corporation NCD (MD 20/05/2025) [I] 0.08 7.93% Power Grid Corporation NCD (MD 20/05/2025) [I] 0.08 7.93% Power Grid Corporation NCD (MD 20/05/2025) [I] 0.08 7.93% Power Grid Corporation NCD (MD 20/05/2025) [I] 0.08		
8.54% NHPC Ltd NCD (MD 26/11/2024) (SR S2) 0.08 8.75% Reliance Industries Ltd NCD (MD 07/05/2020) 0.08 9.15% Bank Of Baroda Perpetual NCD Step Up 9.65% Reset 23/11 0.08 8.54% NHPC Ltd NCD (MD 26/11/2020) (SR S2) 0.08 8.64% Power Grid NCD MD (08/07/2020) 0.08 8.50% NHPC Ltd NCD SR-T STRRP H (MD 14/07/2026) 0.08 8.50% NHPC Ltd NCD SR-T STRRP H (MD 14/07/2026) 0.08 8.50% NHPC Ltd NCD (MD 26/11/2024) (SR S1) 0.08 8.59% NHPC Ltd NCD (MD 26/11/2024) (SR S1) 0.08 8.49% NHPC Ltd NCD (MD 26/11/2024) (SR S1) 0.08 8.49% NHPC Ltd NCD (MD 26/11/2019) (SR S1) 0.08 8.30% GAIL (India) Ltd.Ic NCD (MD 04/02/2020) 0.08 8.49% NHPC Ltd NCD (MD 26/11/2019) (SR S1) 0.08 8.30% GAIL (India) Ltd.Ic NCD (MD 23/02/2024) 0.08 8.30% GAIL (India) Ltd.Ic NCD (MD 23/02/2024) 0.08 8.30% GAIL (India) Ltd.Ic NCD (MD 09/03/2020) 0.08 8.35% HDB Financial Services Limited NCD (MD 17/06/2019) 0.08 8.15% Power Grid Corporation NCD (MD 09/03/2020) 0.08 8.30% GAIL (India) Ltd.Id NCD (MD 23/02/2025) 0.08 8.30% GAIL (India) Ltd.Id NCD (MD 30/09/20) F-010 0.08 7.40% GRUH Finance Ltd NCD (MD 30/09/20) F-010 0.08 8.15% Power Grid Corporation NCD (MD 90/03/2025) 0.08 8.15% Power Grid Corporation NCD (MD 90/03/2025) 0.08 8.15% Power Grid Corporation NCD (MD 90/03/2025) 10.08 8.15% Power Grid Corporation NCD (MD 90/03/2025) 10.08 7.93% Power Grid Corporation NCD (MD 90/05/2023) [6] 0.08 7.93% Power Grid Corporation NCD (MD 90/05/2024) [H] 0.08 7.93% Power Grid Corporation NCD (MD 20/05/2024) [H] 0.08 7.93% Power Grid Corporation NCD (MD 20/05/2025) [I] 0.08 7.93% Power Grid Corporation NCD (MD 20/05/2025) [I] 0.08 7.93% Power Grid Corporation NCD (MD 20/05/2025) [I] 0.08 7.93% Power Grid Corporation NCD (MD 20/05/2025) [I] 0.08 7.93% Power Grid Corporation NCD (MD 20/05/2025) [I] 0.08 7.93% Power Grid Corporation NCD (MD 20/05/2025) [I] 0.08		
8.75% Reliance Industries Ltd NCD (MD 07/05/2020) 0.08 9.15% Bank Of Baroda Perpetual NCD Step Up 9.65% Reset 23/11 0.08 8.54% NHPC Ltd NCD (MD 26/11/2020) (SR S2) 0.08 8.64% Power Grid NCD MD (08/07/2020) 0.08 8.50% NHPC Ltd NCD SR-T STRRP H (MD 14/07/2026) 0.08 8.50% NHPC Ltd NCD (MD 26/11/2024) (SR S1) 0.08 8.49% NHPC Ltd NCD (MD 26/11/2024) (SR S1) 0.08 8.49% NHPC Ltd NCD (MD 26/11/2024) (SR S1) 0.08 8.49% NHPC Ltd NCD (MD 26/11/2019) (SR S1) 0.08 8.30% GAIL (India) Ltd.lc NCD (MD 04/02/2020) 0.08 8.49% NHPC Ltd NCD (MD 26/11/2019) (SR S1) 0.08 8.30% GAIL (India) Ltd.lc NCD (MD 23/02/2024) 0.08 8.30% GAIL (India) Ltd.lc NCD (MD 23/02/2024) 0.08 8.30% GAIL (India) Ltd.lc NCD (MD 09/03/2020) 0.08 8.30% GAIL (India) Ltd.ld NCD (MD 09/03/2025) 0.08 8.30% GAIL (India) Ltd.ld NCD (MD 09/03/2025) 0.08 8.15% Power Grid Corporation NCD (MD 09/03/2025) 0.08 8.15% Power Grid Corporation NCD (MD 09/03/2025) 0.08 8.15% Power Grid Corporation NCD (MD 09/03/2025) 1.08 8.15% Power Grid Corporation NCD (MD 09/03/2030) 0.08 7.93% Power Grid Corporation NCD (MD 09/03/2025) 1.08 8.15% Power Grid Corporation NCD (MD 09/03/2025) 1.08 8.15% Power Grid Corporation NCD (MD 09/05/2024) [H] 0.08 7.93% Power Grid Corporation NCD (MD 20/05/2025) [I] 0.08 7.93% Power Grid Corporation NCD (MD 20/05/2025) [I] 0.08 7.93% Power Grid Corporation NCD (MD 20/05/2027) [K] 0.08 9.25% Power Grid Corporation NCD (MD 20/05/2027) [K] 0.08 9.20% Cholamandalam Invt And Fin Co Ltd NCD		
Reset 23/11	8.75% Reliance Industries Ltd NCD (MD 07/05/2020)	
Reset 23/11 8.54% NHPC Ltd NCD (MD 26/11/2020) (SR S2) 0.08 8.64% Power Grid NCD MD (08/07/2020) 0.08 8.50% NHPC Ltd NCD SR-T STRRP H (MD 14/07/2026) 0.08 8.50% NHPC Ltd NCD SR-T STRRP H (MD 14/07/2026) 0.08 8.50% NHPC Ltd NCD (MD 26/11/2024) (SR S1) 0.08 8.49% NHPC Ltd NCD (MD 26/11/2024) (SR S1) 0.08 8.55% India Infradebt Ltd NCD (MD 04/02/2020) 0.08 8.49% NHPC Ltd NCD (MD 26/11/2019) (SR S1) 0.08 8.30% GAIL (India) Ltd.Ic NCD (MD 23/02/2024) Call - 23/0 9.13% Cholamandalam Investment And Finance Co. Ltd. NCD (MD 31/05/2019) 8.63% HDB Financial Services Limited NCD (MD 17/06/2019) 8.15% Power Grid Corporation NCD (MD 09/03/2020) 0.08 8.30% GAIL (India) Ltd.Id NCD (MD 23/02/2025) Call - 23/0 HDFC Ltd. ZCB (MD 10/05/2021) Series P-010 0.08 8.15% Power Grid Corporation NCD (MD 09/03/2025) 0.08 7.93% Power Grid Corporation NCD (MD 09/03/2030) 0.08 7.93% Power Grid Corporation NCD (MD 09/05/2024) [H] 0.08 7.93% Power Grid Corporation NCD (MD 20/05/2024) [H] 0.08 7.93% Power Grid Corporation NCD (MD 20/05/2025) [I] 0.08 7.93% Power Grid Corporation NCD (MD 20/05/2027) [K] 0.08 9.25% Power Grid Corporation NCD (MD 20/05/2027) [K] 0.08 9.20% Cholamandalam Invt And Fin Co Ltd NCD		0.08
8.64% Power Grid NCD MD (08/07/2020) 0.08 8.50% NHPC Ltd NCD SR-T STRRP H (MD 14/07/2026) 0.08 8.50% Nuclear Power Corpn NCD (MD 16/11/2019) 0.08 8.49% NHPC Ltd NCD (MD 26/11/2024) (SR S1) 0.08 8.49% NHPC Ltd NCD (MD 26/11/2024) (SR S1) 0.08 8.49% NHPC Ltd NCD (MD 26/11/2019) (SR S1) 0.08 8.49% NHPC Ltd NCD (MD 26/11/2019) (SR S1) 0.08 8.30% GAIL (India) Ltd.Ic NCD (MD 23/02/2024) 0.08 Call - 23/0 0.08 9.13% Cholamandalam Investment And Finance Co. Ltd. N.08 NCD (MD 31/05/2019) 0.08 8.63% HDB Financial Services Limited NCD 0.08 M.15% Power Grid Corporation NCD (MD 09/03/2020) 0.08 8.15% Power Grid Corporation NCD (MD 23/02/2025) 0.08 Call - 23/0 0.08 HDFC Ltd. ZCB (MD 10/05/2021) Series P-010 0.08 7.40% GRUH Finance Ltd NCD (MD 23/02/2025) 0.08 8.15% Power Grid Corporation NCD (MD 09/03/2025) 0.08 8.15% Power Grid Corporation NCD (MD 20/05/2023) [6] 0.08 7.83% Power Grid Corporation NCD (MD 20/05/2024) [H] 0.08 7.93% Power Grid Corporation NCD (MD 2		
8.50% Nuclear Power Corpn NCD (MD 16/11/2019) 0.08 8.49% NHPC Ltd NCD (MD 26/11/2024) (SR S1) 0.08 8.55% India Infradebt Ltd NCD (MD 04/02/2020) 0.08 8.49% NHPC Ltd NCD (MD 26/11/2019) (SR S1) 0.08 8.30% 6AIL (India) Ltd.Ic NCD (MD 23/02/2024) 0.08 8.30% 6AIL (India) Ltd.Ic NCD (MD 23/02/2024) 0.08 9.13% Cholamandalam Investment And Finance Co. Ltd. NCD (MD 31/05/2019) 0.08 8.63% HDB Financial Services Limited NCD (MD 17/06/2019) 0.08 8.63% HDB Financial Services Limited NCD (MD 17/06/2019) 0.08 8.30% 6AIL (India) Ltd.Id NCD (MD 23/02/2025) 0.08 8.30% 6AIL (India) Ltd.Id NCD (MD 23/02/2025) 0.08 8.30% 6AIL (India) Ltd.Id NCD (MD 23/02/2025) 0.08 8.15% Power Grid Corporation NCD (MD 09/03/2025) 0.08 8.15% Power Grid Corporation NCD (MD 09/03/2025) 0.08 8.15% Power Grid Corporation NCD (MD 09/03/2025) 0.08 8.15% Power Grid Corporation NCD (MD 09/03/2030) 0.08 7.93% Power Grid Corporation NCD (MD 09/03/2030) 0.08 7.93% Power Grid Corporation NCD (MD 09/05/2024) [H] 0.08 7.93% Power Grid Corporation NCD (MD 20/05/2024) [H] 0.08 7.93% Power Grid Corporation NCD (MD 20/05/2026) [J] 0.08 7.93% Power Grid Corporation NCD (MD 20/05/2026) [J] 0.08 7.93% Power Grid Corporation NCD (MD 20/05/2027) [K] 0.08 9.25% Power Grid Corporation NCD (MD 20/05/2027) [K] 0.08 9.25% Power Grid Corporation NCD (MD 20/05/2027) [K] 0.08		
8.49% NHPC Ltd NCD (MD 26/11/2024) (SR S1) 0.08 8.55% India Infradebt Ltd NCD (MD 04/02/2020) 0.08 8.49% NHPC Ltd NCD (MD 26/11/2019) (SR S1) 0.08 8.30% GAIL (India) Ltd.Ic NCD (MD 23/02/2024) 0.08 8.30% GAIL (India) Ltd.Ic NCD (MD 23/02/2024) 0.08 9.13% Cholamandalam Investment And Finance Co. Ltd. NCD (MD 31/05/2019) 0.08 8.63% HDB Financial Services Limited NCD (MD 17/06/2019) 0.08 8.53% HDB Financial Services Limited NCD (MD 17/06/2019) 0.08 8.30% GAIL (India) Ltd.Id NCD (MD 23/02/2025) 0.08 8.30% GAIL (India) Ltd.Id NCD (MD 23/02/2025) 0.08 9.30% GAIL (India) Ltd.Id NCD (MD 30/09/20) F-010 0.08 8.15% Power Grid Corporation NCD (MD 09/03/2025) 0.08 8.15% Power Grid Corporation NCD (MD 09/03/2025) 0.08 8.15% Power Grid Corporation NCD (MD 09/03/203) 0.08 8.15% Power Grid Corporation NCD (MD 09/03/2030) 0.08 9.33% Power Grid Corporation NCD (MD 09/05/2024) [H] 0.08 9.33% Power Grid Corporation NCD (MD 20/05/2024) [H] 0.08 9.33% Power Grid Corporation NCD (MD 20/05/2025) [I] 0.08 9.25% Power Grid Corporation NCD (MD 20/05/2026) [J] 0.08 9.25% Power Grid Corporation NCD (MD 20/05/2027) [K] 0.08 9.20% Cholamandalam Invt And Fin Co Ltd NCD		0.08
8.55% India Infradebt Ltd NCD (MD 04/02/2020) 0.08 8.49% NHPC Ltd NCD (MD 26/11/2019) (SR S1) 0.08 8.30% GAIL (India) Ltd.Ic NCD (MD 23/02/2024) 0.08 9.13% Cholamandalam Investment And Finance Co. Ltd. NCD (MD 31/05/2019) 0.08 8.63% HDB Financial Services Limited NCD (MD 17/06/2019) 0.08 8.15% Power Grid Corporation NCD (MD 09/03/2020) 0.08 8.30% GAIL (India) Ltd.Id NCD (MD 23/02/2025) 0.08 8.30% GAIL (India) Ltd.Id NCD (MD 23/02/2025) 0.08 8.30% GAIL (India) Ltd.Id NCD (MD 30/09/20) F-010 0.08 7.40% GRUH Finance Ltd NCD (MD 30/09/20) F-010 0.08 7.55% Power Grid Corporation NCD (MD 09/03/2025) 0.08 7.93% Power Grid Corporation NCD (MD 20/05/2023) [G] 0.08 7.85% Indian Hotels Co Ltd (MD 15/04/2022) S-1 0.08 8.15% Power Grid Corporation NCD (MD 20/05/2023) [G] 0.08 7.93% Power Grid Corporation NCD (MD 20/05/2024) [H] 0.08 7.93% Power Grid Corporation NCD (MD 20/05/2025) [I] 0.08 7.93% Power Grid Corporation NCD (MD 20/05/2025) [I] 0.08 7.93% Power Grid Corporation NCD (MD 20/05/2025) [I] 0.08 7.93% Power Grid Corporation NCD (MD 20/05/2025) [I] 0.08 7.93% Power Grid Corporation NCD (MD 20/05/2025) [I] 0.08 7.93% Power Grid Corporation NCD (MD 20/05/2025) [I] 0.08 7.93% Power Grid Corporation NCD (MD 20/05/2025) [I] 0.08 9.25% Power Grid Corporation NCD (MD 20/05/2027) [K] 0.08 9.20% Cholamandalam Invt And Fin Co Ltd NCD		
8.49% NHPC Ltd NCD (MD 26/11/2019) (SR S1) 0.08 8.30% GAIL (India) Ltd.Ic NCD (MD 23/02/2024) 0.08 call - 23/0 0.08 9.13% Cholamandalam Investment And Finance Co. Ltd. 0.08 NCD (MD 31/05/2019) 0.08 8.63% HDB Financial Services Limited NCD (MD 17/06/2019) 0.08 8.15% Power Grid Corporation NCD (MD 09/03/2020) 0.08 8.30% GAIL (India) Ltd.Id NCD (MD 23/02/2025) 0.08 call - 23/0 0.08 HDFC Ltd. ZCB (MD 10/05/2021) Series P-010 0.08 7.40% GRUH Finance Ltd NCD (MD 30/09/20) F-010 0.08 8.15% Power Grid Corporation NCD (MD 09/03/2025) 0.08 7.93% Power Grid Corporation NCD (MD 120/05/2023) [G] 0.08 7.85% Indian Hotels Co Ltd (MD 15/04/2022) S-1 0.08 8.15% Power Grid Corporation NCD (MD 09/03/2030) 0.08 7.93% Power Grid Corporation NCD (MD 20/05/2024) [H] 0.08 7.93% Power Grid Corporation NCD (MD 20/05/2025) [I] 0.08 7.93% Power Grid Corporation NCD (MD 20/05/2025) [I] 0.08 7.93% Power Grid Corporation NCD (MD 20/05/2025) [I] 0.08 9.25% Power Grid Corporation NCD (MD 20/05/2027) [K] 0.08 9.25% Power Grid Corporation NCD (MD 20/05/2		
Call - 23/0 9.13% Cholamandalam Investment And Finance Co. Ltd. NCD (MD 31/05/2019) 8.63% HDB Financial Services Limited NCD (MD 17/06/2019) 0.08 8.15% Power Grid Corporation NCD (MD 09/03/2020) 0.08 8.30% GAIL (India) Ltd.Id NCD (MD 23/02/2025) Call - 23/0 HDFC Ltd. ZCB (MD 10/05/2021) Series P-010 0.08 8.15% Power Grid Corporation NCD (MD 09/03/2025) 0.08 8.15% Power Grid Corporation NCD (MD 09/03/2025) 0.08 8.15% Power Grid Corporation NCD (MD 09/03/2025) 0.08 8.15% Power Grid Corporation NCD (MD 09/03/2030) 0.08 8.15% Power Grid Corporation NCD (MD 09/03/2030) 0.08 7.93% Power Grid Corporation NCD (MD 09/05/2024) [H] 0.08 7.93% Power Grid Corporation NCD (MD 20/05/2024) [H] 0.08 7.93% Power Grid Corporation NCD (MD 20/05/2025) [I] 0.08 7.93% Power Grid Corporation NCD (MD 20/05/2026) [J] 0.08 7.93% Power Grid Corporation NCD (MD 20/05/2026) [J] 0.08 9.25% Power Grid Corporation NCD (MD 20/05/2027) [K] 0.08 9.25% Power Grid Corporation NCD (MD 26/12/2020) 0.08 9.20% Cholamandalam Invt And Fin Co Ltd NCD	8.49% NHPC Ltd NCD (MD 26/11/2019) (SR S1)	
9.13% Cholamandalam Investment And Finance Co. Ltd. NCD (MD 31/05/2019) 8.63% HDB Financial Services Limited NCD (MD 17/06/2019) 8.15% Power Grid Corporation NCD (MD 09/03/2020) 0.08 8.30% GAIL (India) Ltd.Id NCD (MD 23/02/2025) Call - 23/0 HDFC Ltd. ZCB (MD 10/05/2021) Series P-010 7.40% GRUH Finance Ltd NCD (MD 30/09/20) F-010 8.15% Power Grid Corporation NCD (MD 09/03/2025) 0.08 7.93% Power Grid Corporation NCD (MD 20/05/2023) [G] 0.08 7.85% Indian Hotels Co Ltd (MD 15/04/2022) S-1 8.15% Power Grid Corporation NCD (MD 20/05/2024) [H] 0.08 7.93% Power Grid Corporation NCD (MD 20/05/2024) [H] 0.793% Power Grid Corporation NCD (MD 20/05/2025) [I] 0.08 7.93% Power Grid Corporation NCD (MD 20/05/2024) [H] 0.87 7.93% Power Grid Corporation NCD (MD 20/05/2025) [I] 0.08 7.93% Power Grid Corporation NCD (MD 20/05/2025) [I] 0.08 9.25% Power Grid Corporation NCD (MD 20/05/2027) [K] 0.08 9.25% Power Grid Corporation NCD (MD 26/12/2020) 0.08		0.08
NCD (MD 31/05/2019) 0.08		
(MD 17/06/2019) 8.15% Power Grid Corporation NCD (MD 09/03/2020) 0.08 8.30% GAIL (India) Ltd.Id NCD (MD 23/02/2025) Call - 23/0 HDFC Ltd. ZCB (MD 10/05/2021) Series P-010 7.40% GRUH Finance Ltd NCD (MD 30/09/20) F-010 8.15% Power Grid Corporation NCD (MD 09/03/2025) 7.93% Power Grid Corporation NCD (MD 09/05/2023) [G] 8.15% Power Grid Corporation NCD (MD 09/05/2023) [G] 8.15% Power Grid Corporation NCD (MD 09/03/2030) 8.15% Power Grid Corporation NCD (MD 09/03/2030) 7.93% Power Grid Corporation NCD (MD 20/05/2024) [H] 7.93% Power Grid Corporation NCD (MD 20/05/2025) [I] 7.93% Power Grid Corporation NCD (MD 20/05/2026) [J] 7.93% Power Grid Corporation NCD (MD 20/05/2026) [J] 7.93% Power Grid Corporation NCD (MD 20/05/2027) [K] 9.25% Power Grid Corporation NCD (MD 20/05/2027) [K] 9.26% Cholamandalam Invt And Fin Co Ltd NCD	NCD (MD 31/05/2019)	0.08
8.15% Power Grid Corporation NCD (MD 09/03/2020) 0.08 8.30% GAIL (India) Ltd.Id NCD (MD 23/02/2025) 0.08 Call - 23/0 0.08 HDFC Ltd. ZCB (MD 10/05/2021) Series P-010 0.08 7.40% GRUH Finance Ltd NCD (MD 30/09/20) F-010 0.08 8.15% Power Grid Corporation NCD (MD 09/03/2025) 0.08 7.93% Power Grid Corporation NCD (MD 20/05/2023) [G] 0.08 7.85% Indian Hotels Co Ltd (MD 15/04/2022) S-1 0.08 8.15% Power Grid Corporation NCD (MD 09/03/2030) 0.08 7.93% Power Grid Corporation NCD (MD 20/05/2024) [H] 0.08 7.93% Power Grid Corporation NCD (MD 20/05/2025) [I] 0.08 7.93% Power Grid Corporation NCD (MD 20/05/2025) [J] 0.08 7.93% Power Grid Corporation NCD (MD 20/05/2027) [K] 0.08 9.25% Power Grid Corporation NCD (MD 26/12/2020) 0.08 9.25% Power Grid Corporation NCD (MD 26/12/2020) 0.08 9.20% Cholamandalam Invt And Fin Co Ltd NCD 0.07		0.08
Call - 23/0 HDFC Ltd. ZCB (MD 10/05/2021) Series P-010 0.08 7.40% GRUH Finance Ltd NCD (MD 30/09/20) F-010 0.08 8.15% Power Grid Corporation NCD (MD 09/03/2025) 0.08 7.93% Power Grid Corporation NCD (MD 20/05/2023) [G] 0.08 7.85% Indian Hotels Co Ltd (MD 15/04/2022) S-1 0.08 8.15% Power Grid Corporation NCD (MD 09/03/2030) 0.08 7.93% Power Grid Corporation NCD (MD 20/05/2024) [H] 0.08 7.93% Power Grid Corporation NCD (MD 20/05/2025) [I] 0.08 7.93% Power Grid Corporation NCD (MD 20/05/2025) [I] 0.08 7.93% Power Grid Corporation NCD (MD 20/05/2025) [I] 0.08 9.25% Power Grid Corporation NCD (MD 20/05/2027) [K] 0.08 9.25% Power Grid Corporation NCD (MD 26/12/2020) 0.08 9.20% Cholamandalam Invt And Fin Co Ltd NCD		0.08
Lall - 23/0 HDFC Ltd. ZCB (MD 10/05/2021) Series P-010 0.08 7.40% GRUH Finance Ltd NCD (MD 30/09/20) F-010 0.08 8.15% Power Grid Corporation NCD (MD 09/03/2025) 7.93% Power Grid Corporation NCD (MD 20/05/2023) [G] 0.08 7.85% Indian Hotels Co Ltd (MD 15/04/2022) S-1 0.08 8.15% Power Grid Corporation NCD (MD 09/03/2030) 0.08 7.93% Power Grid Corporation NCD (MD 09/03/2030) 0.08 7.93% Power Grid Corporation NCD (MD 20/05/2024) [H] 0.08 7.93% Power Grid Corporation NCD (MD 20/05/2025) [I] 0.08 7.93% Power Grid Corporation NCD (MD 20/05/2026) [J] 0.08 7.93% Power Grid Corporation NCD (MD 20/05/2027) [K] 0.08 9.25% Power Grid Corporation NCD (MD 26/12/2020) 0.08 9.20% Cholamandalam Invt And Fin Co Ltd NCD		0.08
7.40% GRUH Finance Ltd NCD (MD 30/09/20) F-010 0.08 8.15% Power Grid Corporation NCD (MD 09/03/2025) 0.08 7.93% Power Grid Corporation NCD (MD 20/05/2023) [G] 0.08 7.85% Indian Hotels Co Ltd (MD 15/04/2022) S-1 0.08 8.15% Power Grid Corporation NCD (MD 09/03/2030) 0.08 7.93% Power Grid Corporation NCD (MD 20/05/2024) [H] 0.08 7.93% Power Grid Corporation NCD (MD 20/05/2025) [I] 0.08 7.93% Power Grid Corporation NCD (MD 20/05/2026) [J] 0.08 7.93% Power Grid Corporation NCD (MD 20/05/2027) [K] 0.08 9.25% Power Grid Corporation NCD (MD 26/12/2020) 0.08 9.20% Cholamandalam Invt And Fin Co Ltd NCD 0.07		
8.15% Power Grid Corporation NCD (MD 09/03/2025) 0.08 7.93% Power Grid Corporation NCD (MD 20/05/2023) [G] 0.08 7.85% Indian Hotels Co Ltd (MD 15/04/2022) S-1 0.08 8.15% Power Grid Corporation NCD (MD 09/03/2030) 0.08 7.93% Power Grid Corporation NCD (MD 20/05/2024) [H] 0.08 7.93% Power Grid Corporation NCD (MD 20/05/2025) [I] 0.08 7.93% Power Grid Corporation NCD (MD 20/05/2026) [J] 0.08 7.93% Power Grid Corporation NCD (MD 20/05/2027) [K] 0.08 9.25% Power Grid Corporation NCD (MD 20/05/2027) [K] 0.08 9.25% Power Grid Corporation NCD (MD 26/12/2020) 0.08 9.20% Cholamandalam Invt And Fin Co Ltd NCD		
7.85% Indian Hotels Co Ltd (MD 15/04/2022) S-1 0.08 8.15% Power Grid Corporation NCD (MD 09/03/2030) 0.08 7.93% Power Grid Corporation NCD (MD 20/05/2024) [H] 0.08 7.93% Power Grid Corporation NCD (MD 20/05/2025) [I] 0.08 7.93% Power Grid Corporation NCD (MD 20/05/2025) [I] 0.08 7.93% Power Grid Corporation NCD (MD 20/05/2027) [K] 0.08 9.25% Power Grid Corporation NCD (MD 26/12/2020) 0.08 9.20% Cholamandalam Invt And Fin Co Ltd NCD 0.07	8.15% Power Grid Corporation NCD (MD 09/03/2025)	
8.15% Power Grid Corporation NCD (MD 09/03/2030) 0.08 7.93% Power Grid Corporation NCD (MD 20/05/2024) [H] 0.08 7.93% Power Grid Corporation NCD (MD 20/05/2025) [I] 0.08 7.93% Power Grid Corporation NCD (MD 20/05/2026) [J] 0.08 7.93% Power Grid Corporation NCD (MD 20/05/2027) [K] 0.08 9.25% Power Grid Corporation NCD (MD 26/12/2020) 0.08 9.20% Cholamandalam Invt And Fin Co Ltd NCD		
7.93% Power Grid Corporation NCD (MD 20/05/2024) [H] 0.08 7.93% Power Grid Corporation NCD (MD 20/05/2025) [I] 0.08 7.93% Power Grid Corporation NCD (MD 20/05/2026) [J] 0.08 7.93% Power Grid Corporation NCD (MD 20/05/2027) [K] 0.08 9.25% Power Grid Corporation NCD (MD 26/12/2020) 0.08 9.20% Cholamandalam Invt And Fin Co Ltd NCD 0.07		
7.93% Power Grid Corporation NCD (MD 20/05/2025) [I] 0.08 7.93% Power Grid Corporation NCD (MD 20/05/2026) [J] 0.08 7.93% Power Grid Corporation NCD (MD 20/05/2027) [K] 0.08 9.25% Power Grid Corporation NCD (MD 26/12/2020) 0.08 9.20% Cholamandalam Invt And Fin Co Ltd NCD 0.07		
7.93% Power Grid Corporation NCD (MD 20/05/2027) [K] 0.08 9.25% Power Grid Corporation NCD (MD 26/12/2020) 0.08 9.20% Cholamandalam Invt And Fin Co Ltd NCD 0.07	7.93% Power Grid Corporation NCD (MD 20/05/2025) [I]	
9.25% Power Grid Corporation NCD (MD 26/12/2020) 0.08 9.20% Cholamandalam Invt And Fin Co Ltd NCD 0.07	•	
9.20% Cholamandalam Invt And Fin Co Ltd NCD		
1111/		
	(MD 29/03/2019)	0.07

7.25% Nuclear Power Corpn Of India Ltd	
(MD 15/12/2027) SR-X	0.07
7.25% Nuclear Power Corpn Of India Ltd	0.07
(MD 15/12/2028) SR-X 7.25% Nuclear Power Corpn Of India Ltd	0.07
(MD 15/12/2029) SR-X 7.25% Nuclear Power Corpn Of India Ltd	
(MD 15/12/2030) SR-X	0.07
9.39% Rural Electrification Corpn. Ltd. NCD (MD 20/07/2019)	0.07
7.25% Nuclear Power Corpn Of India Ltd (MD 15/12/2031) SR-X	0.07
10.00% HDB Financial Services Limited NCD	0.07
(MD 15/02/2019) 8.55% IRFC NCD (MD 15/01/2019)	0.07
8.32% Power Grid Corporation Of India Ltd NCD (MD 23/12/2030	0.07
8.50% LIC Housing Finance Ltd. NCD (MD 24/02/2025) Put Option	0.07
7.93% Power Grid Corporation NCD (MD 20/05/2028) [L]	0.07
8.40% Nuclear Power Corp Of India Ltd (D) (MD 28/11/2028) Se	0.08
9.50 HDFC Ltd. NCD (MD 04/07/2022)	0.08
9.25% LIC Housing Finance Ltd NCD (MD 12/11/2022)	0.08
9.61% Power Finance Corporation Ltd (MD 29/06/2021) 8.05% Repco Home Finance Ltd NCD Series 4	0.08
(MD 03/08/2020)	0.06
7.53% Ultratech Cement Ltd NCD (MD 21/08/2026)	0.08
9.48% REC Ltd. NCD (MD 10/08/2021) 8.85% Power Grid Corpn. Of India Ltd. NCD	0.05
(MD 19/10/2020)	0.05
8.55% Power Finance Corpn. Ltd. NCD (09/12/2021) Series 124	0.05
8.82% Power Finance Corporation Ltd NCD (MD 20/02/2020)	0.05
8.84% Power Grid Corpn. Of India Ltd. NCD (MD 21/10/2019)	0.05
9.05% Petronet LNG Ltd NCD (MD 28/10/2019)	0.05
8.45% Bajaj Finance Limited Sub Tier II NCD (MD 29/09/2026)	0.05
8.40% Nuclear Power Corp Of India Ltd (E) (MD 28/11/2029) Se	0.04
8.50% Indiabulls Housing Finance Ltd NCD SR I-010	0.04
(MD 27/03/ 8.50% NHPC Ltd NCD SR-T STRRP L (MD 14/07/2030)	0.04
8.13% Power Grid Corporation NCD (MD 25/04/2020) [A]	0.04
8.13% Power Grid Corporation NCD (MD 25/04/2022) [C]	0.04
8.13% Power Grid Corporation NCD (MD 25/04/2027) [H]	0.04
8.13% Power Grid Corporation NCD (MD 25/04/2028) [I]	0.04
8.13% Power Grid Corporation NCD (MD 25/04/2029) [J]	0.04
8.13% Power Grid Corporation NCD (MD 25/04/2030) [K]	0.04
8.13% Power Grid Corporation NCD (MD 25/04/2031) [L]	0.04
	0.07
7.52% NHPC Ltd NCD SR-V2 STRRP E (MD 06/06/2027)	0.04
·	
9.05% Power Finance Corpn. Ltd. NCD (15/12/2020) 9.47% Power Grid Corporation Ltd NCD (MD 31/03/2022)	0.04
9.05% Power Finance Corpn. Ltd. NCD (15/12/2020) 9.47% Power Grid Corporation Ltd NCD (MD 31/03/2022) 9.95% State Bank of India NCD (MD 16/03/2026) Call 16/03/2026	0.04
9.05% Power Finance Corpn. Ltd. NCD (15/12/2020) 9.47% Power Grid Corporation Ltd NCD (MD 31/03/2022) 9.95% State Bank of India NCD (MD 16/03/2026) Call 16/03/2026 9.45% State Bank of India NCD (MD 16/03/2026) Call 16/03/2026	0.04 0.04 0.03
9.05% Power Finance Corpn. Ltd. NCD (15/12/2020) 9.47% Power Grid Corporation Ltd NCD (MD 31/03/2022) 9.95% State Bank of India NCD (MD 16/03/2026) Call 16/03/2026 9.45% State Bank of India NCD (MD 16/03/2026) Call 16/03/2026 9.57% IRFC NCD (MD 31/05/2021)	0.04 0.04 0.03 0.03
9.05% Power Finance Corpn. Ltd. NCD (15/12/2020) 9.47% Power Grid Corporation Ltd NCD (MD 31/03/2022) 9.95% State Bank of India NCD (MD 16/03/2026) Call 16/03/2026 9.45% State Bank of India NCD (MD 16/03/2026) Call 16/03/2026 9.57% IRFC NCD (MD 31/05/2021) 9.00% Export Import Bank Of India NCD (MD 07/02/2022)	0.04 0.04 0.03 0.03 0.03
9.05% Power Finance Corpn. Ltd. NCD (15/12/2020) 9.47% Power Grid Corporation Ltd NCD (MD 31/03/2022) 9.95% State Bank of India NCD (MD 16/03/2026) Call 16/03/2026 9.45% State Bank of India NCD (MD 16/03/2026) Call 16/03/2026 9.57% IRFC NCD (MD 31/05/2021) 9.00% Export Import Bank Of India NCD (MD 07/02/2022) 8.87% Export Import Bank Of India NCD (MD 10/10/2022)	0.04 0.04 0.03 0.03 0.03
9.05% Power Finance Corpn. Ltd. NCD (15/12/2020) 9.47% Power Grid Corporation Ltd NCD (MD 31/03/2022) 9.95% State Bank of India NCD (MD 16/03/2026) Call 16/03/2026 9.45% State Bank of India NCD (MD 16/03/2026) Call 16/03/2026 9.57% IRFC NCD (MD 31/05/2021) 9.00% Export Import Bank Of India NCD (MD 07/02/2022) 8.87% Export Import Bank Of India NCD (MD 10/10/2022) 9.51% LIC Housing Finance Ltd NCD (MD 24/07/2019)	0.04 0.03 0.03 0.03 0.03 0.03
9.05% Power Finance Corpn. Ltd. NCD (15/12/2020) 9.47% Power Grid Corporation Ltd NCD (MD 31/03/2022) 9.95% State Bank of India NCD (MD 16/03/2026) Call 16/03/2026 9.45% State Bank of India NCD (MD 16/03/2026) Call 16/03/2026 9.57% IRFC NCD (MD 31/05/2021) 9.00% Export Import Bank Of India NCD (MD 07/02/2022) 8.87% Export Import Bank Of India NCD (MD 10/10/2022) 9.51% LIC Housing Finance Ltd NCD (MD 24/07/2019) 9.63% Rural Electrification Corpn. Ltd. NCD (MD 05/02/2019)	0.04 0.03 0.03 0.03 0.03 0.03 0.03
9.05% Power Finance Corpn. Ltd. NCD (15/12/2020) 9.47% Power Grid Corporation Ltd NCD (MD 31/03/2022) 9.95% State Bank of India NCD (MD 16/03/2026) Call 16/03/2026 9.45% State Bank of India NCD (MD 16/03/2026) Call 16/03/2026 9.57% IRFC NCD (MD 31/05/2021) 9.00% Export Import Bank Of India NCD (MD 07/02/2022) 8.87% Export Import Bank Of India NCD (MD 10/10/2022) 9.51% LIC Housing Finance Ltd NCD (MD 24/07/2019) 9.63% Rural Electrification Corpn. Ltd. NCD (MD 05/02/2019) Power Finance Corporation Ltd Tx SR-19 ZCB	0.04 0.03 0.03 0.03 0.03 0.03 0.03
9.05% Power Finance Corpn. Ltd. NCD (15/12/2020) 9.47% Power Grid Corporation Ltd NCD (MD 31/03/2022) 9.95% State Bank of India NCD (MD 16/03/2026) Call 16/03/2026 9.45% State Bank of India NCD (MD 16/03/2026) Call 16/03/2026 9.57% IRFC NCD (MD 31/05/2021) 9.00% Export Import Bank Of India NCD (MD 07/02/2022) 8.87% Export Import Bank Of India NCD (MD 10/10/2022) 9.51% LIC Housing Finance Ltd NCD (MD 24/07/2019) 9.63% Rural Electrification Corpn. Ltd. NCD (MD 05/02/2019) Power Finance Corporation Ltd Tx SR-19 ZCB (MD 30/12/2022) 8.93% Power Grid Corporation Of India Ltd NCD	0.04 0.03 0.03 0.03 0.03 0.03 0.03 0.03
9.05% Power Finance Corpn. Ltd. NCD (15/12/2020) 9.47% Power Grid Corporation Ltd NCD (MD 31/03/2022) 9.95% State Bank of India NCD (MD 16/03/2026) Call 16/03/2026 9.45% State Bank of India NCD (MD 16/03/2026) Call 16/03/2026 9.57% IRFC NCD (MD 31/05/2021) 9.00% Export Import Bank Of India NCD (MD 07/02/2022) 8.87% Export Import Bank Of India NCD (MD 10/10/2022) 9.51% LIC Housing Finance Ltd NCD (MD 24/07/2019) 9.63% Rural Electrification Corpn. Ltd. NCD (MD 05/02/2019) Power Finance Corporation Ltd Tx SR-19 ZCB (MD 30/12/2022) 8.93% Power Grid Corporation Of India Ltd NCD (MD 20/10/2029) 8.93% Power Grid Corporation Of India Ltd NCD	0.04 0.03 0.03 0.03 0.03 0.03 0.03 0.03
9.05% Power Finance Corpn. Ltd. NCD (15/12/2020) 9.47% Power Grid Corporation Ltd NCD (MD 31/03/2022) 9.95% State Bank of India NCD (MD 16/03/2026) Call 16/03/2026 9.45% State Bank of India NCD (MD 16/03/2026) Call 16/03/2026 9.57% IRFC NCD (MD 31/05/2021) 9.00% Export Import Bank Of India NCD (MD 07/02/2022) 8.87% Export Import Bank Of India NCD (MD 10/10/2022) 9.51% LIC Housing Finance Ltd NCD (MD 24/07/2019) 9.63% Rural Electrification Corpn. Ltd. NCD (MD 05/02/2019) Power Finance Corporation Ltd Tx SR-19 ZCB (MD 30/12/2022) 8.93% Power Grid Corporation Of India Ltd NCD (MD 20/10/2029) 8.93% Power Grid Corporation Of India Ltd NCD (MD 20/10/2028) 8.93% Power Grid Corporation Of India Ltd NCD (MD 20/10/2028) 8.93% Power Grid Corporation Of India Ltd NCD	0.04 0.04 0.03 0.03 0.03 0.03 0.03 0.03 0.03 0.03 0.03 0.03 0.03 0.03 0.03 0.03 0.03
9.05% Power Finance Corpn. Ltd. NCD (15/12/2020) 9.47% Power Grid Corporation Ltd NCD (MD 31/03/2022) 9.95% State Bank of India NCD (MD 16/03/2026) Call 16/03/2026 9.45% State Bank of India NCD (MD 16/03/2026) Call 16/03/2026 9.57% IRFC NCD (MD 31/05/2021) 9.00% Export Import Bank Of India NCD (MD 07/02/2022) 8.87% Export Import Bank Of India NCD (MD 10/10/2022) 9.51% LIC Housing Finance Ltd NCD (MD 24/07/2019) 9.63% Rural Electrification Corpn. Ltd. NCD (MD 05/02/2019) Power Finance Corporation Ltd Tx SR-19 ZCB (MD 30/12/2022) 8.93% Power Grid Corporation Of India Ltd NCD (MD 20/10/2029) 8.93% Power Grid Corporation Of India Ltd NCD (MD 20/10/2028) 8.93% Power Grid Corporation Of India Ltd NCD (MD 20/10/2028) 8.93% Power Grid Corporation Of India Ltd NCD (MD 20/10/2027) 8.93% Power Grid Corporation Of India Ltd NCD	0.040 0.030
9.05% Power Finance Corpn. Ltd. NCD (15/12/2020) 9.47% Power Grid Corporation Ltd NCD (MD 31/03/2022) 9.95% State Bank of India NCD (MD 16/03/2026) Call 16/03/2026 9.45% State Bank of India NCD (MD 16/03/2026) Call 16/03/2026 9.57% IRFC NCD (MD 31/05/2021) 9.00% Export Import Bank Of India NCD (MD 07/02/2022) 8.87% Export Import Bank Of India NCD (MD 10/10/2022) 9.51% LIC Housing Finance Ltd NCD (MD 24/07/2019) 9.63% Rural Electrification Corpn. Ltd. NCD (MD 05/02/2019) Power Finance Corporation Ltd Tx SR-19 ZCB (MD 30/12/2022) 8.93% Power Grid Corporation Of India Ltd NCD (MD 20/10/2029) 8.93% Power Grid Corporation Of India Ltd NCD (MD 20/10/2028) 8.93% Power Grid Corporation Of India Ltd NCD (MD 20/10/2028) 8.93% Power Grid Corporation Of India Ltd NCD (MD 20/10/2027) 8.93% Power Grid Corporation Of India Ltd NCD (MD 20/10/2027) 8.93% Power Grid Corporation Of India Ltd NCD (MD 20/10/2027) 8.93% Power Grid Corporation Of India Ltd NCD (MD 20/10/2027) 8.93% Power Grid Corporation Of India Ltd NCD (MD 20/10/2027)	0.040 0.030 0.030 0.030 0.030 0.030 0.030 0.030 0.020 0.022
9.05% Power Finance Corpn. Ltd. NCD (15/12/2020) 9.47% Power Grid Corporation Ltd NCD (MD 31/03/2022) 9.95% State Bank of India NCD (MD 16/03/2026) 6.41 16/03/2026 9.45% State Bank of India NCD (MD 16/03/2026) 6.41 16/03/2026 9.57% IRFC NCD (MD 31/05/2021) 9.00% Export Import Bank Of India NCD (MD 07/02/2022) 8.87% Export Import Bank Of India NCD (MD 10/10/2022) 9.51% LIC Housing Finance Ltd NCD (MD 24/07/2019) 9.63% Rural Electrification Corpn. Ltd. NCD (MD 05/02/2019) Power Finance Corporation Ltd Tx SR-19 ZCB (MD 30/12/2022) 8.93% Power Grid Corporation Of India Ltd NCD (MD 20/10/2029) 8.93% Power Grid Corporation Of India Ltd NCD (MD 20/10/2028) 8.93% Power Grid Corporation Of India Ltd NCD (MD 20/10/2028) 8.93% Power Grid Corporation Of India Ltd NCD (MD 20/10/2027) 8.93% Power Grid Corporation Of India Ltd NCD (MD 20/10/2026) 8.93% Power Grid Corporation Of India Ltd NCD (MD 20/10/2026) 8.93% Power Grid Corporation Of India Ltd NCD (MD 20/10/2026) 8.93% Power Grid Corporation Of India Ltd NCD (MD 20/10/2026)	0.040 0.03 0.03 0.03 0.03 0.03 0.03 0.03
9.05% Power Finance Corpn. Ltd. NCD (15/12/2020) 9.47% Power Grid Corporation Ltd NCD (MD 31/03/2022) 9.95% State Bank of India NCD (MD 16/03/2026) Call 16/03/2026 9.45% State Bank of India NCD (MD 16/03/2026) Call 16/03/2026 9.45% State Bank of India NCD (MD 16/03/2026) Call 16/03/2026 9.57% IRFC NCD (MD 31/05/2021) 9.00% Export Import Bank Of India NCD (MD 07/02/2022) 8.87% Export Import Bank Of India NCD (MD 10/10/2022) 9.51% LIC Housing Finance Ltd NCD (MD 24/07/2019) 9.63% Rural Electrification Corpn. Ltd. NCD (MD 05/02/2019) Power Finance Corporation Ltd Tx SR-19 ZCB (MD 30/12/2022) 8.93% Power Grid Corporation Of India Ltd NCD (MD 20/10/2029) 8.93% Power Grid Corporation Of India Ltd NCD (MD 20/10/2028) 8.93% Power Grid Corporation Of India Ltd NCD (MD 20/10/2027) 8.93% Power Grid Corporation Of India Ltd NCD (MD 20/10/2027) 8.93% Power Grid Corporation Of India Ltd NCD (MD 20/10/2026) 8.93% Power Grid Corporation Of India Ltd NCD (MD 20/10/2023) 8.93% Power Grid Corporation Of India Ltd NCD (MD 20/10/2023) 8.93% Power Grid Corporation Of India Ltd NCD (MD 20/10/2023) 8.93% Power Grid Corporation Of India Ltd NCD (MD 20/10/2024)	0.040 0.030
9.05% Power Finance Corpn. Ltd. NCD (15/12/2020) 9.47% Power Grid Corporation Ltd NCD (MD 31/03/2022) 9.95% State Bank of India NCD (MD 16/03/2026) Call 16/03/2026 9.45% State Bank of India NCD (MD 16/03/2026) Call 16/03/2026 9.45% State Bank of India NCD (MD 16/03/2026) Call 16/03/2026 9.57% IRFC NCD (MD 31/05/2021) 9.00% Export Import Bank Of India NCD (MD 07/02/2022) 8.87% Export Import Bank Of India NCD (MD 10/10/2022) 9.51% LIC Housing Finance Ltd NCD (MD 24/07/2019) 9.63% Rural Electrification Corpn. Ltd. NCD (MD 05/02/2019) Power Finance Corporation Ltd Tx SR-19 ZCB (MD 30/12/2022) 8.93% Power Grid Corporation Of India Ltd NCD (MD 20/10/2029) 8.93% Power Grid Corporation Of India Ltd NCD (MD 20/10/2028) 8.93% Power Grid Corporation Of India Ltd NCD (MD 20/10/2027) 8.93% Power Grid Corporation Of India Ltd NCD (MD 20/10/2026) 8.93% Power Grid Corporation Of India Ltd NCD (MD 20/10/2023) 8.93% Power Grid Corporation Of India Ltd NCD (MD 20/10/2023) 8.93% Power Grid Corporation Of India Ltd NCD (MD 20/10/2023) 8.93% Power Grid Corporation Of India Ltd NCD (MD 20/10/2024) 8.93% Power Grid Corporation Of India Ltd NCD (MD 20/10/2024) 8.93% Power Grid Corporation Of India Ltd NCD (MD 20/10/2024)	0.040 0.03 0.03 0.03 0.03 0.03 0.03 0.03
9.05% Power Finance Corpn. Ltd. NCD (15/12/2020) 9.47% Power Grid Corporation Ltd NCD (MD 31/03/2022) 9.45% State Bank of India NCD (MD 16/03/2026) Call 16/03/2026 9.45% State Bank of India NCD (MD 16/03/2026) Call 16/03/2026 9.45% State Bank of India NCD (MD 16/03/2026) Call 16/03/2026 9.55% IRFC NCD (MD 31/05/2021) 9.00% Export Import Bank Of India NCD (MD 07/02/2022) 8.87% Export Import Bank Of India NCD (MD 10/10/2022) 9.51% LIC Housing Finance Ltd NCD (MD 24/07/2019) 9.63% Rural Electrification Corpn. Ltd. NCD (MD 05/02/2019) Power Finance Corporation Ltd Tx SR-19 ZCB (MD 30/12/2022) 8.93% Power Grid Corporation Of India Ltd NCD (MD 20/10/2029) 8.93% Power Grid Corporation Of India Ltd NCD (MD 20/10/2028) 8.93% Power Grid Corporation Of India Ltd NCD (MD 20/10/2027) 8.93% Power Grid Corporation Of India Ltd NCD (MD 20/10/2026) 8.93% Power Grid Corporation Of India Ltd NCD (MD 20/10/2023) 8.93% Power Grid Corporation Of India Ltd NCD (MD 20/10/2023) 8.93% Power Grid Corporation Of India Ltd NCD (MD 20/10/2024) 8.93% Power Grid Corporation Of India Ltd NCD (MD 20/10/2024) 8.93% Power Grid Corporation Of India Ltd NCD (MD 20/10/2024) 8.93% Power Grid Corporation Of India Ltd NCD (MD 20/10/2024) 8.93% Power Grid Corporation Of India Ltd NCD (MD 20/10/2024) 8.93% Power Grid Corporation Of India Ltd NCD (MD 20/10/2022) 8.84% Power Finance Corporation Ltd NCD (MD 04/03/2023)	0.040 0.030
8.93% Power Grid Corporation Of India Ltd NCD (MD 20/10/2028) 8.93% Power Grid Corporation Of India Ltd NCD (MD 20/10/2027) 8.93% Power Grid Corporation Of India Ltd NCD (MD 20/10/2026) 8.93% Power Grid Corporation Of India Ltd NCD (MD 20/10/2023) 8.93% Power Grid Corporation Of India Ltd NCD (MD 20/10/2023) 8.93% Power Grid Corporation Of India Ltd NCD	0.040 0.03 0.03 0.03 0.03 0.03 0.03 0.03

8.93% Power Grid Corporation Of India Ltd NCD	0.02
(MD 20/10/2019)	
10.10% Power Grid Corporation Ltd NCD (MD 12/06/2021) 9.7% Power Finance Corpn. Ltd.112-C NCD	0.02
(MD 31/01/2021) 8.98% Power Finance Corpn Ltd NCD (MD 08/10/24)	0.02
Put (08/10/2024)	0.02
9.25% Power Grid Corporation NCD (MD 26/12/2019)	0.02
National Housing Bank ZCB (MD 31/03/2019) 7.52% NHPC Ltd NCD SR-V2 STRRP A (MD 06/06/2023)	0.02
9.36% Power Finance Corpn. Ltd. NCD (MD 01/08/2021)	0.02
9.90% HDFC Ltd. (MD 11/11/2021)	0.01
8.65% Rural Electrification Corpn. Ltd. NCD	0.01
(MD 22/01/2020) 8.65% NTPC Ltd NCD (MD 04/02/2019)	0.01
8.74% Mahindra Rural Housing Finance NCD	
(MD 05/08/2019) 7.085% LIC Housing Finance Ltd NCD Tr-348 0p-II	0.01
(MD 23/04/2019) 8.49% NTPC Ltd Bonus NCD Part Redemption	0.01
MD (25/03/2025) (FV)	0.002
8.40% Power Grid Corporation NCD (MD 27/05/2023) [E]	0.002
Equity	30.34
HDFC Bank Limited	3.05
Reliance Industries Limited	2.35
ICICI Bank Limited	2.09
Housing Development Finance Corporation ITC Limited	1.79
Infosys Limited	1.75
Tata Consultancy Services Limited	1.35
Larsen & Toubro Limited	1.30
Mahindra & Mahindra Limited	0.94
State Bank of India	0.85
Axis Bank Limited	0.82
Hindustan Unilever Limited Maruti Suzuki India Limited	0.79
Dr Reddy Laboratories	0.58
Kotak Mahindra Bank Limited	0.57
Ambuja Cements Limited	0.54
Sun Pharmaceuticals Industries Limited	0.53
Asian Paints Limited Lakshmi Vilas Bank Limited	0.52
NTPC Limited	0.51
GAIL (India) Limited	0.50
Sunteck Realty Limited	0.41
Marico Limited	0.41
ACC Limited	0.38
Zee Entertainment Enterprises Limited Container Corporation Of India Limited	0.38
Petronet LNG Limited	0.37
Tech Mahindra Limited	0.37
Welspun India Limited	0.37
Welspun Corp Limited	0.30
Grasim Industries Limited MRF Limited	0.30
Bajaj Finance Limited	0.28
Tata Chemicals Limited	0.26
Ujjivan Financial Services Limited	0.26
Mphasis Limited	0.25
Delta Corp Limited	0.23
S.P.Apparels Limited Music Broadcast Limited	0.22
Karur Vysya Bank Limited	0.22
Future Retail Limited	0.18
Asian Hotels (East) Limited	0.17
Sun Tv Network Limited	0.15
Cylent Limited Kalpataru Power Transmission Limited	0.14
Kalpataru Power Transmission Limited Aditya Birla Capital Limited	0.11
HG Infra Engineering Ltd	0.06
6% Zee Entertainment Enterprises Ltd Cum Red Non Con	0.03
Pref Share Tata Steel Ltd Partly Paid Shares	0.004
MMI, Deposits, CBLO & Others	7.88
	1.56
Aditya Birla Sun Life Liquid Fund - Growth	
Aditya Birla Sun Life Liquid Fund - Growth HDFC Liquid Fund-Growth	0.93

UTI - Liquid Fund-Cash Plan-Inst Growth	0.85
Trep - 01 Jan 2019	0.42
NABARD CD (MD 14/02/19)	0.23
9.20% Axis Bank Ltd. QTR Cmpd FD (MD 06/03/2019) (F.V 5 Cr)	0.16
9.50% Canara Bank FD Comp (MD 11/02/2019)	0.08
Cash & Cash Equivalent	1.92

Creator Fund

Government Securities	21.02
9.23% GOI 2043 (MD 23/12/2043)	3.93
8.28% GOI 2027 (MD 21/09/2027)	2.79
8.33% GOI 2026 (MD 09/07/2026)	2.24
6.97% GOI 2026 (MD 06/09/2026)	2.08
7.59% GOI 2026 (MD 11/01/2026)	2.04
7.17% GOI 2028 (MD 08/01/2028)	1.42
8.60% GOI 2028 (MD 02/06/2028)	1.15
7.88% GOI 2030 (MD 19/03/2030)	1.09
8.24% GOI (MD 15/02/2027)	0.91
8.13% GOI (MD 21/09/2022)	0.71
8.28% GOI (MD 15/02/2032)	0.67
8.83% GOI 2041 (MD 12/12/2041)	0.60
8.20% GOI 2025 (MD 24/09/2025)	0.44
8.30% GOI 2040 (MD 02/07/2040)	0.43
8.20% GOI (MD 15/02/2022)	0.30
8.08% GOI (MD 02/08/2022)	0.21
Corporate Debt	24.85

	8.08% GOI (MD 02/08/2022)	0.21
	Corporate Debt	24.85
	9.40% Rural Electrification Corpn. Ltd. NCD (MD 17/07/2021)	3.92
	8.29% MTNL NCD (MD 28/11/2024) Series IV-D 2014	2.13
	9.475% Aditya Birla Finance Ltd NCD G-8	1.54
_	(MD 18/03/2022)	
_	8.51% India Infradebt Ltd NCD (MD 10/05/2021) SR I	1.50
	8.50% Repco Home Finance Ltd NCD (MD 04/10/2019)	1.27
_	7.69% BPCL Ltd NCD (MD 16/01/2023)-2018—Series I	1.25
	8.85% Axis Bank NCD (MD 05/12/2024)	1.08
	8.72% Kotak Mahindra Bank Ltd NCD (MD 14/01/2022)	1.08
	8.85% Bajaj Finance Limited NCD (MD 23/03/2021) (Series 159-)	1.07
	8.50% NHPC Ltd NCD SR-T STRRP E (MD 14/07/2023)	1.07
	7.48% GRUH Finance Ltd NCD (MD 10/06/19) F-013	1.06
	7.55% Tube Investments Of India Ltd NCD (MD 20/02/2020)	1.05
	8.12% Export Import Bank Of India NCD (MD 25/04/2031)	1.04
	Sr-T02	1.04
	8.90% Steel Authority Of India (MD 01/05/2019)	0.95
	Call Fr 01/05 9.39% Power Finance Corporation Ltd NCD	
	(MD 27/08/2024)	0.78
	8.51% NABARD NCD GOI (MD 19/12/2033) Series LTIF 3C	0.64
	8.40% Larsen & Toubro Ltd NCD (MD 24/09/2020)	0.64
	9.39% Power Finance Corporation Ltd NCD	
	(MD 27/08/2029)	0.57
	Housing Developement Finance Corp ZCB SR-Q 013	0.49
	(MD 09/03/2020) 9.95% Tata Motors Ltd. NCD (MD 02/03/2020)	0.43
	8.74% Mahindra Rural Housing Finance NCD	
	(MD 05/08/2019)	0.43
	7.90% Nirma Ltd NCD SR III (MD 28/02/2020)	0.42
	8.85% Power Grid Corpn. Of India Ltd. NCD	0.22
	(MD 19/10/2022)	
	LIC Housing Finance Ltd. Tr 363 ZCB (MD 25/02/2020)	0.11
	9.75% Tata Motors Ltd NCD (MD 24/05/2020)	0.06
	8.50% Indiabulls Housing Finance Ltd NCD SR I-010 (MD 27/03/2020)	0.04
-	(MID 21/03/2020)	

Equity	48.78
HDFC Bank Limited	4.81
Reliance Industries Limited	3.64
Housing Development Finance Corporation	3.02
ICICI Bank Limited	2.64
ITC Limited	2.55
Infosys Limited	2.25
Tata Consultancy Services Limited	1.96
Larsen & Toubro Limited	1.95
Axis Bank Limited	1.31
Mahindra & Mahindra Limited	1.26
Future Retail Limited	1.21
Marico Limited	1.18
State Bank of India	1.17
Delta Corp Limited	1.16
Hindustan Unilever Limited	1.14

Kotak Mahindra Bank Limited Bajaj Finserv Limited Maruti Suzuki India Limited Nestle India Limited United Breweries Limited Crompton Greaves Consumer Electricals Limited Zee Entertainment Enterprises Limited Asian Paints Limited Sun Pharmaceuticals Industries Limited Majesco Limited ACC Limited Cyient Limited Fine Organics Ltd MRF Limited	0.97 0.88 0.85 0.85 0.83 0.82 0.80 0.79 0.79 0.78 0.71
Maruti Suzuki India Limited Nestle India Limited United Breweries Limited Crompton Greaves Consumer Electricals Limited Zee Entertainment Enterprises Limited Asian Paints Limited Sun Pharmaceuticals Industries Limited Majesco Limited ACC Limited CCL Limited Fine Organics Ltd MRF Limited	0.85 0.85 0.83 0.82 0.80 0.79 0.79 0.78
Nestle India Limited United Breweries Limited Crompton Greaves Consumer Electricals Limited Zee Entertainment Enterprises Limited Asian Paints Limited Sun Pharmaceuticals Industries Limited Majesco Limited ACC Limited CC Limited Fine Organics Ltd MRF Limited	0.85 0.83 0.82 0.80 0.79 0.79 0.78
United Breweries Limited Crompton Greaves Consumer Electricals Limited Zee Entertainment Enterprises Limited Asian Paints Limited Sun Pharmaceuticals Industries Limited Majesco Limited ACC Limited Cyient Limited Fine Organics Ltd MRF Limited	0.83 0.82 0.80 0.79 0.79 0.78
Crompton Greaves Consumer Electricals Limited Zee Entertainment Enterprises Limited Asian Paints Limited Sun Pharmaceuticals Industries Limited Majesco Limited ACC Limited Cyient Limited Fine Organics Ltd MRF Limited	0.82 0.80 0.79 0.79 0.78 0.71
Zee Entertainment Enterprises Limited Asian Paints Limited Sun Pharmaceuticals Industries Limited Majesco Limited ACC Limited Cyient Limited Fine Organics Ltd MRF Limited	0.80 0.79 0.79 0.78 0.71
Asian Paints Limited Sun Pharmaceuticals Industries Limited Majesco Limited ACC Limited Cyient Limited Fine Organics Ltd MRF Limited	0.79 0.79 0.78 0.71
Sun Pharmaceuticals Industries Limited Majesco Limited ACC Limited Cyient Limited Fine Organics Ltd MRF Limited	0.79 0.78 0.71
Majesco Limited ACC Limited Cyient Limited Fine Organics Ltd MRF Limited	0.78 0.71
ACC Limited Cyient Limited Fine Organics Ltd MRF Limited	0.71
Cyient Limited Fine Organics Ltd MRF Limited	
Fine Organics Ltd MRF Limited	0.66
MRF Limited	
	0.64
6 6	0.63
Container Corporation Of India Limited	0.57
Ambuja Cements Limited	0.55
Divis Laboratories Limited	0.55
Mahanagar Gas Limited	0.54
Siemens Limited	0.51
Sterlite Technologies Limited	0.50
Chambal Fertilisers N Chemicals Limited	0.49
Tech Mahindra Limited	0.49
Dr Reddy Laboratories	0.47
Kalpataru Power Transmission Limited	0.40
NTPC Limited	0.40
Bajaj Finance Limited	0.39
	0.39
Sonata Software Limited	
Sonata Software Limited GAIL (India) Limited	0.25
GAIL (India) Limited	0.25
GAIL (India) Limited 6% Zee Entertainment Enterprises Ltd Cum Red Non Con Pref Share	0.03
GAIL (India) Limited 6% Zee Entertainment Enterprises Ltd Cum Red Non Con Pref Share MMI, Deposits, CBLO & Others	0.03 5.36
GAIL (India) Limited 6% Zee Entertainment Enterprises Ltd Cum Red Non Con Pref Share	0.03

Magnifier Fund

0.85

1.38

Reliance Liquid Fund-Growth Option
UTI- Liquid Fund-Cash Plan-Inst Growth

Cash & Cash Equivalent

Government Securities	9.99
182 Days DTBILL (MD 08/03/2019)	7.14
364 Days TBILL (MD 18/07/2019)	1.86
182 Days TBILL (MD 17/01/2019)	0.96
5.64% GOI (MD 02/01/2019)	0.02

Corporate Debt	2.37
8.80% RECI Ltd NCD (MD 06/10/2019)	0.97
7.085% LIC Housing Finance Ltd NCD Tr-348 Op-II	0.43
(MD 23/04/2019)	0.43
7.85% HDFC Ltd NCD (MD 21/06/2019)	0.29
7.60% HDFC Ltd NCD-Series R 014 (MD 26/06/2020)	0.19
9.63% Rural Electrification Corpn. Ltd. NCD	0.18
(MD 05/02/2019)	0.10
9.02% Rural Electrification Corpn. Ltd. NCD	0.10
(MD 18/06/2019)	0.10
National Housing Bank ZCB (MD 31/03/2019)	0.09
9.40% HDFC Ltd NCD (MD 26/08/2019) Put 26/08/2016	0.04
Series M -	0.04
9.51% LIC Housing Finance Ltd NCD (MD 24/07/2019)	0.03
8.70% Power Finance Corpn Ltd NCD (MD 15/01/2020)	0.02
8.60% Steel Authority Of India (MD 19/11/2019)	0.02
8.12% ONGC Mangalore Petrochemicals Limited NCD	0.01
(MD 10/06/2019)	0.01
	-0.40

Equity	78.13
HDFC Bank Limited	7.01
Reliance Industries Limited	6.00
ICICI Bank Limited	5.01
ITC Limited	4.74
Housing Development Finance Corporation	4.58
Infosys Limited	4.19
Larsen & Toubro Limited	3.81
Tata Consultancy Services Limited	3.49
Mahindra & Mahindra Limited	2.48
Axis Bank Limited	2.13
State Bank of India	2.10
Hindustan Unilever Limited	2.08
Dr Reddy Laboratories	1.51
Kotak Mahindra Bank Limited	1.50
Maruti Suzuki India Limited	1.48
Ambuja Cements Limited	1.40

Asian Paints Limited	1.36
Sun Pharmaceuticals Industries Limited	1.34
GAIL (India) Limited	1.31
NTPC Limited	1.28
GE Power India Limited	1.10
Marico Limited	1.03
Mphasis Limited	1.00
Zee Entertainment Enterprises Limited	0.96
ACC Limited	0.96
Container Corporation Of India Limited	0.95
Tech Mahindra Limited	0.95
Petronet LNG Limited	0.94
MRF Limited	0.87
Welspun India Limited	0.86
Delta Corp Limited	0.85
Sun Tv Network Limited	0.83
Grasim Industries Limited	0.78
Future Retail Limited	0.74
Bajaj Finance Limited	0.71
Ujjivan Financial Services Limited	0.70
Tata Chemicals Limited	0.67
Sunteck Realty Limited	0.66
Kalpataru Power Transmission Limited	0.64
Welspun Corp Limited	0.57
Indian Hotels Co. Limited	0.50
Cyient Limited	0.47
Sterlite Technologies Limited	0.45
Tata Power Company Limited	0.44
Mahindra Logistics Limited	0.33
Majesco Limited	0.28
6% Zee Entertainment Enterprises Ltd Cum Red Non Con Pref Share	0.07
Tata Steel Ltd Partly Paid Shares	0.01
Tata Steet Eta Fartiy Fala Shales	0.01

MMI, Deposits, CBLO & Others	9.52
R*Shares Bank Bees	4.29
Trep - 01 Jan 2019	2.01
Aditya Birla Sun Life Liquid Fund - Growth	0.97
Reliance Industries Ltd CP (MD 01/03/2019)	0.86
GRUH Finance Ltd. CP (MD 18/03/2019)	0.85
UTI- Liquid Fund-Cash Plan-Inst Growth	0.48
Cash & Cash Equivalent	0.06

Maximiser Fund

Equity	94.32
HDFC Bank Limited	8.12
Reliance Industries Limited	7.01
Infosys Limited	4.93
ITC Limited	4.92
ICICI Bank Limited	4.58
Larsen & Toubro Limited	4.52
Housing Development Finance Corporation	3.94
Mahindra & Mahindra Limited	3.47
Tata Consultancy Services Limited	3.25
Axis Bank Limited	2.77
Hindustan Unilever Limited	1.94
Zee Entertainment Enterprises Limited	1.84
Kotak Mahindra Bank Limited	1.80
Ambuja Cements Limited	1.57
Asian Paints Limited	1.50
GE Power India Limited	1.42
Sun Pharmaceuticals Industries Limited	1.40
Nestle India Limited	1.36
Jltratech Cement Limited	1.31
Maruti Suzuki India Limited	1.24
Tech Mahindra Limited	1.23
ACC Limited	1.18
State Bank of India	1.15
Indian Hotels Co. Limited	1.13
Shoppers Stop Limited	1.13
Thermax Limited	1.13
Divis Laboratories Limited	1.10
Sanofi India Limited	1.10
Marico Limited	1.09
Dr Reddy Laboratories	1.08
Bajaj Finserv Limited	1.03
Tata Power Company Limited	1.00
Titan Company Limited	0.99
Kalpataru Power Transmission Limited	0.97

NTPC Limited	0.96
Engineers India Limited	0.96
Sun Tv Network Limited	0.95
Cipla Limited FV 2	0.90
Delta Corp Limited	0.85
GAIL (India) Limited	0.84
Dabur India Limited	0.83
Future Retail Limited	0.78
United Breweries Limited	0.78
Tata Chemicals Limited	0.74
Chambal Fertilisers N Chemicals Limited	0.74
Mahindra N Mahindra Financial Services Limited	0.72
ITD Cementation India Limited	0.71
Mahindra Logistics Limited	0.65
Majesco Limited	0.63
Blue Star Limited	0.61
Ujjivan Financial Services Limited	0.61
Persistent Systems Limited	0.59
Mphasis Limited	0.55
Cyient Limited	0.52
Crompton Greaves Consumer Electricals Limited	0.51
CESC Limited	0.50
6% Zee Entertainment Enterprises Ltd Cum Red Non Con	0.10
Pref Share	
RP SG Retail Limited	0.07
RP SG Business Process Services Limited	0.04
MMI, Deposits, CBLO & Others	5.68
R*Shares Bank Bees	4.67
Trep - 01 Jan 2019	0.49
Aditya Birla Sun Life Liquid Fund - Growth	0.27
UTI- Liquid Fund-Cash Plan-Inst Growth	0.27
Cash & Cash Equivalent	-0.03

Maximiser Guaranteed Fund

Equity	97.29
HDFC Bank Limited	9.02
Reliance Industries Limited	8.05
ITC Limited	5.85
Sun Tv Network Limited	5.25
ICICI Bank Limited	4.60
Larsen & Toubro Limited	4.54
Infosys Limited	4.27
Housing Development Finance Corporation	4.00
Mahindra & Mahindra Limited	3.89
Ultratech Cement Limited	2.49
Maruti Suzuki India Limited	2.47
Axis Bank Limited	2.41
Tata Consultancy Services Limited	2.37
Kotak Mahindra Bank Limited	2.35
Hindustan Unilever Limited	2.29
Ambuja Cements Limited	2.29
Nestle India Limited	2.23
State Bank of India	2.13
GAIL (India) Limited	1.79
Asian Paints Limited	1.55
Sun Pharmaceuticals Industries Limited	1.53
Dabur India Limited	1.43
ACC Limited	1.41
Zee Entertainment Enterprises Limited	1.37
Engineers India Limited	1.26
Mahindra Logistics Limited	1.26
GE Power India Limited	1.25
KEC International Limited	1.16
Cipla Limited FV 2	1.14
Sterlite Technologies Limited	1.14
Grasim Industries Limited	1.10
Marico Limited	1.08
Indian Oil Corporation Limited	1.07
Future Retail Limited	0.99
Indian Hotels Co. Limited	0.99
Aurobindo Pharma Limited	0.96
Tata Chemicals Limited	0.90
Dr Reddy Laboratories	0.88
Chambal Fertilisers N Chemicals Limited	0.82
Blue Star Limited	0.76
ITD Cementation India Limited	0.53
Ujjivan Financial Services Limited	0.40

MMI, Deposits, CBLO & Others	2.71
Trep - 01 Jan 2019	2.62
Cash & Cash Equivalent	0.10
Super 20 Fund	
Equity	94.35
HDFC Bank Limited	9.62
Reliance Industries Limited	9.04
ITC Limited	6.97
Infosys Limited	6.80
Larsen & Toubro Limited	6.69
ICICI Bank Limited	6.55
Mahindra & Mahindra Limited	5.05
Tata Consultancy Services Limited	4.66
Ultratech Cement Limited	4.25
Ambuja Cements Limited	4.02
Housing Development Finance Corporation	4.00
Nestle India Limited	3.84
Hindustan Unilever Limited	3.60
Titan Company Limited	3.57
Sun Pharmaceuticals Industries Limited	3.07
Zee Entertainment Enterprises Limited	2.81
Axis Bank Limited	2.60
Tech Mahindra Limited	2.59
Cipla Limited FV 2	2.44
Kotak Mahindra Bank Limited	2.18
MMI, Deposits, CBLO & Others	5.65
R*Shares Bank Bees	4.94

0.68

0.06

-0.03

Trep - 01 Jan 2019

HDFC Liquid Fund-Growth

Cash & Cash Equivalent

Multiplier Fund	
Equity	94.88
Majesco Limited	2.98
Crompton Greaves Consumer Electricals Limited	2.98
Delta Corp Limited	2.84
Future Retail Limited	2.71
City Union Bank	2.64
Zee Entertainment Enterprises Limited	2.55
Container Corporation Of India Limited	2.46
Sterlite Technologies Limited	2.44
ICICI Bank Limited	2.32
Exide Industries Limited	2.30
Tech Mahindra Limited	2.19
AU Small Finance Bank Limited	2.08
Indian Hotels Co. Limited	2.07
Bajaj Finserv Limited	2.04
Marico Limited	2.04
Sun Tv Network Limited	2.03
Bajaj Finance Limited	1.99
Mahindra N Mahindra Financial Services Limited	1.98
Nestle India Limited	1.93
ITC Limited	1.90
Voltas Limited	1.90
Dcb Bank Limited	1.87
ACC Limited	1.83
Tata Chemicals Limited	1.82
MRF Limited	1.82
Tata Power Company Limited	1.82
Petronet LNG Limited	1.81
GE Power India Limited	1.77
HG Infra Engineering Ltd	1.76
Kalpataru Power Transmission Limited	1.75
Indraprastha Gas Limited	1.74
GAIL (India) Limited	1.70
Punjab National Bank	1.52
RBL Bank Limited	1.51
Mahindra Logistics Limited	1.50
Biocon Limited	1.49
KPIT Technologies Limited	1.49
Fine Organics Ltd	1.48
Persistent Systems Limited	1.39
ABB India Limited	1.37
KNR Constructions Limited	1.32
Cyient Limited	1.28
Sonata Software Limited	1.20

Ambuja Cements Limited	1.03
State Bank of India	0.99
Eicher Motors Limited	0.98
Sanofi India Limited	0.95
Rallis India Limited	0.94
Divis Laboratories Limited	0.94
Dr Reddy Laboratories	0.92
Cadila Healthcare Limited	0.91
Welspun Corp Limited	0.78
NMDC Limited	0.77
Sunteck Realty Limited	0.67
Aavas Financiers Limited	0.64
AIA Engineering Limited	0.42
Union Bank Of India Limited	0.35

MMI, Deposits, CBLO & Others	5.12
Aditya Birla Sun Life Liquid Fund - Growth	2.56
Trep - 01 Jan 2019	1.47
Reliance Liquid Fund-Growth Option	0.62
UTI- Liquid Fund-Cash Plan-Inst Growth	0.43
Cash & Cash Equivalent	0.04

Pure	Equity	Fund

Equity	90.59
Reliance Industries Limited	6.91
Larsen & Toubro Limited	4.68
Marico Limited	3.25
Mahindra & Mahindra Limited	3.17
Ultratech Cement Limited	3.06
Hindustan Unilever Limited	3.06
Crompton Greaves Consumer Electricals Limited	2.93
Asian Paints Limited	2.90
Nestle India Limited	2.89
Rallis India Limited	2.82
Ambuja Cements Limited	2.70
Future Retail Limited	2.64
Kalpataru Power Transmission Limited	2.43
Tata Chemicals Limited	2.27
Petronet LNG Limited	2.24
ACC Limited	2.10
Titan Company Limited	2.01
Mahanagar Gas Limited	1.98
Maruti Suzuki India Limited	1.92
Coal India Limited	1.92
Blue Star Limited	1.87
Cyient Limited	1.85
HG Infra Engineering Ltd	1.81
Dabur India Limited	1.77
Container Corporation Of India Limited	1.75
Divis Laboratories Limited	1.73
Majesco Limited	1.70
MRF Limited	1.68
Sun Pharmaceuticals Industries Limited	1.52
Sonata Software Limited	1.50
Colgate Palmolive India Limited	1.50
Sanofi India Limited	1.44
Tech Mahindra Limited	1.44
Persistent Systems Limited	1.42
Britannia Industries Limited	1.38
GE Power India Limited	1.31
Orient Electric Limited	1.30
Dr Reddy Laboratories	1.28
AIA Engineering Limited	1.15
Siemens Limited	1.02
Thermax Limited	0.99
KNR Constructions Limited	0.82
GAIL (India) Limited	0.49
100 D 11 CD 0 0 01	

MMI, Deposits, CBLO & Others	9.41
Trep - 01 Jan 2019	6.52
UTI - Liquid Fund-Cash Plan-Inst Growth	0.95
Reliance Liquid Fund-Growth Option	0.95
HDFC Liquid Fund-Growth	0.95
Cash & Cash Equivalent	0.03

Value & Momentum Fund

Government Securities	6.27
182 Days DTBILL (MD 08/03/2019)	6.27

Equity	85.90
Karnataka Bank Limited	5.10
PTC India Limited	4.87
BSE Limited	4.71
NTPC Limited	4.67
Oracle Financial Services Software Limited	4.54
Hindustan Petroleum Corporation Limited FV10	4.53
Bajaj Corp Limited	4.31
Tata Chemicals Limited	3.96
Bharti Infratel Limited	3.93
Infosys Limited	3.86
National Aluminium Company Limited	3.49
Care Ratings Limited	3.49
Indian Oil Corporation Limited	3.48
Greaves Cotton Limited	3.20
NLC India Limited	2.81
Engineers India Limited	2.55
Coal India Limited	2.47
Vedanta Limited	2.46
Oil And Natural Gas Corporation Limited	2.39
Petronet LNG Limited	2.04
Bharat Heavy Electricals Limited	2.02
Reliance Nippon Life Assets Management Ltd	2.00
Indiabulls Housing Finance Limited	1.98
Cochin Shipyard Limited	1.89
Castrol India Limited	1.82
NMDC Limited	1.66
Gujarat Mineral Development Corporation Limited	0.74
Gandhi Special Tubes Limited	0.64
Sonata Software Limited	0.29
MMI, Deposits, CBLO & Others	7.82
Trop. 01 lan 2010	2 20

MMI, Deposits, CBLO & Others	7.82
Trep - 01 Jan 2019	3.29
Aditya Birla Sun Life Liquid Fund - Growth	3.23
Reliance Liquid Fund-Growth Option	0.64
HDFC Liquid Fund-Growth	0.61
Cash & Cash Equivalent	0.05

Capped Nifty Index Fund

Equity	98.02
Reliance Industries Limited	8.50
ITC Limited	7.56
HDFC Bank Limited	6.53
Larsen & Toubro Limited	5.56
Infosys Limited	5.53
Housing Development Finance Corporation	4.62
Tata Consultancy Services Limited	4.54
Hindustan Unilever Limited	4.08
ICICI Bank Limited	3.36
Maruti Suzuki India Limited	3.11
Kotak Mahindra Bank Limited	2.41
Mahindra & Mahindra Limited	2.35
Asian Paints Limited	1.94
Axis Bank Limited	1.60
State Bank of India	1.58
Sun Pharmaceuticals Industries Limited	1.49
NTPC Limited	1.46
Power Grid Corporation Of India Limited	1.43
Oil And Natural Gas Corporation Limited	1.33
Ultratech Cement Limited	1.31
Bharti Airtel Limited	1.29
Hero Motocorp Limited	1.26
Tata Steel Limited	1.23
HCL Technologies Limited	1.22
Titan Company Limited	1.22
IndusInd Bank Limited	1.18
Vedanta Limited	1.18
Bajaj Auto Limited	1.16
Hindalco Industries Limited	1.04
Coal India Limited	1.03
Tech Mahindra Limited	1.02
GAIL (India) Limited	1.02
Tata Motors Limited	1.00
Jsw Steels Limited	1.00
Dr Reddy Laboratories	0.99
Eicher Motors Limited	0.99
Bajaj Finance Limited	0.96
Adani Ports And Special Economic Zone Limited	0.96

Yes Bank Limited Indiabulls Housing Finance Limited	0.59 0.55 0.51 0.43
Yes Bank Limited	0.55
- ; ;	0.55
Bajaj Finsery Limited	0.59
Hindustan Petroleum Corporation Limited FV10	
Bharti Infratel Limited	0.69
Cipla Limited FV 2	0.83
Zee Entertainment Enterprises Limited	0.83
Wipro Limited	0.84
UPL Limited	0.87
Bharat Petroleum Corporation Limited	0.89
Indian Oil Corporation Limited	0.92

MMI, Deposits, CBLO & Others	1.98
Trep - 01 Jan 2019	1.97
Cash & Cash Equivalent	0.01

Asset Allocation Fund

Government Securities	44.85
7.17% GOI 2028 (MD 08/01/2028)	17.82
6.68% GOI 2031 (MD 17/09/2031)	8.21
8.17% GOI 2044 (MD 01/12/2044)	4.71
9.16% State Developement -Rajasthan 2028 SPL SDL (MD 18/10/2	4.69
8.40% GOI 2024 (MD 28/07/2024)	4.62
6.35%GOI 2020 (MD 2/01/2020)	2.80
8.24% GOI 2033 (MD 10/11/2033)	1.03
8.28% GOI (MD 15/02/2032)	0.78
7.88% GOI 2030 (MD 19/03/2030)	0.18
Corporate Debt	33.07

8.51% NABARD NCD GOI (MD 19/12/2033) Series LTIF 3C	8.87
8.70% Power Grid Corporation NCD (MD 15/07/2028) [C]	4.49
7.89% Can Fin Homes Ltd. NCD MD (18/05/2022) Series 6	4.36
7.69% BPCL Ltd NCD (MD 16/01/2023)-2018-Series I	3.46
7.99% Tata Motors Fin Ltd NCD. Zero Coupon	3.01
(7.99% XIRR) NCD	3.01
9.475% Aditya Birla Finance Ltd NCD G-8	2.74
(MD 18/03/2022)	2.74
8.05% Repco Home Finance Ltd NCD Series 4	1.74
(MD 03/08/2020)	1.74
8.40% Power Grid Corporation NCD (MD 27/05/2030) [L]	1.06
LIC Housing Finance Ltd. ZCB Opt-1 (MD 25/03/2021)	0.94
8.40% Nuclear Power Corp Of India Ltd (B)	0.89
(MD 28/11/2026) Se	0.09
8.45% HDFC Ltd. NCD MD (18/05/2026) (Series P - 012)	0.88
8.32% Power Grid Corporation Of India Ltd NCD	0.44
(MD 23/12/2030)	0.44
9.15% Export Import Bank Of India NCD (MD 05/09/2022)	0.18
	1

3.13 /0 Export Import Barin of Iriala Neb (Nib 03/03/2022)	0.10
Equity	17.02
HDFC Bank Limited	1.86
Reliance Industries Limited	1.36
ICICI Bank Limited	1.00
ITC Limited	0.91
Housing Development Finance Corporation	0.88
Infosys Limited	0.86
Tata Consultancy Services Limited	0.75
Crompton Greaves Consumer Electricals Limited	0.63
Mahindra & Mahindra Limited	0.62
Larsen & Toubro Limited	0.61
Axis Bank Limited	0.49
Delta Corp Limited	0.44
Colgate Palmolive India Limited	0.44
Hindustan Unilever Limited	0.43
State Bank of India	0.41
Mahanagar Gas Limited	0.39
Asian Paints Limited	0.39
Marico Limited	0.37
Kotak Mahindra Bank Limited	0.35
Maruti Suzuki India Limited	0.34
Bajaj Finserv Limited	0.34
Ambuja Cements Limited	0.32
Nestle India Limited	0.31
Bajaj Finance Limited	0.31
Zee Entertainment Enterprises Limited	0.31
Sonata Software Limited	0.31
Cyient Limited	0.29
ACC Limited	0.27
Sun Pharmaceuticals Industries Limited	0.26
Dr Reddy Laboratories	0.26
Majesco Limited	0.24

Divis Laboratories Limited	0.17
GAIL (India) Limited	0.10
MMI, Deposits, CBLO & Others	5.06
Reliance Liquid Fund-Growth Option	1.23
HDFC Liquid Fund-Growth	0.92
Trep - 01 Jan 2019	0.48
Aditya Birla Sun Life Liquid Fund - Growth	0.38
Cash & Cash Equivalent	2.06

Platinum Plus 2 Fund	
Government Securities	20.05
91 Days DTBILL (MD 18/01/2019)	19.66
364 Days TBL (MD 03-01-2019)	0.39
Corporate Debt	16.55
7.57% Ultratech Cement Ltd NCD (MD 13/08/2019)	3.92
9.65% HDFC Ltd NCD (MD 19/01/2019)	2.09
9.63% LIC Housing Finance Ltd NCD (MD 22/01/2019)	1.97
8.85% Axis Finance Limited (MD 29/01/19)	1.97
9.15% Larsen & Toubro Ltd NCD (MD 05/01/2019)	1.46
9.25% Power Grid Corporation NCD (MD 26/12/2020)	1.20
NABARD ZCB (MD 31/03/2019)	0.75
9.63% Rural Electrification Corpn. Ltd. NCD	0.75
(MD 05/02/2019)	
7.93% Power Grid Corporation NCD (MD 20/05/2019) [C]	0.67
NABARD ZCB (MD 01/03/2019)	0.65
8.03% Kotak Mahindra Prime Ltd NCD S-2	0.59
(MD 14/02/2019)	
7.54% GRUH Finance Ltd NCD (MD 15/03/19) F-011	0.20
NABARD ZCB (MD 01/02/2019)	0.20
9.40% HDFC Ltd NCD (MD 26/08/2019)	0.12
Put 26/08/2016 Series M -	
Equity	0.10
6% Zee Entertainment Enterprises Ltd Cum Red Non Con	0.10
Pref Share	5.10
MMI, Deposits, CBLO & Others	63.30

44.55

5.85 0.79

Trep - 01 Jan 2019

Reliance Industries Ltd CP (MD 25/02/2019)

UTI- Liquid Fund-Cash Plan-Inst Growth

one Elquiu i unu-casiri tan-inst orowai	0.73
HDFC Liquid Fund-Growth	0.79
Reliance Liquid Fund-Growth Option	0.79
Cash & Cash Equivalent	10.5
Platinum Plus 3 Fund	
Government Securities	32.4
182 Days DTBILL (MD 16/05/2019)	10.5
364 Days DTBILL (MD 06/06/2019)	7.33
364 Days TBILL (MD 23/05/2019)	5.26
182 Days DTBILL (MD 08/03/2019)	4.27
6.90% GOI (MD 13/07/2019)	3.44
364 Days TBILL (MD 07/03/2019)	1.07
5.64% GOI (MD 02/01/2019)	0.28
7.80% GOI (MD 03/05/2020)	0.20
6.05% GOI (MD 02/02/2019)	0.10
Corporate Debt	43.1
National Housing Bank ZCB (MD 31/03/2019)	5.08
8.97% LIC Housing Finance Ltd. NCD (MD 29/10/2019)	3.26
Put (28/1)	
8.65% NTPC Ltd NCD (MD 04/02/2019)	3.24
7.57% Ultratech Cement Ltd NCD (MD 13/08/2019)	3.22
NABARD ZCB (MD 01/02/2019)	2.87
9.39% Power Finance Corporation Ltd NCD	2.39
(MD 27/08/2019) 8.85% Power Grid Corpn. Of India Ltd. NCD	
·	2.17
(MD 19/10/2019) 8.60% IRFC Ltd NCD (MD 11/06/2019)	2.16
8.76% Power Finance Corpn. Ltd. NCD (MD 07/11/2019)	1.95
9.44% LIC Housing Finance Ltd NCD (MD 30/08/2019)	1.85
9.35% Power Grid NCD MD (29/08/2019)	1.74
NABARD ZCB (MD 31/03/2019)	1.7
7.54% GRUH Finance Ltd NCD (MD 15/03/19) F-011	1.40
8.65% HDB Financial Services Limited NCD	1.40
(MD 12/02/2019)	1.08
8.19% IRFC NCD (MD 27/04/2019)	1.08
9.63% Rural Electrification Corpn. Ltd. NCD	
(MD 05/02/2019)	1.04

NABARD ZCB (MD 01/03/2019)	0.72
7.93% Power Grid Corporation NCD (MD 20/05/2019) [C]	0.71
9.51% LIC Housing Finance Ltd NCD (MD 24/07/2019)	0.65
9.13% Cholamandalam Investment And Finance Co. Ltd.	0.65
NCD (MD 31/05/2019)	0.03
9.30% Power Grid Corpn. Of India Ltd. NCD	0.54
(MD 28/06/2019)	0.0 .
9.00% Indiabulls Housing Finance Ltd NCD	0.54
(MD 21/06/2019)	0.51
8.64% Power Grid NCD MD (08/07/2019)	0.54
8.68% Grasim Industries Ltd. NCD (MD 02/02/2020)	0.46
9.95% State Bank of India NCD (MD 16/03/2026)	0.45
Call 16/03/202 9.20% Cholamandalam Invt And Fin Co Ltd NCD	
(MD 04/04/2019)	0.43
8.40% Power Grid Corporation NCD (MD 27/05/2019) [A]	0.43
9.25% Power Grid Corporation NCD (MD 26/12/2019)	0.43
9.15% Larsen & Toubro Ltd NCD (MD 05/01/2019)	0.33
8.36% Power Finance Corpn. Ltd. NCD (MD 04/09/2020) 9.45% State Bank of India NCD (MD 16/03/2026)	0.15
Call 16/03/2026	0.02
9.32% Power Finance Corporation Ltd (MD 17/09/2019)	0.02
9.40% HDFC Ltd NCD (MD 26/08/2019) Put 26/08/2016	0.02
Series M -	0.02
Series IVI -	
Equity	0.11
6% Zee Entertainment Enterprises Ltd Cum Red Non Con	0.11
Pref Share	0.11

FIEL SHALE	
MMI, Deposits, CBLO & Others	24.27
Trep - 01 Jan 2019	7.70
SIDBI Bank CD (MD 18/06/2019)	5.21
9.00% Corp Bank FD QTR Comp (MD 15/05/2019) (F.V. 5Cr)	2.16
Can Fin Homes Ltd CP (MD 31/10/2019)	2.01
HDFC Bank Limited CD (MD 08/03/2019)	1.07
Reliance Liquid Fund-Growth Option	0.87
UTI- Liquid Fund-Cash Plan-Inst Growth	0.86
HDFC Liquid Fund-Growth	0.43
Fullerton India Credit Co. Ltd. CP (MD 03/05/2019)	0.32
9.75% State Bank Of Bikaner FD QTR Comp (MD 17/09/2019)	0.01
Cash & Cash Equivalent	3.65
Platinum Plus 4 Fund	

Government Securities

6.84

6.77

1.32

364 Days DTBILL (MD 06/09/2019)

364 Days DTBILL (MD 31/10/2019)

	364 Days TBILL (MD 13/09/2019)	2.74
	8.19% GOI 2020 (MD 16/01/2020)	1.46
	Corporate Debt	43.41
	9.32% Power Finance Corporation Ltd (MD 17/09/2019)	5.66
	9.05% Petronet LNG Ltd NCD (MD 28/10/2019)	5.48
	9.40% HDFC Ltd NCD (MD 26/08/2019) Put 26/08/2016	4.36
	Series M - 8.93% Power Grid Corporation Of India Ltd NCD	
	(MD 20/10/2019)	4.33
	8.68% Grasim Industries Ltd. NCD (MD 02/02/2020)	3.55
	9.04% Rural Electrification Corpn. Ltd. NCD (MD 12/10/2019)	3.09
	8.37% NABARD NCD (MD 22/06/2020) 16C	2.88
	6.91% NHPC Ltd NCD (MD 15/09/2019) W1	2.85
	8.68% LIC Housing Finance Ltd. NCD (MD 30/03/2020)	2.60
	8.49% NHPC Ltd NCD (MD 26/11/2019) (SR S1)	1.44
	7.40% GRUH Finance Ltd NCD (MD 30/09/20) F-010	1.42
	8.80% Larsen & Toubro Ltd NCD (MD 13/04/2020)	1.18
	9.15% Larsen & Toubro Ltd NCD (MD 05/01/2019)	1.12
	9.39% Power Finance Corporation Ltd NCD (MD 27/08/2019)	0.87
	9.95% State Bank of India NCD (MD 16/03/2026) Call 16/03/2026	0.59
	9.20% Power Grid Corpn. Of India Ltd. NCD (MD 12/03/2020)	0.58
	8.64% IRFC NCD (MD 17/05/2021) (Series 52 B)	0.52
	8.85% NHPC Ltd NCD (MD 11/02/2019) (SR R2)	0.40
	8.70% Power Finance Corpn Ltd NCD (MD 15/01/2020)	0.29
i	8.96% Power Finance Corporation Ltd NCD	
	(MD 21/10/2019)	0.20
	Equity	14.49
	HDFC Bank Limited	1.32

	Housing Development Finance Corporation	1.11
	ICICI Bank Limited	1.08
	ITC Limited	0.94
	Infosys Limited	0.72
	Tata Consultancy Services Limited	0.71
	Dr Reddy Laboratories	0.70
	Hindustan Unilever Limited	0.59
	Larsen & Toubro Limited	0.51
	Asian Paints Limited	0.50
	State Bank of India	0.48
	Mahindra & Mahindra Limited	0.47
	Ambuja Cements Limited	0.40
	Kotak Mahindra Bank Limited	0.38
	NTPC Limited	0.38
	Sun Pharmaceuticals Industries Limited	0.33
	IndusInd Bank Limited	0.31
	Axis Bank Limited	0.30
	GAIL (India) Limited	0.29
	Bharti Airtel Limited	0.29
	Lakshmi Vilas Bank Limited	0.28
	Maruti Suzuki India Limited	0.27
	Bajaj Finance Limited	0.19
	Bajaj Auto Limited	0.15
	Grasim Industries Limited	0.14
	Oil And Natural Gas Corporation Limited	0.13
	6% Zee Entertainment Enterprises Ltd Cum Red Non Con	0.12
	Pref Share	0.12
_	Lupin Limited	0.07
	MMI, Deposits, CBLO & Others	24.30
	Trep - 01 Jan 2019	4.27
	Evport Import Papir Of India CD (MD 19/11/2010)	4.02

mmi, Deposits, CBLO & Others	24.30
Trep - 01 Jan 2019	4.27
Export Import Bank Of India CD (MD 18/11/2019)	4.02
Can Fin Homes Ltd CP (MD 31/10/2019)	4.01
9.00% Corp Bank FD QTR Comp (MD 17/09/2019)	1 / /
(F.V. 5Cr)	1.44
UTI- Liquid Fund-Cash Plan-Inst Growth	0.87
HDFC Liquid Fund-Growth	0.86
Reliance Liquid Fund-Growth Option	0.86
Cash & Cash Equivalent	7.97
Plating Booking Food	
Platinum Premier Fund	

5.84 2.64
2 64
2.04
1.53
1.07
0.49

I	Corporate Debt	39.62
	HDFC Ltd. ZCB (MD 15/01/2020) Series N-003	6.57
	8.18% NABARD NCD (MD 10/02/2020)	5.85
	8.37% NABARD NCD (MD 22/06/2020) 16C	4.03
	8.68% Grasim Industries Ltd. NCD (MD 02/02/2020)	3.88
	8.68% LIC Housing Finance Ltd. NCD (MD 30/03/2020)	3.62
	8.65% Larsen & Tubro Ltd. Reset 8.95% (MD 26/05/2020)	3.54
	7.93% Power Grid Corporation NCD (MD 20/05/2020) [D]	3.50
	9.30% Power Grid Corpn. Of India Ltd. NCD (MD 28/06/2020)	2.37
	Rural Electrification Corpn Ltd ZCB (MD 15/12/2020)	1.38
	8.78% NTPC Ltd NCD (MD 09/03/2020)	1.18
	8.55% IRFC NCD (MD 03/02/2020)	1.18
	8.75% Reliance Industries Ltd NCD (MD 07/05/2020)	0.94
	8.50% Indiabulls Housing Finance Ltd NCD Sr I-010 (MD 27/03/2020)	0.94
	8.95% Bajaj Finance Limited NCD (MD 10/04/2020)	0.47
	8.49% NTPC Ltd Bonus NCD Part Redemption MD (25/03/2025) (FV)	0.15
I	Equity	25.24

Equity	25.24
Reliance Industries Limited	2.44
HDFC Bank Limited	2.37
Housing Development Finance Corporation	1.99
ICICI Bank Limited	1.94
ITC Limited	1.68
Infosys Limited	1.35
Tata Consultancy Services Limited	1.28
State Bank of India	1.06
Larsen & Toubro Limited	0.92
Hindustan Unilever Limited	0.87
Mahindra & Mahindra Limited	0.84

Reliance Industries Limited

Asian Paints Limited	0.82
Ambuja Cements Limited	0.71
Kotak Mahindra Bank Limited	0.69
Dr Reddy Laboratories	0.65
GAIL (India) Limited	0.60
NTPC Limited	0.58
Bharti Airtel Limited	0.52
Sun Pharmaceuticals Industries Limited	0.51
Grasim Industries Limited	0.49
Maruti Suzuki India Limited	0.49
Lakshmi Vilas Bank Limited	0.49
Axis Bank Limited	0.44
IndusInd Bank Limited	0.37
Bajaj Finance Limited	0.36
Bajaj Auto Limited	0.27
Oil And Natural Gas Corporation Limited	0.24
6% Zee Entertainment Enterprises Ltd Cum Red Non Con	0.17
Pref Share	
Lupin Limited	0.12
MMI, Deposits, CBLO & Others	23.57
Trep - 01 Jan 2019	9.53
9.00% Corp Bank FD QTR Comp (MD 12/02/2020)	3.51
(F.V. 5Cr)	
Export Import Bank Of India CD (MD 18/11/2019)	1.97
UTI - Liquid Fund-Cash Plan-Inst Growth	1.64
Reliance Liquid Fund-Growth Option	1.64
HDFC Liquid Fund-Growth	1.64
Cash & Cash Equivalent	3.63

Platinum Advantage Fund

Government Securities	20.39
8.12% GOI 2020 (MD 10/12/2020)	12.74
8.27% GOI 2020 (MD 09/06/2020)	4.41
7.80% GOI (MD 03/05/2020)	1.65
8.43% State Developement -Kerala 2020	0.80
(MD 10/11/2020)	0.60
8.42% State Developement -Andhra Pradesh 2020	0.80
(MD 25/08/2020)	0.00
Corporate Debt	49.80
8.85% Power Grid Corpn. Of India Ltd. NCD	
(MD 19/10/2020)	4.17
8.93% Power Grid Corporation Of India Ltd NCD	3.97
(MD 20/10/2020)	3.97
8.78% Power Finance Corpn. Ltd. NCD (MD 15/11/2020)	3.96
8.67% LIC Housing Finance Ltd. NCD (MD 26/08/2020)	3.95
8.40% Larsen & Toubro Ltd NCD (MD 24/09/2020)	3.94
6.98% NABARD NCD (MD 30/09/2020) 18G	3.85
Rural Electrification Corpn Ltd ZCB (MD 15/12/2020)	3.66
8.35% LIC Housing Finance Ltd. NCD (MD 23/10/2020)	3.46
7.50% ICICI Home Finance Company Ltd NCD	2.11
(MD 26/06/2020)	3.11
8.88% LIC Housing Finance Ltd. NCD (MD 13/10/2020)	2.38
8.18% NTPC Ltd NCD (MD 31/12/2020)-Series 58	2.36
8.49% NHPC Ltd NCD (MD 26/11/2020) (SR S1)	2.05
8.80% Rural Electrification Corporation Limited NCD	1.59
(MD 25/10/2020)	1.59
6.95% Reliance Industries Ltd NCD (MD 14/12/2020)	1.54
HDFC Ltd. ZCB (MD 15/01/2020) Series N-003	1.10
7.68% Fullerton India Credit Co. Ltd. NCD	0.86
(MD 14/08/2020) SR	
8.95% HDFC Ltd. NCD MD (19/10/2020)	0.79
8.50% NHPC Ltd NCD SR-T STRRP B (MD 14/07/2020)	0.79
7.55% Tube Investments Of India Ltd NCD	0.78
(MD 20/02/2020)	0.70
7.17% Reliance Industries Ltd NCD PPD Series-D	0.30
(MD 08/11/2022)	0.25
8.37% NABARD NCD (MD 22/06/2020) 16C	0.25
9.15% Larsen & Toubro Ltd NCD (MD 05/01/2019)	0.17
9.20% Power Grid Corpn. Of India Ltd. NCD	0.16
(MD 12/03/2020) 8.80% Larsen & Toubro Ltd NCD (MD 13/04/2020)	0.16
8.49% NTPC Ltd Bonus NCD Part Redemption MD	0.16
(25/03/2025) (FV)	0.14
9.90 HDFC Ltd. NCD (MD 10/06/2021)	0.11
8.50% IRFC NCD (MD 22/06/2020)	0.11
8.36% Power Finance Corpn. Ltd. NCD (MD 04/09/2020)	0.11
8.75% Reliance Industries Ltd NCD (MD 07/05/2020)	
0.7 370 Netialice illudstries Ltd NCD (ND 07/05/2020)	0.03
Equity	21.66
Reliance Industries Limited	2.09

HDFC Bank Limited	2.03
Housing Development Finance Corporation	1.70
ICICI Bank Limited	1.66
ITC Limited	1.44
Infosys Limited	1.16
Tata Consultancy Services Limited	1.10
State Bank of India	0.90
Larsen & Toubro Limited	0.79
Hindustan Unilever Limited	0.75
Mahindra & Mahindra Limited	0.72
Asian Paints Limited	0.66
Ambuja Cements Limited	0.61
Kotak Mahindra Bank Limited	0.59
Dr Reddy Laboratories	0.53
GAIL (India) Limited	0.50
NTPC Limited	0.50
IndusInd Bank Limited	0.48
Bharti Airtel Limited	0.44
Sun Pharmaceuticals Industries Limited	0.43
Grasim Industries Limited	0.42
Maruti Suzuki India Limited	0.42
Lakshmi Vilas Bank Limited	0.42
Axis Bank Limited	0.37
Bajaj Finance Limited	0.31
Bajaj Auto Limited	0.23
Oil And Natural Gas Corporation Limited	0.20
Lupin Limited	0.10
6% Zee Entertainment Enterprises Ltd Cum Red Non Con	0.07
Pref Share	0.07
MMI, Deposits, CBLO & Others	8.16
Aditya Birla Sun Life Liquid Fund - Growth	3.46
Reliance Liquid Fund-Growth Option	1.58
UTI - Liquid Fund-Cash Plan-Inst Growth	1.42
T 011 2010	

0.57

1.13

0.08

Trep - 01 Jan 2019

Cash & Cash Equivalent

oovermient securities	7.50
7.80% GOI (MD 03/05/2020)	4.50
Corporate Debt	24.07
9.25% Power Grid Corporation NCD (MD 26/12/2019)	8.78
8.70% Power Finance Corpn Ltd NCD (MD 15/01/2020)	4.81
9.40% HDFC Ltd NCD (MD 26/08/2019) Put 26/08/2016	4.37
Series M -	4.37
8.76% Power Finance Corpn. Ltd. NCD (MD 07/11/2019)	3.93
8.37% NABARD NCD (MD 22/06/2020) 16C	2.18
Equity	19.39
Reliance Industries Limited	1.82
HDFC Bank Limited	1.77
ICICI Bank Limited	1.61
Housing Development Finance Corporation	1.48
ITC Limited	1.25
Infosys Limited	1.01
Tata Consultancy Services Limited	0.95
State Bank of India	0.79
Larsen & Toubro Limited	0.68
Hindustan Unilever Limited	0.67
Mahindra & Mahindra Limited	0.63
Asian Paints Limited	0.60
Lakshmi Vilas Bank Limited	0.56
Ambuja Cements Limited	0.53
Kotak Mahindra Bank Limited	0.52
Dr Reddy Laboratories	0.51
NTPC Limited	0.43
IndusInd Bank Limited	0.42
GAIL (India) Limited	0.40
Bharti Airtel Limited	0.39
Sun Pharmaceuticals Industries Limited	0.38
Grasim Industries Limited	0.37
Maruti Suzuki India Limited	0.36
Axis Bank Limited	0.32
Bajaj Finance Limited	0.28
Bajaj Auto Limited	0.21
Oil And Natural Gas Corporation Limited	0.18
6% Zee Entertainment Enterprises Ltd Cum Red Non Con	0.17
Pref Share	0.17

Titanium 1 Fund
Government Securities

MMI, Deposits, CBLO & Others	52.04
Trep - 01 Jan 2019	47.24
Export Import Bank Of India CD (MD 18/11/2019)	4.05
Cash & Cash Equivalent	0.74

Titanium 2 Fund	
Government Securities	20.20
8.27% GOI 2020 (MD 09/06/2020)	16.85
7.80% GOI (MD 03/05/2020)	3.35
Corporate Debt	14.95
8.49% NHPC Ltd NCD (MD 26/11/2020) (SR S1)	8.31
8.37% NABARD NCD (MD 22/06/2020) 16C	6.63

Equity	39.22
Reliance Industries Limited	3.75
HDFC Bank Limited	3.65
ICICI Bank Limited	3.31
Housing Development Finance Corporation	3.05
ITC Limited	2.58
Infosys Limited	2.08
Tata Consultancy Services Limited	1.96
State Bank of India	1.63
Larsen & Toubro Limited	1.41
Hindustan Unilever Limited	1.37
Mahindra & Mahindra Limited	1.30
Asian Paints Limited	1.23
Ambuja Cements Limited	1.10
Kotak Mahindra Bank Limited	1.07
Dr Reddy Laboratories	1.04
NTPC Limited	0.89
IndusInd Bank Limited	0.87
GAIL (India) Limited	0.83
Bharti Airtel Limited	0.80
Sun Pharmaceuticals Industries Limited	0.77
Grasim Industries Limited	0.75
Maruti Suzuki India Limited	0.74
Axis Bank Limited	0.67
Lakshmi Vilas Bank Limited	0.61
Bajaj Finance Limited	0.57
Bajaj Auto Limited	0.44
Oil And Natural Gas Corporation Limited	0.36
6% Zee Entertainment Enterprises Ltd Cum Red Non Con	0.19
Pref Share	
Lupin Limited	0.17
MMI, Deposits, CBLO & Others	25.63
Trep - 01 Jan 2019	25.09
Cach & Cach Equivalent	0.5%

Trep - 01 Jan 2019 Cash & Cash Equivalent	25.09 0.54
Casii & Casii Equivalent	0.34
Titanium 3 Fund	
Government Securities	11.3
8.27% GOI 2020 (MD 09/06/2020)	11.35
Corporate Debt	13.0
8.95% LIC Housing Finance Ltd NCD (MD 15/09/2020)	6.53
8.37% NABARD NCD (MD 22/06/2020) 16C	6.47
Equity	43.5
Reliance Industries Limited	4.25
HDFC Bank Limited	4.17
ICICI Bank Limited	3.62
Housing Development Finance Corporation	3.47
ITC Limited	2.93
Infosys Limited	2.35
Tata Consultancy Services Limited	2.21
State Bank of India	1.66
Larsen & Toubro Limited	1.61
Hindustan Unilever Limited	1.53
Mahindra & Mahindra Limited	1.48
Asian Paints Limited	1.36
Ambuja Cements Limited	1.24
Kotak Mahindra Bank Limited	1.19
Dr Reddy Laboratories	1.01
NTPC Limited	1.01
IndusInd Bank Limited	0.98
GAIL (India) Limited	0.94
Bharti Airtel Limited	0.91
Sun Pharmaceuticals Industries Limited	0.88

Pref Share

Lupin Limited

Grasim Industries Limited	0.86
Axis Bank Limited	0.76
Maruti Suzuki India Limited	0.72
Bajaj Finance Limited	0.60
Lakshmi Vilas Bank Limited	0.52
Bajaj Auto Limited	0.52
Oil And Natural Gas Corporation Limited	0.41
Lupin Limited	0.21
6% Zee Entertainment Enterprises Ltd Cum Red Non Con Pref Share	0.15

MMI, Deposits, CBLO & Others	32.10
Trep - 01 Jan 2019	31.50
Cash & Cash Equivalent	0.60

Foresight Fund - SP

7.80% GOI (MD 11/04/2021)	4.85
8.79% GOI 2021 (MD 08/11/2021)	2.66
8.66% State Developement -Andhra Pradesh 2021 (MD 06/07/2021)	1.58

Corporate Debt	53.08
9.36% Power Finance Corpn. Ltd. NCD (MD 01/08/2021)	7.90
8.54% NHPC Ltd NCD (MD 26/11/2021) (SR S2)	7.77
8.44% Rural Electrification Corpn. Ltd. NCD (MD 04/12/2021)	7.75
7.48% Benett Coleman & Co Ltd NCD (MD 26/04/2021)	7.59
8.93% Power Grid Corporation Of India Ltd NCD (MD 20/10/2021)	7.05
8.60% India Infradebt Ltd NCD (MD 08/01/2021) Series I	6.52
9.57% IRFC NCD (MD 31/05/2021)	4.78
9.15% Export Import Bank Of India NCD (MD 08/03/2021)	3.14
8.33% NTPC Ltd NCD (MD 24/02/2021)-Series 59	0.31
9.40% HDFC Ltd NCD (MD 26/08/2019) Put 26/08/2016 Series M -	0.16
8.49% NTPC Ltd Bonus NCD Part Redemption MD (25/03/2025) (FV)	0.11

Equity	26.70
Reliance Industries Limited	2.69
HDFC Bank Limited	2.68
Housing Development Finance Corporation	2.25
ICICI Bank Limited	2.20
ITC Limited	1.90
Infosys Limited	1.57
Tata Consultancy Services Limited	1.45
Larsen & Toubro Limited	1.04
Hindustan Unilever Limited	0.99
State Bank of India	0.98
Mahindra & Mahindra Limited	0.96
Ambuja Cements Limited	0.80
Kotak Mahindra Bank Limited	0.79
Asian Paints Limited	0.67
Maruti Suzuki India Limited	0.56
Dr Reddy Laboratories	0.55
NTPC Limited	0.51
IndusInd Bank Limited	0.51
GAIL (India) Limited	0.49
Sun Pharmaceuticals Industries Limited	0.46
Bharti Airtel Limited	0.44
Lakshmi Vilas Bank Limited	0.41
Bajaj Finance Limited	0.39
Axis Bank Limited	0.33
Bajaj Auto Limited	0.31
Grasim Industries Limited	0.29
Oil And Natural Gas Corporation Limited	0.27
Lupin Limited	0.13
6% Zee Entertainment Enterprises Ltd Cum Red Non Con Pref Share	0.11
MMI Deposite CRI 0 & Others	11 12

Prei Stidre	
MMI, Deposits, CBLO & Others	11.13
Trep - 01 Jan 2019	6.42
Aditya Birla Sun Life Liquid Fund - Growth	2.36
Cash & Cash Equivalent	2.36

Foresight Fund - FP	
Government Securities	13.78
8.12% GOI 2020 (MD 10/12/2020)	3.80
7.80% GOI (MD 11/04/2021)	2.92
8.79% GOI 2021 (MD 08/11/2021)	2.12

8.66% State Developement - Andhra Pradesh 2021	1.22
(MD 06/07/2021)	1.22
7.94% GOI Bond 24-05-2021	1.13
6.65% Fertiliser GOI Bond 2023 (MD 29/01/2023)	0.63
8.56% State Developement - Andhra Pradesh 2021 (MD 10/08/2021)	0.51
7.80% GOI (MD 03/05/2020)	0.35
9.95% Food Corporation Of India NCD (MD 07/03/2022)	0.26
10.25% GOI (MD 30/05/2021)	0.25
6.90% GOI (MD 13/07/2019)	0.12
8.20% GOI Oil SPL Bond 2023 (MD - 10/11/2023)	0.12
8.13% GOI (MD 21/09/2022)	0.07
6.05% GOI (MD 02/02/2019)	0.06
8.20% GOI (MD 15/02/2022)	0.06
8.27% GOI 2020 (MD 09/06/2020)	0.06
8.19% GOI 2020 (MD 16/01/2020)	0.05
5.64% GOI (MD 02/01/2019)	0.04
8.83% GOI 2023 (MD 25/11/2023)	0.02
8.35% GOI 2022 (M/D. 14.05.2022)	0.001
7.16% GOI 2023 (MD 20/05/2023)	0.0005
Corporate Debt	48.15
9.57% IRFC NCD (MD 31/05/2021)	4.40
8.33% NTPC Ltd NCD (MD 24/02/2021)-Series 59	2.48
7.48% Benett Coleman & Co Ltd NCD (MD 26/04/2021)	2.20

9.57% IRFC NCD (MD 31/05/2021)	4.40
8.33% NTPC Ltd NCD (MD 24/02/2021)-Series 59	2.48
7.48% Benett Coleman & Co Ltd NCD (MD 26/04/2021)	2.20
8.44% Rural Electrification Corpn. Ltd. NCD	2.00
(MD 04/12/2021)	2.00
8.55% Power Finance Corpn. Ltd. NCD (09/12/2021)	1.95
Series 124	
8.54% NHPC Ltd NCD (MD 26/11/2021) (SR S2)	1.75
9.75% Larsen & Toubro Ltd NCD (MD 11/04/2022)	1.29
Stepup Forrati 8.38608% Indiabulls Housing Finance Ltd	
NCD(15/03/2020) SI-017	1.25
LIC Housing Finance Ltd. ZCB Opt-1 (MD 25/03/2021)	1.23
7.50% Power Finance Corpn. Ltd. NCD	
(Series: 150 Option: A)	1.22
9.61% Power Finance Corporation Ltd (MD 29/06/2021)	1.20
Rural Electrification Corpn Ltd ZCB (MD 15/12/2020)	1.07
8.75% HDFC Ltd. NCD (04/03/2021)(Series P-002)	
(Put 0pt 14/0)	1.00
8.49% NHPC Ltd NCD (MD 26/11/2021) (SR S1)	1.00
7.60% Tata Sons Ltd. NCD (MD 14/12/2021)	0.98
8.90% Indiabulls Housing Finance Ltd NCD SR. III B	0.96
(MD 26/09/2021)	0.90
9.90% HDFC Ltd. (MD 11/11/2021)	0.78
9.60% LIC Housing Finance Ltd NCD (MD 07/03/2021)	0.77
8.10% NTPC Ltd NCD (MD 27/05/2021) SR 61 STRPP A	0.74
7.46% PNB Housing Finance Ltd NCD (MD 30/04/2020)	0.74
9.36% Power Finance Corpn. Ltd. NCD (MD 01/08/2021)	0.62
National Housing Bank ZCB (MD 31/03/2019)	0.59
9.15% Export Import Bank Of India NCD (MD 05/09/2022)	0.55
8.93% Power Grid Corporation Of India Ltd NCD	0.53
(MD 20/10/2021)	0.55
7.89% Can Fin Homes Ltd. NCD MD (18/05/2022) Series 6	0.52
9.30% L&T Infra Debt Fund NCD Opt:2 (MD 26/06/2024)	0.52
9.30% LIC Housing Finance Ltd NCD (MD 14/09/2022)	0.51
9.15% Axis Bank NCD (MD 31/12/2022)	0.51
9.25% Power Grid Corporation NCD (MD 26/12/2021)	0.51
9.15% Export Import Bank Of India NCD (MD 25/02/2021)	0.51
8.40% Larsen & Toubro Ltd NCD (MD 24/09/2020)	0.47
8.68% Grasim Industries Ltd. NCD (MD 02/02/2020)	0.45
8.64% IRFC NCD (MD 17/05/2021) (Series 52 B)	0.41
9.95% State Bank of India NCD (MD 16/03/2026)	0.41
Call 16/03/202	0.41
9.02% Rural Electrification Corpn. Ltd. NCD	0.40
(MD 19/11/2022) 7.17% Reliance Industries Ltd NCD Ppd Series-D	
(MD 08/11/2022)	0.38
9.35% Power Grid Corporation NCD (MD 29/08/2020)	0.38
8.49% NHPC Ltd NCD (MD 26/11/2020) (SR S1)	0.32
9.35% Rural Electrification Corpn. Ltd. NCD	
(MD 15/06/2022)	0.29
8.95% LIC Housing Finance Ltd NCD (MD 15/09/2020)	0.28
7.79% HDB Fin.Ser.Ltd NCD Sr-A/1/104 Op 1	
(MD 14/06/2019)	0.27
9.39% Rural Electrification Corpn. Ltd. NCD	0.27
(MD 20/07/2019)	0.27
9.18% Nuclear Power Corporation Of India Limited	0.26
(A) (MD 23/01/2025)	
9.25% Power Grid Corporation NCD (MD 26/12/2022)	0.26
9.64% Power Grid Corporation NCD (MD 31/05/2021)	0.26
9.10 L&T Shipbuilding Limited SR I Call 25/10/22	0.26
(MD 25/10/2023)	
9.04% Export Import Bank Of India NCD (MD 21/09/2022)	0.25

9.30% Power Grid Corpn. Of India Ltd. NCD (MD 28/06/2021)	0.25
8.85% Power Grid Corpn. Of India Ltd. NCD	0.25
(MD 19/10/2022)	0.25
9.15% Export Import Bank Of India NCD (MD 30/03/2021) 9.15% Export Import Bank Of India NCD (MD 18/03/2021)	0.25
8.85% Power Grid Corpn. Of India Ltd. NCD	0.25
(MD 19/10/2021) 8.90% LIC Housing Finance Ltd NCD (10/08/2020)	0.25
8.50% NHPC Ltd NCD SR-T STRRP D (MD 14/07/2022)	0.25
8.85% NHPC Ltd NCD (MD 11/02/2020) (SR R2)	0.25
8.50% IRFC NCD (MD 22/06/2020)	0.25
8.40% Power Grid Corporation NCD (MD 27/05/2021) [C] 8.49% HDFC Ltd NCD (MD 27/04/20)	0.25
7.93% Power Grid Corporation NCD (MD 20/05/2022) [F]	0.25
7.50% ICICI Home Finance Company Ltd NCD	0.25
(MD 26/06/2020) 7.58% PNB Housing Finance Ltd NCD (MD 15/03/2021)	0.25
6.99% Ultratech Cement Ltd NCD (MD 24/11/2021)	0.24
9.27% IRFC NCD (MD 10/05/2021)	0.23
9.35% Power Grid Corporation NCD (MD 29/08/2021)	0.23
8.37% NABARD NCD (MD 22/06/2020) 16C	0.23
9.18% Power Finance Corporation Ltd NCD (MD 15/04/2021)	0.23
8.36% Power Finance Corpn. Ltd. NCD (MD 04/09/2020)	0.20
8.85% NHPC Ltd NCD (MD 11/02/2019) (SR R2)	0.15
9.15% Export Import Bank Of India NCD (MD 08/03/2021) 8.60% ONGC Petro Additions Limited NCD	0.15
(MD 11/03/2022)	0.15
8.74% Mahindra Rural Housing Finance NCD	0.15
(MD 05/08/2019) 9.30% Power Grid Corpn. Of India Ltd. NCD	
(MD 28/06/2019)	0.12
9.50 HDFC Ltd. NCD (MD 04/07/2022)	0.12
8.40% Power Grid Corporation NCD (MD 27/05/2023) [E] 10.10% Power Grid Corporation Ltd NCD (MD 12/06/2021)	0.12
9.75% Rural Electrification Corpn. Ltd. NCD	
(MD 11/11/2021)	0.11
8.70% Power Finance Corporation Ltd. NCD (MD 14/05/2020)	0.11
9.90 HDFC Ltd. NCD (MD 10/06/2021)	0.11
9.45% LIC Housing Finance Ltd NCD (MD 30/01/2022)	0.10
9.20% Power Grid Corpn. Of India Ltd. NCD (MD 12/03/2020)	0.10
9.25% Power Grid Corporation NCD (MD 26/12/2019)	0.10
8.82% Power Finance Corporation Ltd NCD	0.10
(MD 20/02/2020) 9.35% Power Grid NCD MD (29/08/2019)	0.10
9.15% Larsen & Toubro Ltd NCD (MD 05/01/2019)	0.10
7.90% Nirma Ltd NCD SR III (MD 28/02/2020)	0.10
7.63% PNB Housing Finance Ltd NCD (MD 15/12/2020)	0.10
7.40% GRUH Finance Ltd NCD (MD 30/09/20) F-010 8.70% Power Finance Corpn Ltd NCD (MD 15/01/2020)	0.10
9.63% Rural Electrification Corpn. Ltd. NCD	
(MD 05/02/2019)	0.09
9.29% LIC Housing Finance Ltd NCD (MD 05/07/2024) 7.74% IRFC NCD (MD 22/12/2020)	0.08
9.45% State Bank of India NCD (MD 16/03/2026)	
Call 16/03/2026	0.07
9.25% LIC Housing Finance Ltd NCD (MD 12/11/2022) 10.10% Power Grid Corporation NCD (12/06/2022)	0.07
9.00% Export Import Bank Of India NCD (MD 07/02/2022)	0.05
8.35% LIC Housing Finance Ltd. NCD (MD 23/10/2020)	0.05
8.79% HDFC Ltd NCD-Series 204 (MD 21/07/2020)	0.05
8.75% Reliance Industries Ltd NCD (MD 07/05/2020) 8.49% NTPC Ltd Bonus NCD Part Redemption MD	0.04
(25/03/2025) (FV)	0.04
8.49% L&T Infra Debt Fund Ltd NCD (MD 28/01/2025)	0.04
8.88% Export Import Bank Of India NCD (MD 18/10/2022) 8.60% India Infradebt Ltd NCD (MD 08/01/2021) Series I	0.03
9.48% REC Ltd. NCD (MD 10/08/2021)	0.03
8.96% Power Finance Corporation Ltd NCD	0.02
(MD 21/10/2019) 10.00% HDB Financial Services Limited NCD	0.02
(MD 15/02/2019)	0.02
9.32% Power Finance Corporation Ltd (MD 17/09/2019)	0.02
8.76% Power Finance Corpn. Ltd. NCD (MD 07/11/2019) 8.12% ONGC Mangalore Petrochemicals Limited NCD	0.005
(MD 10/06/2019)	0.005
Equity	30.63
Equity Reliance Industries Limited	30.63 3.00

ICICI Bank Limited	2.45
ITC Limited	2.10
Infosys Limited	1.75
Tata Consultancy Services Limited	1.61
Larsen & Toubro Limited	1.16
State Bank of India	1.11
Hindustan Unilever Limited	1.09
Mahindra & Mahindra Limited	1.03
Asian Paints Limited	1.00
Ambuja Cements Limited	0.88
Kotak Mahindra Bank Limited	0.87
NTPC Limited	0.71
IndusInd Bank Limited	0.68
GAIL (India) Limited	0.66
Bharti Airtel Limited	0.65
Maruti Suzuki India Limited	0.62
Sun Pharmaceuticals Industries Limited	0.60
Dr Reddy Laboratories	0.54
Axis Bank Limited	0.53
Lakshmi Vilas Bank Limited	0.53
Bajaj Finance Limited	0.43
Bajaj Auto Limited	0.34
Grasim Industries Limited	0.32
Oil And Natural Gas Corporation Limited	0.30
Lupin Limited	0.15
6% Zee Entertainment Enterprises Ltd Cum Red Non Con	0.04
Pref Share	0.04
MMI, Deposits, CBLO & Others	7.44
Aditya Birla Sun Life Liquid Fund - Growth	3.48
Adityd blita barr Eire Eigaid i aria - browth	3.40

MMI, Deposits, CBLO & Others	7.44
Aditya Birla Sun Life Liquid Fund - Growth	3.48
8.50% Corp Bank Fd Qtr Comp (MD 15/05/2019) FV 1.01 Crs)	0.80
Trep - 01 Jan 2019	0.31
Reliance Liquid Fund-Growth Option	0.25
GRUH Finance Ltd. CP (MD 18/03/2019)	0.24
Ujjivan Small Finance Bank Ltd CD (MD 15/03/2019)	0.15
Cash & Cash Equivalent	2.20

Pension Nourish Fund

	Government Securities	37.04
	8.33% GOI 2026 (MD 09/07/2026)	17.20
	8.28% GOI 2027 (MD 21/09/2027)	6.87
	9.95% Food Corporation Of India NCD (MD 07/03/2022)	5.69
	7.59% GOI 2026 (MD 11/01/2026)	4.90
	8.30% GOI 2040 (MD 02/07/2040)	2.34
	7.17% GOI 2028 (MD 08/01/2028)	0.64
ì		
	Corporate Debt	47.54

7.17 70 001 2020 (MID 00/01/2020)	0.04
Corporate Debt	47.54
8.40% Nuclear Power Corp Of India Ltd (D) (MD 28/11/2028) Se	9.92
9.04% Rural Electrification Corpn. Ltd. NCD (MD 12/10/2019)	8.76
8.12% ONGC Mangalore Petrochemicals Limited NCD MD 10/06/2019)	7.62
8.00% Reliance Jio Infocomm Limited NCD (MD 16/04/2023)	5.39
9.37% Power Finance Corporation Ltd NCD (MD 19/08/2024)	4.53
10.70% IRFC NCD (MD 11/09/2023)	3.59
8.90% Steel Authority Of India (MD 01/05/2019) Call FR 01/05	3.26
9.15% Export Import Bank Of India NCD (MD 05/09/2022)	2.24
9.36% Power Finance Corpn. Ltd. NCD (MD 01/08/2021)	2.23
8.49% NTPC Ltd Bonus NCD Part Redemption MD (25/03/2025) (FV)	0.01
Equity	9.32

Equity	9.32
HDFC Bank Limited	0.98
Reliance Industries Limited	0.85
Housing Development Finance Corporation	0.74
ITC Limited	0.59
ICICI Bank Limited	0.54
Larsen & Toubro Limited	0.47
Infosys Limited	0.45
Kotak Mahindra Bank Limited	0.41
Axis Bank Limited	0.27
Mahindra & Mahindra Limited	0.26
Crompton Greaves Consumer Electricals Limited	0.25
Asian Paints Limited	0.22
Marico Limited	0.22
Wipro Limited	0.20
State Bank of India	0.19
Sun Pharmaceuticals Industries Limited	0.19

GAIL (India) Limited	0.18
Dr Reddy Laboratories	0.17
ACC Limited	0.16
Zee Entertainment Enterprises Limited	0.16
IndusInd Bank Limited	0.16
Petronet LNG Limited	0.15
KPIT Technologies Limited	0.15
Bajaj Finserv Limited	0.14
Maruti Suzuki India Limited	0.14
Indian Oil Corporation Limited	0.12
Majesco Limited	0.11
Bharti Airtel Limited	0.11
Ambuja Cements Limited	0.10
Tech Mahindra Limited	0.10
NTPC Limited	0.09
Ultratech Cement Limited	0.09
Cyient Limited	0.08
S.P.Apparels Limited	0.08
Persistent Systems Limited	0.07
Welspun India Limited	0.05
Dabur India Limited	0.05
6% Zee Entertainment Enterprises Ltd Cum Red Non Con	0.01
Pref Share	0.01
MMI, Deposits, CBLO & Others	5.50
IITI - Liquid Fund-Cash Plan-Inst Growth	1 25

MMI, Deposits, CBLO & Others	5.50
UTI - Liquid Fund-Cash Plan-Inst Growth	1.25
Reliance Liquid Fund-Growth Option	1.09
Cash & Cash Equivalent	3.16

Pension Growth Fund

	Government Securities	29.17
	7.59% GOI 2029 (MD 20/03/2029)	8.97
	7.17% GOI 2028 (MD 08/01/2028)	6.65
	8.83% GOI 2041 (MD 12/12/2041)	4.26
	7.50% GOI 2034 (10/08/2034)	3.23
	8.24% GOI 2033 (MD 10/11/2033)	2.10
	8.28% GOI 2027 (MD 21/09/2027)	1.12
	8.30% GOI 2042 (MD 31/12/2042)	1.07
	8.83% GOI 2023 (MD 25/11/2023)	1.05
	6.01% GOI 2028 (MD 25/03/2028)	0.74
1	Corporate Debt	40.72

Corporate Debt	40.72
9.37% Power Finance Corporation Ltd NCD	8.25
(MD 19/08/2024)	0.23
8.90% Steel Authority Of India (MD 01/05/2019)	7.91
Call Fr 01/05	7.01
7.52% NHPC Ltd NCD SR-V2 STRRP A (MD 06/06/2023)	5.39
HDFC Ltd. ZCB (MD 10/05/2021)Series P-010	4.92
9.24% LIC Housing Finance Ltd NCD (MD 30/09/2024)	4.11
8.30% Rural Electrification Corpn. Ltd. NCD	2.37
(MD 10/04/2025)	2.37
7.89% Can Fin Homes Ltd. NCD MD (18/05/2022) Series 6	2.35
7.79% HDB Fin.Ser.Ltd NCD SR-A/1/104 Op 1	1.98
(MD 14/06/2019)	1.30
8.70% Power Finance Corporation Ltd. NCD	1.20
(MD 14/05/2025)	1.20
8.51% NABARD NCD GOI (MD 19/12/2033) Series Ltif 3C	1.20
9.70% L&T Infra Debt Fund Ltd NCD (MD 10/06/2024)	1.05
Option	1.05
Equity	19.07

Equity	19.07
HDFC Bank Limited	1.79
Reliance Industries Limited	1.74
Housing Development Finance Corporation	1.29
Infosys Limited	1.18
Larsen & Toubro Limited	0.97
Tata Consultancy Services Limited	0.80
ITC Limited	0.79
Kotak Mahindra Bank Limited	0.79
Mahindra & Mahindra Limited	0.68
ICICI Bank Limited	0.66
Zee Entertainment Enterprises Limited	0.62
IndusInd Bank Limited	0.60
Nestle India Limited	0.57
Maruti Suzuki India Limited	0.53
Asian Paints Limited	0.52
Hindustan Unilever Limited	0.48
State Bank of India	0.46
Axis Bank Limited	0.43
Divis Laboratories Limited	0.41
Marico Limited	0.37
Delta Corp Limited	0.35
Sun Pharmaceuticals Industries Limited	0.34

MMI, Deposits, CBLO & Others	11.04
Tata Steel Ltd Partly Paid Shares	0.001
Pref Share	0.03
6% Zee Entertainment Enterprises Ltd Cum Red Non Con	
Tata Steel Limited	0.08
NMDC Limited	0.08
Coal India Limited	0.13
Grasim Industries Limited	0.16
Petronet LNG Limited	0.19
Mahindra N Mahindra Financial Services Limited	0.20
NTPC Limited	0.21
Ambuja Cements Limited	0.22
Chambal Fertilisers N Chemicals Limited	0.23
Crompton Greaves Consumer Electricals Limited	0.24
GAIL (India) Limited	0.28
Dabur India Limited	0.32
Tech Mahindra Limited	0.32

MMI, Deposits, CBLO & Others	11.04
9.75% State Bank Of Bikaner FD QTR Comp	3 92
(MD 24/05/2019)	3.92
HDFC Liquid Fund-Growth	0.74
Cash & Cash Equivalent	6.38

Pension Enrich Fund	
Government Securities	27.69
8.28% GOI 2027 (MD 21/09/2027)	9.79
7.59% GOI 2026 (MD 11/01/2026)	7.53
8.30% GOI 2042 (MD 31/12/2042)	4.81
9.95% Food Corporation Of India NCD (MD 07/03/2022)	2.34
9.15% GOI 2024 (MD 14/11/2024)	1.62
8.60% GOI 2028 (MD 02/06/2028)	1.61

Corporate Debt	34.71
9.25% Power Grid Corporation Ltd NCD (MD 09/03/2027)	7.81
9.20% Cholamandalam Invt And Fin Co Ltd NCD (MD 29/03/2019)	4.69
8.12% Export Import Bank Of India NCD (MD 25/04/2031) SR-T02	3.50
9.55% Hindalco Industries Ltd. NCD (MD 25/04/2022)	2.28
8.90% Steel Authority Of India (MD 01/05/2019) Call Fr 01/05	2.23
8.74% Mahindra Rural Housing Finance NCD (MD 05/08/2019)	1.86
9.37% Power Finance Corporation Ltd NCD (MD 19/08/2024)	1.55
8.51% NABARD NCD GOI (MD 19/12/2033) Series LTIF 3C	1.50
8.40% Larsen & Toubro Ltd NCD (MD 24/09/2020)	1.49
8.05% NTPC Ltd NCD (MD 05/05/2026)-Series 60	1.46
10.70% IRFC NCD (MD 11/09/2023)	1.23
9.02% Rural Electrification Corpn. Ltd. NCD (MD 19/11/2022)	0.92
8.72% Kotak Mahindra Bank Ltd NCD (MD 14/01/2022)	0.75
8.49% L&T Infra Debt Fund Ltd NCD (MD 28/01/2025)	0.75
8.50% Repco Home Finance Ltd NCD (MD 04/10/2019)	0.74
8.13% Power Grid Corporation NCD (MD 25/04/2022) [C]	0.74
9.15% Export Import Bank Of India NCD (MD 05/09/2022)	0.61
9.70% L&T Infra Debt Fund Ltd NCD (MD 10/06/2024) Option	0.59

Equity	33.59
HDFC Bank Limited	3.38
Reliance Industries Limited	2.56
Housing Development Finance Corporation	2.14
ICICI Bank Limited	1.96
ITC Limited	1.82
Infosys Limited	1.58
Tata Consultancy Services Limited	1.39
Larsen & Toubro Limited	1.35
Axis Bank Limited	0.93
Mahindra & Mahindra Limited	0.89
Future Retail Limited	0.86
Marico Limited	0.84
State Bank of India	0.83
Delta Corp Limited	0.82
Hindustan Unilever Limited	0.81
Kotak Mahindra Bank Limited	0.68
Bajaj Finserv Limited	0.62
Maruti Suzuki India Limited	0.60
Nestle India Limited	0.59
United Breweries Limited	0.58
Crompton Greaves Consumer Electricals Limited	0.58
Zee Entertainment Enterprises Limited	0.56
Sun Pharmaceuticals Industries Limited	0.56

ACC Limited	0.50
Majesco Limited	0.50
Cyient Limited	0.46
MRF Limited	0.45
Container Corporation Of India Limited	0.43
Asian Paints Limited	0.41
Divis Laboratories Limited	0.40
Ambuja Cements Limited	0.39
Mahanagar Gas Limited	0.38
Siemens Limited	0.36
Sterlite Technologies Limited	0.35
Chambal Fertilisers N Chemicals Limited	0.35
Tech Mahindra Limited	0.34
Dr Reddy Laboratories	0.33
NTPC Limited	0.28
Bajaj Finance Limited	0.28
Sonata Software Limited	0.27
GAIL (India) Limited	0.18
6% Zee Entertainment Enterprises Ltd Cum Red Non Con Pref Share	0.03

MMI, Deposits, CBLO & Others	4.00
Aditya Birla Sun Life Liquid Fund - Growth	0.75
Reliance Liquid Fund-Growth Option	0.39
UTI - Liquid Fund-Cash Plan-Inst Growth	0.34
Cash & Cash Equivalent	2.53

For any service related queries, please contact us:





care.lifeinsurance@adityabirlacapital.com



adityabirlasunlifeinsurance.com

Aditya Birla Sun Life Insurance Company Limited

(Formerly known as Birla Sun Life Insurance Company Limited)

Write to us at: Customer Service, Aditya Birla Sun Life Insurance Company Limited, G Corp Tech Park, 6th Floor, Kasar Wadavali, Ghodbunder Road, Thane - 400601.

Registered office: Aditya Birla Sun Life Insurance Company Limited, One Indiabulls Centre, Tower 1, 16th Floor, Jupiter Mill Compound, 841, Senapati Bapat Marg, Elphinstone Road, Mumbai - 400 013 Tel. No. +91 22 6723 9100 | CIN: U99999MH2000PLC128110 | Reg. No. 109



adityabirlacapital.com

All Rights Reserved. No part of this publication may be reproduced or transmitted in any form or by any means, electronic or mechanical, including photocopy, recording or any information storage and retrieval system, without permission in writing from Aditya Birla Sun Life Insurance Company Limited.