Individual fund factsheet

December 2016





Index

Birla Sun Life Insurance

Market Outlook	Pg 1
Fund Management Details	Pg 4
Investment Performance	Pg 5
Liquid Plus	Pg 6
Assure Fund	Pg 7
Income Advantage Fund	Pg 8
Income Advantage Guaranteed Fund	Pg 9
Protector Fund	Pg 10
Builder Fund	Pg 11
Balancer Fund	Pg 12
Enhancer Fund	Pg 13
Creator Fund	Pg 14
Magnifier Fund	Pg 15
Maximiser Fund	Pg 16
Maximiser Guaranteed Fund	Pg 17
Super 20 Fund	Pg 18
Multiplier Fund	Pg 19
Pure Equity Fund	Pg 20
Value & Momentum Fund	Pg 21
Asset Allocation Fund	Pg 22
Capped Nifty Index Fund	Pg 23
Platinum Plus I Fund	Pg 24
Platinum Plus II Fund	Pg 25
Platinum Plus III Fund	Pg 26
Platinum Plus IV Fund	Pg 27
Platinum Premier Fund	Pg 28
Platinum Advantage Fund	Pg 29
Foresight Single Pay Fund	Pg 30
Foresight 5 Pay Fund	Pg 31
Titanium I Fund	Pg 32
Titanium II Fund	Pg 33
Titanium III Fund	Pg 34
Pension Nourish Fund	Pg 35
Pension Growth Fund	Pg 36
Pension Enrich Fund	Pg 37
Annexure	Pg 38

Market Update



Economy Review

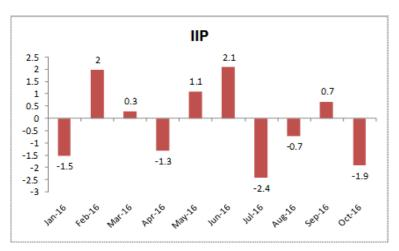
2016 was an eventful and a volatile year. On the domestic front, there were a number of positives. The key positive events were – a) passage of GST bill, b) normal monsoons, c) better corporate earnings and d) start of revival of investment cycle. The key negative events which worried the market in 2016 were a) Britain voting out of Eurozone, b) outcome of US elections and c) demonetization drive by government.

There is an expectation that there will be a slowdown in GDP growth as RBI has revised the growth target from 7.6 per cent to 7.1 per cent. Once the demonetization effect subsides, growth will bounce back in the second half of 2017. Various new schemes announced by the government recently, particularly for villages should push rural demand. Growth in corporate earnings should come back with strong domestic demand and boost to infrastructure spending.

December was an eventful month. Inspite of a rate cut expectation from the Reserve Bank of India in the December policy meet, RBI left the policy rates unchanged. Both the houses of the Parliament didn't function in the winter session. The US Federal Reserve increased rates by 25 basis points in December 2016.

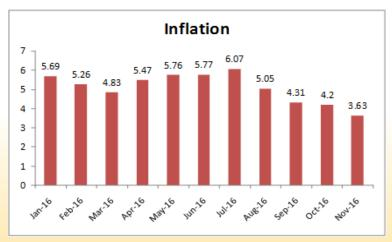
Domestic macro economin data remains mixed.

On the economy front, IIP for October-16 declined to -1.9 per cent compared to 0.7 per cent in September-16.



Source: Tradingeconomics

However, inflation (CPI) for November-2016 was recorded at 3.6 per cent, lower than 4.2 per cent for the month of October-2016. The decrease in inflation was led by lower food prices.



Source: Tradingeconomics

Market Update



Outlook for Equities

The Sensex lost around 0.25% in the month of December. FIIs sold \$1.15bn in the month. Cumulatively, they are net buyers of \$3bn for the year. Domestic institutions remained net buyers for the month. They bought \$1.2bn in December. Cumulatively, they are net buyer of \$5.3bn for the year.

At a 14.5 multiple of FY18 earnings, markets are trading below their 15 year average. Investors in equity funds can expect significant gains in long-term with higher growth in corporate earnings.



INDEX	30-Dec-16	30-Nov-16	% Change
Nifty	8185.80	8224.50	-0.47%
Sensex	26626.46	26652.81	-0.10%
BSE 100	8386.69	8479.68	-1.10%
Dow Jones	19762.60	19123.58	3.34%
Nikkei	19114.37	18308.48	4.40%
Hang Seng	22000.56	22789.77	-3.46%
Nasdaq	5383.12	5323.68	1.12%

Outlook for Debt

The 10 year government bond yield moved from 6.22 per cent to 6.52 per cent in the month.

We expect the 10 year G-sec yield to be in the range of 6 per cent to 6.5 per cent in the near term. The corporate bond yields are expected to maintain a spread of 30 to 50 basis points on the upward side. Investors in bond funds will gain significantly with bond yields coming down further.



Key Indices	30-Dec-16	30-Nov-16	% Change		
10 year G-Sec	6.52%	6.25%	4.14%		
5 Year G-Sec 6.57%		6.20%	5.63%		
91 Day T Bill	91 Day T Bill 6.20%		5.48%		
364 day T-Bill	6.33%	6.05%	4.42%		
Call Rates	6.12%	6.26%	-2.29%		

Fund Management Details



Debt Fund	SFIN No	Fund Manager
Liquid Plus	ULIF02807/10/11BSLLIQPLUS109	Mr. Ajit Kumar PPB
Assure Fund	ULIF01008/07/05BSLIASSURE109	Mr. Ajit Kumar PPB
Income Advantage Fund	ULIF01507/08/08BSLIINCADV109	Mr. Ajit Kumar PPB
Income Advantage Guaranteed Fund	ULIF03127/08/13BSLIINADGT109	Mr. Ajit Kumar PPB

Balaced Fund	SFIN No	Fund Manager				
	SI III III	Equity	Debt			
Protector Fund	ULIF00313/03/01BSLPROTECT109	Mr. Dhrumil Shah	Mr. Ajit Kumar PPB			
Builder Fund	ULIF00113/03/01BSLBUILDER109	Mr. Dhrumil Shah	Mr. Ajit Kumar PPB			
Balancer Fund	ULIF00931/05/05BSLBALANCE109	Mr. Sumit Poddar	Mr. Deven Sangoi			
Enhancer Fund	ULIF00213/03/01BSLENHANCE109	Mr. Deven Sangoi	Mr. Ajit Kumar PPB			
Creator Fund	ULIF00704/02/04BSLCREATOR109	Mr. Dhrumil Shah	Mr. Ajit Kumar PPB			

Equity Fund	SFIN No	Fund Manager				
Equity Faria	OF IN THE	Equity	Debt			
Magnifier Fund	ULIF00826/06/04BSLIIMAGNI109	Mr. Deven Sangoi	Mr. Ajit Kumar PPB			
Maximiser Fund	ULIF01101/06/07BSLIINMAXI109	Mr. Sameer Mistry	-			
Maximiser Guaranteed Fund	ULIF03027/08/13BSLIMAXGT109	Mr. Sameer Mistry	-			
Super 20 Fund	ULIF01723/06/09BSLSUPER20109	Mr. Sameer Mistry	-			
Multiplier Fund	ULIF01217/10/07BSLINMULTI109	Mr. Dhrumil Shah	-			
Pure Equity Fund	ULIF02707/10/11BSLIPUREEQ109	Mr. Trilok Agarwal	-			
Value & Momentum Fund	ULIF02907/10/11BSLIVALUEM109	Mr. Sumit poddar	-			
Capped Nifty Index Fund	ULIF03530/10/14BSLICNFIDX109	Mr. Deven Sangoi	-			

Asset allocation fund	SFIN No	Fund Manager				
	OF IN THE	Equity	Debt			
Asset Allocation Fund	ULIF03430/10/14BSLIASTALC109	Mr. Trilok Agarwal	-			

Pension Funds	SFIN No	Fund Manager				
i ension i unus	SI IIV IVO	Equity	Debt			
Pension Nourish Fund	ULIF00604/03/03BSLNOURISH109	Mr. Sumit Poddar	Mr. Ajit Kumar PPB			
Pension Growth Fund	ULIF00504/03/03BSLIGROWTH109	Mr. Devendra Singhvi				
Pension Enrich Fund	ULIF00404/03/03BSLIENRICH109	Mr. Dhrumil Shah	Mr. Ajit Kumar PPB			

Guaranteed NAV Funds	SFIN No	Fund Manager				
Guaranteed NAV Tunus	Of his two	Equity	Debt			
Platinum Plus I Fund	ULIF01325/02/08BSLIIPLAT1109	Mr. Sumit Poddar	Mr. Devendra Singhvi			
Platinum Plus II Fund	ULIF01425/02/08BSLIIPLAT2109	Mr. Deven Sangoi	Mr. Devendra Singhvi			
Platinum Plus III Fund	ULIF01628/04/09BSLIIPLAT3109	Mr. Deven Sangoi	Mr. Devendra Singhvi			
Platinum Plus IV Fund	ULIF01816/09/09BSLIIPLAT4109	Mr. Deven Sangoi	Mr. Devendra Singhvi			
Platinum Premier Fund	ULIF02203/02/10BSLPLATPR1109	Mr. Deven Sangoi	Mr. Devendra Singhvi			
Platinum Advantage Fund	ULIF02408/09/10BSLPLATADV109	Mr. Deven Sangoi	Mr. Devendra Singhvi			
Foresight Single Pay Fund	ULIF02610/02/11BSLFSITSP1109	Mr. Dhrumil Shah	Mr. Devendra Singhvi			
Foresight 5 Pay Fund	ULIF02510/02/11BSLFSIT5P1109	Mr. Deven Sangoi	Mr. Devendra Singhvi			
Titanium I Fund	ULIF01911/12/09BSLITITAN1109	Mr. Sumit Poddar	Mr. Devendra Singhvi			
Titanium II Fund	ULIF02011/12/09BSLITITAN2109	Mr. Sumit Poddar	Mr. Devendra Singhvi			
Titanium III Fund	ULIF02111/12/09BSLITITAN3109	Mr. Sumit Poddar	Mr. Devendra Singhvi			

Fund Manager	No. of Funds Managed										
T dild Manager	Debt Fund	Balanced Fund	Equity Fund	Asset allocation fund	Guaranteed NAV Fund	Pension Fund					
Mr. Ajit Kumar PPB	4	4	1	-	=	2					
Mr. Dhrumil Shah	-	3	1	-	1	1					
Mr. Sumit Poddar	-	1	1	-	4	1					
Mr. Deven Sangoi	-	2	2	-	6	-					
Mr. Sameer Mistry	-	-	3	-	_	-					
Mr. Trilok Agarwal	-	-	1	1	-	-					
Mr. Devendra Singhvi	-	-	-	-	11	1					

Performance at a glance as on 31st December 2016



dividual F	unds										F	igures in perd	centage (°
Returns	Period	Liqu Plu		BM Ass		Assure BM		Income Advantage BM		BM Advantag Guarantee		Protector	ВМ
_	1 month	0.57	7% 0.4	0% -	0.17%	-0.19 ⁰	% -2	2.02%	-1.0)1%	-1.55%	-1.58%	-1.17%
	3 months	1.73	3% 1.3	5%	1.66%	1.87%	ú 1.	.92%	2.0	8%	1.74%	1.29%	1.38%
Absolute	6 months	3.66	3% 2.8	8% 4	1.28%	4.57%	7.	.85%	6.1	6%	6.65%	6.46%	5.79%
	1 Year	7.42	2% 6.3	0%	3.49%	8.62%	ú 1:	3.21%	10.5	9%	11.44%	11.88%	10.29%
	2 Years	7.55	5% 6.6	5%	3.28%	8.02%	ъ́ 10	0.20%	8.9	4%	9.39%	9.16%	8.26%
	3 Years	7.94	1% 7.1	0%	3.70%	8.42%	6 1°	1.37%	9.9	5%	-	11.56%	10.03%
CAGR	4 Years	8.0	1% 7.3	4%	3.67%	8.14%	ъ́ 9.	.61%	8.4	5%	-	9.59%	8.55%
	5 Years	-		- 8	3.95%	8.24%	ъ́ 9.	.95%	8.6	0%	-	10.06%	9.01%
	Since Inception	7.87	7% 7.4	4%	9.13%	7.20%	ъ́ 10	0.84%	7.9	9%	10.64%	8.72%	7.66%
Returns	Period	Builder	BM	Balance	r B	M Er	nhancer	nancer BM C		Creator BM		Magnifier	ВМ
	1 month	-1.65%	-1.15%	-1.45%	-1.1	6% -	1.25%	-1.15%		-1.77% -1.119		-0.43%	-0.98%
	3 months	0.66%	0.59%	-0.17%	0.1	2% -	0.06%	06% -0.27%		-1.56°	% -1.85%	-3.26%	-4.69%
Absolute	6 months	6.83%	5.00%	4.88%	4.4	5% 4	1.88%	4.06	5%	4.23%	6 2.46%	1.33%	-0.63%
	1 Year	11.94%	9.43%	11.04%	6 8.6	8%	10.18%	8.24	! %	9.58%	6.43%	5.67%	2.73%
	2 Years	9.43%	7.32%	8.42%	6.5	5%	7.52%	6.07	'%	6.29%	6 4.13%	3.62%	0.07%
	3 Years	12.65%	9.92%	12.319	6 9.5	5%	11.04%	9.48	3%	12.65	% 9.17%	12.18%	7.99%
CAGR	4 Years	10.61%	8.51%	10.229	6 8.1	8% 9	9.35%	8.15	5%	10.35	% 7.96%	10.26%	7.28%
	5 Years	11.44%	9.32%	11.33%	6 9.1	6% ·	10.52%	9.29	9.29% 12.43		% 9.80%	14.00%	10.43%
	Since Inception	10.46%	8.49%	10.189	6 8.0	9%	11.31%	9.36	5%	12.14	% 9.21%	12.56%	11.86%

Returns	Period	Maximiser	ВМ	Maximiser Guaranteed	Super 20	ВМ	Multiplier	ВМ	Pure Equity	Value Momentum	ВМ	Asset Allocation	Capped Nifty Index
	1 month	-1.04%	-1.06%	-1.80%	-0.85%	-0.16%	-2.71%	-3.43%	-0.70%	0.04%	-1.06%	-1.22%	-0.46%
Absolute	3 months	-4.72%	-5.04%	-5.77%	-4.49%	-4.20%	-5.45%	-6.38%	-4.43%	2.28%	-5.04%	-0.71%	-4.66%
	6 months	-0.10%	-0.84%	-1.68%	-0.97%	-1.63%	6.38%	3.12%	2.13%	10.92%	-0.84%	6.07%	-1.01%
	1 Year	4.26%	2.49%	4.26%	2.70%	1.04%	10.90%	5.70%	7.06%	19.27%	2.49%	13.40%	3.86%
	2 Years	1.27%	-0.56%	1.91%	0.79%	-2.08%	11.48%	5.44%	7.52%	7.30%	-0.56%	-	-
	3 Years	12.21%	8.14%	-	9.61%	6.45%	26.69%	18.15%	19.01%	22.45%	8.14%	-	-
CAGR	4 Years	9.23%	7.29%	-	9.26%	6.71%	18.82%	11.86%	16.88%	13.35%	7.28%	-	-
	5 Years	13.64%	10.77%	_	13.26%	9.63%	22.63%	15.95%	-	-	-	-	-
	Since Inception	8.29%	6.22%	10.29%	10.29%	7.33%	10.94%	6.14%	17.29%	14.92%	8.79%	11.64%	3.61%

Fund Name			SFIN				
T did ivallic	Weightage	Index	Weightage	Index	Weightage	Index	OI IIV
Liquid Plus	-	-	-	-	100%	Crisil Liquid Fund Index	ULIF02807/10/11BSLLIQPLUS109
Assure	-	-	100%	Crisil Short Term Bond Fund Index	-	-	ULIF01008/07/05BSLIASSURE109
Income Advantage	-	-	80%	Crisil Composite Bond Fund Index	20%	Crisil Liquid Fund Index	ULIF01507/08/08BSLIINCADV109
Income Advantage Guaranteed	-	-	-	-	-	-	ULIF03127/08/13BSLIINADGT109
Protector	10%	BSE 100	80%	Crisil Composite Bond Fund Index	10%	Crisil Liquid Fund Index	ULIF00313/03/01BSLPROTECT109
Builder	20%	BSE 100	70%	Crisil Composite Bond Fund Index	10%	Crisil Liquid Fund Index	ULIF00113/03/01BSLBUILDER109
Balancer	25%	BSE 100	65%	Crisil Composite Bond Fund Index	10%	Crisil Liquid Fund Index	ULIF00931/05/05BSLBALANCE109
Enhancer	30%	BSE 100	60%	Crisil Composite Bond Fund Index	10%	Crisil Liquid Fund Index	ULIF00213/03/01BSLENHANCE109
Creator	50%	BSE 100	40%	Crisil Composite Bond Fund Index	10%	Crisil Liquid Fund Index	ULIF00704/02/04BSLCREATOR109
Magnifier	85%	BSE 100	-	-	15%	Crisil Liquid Fund Index	ULIF00826/06/04BSLIIMAGNI109
Maximiser	90%	BSE 100	-	-	10%	Crisil Liquid Fund Index	ULIF01101/06/07BSLIINMAXI109
Maximiser Guaranteed	-	-	-	-	-	-	ULIF03027/08/13BSLIMAXGT109
Super 20	90%	BSE Sensex	-	-	10%	Crisil Liquid Fund Index	ULIF01723/06/09BSLSUPER20109
Multiplier	90%	Nifty Free Float Midcap 100	-	-	10%	Crisil Liquid Fund Index	ULIF01217/10/07BSLINMULTI109
Pure Equity	-	-	-	-	-	-	ULIF02707/10/11BSLIPUREEQ109
Value & Momentum	90%	BSE 100	-	-	10%	Crisil Liquid Fund Index	ULIF02907/10/11BSLIVALUEM109
Asset Allocation	-	-	-	-	-	-	ULIF03430/10/14BSLIASTALC109
Capped Nifty Index	-	-	-	-	-	-	ULIF03530/10/14BSLICNFIDX109

Disclaimer:
This document is issued by BSLI. While all reasonable care has been taken in preparing this document, no responsibility or liability is accepted for errors of fact or for any opinion expressed herein. This document is for information purposes only. It does not constitute any offer, recommendation or solicitation to any person to enter into any transaction or adopt any investment strategy, nor does it constitute any prediction of likely future movements in NAVs. Past performance is not necessarily indicative of future performance. We have reviewed the report, and in so far as it includes current or historical information, it is believed to be reliable though its accuracy or completeness cannot be Neither Birla Sun Life Insurance Company Limited, nor any person connected with it, accepts any liability arising from the use of this document. You are advised to make your own independent judgment with respect to any matter contained herein. The investment risk in investment portfolio is borne by the policyholder. The name of the funds do not in any way indicate their quality, future prospects or returns. The premium paid in unit linked life insurance policies are subject to investment risk associated with expital markets and the unit price of the units may go up or down based on the performance of investment fund and factors influencing the capital market and the policyholder is responsible for his/her decisions Insurance is the subject matter of solicitation.

BEWARE OF SPURIOUS PHONE CALLS AND FICTITIOUS/FRAUDULENT OFFERS: IRDA clarifies to public that IRDA or its officials do not involve inactivities like sale of any kind of insurance or financial products nor invest premiums. IRDA does not announce any bonus. Public receiving such phone calls are requested to lodge a police complaint along with details of phone call, number.

Performance at a glance as on 31st December 2016



Guaranteed Nav Funds Figures in percentage (9								
Returns	Period	Platinum Plus	Platinum Plus II	Platinum Plus III	Platinum Plus IV	Platinum Premier		
	1 month	-0.04%	-0.11%	-0.23%	-0.36%	-0.58%		
Absolute	3 months	-0.19%	-0.14%	-0.14%	-0.20%	-0.59%		
Absolute	6 months	2.26%	2.37%	2.58%	2.80%	2.47%		
1 Year 5.92% 5.93%	6.26%	6.49%	5.56%					
	2 Years	4.95%	4.39%	4.16%	4.02%	3.29%		
	3 Years	11.63%	11.99%	11.95%	12.12%	11.93%		
CAGR	4 Years	9.61%	9.79%	9.85%	9.86%	9.84%		
	5 Years	11.87%	11.92%	12.18%	12.21%	12.41%		
	Since Inception	6.68%	11.81%	9.13%	7.88%	8.19%		

Returns	Period	Platinum Advantage	Foresight - Single Pay	Foresight - 5 Pay	Titanium I	Titanium II	Titanium III
Absolute	1 month	-0.69%	-0.85%	-0.79%	-0.51%	-0.62%	-0.62%
	3 months	-0.97%	-1.11%	-0.43%	-1.02%	-1.25%	-1.62%
	6 months	2.11%	2.42%	3.05%	2.11%	1.78%	1.65%
	1 Year	5.30%	6.16%	6.90%	5.90%	5.78%	6.40%
CAGR	2 Years	3.04%	2.75%	4.19%	4.12%	3.86%	3.97%
	3 Years	12.33%	11.16%	10.62%	12.33%	11.96%	10.76%
	4 Years	10.48%	9.87%	8.61%	10.07%	9.85%	9.14%
	5 Years	13.69%	13.13%	11.56%	12.31%	12.17%	10.95%
	Since Inception	6.83%	8.33%	7.06%	8.24%	8.09%	6.56%

Pension Funds Figures in percentage (%)

Returns	Period	Pension - Nourish	ВМ	Pension Growth	ВМ	Pension - Enrich	ВМ
Absolute	1 month	-1.29%	-1.17%	-1.43%	-1.15%	-1.67%	-1.14%
	3 months	1.40%	1.38%	0.60%	0.59%	-0.55%	-0.67%
	6 months	6.45%	5.79%	6.76%	5.00%	6.76%	3.66%
	1 Year	11.90%	10.29%	12.52%	9.43%	11.86%	7.79%
CAGR	2 Years	9.33%	8.26%	9.28%	7.32%	8.75%	5.59%
	3 Years	11.73%	10.03%	12.34%	9.92%	13.40%	9.41%
	4 Years	9.57%	8.55%	10.39%	8.51%	10.68%	8.11%
	5 Years	9.99%	9.01%	11.12%	9.32%	12.03%	9.43%
	Since Inception	8.59%	7.63%	10.39%	8.67%	11.72%	9.98%

Fund Name			SFIN					
i una mame	Weightage	Index	Weightage	Index	Weightage Index		S	
Platinum Plus I	-	-	-	-	-	-	ULIF01325/02/08BSLIIPLAT1109	
Platinum Plus II	-	-	-	-	-	-	ULIF01425/02/08BSLIIPLAT2109	
Platinum Plus III	-	-	-	-	-	-	ULIF01628/04/09BSLIIPLAT3109	
Platinum Plus IV	-	-	-	-	-	-	ULIF01816/09/09BSLIIPLAT4109	
Platinum Premier	-	-	-	-	-	-	ULIF02203/02/10BSLPLATPR1109	
Platinum Advantage	-	-	-	-	-	-	ULIF02408/09/10BSLPLATADV109	
Foresight - Single Pay	-	-	-	-	-	-	ULIF02610/02/11BSLFSITSP1109	
Foresight - 5 Pay	-	-	-	-	-	-	ULIF02510/02/11BSLFSIT5P1109	
Titanium I	-	-	-	-	-	-	ULIF01911/12/09BSLITITAN1109	
Titanium II	-	-	-	-	-	-	ULIF02011/12/09BSLITITAN2109	
Titanium III	-	-	-	-	-	-	ULIF02111/12/09BSLITITAN3109	
Pension Nourish	10%	BSE 100	80%	Crisil Composite Bond Fund Index	10%	Crisil Liquid Fund Index	ULIF00604/03/03BSLNOURISH109	
Pension Growth	20%	BSE 100	70%	Crisil Composite Bond Fund Index	10%	Crisil Liquid Fund Index	ULIF00504/03/03BSLIGROWTH109	
Pension Enrich	35%	BSE 100	55%	Crisil Composite Bond Fund Index	10%	Crisil Liquid Fund Index	ULIF00404/03/03BSLIENRICH109	

Disclaimer:

This document is issued by BSLI. While all reasonable care has been taken in preparing this document, no responsibility or liability is accepted for errors of fact or for any opinion expressed herein. This document is for information purposes only. It does not constitute any offer, recommendation or solicitation to any person to enter into any transaction or adopt any investment strategy, nor does it constitute any prediction of likely future movements in NAVs. Past performance is not necessarily indicative of future performance. We have reviewed the report, and in so far as it includes current or historical information, it is believed to be reliable though its accuracy or completeness cannot be guaranteed. Neither Birla Sun Life Insurance Company Limited, nor any person connected with it, accepts any liability arising from the use of this document. You are advised to make your own independent judgment with respect to any matter contained herein. The investment risk in investment portfolio is borne by the policyholder. The name of the funds do not in any way indicate their quality, future prospects or returns. The premium paid in unit linked life insurance policies are subject to investment risk associated with capital markets and the unit price of the units may go up or down based on the performance of investment fund and factors influencing the capital market and the policyholder is responsible for his/her decisions Insurance is the subject matter of solicitation.

BEWARE OF SPURIOUS PHONE CALLS AND FICTITIOUS/FRAUDULENT OFFERS: IRDA clarifies to public that IRDA or its officials do not involve inactivities like sale of any kind of insurance or financial products nor invest premiums. IRDA does not announce any bonus. Public receiving such phone calls are requested to lodge a police complaint along with details of phone call, number.

Liquid Plus

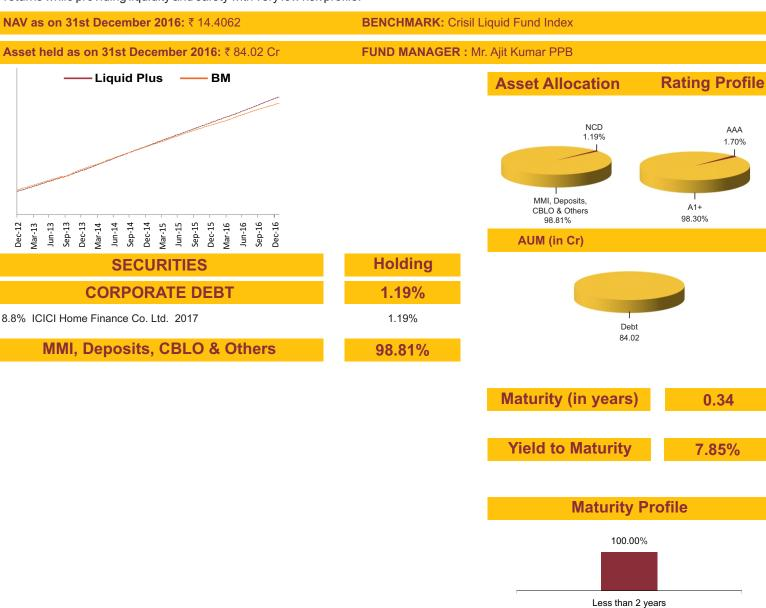
SFIN No.ULIF02807/10/11BSLLIQPLUS109



About The Fund Date of Inception: 09-Mar-12

OBJECTIVE: To provide superior risk-adjusted returns with low volatility at a high level of safety and liquidity through investments in high quality short term fixed income instruments – upto one year maturity.

STRATEGY: Fund will invest in high quality short-term fixed income instruments – upto one year maturity. The endeavour will be to optimize returns while providing liquidity and safety with very low risk profile.



Fund Update:

The average maturity of the fund has slightly decreased to 0.34 years from 0.39 years on a MOM basis.

Liquid plus fund continues to be predominantly invested in highest rated fixed income instruments.

Assure Fund

SFIN No.ULIF01008/07/05BSLIASSURE109



About The Fund Date of Inception: 12-Sep-05

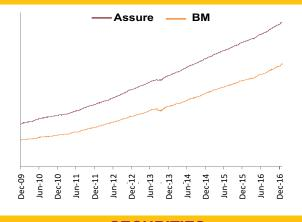
OBJECTIVE: To provide capital conservation at a high level of safety and liquidity through judicious investments in high quality short-term debt. STRATEGY: To generate better return with low level of risk through investment into fixed interest securities having short-term maturity profile.

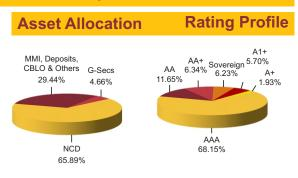
NAV as on 31st December 2016: ₹ 26.8595

BENCHMARK: Crisil Short Term Bond Fund Index

Asset held as on 31st December 2016: ₹ 176.81 Cr

FUND MANAGER: Mr. Ajit Kumar PPB





SECURITIES

Government Securities

9.2% Government Of India 2030

Holding

4.66%

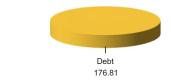
4.66%

CORPORATE DEBT

65.89% 5.50% 3.46% 2.93% 2.93% 2.93% 2.93% 2.91% 2.89% 2.87% 2.87% 33.67%

29.44%

AUM (in Cr)

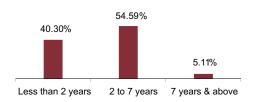


Modified Duration 1.98

Maturity (in years) 2.81

Yield to Maturity 7.87%

Maturity Profile



MMI, Deposits, CBLO & Others

Fund Update:

The average maturity of the fund has decreased to 2.81 years from 3.16 years on a MOM basis.

Assure fund continues to be predominantly invested in highest rated fixed income instruments.

7

Income Advantage Fund

SFIN No.ULIF01507/08/08BSLIINCADV109



Date of Inception: 22-Aug-08 **About The Fund**

OBJECTIVE: To provide capital preservation and regular income, at a high level of safety over a medium term horizon by investing in high quality debt instruments.

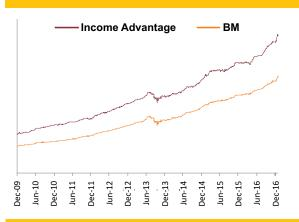
STRATEGY: To actively manage the fund by building a portfolio of fixed income instruments with medium term duration. The fund will invest in government securities, high rated corporate bonds, high quality money market instruments and other fixed income securities. The quality of the assets purchased would aim to minimize the credit risk and liquidity risk of the portfolio. The fund will maintain reasonable level of liquidity.

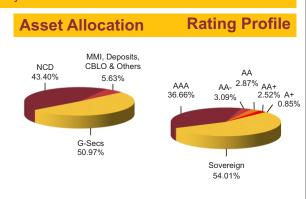
NAV as on 31st December 2016: ₹ 23.6436

BENCHMARK: Crisil Composite Bond Fund Index & Crisil Liquid Fund Index

Asset held as on 31st December 2016: ₹ 638.27 Cr

FUND MANAGER: Mr. Ajit Kumar PPB





SECURITIES GOVERNMENT SECURITIES 7.59% Government Of India 2029 6.97% Government Of India 2026 8.17% Government Of India 2044 8.24% Government Of India 2033 7.88% Government Of India 2030 7.61% Government Of India 2030 8.21% State Government Of Rajasthan 2026 8.13% Government Of India 2045 7.59% Government Of India 2026 6.62% Government Of India 2051 Other Government Securities

50.97%
11.66%
9.71%
4.90%
4.49%
4.22%
4.16%
4.16%
2.26%
1.67%
1.50%
2.26%
43 40%

2.46% 2.38% 1.92%

1.67% 1.64% 1.64%

1.63% 1.62%


1.27%

1.25%

Holding



CORPORATE DEBT
8.05% NTPC Ltd. 2026
8.85% Tata Capital Financial Services Limited 2019
8.12% ONGC Mangalore Petrochemicals Limited 2019
9.6% Hindalco Industries Ltd. 2022
8.72% Kotak Mahindra Bank Ltd. 2022
8.2% Power Grid Corpn. Of India Ltd. 2025
8.45% Housing Development Finance Corpn. Ltd. 2026
8.75% Housing Development Finance Corpn. Ltd. 2021
9.13% Cholamandalam Investment And Finance Co. Ltd. 2019
9.55% Hindalco Industries Ltd. 2022
Other Corporate Debt
MMI Denosite CRI O & Others



75.25% 22.35% 2 40% Less than 2 years 2 to 7 years 7 years & above

Fund Update:

Exposure to G-secs has slightly increased to 50.97% from 50.55% and MMI has increased to 5.63% from 4.02% on a MOM basis.

Income Advantage fund continues to be predominantly invested in highest rated fixed income instruments.

Income Advantage Guaranteed Fund

SFIN No.ULIF03127/08/13BSLIINADGT109



About The Fund Date of Inception: 01-Jan-14

OBJECTIVE: To provide capital preservation and regular income, at a high level of safety over a medium term horizon by investing in high quality debt instruments.

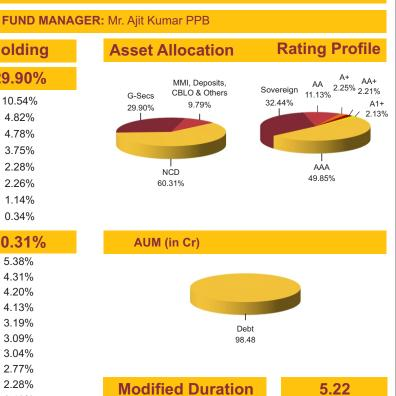
STRATEGY: To actively manage the fund by building a portfolio of fixed income instruments with medium term duration. The fund will invest in government securities, high rated corporate bonds, high quality money market instruments and other fixed income securities. The quality of the assets purchased would aim to minimize the credit risk and liquidity risk of the portfolio. The fund will maintain reasonable level of liquidity.

NAV as on 31st December 2016: ₹ 13.5431

Asset held as on 31st December 2016: ₹ 98.48 Cr

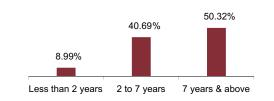
MMI, Deposits, CBLO & Others

Asset field as off 31st December 2010. (90.40 C)	FUND WANA
SECURITIES	Holding
GOVERNMENT SECURITIES	29.90%
7.35% Government Of India 2024 7.59% Government Of India 2029 8.83% Government Of India 2041 8.79% Government Of India 2021 8.6% Government Of India 2028 8.13% Government Of India 2045 8.3% Government Of India 2040 8.17% Government Of India 2044	10.54% 4.82% 4.78% 3.75% 2.28% 2.26% 1.14% 0.34%
CORPORATE DEBT	60.31%
8.12% Export Import Bank Of India 2031 8.14% Nuclear Power Corpn. Of India Ltd. 2026 8.13% Power Grid Corpn. Of India Ltd. 2022 9.2% Cholamandalam Investment And Finance Co. Ltd. 2019 8.72% Kotak Mahindra Bank Ltd. 2022 9.13% Cholamandalam Investment And Finance Co. Ltd. 2019 8.5% Repco Home Finance Ltd 2019 8.5% NHPC Ltd. 2030 9.25% Power Grid Corpn. Of India Ltd. 2027 9.4% Rural Electrification Corpn. Ltd. 2021 Other Corporate Debt	5.38% 4.31% 4.20% 4.13% 3.19% 3.09% 3.04% 2.77% 2.28% 2.19% 25.73%









Fund Update:

Exposure to G-secs has decreased to 29.90% from 31.29% and MMI has increased to 9.79% from 6.62% on a MOM basis.

Income Advantage Guaranteed fund continues to be predominantly invested in highest rated fixed income instruments.

9.79%



Date of Inception: 22-Mar-01 **About The Fund**

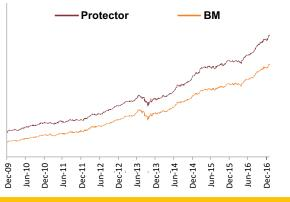
OBJECTIVE: To generate consistent returns through active management of a fixed income portfolio and focus on creating a long-term equity portfolio, which will enhance the yield of the composite portfolio with minimum risk appetite.

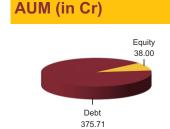
STRATEGY: To invest in fixed income securities with marginal exposure to equity up to 10% at low level of risk. This investment fund is suitable for those who want to preserve their capital and earn a steady return on investment through higher exposure to debt securities.

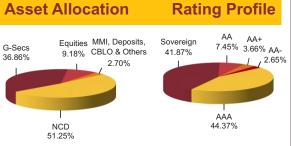
NAV as on 31st December 2016: ₹ 37.4421

BENCHMARK: BSE 100, Crisil Composite Bond Fund Index & Crisil Liquid Fund Index

Asset held as on 31st December 2016: ₹ 413.70 Cr FUND MANAGER: Mr. Dhrumil Shah (Equity), Mr. Ajit Kumar PPB (Debt)







SECURITIES

GOVERNMENT SECURITIES

7.88%	Government Of India 2030
7.59%	Government Of India 2029
7.59%	Government Of India 2026
8.33%	Government Of India 2026
9.23%	Government Of India 2043
8.28%	Government Of India 2027
8.24%	Government Of India 2027
7.5% (Government Of India 2034
7.95%	Government Of India 2032
8.6% (Government Of India 2028

Other Government Securities

2% Tata Steel Ltd 2022

Infanta I td



36.86% 9.11% 5.10% 3.86% 3.06% 2.83% 1.99% 1.94% 1.71% 1.68% 1.36%

4.21%

51.25%

3.13%

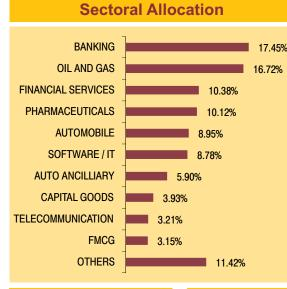
2.65%

2.31% 1.93% 1.73%

1.53% 1.36%

1.31% 1.31% 1.31%

32.68%



CORPORATE DEBT

2 /6 Tata Steel Ltd. 2022
9.57% Indian Railway Finance Corpn. Ltd. 2021
10.85% Rural Electrification Corpn. Ltd. 2018
8.9% Steel Authority Of India Ltd. 2019
8.51% India Infradebt Ltd 2021
8.7% Sundaram Finance Ltd. 2017
9.25% Power Grid Corpn. Of India Ltd. 2027
9.61% Power Finance Corpn. Ltd. 2021
9.25% Power Grid Corpn. Of India Ltd. 2021
9.4% Rural Electrification Corpn. Ltd. 2021
Other Corporate Debt



5.23

Yield to Maturity

Modified Duration

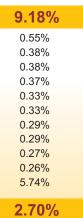
Maturity (in years)



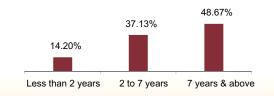
EQUITY

Infosys Ltd.
GAIL (India) Ltd.
Reliance Industries Ltd.
ICICI Bank Ltd.
Tata Motors Ltd.
Indusind Bank Ltd.
Tata Communications Ltd.
ITC Ltd.
Housing Development Finance Corpn. Ltd.
Larsen And Toubro Ltd.
Other Equity

9.18% 0.55%



Maturity Profile



Fund Update:

Exposure to G-secs has decreased to 36.86% from 37.29% and MMI has slightly increased to 2.70% from 2.62% on a MOM basis.

Protector fund continues to be predominantly invested in highest rated fixed income instruments.

MMI, Deposits, CBLO & Others



About The Fund

Date of Inception: 22-Mar-01

OBJECTIVE: To build capital and generate better returns at moderate level of risk, over a medium or long-term period through a balance of investments in equity and debt.

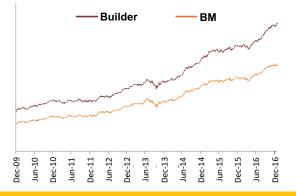
STRATEGY: To generate better returns with moderate level of risk through active management of a fixed income portfolio and focus on creating a long-term equity portfolio, which will enhance the yield of the composite portfolio with low level of risk appetite.

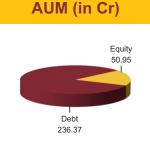
NAV as on 31st December 2016: ₹ 48.0742

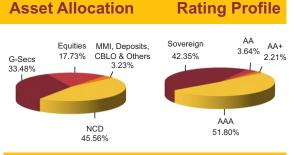
BENCHMARK: BSE 100, Crisil Composite Bond Fund Index & Crisil Liquid Fund Index

Asset held as on 31st December 2016: ₹ 287.32 Cr

FUND MANAGER: Mr. Dhrumil Shah (Equity), Mr. Ajit Kumar PPB (Debt)







SECURITIES

	GOVERNME	NT	SECURITIES
8.28%	Government Of India 2	2027	
7.59%	Government Of India 2	2026	
8.17%	Government Of India 2	2044	
7.88%	Government Of India 2	2030	
7.61%	Government Of India 2	2030	
0 220/	Covernment Of India	າດວາ	



7.95% Government Of India 2032 8.3% Government Of India 2040

Other Government Securities

пошину	
33.48%	

6.22% 5.55% 3.87% 3.75% 3.70% 2.99% 1.80% 1.71% 1.60% 1.27% 1.03% 45.56%

2.91%

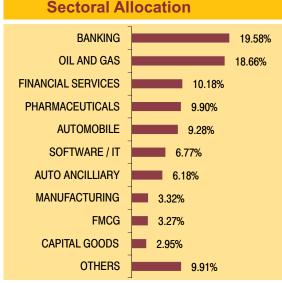
1 93%

1.85% 1.84%

1.83% 1.77%

1.74%

22.11%



CORPORATE DEBT

8.76% HDB Financial Services Ltd 2017
9.25% Power Grid Corpn. Of India Ltd. 2027
8.65% Rural Electrification Corpn. Ltd. 2019
9.81% Power Finance Corpn. Ltd. 2018
8.5% Indian Railway Finance Corpn. Ltd. 2020
8.85% Axis Bank Ltd. 2024
8.12% Export Import Bank Of India 2031
8.5% NHPC Ltd. 2022
8.65% India Infra debt Ltd 2020

8.8% ICICI Home Finance Co. Ltd. 2017

Other Corporate Debt

3.50%	
3.13%	
2.94%	Modified Duration
Z.34 /0	mouniou Daration

Maturity (in years)

Yield to Maturity 7.23%

5.17

8.39

EQUITY

Maturity Profile



Infosys Ltd.	
Reliance Industries	Ltd.
GAIL (India) Ltd.	

ICICI Bank Ltd. Tata Motors Ltd. Indusind Bank Ltd. State Bank Of India ITC I td.

Housing Development Finance Corpn. Ltd.

Larsen And Toubro Ltd. Other Equity

MMI, Deposits, CBLO & Others

17.73% 1.08% 0.76% 0.76% 0.74% 0.66% 0.65% 0.60% 0.58% 0.56% 0.52%

10.83% 3.23%

Fund Update:

Exposure to NCD has slightly increased to 45.56% from 45.06% and MMI has increased to 3.23% from 2.58% on a MOM basis.

Builder fund continues to be predominantly invested in highest rated fixed income instruments.

Balancer Fund

SFIN No.ULIF00931/05/05BSLBALANCE109



Date of Inception: 18-Jul-05 **About The Fund**

OBJECTIVE: The objective of this investment fund is to achieve value creation of the policyholder at an average risk level over medium to longterm period.

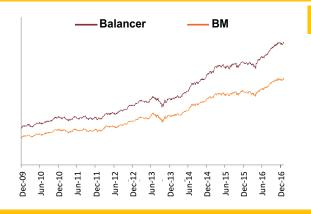
STRATEGY: The strategy is to invest predominantly in debt securities with an additional exposure to equity, maintaining medium term duration profile of the portfolio.

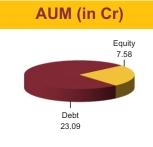
NAV as on 31st December 2016: ₹ 30.3850

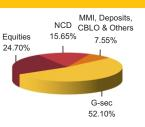
BENCHMARK: BSE 100, Crisil Composite Bond Fund Index & Crisil Liquid Fund Index

Asset held as on 31st December 2016: ₹ 30.67 Cr

FUND MANAGER: Mr. Sumit Poddar (Equity), Mr. Deven Sangoi (Debt)







BANKING

FMCG

SOFTWARE / IT

AUTOMOBILE

OIL AND GAS

PHARMACEUTICALS

FINANCIAL SERVICES

CAPITAL GOODS

MANUFACTURING

CONSTRUCTION

OTHERS

Asset Allocation



10.83%

9.87%

9.82%

8.96%

8.09%

7.48%

11.77%

5.27

6.94%

4.59%

3.71%

3.07%

21.81%

SECURITIES

GOVERNMENT SECURITIES

8.33% Government Of India 2026
8.97% Government Of India 2030
8.2% Government Of India 2022
8.6% Government Of India 2028
8.17% Government Of India 2044
7.95% Government Of India 2032
5.64% Government Of India 2019
7.46% Government Of India 2017
8.32% Government Of India 2032



CORPORATE DEBT

9% Export Import Bank Of India 2019
9.39% Power Finance Corpn. Ltd. 2019
9.47% Power Grid Corpn. Of India Ltd. 2022
9.35% Power Grid Corpn. Of India Ltd. 2021
8.9% Steel Authority Of India Ltd. 2019
10.85% Rural Electrification Corpn. Ltd. 2018
9.36% Power Finance Corpn. Ltd. 2021

Holding

52.10%

7.19% 6.66% 5.91% 5.49% 4.17% 3.17% 3.05% 2.46% 2.17%	
2.17%	
1.83% 10.00%	
15.65%	

4.41%

3.44% 2.66% 1.76%

1.63% 1.03% 0.70%





Sectoral Allocation



Infosys Ltd.	1.81%
HDFC Bank Ltd.	1.76%
ITC Ltd.	1.47%
ICICI Bank Ltd.	1.24%
Larsen And Toubro Ltd.	1.13%
Housing Development Finance Corpn. Ltd.	1.00%
Reliance Industries Ltd.	0.93%
Tata Motors Ltd.	0.90%
Kotak Mahindra Bank Ltd.	0.82%
State Bank Of India	0.69%
Other Equity	12.95%
MMI, Deposits, CBLO & Others	7.55%

Yield to Maturity



Fund Update:

Exposure to equities has slightly increased to 24.70% from 24.56% and MMI has slightly increased to 7.55% from 7.14% on a MOM basis.

Balancer fund continues to be predominantly invested in highest rated fixed income instruments.

12



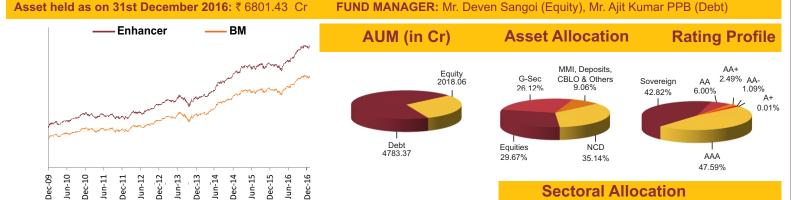
Date of Inception: 22-Mar-01 **About The Fund**

OBJECTIVE: To grow capital through enhanced returns over a medium to long-term period through investments in equity and debt instruments, thereby providing a good balance between risk and return. It is suitable for individuals seeking, higher returns with a balanced equity-debt exposure.

STRATEGY: To earn capital appreciation by maintaining a diversified equity portfolio and seek to earn regular returns on the fixed income portfolio by active management resulting in wealth creation for policy owners.

NAV as on 31st December 2016: ₹ 54.3173

BENCHMARK: BSE 100, Crisil Composite Bond Fund Index & Crisil Liquid Fund Index



Holding **SECURITIES GOVERNMENT SECURITIES** 26.12% 9.23% Government Of India 2043 3.50% 8.6% Government Of India 2028 3.08% 9.2% Government Of India 2030 2.35% 8.83% Government Of India 2023 1.94% 8.17% Government Of India 2044 1.55%

7.88% Government Of India 2030 7.95% Government Of India 2032 8.26% Government Of India 2027 8.13% Government Of India 2045 8.28% Government Of India 2032 Other Government Securities

CORPORATE DEBT

2% Tata Steel Ltd. 2022 10.75% Reliance Industries Ltd. 2018 9.05% State Bank Of India 2020 9.1% State Bank Of Mysore 2019 9.48% Rural Electrification Corpn. Ltd. 2021 8.55% Indian Railway Finance Corpn. Ltd. 2019 7.5% Apollo Tyres Ltd. 2023 10.85% Punjab National Bank 2023 9.02% Rural Electrification Corpn. Ltd. 2022 9.15% Larsen And Toubro Ltd. 2020 Other Corporate Debt

			٠.	4	
	\sim	ш	п	F٦	
_	ч	u	ш	L١	V

MMI, Deposits, CBLO & Others

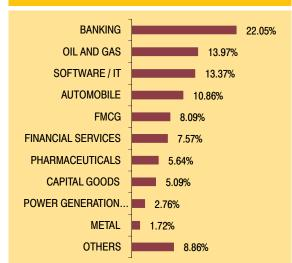
ITC Ltd. Infosvs Ltd. HDFC Bank Ltd. Reliance Industries Ltd. Housing Development Finance Corpn. Ltd. Larsen And Toubro Ltd. ICICI Bank I td Maruti Suzuki India Ltd. Tata Motors Ltd. State Bank Of India Other Equity

1.35% 1.31% 1.04% 1.01% 0.78% 8.22% 35.14%

0.98% 0.85% 0.72% 0.46% 0.45% 0.45% 0.44% 0.42% 0.40% 0.39% 29.59%

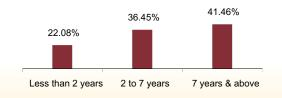
29.67% 2.05% 2.03% 1.86% 1.77% 1.28% 1.24% 1.23% 1.16% 1.13% 1.04% 14.91% 9.06%

Sectoral Allocation



Modified Duration 5.41 Maturity (in years) 9.02 Yield to Maturity 7.35%

Maturity Profile



Fund Update:

Exposure to equities has slightly decreased to 29.67% from 29.98% and MMI has increased to 9.06% from 8.66% on a MOM basis.

Enhancer fund continues to be predominantly invested in highest rated fixed income instruments.

Creator Fund

SFIN No.ULIF00704/02/04BSLCREATOR109



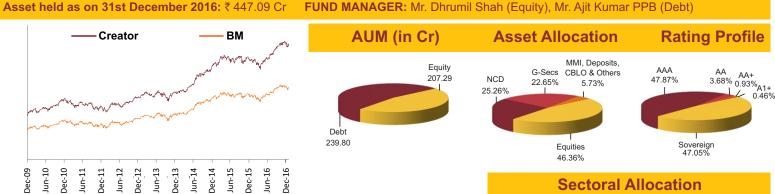
About The Fund Date of Inception: 23-Feb-04

OBJECTIVE: To achieve optimum balance between growth and stability to provide long-term capital appreciation with balanced level of risk by investing in fixed income securities and high quality security. This fund option is for those who are willing to take average to high level of risk to earn attractive returns over a long period of time.

STRATEGY: To invest into fixed income securities & maintaining diversified equity portfolio along with active fund management of the policyholder's wealth in long run.

NAV as on 31st December 2016: ₹ 43.6351

BENCHMARK: BSE 100, Crisil Composite Bond Fund Index & Crisil Liquid Fund Index



Holding

22.65%

5.52% 3.56%

3.08%

2.41%

1.26%

1.07%

1.01%

0.77% 0.74%

0.68%

2.55%

25.26%4.35%
2.31%

1.60% 1.31%

1.19% 1.19%

1.18% 1.17% 1.15%

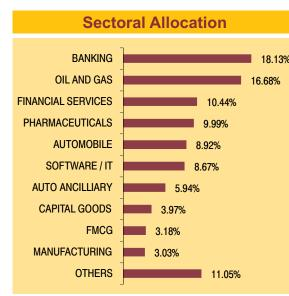
14

SECURITIES
GOVERNMENT SECURITIES
9.23% Government Of India 2043
7.61% Government Of India 2030
8.28% Government Of India 2027
7.88% Government Of India 2030
8.6% Government Of India 2028
7.59% Government Of India 2026
8.24% Government Of India 2027
8.13% Government Of India 2022
8.28% Government Of India 2032
5.64% Government Of India 2019
Other Government Securities
CORPORATE DEBT
9.4% Rural Electrification Corpn. Ltd. 2021
8.75% Housing Development Finance Corpn. Ltd. 2021
8.51% India Infradebt Ltd 2021

CECUDITIES

CORPORATE DEBT	
9.4% Rural Electrification Corpn. Ltd. 2021	
8.75% Housing Development Finance Corpn. Ltd. 2021	
8.51% India Infradebt Ltd 2021	
11% Power Finance Corpn. Ltd. 2018	
8.85% Axis Bank Ltd. 2024	
8.12% Export Import Bank Of India 2031	
8.5% NHPC Ltd. 2023	
8.72% Kotak Mahindra Bank Ltd. 2022	
8.45% Indian Railway Finance Corpn. Ltd. 2018	
8.85% Bajaj Finance Ltd. 2021	
Other Corporate Debt	
EQUITY	
Infosys Ltd.	

8.85% Bajaj Finance Ltd. 2021 Other Corporate Debt	1.15% 8.67%
EQUITY	46.36%
Infosys Ltd.	2.79%
Reliance Industries Ltd.	1.94%
GAIL (India) Ltd.	1.92%
ICICI Bank Ltd.	1.88%
Tata Motors Ltd.	1.67%
Indusind Bank Ltd.	1.59%
ITC Ltd.	1.48%
Housing Development Finance Corpn. Ltd.	1.39%
Tata Communications Ltd.	1.35%
Larsen And Toubro Ltd.	1.33%
Other Equity	29.03%
MMI, Deposits, CBLO & Others	5 73%





5.73

Modified Duration



Fund Update:

Exposure to equities has slightly decreased to 46.36% from 46.70% and MMI has increased to 5.73% from 4.37% on a MOM basis.

Creator fund continues to be predominantly invested in large cap stocks and maintains a well diversified portfolio with investments made across various sectors.



Date of Inception: 12-Aug-04 **About The Fund**

OBJECTIVE: To maximize wealth by actively managing a diversified equity portfolio.

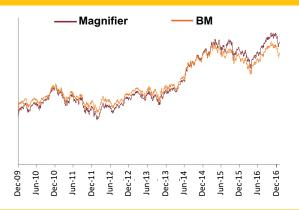
STRATEGY: To invest in high quality equity security to provide long-term capital appreciation with high level of risk. This fund is suitable for those who want to have wealth maximization over long-term period with equity market dynamics.

NAV as on 31st December 2016: ₹ 43.3229

BENCHMARK: BSE 100 & Crisil Liquid Fund Index


Asset held as on 31st December 2016: ₹ 1013.28 Cr

FUND MANAGER: Mr. Deven Sangoi (Equity), Mr. Ajit Kumar PPB (Debt)









SECURITIES

GOVERNMENT SECURITIES

7.49% Government Of India 2017 7.46% Government Of India 2017

CORPORATE DEBT

8.6% Tata Motors Ltd. 2018 9.6% Housing Development Finance Corpn. Ltd. 2017 10.05% Bajaj Finance Ltd. 2017 9.5% Housing Development Finance Corpn. Ltd. 2017 9.5% Housing Development Finance Corpn. Ltd. 2017 8.64% Power Grid Corpn. Of India Ltd. 2017 8.99% Tata Capital Financial Services Limited 2017

EQUITY

Infosys Ltd. Reliance Industries Ltd. HDFC Bank Ltd. Larsen And Toubro Ltd. ICICI Bank Ltd. Housing Development Finance Corpn. Ltd. Maruti Suzuki India Ltd. Tata Motors I td. State Bank Of India Other Equity

ITC Ltd.

Holding 0.17%

0.16% 0.01% 2.70%

0.99% 0.50% 0.49% 0.35% 0.20% 0.10% 0.07%

80.74% 5.26% 5.22% 4.83% 4.68% 3.38% 3.32% 3.26% 2.99% 2.88% 2.82%

16.39%

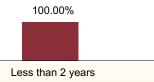
42.10%

Sectoral Allocation



Modified Duration 0.06 Maturity (in years) 0.18 **Yield to Maturity** 7.11%

Maturity Profile



Exposure to equities has decreased to 80.74% from 83.35% and MMI has increased to 16.39% from 13.93% a MOM basis

Magnifier fund continues to be predominantly invested in large cap stocks and maintains a well diversified portfolio with investments made across various sectors.

MMI, Deposits, CBLO & Others

Fund Update:



About The Fund Date of Inception: 12-Jun-07

OBJECTIVE: To provide long term capital appreciation by actively managing a well-diversified equity portfolio of fundamentally strong blue chip companies. Further, the fund seeks to provide a cushion against the sudden volatility in the equities through some investments in short-term money market instruments.

STRATEGY: To build and actively manage a well-diversified equity portfolio of value and growth driven stocks by following a research focused investment approach. While appreciating the high risk associated with equities, the fund would attempt to maximize the risk-return pay off for the long-term advantage of the policyholders. The fund will also explore the option of having exposure to quality mid cap stocks. The non-equity portion of the fund will be invested in good rated (P1/A1 & above) money market instruments and fixed deposits. The fund will also maintain a reasonable level of liquidity.

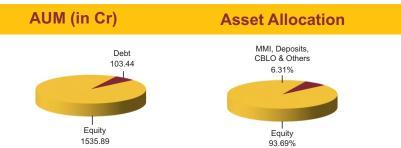
NAV as on 31st December 2016: ₹ 21.4243

BENCHMARK: BSE 100 & Crisil Liquid Fund Index

Asset held as on 31st December 2016: ₹ 1639.33 Cr

FUND MANAGER: Mr. Sameer Mistry





SECURITIES

EQUITY

Infosys Ltd.
ITC Ltd.
HDFC Bank I td.

Reliance Industries Ltd.

Maruti Suzuki India Ltd.

Larsen And Toubro Ltd.

ICICI Bank Ltd.

Tata Motors Ltd.

Housing Development Finance Corpn. Ltd.

State Bank Of India

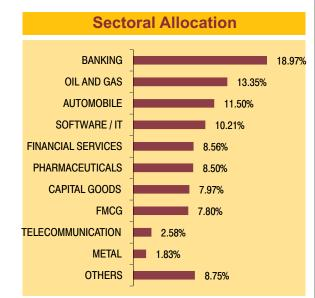
Other Equity

MMI, Deposits, CBLO & Others

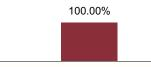
Holding

93.69% 5.96% 5.79% 5.33% 4.87% 4.28% 4.11% 3.52% 3.37% 3.36% 2.64% 50.49%

6.31%



Maturity Profile



Less than 2 years

Fund Update:

Exposure to equities has slightly increased to 93.69% from 93.06% and MMI has slightly decreased to 6.31% from 6.94% on a MOM basis.

Maximiser fund is predominantly invested in large cap stocks and maintains a well diversified portfolio with investments made across various sectors.

Maximiser Guaranteed Fund

SFIN No.ULIF03027/08/13BSLIMAXGT109



About The Fund Date of Inception: 01-Jan-14

OBJECTIVE: To provide long term capital appreciation by actively managing a well-diversified equity portfolio of fundamentally strong blue chip companies. Further, the fund seeks to provide a cushion against the sudden volatility in the equities through some investments in short-term money market instruments.

STRATEGY: To build and actively manage a well-diversified equity portfolio of value and growth driven stocks by following a research focused investment approach. While appreciating the high risk associated with equities, the fund would attempt to maximise the risk-return pay off for the long-term advantage of the policyholders. The fund will also explore the option of having exposure to quality mid-cap stocks. The non-equity portion of the fund will be nvested in good rated (P1/A1 & above) money market instruments and fixed deposits. The fund will also maintain a reasonable level of liquidity.

Holding

0.05%

0.05%

90.24%

7.81%

5.71%

5.35%

5.11%

5.04%

4.70%

4.34%

3.16%

3.15%

2.49%

43.37%

9.71%

NAV as on 31st December 2016: ₹ 13.4165

Asset held as on 31st December 2016: ₹ 4.40 Cr

FUND MANAGER: Mr. Sameer Mistry

SECURITIES

CORPORATE DEBT

8.49% NTPC Ltd. 2025

EQUITY

HDFC Bank Ltd. Reliance Industries Ltd. Infosys Ltd.

ICICI Bank Ltd.

Tata Communications Ltd.

Larsen And Toubro Ltd.

ITC Ltd.

State Bank Of India

Ultratech Cement Ltd.

Maruti Suzuki India Ltd.

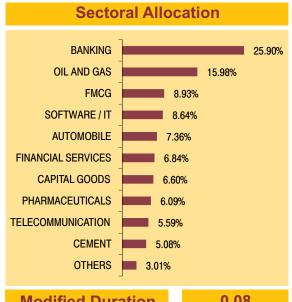
Other Equity

MMI, Deposits, CBLO & Others

AUM (in Cr)



Asset Allocation Rating Profile MMI, Deposits, CBLO & Others 9.71% NCD 0.05% AAA 100.00%



Modified Duration 0.08

Maturity (in years) 0.10

Yield to Maturity 9.24%

Maturity Profile



Fund Update:

Exposure to equities has decreased to 90.24% from 92.66% and MMI has increased to 9.71% from 7.29% on a MOM basis.

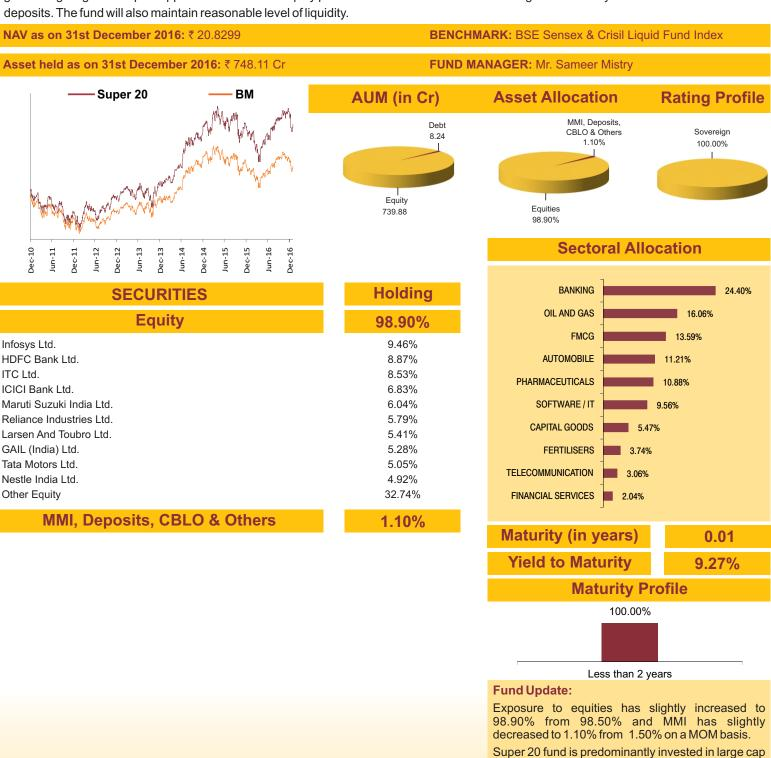
Maximiser Guaranteed fund is predominantly invested in large cap stocks and maintains a well diversified portfolio with investments made across various sectors.



About The Fund Date of Inception: 06-Jul-09

OBJECTIVE: To generate long-term capital appreciation for policyholders by making investments in fundamentally strong and liquid large cap companies.

STRATEGY: To build and actively manage an equity portfolio of 20 fundamentally strong large cap stocks in terms of market capitalization by following an in-depth research-focused investment approach. The fund will attempt to adequately diversify across sectors. The fund will invest in companies having financial strength, robust, efficient & visionary management, enjoying competitive advantage along with good growth prospects & adequate market liquidity. The fund will adopt a disciplined yet flexible long-term approach towards investing with a focus on generating long-term capital appreciation. The non-equity portion of the fund will be invested in high rated money market instruments and fixed deposits. The fund will also maintain reasonable level of liquidity.



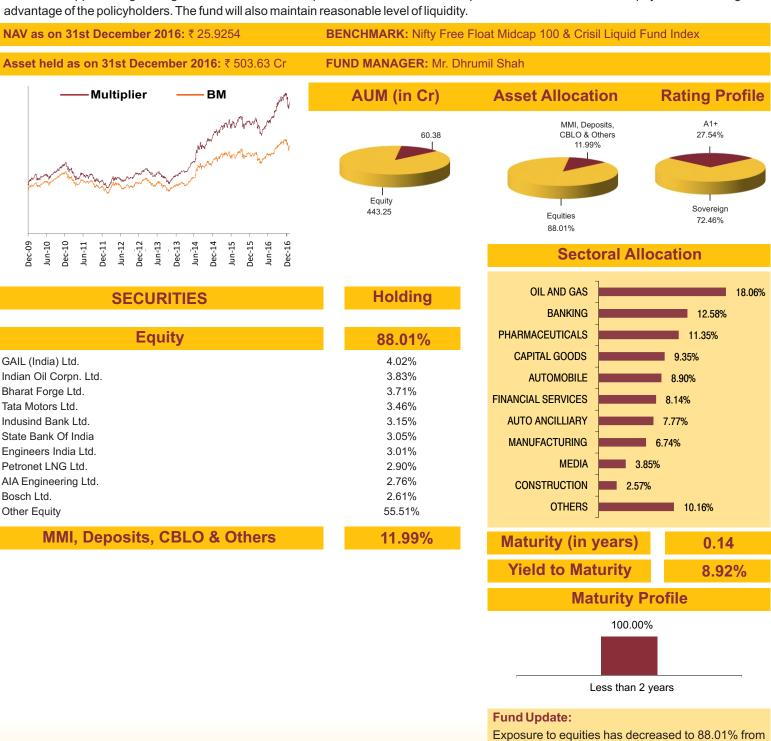
stocks and maintains a concentrated portfolio.



About The Fund Date of Inception: 30-Oct-07

OBJECTIVE: To provide long-term wealth maximization by actively managing a well-diversified equity portfolio, predominantly comprising of companies whose market capitalisation is close to Rs. 1000 crores and above.

STRATEGY: To build and actively manage a well-diversified equity portfolio of value and growth driven stocks by following a research driven investment approach. The investments would be predominantly made in mid-cap stocks, with an option to invest 30% in large-cap stocks as well. While appreciating the high risk associated with equities, the fund would attempt to maximize the risk-return pay-off for the long-term advantage of the policyholders. The fund will also maintain reasonable level of liquidity.



Exposure to equities has decreased to 88.01% from 92.83% and MMI has increased to 11.99% from 7.17% on MOM basis.

Multiplier fund is predominantly invested in high quality mid cap stocks and maintains a well diversified portfolio with investments made across various sectors.

Pure Equity Fund

SFIN No.ULIF02707/10/11BSLIPUREEQ109



18.98%

Date of Inception: 09-Mar-12 **About The Fund**

OBJECTIVE: To provide long-term wealth creation by actively managing portfolio through investment in selective businesses. Fund will not invest in businesses that provide goods or services in gambling, lottery /contests, animal produce, liquor, tobacco, entertainment like films or hotels, banks and financial institutions.

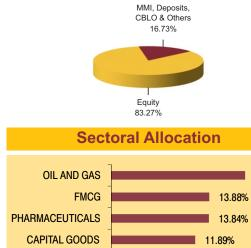
STRATEGY: To build and actively manage a well-diversified equity portfolio of value and growth driven fundamentally strong companies by following a research-focused investment approach. Equity investments in companies will be made in strict compliance with the objective of the fund. The fund will not invest in banks and financial institutions and companies whose interest income exceeds 3% of total revenues. Investment in leveraged-firms is restrained on the provision that heavily indebted companies ought to serve a considerable amount of their revenue in interest payments.

NAV as on 31st December 2016: ₹ 21.5594

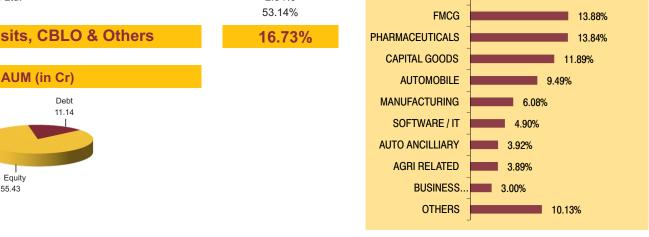
Asset held as on 31st December 2016: ₹ 66.57 Cr

FUND MANAGER: Mr. Trilok Agarwal

SECURITIES Holding Equity 83.27% Reliance Industries Ltd. 4.12% Indian Oil Corpn. Ltd. 3.99% Maruti Suzuki India Ltd. 3.55% Nestle India Ltd. 2.69% Hindustan Unilever Ltd. 2.68% Larsen And Toubro Ltd. 2.67% AIA Engineering Ltd. 2.65% 2.64% S.P. Apparels Limited GAIL (India) Ltd. 2.61% Sun Pharmaceutical Inds. Ltd. 2.54% Other Equity 53.14% MMI, Deposits, CBLO & Others 16.73%



Asset Allocation



Maturity (in years) 0.01 **Yield to Maturity** 9.27%



Fund Update:

Exposure to equities has decreased to 83.27% from 91.81% and MMI has increased to 16.73% from 8.19% on a MOM basis.

Pure Equity fund maintains a diversified portfolio across various sectors excluding Media, Financial and Liquor sector.



Equity 55.43

Value & Momentum Fund

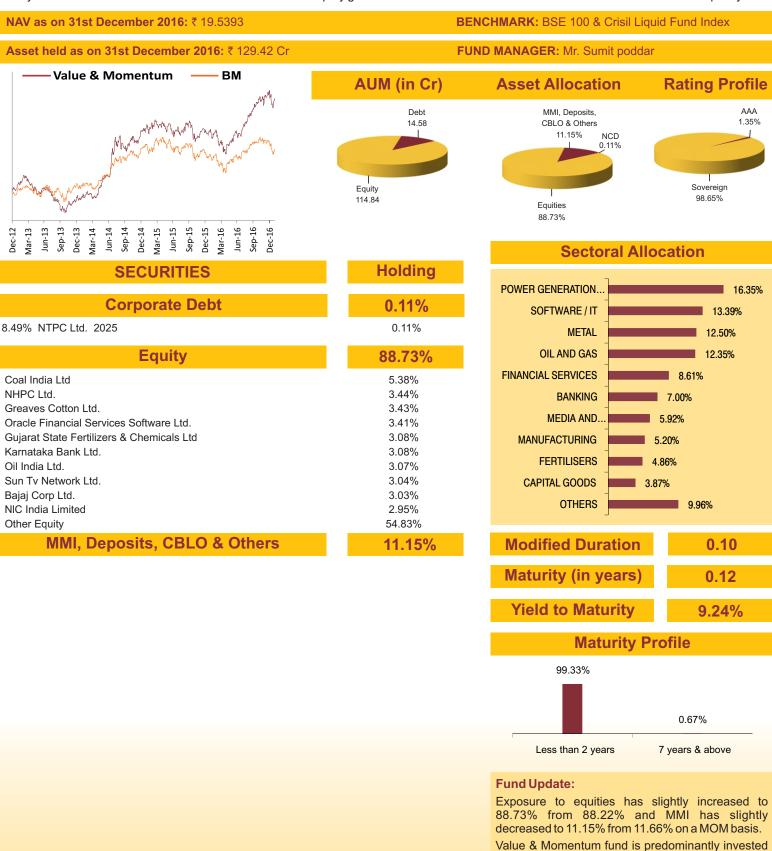
SFIN No.ULIF02907/10/11BSLIVALUEM109



About The Fund Date of Inception: 09-Mar-12

OBJECTIVE: To provide long-term wealth maximization by managing a well-diversified equity portfolio predominantly comprising of deep value stocks with strong price and earnings momentum.

STRATEGY: To build and manage a well-diversified equity portfolio of value and momentum driven stocks by following a prudent mix of qualitative and quantitative investment factors. This strategy has outperformed the broader market indices over long-term. The fund would seek to identify companies, which have attractive business fundamentals, competent management and prospects of robust future growth and are yet available at a discount to their intrinsic value and display good momentum. The fund will also maintain reasonable levels of liquidity.



in quality midcap stocks complying with value

criteria.

Asset Allocation Fund

SFIN No.ULIF03430/10/14BSLIASTALC109



66 68%

Date of Inception: 24-Sept-15 **About The Fund**

OBJECTIVE: To provide capital appreciation by investing in a suitable mix of cash, debt and equities. The investment strategy will involve a flexible policy for allocating assets among equities, bonds and cash.

STRATEGY: To appropriately allocate money between equity, debt and money market instruments, to take advantage of the movement of asset prices resulting from changing financial and economic conditions.

NAV as on 31st December 2016: ₹ 11.5020

Asset held as on 31st December 2016: ₹ 37.79 Cr

SECURITIES

GOVERNMENT SECURITIES

- 9.16% State Government Of Rajasthan 2028
- 8.24% Government Of India 2033
- 8.28% Government Of India 2032
- 7.88% Government Of India 2030

CORPORATE DEBT

- 8.4% Power Grid Corpn. Of India Ltd. 2030
- 8.4% Nuclear Power Corpn. Of India Ltd. 2026
- 8.45% Housing Development Finance Corpn. Ltd. 2026
- 8.32% Power Grid Corpn. Of India Ltd. 2030

EQUITY

ITC Ltd.

HDFC Bank Ltd.

Infosvs Ltd.

Reliance Industries Ltd.

ICICI Bank Ltd.

Housing Development Finance Corpn. Ltd.

State Bank Of India

Larsen And Toubro Ltd.

Kotak Mahindra Bank Ltd.

Maruti Suzuki India Ltd.

Other Equity

MMI, Deposits, CBLO & Others

AUM (in Cr)



FUND MANAGER: Mr. Trilok Agarwal

Holding

21.37%

- 15.14%
- 3.22%
- 2.45%
- 0.57%

10.47%

- 3.43%
- 2.87%
- 2.76%
- 1.42%

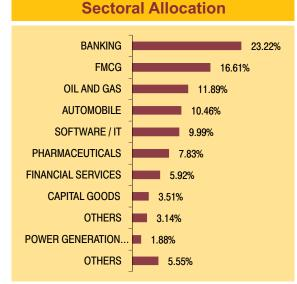
49.72%

- 3.75%
- 3.73%
- 3.37% 2.58%
- 2.30%
- 1.87%
- 1.80% 1.75%
- 1.74%
- 1.71%
- 25.11%
- 18.44%

Rating Profile Asset Allocation MMI, Deposits CBLO & Others 8.97% NCD G-Sec 18.44% 10.47% 21.37% Sovereign

Fauities

49.72%



Modified Duration

5.62

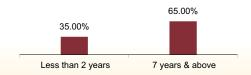
Maturity (in years)

9.29

Yield to Maturity

7.62%

Maturity Profile



Fund Update:

Exposure to equities has decreased to 49.72% from 53.81% and MMI has increased to 18.44% from 10.99% on a MOM basis.

Asset Allocation fund continues to be predominantly invested in large cap stocks and highest rated fixed income instruments.

Capped Nifty Index Fund

SFIN No.ULIF03530/10/14BSLICNFIDX109



About The Fund Date of Inception: 24-Sep-15

OBJECTIVE: To provide capital appreciation by investing in a portfolio of equity shares that form part of a capped nifty Index

STRATEGY: To invest in all the equity shares that form part of the Capped Nifty in the same proportion as the Capped Nifty. The Capped Nifty Index will have all 50 companies that form part of Nifty index and will be rebalanced on a quarterly basis. The index composition will change with every change in the price of Nifty constituents. Rebalancing to meet the capping requirements will be done on a quarterly basis.

NAV as on 31st December 2016: ₹ 10.4606

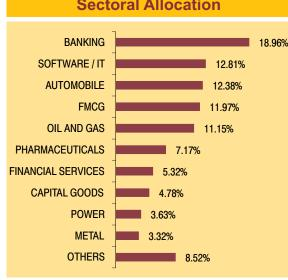
Asset held as on 31st December 2016: ₹ 23.79 Cr

FUND MANAGER: Mr. Deven Sangoi

Holding SECURITIES Equity 97.49% ITC Ltd. 7.87% Reliance Industries Ltd. 6.85% HDFC Bank Ltd. 6.23% Infosys Ltd. 5.83% Housing Development Finance Corpn. Ltd. 5.19% Larsen And Toubro Ltd. 4.24% Tata Motors Ltd. 3.88% ICICI Bank Ltd. 3.88% Tata Consultancy Services Ltd. 3.58% Maruti Suzuki India Ltd. 2.66% Other Equity 47.27% MMI, Deposits, CBLO & Others 2.51%

MMI, Deposits, CBLO & Others 2.51% Equities 97.49% Sectoral Allocation

Asset Allocation





Less than 2 years

Fund Update:

Exposure to equities has decreased to 97.49% from 98.71% and MMI has increased to 2.51% from 1.29% on a MOM basis.

Capped Nifty Index fund continues to be invested in all equity shares forming part of the nifty index.

AUM (in Cr)



Platinum Plus I Fund

SFIN No.ULIF01325/02/08BSLIIPLAT1109



About The Fund Date of Inception: 17-Mar-08

OBJECTIVE: To optimize the participation in an actively managed well diversified equity portfolio of fundamentally strong blue chip companies while using debt instruments & derivatives to lock incapital appreciations.


STRATEGY: The strategy of the fund is to have an optimum mix of equities & fixed income instruments, with up to 100% exposure in both equities & fixed income assets & up to 40% in Money Market Instruments. The equity investment strategy will revolve around building and actively managing a welldiversified equity portfolio of value & growth driven fundamentally strong blue chip companies by following a research focused investment approach. On the fixed income side, investments will be made in government securities, high rated corporate bonds and money market instruments. At inception, 80% 100% of the assets will be invested in equities. However, subsequently and particularly in case of a market decline, the assets may be more heavily reallocated in debt. instruments and money market funds. As a result, the future returns of Platinum Plus Fund IV may be lower than those of the equity market.

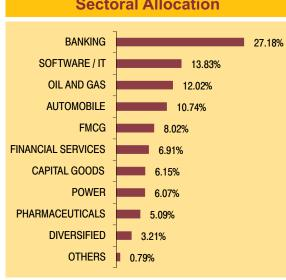
NAV as on 31st December 2016: ₹ 17.6616


Asset held as on 31st December 2016: ₹ 252.67Cr

FUND MANAGER: Mr. Sumit Poddar (Equity), Mr. Devendra Singhvi (Debt)

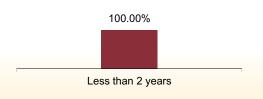
SECURITIES Holding GOVERNMENT SECURITIES 4.85% 8.24% Government Of India 2018 2.67% 7.83% Government Of India 2018 2.16% 0.01% 5.69% Government Of India 2018 CORPORATE DEBT 51.60% National Bank For Agri. And Rural Development 2017 7.20% 9.05% Sundaram Finance Ltd. 2018 6.01% 9.3% Power Grid Corpn. Of India Ltd. 2018 5.82% 9.43% Indian Railway Finance Corpn. Ltd. 2018 4.10% 8.95% Power Finance Corpn. Ltd. 2018 3.64% 8.3% National Bank For Agri. And Rural Development 2018 3.63% 9.18% Housing Development Finance Corpn. Ltd. 2018 3.49% 8.71% HDB Financial Services Ltd 2018 2.00% 8.39% Gruh Finance Ltd. 2018 2.00% 8.96% Hero Fincorp Ltd 2018 2.00% 11.70% Other Corporate Debt **Equity** 27.37% HDFC Bank Ltd. 2.45% ITC I td. 2.20% Infosvs Ltd. 2.19% 2 03% Reliance Industries Ltd. Housing Development Finance Corpn. Ltd. 1.89%











Maturity Profile

AUM (in Cr)

MMI, Deposits, CBLO & Others

ICICI Bank Ltd.

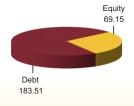
Larsen And Toubro Ltd.

Kotak Mahindra Bank Ltd.

State Bank Of India

Tata Motors Ltd.

Other Equity



Fund Update:

Exposure to equities has slightly decreased to 27.37% from 27.62% and MMI has slightly decreased to 16.18% from 16.33% on a MOM basis.

Platinum Plus I fund continues to be predominantly invested in large cap stocks and highest rated fixed income instruments.

1.75%

1.68%

1.39%

1.12%

1.09%

9.56%

16.18%

Platinum Plus II Fund

SFIN No.ULIF01425/02/08BSLIIPLAT2109



About The Fund Date of Inception: 08-Sep-08

OBJECTIVE: To optimize the participation in an actively managed well diversified equity portfolio of fundamentally strong blue chip companies while using debt instruments & derivatives to lock incapital appreciations.

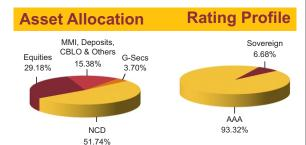
STRATEGY: To have an optimum mix of equities & fixed income instruments, with up to 100% exposure in both equities & fixed income assets & up to 40% in Money Market Instruments (MMI). At inception, 80%-100% of investible amount to be invested in equities with dynamic rebalancing of asset allocation thereafter. Utmost thrust to be laid on building a good quality portfolio. The fund would be managed within internal & regulatory guidelines

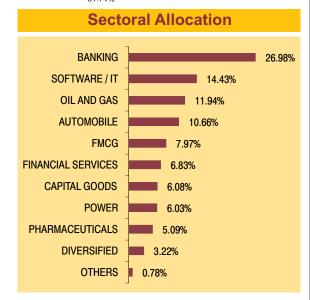
NAV as on 31st December 2016: ₹ 25.3158

Asset held as on 31st December 2016: ₹ 480.16 Cr

FUND MANAGER: Mr. Deven Sangoi (Equity), Mr. Devendra Singhvi (Debt)

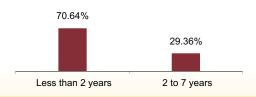
Holding **SECURITIES GOVERNMENT SECURITIES** 3.70% 5.69% Government Of India 2018 1.47% 6.05% Government Of India 2019 0.83% 7.83% Government Of India 2018 0.70% 6.05% Government Of India 2019 0.52% 8.24% Government Of India 2018 0.19% 51.74% CORPORATE DEBT National Bank For Agri. And Rural Development 2019 6.27% National Housing Bank 2018 6.00% 9.7% Power Finance Corpn. Ltd. 2018 4.59% National Bank For Agri. And Rural Development 2018 3.28% 8.93% Power Grid Corpn. Of India Ltd. 2018 2.15% 8.55% Indian Railway Finance Corpn. Ltd. 2019 2.15% 7.57% Ultratech Cement Ltd. 2019 2.11% 9.35% Power Grid Corpn. Of India Ltd. 2018 1.84% 9.43% Indian Railway Finance Corpn. Ltd. 2018 1.75% 10.85% Rural Electrification Corpn. Ltd. 2018 1.67% Other Corporate Debt 19.94% **Equity** 29.18% HDFC Bank Ltd. 2.60% ITC Ltd. 2.32% Infosvs Ltd. 2.30% Reliance Industries Ltd. 2.15% Housing Development Finance Corpn. Ltd. 1.99% ICICI Bank Ltd. 1.85% Larsen And Toubro Ltd. 1.77% State Bank Of India 1.47% Kotak Mahindra Bank Ltd. 1.19%











Fund Update:

Exposure to equities has slightly decreased to 29.18% from 29.35% and MMI has slightly decreased to 15.38% from 15.46% on a MOM basis.

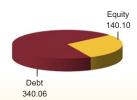
Platinum Plus II fund continues to be predominantly invested in large cap stocks and highest rated fixed income instruments.

AUM (in Cr)

MMI, Deposits, CBLO & Others

Tata Motors Ltd.

Other Equity



1.15%

10.38%

15.38%

Platinum Plus III Fund

SFIN No. ULIF01628/04/09BSLIIPLAT3109



Date of Inception: 15-May-09 **About The Fund**

OBJECTIVE: To optimize the participation in an actively managed well-diversified equity portfolio of fundamentally strong blue chip companies while using debt instruments and derivatives to lockin capital appreciations. The use of derivatives will be for hedging purposes & and as approved by the IRDA.

STRATEGY: To have an optimum mix of equities & fixed income instruments, with up to 100% exposure in both equities & fixed income assets & up to 40% in Money Market Instruments (MMI). At inception, 80%-100% of investible amount to be invested in equities with dynamic rebalancing of asset allocation thereafter. Utmost thrust to be laid on building a good quality portfolio. The fund would be managed within internal & regulatory guidelines

Holding

6.82%

5.26%

1.08%

0.24%

0.13%

0.10%

48.00%

4.15%

3.95%

3.40%

2.84%

2.80%

2.79%

2.13%

2.13%

1.92%

1.91%

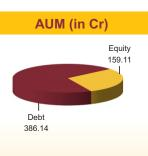
NAV as on 31st December 2016: ₹ 19.4926

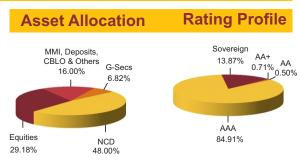
Asset held as on 31st December 2016: ₹ 545.25 Cr

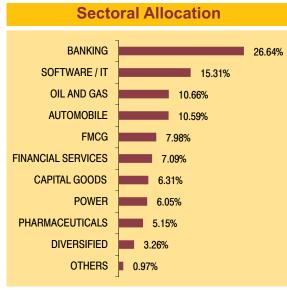
FUND MANAGER: Mr. Deven Sangoi (Equity), Mr. Devendra Singhvi (Debt)

SECURITIES GOVERNMENT SECURITIES 6.9% Government Of India 2019 6.05% Government Of India 2019 5.64% Government Of India 2019 6.05% Government Of India 2019 7.8% Government Of India 2020 CORPORATE DEBT 8.33% Indian Railway Finance Corpn. Ltd. 2019 National Housing Bank 2019 8.97% LIC Housing Finance Ltd. 2019 8.65% NTPC Ltd. 2019 8.2% Small Industries Development Bank Of India 2018 7.57% Ultratech Cement Ltd. 2019 National Bank For Agri. And Rural Development 2019 9.39% Power Finance Corpn. Ltd. 2019 8.85% Power Grid Corpn. Of India Ltd. 2019 8.6% Indian Railway Finance Corpn. Ltd. 2019 Oth HΓ Inf IT Ho

Other Corporate Debt	19.99%
Equity	29.18%
HDFC Bank Ltd.	2.56%
Infosys Ltd.	2.46%
ITC Ltd.	2.33%
Housing Development Finance Corpn. Ltd.	2.07%
Larsen And Toubro Ltd.	1.84%
ICICI Bank Ltd.	1.83%
Reliance Industries Ltd.	1.75%
State Bank Of India	1.45%
Kotak Mahindra Bank Ltd.	1.18%
Maruti Suzuki India Ltd.	1.15%
Other Equity	10.56%
MMI, Deposits, CBLO & Others	16.00%





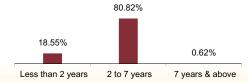




Yield to Maturity

7.25%





Fund Update:

Exposure to equities has slightly decreased to 29.18% from 29.65% and MMI has been increased to 16.00% from 15.72% on a MOM basis.

Platinum Plus III fund continues to be predominantly invested in large cap stocks and highest rated fixed income instruments.

Platinum Plus IV Fund

SFIN No.ULIF01816/09/09BSLIIPLAT4109



AA+

14.09%

AAA

62.96%

AA

2.08%

Date of Inception: 15-Sep-09 **About The Fund**

OBJECTIVE: To optimize the participation in an actively managed well diversified equity portfolio of fundamentally strong blue chip companies while using debt instruments & derivatives to lock-in capital appreciations

STRATEGY: To have an optimum mix of equities & fixed income instruments, with up to 100% exposure in both equities & fixed income assets & up to 40% in Money Market Instruments (MMI). At inception, 80%-100% of investible amount to be invested in equities with dynamic rebalancing of asset allocation thereafter. Utmost thrust to be laid on building a good quality portfolio. The fund would be managed within internal & regulatory guidelines

3.98%

3.80%

3.69%

2.75%

2.56%

2.54%

10.85%

29.71%

2.70%

2.58%

2.34%

2.10%

1.87%

1.85%

1.77%

1.46%

1.19%

1.16%

10.71%

8.17%

NAV as on 31st December 2016: ₹ 17.3994

Asset held as on 31st December 2016: ₹ 409.34 Cr

FUND MANAGER: Mr. Deven Sangoi (Equity), Mr. Devendra Singhvi (Debt)

SECURITIES
GOVERNMENT SECURITIES
8.19% Government Of India 2020 6.9% Government Of India 2019 6.35% Government Of India 2020 6.05% Government Of India 2019 8.24% Government Of India 2018
CORPORATE DEBT
9.04% Rural Electrification Corpn. Ltd. 2019 9.32% Power Finance Corpn. Ltd. 2019 9.05% Petronet LNG Ltd. 2019 National Bank For Agri. And Rural Development 2019 8.68% Aditya Birla Nuvo Ltd. 2020
9.4% Housing Development Finance Corpn. Ltd. 20199.63% Rural Electrification Corpn. Ltd. 20198.68% LIC Housing Finance Ltd. 2020

8.68% LIC Housing Finance Ltd. 2020 8.93% Power Grid Corpn. Of India Ltd. 2019	
8.37% National Bank For Agri. And Rural Development 2020	
Other Corporate Debt	
Equity	
Infosys Ltd.	
HDFC Bank Ltd.	

ITC Ltd. Housing Development Finance Corpn. Ltd. Larsen And Toubro Ltd. ICICI Bank Ltd.

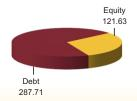
Reliance Industries Ltd. State Bank Of India Kotak Mahindra Bank Ltd.

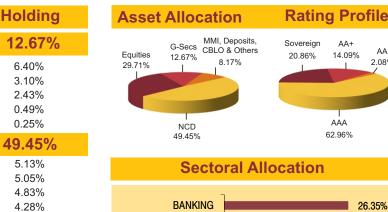
Maruti Suzuki India Ltd.

Other Equity

MMI, Deposits, CBLO & Others

AUM (in Cr)

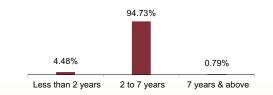






Modified Duration 2.25 **Maturity (in years)** 2.80 **Yield to Maturity** 7.18%

Maturity Profile



Fund Update:

Exposure to equities has decreased to 29.71% from 30.13% and MMI has slightly decreased to 8.17% from 8.20% on a MOM basis.

Platinum Plus IV fund is continues to be predominantly invested in large cap stocks and highest rated fixed income instruments.

Platinum Premier Fund

SFIN No.ULIF02203/02/10BSLPLATPR1109



Date of Inception: 15-Feb-10 **About The Fund**

OBJECTIVE: To optimise the participation in an actively managed well-diversified equity portfolio of fundamentally strong blue chip companies while using debt instruments and derivatives to lock-in capital appreciations. The use of derivatives will be for hedging purposes only and as approved by the IRDA.

STRATEGY: To dynamically manage the allocation between equities and fixed income instruments, while using derivatives when necessary and for hedging purposes only. The equity investment strategy will revolve around building and actively managing a well-diversified equity portfolio of value & growth driven fundamentally strong blue chip companies by following a research-focused investment approach. On the fixed income side, investments will be made in government securities, high rated corporate bonds and money market instruments.

NAV as on 31st December 2016: ₹ 17.1813

Asset held as on 31st December 2016: ₹ 559.58 Cr

FUND MANAGER: Mr. Deven Sangoi (Equity), Mr. Devendra Singhvi (Debt)

SECURITIES Holding GOVERNMENT SECURITIES 10.89% 6.35% Government Of India 2020 5.57% 8.19% Government Of India 2020 3.65% 7.8% Government Of India 2020 1.20% 8.15% Government Of India 2022 0.48% CORPORATE DEBT 48.72% 5.86% 8.37% National Bank For Agri. And Rural Development 2020 8.18% National Bank For Agri. And Rural Development 2020 4.60% Housing Development Finance Corpn. Ltd. 2020 4.33% 8.68% Aditya Birla Nuvo Ltd. 2020 3.96% 8.3% Steel Authority Of India Ltd. 2020 3.61% 8.95% Larsen And Toubro Ltd. 2020 2.81% 8.87% Rural Electrification Corpn. Ltd. 2020 2.81% 8.7% Power Finance Corpn. Ltd. 2020 2.79% 8.97% Tata Sons Ltd. 2020 2.76%

Equity

HDFC Bank Ltd. ITC Ltd.

Infosys Ltd.

Other Corporate Debt

Housing Development Finance Corpn. Ltd.

7.93% Power Grid Corpn. Of India Ltd. 2020

ICICI Bank Ltd.

Reliance Industries Ltd.

Larsen And Toubro Ltd.

State Bank Of India

Kotak Mahindra Bank Ltd.

Maruti Suzuki India I td.

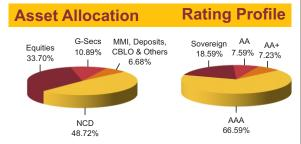
Other Equity

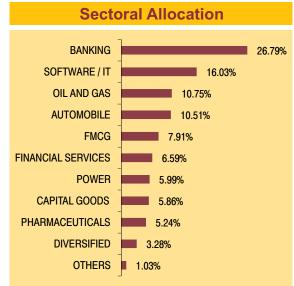
MMI, Deposits, CBLO & Others

2.74% 12.44% 33.70%





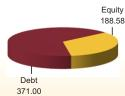








AUM (in Cr)



Fund Update:

Exposure to equities has decreased to 33.70% from 34.12% and MMI has slightly increased to 6.68% from 6.56% on a MOM basis.

Platinum Premier fund continues to be predominantly invested in large cap stocks and highest rated fixed income instruments.

Platinum Advantage Fund

SFIN No.ULIF02408/09/10BSLPLATADV109



About The Fund Date of Inception: 20-Sep-10

OBJECTIVE: To optimize the participation in an actively managed well-diversified equity portfolio of fundamentally strong blue chip companies while using debt instruments and derivatives to lock-in capital appreciations. The use of derivatives will be for hedgingpurposes only and as approved by the IRDA.

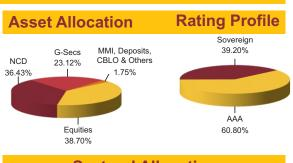
STRATEGY: To dynamically manage the allocation between equities and fixed income instruments, while using derivatives when necessary and for hedging purposes only. The equity investment strategy will revolve around building and actively managing awell-diversified equity portfolio of value & growth driven fundamentally strong blue-chipcompanies by following a research-focused investment approach. On the fixed income side, investments will be made in government securities, high rated corporate bonds and money market instruments.

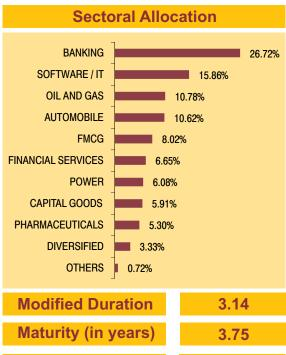
NAV as on 31st December 2016: ₹ 15.1503

Asset held as on 31st December 2016: ₹ 896.00 Cr

FUND MANAGER: Mr. Deven Sangoi (Equity), Mr. Devendra Singhvi (Debt)

SECURITIES	Holding
GOVERNMENT SECURITIES	23.12%
 8.12% Government Of India 2020 8.27% Government Of India 2020 8.43% State Government Of Kerala 2020 8.42% State Government Of Andhra Pradesh 2020 	19.31% 2.65% 0.58% 0.58%
CORPORATE DEBT	36.43%
8.35% LIC Housing Finance Ltd. 2020 8.93% Power Grid Corpn. Of India Ltd. 2020 8.85% Power Grid Corpn. Of India Ltd. 2020 8.78% Power Finance Corpn. Ltd. 2020 8.4% Larsen And Toubro Ltd. 2020 8.67% LIC Housing Finance Ltd. 2020 Rural Electrification Corpn. Ltd. 2020 8.18% NTPC Ltd. 2020 8.88% LIC Housing Finance Ltd. 2020 8.5% Housing Development Finance Corpn. Ltd. 2020 Other Corporate Debt	3.98% 2.95% 2.94% 2.93% 2.89% 2.86% 2.31% 1.73% 1.73% 1.71% 10.39%
Equity	38.70%
Infosys Ltd. HDFC Bank Ltd. ITC Ltd. Housing Development Finance Corpn. Ltd. ICICI Bank Ltd. Reliance Industries Ltd. Larsen And Toubro Ltd. State Bank Of India Kotak Mahindra Bank Ltd. Maruti Suzuki India Ltd. Other Equity	3.46% 3.38% 3.11% 2.57% 2.46% 2.32% 2.29% 1.92% 1.58% 1.53% 14.08%
MMI, Deposits, CBLO & Others	1.75%





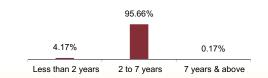


7.08%

Yield to Maturity



AUM (in Cr)



Fund Update:

Exposure to equities has slightly decreased to 38.70% from 38.79% and MMI has decreased to 1.75% from 2.31% on a MOM basis.

Platinum advantage fund continues to be predominantly invested in large cap stocks and highest rated fixed income instruments.

Foresight Single Pay Fund

SFIN No.ULIF02610/02/11BSLFSITSP1109



About The Fund Date of Inception: 22-Feb-11

OBJECTIVE: To optimise the participation in an actively managed well-diversified equity portfolio of fundamentally strong blue chip companies while using debt instruments and derivatives tolock-in capital appreciations. The use of derivatives will be for hedging purposes only and as approved by the IRDA.


STRATEGY: To optimise the participation in an actively managed well-diversified equity portfolio of fundamentally strong blue chip companies while using debt instruments and derivatives to lock-in capital appreciations. The use of derivatives will be for hedging purposes only and as approved by the IRDA.

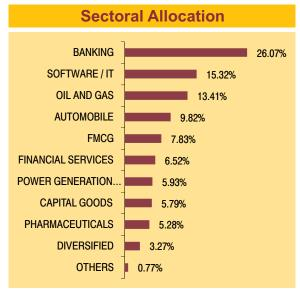
NAV as on 31st December 2016: ₹ 15.9843

Asset held as on 31st December 2016: ₹ 83.29 Cr

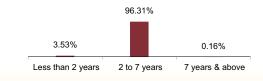
FUND MANAGER: Mr. Dhrumil Shah (Equity), Mr. Devendra Singhvi (Debt)

SECURITIES	Holding
GOVERNMENT SECURITIES	14.37%
7.8% Government Of India 2021	10.15%
8.79% Government Of India 2021	2.94%
8.66% State Government Of Andhra Pradesh 2021	1.27%
CORPORATE DEBT	39.22%
9.36% Power Finance Corpn. Ltd. 2021	6.47%
8.54% NHPC Ltd. 2021	6.34%
8.44% Rural Electrification Corpn. Ltd. 2021	6.29%
8.93% Power Grid Corpn. Of India Ltd. 2021	5.77%
8.6% India Infradebt Ltd 2021	5.38%
9.57% Indian Railway Finance Corpn. Ltd. 2021	3.95%
9.15% Export Import Bank Of India 2021	2.57%
8.33% NTPC Ltd 2021	0.070/
6.33% NTPC Ltd. 2021	2.37%
8.49% NTPC Ltd. 2025	0.09%
0.0070 1111 0 2101 2021	
8.49% NTPC Ltd. 2025	0.09%
8.49% NTPC Ltd. 2025 Equity HDFC Bank Ltd. Infosys Ltd.	0.09% 43.43% 3.70% 3.49%
8.49% NTPC Ltd. 2025 Equity HDFC Bank Ltd. Infosys Ltd. ITC Ltd.	0.09% 43.43% 3.70% 3.49% 3.40%
8.49% NTPC Ltd. 2025 Equity HDFC Bank Ltd. Infosys Ltd. ITC Ltd. Housing Development Finance Corpn. Ltd.	0.09% 43.43% 3.70% 3.49% 3.40% 2.83%
8.49% NTPC Ltd. 2025 Equity HDFC Bank Ltd. Infosys Ltd. ITC Ltd. Housing Development Finance Corpn. Ltd. ICICI Bank Ltd.	0.09% 43.43% 3.70% 3.49% 3.40% 2.83% 2.69%
8.49% NTPC Ltd. 2025 Equity HDFC Bank Ltd. Infosys Ltd. ITC Ltd. Housing Development Finance Corpn. Ltd. ICICI Bank Ltd. Reliance Industries Ltd.	0.09% 43.43% 3.70% 3.49% 3.40% 2.83% 2.69% 2.56%
8.49% NTPC Ltd. 2025 Equity HDFC Bank Ltd. Infosys Ltd. ITC Ltd. Housing Development Finance Corpn. Ltd. ICICI Bank Ltd. Reliance Industries Ltd. Larsen And Toubro Ltd.	0.09% 43.43% 3.70% 3.49% 3.40% 2.83% 2.69% 2.56% 2.51%
8.49% NTPC Ltd. 2025 Equity HDFC Bank Ltd. Infosys Ltd. ITC Ltd. Housing Development Finance Corpn. Ltd. ICICI Bank Ltd. Reliance Industries Ltd. Larsen And Toubro Ltd. State Bank Of India	0.09% 43.43% 3.70% 3.49% 3.40% 2.83% 2.69% 2.56% 2.51% 2.10%
8.49% NTPC Ltd. 2025 Equity HDFC Bank Ltd. Infosys Ltd. ITC Ltd. Housing Development Finance Corpn. Ltd. ICICI Bank Ltd. Reliance Industries Ltd. Larsen And Toubro Ltd.	0.09% 43.43% 3.70% 3.49% 3.40% 2.83% 2.69% 2.56% 2.51% 2.10% 1.73%
8.49% NTPC Ltd. 2025 Equity HDFC Bank Ltd. Infosys Ltd. ITC Ltd. Housing Development Finance Corpn. Ltd. ICICI Bank Ltd. Reliance Industries Ltd. Larsen And Toubro Ltd. State Bank Of India Kotak Mahindra Bank Ltd.	0.09% 43.43% 3.70% 3.49% 3.40% 2.83% 2.69% 2.56% 2.51% 2.10%









Fund Update:

Exposure to equities has slightly increased to 43.43% from 43.35% and MMI has decreased to 2.98% from 3.35% on a MOM basis.

Foresight single pay fund continues to be predominantly invested in large cap stocks and highest rated fixed income instruments.

Debt 47.12

AUM (in Cr)

Equity 36.17

Foresight 5 Pay Fund

SFIN No.ULIF02510/02/11BSLFSIT5P1109



About The Fund Date of Inception: 22-Feb-11

OBJECTIVE: To optimise the participation in an actively managed well-diversified equity portfolio of fundamentally strong blue chip companies while using debt instruments and derivatives tolock-in capital appreciations. The use of derivatives will be for hedging purposes only and as approved by the IRDA.

STRATEGY: To optimise the participation in an actively managed well-diversified equity portfolio of fundamentally strong blue chip companies while using debt instruments and derivatives to lock-in capital appreciations. The use of derivatives will be for hedging purposes only and as approved by the IRDA.

NAV as on 31st December 2016: ₹ 14.9157

FUND MANAGER: Mr. Deven Sangoi (Equity), Mr. Devendra Singhvi (Debt)

10.10 00 01 0101 0000111001 20101 (11.0101	
Asset held as on 31st December 2016: ₹ 2520.61 Cr	FUND MANAGER: Mr.
SECURITIES	Holding
GOVERNMENT SECURITIES	19.41%
7.8% Government Of India 2021 8.79% Government Of India 2021 7.94% Government Of India 2021 8.66% State Government Of Andhra Pradesh 2021 6.65% Government Of India 2023 8.56% State Government Of Andhra Pradesh 2021 7.8% Government Of India 2020 10.25% Government Of India 2021 8.15% Government Of India 2022 8.24% Government Of India 2018	9.70% 4.48% 1.56% 1.01% 0.51% 0.42% 0.28% 0.21% 0.19%
Other Government Securities CORPORATE DEBT	0.87% 43.71%
9.57% Indian Railway Finance Corpn. Ltd. 2021 8.33% NTPC Ltd. 2021 8.44% Rural Electrification Corpn. Ltd. 2021 8.55% Power Finance Corpn. Ltd. 2021 8.54% NHPC Ltd. 2021 9% Export Import Bank Of India 2019 9.3% Power Grid Corpn. Of India Ltd. 2021 9.75% Larsen And Toubro Ltd. 2022 7.5% Power Finance Corpn. Ltd. 2021 9.61% Power Finance Corpn. Ltd. 2021 Other Corporate Debt	3.65% 1.99% 1.66% 1.62% 1.47% 1.30% 1.28% 1.09% 1.00% 0.93% 27.72%
Equity	32.51%
HDFC Bank Ltd. Infosys Ltd. ITC Ltd. Housing Development Finance Corpn. Ltd. ICICI Bank Ltd. Reliance Industries Ltd. Larsen And Toubro Ltd. State Bank Of India Kotak Mahindra Bank Ltd.	2.76% 2.61% 2.60% 2.09% 2.02% 1.91% 1.86% 1.57% 1.30%

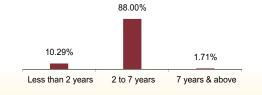
Rating Profile Asset Allocation MMI. Deposits. Sovereign G-Secs CBLO & Others AA+ 19.41% 31.15% 4.38% 0.04% 0.01% Equities NCD 43.71% AAA 32.51% 68.80% **Sectoral Allocation BANKING** 26.10% SOFTWARE / IT 14.64% **OIL AND GAS** 13.58% **AUTOMOBILE** 10.48% **FMCG** 7.99% FINANCIAL SERVICES 6.44% **POWER** 6.05% **CAPITAL GOODS** 5.71% **PHARMACEUTICALS** 5.12% **DIVERSIFIED** 3.21% **OTHERS** 0.67%

Modified Duration 3.45

Maturity (in years) 4.34

Yield to Maturity 7.11%

Maturity Profile

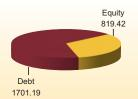


AUM (in Cr)

MMI, Deposits, CBLO & Others

Maruti Suzuki India Ltd.

Other Equity



Fund Update:

Exposure to equities has slightly increased to 32.51% from 32.43% and MMI has decreased to 4.38% from 5.21% a MOM basis.

Foresight 5 pay fund continues to be predominantly invested in large cap stocks and highest rated fixed income instruments.

1.28%

12.51%

4.38%

Titanium I Fund

SFIN No.ULIF01911/12/09BSLITITAN1109



Date of Inception: 16-Dec-09 **About The Fund**

OBJECTIVE: To optimize the participation in an actively managed well-diversified equity portfolio of fundamentally strong blue chip companies which using debt instruments and derivatives to ensure capital protection after five years. The use of derivatives will be for hedging purposes only and as approved by the IRDA.

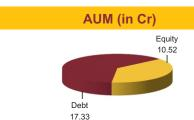
STRATEGY: To dynamically manage the allocation between equities and fixed income instruments, while using derivatives when necessary and for hedging purposes only. The equity investment strategy will revolve around building and actively managing a well-diversified equity portfolio of value & growth driven fundamentally strong blue chip companies by following a research-focused investment approach. On the fixed income side, investments will be made in government securities, high rated corporate bonds and money market instruments.

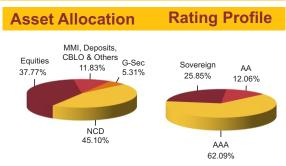
NAV as on 31st December 2016: ₹ 17.4747

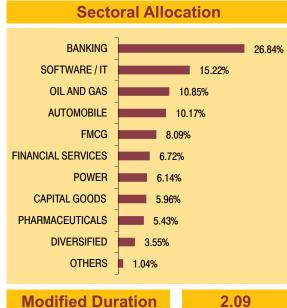
FUND MANAGER: Mr. Sumit Poddar (Equity), Mr. Devendra Singhvi (Debt)

Asset held as on 31st December 2016: ₹ 27.85 Cr **SECURITIES** Holding **GOVERNMENT SECURITIES** 5.31% 7.8% Government Of India 2020 5.31% CORPORATE DEBT 45.10% 8.7% Power Finance Corpn. Ltd. 2020 9.33% 9.25% Power Grid Corpn. Of India Ltd. 2019 7.62% 9.4% Housing Development Finance Corpn. Ltd. 2019 7.45% 8.6% Steel Authority Of India Ltd. 2019 7.33% 8.55% Tata Sons Ltd. 2020 4.02% 8.76% Power Finance Corpn. Ltd. 2019 3.74% 8.37% National Bank For Agri. And Rural Development 2020 3.73% 9.63% Rural Electrification Corpn. Ltd. 2019 1.88% ΗD Inf IT

Equity	37.77%
HDFC Bank Ltd.	3.37%
Infosys Ltd.	3.30%
ITC Ltd.	3.07%
Housing Development Finance Corpn. Ltd.	2.55%
ICICI Bank Ltd.	2.43%
Reliance Industries Ltd.	2.31%
Larsen And Toubro Ltd.	2.27%
State Bank Of India	1.91%
Kotak Mahindra Bank Ltd.	1.56%
Maruti Suzuki India Ltd.	1.51%
Other Equity	13.49%
MMI, Deposits, CBLO & Others	11.83%





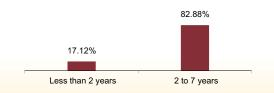




Yield to Maturity

7.62%

Maturity Profile



Fund Update:

Exposure to equities has decreased to 37.77% from 38.72% and MMI has slightly increased to 11.83% from 11.05% on a MOM basis.

Titanium I fund continues to be predominantly invested in large cap stocks and highest rated fixed income instruments.

Titanium II Fund

SFIN No.ULIF02011/12/09BSLITITAN2109



About The Fund Date of Inception: 16-Mar-10

OBJECTIVE: To optimize the participation in an actively managed well-diversified equity portfolio of fundamentally strong blue chip companies which using debt instruments and derivatives to ensure capital protection after five years. The use of derivatives will be for hedging purposes only and as approved by the IRDA.

STRATEGY: To dynamically manage the allocation between equities and fixed incomeinstruments, while using derivatives when necessary and for hedging purposes only. The equity investment strategy will revolve around building and actively managing a well-diversified equity portfolio of value & growth driven fundamentally strong bluechip companies by following a research-focused investment approach. On the fixed income side, investments will be made in government securities, high rated corporate bonds and money market instruments.

NAV as on 31st December 2016: ₹ 16.9729

Asset held as on 31st December 2016: ₹ 7.55 Cr

FUND MANAGER: Mr. Sumit Poddar (Equity), Mr. Devendra Singhvi (Debt)

GOVERNMENT SECURITIES

SECURITIES

8.27% Government Of India 2020 7.8% Government Of India 2020

CORPORATE DEBT

8.37% National Bank For Agri. And Rural Development 2020

8.49% NHPC Ltd. 2020

8.75% Reliance Industries Ltd. 2020

Equity

Infosys Ltd.

HDFC Bank Ltd.

ITC Ltd.

Housing Development Finance Corpn. Ltd.

ICICI Bank Ltd.

Reliance Industries Ltd.

Larsen And Toubro Ltd.

State Bank Of India

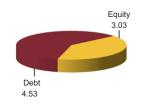
Kotak Mahindra Bank Ltd.

Maruti Suzuki India Ltd.

Other Equity

MMI, Deposits, CBLO & Others

AUM (in Cr)



Holding

21.53%

13.97% 7.56%

22.07% 9.62%

6.92%

5.53%

40.09%

3.61% 3.53% 3.24%

> 2.69% 2.55% 2.41%

2.39%

1.64% 1.62%

14.42%

16.31%







Modified Duration 2.16

Maturity (in years) 2.57

Yield to Maturity 7.45%

Maturity Profile



Fund Update:

Exposure to equities has decreased to 40.09% from 41.32% and MMI has increased to 16.31% from 14.98% on a MOM basis.

Titanium II fund continues to be predominantly invested in large cap stocks and highest rated fixed income instruments.

Titanium III Fund

SFIN No.ULIF02111/12/09BSLITITAN3109



Rating Profile

Sovereign

51.50%

27.02%

AAA 48.50%

About The Fund Date of Inception: 16-Jun-10

OBJECTIVE: To optimize the participation in an actively managed well-diversified equity portfolio of fundamentally strong blue chip companies which using debt instruments and derivatives to ensure capital protection after five years. The use of derivatives will be for hedging purposes only and as approved by the IRDA.

STRATEGY: To dynamically manage the allocation between equities and fixed income instruments, while using derivatives when necessary and for hedging purposes only. The equity investment strategy will revolve around building and actively managing a well-diversified equity portfolio of value & growth driven fundamentally strong bluechip companies by following a research-focused investment approach. On the fixed income side, investments will be made in government securities, high rated corporate bonds and money market instruments.

2.30%

1.92%

1.89%

16.30%

13.75%

NAV as on 31st December 2016: ₹ 15.1636

Asset held as on 31st December 2016: ₹ 3.60 Cr

FUND MANAGER: Mr. Sumit Poddar (Equity), Mr. Devendra Singhvi (Debt)

CBLO & Others 13.75%

NCD

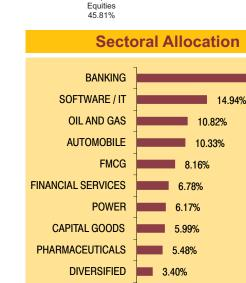
25.80%

Asset Allocation


MMI, Deposits,

14.64%

Holding **SECURITIES GOVERNMENT SECURITIES** 14.64% 8.27% Government Of India 2020 14.64% **CORPORATE DEBT** 25.80% 8.95% LIC Housing Finance Ltd. 2020 8.60% 5.80% 8.75% Reliance Industries Ltd. 2020 5.76% 8.37% National Bank For Agri. And Rural Development 2020 8.55% Tata Sons Ltd. 2020 5.64% Equity 45.81% HDFC Bank Ltd. 4.08% Infosys Ltd. 4.01% 3.74% ITC I td. Housing Development Finance Corpn. Ltd. 3.11% ICICI Bank Ltd. 2.95% Reliance Industries Ltd. 2.79% Larsen And Toubro Ltd. 2.74%



OTHERS



State Bank Of India

Other Equity

Maruti Suzuki India Ltd.

Kotak Mahindra Bank Ltd.

Debt

1.95



Maturity Profile

0.91%





Exposure to equities has slightly increased to 45.81% from 45.38% and MMI has decreased to 13.75% from 15.55% on a MOM basis.

Titanium III fund continues to be predominantly invested in large cap stocks and highest rated fixed income instruments.

Pension Nourish Fund

SFIN No.ULIF00604/03/03BSLNOURISH109



Date of Inception: 12-Mar-03 **About The Fund**

OBJECTIVE: The objective of this Investment Fund Option is to generate consistent returns through active management of fixed income portfolio and focus on creating long-term equity portfolio, which will enhance yield of composite portfolio with minimum risk.

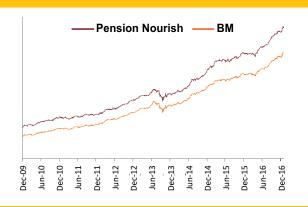
STRATEGY: To invest in fixed income securities with marginal exposure to equity up to 10% at low level of risk. This product is suitable for those who want to preserve their capital and earn steady return on investment through higher exposure to debt securities.

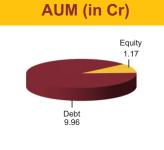
NAV as on 31st December 2016: ₹ 31.2085


BENCHMARK: BSE 100, Crisil Composite Bond Fund Index & Crisil Liquid Fund Index

Asset held as on 31st December 2016: ₹ 11.13 Cr

FUND MANAGER: Mr. Sumit Poddar (Equity), Mr. Ajit Kumar PPB (Debt)







Sectoral Allocation

SECURITIES

GOVERNMENT SECURITIES

8.33% Government Of India 2026 8.28% Government Of India 2027 8.3% Government Of India 2040

7.59% Government Of India 2026

CORPORATE DEBT

8.4% Nuclear Power Corpn. Of India Ltd. 2028 9.04% Rural Electrification Corpn. Ltd. 2019

8.12% ONGC Mangalore Petrochemicals Limited 2019

9.95% Food Corporation Of India 2022

9.37% Power Finance Corpn. Ltd. 2024

10.7% Indian Railway Finance Corpn. Ltd. 2023

8.9% Steel Authority Of India Ltd. 2019

9.74% Tata Sons Ltd. 2024

9.15% Export Import Bank Of India 2022

9.36% Power Finance Corpn. Ltd. 2021

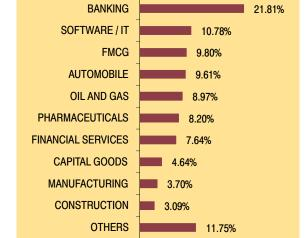
Other Corporate Debt

Holding

37.09%

14.86% 9.88% 7.57% 4.78%

49.03%



Equity

Infosys Ltd. HDFC Bank Ltd. ITC I td. ICICI Bank Ltd.

Larsen And Toubro Ltd.

Housing Development Finance Corpn. Ltd.

Reliance Industries Ltd.

Tata Motors Ltd

Kotak Mahindra Bank Ltd.

State Bank Of India

Other Equity

9.77% 9.43% 9.17% 4.95% 3.97% 3.19% 2.70% 1.95% 1.95% 1.94% 0.01% 10.51%

0.76%

0.75%

0.62%

0.53%

0.49%

0.43%

0.40%

0.38%

0.35%

0.29%

5.51%



5.53

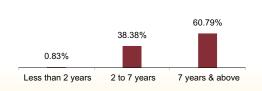
Maturity (in years)

8.72

Yield to Maturity

7.16%

Maturity Profile



MMI, Deposits, CBLO & Others

3.37%

Fund Update:

Exposure to equities has increased to 10.51% from 9.80% and MMI has slightly decreased to 3.37% from 3.43% on a MOM basis.

Pension nourish fund continues to be predominantly invested in highest rated fixed income instruments.

Pension Growth Fund

SFIN No.ULIF00504/03/03BSLIGROWTH109



Date of Inception: 18-Mar-03 **About The Fund**

OBJECTIVE: This Investment Fund Option helps you grow your capital through enhanced returns over a medium to long term period through investments in equity and debt instruments, thereby providing a good balance between risk and return. This Investment Fund Option is suitable for those who want to earn a higher return on investment through balanced exposure to equity and debt securities.

STRATEGY: To earn capital appreciation by maintaining diversified equity portfolio and seek to earn regular return on the fixed income portfolio

by active management resulting in wealth creation for policyholders **NAV as on 31st December 2016:** ₹ 39.1366 BENCHMARK: BSE 100, Crisil Composite Bond Fund Index & Crisil Liquid Fund Index Asset held as on 31st December 2016: ₹ 29.03 Cr FUND MANAGER: Mr. Devendra Singhvi AUM (in Cr) **Asset Allocation Rating Profile Pension Growth** BM MMI. Deposits AAA Equities Equity CBLO & Others 36.40% 18.98% 13.57% NCD G-sec Debt 24.56% 42.88% 23 52 63.60% Dec-10 Jun-11 Dec-11 Dec-12 Jun-13 Dec-13 Jun-14 Jun-12 Dec-14 Sectoral Allocation **SECURITIES** Holding **BANKING** 22.88% 42.88% **GOVERNMENT SECURITIES FMCG** 12.51% 6.97% Government Of India 2026 OIL AND GAS 17.78% 9.55% 8.33% Government Of India 2026 9.49% SOFTWARE / IT 8.72% 8.97% Government Of India 2030 6.03% FINANCIAL SERVICES 8.56% 8.17% Government Of India 2044 5.75% **AUTOMOBILE** 7.78% 8.24% Government Of India 2033 1.90% **CAPITAL GOODS** 8.3% Government Of India 2042 0.96% 6.15% 8.83% Government Of India 2023 0.96% **PHARMACEUTICALS** 6.07% **CORPORATE DEBT** 24.56% MEDIA AND. 9.37% Power Finance Corpn. Ltd. 2024 7.61% **AUTO ANCILLIARY** 2.56% 9.24% LIC Housing Finance Ltd. 2024 7.43% **OTHERS** 11.11% 8.46% Housing Development Finance Corpn. Ltd. 2026 3.59% 8.3% Rural Electrification Corpn. Ltd. 2025 2.17% **Modified Duration** 6.25 9% Indiabulls Housing Finance Ltd 2019 1.72% 8.7% Power Finance Corpn. Ltd. 2025 1.11% Maturity (in years) 10.47 9.7% L&T Infra Debt Fund Limited 2024 0.92% Equity 18.98% Yield to Maturity 7.39% HDFC Bank Ltd. 1.52% Housing Development Finance Corpn. Ltd. 1.22% **Maturity Profile** Infosys Ltd. 1.20% ITC Ltd. 1.01% Reliance Industries Ltd. 0.92% 86.90% ICICI Bank Ltd. 0.86% Maruti Suzuki India Ltd. 0.81% 12.51% State Bank Of India 0.72% 0.58% Larsen And Toubro Ltd. 0.72% Less than 2 years 2 to 7 years 7 years & above Tata Motors Ltd. 0.67% Other Equity 9.33% **Fund Update:** MMI, Deposits, CBLO & Others 13.57% Exposure to equities has slightly increased to 18.98% from 18.58% and MMI has slightly decreased to 13.57% from 13.81% on a MOM basis.

Pension growth fund continues to be predominantly invested in highest rated fixed income instruments.

Pension Enrich Fund

SFIN No.ULIF00404/03/03BSLIENRICH109



Date of Inception: 12-Mar-03 **About The Fund**

OBJECTIVE: This Investment Fund Option helps build your capital and generate better returns at moderate level of risk, over a medium or long-term period through a proper balance of investment in equity and debt.

STRATEGY: To generate better return with moderate level of risk through active management of fixed income portfolio and focus on creating a long-term equity portfolio, which will enhance yield of the composite portfolio with low level of risk.

NAV as on 31st December 2016: ₹ 46.2131

BENCHMARK: BSE 100, Crisil Composite Bond Fund Index & Crisil Liquid Fund Index

Asset held as on 31st December 2016: ₹ 149.43 Cr FUND MANAGER: Mr. Dhrumil Shah (Equity), Mr. Ajit Kumar PPB (Debt)





SECURITIES

GOVERNMENT SECURITIES

CORPORATE DEBT

8.28% Government Of India 2027 7.59% Government Of India 2026

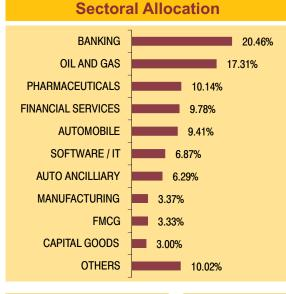
8.3% Government Of India 2042 9.15% Government Of India 2024 8.6% Government Of India 2028

24.59%	
9.20%	
7.12%	
5.25%	
1.52%	
1.50%	

Holding

40.15%

9.25% Power Grid Corpn. Of India Ltd. 2027 7.53% 9.2% Cholamandalam Investment And Finance Co. Ltd. 2019 5.10% 3.55% 8.12% Export Import Bank Of India 2031 9.81% Power Finance Corpn. Ltd. 2018 2.59% 9.95% Food Corporation Of India 2022 2.21% 9.55% Hindalco Industries Ltd. 2022 2.13% 9.18% Housing Development Finance Corpn. Ltd. 2018 2.04% 8.74% Mahindra Rural Housing Finance Ltd 2019 2.02% 8.9% Steel Authority Of India Ltd. 2019 2.01% 9.37% Power Finance Corpn. Ltd. 2024 1.48% Other Corporate Debt 9.51%



Modified Duration Maturity (in years)

5.35

8.70

Yield to Maturity

7.42%

Equity

Infosys Ltd. Reliance Industries Ltd. GAIL (India) Ltd. ICICI Bank Ltd. Tata Motors Ltd. Indusind Bank Ltd. State Bank Of India ITC Ltd. HDFC Bank Ltd.

Larsen And Toubro Ltd.

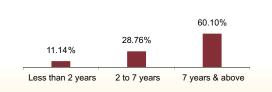
Other Equity

31.30%

1.93% 1.36% 1.35% 1.32% 1.20% 1.14% 1.09% 1.04% 1.03% 0.94% 18.89%

3.95%

Maturity Profile



Fund Update:

Exposure to equities has decreased to 31.30% from 32.60% and MMI has slightly increased to 3.95% from 3.33% on a MOM basis.

Pension enrich fund continues to be predominantly invested in large cap stocks and highest rated fixed income instruments.

MMI, Deposits, CBLO & Others



		Diele Coulife Motoral Found	4.40	9 27% Pural Electrification Corpo Ltd. 2020	0.57
Birla Liquid Plus Fund		Birla Sunlife Mutual Fund 9.75% State Bank Of Bikaner And Jaipur 2019	1.16 0.56	8.37% Rural Electrification Corpn. Ltd. 2020 8.95% HDFC Bank Ltd. 2022	0.57
Corporate Debt	1.19	9.75% State Bank Of Bikaner And Jaipur 2018	0.56	9.74% Tata Sons Ltd. 2024	0.51
8.8% ICICI Home Finance Co. Ltd. 2017	1.19	9.75% State Bank Of Bikaner And Jaipur 2019	0.56	8.4% Power Grid Corpn. Of India Ltd. 2030	0.51
		9.75% State Bank Of Bikaner And Jaipur 2018	0.56	8.87% Export Import Bank Of India 2022	0.50
MMI, Deposits, CBLO & Others	98.81	9.75% State Bank Of Bikaner And Jaipur 2018	0.56	8.2% Power Finance Corpn. Ltd. 2025	0.49
Bharat Financial Inclusion Ltd 2017	9.03 8.21	9.75% State Bank Of Bikaner And Jaipur 2019	0.56	9.37% Power Finance Corpn. Ltd. 2024	0.35
State Bank Of Hyderabad 2017 Indusind Bank Ltd. 2017	8.21	9.75% State Bank Of Bikaner And Jaipur 2020	0.56	9.45% LIC Housing Finance Ltd. 2022	0.33
L&T Infrastructure Finance Ltd. 2017	6.89	9.75% State Bank Of Bikaner And Jaipur 2018	0.56	9.25% LIC Housing Finance Ltd. 2022	0.33
L&T Fincorp Ltd 2017	6.29	9.75% State Bank Of Bikaner And Jaipur 2018	0.56	8.85% Axis Bank Ltd. 2024	0.33
8.05% DCB Bank Limited 2017	5.95	9.75% State Bank Of Bikaner And Jaipur 2018	0.56	9.5% Housing Development Finance Corpn. Ltd. 202	22 0.17
7.25% HDFC Bank Ltd. 2017	5.95	9.75% State Bank Of Bikaner And Jaipur 2018	0.56	10.1% Power Grid Corpn. Of India Ltd. 2022	0.11
Can Fin Homes Ltd. 2017	4.10	9.75% State Bank Of Bikaner And Jaipur 2018	0.56	2% Tata Steel Ltd. 2022	0.08
7.9% Axis Bank Ltd. 2017	3.57	9.75% State Bank Of Bikaner And Jaipur 2019	0.56	MMI, Deposits, CBLO & Others	5.63
Canara Bank 2017	3.53	UTI Mutual Fund	0.10	HDFC MF	2.01
Corporation Bank 2017	3.52	Cash & Cash Equivalent	8.72	UTI Mutual Fund	0.18
Kotak Mahindra Invsts. Ltd. 2017	3.45				
Bank Of Maharashtra 2017 Kotak Mahindra Invsts. Ltd. 2017	3.29 3.26	Birla Income Advantage Fund		SBI Mutual Fund	0.13
Cholamandalam Investment And Finance Co. Ltd. 2		0	E0.07	Cash & Cash Equivalent	3.31
Cholamandalam Investment And Finance Co. Ltd. 2			50.97	Pirla Incomo Advantaga Cuaranta	od
HDFC Bank Ltd. 2017	2.03	7.59% Government Of India 2029 6.97% Government Of India 2026	11.66 9.71	Birla Income Advantage Guarantee	ea
UTI Mutual Fund	1.85	8.17% Government Of India 2026	4.90	Government Securities	29.90
SBI Mutual Fund	1.83	8.24% Government Of India 2033	4.49	7.35% Government Of India 2024	10.54
Birla Sunlife Mutual Fund	1.74	7.88% Government Of India 2030	4.22	7.59% Government Of India 2029	4.82
Equitas Finance Limited 2017	1.69	7.61% Government Of India 2030	4.16	8.83% Government Of India 2041	4.78
7.9% Axis Bank Ltd. 2017	1.19	8.21% State Government Of Rajasthan 2026	4.16	8.79% Government Of India 2021	3.75
8% Axis Bank Ltd. 2017	1.19	8.13% Government Of India 2045	2.26	8.6% Government Of India 2028	2.28
8% Axis Bank Ltd. 2017	1.19	7.59% Government Of India 2026 6.62% Government Of India 2051	1.67 1.50	8.13% Government Of India 2045	2.26
HDB Financial Services Ltd 2017	1.15	8.83% Government Of India 2041	0.92	8.3% Government Of India 2040	1.14
7.4% Corporation Bank 2017 7.65% Corporation Bank 2017	1.13 1.13	8.97% Government Of India 2030	0.55	8.17% Government Of India 2044	0.34
HDFC MF	0.85	8.3% Government Of India 2040	0.53	Corporate Debt	60.31
Cash & Cash Equivalent	2.18	8.28% Government Of India 2027	0.26	8.12% Export Import Bank Of India 2031	5.38
·			43.40	8.14% Nuclear Power Corpn. Of India Ltd. 2026	4.31
Birla Assure Fund		8.05% NTPC Ltd. 2026	2.46	8.13% Power Grid Corpn. Of India Ltd. 2022	4.20
Government Securities	4.66	8.85% Tata Capital Financial Services Limited 2019	2.38	9.2% Cholamandalam Investment And Finance	
9.2% Government Of India 2030	4.66	8.12% ONGC Mangalore Petrochemicals Limited 2019		Co. Ltd. 2019	4.13
9.2% Government Of India 2030 Corporate Debt		9.6% Hindalco Industries Ltd. 2022	1.67	8.72% Kotak Mahindra Bank Ltd. 2022	4.13 3.19
	4.66 65.89 5.50	9.6% Hindalco Industries Ltd. 2022 8.72% Kotak Mahindra Bank Ltd. 2022	1.67 1.64	8.72% Kotak Mahindra Bank Ltd. 2022 9.13% Cholamandalam Investment And Finance	3.19
Corporate Debt	65.89 5.50	9.6% Hindalco Industries Ltd. 2022 8.72% Kotak Mahindra Bank Ltd. 2022 8.2% Power Grid Corpn. Of India Ltd. 2025	1.67 1.64 1.64	8.72% Kotak Mahindra Bank Ltd. 2022	
9.81% Power Finance Corpn. Ltd. 2018 8.12% ONGC Mangalore Petrochemicals Limited 2 8.37% Rural Electrification Corpn. Ltd. 2020	5.50 019 3.46 2.93	9.6% Hindalco Industries Ltd. 2022 8.72% Kotak Mahindra Bank Ltd. 2022 8.2% Power Grid Corpn. Of India Ltd. 2025 8.45% Housing Development Finance Corpn. Ltd. 2020	1.67 1.64 1.64 6 1.63	8.72% Kotak Mahindra Bank Ltd. 2022 9.13% Cholamandalam Investment And Finance Co. Ltd. 2019	3.19
9.81% Power Finance Corpn. Ltd. 2018 8.12% ONGC Mangalore Petrochemicals Limited 2 8.37% Rural Electrification Corpn. Ltd. 2020 8.4% Power Grid Corpn. Of India Ltd. 2020	5.50 019 3.46 2.93 2.93	9.6% Hindalco Industries Ltd. 2022 8.72% Kotak Mahindra Bank Ltd. 2022 8.2% Power Grid Corpn. Of India Ltd. 2025 8.45% Housing Development Finance Corpn. Ltd. 2020 8.75% Housing Development Finance Corpn. Ltd. 2020	1.67 1.64 1.64 6 1.63	8.72% Kotak Mahindra Bank Ltd. 2022 9.13% Cholamandalam Investment And Finance Co. Ltd. 2019 8.5% Repco Home Finance Ltd 2019 8.5% NHPC Ltd. 2030 9.25% Power Grid Corpn. Of India Ltd. 2027	3.19 3.09 3.04 2.77 2.28
Corporate Debt 9.81% Power Finance Corpn. Ltd. 2018 8.12% ONGC Mangalore Petrochemicals Limited 2 8.37% Rural Electrification Corpn. Ltd. 2020 8.4% Power Grid Corpn. Of India Ltd. 2020 8.4% Larsen & Toubro Ltd. 2020	5.50 019 3.46 2.93 2.93 2.93	9.6% Hindalco Industries Ltd. 2022 8.72% Kotak Mahindra Bank Ltd. 2022 8.2% Power Grid Corpn. Of India Ltd. 2025 8.45% Housing Development Finance Corpn. Ltd. 2029 8.75% Housing Development Finance Corpn. Ltd. 2029 9.13% Cholamandalam Investment And Finance	1.67 1.64 1.64 6 1.63 1 1.62	8.72% Kotak Mahindra Bank Ltd. 2022 9.13% Cholamandalam Investment And Finance Co. Ltd. 2019 8.5% Repco Home Finance Ltd 2019 8.5% NHPC Ltd. 2030 9.25% Power Grid Corpn. Of India Ltd. 2027 9.4% Rural Electrification Corpn. Ltd. 2021	3.19 3.09 3.04 2.77 2.28 2.19
9.81% Power Finance Corpn. Ltd. 2018 8.12% ONGC Mangalore Petrochemicals Limited 2 8.37% Rural Electrification Corpn. Ltd. 2020 8.4% Power Grid Corpn. Of India Ltd. 2020	5.50 019 3.46 2.93 2.93	9.6% Hindalco Industries Ltd. 2022 8.72% Kotak Mahindra Bank Ltd. 2022 8.2% Power Grid Corpn. Of India Ltd. 2025 8.45% Housing Development Finance Corpn. Ltd. 2020 8.75% Housing Development Finance Corpn. Ltd. 2029 9.13% Cholamandalam Investment And Finance Co. Ltd. 2019	1.67 1.64 1.64 5 1.63 1 1.62	8.72% Kotak Mahindra Bank Ltd. 2022 9.13% Cholamandalam Investment And Finance Co. Ltd. 2019 8.5% Repco Home Finance Ltd 2019 8.5% NHPC Ltd. 2030 9.25% Power Grid Corpn. Of India Ltd. 2027 9.4% Rural Electrification Corpn. Ltd. 2021 8.2% Power Finance Corpn. Ltd. 2025	3.19 3.09 3.04 2.77 2.28 2.19 2.12
Corporate Debt 9.81% Power Finance Corpn. Ltd. 2018 8.12% ONGC Mangalore Petrochemicals Limited 2 8.37% Rural Electrification Corpn. Ltd. 2020 8.4% Power Grid Corpn. Of India Ltd. 2020 8.4% Larsen & Toubro Ltd. 2020 8.5% NHPC Ltd. 2019	5.50 019 3.46 2.93 2.93 2.93 2.93	9.6% Hindalco Industries Ltd. 2022 8.72% Kotak Mahindra Bank Ltd. 2022 8.2% Power Grid Corpn. Of India Ltd. 2025 8.45% Housing Development Finance Corpn. Ltd. 2020 8.75% Housing Development Finance Corpn. Ltd. 2029 9.13% Cholamandalam Investment And Finance Co. Ltd. 2019 9.55% Hindalco Industries Ltd. 2022	1.67 1.64 1.64 6 1.63 1 1.62 1.27 1.25	8.72% Kotak Mahindra Bank Ltd. 2022 9.13% Cholamandalam Investment And Finance Co. Ltd. 2019 8.5% Repco Home Finance Ltd 2019 8.5% NHPC Ltd. 2030 9.25% Power Grid Corpn. Of India Ltd. 2027 9.4% Rural Electrification Corpn. Ltd. 2021 8.2% Power Finance Corpn. Ltd. 2025 10.5% AU Financiers (India) Limited 2019	3.19 3.09 3.04 2.77 2.28 2.19 2.12 2.07
Corporate Debt 9.81% Power Finance Corpn. Ltd. 2018 8.12% ONGC Mangalore Petrochemicals Limited 2 8.37% Rural Electrification Corpn. Ltd. 2020 8.4% Power Grid Corpn. Of India Ltd. 2020 8.4% Larsen & Toubro Ltd. 2020 8.5% NHPC Ltd. 2019 8.13% Power Grid Corpn. Of India Ltd. 2020 8.95% Power Finance Corpn. Ltd. 2018 9.13% Cholamandalam Investment And Finance	5.50 019 3.46 2.93 2.93 2.93 2.93 2.91 2.89	9.6% Hindalco Industries Ltd. 2022 8.72% Kotak Mahindra Bank Ltd. 2022 8.2% Power Grid Corpn. Of India Ltd. 2025 8.45% Housing Development Finance Corpn. Ltd. 2029 8.75% Housing Development Finance Corpn. Ltd. 2029 9.13% Cholamandalam Investment And Finance Co. Ltd. 2019 9.55% Hindalco Industries Ltd. 2022 8.83% Export Import Bank Of India 2023	1.67 1.64 1.64 6 1.63 1 1.62 1.27 1.25 1.17	8.72% Kotak Mahindra Bank Ltd. 2022 9.13% Cholamandalam Investment And Finance Co. Ltd. 2019 8.5% Repco Home Finance Ltd 2019 8.5% NHPC Ltd. 2030 9.25% Power Grid Corpn. Of India Ltd. 2027 9.4% Rural Electrification Corpn. Ltd. 2021 8.2% Power Finance Corpn. Ltd. 2025	3.19 3.09 3.04 2.77 2.28 2.19 2.12
Corporate Debt 9.81% Power Finance Corpn. Ltd. 2018 8.12% ONGC Mangalore Petrochemicals Limited 2 8.37% Rural Electrification Corpn. Ltd. 2020 8.4% Power Grid Corpn. Of India Ltd. 2020 8.4% Larsen & Toubro Ltd. 2020 8.5% NHPC Ltd. 2019 8.13% Power Grid Corpn. Of India Ltd. 2020 8.95% Power Finance Corpn. Ltd. 2018 9.13% Cholamandalam Investment And Finance Co. Ltd. 2019	5.50 019 3.46 2.93 2.93 2.93 2.93 2.91 2.89	9.6% Hindalco Industries Ltd. 2022 8.72% Kotak Mahindra Bank Ltd. 2022 8.2% Power Grid Corpn. Of India Ltd. 2025 8.45% Housing Development Finance Corpn. Ltd. 2029 8.75% Housing Development Finance Corpn. Ltd. 2029 9.13% Cholamandalam Investment And Finance Co. Ltd. 2019 9.55% Hindalco Industries Ltd. 2022 8.83% Export Import Bank Of India 2023 6.99% Ultratech Cement Ltd. 2021	1.67 1.64 1.64 6 1.63 1 1.62 1.27 1.25 1.17 0.93	8.72% Kotak Mahindra Bank Ltd. 2022 9.13% Cholamandalam Investment And Finance Co. Ltd. 2019 8.5% Repco Home Finance Ltd 2019 8.5% NHPC Ltd. 2030 9.25% Power Grid Corpn. Of India Ltd. 2027 9.4% Rural Electrification Corpn. Ltd. 2021 8.2% Power Finance Corpn. Ltd. 2025 10.5% AU Financiers (India) Limited 2019 8.74% Mahindra Rural Housing Finance Ltd 2019	3.19 3.09 3.04 2.77 2.28 2.19 2.12 2.07 2.04
Corporate Debt 9.81% Power Finance Corpn. Ltd. 2018 8.12% ONGC Mangalore Petrochemicals Limited 2 8.37% Rural Electrification Corpn. Ltd. 2020 8.4% Power Grid Corpn. Of India Ltd. 2020 8.4% Larsen & Toubro Ltd. 2020 8.5% NHPC Ltd. 2019 8.13% Power Grid Corpn. Of India Ltd. 2020 8.95% Power Finance Corpn. Ltd. 2018 9.13% Cholamandalam Investment And Finance Co. Ltd. 2019 8.85% Axis Finance Limited 2019	5.89 5.50 019 3.46 2.93 2.93 2.93 2.93 2.91 2.89 2.87 2.87	9.6% Hindalco Industries Ltd. 2022 8.72% Kotak Mahindra Bank Ltd. 2022 8.2% Power Grid Corpn. Of India Ltd. 2025 8.45% Housing Development Finance Corpn. Ltd. 2029 8.75% Housing Development Finance Corpn. Ltd. 2029 9.13% Cholamandalam Investment And Finance Co. Ltd. 2019 9.55% Hindalco Industries Ltd. 2022 8.83% Export Import Bank Of India 2023 6.99% Ultratech Cement Ltd. 2021 9.34% Rural Electrification Corpn. Ltd. 2024	1.67 1.64 1.64 6 1.63 1 1.62 1.27 1.25 1.17 0.93 0.87	8.72% Kotak Mahindra Bank Ltd. 2022 9.13% Cholamandalam Investment And Finance Co. Ltd. 2019 8.5% Repco Home Finance Ltd 2019 8.5% NHPC Ltd. 2030 9.25% Power Grid Corpn. Of India Ltd. 2027 9.4% Rural Electrification Corpn. Ltd. 2021 8.2% Power Finance Corpn. Ltd. 2025 10.5% AU Financiers (India) Limited 2019 8.74% Mahindra Rural Housing Finance Ltd 2019 8.8% ICICI Home Finance Co. Ltd. 2017 8.14% Nuclear Power Corpn. Of India Ltd. 2027 9.36% Power Finance Corpn. Ltd. 2021	3.19 3.09 3.04 2.77 2.28 2.19 2.12 2.07 2.04 2.04 1.61 1.09
Corporate Debt 9.81% Power Finance Corpn. Ltd. 2018 8.12% ONGC Mangalore Petrochemicals Limited 2 8.37% Rural Electrification Corpn. Ltd. 2020 8.4% Power Grid Corpn. Of India Ltd. 2020 8.4% Larsen & Toubro Ltd. 2020 8.5% NHPC Ltd. 2019 8.13% Power Grid Corpn. Of India Ltd. 2020 8.95% Power Finance Corpn. Ltd. 2018 9.13% Cholamandalam Investment And Finance Co. Ltd. 2019	5.89 5.50 019 3.46 2.93 2.93 2.93 2.93 2.91 2.89 2.87 2.87	9.6% Hindalco Industries Ltd. 2022 8.72% Kotak Mahindra Bank Ltd. 2022 8.2% Power Grid Corpn. Of India Ltd. 2025 8.45% Housing Development Finance Corpn. Ltd. 2029 8.75% Housing Development Finance Corpn. Ltd. 2029 9.13% Cholamandalam Investment And Finance Co. Ltd. 2019 9.55% Hindalco Industries Ltd. 2022 8.83% Export Import Bank Of India 2023 6.99% Ultratech Cement Ltd. 2021	1.67 1.64 1.64 6 1.63 1 1.62 1.27 1.25 1.17 0.93 0.87 0.86	8.72% Kotak Mahindra Bank Ltd. 2022 9.13% Cholamandalam Investment And Finance Co. Ltd. 2019 8.5% Repco Home Finance Ltd 2019 8.5% NHPC Ltd. 2030 9.25% Power Grid Corpn. Of India Ltd. 2027 9.4% Rural Electrification Corpn. Ltd. 2021 8.2% Power Finance Corpn. Ltd. 2025 10.5% AU Financiers (India) Limited 2019 8.74% Mahindra Rural Housing Finance Ltd 2019 8.8% ICICI Home Finance Co. Ltd. 2017 8.14% Nuclear Power Corpn. Of India Ltd. 2027 9.36% Power Finance Corpn. Ltd. 2021 9.25% Reliance Jio Infocomm Limited 2024	3.19 3.09 3.04 2.77 2.28 2.19 2.12 2.07 2.04 2.04 1.61 1.09 1.09
Corporate Debt 9.81% Power Finance Corpn. Ltd. 2018 8.12% ONGC Mangalore Petrochemicals Limited 2 8.37% Rural Electrification Corpn. Ltd. 2020 8.4% Power Grid Corpn. Of India Ltd. 2020 8.4% Larsen & Toubro Ltd. 2020 8.5% NHPC Ltd. 2019 8.13% Power Grid Corpn. Of India Ltd. 2020 8.95% Power Finance Corpn. Ltd. 2018 9.13% Cholamandalam Investment And Finance Co. Ltd. 2019 8.85% Axis Finance Limited 2019 8.58% Housing Development Finance Corpn. Ltd. 2	65.89 5.50 019 3.46 2.93 2.93 2.93 2.93 2.91 2.89 2.87 2.87 2018 2.86	9.6% Hindalco Industries Ltd. 2022 8.72% Kotak Mahindra Bank Ltd. 2022 8.2% Power Grid Corpn. Of India Ltd. 2025 8.45% Housing Development Finance Corpn. Ltd. 2029 8.75% Housing Development Finance Corpn. Ltd. 2029 9.13% Cholamandalam Investment And Finance Co. Ltd. 2019 9.55% Hindalco Industries Ltd. 2022 8.83% Export Import Bank Of India 2023 6.99% Ultratech Cement Ltd. 2021 9.34% Rural Electrification Corpn. Ltd. 2024 8.93% Power Grid Corpn. Of India Ltd. 2025	1.67 1.64 1.64 6 1.63 1 1.62 1.27 1.25 1.17 0.93 0.87	8.72% Kotak Mahindra Bank Ltd. 2022 9.13% Cholamandalam Investment And Finance Co. Ltd. 2019 8.5% Repco Home Finance Ltd 2019 8.5% NHPC Ltd. 2030 9.25% Power Grid Corpn. Of India Ltd. 2027 9.4% Rural Electrification Corpn. Ltd. 2021 8.2% Power Finance Corpn. Ltd. 2025 10.5% AU Financiers (India) Limited 2019 8.74% Mahindra Rural Housing Finance Ltd 2019 8.8% ICICI Home Finance Co. Ltd. 2017 8.14% Nuclear Power Corpn. Of India Ltd. 2027 9.36% Power Finance Corpn. Ltd. 2021 9.25% Reliance Jio Infocomm Limited 2024 8.84% Power Finance Corpn. Ltd. 2023	3.19 3.09 3.04 2.77 2.28 2.19 2.12 2.07 2.04 1.61 1.09 1.09 1.08
Corporate Debt 9.81% Power Finance Corpn. Ltd. 2018 8.12% ONGC Mangalore Petrochemicals Limited 2 8.37% Rural Electrification Corpn. Ltd. 2020 8.4% Power Grid Corpn. Of India Ltd. 2020 8.4% Larsen & Toubro Ltd. 2020 8.5% NHPC Ltd. 2019 8.13% Power Grid Corpn. Of India Ltd. 2020 8.95% Power Finance Corpn. Ltd. 2018 9.13% Cholamandalam Investment And Finance Co. Ltd. 2019 8.85% Axis Finance Limited 2019 8.55% Repco Home Finance Ltd 2019 8.9% Indiabulls Housing Finance Ltd 2021 9.63% Rural Electrification Corpn. Ltd. 2019	5.89 5.50 019 3.46 2.93 2.93 2.93 2.91 2.89 2.87 2.87 2018 2.86 2.82 2.80 2.67	9.6% Hindalco Industries Ltd. 2022 8.72% Kotak Mahindra Bank Ltd. 2022 8.2% Power Grid Corpn. Of India Ltd. 2025 8.45% Housing Development Finance Corpn. Ltd. 202 8.75% Housing Development Finance Corpn. Ltd. 202 9.13% Cholamandalam Investment And Finance Co. Ltd. 2019 9.55% Hindalco Industries Ltd. 2022 8.83% Export Import Bank Of India 2023 6.99% Ultratech Cement Ltd. 2021 9.34% Rural Electrification Corpn. Ltd. 2024 8.93% Power Grid Corpn. Of India Ltd. 2025 8.4% Nuclear Power Corpn. Of India Ltd. 2029	1.67 1.64 1.64 6 1.63 1 1.62 1.27 1.25 1.17 0.93 0.87 0.86 0.85	8.72% Kotak Mahindra Bank Ltd. 2022 9.13% Cholamandalam Investment And Finance Co. Ltd. 2019 8.5% Repco Home Finance Ltd 2019 8.5% NHPC Ltd. 2030 9.25% Power Grid Corpn. Of India Ltd. 2027 9.4% Rural Electrification Corpn. Ltd. 2021 8.2% Power Finance Corpn. Ltd. 2025 10.5% AU Financiers (India) Limited 2019 8.74% Mahindra Rural Housing Finance Ltd 2019 8.8% ICICI Home Finance Co. Ltd. 2017 8.14% Nuclear Power Corpn. Of India Ltd. 2027 9.36% Power Finance Corpn. Ltd. 2021 9.25% Reliance Jio Infocomm Limited 2024	3.19 3.09 3.04 2.77 2.28 2.19 2.12 2.07 2.04 2.04 1.61 1.09 1.09
Corporate Debt 9.81% Power Finance Corpn. Ltd. 2018 8.12% ONGC Mangalore Petrochemicals Limited 2 8.37% Rural Electrification Corpn. Ltd. 2020 8.4% Power Grid Corpn. Of India Ltd. 2020 8.4% Larsen & Toubro Ltd. 2020 8.5% NHPC Ltd. 2019 8.13% Power Grid Corpn. Of India Ltd. 2020 8.95% Power Finance Corpn. Ltd. 2018 9.13% Cholamandalam Investment And Finance Co. Ltd. 2019 8.85% Axis Finance Limited 2019 8.58% Housing Development Finance Corpn. Ltd. 2 8.5% Repco Home Finance Ltd 2019 8.9% Indiabulls Housing Finance Ltd 2021 9.63% Rural Electrification Corpn. Ltd. 2019 8.7% Sundaram Finance Ltd. 2017	5.89 5.50 019 3.46 2.93 2.93 2.93 2.91 2.89 2.87 2.87 2018 2.86 2.82 2.80	9.6% Hindalco Industries Ltd. 2022 8.72% Kotak Mahindra Bank Ltd. 2022 8.2% Power Grid Corpn. Of India Ltd. 2025 8.45% Housing Development Finance Corpn. Ltd. 202 8.75% Housing Development Finance Corpn. Ltd. 202 9.13% Cholamandalam Investment And Finance Co. Ltd. 2019 9.55% Hindalco Industries Ltd. 2022 8.83% Export Import Bank Of India 2023 6.99% Ultratech Cement Ltd. 2021 9.34% Rural Electrification Corpn. Ltd. 2024 8.93% Power Grid Corpn. Of India Ltd. 2025 8.4% Nuclear Power Corpn. Of India Ltd. 2029 8.5% NHPC Ltd. 2026	1.67 1.64 1.64 6 1.63 1 1.62 1.27 1.25 1.17 0.93 0.87 0.86 0.85	8.72% Kotak Mahindra Bank Ltd. 2022 9.13% Cholamandalam Investment And Finance Co. Ltd. 2019 8.5% Repco Home Finance Ltd 2019 8.5% NHPC Ltd. 2030 9.25% Power Grid Corpn. Of India Ltd. 2027 9.4% Rural Electrification Corpn. Ltd. 2021 8.2% Power Finance Corpn. Ltd. 2025 10.5% AU Financiers (India) Limited 2019 8.74% Mahindra Rural Housing Finance Ltd 2019 8.8% ICICI Home Finance Co. Ltd. 2017 8.14% Nuclear Power Corpn. Of India Ltd. 2027 9.36% Power Finance Corpn. Ltd. 2021 9.25% Reliance Jio Infocomm Limited 2024 8.84% Power Finance Corpn. Ltd. 2023 8.85% Axis Bank Ltd. 2024	3.19 3.09 3.04 2.77 2.28 2.19 2.12 2.07 2.04 2.04 1.61 1.09 1.09 1.08 1.08
Corporate Debt 9.81% Power Finance Corpn. Ltd. 2018 8.12% ONGC Mangalore Petrochemicals Limited 2 8.37% Rural Electrification Corpn. Ltd. 2020 8.4% Power Grid Corpn. Of India Ltd. 2020 8.4% Larsen & Toubro Ltd. 2020 8.5% NHPC Ltd. 2019 8.13% Power Grid Corpn. Of India Ltd. 2020 8.95% Power Finance Corpn. Ltd. 2018 9.13% Cholamandalam Investment And Finance Co. Ltd. 2019 8.85% Axis Finance Limited 2019 8.58% Housing Development Finance Corpn. Ltd. 2 8.5% Repco Home Finance Ltd 2019 8.9% Indiabulls Housing Finance Ltd 2021 9.63% Rural Electrification Corpn. Ltd. 2019 8.7% Sundaram Finance Ltd. 2017 9.2% Cholamandalam Investment And	5.89 5.50 019 3.46 2.93 2.93 2.93 2.91 2.89 2.87 2.87 2018 2.86 2.82 2.80 2.67 2.05	9.6% Hindalco Industries Ltd. 2022 8.72% Kotak Mahindra Bank Ltd. 2022 8.2% Power Grid Corpn. Of India Ltd. 2025 8.45% Housing Development Finance Corpn. Ltd. 202 8.75% Housing Development Finance Corpn. Ltd. 202 9.13% Cholamandalam Investment And Finance Co. Ltd. 2019 9.55% Hindalco Industries Ltd. 2022 8.83% Export Import Bank Of India 2023 6.99% Ultratech Cement Ltd. 2021 9.34% Rural Electrification Corpn. Ltd. 2024 8.93% Power Grid Corpn. Of India Ltd. 2025 8.4% Nuclear Power Corpn. Of India Ltd. 2029 8.5% NHPC Ltd. 2026 8.4% Power Grid Corpn. Of India Ltd. 2029	1.67 1.64 1.64 6 1.63 1 1.62 1.27 1.25 1.17 0.93 0.87 0.86 0.85 0.85	8.72% Kotak Mahindra Bank Ltd. 2022 9.13% Cholamandalam Investment And Finance Co. Ltd. 2019 8.5% Repco Home Finance Ltd 2019 8.5% NHPC Ltd. 2030 9.25% Power Grid Corpn. Of India Ltd. 2027 9.4% Rural Electrification Corpn. Ltd. 2021 8.2% Power Finance Corpn. Ltd. 2025 10.5% AU Financiers (India) Limited 2019 8.74% Mahindra Rural Housing Finance Ltd 2019 8.8% ICICI Home Finance Co. Ltd. 2017 8.14% Nuclear Power Corpn. Of India Ltd. 2027 9.36% Power Finance Corpn. Ltd. 2021 9.25% Reliance Jio Infocomm Limited 2024 8.84% Power Finance Corpn. Ltd. 2023 8.85% Axis Bank Ltd. 2024 9.44% LIC Housing Finance Ltd. 2019	3.19 3.09 3.04 2.77 2.28 2.19 2.12 2.07 2.04 1.61 1.09 1.09 1.08 1.08 1.05
Corporate Debt 9.81% Power Finance Corpn. Ltd. 2018 8.12% ONGC Mangalore Petrochemicals Limited 2 8.37% Rural Electrification Corpn. Ltd. 2020 8.4% Power Grid Corpn. Of India Ltd. 2020 8.4% Larsen & Toubro Ltd. 2020 8.5% NHPC Ltd. 2019 8.13% Power Grid Corpn. Of India Ltd. 2020 8.95% Power Finance Corpn. Ltd. 2018 9.13% Cholamandalam Investment And Finance Co. Ltd. 2019 8.85% Axis Finance Limited 2019 8.58% Housing Development Finance Corpn. Ltd. 2 8.5% Repco Home Finance Ltd 2019 8.9% Indiabulls Housing Finance Ltd 2021 9.63% Rural Electrification Corpn. Ltd. 2019 8.7% Sundaram Finance Ltd. 2017	5.89 5.50 019 3.46 2.93 2.93 2.93 2.91 2.89 2.87 2.87 2018 2.86 2.82 2.80 2.67	9.6% Hindalco Industries Ltd. 2022 8.72% Kotak Mahindra Bank Ltd. 2022 8.2% Power Grid Corpn. Of India Ltd. 2025 8.45% Housing Development Finance Corpn. Ltd. 202 8.75% Housing Development Finance Corpn. Ltd. 202 9.13% Cholamandalam Investment And Finance Co. Ltd. 2019 9.55% Hindalco Industries Ltd. 2022 8.83% Export Import Bank Of India 2023 6.99% Ultratech Cement Ltd. 2021 9.34% Rural Electrification Corpn. Ltd. 2024 8.93% Power Grid Corpn. Of India Ltd. 2025 8.4% Nuclear Power Corpn. Of India Ltd. 2029 8.5% NHPC Ltd. 2026 8.4% Power Grid Corpn. Of India Ltd. 2029 8.4% Power Grid Corpn. Of India Ltd. 2029	1.67 1.64 1.64 6 1.63 1 1.62 1.27 1.25 1.17 0.93 0.87 0.86 0.85 0.85 0.84 0.84	8.72% Kotak Mahindra Bank Ltd. 2022 9.13% Cholamandalam Investment And Finance Co. Ltd. 2019 8.5% Repco Home Finance Ltd 2019 8.5% NHPC Ltd. 2030 9.25% Power Grid Corpn. Of India Ltd. 2027 9.4% Rural Electrification Corpn. Ltd. 2021 8.2% Power Finance Corpn. Ltd. 2025 10.5% AU Financiers (India) Limited 2019 8.74% Mahindra Rural Housing Finance Ltd 2019 8.8% ICICI Home Finance Co. Ltd. 2017 8.14% Nuclear Power Corpn. Of India Ltd. 2027 9.36% Power Finance Corpn. Ltd. 2021 9.25% Reliance Jio Infocomm Limited 2024 8.84% Power Finance Corpn. Ltd. 2023 8.85% Axis Bank Ltd. 2024 9.44% LIC Housing Finance Ltd. 2019 8.37% NABARD 2020 8.4% Larsen & Toubro Ltd. 2020 8.51% India Infradebt Ltd. 2021	3.19 3.09 3.04 2.77 2.28 2.19 2.12 2.07 2.04 2.04 1.61 1.09 1.09 1.08 1.05 1.05 1.05
Corporate Debt 9.81% Power Finance Corpn. Ltd. 2018 8.12% ONGC Mangalore Petrochemicals Limited 2 8.37% Rural Electrification Corpn. Ltd. 2020 8.4% Power Grid Corpn. Of India Ltd. 2020 8.4% Larsen & Toubro Ltd. 2020 8.5% NHPC Ltd. 2019 8.13% Power Grid Corpn. Of India Ltd. 2020 8.95% Power Finance Corpn. Ltd. 2018 9.13% Cholamandalam Investment And Finance Co. Ltd. 2019 8.85% Axis Finance Limited 2019 8.58% Housing Development Finance Corpn. Ltd. 2 8.5% Repco Home Finance Ltd 2019 8.9% Indiabulls Housing Finance Ltd 2021 9.63% Rural Electrification Corpn. Ltd. 2019 8.7% Sundaram Finance Ltd. 2017 9.2% Cholamandalam Investment And Finance Co. Ltd. 2019	65.89 5.50 019 3.46 2.93 2.93 2.93 2.91 2.89 2.87 2.87 2.87 2.018 2.86 2.82 2.80 2.67 2.05	9.6% Hindalco Industries Ltd. 2022 8.72% Kotak Mahindra Bank Ltd. 2022 8.2% Power Grid Corpn. Of India Ltd. 2025 8.45% Housing Development Finance Corpn. Ltd. 2029 8.75% Housing Development Finance Corpn. Ltd. 2029 9.13% Cholamandalam Investment And Finance Co. Ltd. 2019 9.55% Hindalco Industries Ltd. 2022 8.83% Export Import Bank Of India 2023 6.99% Ultratech Cement Ltd. 2021 9.34% Rural Electrification Corpn. Ltd. 2024 8.93% Power Grid Corpn. Of India Ltd. 2025 8.4% Nuclear Power Corpn. Of India Ltd. 2029 8.5% NHPC Ltd. 2026 8.4% Power Grid Corpn. Of India Ltd. 2029 8.4% Power Grid Corpn. Of India Ltd. 2028 9.25% Reliance Jio Infocomm Limited 2024	1.67 1.64 1.64 6 1.63 1 1.62 1.27 1.25 1.17 0.93 0.87 0.86 0.85 0.85 0.84 0.84	8.72% Kotak Mahindra Bank Ltd. 2022 9.13% Cholamandalam Investment And Finance Co. Ltd. 2019 8.5% Repco Home Finance Ltd 2019 8.5% NHPC Ltd. 2030 9.25% Power Grid Corpn. Of India Ltd. 2027 9.4% Rural Electrification Corpn. Ltd. 2021 8.2% Power Finance Corpn. Ltd. 2025 10.5% AU Financiers (India) Limited 2019 8.74% Mahindra Rural Housing Finance Ltd 2019 8.8% ICICI Home Finance Co. Ltd. 2017 8.14% Nuclear Power Corpn. Of India Ltd. 2027 9.36% Power Finance Corpn. Ltd. 2021 9.25% Reliance Jio Infocomm Limited 2024 8.84% Power Finance Corpn. Ltd. 2023 8.85% Axis Bank Ltd. 2024 9.44% LIC Housing Finance Ltd. 2019 8.37% NABARD 2020 8.4% Larsen & Toubro Ltd. 2020 8.51% India Infradebt Ltd 2021 8.49% L&T Infra Debt Fund Limited 2025	3.19 3.09 3.04 2.77 2.28 2.19 2.12 2.07 2.04 2.04 1.61 1.09 1.08 1.08 1.05 1.05 1.05 1.05 1.04 1.02
Corporate Debt 9.81% Power Finance Corpn. Ltd. 2018 8.12% ONGC Mangalore Petrochemicals Limited 2 8.37% Rural Electrification Corpn. Ltd. 2020 8.4% Power Grid Corpn. Of India Ltd. 2020 8.4% Larsen & Toubro Ltd. 2020 8.5% NHPC Ltd. 2019 8.13% Power Grid Corpn. Of India Ltd. 2020 8.95% Power Finance Corpn. Ltd. 2018 9.13% Cholamandalam Investment And Finance Co. Ltd. 2019 8.85% Axis Finance Limited 2019 8.58% Housing Development Finance Corpn. Ltd. 2018 8.5% Repco Home Finance Ltd 2019 8.9% Indiabulls Housing Finance Ltd 2021 9.63% Rural Electrification Corpn. Ltd. 2019 8.7% Sundaram Finance Ltd. 2017 9.2% Cholamandalam Investment And Finance Co. Ltd. 2019 8.37% NABARD 2020 8.74% Mahindra Rural Housing Finance Ltd 2019 6.99% Ultratech Cement Ltd. 2021	5.89 5.50 019 3.46 2.93 2.93 2.93 2.91 2.89 2.87 2.87 2.87 2.018 2.86 2.82 2.80 2.67 2.05 2.01 1.76 1.70 1.67	9.6% Hindalco Industries Ltd. 2022 8.72% Kotak Mahindra Bank Ltd. 2022 8.2% Power Grid Corpn. Of India Ltd. 2025 8.45% Housing Development Finance Corpn. Ltd. 202 8.75% Housing Development Finance Corpn. Ltd. 202 9.13% Cholamandalam Investment And Finance Co. Ltd. 2019 9.55% Hindalco Industries Ltd. 2022 8.83% Export Import Bank Of India 2023 6.99% Ultratech Cement Ltd. 2021 9.34% Rural Electrification Corpn. Ltd. 2024 8.93% Power Grid Corpn. Of India Ltd. 2025 8.4% Nuclear Power Corpn. Of India Ltd. 2029 8.5% NHPC Ltd. 2026 8.4% Power Grid Corpn. Of India Ltd. 2029 8.4% Power Grid Corpn. Of India Ltd. 2028 9.25% Reliance Jio Infocomm Limited 2024 8.5% NHPC Ltd. 2025	1.67 1.64 1.64 6 1.63 1 1.62 1.27 1.25 1.17 0.93 0.87 0.86 0.85 0.85 0.84 0.84	8.72% Kotak Mahindra Bank Ltd. 2022 9.13% Cholamandalam Investment And Finance Co. Ltd. 2019 8.5% Repco Home Finance Ltd 2019 8.5% NHPC Ltd. 2030 9.25% Power Grid Corpn. Of India Ltd. 2027 9.4% Rural Electrification Corpn. Ltd. 2021 8.2% Power Finance Corpn. Ltd. 2025 10.5% AU Financiers (India) Limited 2019 8.74% Mahindra Rural Housing Finance Ltd 2019 8.8% ICICI Home Finance Co. Ltd. 2017 8.14% Nuclear Power Corpn. Of India Ltd. 2027 9.36% Power Finance Corpn. Ltd. 2021 9.25% Reliance Jio Infocomm Limited 2024 8.84% Power Finance Corpn. Ltd. 2023 8.85% Axis Bank Ltd. 2024 9.44% LIC Housing Finance Ltd. 2019 8.37% NABARD 2020 8.4% Larsen & Toubro Ltd. 2020 8.51% India Infradebt Ltd 2021 8.49% L&T Infra Debt Fund Limited 2025 9% Indiabulls Housing Finance Ltd. 2019	3.19 3.09 3.04 2.77 2.28 2.19 2.12 2.07 2.04 1.61 1.09 1.09 1.08 1.05 1.05 1.05 1.04 1.02 1.01
Corporate Debt 9.81% Power Finance Corpn. Ltd. 2018 8.12% ONGC Mangalore Petrochemicals Limited 2 8.37% Rural Electrification Corpn. Ltd. 2020 8.4% Power Grid Corpn. Of India Ltd. 2020 8.4% Larsen & Toubro Ltd. 2020 8.5% NHPC Ltd. 2019 8.13% Power Grid Corpn. Of India Ltd. 2020 8.95% Power Finance Corpn. Ltd. 2018 9.13% Cholamandalam Investment And Finance Co. Ltd. 2019 8.85% Axis Finance Limited 2019 8.58% Housing Development Finance Corpn. Ltd. 2018 8.5% Repco Home Finance Ltd 2019 8.9% Indiabulls Housing Finance Ltd 2021 9.63% Rural Electrification Corpn. Ltd. 2019 8.7% Sundaram Finance Ltd. 2017 9.2% Cholamandalam Investment And Finance Co. Ltd. 2019 8.37% NABARD 2020 8.74% Mahindra Rural Housing Finance Ltd 2019 6.99% Ultratech Cement Ltd. 2021 9.3% Power Grid Corpn. Of India Ltd. 2018	5.89 5.50 019 3.46 2.93 2.93 2.93 2.91 2.89 2.87 2.87 2018 2.86 2.82 2.80 2.67 2.05 2.01 1.76 1.70 1.67 1.46	9.6% Hindalco Industries Ltd. 2022 8.72% Kotak Mahindra Bank Ltd. 2022 8.2% Power Grid Corpn. Of India Ltd. 2025 8.45% Housing Development Finance Corpn. Ltd. 2029 8.75% Housing Development Finance Corpn. Ltd. 2029 9.13% Cholamandalam Investment And Finance Co. Ltd. 2019 9.55% Hindalco Industries Ltd. 2022 8.83% Export Import Bank Of India 2023 6.99% Ultratech Cement Ltd. 2021 9.34% Rural Electrification Corpn. Ltd. 2024 8.93% Power Grid Corpn. Of India Ltd. 2025 8.4% Nuclear Power Corpn. Of India Ltd. 2029 8.5% NHPC Ltd. 2026 8.4% Power Grid Corpn. Of India Ltd. 2029 8.4% Power Grid Corpn. Of India Ltd. 2028 9.25% Reliance Jio Infocomm Limited 2024 8.5% NHPC Ltd. 2025 8.65% Power Finance Corpn. Ltd. 2024	1.67 1.64 1.64 6 1.63 1 1.62 1.27 1.25 1.17 0.93 0.87 0.86 0.85 0.85 0.84 0.84 0.84	8.72% Kotak Mahindra Bank Ltd. 2022 9.13% Cholamandalam Investment And Finance Co. Ltd. 2019 8.5% Repco Home Finance Ltd 2019 8.5% NHPC Ltd. 2030 9.25% Power Grid Corpn. Of India Ltd. 2027 9.4% Rural Electrification Corpn. Ltd. 2021 8.2% Power Finance Corpn. Ltd. 2025 10.5% AU Financiers (India) Limited 2019 8.74% Mahindra Rural Housing Finance Ltd 2019 8.8% ICICI Home Finance Co. Ltd. 2017 8.14% Nuclear Power Corpn. Of India Ltd. 2027 9.36% Power Finance Corpn. Ltd. 2021 9.25% Reliance Jio Infocomm Limited 2024 8.84% Power Finance Corpn. Ltd. 2023 8.85% Axis Bank Ltd. 2024 9.44% LIC Housing Finance Ltd. 2019 8.37% NABARD 2020 8.4% Larsen & Toubro Ltd. 2020 8.51% India Infradebt Ltd 2021 8.49% L&T Infra Debt Fund Limited 2025 9% Indiabulls Housing Finance Ltd. 2019 9.23% LIC Housing Finance Ltd. 2029	3.19 3.09 3.04 2.77 2.28 2.19 2.12 2.07 2.04 1.61 1.09 1.08 1.08 1.05 1.05 1.05 1.04 1.02 1.01 0.76
Corporate Debt 9.81% Power Finance Corpn. Ltd. 2018 8.12% ONGC Mangalore Petrochemicals Limited 2 8.37% Rural Electrification Corpn. Ltd. 2020 8.4% Power Grid Corpn. Of India Ltd. 2020 8.4% Larsen & Toubro Ltd. 2020 8.5% NHPC Ltd. 2019 8.13% Power Grid Corpn. Of India Ltd. 2020 8.95% Power Finance Corpn. Ltd. 2018 9.13% Cholamandalam Investment And Finance Co. Ltd. 2019 8.85% Axis Finance Limited 2019 8.58% Housing Development Finance Corpn. Ltd. 2018 8.5% Repco Home Finance Ltd 2019 8.9% Indiabulls Housing Finance Ltd 2021 9.63% Rural Electrification Corpn. Ltd. 2019 8.7% Sundaram Finance Ltd. 2017 9.2% Cholamandalam Investment And Finance Co. Ltd. 2019 8.37% NABARD 2020 8.74% Mahindra Rural Housing Finance Ltd 2019 6.99% Ultratech Cement Ltd. 2021 9.3% Power Grid Corpn. Of India Ltd. 2018 10.5% AU Financiers (India) Limited 2019	5.89 5.50 019 3.46 2.93 2.93 2.93 2.91 2.89 2.87 2.87 2.87 2.018 2.86 2.82 2.80 2.67 2.05 2.01 1.76 1.70 1.67 1.46 1.44	9.6% Hindalco Industries Ltd. 2022 8.72% Kotak Mahindra Bank Ltd. 2022 8.2% Power Grid Corpn. Of India Ltd. 2025 8.45% Housing Development Finance Corpn. Ltd. 2029 8.75% Housing Development Finance Corpn. Ltd. 2029 9.13% Cholamandalam Investment And Finance Co. Ltd. 2019 9.55% Hindalco Industries Ltd. 2022 8.83% Export Import Bank Of India 2023 6.99% Ultratech Cement Ltd. 2021 9.34% Rural Electrification Corpn. Ltd. 2024 8.93% Power Grid Corpn. Of India Ltd. 2025 8.4% Nuclear Power Corpn. Of India Ltd. 2029 8.5% NHPC Ltd. 2026 8.4% Power Grid Corpn. Of India Ltd. 2028 9.25% Reliance Jio Infocomm Limited 2024 8.5% NHPC Ltd. 2025 8.65% Power Finance Corpn. Ltd. 2024	1.67 1.64 1.64 6 1.63 1 1.62 1.27 1.25 1.17 0.93 0.87 0.86 0.85 0.85 0.84 0.84 0.84	8.72% Kotak Mahindra Bank Ltd. 2022 9.13% Cholamandalam Investment And Finance Co. Ltd. 2019 8.5% Repco Home Finance Ltd 2019 8.5% NHPC Ltd. 2030 9.25% Power Grid Corpn. Of India Ltd. 2027 9.4% Rural Electrification Corpn. Ltd. 2021 8.2% Power Finance Corpn. Ltd. 2025 10.5% AU Financiers (India) Limited 2019 8.74% Mahindra Rural Housing Finance Ltd 2019 8.8% ICICI Home Finance Co. Ltd. 2017 8.14% Nuclear Power Corpn. Of India Ltd. 2027 9.36% Power Finance Corpn. Ltd. 2021 9.25% Reliance Jio Infocomm Limited 2024 8.84% Power Finance Corpn. Ltd. 2023 8.85% Axis Bank Ltd. 2024 9.44% LIC Housing Finance Ltd. 2019 8.37% NABARD 2020 8.4% Larsen & Toubro Ltd. 2020 8.51% India Infradebt Ltd 2021 8.49% L&T Infra Debt Fund Limited 2025 9% Indiabulls Housing Finance Ltd. 2019	3.19 3.09 3.04 2.77 2.28 2.19 2.12 2.07 2.04 1.61 1.09 1.09 1.08 1.05 1.05 1.05 1.04 1.02 1.01
Corporate Debt 9.81% Power Finance Corpn. Ltd. 2018 8.12% ONGC Mangalore Petrochemicals Limited 2 8.37% Rural Electrification Corpn. Ltd. 2020 8.4% Power Grid Corpn. Of India Ltd. 2020 8.4% Larsen & Toubro Ltd. 2020 8.5% NHPC Ltd. 2019 8.13% Power Grid Corpn. Of India Ltd. 2020 8.95% Power Finance Corpn. Ltd. 2018 9.13% Cholamandalam Investment And Finance Co. Ltd. 2019 8.85% Axis Finance Limited 2019 8.58% Housing Development Finance Corpn. Ltd. 2018 8.5% Repco Home Finance Ltd 2019 8.9% Indiabulls Housing Finance Ltd 2021 9.63% Rural Electrification Corpn. Ltd. 2019 8.7% Sundaram Finance Ltd. 2017 9.2% Cholamandalam Investment And Finance Co. Ltd. 2019 8.37% NABARD 2020 8.74% Mahindra Rural Housing Finance Ltd 2019 6.99% Ultratech Cement Ltd. 2021 9.3% Power Grid Corpn. Of India Ltd. 2018	5.89 5.50 019 3.46 2.93 2.93 2.93 2.91 2.89 2.87 2.87 2018 2.86 2.82 2.80 2.67 2.05 2.01 1.76 1.70 1.67 1.46	9.6% Hindalco Industries Ltd. 2022 8.72% Kotak Mahindra Bank Ltd. 2022 8.2% Power Grid Corpn. Of India Ltd. 2025 8.45% Housing Development Finance Corpn. Ltd. 2029 8.75% Housing Development Finance Corpn. Ltd. 2029 9.13% Cholamandalam Investment And Finance Co. Ltd. 2019 9.55% Hindalco Industries Ltd. 2022 8.83% Export Import Bank Of India 2023 6.99% Ultratech Cement Ltd. 2021 9.34% Rural Electrification Corpn. Ltd. 2024 8.93% Power Grid Corpn. Of India Ltd. 2025 8.4% Nuclear Power Corpn. Of India Ltd. 2029 8.5% NHPC Ltd. 2026 8.4% Power Grid Corpn. Of India Ltd. 2028 9.25% Reliance Jio Infocomm Limited 2024 8.5% NHPC Ltd. 2025 8.65% Power Finance Corpn. Ltd. 2024 8.5% NHPC Ltd. 2025 8.65% Power Grid Corpn. Of India Ltd. 2024 8.4% Power Grid Corpn. Of India Ltd. 2024 8.4% Power Grid Corpn. Of India Ltd. 2024 8.4% Power Grid Corpn. Of India Ltd. 2026 8.4% Power Grid Corpn. Of India Ltd. 2026	1.67 1.64 1.64 6 1.63 1 1.62 1.27 1.25 1.17 0.93 0.87 0.86 0.85 0.85 0.84 0.84 0.84 0.84 0.84	8.72% Kotak Mahindra Bank Ltd. 2022 9.13% Cholamandalam Investment And Finance Co. Ltd. 2019 8.5% Repco Home Finance Ltd 2019 8.5% NHPC Ltd. 2030 9.25% Power Grid Corpn. Of India Ltd. 2027 9.4% Rural Electrification Corpn. Ltd. 2021 8.2% Power Finance Corpn. Ltd. 2025 10.5% AU Financiers (India) Limited 2019 8.74% Mahindra Rural Housing Finance Ltd 2019 8.8% ICICI Home Finance Co. Ltd. 2017 8.14% Nuclear Power Corpn. Of India Ltd. 2027 9.36% Power Finance Corpn. Ltd. 2021 9.25% Reliance Jio Infocomm Limited 2024 8.84% Power Finance Corpn. Ltd. 2023 8.85% Axis Bank Ltd. 2024 9.44% LIC Housing Finance Ltd. 2019 8.37% NABARD 2020 8.4% Larsen & Toubro Ltd. 2020 8.51% India Infradebt Ltd 2021 8.49% L&T Infra Debt Fund Limited 2025 9% Indiabulls Housing Finance Ltd. 2019 9.23% LIC Housing Finance Ltd. 2019	3.19 3.09 3.04 2.77 2.28 2.19 2.12 2.07 2.04 2.04 1.61 1.09 1.08 1.08 1.05 1.05 1.05 1.05 1.04 1.02 1.01 0.76 0.74
Corporate Debt 9.81% Power Finance Corpn. Ltd. 2018 8.12% ONGC Mangalore Petrochemicals Limited 2 8.37% Rural Electrification Corpn. Ltd. 2020 8.4% Power Grid Corpn. Of India Ltd. 2020 8.4% Larsen & Toubro Ltd. 2020 8.5% NHPC Ltd. 2019 8.13% Power Grid Corpn. Of India Ltd. 2020 8.95% Power Finance Corpn. Ltd. 2018 9.13% Cholamandalam Investment And Finance Co. Ltd. 2019 8.85% Axis Finance Limited 2019 8.58% Housing Development Finance Corpn. Ltd. 2 8.5% Repco Home Finance Ltd 2019 8.9% Indiabulls Housing Finance Ltd 2021 9.63% Rural Electrification Corpn. Ltd. 2019 8.7% Sundaram Finance Ltd. 2017 9.2% Cholamandalam Investment And Finance Co. Ltd. 2019 8.37% NABARD 2020 8.74% Mahindra Rural Housing Finance Ltd 2019 6.99% Ultratech Cement Ltd. 2021 9.3% Power Grid Corpn. Of India Ltd. 2018 10.5% AU Financiers (India) Limited 2019 9.48% Rural Electrification Corpn. Ltd. 2021	5.89 5.50 019 3.46 2.93 2.93 2.93 2.91 2.89 2.87 2.87 2018 2.86 2.82 2.80 2.67 2.05 2.01 1.76 1.70 1.67 1.46 1.44 1.23	9.6% Hindalco Industries Ltd. 2022 8.72% Kotak Mahindra Bank Ltd. 2022 8.2% Power Grid Corpn. Of India Ltd. 2025 8.45% Housing Development Finance Corpn. Ltd. 2029 8.75% Housing Development Finance Corpn. Ltd. 2029 9.13% Cholamandalam Investment And Finance Co. Ltd. 2019 9.55% Hindalco Industries Ltd. 2022 8.83% Export Import Bank Of India 2023 6.99% Ultratech Cement Ltd. 2021 9.34% Rural Electrification Corpn. Ltd. 2024 8.93% Power Grid Corpn. Of India Ltd. 2025 8.4% Nuclear Power Corpn. Of India Ltd. 2029 8.5% NHPC Ltd. 2026 8.4% Power Grid Corpn. Of India Ltd. 2028 9.25% Reliance Jio Infocomm Limited 2024 8.5% NHPC Ltd. 2025 8.65% Power Finance Corpn. Ltd. 2024 8.4% Power Grid Corpn. Of India Ltd. 2028 9.25% Reliance Jio Infocomm Limited 2024 8.5% NHPC Ltd. 2025 8.65% Power Finance Corpn. Ltd. 2024 8.4% Power Grid Corpn. Of India Ltd. 2026 8.4% Power Grid Corpn. Of India Ltd. 2027 9.39% Power Finance Corpn. Ltd. 2029	1.67 1.64 1.64 6 1.63 1 1.62 1.27 1.25 1.17 0.93 0.87 0.86 0.85 0.85 0.84 0.84 0.84 0.84 0.84	8.72% Kotak Mahindra Bank Ltd. 2022 9.13% Cholamandalam Investment And Finance Co. Ltd. 2019 8.5% Repco Home Finance Ltd 2019 8.5% NHPC Ltd. 2030 9.25% Power Grid Corpn. Of India Ltd. 2027 9.4% Rural Electrification Corpn. Ltd. 2021 8.2% Power Finance Corpn. Ltd. 2025 10.5% AU Financiers (India) Limited 2019 8.74% Mahindra Rural Housing Finance Ltd 2019 8.8% ICICI Home Finance Co. Ltd. 2017 8.14% Nuclear Power Corpn. Of India Ltd. 2027 9.36% Power Finance Corpn. Ltd. 2021 9.25% Reliance Jio Infocomm Limited 2024 8.84% Power Finance Corpn. Ltd. 2023 8.85% Axis Bank Ltd. 2024 9.44% LIC Housing Finance Ltd. 2019 8.37% NABARD 2020 8.49% Larsen & Toubro Ltd. 2020 8.51% India Infradebt Ltd 2021 8.49% L&T Infra Debt Fund Limited 2025 9% Indiabulls Housing Finance Ltd 2019 9.23% LIC Housing Finance Ltd. 2012 9.81% Power Finance Corpn. Ltd. 2023 9.48% Rural Electrification Corpn. Ltd. 2021 8.7% Power Grid Corpn. Of India Ltd. 2023	3.19 3.09 3.04 2.77 2.28 2.19 2.12 2.07 2.04 2.04 1.61 1.09 1.08 1.08 1.05 1.05 1.05 1.05 1.07 0.76 0.74 0.60 0.55 0.54
Corporate Debt 9.81% Power Finance Corpn. Ltd. 2018 8.12% ONGC Mangalore Petrochemicals Limited 2 8.37% Rural Electrification Corpn. Ltd. 2020 8.4% Power Grid Corpn. Of India Ltd. 2020 8.4% Larsen & Toubro Ltd. 2020 8.5% NHPC Ltd. 2019 8.13% Power Grid Corpn. Of India Ltd. 2020 8.95% Power Finance Corpn. Ltd. 2018 9.13% Cholamandalam Investment And Finance Co. Ltd. 2019 8.85% Axis Finance Limited 2019 8.58% Housing Development Finance Corpn. Ltd. 2018 8.5% Repco Home Finance Ltd 2019 8.9% Indiabulls Housing Finance Ltd 2021 9.63% Rural Electrification Corpn. Ltd. 2019 8.7% Sundaram Finance Ltd. 2017 9.2% Cholamandalam Investment And Finance Co. Ltd. 2019 8.37% NABARD 2020 8.74% Mahindra Rural Housing Finance Ltd 2019 6.99% Ultratech Cement Ltd. 2021 9.3% Power Grid Corpn. Of India Ltd. 2018 10.5% AU Financiers (India) Limited 2019 9.48% Rural Electrification Corpn. Ltd. 2021 9% LIC Housing Finance Ltd. 2020 9.97% HDB Financial Services Ltd 2018 8.33% Indian Railway Finance Corpn. Ltd. 2019	5.89 5.50 019 3.46 2.93 2.93 2.93 2.91 2.89 2.87 2.87 2.87 2.018 2.86 2.82 2.80 2.67 2.05 2.01 1.76 1.70 1.67 1.46 1.44 1.23 1.18 1.17 1.16	9.6% Hindalco Industries Ltd. 2022 8.72% Kotak Mahindra Bank Ltd. 2022 8.2% Power Grid Corpn. Of India Ltd. 2025 8.45% Housing Development Finance Corpn. Ltd. 2029 8.75% Housing Development Finance Corpn. Ltd. 2029 9.13% Cholamandalam Investment And Finance Co. Ltd. 2019 9.55% Hindalco Industries Ltd. 2022 8.83% Export Import Bank Of India 2023 6.99% Ultratech Cement Ltd. 2021 9.34% Rural Electrification Corpn. Ltd. 2024 8.93% Power Grid Corpn. Of India Ltd. 2025 8.4% Nuclear Power Corpn. Of India Ltd. 2029 8.5% NHPC Ltd. 2026 8.4% Power Grid Corpn. Of India Ltd. 2029 8.4% Power Grid Corpn. Of India Ltd. 2028 9.25% Reliance Jio Infocomm Limited 2024 8.5% NHPC Ltd. 2025 8.65% Power Finance Corpn. Ltd. 2024 8.4% Power Grid Corpn. Of India Ltd. 2029 8.4% Power Grid Corpn. Of India Ltd. 2024 8.4% Power Grid Corpn. Of India Ltd. 2026 8.4% Power Grid Corpn. Of India Ltd. 2027 9.39% Power Finance Corpn. Ltd. 2029	1.67 1.64 1.64 6 1.63 1 1.62 1.27 1.25 1.17 0.93 0.87 0.86 0.85 0.85 0.84 0.84 0.84 0.84 0.84 0.84 0.84 0.83 6 0.82	8.72% Kotak Mahindra Bank Ltd. 2022 9.13% Cholamandalam Investment And Finance Co. Ltd. 2019 8.5% Repco Home Finance Ltd 2019 8.5% NHPC Ltd. 2030 9.25% Power Grid Corpn. Of India Ltd. 2027 9.4% Rural Electrification Corpn. Ltd. 2021 8.2% Power Finance Corpn. Ltd. 2025 10.5% AU Financiers (India) Limited 2019 8.74% Mahindra Rural Housing Finance Ltd 2019 8.8% ICICI Home Finance Co. Ltd. 2017 8.14% Nuclear Power Corpn. Of India Ltd. 2027 9.36% Power Finance Corpn. Ltd. 2021 9.25% Reliance Jio Infocomm Limited 2024 8.84% Power Finance Corpn. Ltd. 2023 8.85% Axis Bank Ltd. 2024 9.44% LIC Housing Finance Ltd. 2019 8.37% NABARD 2020 8.4% Larsen & Toubro Ltd. 2020 8.51% India Infradebt Ltd 2021 8.49% L&T Infra Debt Fund Limited 2025 9% Indiabulls Housing Finance Ltd. 2019 9.23% LIC Housing Finance Ltd. 2019 9.23% LIC Housing Finance Corpn. Ltd. 2023 9.81% Power Finance Corpn. Ltd. 2023 9.48% Rural Electrification Corpn. Ltd. 2021 8.7% Power Grid Corpn. Of India Ltd. 2023 9.04% Rural Electrification Corpn. Ltd. 2019	3.19 3.09 3.04 2.77 2.28 2.19 2.12 2.07 2.04 2.04 1.61 1.09 1.08 1.08 1.05 1.05 1.05 1.05 1.07 0.76 0.74 0.60 0.55 0.54 0.53
Corporate Debt 9.81% Power Finance Corpn. Ltd. 2018 8.12% ONGC Mangalore Petrochemicals Limited 2 8.37% Rural Electrification Corpn. Ltd. 2020 8.4% Power Grid Corpn. Of India Ltd. 2020 8.4% Larsen & Toubro Ltd. 2020 8.5% NHPC Ltd. 2019 8.13% Power Grid Corpn. Of India Ltd. 2020 8.95% Power Finance Corpn. Ltd. 2018 9.13% Cholamandalam Investment And Finance Co. Ltd. 2019 8.85% Axis Finance Limited 2019 8.58% Housing Development Finance Corpn. Ltd. 2018 8.5% Repco Home Finance Ltd 2019 8.9% Indiabulls Housing Finance Ltd 2021 9.63% Rural Electrification Corpn. Ltd. 2019 8.7% Sundaram Finance Ltd. 2017 9.2% Cholamandalam Investment And Finance Co. Ltd. 2019 8.37% NABARD 2020 8.74% Mahindra Rural Housing Finance Ltd 2019 6.99% Ultratech Cement Ltd. 2021 9.3% Power Grid Corpn. Of India Ltd. 2018 10.5% AU Financiers (India) Limited 2019 9.48% Rural Electrification Corpn. Ltd. 2021 9.97% HDB Financial Services Ltd 2018 8.33% Indian Railway Finance Corpn. Ltd. 2019 9% Indiabulls Housing Finance Ltd 2019	5.89 5.50 019 3.46 2.93 2.93 2.93 2.91 2.89 2.87 2.87 2.87 2.018 2.86 2.82 2.80 2.67 2.05 2.01 1.76 1.70 1.67 1.46 1.44 1.23 1.18 1.17 1.16 1.13	9.6% Hindalco Industries Ltd. 2022 8.72% Kotak Mahindra Bank Ltd. 2022 8.2% Power Grid Corpn. Of India Ltd. 2025 8.45% Housing Development Finance Corpn. Ltd. 2029 8.75% Housing Development Finance Corpn. Ltd. 2029 9.13% Cholamandalam Investment And Finance Co. Ltd. 2019 9.55% Hindalco Industries Ltd. 2022 8.83% Export Import Bank Of India 2023 6.99% Ultratech Cement Ltd. 2021 9.34% Rural Electrification Corpn. Ltd. 2024 8.93% Power Grid Corpn. Of India Ltd. 2025 8.4% Nuclear Power Corpn. Of India Ltd. 2029 8.5% NHPC Ltd. 2026 8.4% Power Grid Corpn. Of India Ltd. 2029 8.4% Power Grid Corpn. Of India Ltd. 2028 9.25% Reliance Jio Infocomm Limited 2024 8.5% NHPC Ltd. 2025 8.65% Power Finance Corpn. Ltd. 2024 8.4% Power Grid Corpn. Of India Ltd. 2029 8.4% Power Grid Corpn. Of India Ltd. 2026 8.4% Power Grid Corpn. Of India Ltd. 2026 8.4% Power Grid Corpn. Of India Ltd. 2027 9.39% Power Finance Corpn. Ltd. 2029 8.44% Housing Development Finance Corpn. Ltd. 2029	1.67 1.64 1.64 6 1.63 1 1.62 1.27 1.25 1.17 0.93 0.87 0.86 0.85 0.85 0.84 0.84 0.84 0.84 0.84 0.84 0.84 0.83 6 0.82 0.81	8.72% Kotak Mahindra Bank Ltd. 2022 9.13% Cholamandalam Investment And Finance Co. Ltd. 2019 8.5% Repco Home Finance Ltd 2019 8.5% NHPC Ltd. 2030 9.25% Power Grid Corpn. Of India Ltd. 2027 9.4% Rural Electrification Corpn. Ltd. 2021 8.2% Power Finance Corpn. Ltd. 2025 10.5% AU Financiers (India) Limited 2019 8.74% Mahindra Rural Housing Finance Ltd 2019 8.8% ICICI Home Finance Co. Ltd. 2017 8.14% Nuclear Power Corpn. Of India Ltd. 2027 9.36% Power Finance Corpn. Ltd. 2021 9.25% Reliance Jio Infocomm Limited 2024 8.84% Power Finance Corpn. Ltd. 2023 8.85% Axis Bank Ltd. 2024 9.44% LIC Housing Finance Ltd. 2019 8.37% NABARD 2020 8.4% Larsen & Toubro Ltd. 2020 8.51% India Infradebt Ltd 2021 8.49% L&T Infra Debt Fund Limited 2025 9% Indiabulls Housing Finance Ltd. 2019 9.23% LIC Housing Finance Ltd. 2022 9.81% Power Finance Corpn. Ltd. 2023 9.48% Rural Electrification Corpn. Ltd. 2023 9.48% Rural Electrification Corpn. Ltd. 2023 9.04% Rural Electrification Corpn. Ltd. 2023 9.04% Rural Electrification Corpn. Ltd. 2023 9.04% Rural Electrification Corpn. Ltd. 2021 9.93% Power Grid Corpn. Of India Ltd. 2023	3.19 3.09 3.04 2.77 2.28 2.19 2.12 2.07 2.04 2.04 1.61 1.09 1.08 1.05 1.05 1.05 1.05 1.07 0.74 0.60 0.55 0.54 0.53 0.53
Corporate Debt 9.81% Power Finance Corpn. Ltd. 2018 8.12% ONGC Mangalore Petrochemicals Limited 2 8.37% Rural Electrification Corpn. Ltd. 2020 8.4% Power Grid Corpn. Of India Ltd. 2020 8.4% Larsen & Toubro Ltd. 2020 8.5% NHPC Ltd. 2019 8.13% Power Grid Corpn. Of India Ltd. 2020 8.95% Power Finance Corpn. Ltd. 2018 9.13% Cholamandalam Investment And Finance Co. Ltd. 2019 8.85% Axis Finance Limited 2019 8.58% Housing Development Finance Corpn. Ltd. 2018 9.5% Repco Home Finance Ltd 2019 8.9% Indiabulls Housing Finance Ltd 2021 9.63% Rural Electrification Corpn. Ltd. 2019 8.7% Sundaram Finance Ltd. 2017 9.2% Cholamandalam Investment And Finance Co. Ltd. 2019 8.37% NABARD 2020 8.74% Mahindra Rural Housing Finance Ltd 2019 6.99% Ultratech Cement Ltd. 2021 9.3% Power Grid Corpn. Of India Ltd. 2018 10.5% AU Financiers (India) Limited 2019 9.48% Rural Electrification Corpn. Ltd. 2021 99.48% Rural Electrification Corpn. Ltd. 2021	5.89 5.50 019 3.46 2.93 2.93 2.93 2.91 2.89 2.87 2.87 2.87 2.018 2.86 2.82 2.80 2.67 2.05 2.01 1.76 1.70 1.67 1.46 1.44 1.23 1.18 1.17 1.16 1.13 1.09	9.6% Hindalco Industries Ltd. 2022 8.72% Kotak Mahindra Bank Ltd. 2022 8.2% Power Grid Corpn. Of India Ltd. 2025 8.45% Housing Development Finance Corpn. Ltd. 2029 8.75% Housing Development Finance Corpn. Ltd. 2029 9.13% Cholamandalam Investment And Finance Co. Ltd. 2019 9.55% Hindalco Industries Ltd. 2022 8.83% Export Import Bank Of India 2023 6.99% Ultratech Cement Ltd. 2021 9.34% Rural Electrification Corpn. Ltd. 2024 8.93% Power Grid Corpn. Of India Ltd. 2025 8.4% Nuclear Power Corpn. Of India Ltd. 2029 8.5% NHPC Ltd. 2026 8.4% Power Grid Corpn. Of India Ltd. 2029 8.4% Power Grid Corpn. Of India Ltd. 2028 9.25% Reliance Jio Infocomm Limited 2024 8.5% NHPC Ltd. 2025 8.65% Power Finance Corpn. Ltd. 2024 8.4% Power Grid Corpn. Of India Ltd. 2029 8.4% Power Grid Corpn. Of India Ltd. 2026 8.4% Power Grid Corpn. Of India Ltd. 2027 9.39% Power Finance Corpn. Ltd. 2029 8.44% Housing Development Finance Corpn. Ltd. 2026 8.13% Power Grid Corpn. Of India Ltd. 2021	1.67 1.64 1.64 6 1.63 1 1.62 1.27 1.25 1.17 0.93 0.87 0.86 0.85 0.85 0.84 0.84 0.84 0.84 0.84 0.84 0.84 0.83 6 0.82 0.81	8.72% Kotak Mahindra Bank Ltd. 2022 9.13% Cholamandalam Investment And Finance Co. Ltd. 2019 8.5% Repco Home Finance Ltd 2019 8.5% NHPC Ltd. 2030 9.25% Power Grid Corpn. Of India Ltd. 2027 9.4% Rural Electrification Corpn. Ltd. 2021 8.2% Power Finance Corpn. Ltd. 2025 10.5% AU Financiers (India) Limited 2019 8.74% Mahindra Rural Housing Finance Ltd 2019 8.8% ICICI Home Finance Co. Ltd. 2017 8.14% Nuclear Power Corpn. Of India Ltd. 2027 9.36% Power Finance Corpn. Ltd. 2021 9.25% Reliance Jio Infocomm Limited 2024 8.84% Power Finance Corpn. Ltd. 2023 8.85% Axis Bank Ltd. 2024 9.44% LIC Housing Finance Ltd. 2019 8.37% NABARD 2020 8.4% Larsen & Toubro Ltd. 2020 8.51% India Infradebt Ltd 2021 8.49% L&T Infra Debt Fund Limited 2025 9% Indiabulls Housing Finance Ltd. 2019 9.23% LIC Housing Finance Ltd. 2022 9.81% Power Finance Corpn. Ltd. 2021 8.17% Power Finance Corpn. Ltd. 2021 8.29.48% Rural Electrification Corpn. Ltd. 2021 8.7% Power Grid Corpn. Of India Ltd. 2023 9.04% Rural Electrification Corpn. Ltd. 2021 7.93% Power Grid Corpn. Of India Ltd. 2028 8.85% NHPC Ltd. 2019	3.19 3.09 3.04 2.77 2.28 2.19 2.12 2.07 2.04 2.04 1.61 1.09 1.08 1.08 1.05 1.05 1.05 1.05 1.07 0.74 0.60 0.55 0.54 0.53 0.53
Corporate Debt 9.81% Power Finance Corpn. Ltd. 2018 8.12% ONGC Mangalore Petrochemicals Limited 2 8.37% Rural Electrification Corpn. Ltd. 2020 8.4% Power Grid Corpn. Of India Ltd. 2020 8.4% Larsen & Toubro Ltd. 2020 8.5% NHPC Ltd. 2019 8.13% Power Grid Corpn. Of India Ltd. 2020 8.95% Power Finance Corpn. Ltd. 2018 9.13% Cholamandalam Investment And Finance Co. Ltd. 2019 8.85% Axis Finance Limited 2019 8.58% Housing Development Finance Corpn. Ltd. 2018 8.5% Repco Home Finance Ltd 2019 8.9% Indiabulls Housing Finance Ltd 2021 9.63% Rural Electrification Corpn. Ltd. 2019 8.7% Sundaram Finance Ltd. 2017 9.2% Cholamandalam Investment And Finance Co. Ltd. 2019 8.37% NABARD 2020 8.74% Mahindra Rural Housing Finance Ltd 2019 6.99% Ultratech Cement Ltd. 2021 9.3% Power Grid Corpn. Of India Ltd. 2018 10.5% AU Financiers (India) Limited 2019 9.48% Rural Electrification Corpn. Ltd. 2021 99% LIC Housing Finance Ltd. 2020 9.97% HDB Financial Services Ltd 2018 8.33% Indian Railway Finance Corpn. Ltd. 2019 9% Indiabulls Housing Finance Ltd 2019	5.89 5.50 019 3.46 2.93 2.93 2.93 2.91 2.89 2.87 2.87 2.87 2.018 2.86 2.82 2.80 2.67 2.05 2.01 1.76 1.70 1.67 1.46 1.44 1.23 1.18 1.17 1.16 1.13	9.6% Hindalco Industries Ltd. 2022 8.72% Kotak Mahindra Bank Ltd. 2022 8.2% Power Grid Corpn. Of India Ltd. 2025 8.45% Housing Development Finance Corpn. Ltd. 2029 8.75% Housing Development Finance Corpn. Ltd. 2029 9.13% Cholamandalam Investment And Finance Co. Ltd. 2019 9.55% Hindalco Industries Ltd. 2022 8.83% Export Import Bank Of India 2023 6.99% Ultratech Cement Ltd. 2021 9.34% Rural Electrification Corpn. Ltd. 2024 8.93% Power Grid Corpn. Of India Ltd. 2025 8.4% Nuclear Power Corpn. Of India Ltd. 2029 8.5% NHPC Ltd. 2026 8.4% Power Grid Corpn. Of India Ltd. 2029 8.4% Power Grid Corpn. Of India Ltd. 2028 9.25% Reliance Jio Infocomm Limited 2024 8.5% NHPC Ltd. 2025 8.65% Power Finance Corpn. Ltd. 2024 8.4% Power Grid Corpn. Of India Ltd. 2026 8.4% Power Grid Corpn. Of India Ltd. 2027 9.39% Power Finance Corpn. Ltd. 2029 8.44% Housing Development Finance Corpn. Ltd. 2029 8.44% Housing Development Finance Corpn. Ltd. 2021 10.5% AU Financiers (India) Limited 2019	1.67 1.64 1.64 6 1.63 1 1.62 1.27 1.25 1.17 0.93 0.87 0.86 0.85 0.84 0.84 0.84 0.84 0.84 0.84 0.83 6 0.82 0.81 0.80	8.72% Kotak Mahindra Bank Ltd. 2022 9.13% Cholamandalam Investment And Finance Co. Ltd. 2019 8.5% Repco Home Finance Ltd 2019 8.5% NHPC Ltd. 2030 9.25% Power Grid Corpn. Of India Ltd. 2027 9.4% Rural Electrification Corpn. Ltd. 2021 8.2% Power Finance Corpn. Ltd. 2025 10.5% AU Financiers (India) Limited 2019 8.74% Mahindra Rural Housing Finance Ltd 2019 8.8% ICICI Home Finance Co. Ltd. 2017 8.14% Nuclear Power Corpn. Of India Ltd. 2027 9.36% Power Finance Corpn. Ltd. 2021 9.25% Reliance Jio Infocomm Limited 2024 8.84% Power Finance Corpn. Ltd. 2023 8.85% Axis Bank Ltd. 2024 9.44% LIC Housing Finance Ltd. 2019 8.37% NABARD 2020 8.4% Larsen & Toubro Ltd. 2020 8.51% India Infradebt Ltd 2021 8.49% L&T Infra Debt Fund Limited 2025 9% Indiabulls Housing Finance Ltd. 2019 9.23% LIC Housing Finance Ltd. 2022 9.81% Power Finance Corpn. Ltd. 2021 8.17% Power Finance Corpn. Ltd. 2021 8.29.48% Rural Electrification Corpn. Ltd. 2021 8.7% Power Grid Corpn. Of India Ltd. 2023 9.04% Rural Electrification Corpn. Ltd. 2019 7.93% Power Grid Corpn. Of India Ltd. 2028 8.85% NHPC Ltd. 2019 7.6% Axis Bank Ltd. 2023	3.19 3.09 3.04 2.77 2.28 2.19 2.12 2.07 2.04 2.04 1.61 1.09 1.08 1.08 1.05 1.05 1.05 1.05 1.07 0.74 0.60 0.55 0.54 0.53 0.53 0.53
Corporate Debt 9.81% Power Finance Corpn. Ltd. 2018 8.12% ONGC Mangalore Petrochemicals Limited 2 8.37% Rural Electrification Corpn. Ltd. 2020 8.4% Power Grid Corpn. Of India Ltd. 2020 8.4% Larsen & Toubro Ltd. 2020 8.5% NHPC Ltd. 2019 8.13% Power Grid Corpn. Of India Ltd. 2020 8.95% Power Finance Corpn. Ltd. 2018 9.13% Cholamandalam Investment And Finance Co. Ltd. 2019 8.85% Axis Finance Limited 2019 8.85% Housing Development Finance Corpn. Ltd. 2019 8.56% Repco Home Finance Ltd 2019 8.9% Indiabulls Housing Finance Ltd. 2019 8.7% Sundaram Finance Ltd. 2017 9.2% Cholamandalam Investment And Finance Co. Ltd. 2019 8.37% NABARD 2020 8.74% Mahindra Rural Housing Finance Ltd 2019 6.99% Ultratech Cement Ltd. 2021 9.3% Power Grid Corpn. Of India Ltd. 2018 10.5% AU Financiers (India) Limited 2019 9.48% Rural Electrification Corpn. Ltd. 2021 99.48% Rural Electrification Corpn. Ltd. 2021 99.41C Housing Finance Ltd. 2020 9.97% HDB Financial Services Ltd 2018 8.33% Indian Railway Finance Corpn. Ltd. 2019 90 Indiabulls Housing Finance Ltd 2019 10.1% HDB Financial Services Ltd 2017 9.75% Tata Motors Ltd. 2020	5.89 5.50 019 3.46 2.93 2.93 2.93 2.91 2.89 2.87 2.87 2.81 2.86 2.82 2.80 2.67 2.05 2.01 1.76 1.70 1.67 1.46 1.44 1.23 1.18 1.17 1.16 1.13 1.09 1.01	9.6% Hindalco Industries Ltd. 2022 8.72% Kotak Mahindra Bank Ltd. 2022 8.2% Power Grid Corpn. Of India Ltd. 2025 8.45% Housing Development Finance Corpn. Ltd. 2029 8.75% Housing Development Finance Corpn. Ltd. 2029 9.13% Cholamandalam Investment And Finance Co. Ltd. 2019 9.55% Hindalco Industries Ltd. 2022 8.83% Export Import Bank Of India 2023 6.99% Ultratech Cement Ltd. 2021 9.34% Rural Electrification Corpn. Ltd. 2024 8.93% Power Grid Corpn. Of India Ltd. 2025 8.4% Nuclear Power Corpn. Of India Ltd. 2029 8.5% NHPC Ltd. 2026 8.4% Power Grid Corpn. Of India Ltd. 2029 8.4% Power Grid Corpn. Of India Ltd. 2028 9.25% Reliance Jio Infocomm Limited 2024 8.5% NHPC Ltd. 2025 8.65% Power Finance Corpn. Ltd. 2024 8.4% Power Grid Corpn. Of India Ltd. 2029 8.4% Power Grid Corpn. Of India Ltd. 2026 8.4% Power Grid Corpn. Of India Ltd. 2027 9.39% Power Finance Corpn. Ltd. 2029 8.44% Housing Development Finance Corpn. Ltd. 2021 8.65% India Infra debt Ltd 2026 8.13% Power Grid Corpn. Of India Ltd. 2021 10.5% AU Financiers (India) Limited 2019 8.49% L&T Infra Debt Fund Limited 2025	1.67 1.64 1.64 6 1.63 1 1.62 1.27 1.25 1.17 0.93 0.87 0.86 0.85 0.84 0.84 0.84 0.84 0.84 0.84 0.83 6 0.82 0.81 0.80 0.79	8.72% Kotak Mahindra Bank Ltd. 2022 9.13% Cholamandalam Investment And Finance Co. Ltd. 2019 8.5% Repco Home Finance Ltd 2019 8.5% NHPC Ltd. 2030 9.25% Power Grid Corpn. Of India Ltd. 2027 9.4% Rural Electrification Corpn. Ltd. 2021 8.2% Power Finance Corpn. Ltd. 2025 10.5% AU Financiers (India) Limited 2019 8.74% Mahindra Rural Housing Finance Ltd 2019 8.8% ICICI Home Finance Co. Ltd. 2017 8.14% Nuclear Power Corpn. Of India Ltd. 2027 9.36% Power Finance Corpn. Ltd. 2021 9.25% Reliance Jio Infocomm Limited 2024 8.84% Power Finance Corpn. Ltd. 2023 8.85% Axis Bank Ltd. 2024 9.44% LIC Housing Finance Ltd. 2019 8.37% NABARD 2020 8.4% Larsen & Toubro Ltd. 2020 8.51% India Infradebt Ltd 2021 8.49% L&T Infra Debt Fund Limited 2025 9% Indiabulls Housing Finance Ltd. 2019 9.23% LIC Housing Finance Ltd. 2022 9.81% Power Finance Corpn. Ltd. 2018 10.7% Indian Railway Finance Corpn. Ltd. 2023 9.48% Rural Electrification Corpn. Ltd. 2021 8.7% Power Grid Corpn. Of India Ltd. 2023 9.04% Rural Electrification Corpn. Ltd. 2019 7.93% Power Grid Corpn. Of India Ltd. 2028 8.85% NHPC Ltd. 2019 7.6% Axis Bank Ltd. 2023 MMII, Deposits, CBLO & Others	3.19 3.09 3.04 2.77 2.28 2.19 2.12 2.07 2.04 2.04 1.61 1.09 1.08 1.08 1.05 1.05 1.05 1.05 1.07 0.74 0.60 0.55 0.54 0.53 0.53 0.53 0.50
Corporate Debt 9.81% Power Finance Corpn. Ltd. 2018 8.12% ONGC Mangalore Petrochemicals Limited 2 8.37% Rural Electrification Corpn. Ltd. 2020 8.4% Power Grid Corpn. Of India Ltd. 2020 8.4% Larsen & Toubro Ltd. 2020 8.5% NHPC Ltd. 2019 8.13% Power Grid Corpn. Of India Ltd. 2020 8.95% Power Finance Corpn. Ltd. 2018 9.13% Cholamandalam Investment And Finance Co. Ltd. 2019 8.85% Axis Finance Limited 2019 8.58% Housing Development Finance Corpn. Ltd. 2019 8.5% Repco Home Finance Ltd 2019 8.9% Indiabulls Housing Finance Ltd. 2019 8.7% Sundaram Finance Ltd. 2017 9.2% Cholamandalam Investment And Finance Co. Ltd. 2019 8.37% NABARD 2020 8.74% Mahindra Rural Housing Finance Ltd 2019 9.99% Ultratech Cement Ltd. 2021 9.3% Power Grid Corpn. Of India Ltd. 2018 10.5% AU Financiers (India) Limited 2019 9.48% Rural Electrification Corpn. Ltd. 2021 99.48% Rural Electrification Corpn. Ltd. 2021 99.48% Rural Electrification Corpn. Ltd. 2021 99.77% HDB Financial Services Ltd 2018 8.33% Indian Railway Finance Corpn. Ltd. 2019 90.11% HDB Financial Services Ltd 2017 9.75% Tata Motors Ltd. 2020 9.057% L&T Infrastructure Finance Ltd. 2017	5.89 5.50 019 3.46 2.93 2.93 2.93 2.93 2.91 2.89 2.87 2.87 2.80 2.67 2.05 2.01 1.76 1.70 1.67 1.46 1.44 1.23 1.18 1.17 1.16 1.13 1.09 1.01 0.99	9.6% Hindalco Industries Ltd. 2022 8.72% Kotak Mahindra Bank Ltd. 2022 8.2% Power Grid Corpn. Of India Ltd. 2025 8.45% Housing Development Finance Corpn. Ltd. 2029 8.75% Housing Development Finance Corpn. Ltd. 2029 9.13% Cholamandalam Investment And Finance Co. Ltd. 2019 9.55% Hindalco Industries Ltd. 2022 8.83% Export Import Bank Of India 2023 6.99% Ultratech Cement Ltd. 2021 9.34% Rural Electrification Corpn. Ltd. 2024 8.93% Power Grid Corpn. Of India Ltd. 2025 8.4% Nuclear Power Corpn. Of India Ltd. 2029 8.5% NHPC Ltd. 2026 8.4% Power Grid Corpn. Of India Ltd. 2029 8.4% Power Grid Corpn. Of India Ltd. 2028 9.25% Reliance Jio Infocomm Limited 2024 8.5% NHPC Ltd. 2025 8.65% Power Finance Corpn. Ltd. 2024 8.4% Power Grid Corpn. Of India Ltd. 2029 8.4% Power Grid Corpn. Of India Ltd. 2026 8.4% Power Grid Corpn. Of India Ltd. 2027 9.39% Power Finance Corpn. Ltd. 2029 8.44% Housing Development Finance Corpn. Ltd. 2021 10.5% AU Financiers (India) Limited 2019 8.49% L&T Infra Debt Fund Limited 2025 7.6% ICICI Bank Ltd. 2023	1.67 1.64 1.64 6 1.63 1 1.62 1.27 1.25 1.17 0.93 0.87 0.86 0.85 0.84 0.84 0.84 0.84 0.84 0.84 0.83 6 0.82 0.81 0.80 0.79	8.72% Kotak Mahindra Bank Ltd. 2022 9.13% Cholamandalam Investment And Finance Co. Ltd. 2019 8.5% Repco Home Finance Ltd 2019 8.5% NHPC Ltd. 2030 9.25% Power Grid Corpn. Of India Ltd. 2027 9.4% Rural Electrification Corpn. Ltd. 2021 8.2% Power Finance Corpn. Ltd. 2025 10.5% AU Financiers (India) Limited 2019 8.74% Mahindra Rural Housing Finance Ltd 2019 8.8% ICICI Home Finance Co. Ltd. 2017 8.14% Nuclear Power Corpn. Of India Ltd. 2027 9.36% Power Finance Corpn. Ltd. 2021 9.25% Reliance Jio Infocomm Limited 2024 8.84% Power Finance Corpn. Ltd. 2023 8.85% Axis Bank Ltd. 2024 9.44% LIC Housing Finance Ltd. 2019 8.37% NABARD 2020 8.4% Larsen & Toubro Ltd. 2020 8.51% India Infradebt Ltd 2021 8.49% L&T Infra Debt Fund Limited 2025 9% Indiabulls Housing Finance Ltd. 2019 9.23% LIC Housing Finance Ltd. 2022 9.81% Power Finance Corpn. Ltd. 2021 8.17% Power Finance Corpn. Ltd. 2021 8.29.48% Rural Electrification Corpn. Ltd. 2021 8.7% Power Grid Corpn. Of India Ltd. 2023 9.04% Rural Electrification Corpn. Ltd. 2019 7.93% Power Grid Corpn. Of India Ltd. 2028 8.85% NHPC Ltd. 2019 7.6% Axis Bank Ltd. 2023	3.19 3.09 3.04 2.77 2.28 2.19 2.12 2.07 2.04 2.04 1.61 1.09 1.08 1.08 1.05 1.05 1.05 1.05 1.07 0.74 0.60 0.55 0.54 0.53 0.53 0.53
Corporate Debt 9.81% Power Finance Corpn. Ltd. 2018 8.12% ONGC Mangalore Petrochemicals Limited 2 8.37% Rural Electrification Corpn. Ltd. 2020 8.4% Power Grid Corpn. Of India Ltd. 2020 8.4% Larsen & Toubro Ltd. 2020 8.5% NHPC Ltd. 2019 8.13% Power Grid Corpn. Of India Ltd. 2020 8.95% Power Finance Corpn. Ltd. 2018 9.13% Cholamandalam Investment And Finance Co. Ltd. 2019 8.85% Axis Finance Limited 2019 8.58% Housing Development Finance Corpn. Ltd. 2 8.5% Repco Home Finance Ltd 2019 8.9% Indiabulls Housing Finance Ltd 2021 9.63% Rural Electrification Corpn. Ltd. 2019 8.7% Sundaram Finance Ltd. 2017 9.2% Cholamandalam Investment And Finance Co. Ltd. 2019 8.37% NABARD 2020 8.74% Mahindra Rural Housing Finance Ltd 2019 6.99% Ultratech Cement Ltd. 2021 9.3% Power Grid Corpn. Of India Ltd. 2018 10.5% AU Financiers (India) Limited 2019 9.48% Rural Electrification Corpn. Ltd. 2021 99.48% Rural Electrification Corpn. Ltd. 2019 90.48% Rural Electrification Corpn. Ltd. 2020 9.97% HDB Financial Services Ltd 2018 8.33% Indian Railway Finance Corpn. Ltd. 2019 90.11% HDB Financial Services Ltd 2017 9.75% Tata Motors Ltd. 2020 9.057% L&T Infrastructure Finance Ltd. 2017 8.71% Can Fin Homes Ltd. 2018	5.89 5.50 019 3.46 2.93 2.93 2.93 2.91 2.89 2.87 2.87 2.87 2.018 2.86 2.82 2.80 2.67 2.05 2.01 1.76 1.70 1.67 1.46 1.44 1.23 1.18 1.17 1.16 1.13 1.09 1.01 0.99 0.86	9.6% Hindalco Industries Ltd. 2022 8.72% Kotak Mahindra Bank Ltd. 2022 8.2% Power Grid Corpn. Of India Ltd. 2025 8.45% Housing Development Finance Corpn. Ltd. 2029 8.75% Housing Development Finance Corpn. Ltd. 2029 9.13% Cholamandalam Investment And Finance Co. Ltd. 2019 9.55% Hindalco Industries Ltd. 2022 8.83% Export Import Bank Of India 2023 6.99% Ultratech Cement Ltd. 2021 9.34% Rural Electrification Corpn. Ltd. 2024 8.93% Power Grid Corpn. Of India Ltd. 2025 8.4% Nuclear Power Corpn. Of India Ltd. 2029 8.5% NHPC Ltd. 2026 8.4% Power Grid Corpn. Of India Ltd. 2029 8.4% Power Grid Corpn. Of India Ltd. 2028 9.25% Reliance Jio Infocomm Limited 2024 8.5% NHPC Ltd. 2025 8.65% Power Finance Corpn. Ltd. 2024 8.4% Power Grid Corpn. Of India Ltd. 2027 9.39% Power Grid Corpn. Of India Ltd. 2027 9.39% Power Finance Corpn. Ltd. 2029 8.44% Housing Development Finance Corpn. Ltd. 2021 10.5% AU Financiers (India) Limited 2019 8.49% L&T Infra Debt Fund Limited 2025 7.6% ICICI Bank Ltd. 2023 9.2% Cholamandalam Investment And Finance	1.67 1.64 1.64 6 1.63 1 1.62 1.27 1.25 1.17 0.93 0.87 0.86 0.85 0.84 0.84 0.84 0.84 0.84 0.84 0.83 6 0.82 0.81 0.80 0.79 0.78	8.72% Kotak Mahindra Bank Ltd. 2022 9.13% Cholamandalam Investment And Finance Co. Ltd. 2019 8.5% Repco Home Finance Ltd 2019 8.5% NHPC Ltd. 2030 9.25% Power Grid Corpn. Of India Ltd. 2027 9.4% Rural Electrification Corpn. Ltd. 2021 8.2% Power Finance Corpn. Ltd. 2025 10.5% AU Financiers (India) Limited 2019 8.74% Mahindra Rural Housing Finance Ltd 2019 8.8% ICICI Home Finance Co. Ltd. 2017 8.14% Nuclear Power Corpn. Of India Ltd. 2027 9.36% Power Finance Corpn. Ltd. 2021 9.25% Reliance Jio Infocomm Limited 2024 8.84% Power Finance Corpn. Ltd. 2023 8.85% Axis Bank Ltd. 2024 9.44% LIC Housing Finance Ltd. 2019 8.37% NABARD 2020 8.4% Larsen & Toubro Ltd. 2020 8.51% India Infradebt Ltd 2021 8.49% L&T Infra Debt Fund Limited 2025 9% Indiabulls Housing Finance Ltd. 2019 9.23% LIC Housing Finance Ltd. 2022 9.81% Power Finance Corpn. Ltd. 2018 10.7% Indian Railway Finance Corpn. Ltd. 2021 8.48% Rural Electrification Corpn. Ltd. 2021 8.7% Power Grid Corpn. Of India Ltd. 2023 9.04% Rural Electrification Corpn. Ltd. 2019 7.93% Power Grid Corpn. Of India Ltd. 2023 8.85% NHPC Ltd. 2019 7.6% Axis Bank Ltd. 2023 MMI, Deposits, CBLO & Others HDFC MF	3.19 3.09 3.04 2.77 2.28 2.19 2.12 2.07 2.04 2.04 1.61 1.09 1.08 1.08 1.05 1.05 1.05 1.05 1.07 0.74 0.60 0.55 0.54 0.53 0.53 0.53 0.50 9.79 1.30
Corporate Debt 9.81% Power Finance Corpn. Ltd. 2018 8.12% ONGC Mangalore Petrochemicals Limited 2 8.37% Rural Electrification Corpn. Ltd. 2020 8.4% Power Grid Corpn. Of India Ltd. 2020 8.4% Larsen & Toubro Ltd. 2020 8.5% NHPC Ltd. 2019 8.13% Power Grid Corpn. Of India Ltd. 2020 8.95% Power Finance Corpn. Ltd. 2018 9.13% Cholamandalam Investment And Finance Co. Ltd. 2019 8.85% Axis Finance Limited 2019 8.58% Housing Development Finance Corpn. Ltd. 2019 8.59% Indiabulls Housing Finance Ltd 2021 9.63% Rural Electrification Corpn. Ltd. 2019 8.7% Sundaram Finance Ltd. 2017 9.2% Cholamandalam Investment And Finance Co. Ltd. 2019 8.37% NABARD 2020 8.74% Mahindra Rural Housing Finance Ltd 2019 6.99% Ultratech Cement Ltd. 2021 9.3% Power Grid Corpn. Of India Ltd. 2018 10.5% AU Financiers (India) Limited 2019 9.48% Rural Electrification Corpn. Ltd. 2021 99% LIC Housing Finance Ltd. 2020 9.97% HDB Financial Services Ltd 2018 8.33% Indian Railway Finance Corpn. Ltd. 2019 9% Indiabulls Housing Finance Ltd 2019 10.1% HDB Financial Services Ltd 2017 9.75% Tata Motors Ltd. 2020 9.057% L&T Infrastructure Finance Ltd. 2017 8.71% Can Fin Homes Ltd. 2018 9.7% Power Finance Corpn. Ltd. 2021	5.89 5.50 019 3.46 2.93 2.93 2.93 2.91 2.89 2.87 2.87 2.81 2.86 2.82 2.80 2.67 2.05 2.01 1.76 1.70 1.67 1.46 1.44 1.23 1.18 1.17 1.16 1.13 1.09 1.01 0.99 0.86 0.61	9.6% Hindalco Industries Ltd. 2022 8.72% Kotak Mahindra Bank Ltd. 2022 8.2% Power Grid Corpn. Of India Ltd. 2025 8.45% Housing Development Finance Corpn. Ltd. 2029 8.75% Housing Development Finance Corpn. Ltd. 2029 9.13% Cholamandalam Investment And Finance Co. Ltd. 2019 9.55% Hindalco Industries Ltd. 2022 8.83% Export Import Bank Of India 2023 6.99% Ultratech Cement Ltd. 2021 9.34% Rural Electrification Corpn. Ltd. 2024 8.93% Power Grid Corpn. Of India Ltd. 2025 8.4% Nuclear Power Corpn. Of India Ltd. 2029 8.5% NHPC Ltd. 2026 8.4% Power Grid Corpn. Of India Ltd. 2029 8.4% Power Grid Corpn. Of India Ltd. 2029 8.4% Power Grid Corpn. Of India Ltd. 2028 9.25% Reliance Jio Infocomm Limited 2024 8.5% NHPC Ltd. 2025 8.65% Power Finance Corpn. Ltd. 2024 8.4% Power Grid Corpn. Of India Ltd. 2027 9.39% Power Grid Corpn. Of India Ltd. 2027 9.39% Power Finance Corpn. Ltd. 2029 8.44% Housing Development Finance Corpn. Ltd. 2021 10.5% AU Financiers (India) Limited 2019 8.49% L&T Infra Debt Fund Limited 2025 7.6% ICICI Bank Ltd. 2023 9.2% Cholamandalam Investment And Finance Co. Ltd. 2023	1.67 1.64 1.64 1.64 6 1.63 1 1.62 1.27 1.25 1.17 0.93 0.87 0.86 0.85 0.84 0.84 0.84 0.84 0.84 0.84 0.83 6 0.82 0.81 0.81 0.80 0.79 0.78	8.72% Kotak Mahindra Bank Ltd. 2022 9.13% Cholamandalam Investment And Finance Co. Ltd. 2019 8.5% Repco Home Finance Ltd 2019 8.5% NHPC Ltd. 2030 9.25% Power Grid Corpn. Of India Ltd. 2027 9.4% Rural Electrification Corpn. Ltd. 2021 8.2% Power Finance Corpn. Ltd. 2025 10.5% AU Financiers (India) Limited 2019 8.74% Mahindra Rural Housing Finance Ltd 2019 8.8% ICICI Home Finance Co. Ltd. 2017 8.14% Nuclear Power Corpn. Of India Ltd. 2027 9.36% Power Finance Corpn. Ltd. 2021 9.25% Reliance Jio Infocomm Limited 2024 8.84% Power Finance Corpn. Ltd. 2023 8.85% Axis Bank Ltd. 2024 9.44% LIC Housing Finance Ltd. 2019 8.37% NABARD 2020 8.4% Larsen & Toubro Ltd. 2020 8.51% India Infradebt Ltd 2021 8.49% L&T Infra Debt Fund Limited 2025 9% Indiabulls Housing Finance Ltd. 2019 9.23% LIC Housing Finance Ltd. 2022 9.81% Power Finance Corpn. Ltd. 2021 8.17% Power Finance Corpn. Ltd. 2021 8.29.48% Rural Electrification Corpn. Ltd. 2021 8.7% Power Grid Corpn. Of India Ltd. 2023 9.04% Rural Electrification Corpn. Ltd. 2021 8.75% Power Grid Corpn. Of India Ltd. 2023 9.04% Rural Electrification Corpn. Ltd. 2019 7.93% Power Grid Corpn. Of India Ltd. 2023 8.85% NHPC Ltd. 2019 7.6% Axis Bank Ltd. 2023 MMI, Deposits, CBLO & Others HDFC MF SBI Mutual Fund	3.19 3.09 3.04 2.77 2.28 2.19 2.12 2.07 2.04 2.04 1.61 1.09 1.08 1.08 1.05 1.05 1.05 1.05 1.07 0.74 0.60 0.55 0.54 0.53 0.53 0.53 0.50 9.79 1.30 1.09
Corporate Debt 9.81% Power Finance Corpn. Ltd. 2018 8.12% ONGC Mangalore Petrochemicals Limited 2 8.37% Rural Electrification Corpn. Ltd. 2020 8.4% Power Grid Corpn. Of India Ltd. 2020 8.4% Larsen & Toubro Ltd. 2020 8.5% NHPC Ltd. 2019 8.13% Power Grid Corpn. Of India Ltd. 2020 8.95% Power Finance Corpn. Ltd. 2018 9.13% Cholamandalam Investment And Finance Co. Ltd. 2019 8.85% Axis Finance Limited 2019 8.58% Housing Development Finance Corpn. Ltd. 2018 9.5% Repco Home Finance Ltd 2019 8.9% Indiabulls Housing Finance Ltd 2021 9.63% Rural Electrification Corpn. Ltd. 2019 8.7% Sundaram Finance Ltd. 2017 9.2% Cholamandalam Investment And Finance Co. Ltd. 2019 8.37% NABARD 2020 8.74% Mahindra Rural Housing Finance Ltd 2019 6.99% Ultratech Cement Ltd. 2021 9.3% Power Grid Corpn. Of India Ltd. 2018 10.5% AU Financiers (India) Limited 2019 9.48% Rural Electrification Corpn. Ltd. 2021 9% LIC Housing Finance Ltd. 2020 9.97% HDB Financial Services Ltd 2018 8.33% Indian Railway Finance Corpn. Ltd. 2019 9% Indiabulls Housing Finance Ltd 2019 10.1% HDB Financial Services Ltd 2017 9.75% Tata Motors Ltd. 2020 9.057% L&T Infrastructure Finance Ltd. 2017 8.71% Can Fin Homes Ltd. 2018 9.7% Power Finance Corpn. Ltd. 2021	5.89 5.50 019 3.46 2.93 2.93 2.93 2.91 2.89 2.87 2.87 2.81 2.86 2.82 2.80 2.67 2.05 2.01 1.76 1.70 1.67 1.46 1.44 1.23 1.18 1.17 1.16 1.13 1.09 1.01 0.99 0.86 0.61	9.6% Hindalco Industries Ltd. 2022 8.72% Kotak Mahindra Bank Ltd. 2022 8.2% Power Grid Corpn. Of India Ltd. 2025 8.45% Housing Development Finance Corpn. Ltd. 2029 8.75% Housing Development Finance Corpn. Ltd. 2029 9.13% Cholamandalam Investment And Finance Co. Ltd. 2019 9.55% Hindalco Industries Ltd. 2022 8.83% Export Import Bank Of India 2023 6.99% Ultratech Cement Ltd. 2021 9.34% Rural Electrification Corpn. Ltd. 2024 8.93% Power Grid Corpn. Of India Ltd. 2025 8.4% Nuclear Power Corpn. Of India Ltd. 2029 8.5% NHPC Ltd. 2026 8.4% Power Grid Corpn. Of India Ltd. 2029 8.4% Power Grid Corpn. Of India Ltd. 2028 9.25% Reliance Jio Infocomm Limited 2024 8.5% NHPC Ltd. 2025 8.65% Power Finance Corpn. Ltd. 2024 8.4% Power Grid Corpn. Of India Ltd. 2027 9.39% Power Finance Corpn. Ltd. 2024 8.4% Power Grid Corpn. Of India Ltd. 2027 9.39% Power Finance Corpn. Ltd. 2029 8.44% Housing Development Finance Corpn. Ltd. 2021 10.5% AU Financiers (India) Limited 2019 8.49% L&T Infra Debt Fund Limited 2019 8.49% L&T Infra Debt Fund Limited 2025 7.6% ICICI Bank Ltd. 2023 9.2% Cholamandalam Investment And Finance Co. Ltd. 2023 7.6% Axis Bank Ltd. 2023 8.5% LIC Housing Finance Ltd. 2026	1.67 1.64 1.64 1.64 6 1.63 1 1.62 1.27 1.25 1.17 0.93 0.87 0.86 0.85 0.84 0.84 0.84 0.84 0.84 0.84 0.83 6 0.82 0.81 0.81 0.80 0.79 0.78 0.78 0.78 0.78 0.72 0.63	8.72% Kotak Mahindra Bank Ltd. 2022 9.13% Cholamandalam Investment And Finance Co. Ltd. 2019 8.5% Repco Home Finance Ltd 2019 8.5% NHPC Ltd. 2030 9.25% Power Grid Corpn. Of India Ltd. 2027 9.4% Rural Electrification Corpn. Ltd. 2021 8.2% Power Finance Corpn. Ltd. 2025 10.5% AU Financiers (India) Limited 2019 8.74% Mahindra Rural Housing Finance Ltd 2019 8.8% ICICI Home Finance Co. Ltd. 2017 8.14% Nuclear Power Corpn. Of India Ltd. 2027 9.36% Power Finance Corpn. Ltd. 2021 9.25% Reliance Jio Infocomm Limited 2024 8.84% Power Finance Corpn. Ltd. 2023 8.85% Axis Bank Ltd. 2024 9.44% LIC Housing Finance Ltd. 2019 8.37% NABARD 2020 8.4% Larsen & Toubro Ltd. 2020 8.51% India Infradebt Ltd 2021 8.49% L&T Infra Debt Fund Limited 2025 9% Indiabulls Housing Finance Ltd. 2019 9.23% LIC Housing Finance Ltd. 2022 9.81% Power Finance Corpn. Ltd. 2021 8.17% Indian Railway Finance Corpn. Ltd. 2023 9.48% Rural Electrification Corpn. Ltd. 2021 8.7% Power Grid Corpn. Of India Ltd. 2023 9.04% Rural Electrification Corpn. Ltd. 2021 8.85% NHPC Ltd. 2019 7.93% Power Grid Corpn. Of India Ltd. 2023 MMI, Deposits, CBLO & Others HDFC MF SBI Mutual Fund Kotak Mahindra Invsts. Ltd. 2017	3.19 3.09 3.04 2.77 2.28 2.19 2.12 2.07 2.04 2.04 1.61 1.09 1.08 1.08 1.05 1.05 1.05 1.05 1.07 0.74 0.60 0.55 0.54 0.53 0.53 0.53 0.53 0.50 9.79 1.30 1.09 0.98
Corporate Debt 9.81% Power Finance Corpn. Ltd. 2018 8.12% ONGC Mangalore Petrochemicals Limited 2 8.37% Rural Electrification Corpn. Ltd. 2020 8.4% Power Grid Corpn. Of India Ltd. 2020 8.4% Larsen & Toubro Ltd. 2020 8.5% NHPC Ltd. 2019 8.13% Power Grid Corpn. Of India Ltd. 2020 8.95% Power Finance Corpn. Ltd. 2018 9.13% Cholamandalam Investment And Finance Co. Ltd. 2019 8.85% Axis Finance Limited 2019 8.58% Housing Development Finance Corpn. Ltd. 2018 9.5% Repco Home Finance Ltd 2019 8.9% Indiabulls Housing Finance Ltd 2021 9.63% Rural Electrification Corpn. Ltd. 2019 8.7% Sundaram Finance Ltd. 2017 9.2% Cholamandalam Investment And Finance Co. Ltd. 2019 8.37% NABARD 2020 8.74% Mahindra Rural Housing Finance Ltd 2019 6.99% Ultratech Cement Ltd. 2021 9.3% Power Grid Corpn. Of India Ltd. 2018 10.5% AU Financiers (India) Limited 2019 9.48% Rural Electrification Corpn. Ltd. 2021 99% LIC Housing Finance Ltd. 2020 9.97% HDB Financial Services Ltd 2018 8.33% Indian Railway Finance Corpn. Ltd. 2019 9% Indiabulls Housing Finance Ltd 2019 10.1% HDB Financial Services Ltd 2017 9.75% Tata Motors Ltd. 2020 9.057% L&T Infrastructure Finance Ltd. 2017 8.71% Can Fin Homes Ltd. 2018 9.7% Power Finance Corpn. Ltd. 2021	5.89 5.50 019 3.46 2.93 2.93 2.93 2.93 2.91 2.89 2.87 2.87 2.018 2.86 2.82 2.80 2.67 2.05 2.01 1.76 1.70 1.67 1.46 1.44 1.23 1.18 1.17 1.16 1.13 1.09 1.01 0.99 0.86 0.61 29.44 5.66	9.6% Hindalco Industries Ltd. 2022 8.72% Kotak Mahindra Bank Ltd. 2022 8.2% Power Grid Corpn. Of India Ltd. 2025 8.45% Housing Development Finance Corpn. Ltd. 2029 8.75% Housing Development Finance Corpn. Ltd. 2029 9.13% Cholamandalam Investment And Finance Co. Ltd. 2019 9.55% Hindalco Industries Ltd. 2022 8.83% Export Import Bank Of India 2023 6.99% Ultratech Cement Ltd. 2021 9.34% Rural Electrification Corpn. Ltd. 2024 8.93% Power Grid Corpn. Of India Ltd. 2025 8.4% Nuclear Power Corpn. Of India Ltd. 2029 8.5% NHPC Ltd. 2026 8.4% Power Grid Corpn. Of India Ltd. 2029 8.5% NHPC Ltd. 2026 8.4% Power Grid Corpn. Of India Ltd. 2028 9.25% Reliance Jio Infocomm Limited 2024 8.5% NHPC Ltd. 2025 8.65% Power Finance Corpn. Ltd. 2024 8.4% Power Grid Corpn. Of India Ltd. 2027 9.39% Power Finance Corpn. Ltd. 2029 8.44% Housing Development Finance Corpn. Ltd. 2021 10.5% AU Financiers (India) Limited 2019 8.49% L&T Infra Debt Fund Limited 2019 8.49% L&T Infra Debt Fund Limited 2025 7.6% ICICI Bank Ltd. 2023 9.2% Cholamandalam Investment And Finance Co. Ltd. 2023 7.6% Axis Bank Ltd. 2023 8.5% LIC Housing Finance Ltd. 2025	1.67 1.64 1.64 1.64 6 1.63 1 1.62 1.27 1.25 1.17 0.93 0.87 0.86 0.85 0.84 0.84 0.84 0.84 0.84 0.84 0.83 6 0.82 0.81 0.81 0.80 0.79 0.78 0.78 0.78	8.72% Kotak Mahindra Bank Ltd. 2022 9.13% Cholamandalam Investment And Finance Co. Ltd. 2019 8.5% Repco Home Finance Ltd 2019 8.5% NHPC Ltd. 2030 9.25% Power Grid Corpn. Of India Ltd. 2027 9.4% Rural Electrification Corpn. Ltd. 2021 8.2% Power Finance Corpn. Ltd. 2025 10.5% AU Financiers (India) Limited 2019 8.74% Mahindra Rural Housing Finance Ltd 2019 8.8% ICICI Home Finance Co. Ltd. 2017 8.14% Nuclear Power Corpn. Of India Ltd. 2027 9.36% Power Finance Corpn. Ltd. 2021 9.25% Reliance Jio Infocomm Limited 2024 8.84% Power Finance Corpn. Ltd. 2023 8.85% Axis Bank Ltd. 2024 9.44% LIC Housing Finance Ltd. 2019 8.37% NABARD 2020 8.4% Larsen & Toubro Ltd. 2020 8.51% India Infradebt Ltd 2021 8.49% L&T Infra Debt Fund Limited 2025 9% Indiabulls Housing Finance Ltd. 2019 9.23% LIC Housing Finance Ltd. 2022 9.81% Power Finance Corpn. Ltd. 2021 8.17% Power Finance Corpn. Ltd. 2021 8.7% Power Grid Corpn. Of India Ltd. 2023 9.04% Rural Electrification Corpn. Ltd. 2021 8.7% Power Grid Corpn. Of India Ltd. 2023 9.04% Rural Electrification Corpn. Ltd. 2021 8.85% NHPC Ltd. 2019 7.6% Axis Bank Ltd. 2023 MMI, Deposits, CBLO & Others HDFC MF SBI Mutual Fund Kotak Mahindra Invsts. Ltd. 2017 HDB Financial Services Ltd 2017	3.19 3.09 3.04 2.77 2.28 2.19 2.12 2.07 2.04 2.04 1.61 1.09 1.08 1.08 1.05 1.05 1.05 1.05 1.07 0.74 0.60 0.55 0.54 0.53 0.53 0.53 0.53 0.50 9.79 1.30 1.09 0.98

Figures in percentage(%)

Birla Sun Life Insurance

Rir	la D	rot	act	orl	Fund

Billa Flotectol Fullu	
Government Securities	36.86
7.88% Government Of India 2030	9.11
7.59% Government Of India 2029	5.10
7.59% Government Of India 2026	3.86
8.33% Government Of India 2026	3.06
9.23% Government Of India 2043 8.28% Government Of India 2027	2.83
8.24% Government Of India 2027	1.99 1.94
7.5% Government Of India 2027	1.71
7.95% Government Of India 2032	1.68
8.6% Government Of India 2028	1.36
8.3% Government Of India 2042	1.35
8.32% Government Of India 2032	1.20
8.83% Government Of India 2041	1.14
8.13% Government Of India 2022	0.42
7.8% Government Of India 2020	0.10
Corporate Debt	51.25
2% Tata Steel Ltd. 2022	3.13
9.57% Indian Railway Finance Corpn. Ltd. 2021	2.65
10.85% Rural Electrification Corpn. Ltd. 2018	2.31
8.9% Steel Authority Of India Ltd. 2019 8.51% India Infradebt Ltd 2021	1.93 1.73
8.7% Sundaram Finance Ltd. 2017	1.73
9.25% Power Grid Corpn. Of India Ltd. 2027	1.36
9.61% Power Finance Corpn. Ltd. 2021	1.31
9.25% Power Grid Corpn. Of India Ltd. 2021	1.31
9.4% Rural Electrification Corpn. Ltd. 2021	1.31
8.88% Export Import Bank Of India 2022 8.85% Axis Bank Ltd. 2024	1.30 1.28
9.55% Hindalco Industries Ltd. 2022	1.28
9.32% Power Finance Corpn. Ltd. 2019	1.27
8.5% NHPC Ltd. 2021	1.27
8.96% Power Finance Corpn. Ltd. 2019	1.27
8.45% Housing Development Finance Corpn. Ltd. 8.85% Bajaj Finance Ltd. 2021	2026 1.26 1.24
8.76% HDB Financial Services Ltd 2017	1.24
8.042% Bajaj Finance Ltd. 2021	1.21
7.6% Axis Bank Ltd. 2023	1.08
9.55% Hindalco Industries Ltd. 2022	1.05
9.35% Rural Electrification Corpn. Ltd. 2022 9.34% Rural Electrification Corpn. Ltd. 2024	1.02 1.02
9.057% L&T Infrastructure Finance Ltd. 2017	0.97
8.8% ICICI Home Finance Co. Ltd. 2017	0.97
9.95% Food Corporation Of India 2022	0.93
9.95% Tata Motors Ltd. 2020	0.77
8.05% NTPC Ltd. 2026 9.5% Housing Development Finance Corpn. Ltd. 2	0.76 017 0.73
10.1% HDB Financial Services Ltd 2017	0.73
8.74% Mahindra Rural Housing Finance Ltd 2019	0.73
10.85% Rural Electrification Corpn. Ltd. 2018	0.69
9.35% Power Grid Corpn. Of India Ltd. 2018	0.63
8.84% Axis Finance Limited 2018	0.61
8.85% Power Grid Corpn. Of India Ltd. 2022 9.25% LIC Housing Finance Ltd. 2022	0.52 0.51
8.72% Kotak Mahindra Bank Ltd. 2022	0.51
8.48% LIC Housing Finance Ltd. 2026	0.50
9.65% Cholamandalam Investment And Finance	
Co. Ltd. 2018	0.49
9.57% LIC Housing Finance Ltd. 20178.68% National Capital Region Planning Board 202	0.49 20 0.49
8.8% Power Grid Corpn. Of India Ltd. 2019	0.44
9.7% Power Finance Corpn. Ltd. 2018	0.43
8.65% Rural Electrification Corpn. Ltd. 2020	0.40
8.7% Power Finance Corpn. Ltd. 2020	0.38
11% Power Finance Corpn. Ltd. 2018 9.75% Tata Motors Ltd. 2020	0.28 0.25
8.3% Rural Electrification Corpn. Ltd. 2025	0.25
8.37% NABARD 2020	0.25
8.19% Indian Railway Finance Corpn. Ltd. 2019	0.25
8.33% Indian Railway Finance Corpn. Ltd. 2019	0.25
8.95% HDFC Bank Ltd. 2022 8.71% Can Fin Homes Ltd. 2018	0.25 0.24
8.4% Power Grid Corpn. Of India Ltd. 2030	0.24

Equity	9.18	8.3% Government Of India 2040
Infosys Ltd.	0.55	8.08% Government Of India 2022
GAIL (India) Ltd.	0.38	7.8% Government Of India 2021
Reliance Industries Ltd. ICICI Bank Ltd.	0.38 0.37	Corporate Debt
Tata Motors Ltd.	0.33	8.76% HDB Financial Services Ltd
Indusind Bank Ltd.	0.33	9.25% Power Grid Corpn. Of India
Tata Communications Ltd.	0.29	8.65% Rural Electrification Corpn.
ITC Ltd.	0.29	9.81% Power Finance Corpn. Ltd.
Housing Development Finance Corpn. Ltd.	0.27	8.5% Indian Railway Finance Corp
Larsen & Toubro Ltd. Hindustan Petroleum Corpn. Ltd.	0.26 0.25	8.85% Axis Bank Ltd. 2024
Bharat Forge Ltd.	0.25	8.12% Export Import Bank Of India
Bosch Ltd.	0.24	8.5% NHPC Ltd. 2022
HDFC Bank Ltd.	0.23	8.65% India Infra debt Ltd 2020
Sun Pharmaceutical Inds. Ltd.	0.23	8.8% ICICI Home Finance Co. Ltd
State Bank Of India	0.23	8.042% Bajaj Finance Ltd. 2021
Cipla Ltd.	0.22	8.45% Housing Development Fina
Maruti Suzuki India Ltd.	0.21	8.4% Larsen & Toubro Ltd. 2020
Divis Laboratories Ltd. Mahanagar Gas Ltd	0.21 0.20	8.19% Indian Railway Finance Co
Petronet LNG Ltd.	0.19	8.9% Steel Authority Of India Ltd.
Axis Bank Ltd.	0.17	9.057% L&T Infrastructure Finance
Kotak Mahindra Bank Ltd.	0.16	9.39% Power Finance Corpn. Ltd.
L&T Finance Holdings Ltd	0.15	
Zee Entertainment Enterprises Ltd.	0.15	9.35% Rural Electrification Corpn.
Ujjivan Financial Services Ltd	0.15	8.7% Power Finance Corpn. Ltd. 2
Bajaj Auto Ltd.	0.15	9.35% Power Grid Corpn. Of India
Indian Oil Corpn. Ltd.	0.14	8.84% Axis Finance Limited 2018
Glenmark Pharmaceuticals Ltd. Ashok Leyland Ltd.	0.14 0.13	10.85% Rural Electrification Corpr
Federal Bank Ltd.	0.13	9.95% Tata Motors Ltd. 2020
HCL Technologies Ltd.	0.13	8.3% Rural Electrification Corpn. L
Tata Chemicals Ltd.	0.12	8.72% Kotak Mahindra Bank Ltd. 2
Finolex Cables	0.12	8.48% LIC Housing Finance Ltd. 2
S.P. Apparels Limited	0.11	8.64% Power Grid Corpn. Of India
Grasim Industries Ltd.	0.10	8.74% Mahindra Rural Housing Fi
Engineers India Ltd.	0.10	9.39% Power Finance Corpn. Ltd.
NBCC India Limited Sun Tv Network Ltd.	0.09	9.7% Power Finance Corpn. Ltd. 2
Cholamandalam Investment And Finance Co. Ltd.	0.09	9.61% Power Finance Corpn. Ltd.
Aurobindo Pharma Ltd.	0.08	8.85% Power Grid Corpn. Of India
Mahindra And Mahindra Financial Services Ltd.	0.08	9.75% Tata Motors Ltd. 2020
IDFC Ltd	0.07	8.12% ONGC Mangalore Petroche
Persistent Systems Ltd.	0.07	8.49% L&T Infra Debt Fund Limite
Tech Mahindra Ltd.	0.06	8.5% Repco Home Finance Ltd 20
Capital First Limited UPL Limited	0.06 0.05	7.6% Housing Development Finan
Tata Steel Ltd.	0.05	11.95% Housing Development Fin
Bharat Financial Inclusion Ltd	0.05	NABARD 2017
Shoppers Stop Ltd.	0.05	9.74% Tata Sons Ltd. 2024
Sanofi India Limited.	0.05	8.6% Steel Authority Of India Ltd.
Escorts Limited	0.05	Equity
MRF Ltd.	0.05	Infosys Ltd.
PTC India Financial Services	0.03	Reliance Industries Ltd.
Sonata Software Ltd Ratnamani Metals & Tubes Limited	0.03 0.01	GAIL (India) Ltd.
6% Zee Telefilms 2022	0.01	ICICI Bank Ltd.
Indraprastha Gas Ltd.	0.001	Tata Motors Ltd.
·		Indusind Bank Ltd.
MMI, Deposits, CBLO & Others	2.70	State Bank Of India
Birla Sunlife Mutual Fund	0.16	ITC Ltd.
Clearing Corporation Of India Ltd. 2017	0.05	Housing Development Finance Co
Cash & Cash Equivalent	2.49	Larsen & Toubro Ltd.
Birla Builder Fund		Bharat Forge Ltd. Hindustan Petroleum Corpn. Ltd.
Government Securities	33.48	Bosch Ltd.
8.28% Government Of India 2027	6.22	HDFC Bank Ltd.
7.59% Government Of India 2026	5.55	Sun Pharmaceutical Inds. Ltd.
8.17% Government Of India 2044	3.87	Mahanagar Gas Ltd
7.88% Government Of India 2030	3.75	Cipla Ltd.
7.61% Government Of India 2030	3.70	Maruti Suzuki India Ltd.
8.32% Government Of India 2032	2.99	Divis Laboratories Ltd.
6.97% Government Of India 2026 8.79% Government Of India 2021	1.80 1.71	Kotak Mahindra Bank Ltd.
7.95% Government Of India 2021	1.71	Cholamandalam Investment And F
7.5570 GOVERNMENT OF INGIA 2002	1.00	Axis Bank Ltd.

	8.3% Government Of India 2040	1.27
	8.08% Government Of India 2022 7.8% Government Of India 2021	0.93
	7.8% Government Of India 2021	0.10
	Corporate Debt 45	.56
	8.76% HDB Financial Services Ltd 2017	3.50
	9.25% Power Grid Corpn. Of India Ltd. 2027	3.13
	8.65% Rural Electrification Corpn. Ltd. 2019	2.94
	9.81% Power Finance Corpn. Ltd. 2018	2.91
	8.5% Indian Railway Finance Corpn. Ltd. 2020	1.93
	8.85% Axis Bank Ltd. 2024	1.85
	8.12% Export Import Bank Of India 2031	1.84
	8.5% NHPC Ltd. 2022	1.83
	8.65% India Infra debt Ltd 2020	1.77
	8.8% ICICI Home Finance Co. Ltd. 2017	1.74
	8.042% Bajaj Finance Ltd. 2021	1.74
	8.45% Housing Development Finance Corpn. Ltd. 2026	1.45
	8.4% Larsen & Toubro Ltd. 2020	1.44
	8.19% Indian Railway Finance Corpn. Ltd. 2019	1.43
	8.9% Steel Authority Of India Ltd. 2019	1.39
	9.057% L&T Infrastructure Finance Ltd. 2017	1.05
	9.39% Power Finance Corpn. Ltd. 2029	1.00
	9.35% Rural Electrification Corpn. Ltd. 2022 8.7% Power Finance Corpn. Ltd. 2020	0.94
	9.35% Power Grid Corpn. Of India Ltd. 2018	0.90
	8.84% Axis Finance Limited 2018	0.90
	10.85% Rural Electrification Corpn. Ltd. 2018	0.85
	9.95% Tata Motors Ltd. 2020	0.73
	8.3% Rural Electrification Corpn. Ltd. 2025	0.73
	8.72% Kotak Mahindra Bank Ltd. 2022	0.73
	8.48% LIC Housing Finance Ltd. 2026	0.73
	8.64% Power Grid Corpn. Of India Ltd. 2018	0.71
	8.74% Mahindra Rural Housing Finance Ltd 2019	0.70
	9.39% Power Finance Corpn. Ltd. 2024	0.58
	9.7% Power Finance Corpn. Ltd. 2018	0.55
	9.61% Power Finance Corpn. Ltd. 2021	0.38
	8.85% Power Grid Corpn. Of India Ltd. 2022	0.37
	9.75% Tata Motors Ltd. 2020	0.37
	8.12% ONGC Mangalore Petrochemicals Limited 2019	0.36
	8.49% L&T Infra Debt Fund Limited 2025	0.35
	8.5% Repco Home Finance Ltd 2019	0.35
	7.6% Housing Development Finance Corpn. Ltd. 2017	0.21
	11.95% Housing Development Finance Corpn. Ltd. 2018	0.11
	NABARD 2017	0.07
	9.74% Tata Sons Ltd. 2024	0.04
	8.6% Steel Authority Of India Ltd. 2019	0.04
ı		.73
	Infosys Ltd.	1.08 0.76
	Reliance Industries Ltd. GAIL (India) Ltd.	0.76
	ICICI Bank Ltd.	0.74
	Tata Motors Ltd.	0.66
	Indusind Bank Ltd.	0.65
	State Bank Of India	0.60
	ITC Ltd.	0.58
	Housing Development Finance Corpn. Ltd.	0.56
	Larsen & Toubro Ltd.	0.52
	Bharat Forge Ltd.	0.52
	Hindustan Petroleum Corpn. Ltd.	0.51
	Bosch Ltd.	0.49
	HDFC Bank Ltd.	0.48
	Sun Pharmaceutical Inds. Ltd.	0.45
	Mahanagar Gas Ltd	0.45
	Cipla Ltd.	0.44
	Maruti Suzuki India Ltd.	0.43
	Divis Laboratories Ltd. Kotak Mahindra Bank Ltd.	0.42
	Cholamandalam Investment And Finance Co. Ltd.	0.41
	Axis Bank Ltd.	0.32

Birla Sun Life
Insurance

rigules in percentage(%)				Insurance	€
Petronet LNG Ltd.	0.32	Tata Communications Ltd.	0.37	8.2% Government Of India 2024	0.01
L&T Finance Holdings Ltd	0.31	Bajaj Auto Ltd.	0.35	7.8% Government Of India 2020	0.01
Zee Entertainment Enterprises Ltd.	0.31	Aurobindo Pharma Ltd.	0.35	10.7% Government Of India 2020	0.000001
	0.30	Bosch Ltd. Indusind Bank Ltd.	0.34 0.34	Corporate Debt	35.14
Bajaj Auto Ltd.	0.30	Indian Oil Corpn. Ltd.	0.27	2% Tata Steel Ltd. 2022	0.98
Indian Oil Corpn. Ltd.		Tech Mahindra Ltd. Britannia Industries Ltd.	0.27 0.26	10.75% Reliance Industries Ltd. 2018	0.85
Glenmark Pharmaceuticals Ltd.	0.28	HCL Technologies Ltd.	0.26	9.05% State Bank Of India 2020	0.72
Finolex Cables	0.27	Divis Laboratories Ltd.	0.26	9.1% State Bank Of Mysore 2019	0.46
Federal Bank Ltd.	0.27	Bharat Forge Ltd. Sanofi India Limited.	0.25 0.25	9.48% Rural Electrification Corpn. Ltd. 2021 8.55% Indian Railway Finance Corpn. Ltd. 2019	0.45 0.45
Ashok Leyland Ltd.	0.26	Zee Entertainment Enterprises Ltd.	0.25	7.5% Apollo Tyres Ltd. 2023	0.43
Tata Chemicals Ltd.	0.25	Dabur India Ltd.	0.25	10.85% Punjab National Bank 2023	0.42
Cairn India Ltd.	0.24	Tata Steel Ltd. Cipla Ltd.	0.25 0.25	9.02% Rural Electrification Corpn. Ltd. 2022	0.40
Ujjivan Financial Services Ltd	0.24	Glenmark Pharmaceuticals Ltd.	0.24	9.15% Larsen & Toubro Ltd. 2020	0.39
ITD Cementation India Limited	0.23	Escorts Limited	0.24	8.95% Larsen & Toubro Ltd. 2020	0.39
Tata Steel Ltd.	0.22	Grasim Industries Ltd. Nestle India Ltd.	0.24 0.24	8.27% Rural Electrification Corpn. Ltd. 2025 9.02% Tata Motors Ltd. 2021	0.39 0.38
S.P. Apparels Limited	0.22	NBCC India Limited	0.23	8.03% Power Finance Corpn. Ltd. 2026	0.38
NBCC India Limited	0.19	NIIT Technolgies Ltd NIIT Ltd.	0.22	8.525% LIC Housing Finance Ltd. 2020	0.38
Sun Tv Network Ltd.	0.17	Teamlease Services Ltd	0.21 0.21	8.15% Tata Steel Ltd. 2026	0.36
Aurobindo Pharma Ltd.	0.17	Pidilite Industries Ltd.	0.21	9.35% Rural Electrification Corpn. Ltd. 2022	0.34
Mahindra And Mahindra Financial Services Ltd.	0.15	Mahindra And Mahindra Financial Services Ltd. Shoppers Stop Ltd.	0.20 0.20	8.57% Rural Electrification Corpn. Ltd. 2024	0.31
Tech Mahindra Ltd.	0.12	Sonata Software Ltd	0.16	9.75% Tata Motors Ltd. 2020 10.7% Indian Railway Finance Corpn. Ltd. 2023	0.31 0.31
Sonata Software Ltd	0.12	Bharat Financial Inclusion Ltd	0.13	8.7% Power Finance Corpn. Ltd. 2020	0.31
Grasim Industries Ltd.	0.12	Mphasis Ltd. Hindustan Petroleum Corpn. Ltd.	0.13 0.13	8.37% NABARD 2020	0.31
		Bajaj Finance Ltd.	0.13	8.36% Power Finance Corpn. Ltd. 2020	0.30
Bharat Financial Inclusion Ltd	0.11	Sunteck Realty Limited	0.11	9.9% Housing Development Finance Corpn. Ltd. 2	
Shoppers Stop Ltd.	0.11	6% Zee Telefilms 2022	0.03	8.63% L&T Infra Debt Fund Limited 2026	0.30
Escorts Limited	0.10	MMI, Deposits, CBLO & Others	7.55	8.39% Housing Development Finance Corpn. Ltd. 11.95% Housing Development Finance Corpn. Ltd.	
MRF Ltd.	0.09	State Bank Of Hyderabad 2017	3.22	7.6% Axis Bank Ltd. 2023	0.29
PTC India Financial Services	0.07	Birla Sunlife Mutual Fund	2.15	7.6% Tata Sons Ltd. 2021	0.29
6% Zee Telefilms 2022	0.04	HDFC MF UTI Mutual Fund	0.25 0.25	9.55% Hindalco Industries Ltd. 2022	0.28
Ratnamani Metals & Tubes Limited	0.02	SBI Mutual Fund	0.07	9% Export Import Bank Of India 2019	0.28
		Clearing Corporation Of India Ltd. 2017 Cash & Cash Equivalent	0.07 1.54	9.15% Larsen & Toubro Ltd. 2019	0.27
MMI, Deposits, CBLO & Others	3.23		1101	8.5% Indian Railway Finance Corpn. Ltd. 2020 9.15% State Bank Of Patiala 2020	0.26 0.24
Birla Sunlife Mutual Fund	0.81	Birla Enhancer Fund		9.25% LIC Housing Finance Ltd. 2023	0.24
Cash & Cash Equivalent	2.42	Government Securities	26.12	8.48% Power Finance Corpn. Ltd. 2024	0.23
		9.23% Government Of India 2043	3.50	8.78% Power Finance Corpn. Ltd. 2020	0.23
		8.6% Government Of India 2028	3.08	9.3% Housing Development Finance Corpn. Ltd. 2	
Birla Balancer Fund		9.2% Government Of India 2030	2.35	8.97% Tata Sons Ltd. 2020	0.23 0.23
		8.83% Government Of India 2023	1.94	8.65% Power Finance Corpn. Ltd. 2024 8.65% India Infradebt Ltd 2020	0.23
Government Securities	52.10	8.17% Government Of India 2044	1.55	8.44% Can Fin Homes Ltd. 2018	0.22
8.33% Government Of India 2026	7.19	7.88% Government Of India 2030	1.35	7.6% ICICI Bank Ltd. 2023	0.22
8.97% Government Of India 2030 8.2% Government Of India 2022	6.66	7.95% Government Of India 2032 8.26% Government Of India 2027	1.31 1.04	8.8% Power Grid Corpn. Of India Ltd. 2019	0.21
8.6% Government Of India 2022 8.6% Government Of India 2028	5.91 5.49	8.13% Government Of India 2045	1.01	9.1% HDFC Bank Ltd. 2022	0.21
8.17% Government Of India 2044	4.17	8.28% Government Of India 2032	0.78	8.58% Housing Development Finance Corpn. Ltd. 9.43% Indian Railway Finance Corpn. Ltd. 2018	2018 0.20 0.20
7.95% Government Of India 2032	3.17	8.24% Government Of India 2027	0.69	8.9% Steel Authority Of India Ltd. 2019	0.20
5.64% Government Of India 2019	3.05	7.06% Government Of India 2046	0.66	9.15% ICICI Bank Ltd. 2022	0.19
7.46% Government Of India 2017 8.32% Government Of India 2032	2.46 2.17	8.28% Government Of India 2027 8.3% Government Of India 2042	0.65	9.1% State Bank Of India 2019	0.19
8.3% Government Of India 2042	1.83	8.15% Government Of India 2042	0.62 0.55	8.71% Can Fin Homes Ltd. 2018	0.19
8.79% Government Of India 2021	1.78	8.2% Government Of India 2025	0.40	8.93% Power Grid Corpn. Of India Ltd. 2025	0.19
8.15% Government Of India 2022	1.74	8.33% Government Of India 2026	0.40	8.72% Kotak Mahindra Bank Ltd. 2022 9.7% Tata Sons Ltd. 2022	0.18 0.18
6.9% Government Of India 2019 7% Government Of India 2022	1.65 1.64	7.59% Government Of India 2026	0.39	9.7% NABARD 2017	0.16
8.08% Government Of India 2022	1.39	8.22% State Government Of Punjab 2026	0.39	9.18% Tata Sons Ltd. 2020	0.17
8.83% Government Of India 2023	0.91	8.08% Government Of India 2022 8.2% Government Of India 2022	0.38 0.32	8.7% Power Finance Corpn. Ltd. 2020	0.16
8.28% Government Of India 2032	0.90	5.64% Government Of India 2022	0.32	9.9% Tata Sons Ltd. 2024	0.16
Corporate Debt	15.65	8.32% Government Of India 2032	0.25	8.5% NHPC Ltd. 2029	0.16
9% Export Import Bank Of India 2019	4.41	8.4% Government Of India 2024	0.24	8.5% NHPC Ltd. 2028 9.35% Power Grid Corpn. Of India Ltd. 2021	0.16 0.16
9.39% Power Finance Corpn. Ltd. 2019 9.47% Power Grid Corpn. Of India Ltd. 2022	3.44 2.66	8.79% Government Of India 2021	0.20	8.83% Export Import Bank Of India 2023	0.16
9.35% Power Grid Corpn. Of India Ltd. 2022	1.76	8.35% Government Of India 2022	0.19	8.82% Rural Electrification Corpn. Ltd. 2023	0.16
8.9% Steel Authority Of India Ltd. 2019	1.63	6.97% Government Of India 2026 7% Government Of India 2022	0.19 0.14	9.6% Hindalco Industries Ltd. 2022	0.16
10.85% Rural Electrification Corpn. Ltd. 2018	1.03	8.83% Government Of India 2041	0.14	9.6% LIC Housing Finance Ltd. 2021	0.16
9.36% Power Finance Corpn. Ltd. 2021	0.70	8.24% Government Of India 2033	0.13	8.14% Nuclear Power Corpn. Of India Ltd. 2026	0.16
Equity	24.70	9.63% State Government Of Maharashtra 2024	0.12	8.32% Power Grid Corpn. Of India Ltd. 2025 9.9% Tata Motors Ltd. 2020	0.16 0.16
Infosys Ltd.	1.81	8.2% Government Of India 2023	0.12	8.29% Mahanagar Telephone Nigam Ltd. 2024	0.15
HDFC Bank Ltd. ITC Ltd.	1.76 1.47	7.94% Government Of India 2021	0.09 0.08	8.3% Rural Electrification Corpn. Ltd. 2025	0.15
ICICI Bank Ltd.	1.24	10.45% Government Of India 2018 8.19% Government Of India 2020	0.08	9.05% State Bank Of Hyderabad 2020	0.15
Larsen & Toubro Ltd. Housing Development Finance Corpn. Ltd.	1.13 1.00	10.18% Government Of India 2026	0.06	8.78% NTPC Ltd. 2020	0.15
Reliance Industries Ltd.	0.93	9.15% Government Of India 2024	0.06	8.23% Rural Electrification Corpn. Ltd. 2025	0.15
Tata Motors Ltd.	0.90	8.13% Government Of India 2022	0.06	10.7% HDFC Bank Ltd. 2018 8.32% Power Grid Corpn. Of India Ltd. 2020	0.15 0.15
Kotak Mahindra Bank Ltd. State Bank Of India	0.82 0.69	6.05% Government Of India 2019	0.05	9.28% Export Import Bank Of India 2018	0.15
S.P. Apparels Limited	0.69	7.46% Government Of India 2017	0.05	8.2% Power Grid Corpn. Of India Ltd. 2020	0.15
Sun Pharmaceutical Inds. Ltd.	0.65	7.8% Government Of India 2021 6.25% Government Of India 2018	0.05 0.04	9.4% Blue Dart Express Limited 2018	0.15
Mahindra And Mahindra Ltd. Maruti Suzuki India Ltd.	0.63 0.56	8.3% Government Of India 2013	0.04	9.8% State Bank Of Mysore 2017	0.15
Axis Bank Ltd.	0.54	8.3% Government Of India 2040	0.03	9.2% L&T Housing Finance 2020	0.15
GAIL (India) Ltd.	0.49	8.24% Government Of India 2018	0.03	9.75% LIC Housing Finance Ltd. 2018 10.1% HDB Financial Services Ltd 2017	0.15 0.15
ITD Cementation India Limited Mahanagar Gas Ltd	0.42 0.39	6.13% Government Of India 2028	0.03	9.75% Punjab National Bank 2017	0.15
Tata Chemicals Ltd.	0.38	8.03% Government Of India 2024 8.15% Government Of India 2022	0.03 0.01	9.95% Tata Motors Ltd. 2020	0.15
Ujjivan Financial Services Ltd	0.38	5. 15 /0 GOVERNMENT OF ITILIA 2022	0.01	8.75% Aditya Birla Finance Ltd. 2021	0.15



8.35% Petronet LNG Ltd. 2018	0.15	9.25% Power Grid Corpn. Of India Ltd. 2020	0.07	9.65% Cholamandalam Investment And Finance	
8.9% Sundaram Finance Ltd. 2018	0.15	9.5% Housing Development Finance Corpn. Ltd. 2017	0.07	Co. Ltd. 2018	0.02
9.4% Vedanta Limited 2022	0.15	8.55% India Infra debt Ltd 2020	0.07	8.49% L&T Infra Debt Fund Limited 2025	0.02
8.96% Hero Fincorp Ltd 2018	0.15	7.93% Power Grid Corpn. Of India Ltd. 2018	0.07	9.057% L&T Infrastructure Finance Ltd. 2017	0.02
8.8% ICICI Home Finance Co. Ltd. 2017	0.15	10.4% Punjab National Bank 2017	0.07	10.1% Power Grid Corpn. Of India Ltd. 2021	0.02
8.07% Energy Efficiency Services Limited 2021	0.15	9.33% NABARD 2017	0.07	9.25% Power Grid Corpn. Of India Ltd. 2019	0.02
9.7% Power Finance Corpn. Ltd. 2018	0.15	9.7% Housing Development Finance Corpn. Ltd. 2017	0.07	9.5% Housing Development Finance Corpn. Ltd. 2017	
9.23% LIC Housing Finance Ltd. 2022	0.15	9.64% Power Grid Corpn. Of India Ltd. 2019	0.07	9.36% Power Finance Corpn. Ltd. 2021	0.01
8.95% HDFC Bank Ltd. 2022	0.14	8.99% Tata Capital Financial Services Limited 2017	0.07	National Housing Bank 2019	0.01
8.81% HDB Financial Services Ltd 2018	0.14	7.93% Power Grid Corpn. Of India Ltd. 2017	0.07	NABARD 2017	0.01
9.85% State Bank Of Bikaner And Jaipur 2018	0.14	8.85% NHPC Ltd. 2017	0.07	9.9% Housing Development Finance Corpn. Ltd. 2021	
9.44% Power Finance Corpn. Ltd. 2021	0.14	10.05% Can Fin Homes Ltd. 2017	0.07	NABARD 2018	0.01
9% Punjab National Bank 2019	0.13		0.07	8.65% NTPC Ltd. 2019	0.01
9.75% Rural Electrification Corpn. Ltd. 2021	0.13	10.05% Bajaj Finance Ltd. 2017 10.6% Indian Railway Finance Corpn. Ltd. 2018	0.07	9.25% Power Grid Corpn. Of India Ltd. 2017	0.01
9.45% LIC Housing Finance Ltd. 2022	0.13	The state of the s	0.07	·	0.01
· · · · · · · · · · · · · · · · · · ·	0.13	7.25% Nuclear Power Corpn. Of India Ltd. 2027		10.5% AU Financiers (India) Limited 2019	0.01
8.84% Power Grid Corpn. Of India Ltd. 2019		7.25% Nuclear Power Corpn. Of India Ltd. 2028 7.25% Nuclear Power Corpn. Of India Ltd. 2029	0.07	9.96% Power Finance Corpn. Ltd. 2017	
9.2% Housing Development Finance Corpn. Ltd. 2018	0.12	•	0.07	9.04% Rural Electrification Corpn. Ltd. 2019	0.003
8.68% National Capital Region Planning Board 2020	0.12	7.25% Nuclear Power Corpn. Of India Ltd. 2030	0.07	9.57% LIC Housing Finance Ltd. 2017	0.003
8.34% LIC Housing Finance Ltd. 2018	0.12	7.25% Nuclear Power Corpn. Of India Ltd. 2031	0.07	8.4% Power Grid Corpn. Of India Ltd. 2023	0.002
8.14% Nuclear Power Corpn. Of India Ltd. 2027	0.12	9.18% Housing Development Finance Corpn. Ltd. 2018	0.07	8.7% Sundaram Finance Ltd. 2017	0.001
Housing Development Finance Corpn. Ltd. 2017	0.12	9.39% Rural Electrification Corpn. Ltd. 2019	0.07		
8.13% Power Grid Corpn. Of India Ltd. 2026	0.12	9.95% State Bank Of Hyderabad 2018	0.07	Equity	29.67
8.13% Power Grid Corpn. Of India Ltd. 2025	0.11	8.32% Power Grid Corpn. Of India Ltd. 2030	0.07	ITC Ltd.	2.05
8.13% Power Grid Corpn. Of India Ltd. 2024	0.11	10% HDB Financial Services Ltd 2019	0.07	Infosys Ltd.	2.03
8.13% Power Grid Corpn. Of India Ltd. 2023	0.11	7.93% Power Grid Corpn. Of India Ltd. 2028	0.07	HDFC Bank Ltd.	1.86
9.3% Housing Development Finance Corpn. Ltd. 2017	0.11	8% Mahindra Vehicle Manufacturers Limited 2017	0.07	Reliance Industries Ltd.	1.77
8.85% Axis Bank Ltd. 2024	0.11	10.25% LIC Housing Finance Ltd. 2017	0.07	Housing Development Finance Corpn. Ltd.	1.28
10.85% Power Finance Corpn. Ltd. 2018	0.11	11% Power Finance Corpn. Ltd. 2018	0.06	Larsen & Toubro Ltd.	1.24
9.78% State Bank Of Bikaner And Jaipur 2022	0.11	8.4% Nuclear Power Corpn. Of India Ltd. 2028	0.06		1.23
9.35% State Bank Of Hyderabad 2023	0.11	9.61% Power Finance Corpn. Ltd. 2021	0.06	ICICI Bank Ltd.	
8% Housing Development Finance Corpn. Ltd. 2017	0.10	9.5% Housing Development Finance Corpn. Ltd. 2022	0.06	Maruti Suzuki India Ltd.	1.16
9.39% Power Finance Corpn. Ltd. 2029	0.10	9.25% LIC Housing Finance Ltd. 2022	0.06	Tata Motors Ltd.	1.13
NABARD 2018	0.10	8.14% Nuclear Power Corpn. Of India Ltd. 2028	0.06	State Bank Of India	1.04
7.6% Housing Development Finance Corpn. Ltd. 2017	0.10	11.08% LIC Housing Finance Ltd. 2018	0.06	Kotak Mahindra Bank Ltd.	0.99
8.46% Housing Development Finance Corpn. Ltd. 2026	0.09	9.25% Power Grid Corpn. Of India Ltd. 2018	0.06	GAIL (India) Ltd.	0.81
9.55% Hindalco Industries Ltd. 2022	0.09	10.32% Sundaram Finance Ltd. 2018	0.06	Tech Mahindra Ltd.	0.74
8.6% Power Finance Corpn. Ltd. 2019	0.08	9.35% Punjab National Bank 2023	0.06	Sun Pharmaceutical Inds. Ltd.	0.74
9.25% Power Grid Corpn. Of India Ltd. 2027	80.0	9.95% State Bank Of Travancore 2018	0.06	HCL Technologies Ltd.	0.63
9.3% State Bank Of Patiala 2022	0.08	8.9% Power Finance Corpn. Ltd. 2018	0.05	Mahindra And Mahindra Ltd.	0.61
8.54% NHPC Ltd. 2029	0.08	9% Canara Bank 2018	0.05	Indian Oil Corpn. Ltd.	0.60
9.7% Power Finance Corpn. Ltd. 2021	0.08	10.05% Can Fin Homes Ltd. 2017	0.05	Tata Consultancy Services Ltd.	0.56
8.54% NHPC Ltd. 2028	0.08	9.15% Export Import Bank Of India 2022	0.05	Lakshmi Vilas Bank Ltd.	0.51
9.34% Housing Development Finance Corpn. Ltd. 2024	0.08	8.85% Power Grid Corpn. Of India Ltd. 2020	0.05	Tata Communications Ltd.	0.51
9.3% Power Grid Corpn. Of India Ltd. 2022	0.08	9.68% Power Finance Corpn. Ltd. 2018	0.05	Axis Bank Ltd.	0.49
8.54% NHPC Ltd. 2026	0.08	9.95% Food Corporation Of India 2022	0.05	Power Grid Corpn. Of India Ltd.	0.46
8.4% Nuclear Power Corpn. Of India Ltd. 2026	0.08	9.74% Tata Sons Ltd. 2024	0.05	Grasim Industries Ltd.	0.44
8.54% NHPC Ltd. 2027	0.08	8.55% Power Finance Corpn. Ltd. 2021	0.05	Indusind Bank Ltd.	0.42
8.5% NHPC Ltd. 2026	0.08	8.82% Power Finance Corpn. Ltd. 2020	0.05	Cholamandalam Investment And Finance Co. Ltd.	0.42
8.54% NHPC Ltd. 2025	0.08	9.05% Petronet LNG Ltd. 2019	0.05	Bharat Forge Ltd.	0.42
9.71% Tata Sons Ltd. 2022	0.08	9.97% HDB Financial Services Ltd 2018	0.05	NTPC Ltd.	0.36
8.85% NHPC Ltd. 2023	0.08	8.4% Nuclear Power Corpn. Of India Ltd. 2029	0.04		
9.67% Tata Sons Ltd. 2022	0.08	11.15% Housing Development Finance Corpn. Ltd. 2018		Hindustan Unilever Ltd.	0.35
8.14% Nuclear Power Corpn. Of India Ltd. 2030	0.08	9.75% LIC Housing Finance Ltd. 2017	0.04	Hindustan Petroleum Corpn. Ltd.	0.35
9.15% Axis Bank Ltd. 2022	0.08	8.5% NHPC Ltd. 2030	0.04	Petronet LNG Ltd.	0.34
8.8% Power Grid Corpn. Of India Ltd. 2023	0.08	8.13% Power Grid Corpn. Of India Ltd. 2031	0.04	Glenmark Pharmaceuticals Ltd.	0.34
8.54% NHPC Ltd. 2024	0.08	8.13% Power Grid Corpn. Of India Ltd. 2030	0.04	Cipla Ltd.	0.34
9.18% Power Finance Corpn. Ltd. 2021	0.08	8.13% Power Grid Corpn. Of India Ltd. 2029	0.04	Zee Entertainment Enterprises Ltd.	0.34
8.49% NHPC Ltd. 2024	0.08	8.13% Power Grid Corpn. Of India Ltd. 2028	0.04	Tata Steel Ltd.	0.33
8.54% Nuclear Power Corpn. Of India Ltd. 2023	0.08	8.13% Power Grid Corpn. Of India Ltd. 2027	0.04	Bajaj Auto Ltd.	0.33
8.54% NHPC Ltd. 2023	0.08	8.13% Power Grid Corpn. Of India Ltd. 2022	0.04	Tata Chemicals Ltd.	0.31
8.6% Power Finance Corpn. Ltd. 2024	0.08	8.13% Power Grid Corpn. Of India Ltd. 2021	0.04	Ujjivan Financial Services Ltd	0.28
8.93% NTPC Ltd. 2021	0.08	8.13% Power Grid Corpn. Of India Ltd. 2020	0.04	Mahindra And Mahindra Financial Services Ltd.	0.28
8.12% Export Import Bank Of India 2031	0.08	9.47% Power Grid Corpn. Of India Ltd. 2022	0.04	Indraprastha Gas Ltd.	0.27
8.49% NHPC Ltd. 2023	0.08	9.3% Power Grid Corpn. Of India Ltd. 2018	0.03	Engineers India Ltd.	0.27
8.15% Power Grid Corpn. Of India Ltd. 2030	0.08	9.95% State Bank Of India 2026	0.03	Divis Laboratories Ltd.	0.25
8.54% NHPC Ltd. 2021	0.08	9.45% State Bank Of India 2026	0.03	S.P. Apparels Limited	0.21
8.54% NHPC Ltd. 2022	0.08		0.03	Coal India Ltd	0.18
		9.57% Indian Railway Finance Corpn. Ltd. 2021		NBCC India Limited	0.16
8.49% NHPC Ltd. 2022	0.08	NABARD 2019	0.03	Asian Hotels (East) Ltd.	0.13
8.54% NHPC Ltd. 2020		8.87% Export Import Bank Of India 2022	0.03	Welspun India Limited	0.11
9.2% State Bank Of Hyderabad 2020	0.08	9% Export Import Bank Of India 2022 9.63% Rural Electrification Corpn. Ltd. 2019	0.03	6% Zee Telefilms 2022	0.03
8.64% Power Grid Corpn. Of India Ltd. 2020 8.75% Reliance Industries Ltd. 2020	0.08	9.81% Power Finance Corpn. Ltd. 2018	0.03		
8.15% Power Grid Corpn. Of India Ltd. 2025	0.08	9.51% LIC Housing Finance Ltd. 2019	0.03	MMI, Deposits, CBLO & Others	9.06
·		•		Birla Sunlife Mutual Fund	2.31
8.5% Nuclear Power Corpn. Of India Ltd. 2019 10.15% Kotak Mahindra Prime Ltd. 2017	0.08	8.64% Power Grid Corpn. Of India Ltd. 2017 9.7% LIC Housing Finance Ltd. 2017	0.03	SBI Mutual Fund	1.40
	0.08	· · · · · · · · · · · · · · · · · · ·	0.03		
8.6% Indian Railway Finance Corpn. Ltd. 2019		8.93% Power Grid Corpp. Of India Ltd. 2029	0.02	UTI Mutual Fund	1.35
9.15% Bank Of Baroda 2019 8.54% NHPC Ltd. 2019	0.08	8.93% Power Grid Corpp. Of India Ltd. 2028		Goldman Sachs Mutual Fund	1.28
8.54% NHPC Ltd. 2019 8.40% NHPC Ltd. 2019	0.08	8.93% Power Grid Corpp. Of India Ltd. 2027	0.02	HDFC MF	0.87
8.49% NHPC Ltd. 2019	80.0	8.93% Power Grid Corpn. Of India Ltd. 2026	0.02	Clearing Corporation Of India Ltd. 2017	0.19
7.93% Power Grid Corpn. Of India Ltd. 2026	80.0	8.93% Power Grid Corpn. Of India Ltd. 2024	0.02	9.2% Axis Bank Ltd. 2019	0.15
7.93% Power Grid Corpn. Of India Ltd. 2027	80.0	8.93% Power Grid Corpn. Of India Ltd. 2023	0.02	9.5% Canara Bank 2019	0.07
7.93% Power Grid Corpn. Of India Ltd. 2025	80.0	8.93% Power Grid Corpn. Of India Ltd. 2022	0.02		
8.54% NHPC Ltd. 2018	80.0	8.93% Power Grid Corpn. Of India Ltd. 2021	0.02	9.75% State Bank Of Bikaner And Jaipur 2019	0.01
7.93% Power Grid Corpn. Of India Ltd. 2024	80.0	8.93% Power Grid Corpn. Of India Ltd. 2020	0.02	9.11% Corporation Bank 2018	0.01
8.15% Power Grid Corpn. Of India Ltd. 2020	80.0	8.93% Power Grid Corpn. Of India Ltd. 2019	0.02	9.11% Corporation Bank 2018	0.01
7.93% Power Grid Corpn. Of India Ltd. 2023	80.0	8.85% Tata Sons Ltd. 2023	0.02	9.11% Corporation Bank 2018	0.01
9.07% Rural Electrification Corpn. Ltd. 2018	80.0	8.93% Power Grid Corpn. Of India Ltd. 2018	0.02	Cash & Cash Equivalent	1.39



Birla Creator Fund		MMI, Deposits, CBLO & Others	5.73	Birla Maximiser Fund	
Government Securities 2	2.65	Birla Sunlife Mutual Fund	3.25	Equity	93.69
		UTI Mutual Fund	0.47		
9.23% Government Of India 2043 7.61% Government Of India 2030	5.52 3.56	SBI Mutual Fund	0.30	Infosys Ltd. ITC Ltd.	5.96 5.79
8.28% Government Of India 2027	3.08	HDFC MF	0.25		
7.88% Government Of India 2027	2.41	Canara Bank 2017	0.22	HDFC Bank Ltd. Reliance Industries Ltd.	5.33 4.87
8.6% Government Of India 2028	1.26	Cash & Cash Equivalent	1.23	Maruti Suzuki India Ltd.	4.28
7.59% Government Of India 2026	1.07	Birla Magnifier Fund		Larsen & Toubro Ltd.	4.20
8.24% Government Of India 2027	1.01	Dilla Magillier i dild		ICICI Bank Ltd.	3.52
8.13% Government Of India 2022	0.77			Tata Motors Ltd.	3.37
8.28% Government Of India 2032	0.74	Government Securities	0.17	Housing Development Finance Corpn. Ltd.	3.36
5.64% Government Of India 2019	0.68	7.49% Government Of India 2017	0.16	State Bank Of India	2.64
8.83% Government Of India 2041	0.66	7.46% Government Of India 2017	0.01	Tata Communications Ltd.	2.41
8.2% Government Of India 2025	0.49	Corporate Debt	2.70	GAIL (India) Ltd.	2.41
8.3% Government Of India 2040	0.48			Kotak Mahindra Bank Ltd.	2.40
8.79% Government Of India 2021 8.2% Government Of India 2022	0.37 0.32	8.6% Tata Motors Ltd. 2018 9.6% Housing Development Finance Corpn. Ltd. 2017	0.99 0.50	Sun Pharmaceutical Inds. Ltd.	2.26
8.08% Government Of India 2022	0.32	10.05% Bajaj Finance Ltd. 2017	0.49	Indian Oil Corpn. Ltd.	2.20
		9.5% Housing Development Finance Corpn. Ltd. 2017	0.35	Mahindra And Mahindra Ltd.	1.89
The state of the s	5.26	9.5% Housing Development Finance Corpn. Ltd. 2017	0.20	HCL Technologies Ltd.	1.60
9.4% Rural Electrification Corpn. Ltd. 2021	4.35	8.64% Power Grid Corpn. Of India Ltd. 2017	0.10	Bharat Forge Ltd.	1.52 1.52
8.75% Housing Development Finance Corpn. Ltd. 2021 8.51% India Infradebt Ltd 2021	2.31	8.99% Tata Capital Financial Services Limited 2017	0.07	Indusind Bank Ltd. Nestle India Ltd.	1.52
11% Power Finance Corpn. Ltd. 2018	1.60 1.31	Equity	80.74	Lakshmi Vilas Bank Ltd.	1.52
8.85% Axis Bank Ltd. 2024	1.19	ITC Ltd.	5.26	GE Power India Limited	1.43
8.12% Export Import Bank Of India 2031	1.19	Infosys Ltd.	5.20	Cipla Ltd.	1.33
8.5% NHPC Ltd. 2023	1.18	Reliance Industries Ltd.	4.83	Power Grid Corpn. Of India Ltd.	1.26
8.72% Kotak Mahindra Bank Ltd. 2022	1.17	HDFC Bank Ltd.	4.68	Tata Chemicals Ltd.	1.26
8.45% Indian Railway Finance Corpn. Ltd. 2018	1.15	Larsen & Toubro Ltd.	3.38	Grasim Industries Ltd.	1.26
8.85% Bajaj Finance Ltd. 2021	1.15	ICICI Bank Ltd.	3.32	Bajaj Auto Ltd.	1.23
8.12% ONGC Mangalore Petrochemicals Limited 2019	1.14	Housing Development Finance Corpn. Ltd.	3.26	Glenmark Pharmaceuticals Ltd.	1.23
8.9% Steel Authority Of India Ltd. 2019	1.01 0.87	Maruti Suzuki India Ltd.	2.99	Sanofi India Limited.	1.11
9.39% Power Finance Corpn. Ltd. 2024 8.4% Larsen & Toubro Ltd. 2020	0.87	Tata Motors Ltd. State Bank Of India	2.88 2.82	Tech Mahindra Ltd.	1.07
8.95% HDFC Bank Ltd. 2022	0.68	Kotak Mahindra Bank Ltd.	2.55	NBCC India Limited	1.06
8.8% ICICI Home Finance Co. Ltd. 2017	0.67	GAIL (India) Ltd.	2.20	Divis Laboratories Ltd.	1.04
9.39% Power Finance Corpn. Ltd. 2029	0.64	Sun Pharmaceutical Inds. Ltd.	2.03	Petronet LNG Ltd.	1.04
10.6% Indian Railway Finance Corpn. Ltd. 2018	0.59	Tech Mahindra Ltd.	1.92	Hindustan Petroleum Corpn. Ltd.	1.02
9.95% Tata Motors Ltd. 2020	0.47	Tata Communications Ltd.	1.72	LIC Housing Finance Ltd. Engineers India Ltd.	1.02 1.00
8.48% LIC Housing Finance Ltd. 2026	0.47	HCL Technologies Ltd.	1.69	Aurobindo Pharma Ltd.	0.99
8.74% Mahindra Rural Housing Finance Ltd 2019	0.45	Indian Oil Corpn. Ltd.	1.64	Zee Entertainment Enterprises Ltd.	0.98
8% Housing Development Finance Corpn. Ltd. 2017 8.85% Power Grid Corpn. Of India Ltd. 2022	0.45 0.24	Mahindra And Mahindra Ltd.	1.60	Tata Steel Ltd.	0.97
8.5% Repco Home Finance Ltd 2019	0.24	Tata Consultancy Services Ltd. Lakshmi Vilas Bank Ltd.	1.48 1.35	Indraprastha Gas Ltd.	0.96
9.75% Tata Motors Ltd. 2020	0.07	Axis Bank Ltd.	1.33	Mphasis Ltd.	0.94
	6.36	Power Grid Corpn. Of India Ltd.	1.26	Cholamandalam Investment And Finance Co. Ltd.	0.94
		Grasim Industries Ltd.	1.20	Bharat Electronics Ltd.	0.93
Infosys Ltd. Reliance Industries Ltd.	2.79 1.94	Indusind Bank Ltd.	1.16	Axis Bank Ltd.	0.87
GAIL (India) Ltd.	1.92	Cholamandalam Investment And Finance Co. Ltd.	1.07	L&T Finance Holdings Ltd	0.77
ICICI Bank Ltd. Tata Motors Ltd.	1.88 1.67	Bharat Forge Ltd.	1.02	Hindalco Industries Ltd.	0.74
Indusind Bank Ltd.	1.59	NTPC Ltd.	0.99	Shoppers Stop Ltd.	0.73
ITC Ltd.	1.48	Hindustan Petroleum Corpn. Ltd.	0.97 0.96	Ujjivan Financial Services Ltd	0.68
Housing Development Finance Corpn. Ltd. Tata Communications Ltd.	1.39 1.35	Indraprastha Gas Ltd. Hindustan Unilever Ltd.	0.96	Mahindra And Mahindra Financial Services Ltd.	0.64
Larsen & Toubro Ltd.	1.33	Petronet LNG Ltd.	0.94	Bajaj Finance Ltd. 6% Zee Telefilms 2022	0.60 0.13
Bharat Forge Ltd.	1.28	Glenmark Pharmaceuticals Ltd.	0.93	6% Zee Telellittis 2022	0.13
State Bank Of India Hindustan Petroleum Corpn. Ltd.	1.28 1.26	Cipla Ltd.	0.92	MMI, Deposits, CBLO & Others	6.31
Bosch Ltd.	1.24	Bajaj Auto Ltd.	0.89	Goldman Sachs Mutual Fund	5.43
HDFC Bank Ltd. Sun Pharmaceutical Inds. Ltd.	1.20	Zee Entertainment Enterprises Ltd.	0.87	Birla Sunlife Mutual Fund	0.84
Divis Laboratories Ltd.	1.14 1.08	Tata Steel Ltd.	0.85	SBI Mutual Fund	0.03
Maruti Suzuki India Ltd.	1.06	Tata Chemicals Ltd. Mahindra And Mahindra Financial Services Ltd.	0.85 0.74	HDFC MF	0.03
Cipla Ltd. Mahanagar Gas Ltd	1.03 1.02	Ujjivan Financial Services Ltd	0.74	UTI Mutual Fund	0.001
Kotak Mahindra Bank Ltd.	0.98	GE Power India Limited	0.74	Cash & Cash Equivalent	-0.03
Axis Bank Ltd.	0.86	Sunteck Realty Limited	0.71	·	
Petronet LNG Ltd. L&T Finance Holdings Ltd	0.86 0.78	Engineers India Ltd.	0.70	Birla Maximiser Guaranteed Fur	nd
Zee Entertainment Enterprises Ltd.	0.76	Divis Laboratories Ltd.	0.63	Comparete Dalit	0.05
Bajaj Auto Ltd. Ujjivan Financial Services Ltd	0.75	Welspun India Limited	0.54	Corporate Debt	0.05
Indian Oil Corpn. Ltd.	0.74 0.74	Mphasis Ltd.	0.51	8.49% NTPC Ltd. 2025	0.05
Glenmark Pharmaceuticals Ltd.	0.73	Coal India Ltd L&T Finance Holdings Ltd	0.49 0.48	Equity	90.24
Ashok Leyland Ltd. Tata Chemicals Ltd.	0.67 0.62	NBCC India Limited	0.48		
Federal Bank Ltd.	0.62	6% Zee Telefilms 2022	0.44	HDFC Bank Ltd.	7.81
Finolex Cables	0.60	1000	33	Reliance Industries Ltd.	5.71
HCL Technologies Ltd. S.P. Apparels Limited	0.60 0.56			Infosys Ltd.	5.35
S.P. Apparels Limited Engineers India Ltd.	0.51	MMI, Deposits, CBLO & Others	16.39	ICICI Bank Ltd.	5.11
NBCC India Limited	0.47	Goldman Sachs Mutual Fund	3.62	Tata Communications Ltd.	5.04
Grasim Industries Ltd. Cholamandalam Investment And Finance Co. Ltd.	0.46 0.44	Birla Sunlife Mutual Fund	2.51	Larsen & Toubro Ltd.	4.70
Sun Tv Network Ltd.	0.43	Corporation Bank 2017	1.85	ITC Ltd.	4.34
Aurobindo Pharma Ltd. Mahindra And Mahindra Financial Services Ltd.	0.41 0.39	Axis Bank Ltd. 2017	1.65	State Bank Of India	3.16
IDFC Ltd	0.36	HDFC MF	1.56	Ultratech Cement Ltd.	3.15
Persistent Systems Ltd. Tech Mahindra Ltd.	0.33	State Bank Of Hyderabad 2017	1.02	Maruti Suzuki India Ltd.	2.49
Tech Mahindra Ltd. Capital First Limited	0.31 0.30	8.05% DCB Bank Limited 2017	0.99	Tata Consultancy Services Ltd.	2.44
Tata Steel Ltd.	0.27			Mahindra And Mahindra Ltd.	2.20
UPL Limited	0.27	Canara Bank 2017	0.97	Kotak Mahindra Bank Ltd.	2.20
Bharat Financial Inclusion Ltd	0.27	SBI Mutual Fund	0.95	Indusind Bank Ltd.	2.12
Shoppers Stop Ltd. Sanofi India Limited.	0.25 0.25	State Bank Of Hyderabad 2017	0.49	Sun Pharmaceutical Inds. Ltd.	2.01
Escorts Limited	0.24	Export Import Bank Of India 2017	0.49	GAIL (India) Ltd.	2.01
MRF Ltd. PTC India Financial Services	0.23 0.17	Clearing Corporation Of India Ltd. 2017	0.39	Nestle India Ltd.	2.00
Sonata Software Ltd	0.15	Cholamandalam Investment And Finance Co. Ltd. 2017		Tata Motors Ltd.	1.95
Ratnamani Metals & Tubes Limited 6% Zee Telefilms 2022	0.06	7.4% Corporation Bank 2018	0.09	Hindustan Petroleum Corpn. Ltd.	1.91
Indraprastha Gas Ltd.	0.04 0.004	Cash & Cash Equivalent	-0.50	Axis Bank Ltd.	1.91
				Grasim Industries Ltd.	1.89

Birla Sun Life
Insurance

Hindustan Unilever Ltd.	1.72	Zee Entertainment Enterprises Ltd.	1.54	Ambuja Cements Ltd.	0.94
Divis Laboratories Ltd.	1.43	Glenmark Pharmaceuticals Ltd.	1.53	Ashok Leyland Ltd.	0.89
ACC Ltd.	1.43	Lakshmi Vilas Bank Ltd.	1.52	Glenmark Pharmaceuticals Ltd.	0.88
Indraprastha Gas Ltd.	1.36	Federal Bank Ltd.	1.43	Wipro Ltd.	0.83
Engineers India Ltd.	1.26	Sunteck Realty Limited	1.26	Finolex Cables	0.81
Oil And Natural Gas Corpn. Ltd.	1.20	Tata Chemicals Ltd.	1.25	Petronet LNG Ltd.	0.80
Indian Oil Corpn. Ltd.	1.13	United Spirits Ltd.	1.23	Pidilite Industries Ltd.	0.80
Petronet LNG Ltd.	1.10	Tech Mahindra Ltd.	1.23	Motherson Sumi Systems Ltd.	0.76
Glenmark Pharmaceuticals Ltd.	1.06	Ujjivan Financial Services Ltd	1.18	Oil And Natural Gas Corpn. Ltd.	0.72
Yes Bank Ltd.	1.06		1.15	Greaves Cotton Ltd.	0.66
LIC Housing Finance Ltd.	1.04	S.P. Apparels Limited		Grindwell Norton	0.65
L&T Finance Holdings Ltd	1.03	Ge Power India Limited	1.02	Wonderla Holidays Ltd Siemens Ltd.	0.64 0.64
Cipla Ltd.	0.99	Mahindra And Mahindra Financial Services Ltd.	1.00	Blue Star Ltd.	0.64
Muthoot Finance Ltd.	0.92	NBCC India Limited	1.00	Mphasis Ltd.	0.50
Cholamandalam Investment And Finance Co. Ltd.	0.87	Ramco Cements Limited	0.98	· ·	0.50
Power Grid Corpn. Of India Ltd.	0.82	Axis Bank Ltd.	0.97	MMI, Deposits, CBLO & Others	16.73
Mahindra And Mahindra Financial Services Ltd.	0.79	Kotak Mahindra Bank Ltd.	0.96	Clearing Corneration Of India Ltd. 2017	14.70
Ujjivan Financial Services Ltd	0.77	Bajaj Electricals Ltd.	0.91	Clearing Corporation Of India Ltd. 2017	2.02
Bharat Financial Inclusion Ltd	0.74	Aurobindo Pharma Ltd.	0.82	Cash & Cash Equivalent	2.02
MMI, Deposits, CBLO & Others	9.71	Grasim Industries Ltd.	0.74	Birla Value & Momentum Fund	
		Sonata Software Ltd	0.72	Diria value & Momentum i unu	
Clearing Corporation Of India Ltd. 2017	4.32	Shoppers Stop Ltd.	0.67	Corporate Debt	0.11
HDFC MF	1.63	Bharat Electronics Ltd.	0.54		0.11
SBI Mutual Fund	0.88	Bharat Financial Inclusion Ltd	0.53	8.49% NTPC Ltd. 2025	0.11
UTI Mutual Fund	0.50	Tata Steel Ltd.	0.51	Equity	88.73
Birla Sunlife Mutual Fund	0.01	Bajaj Finance Ltd.	0.50	Coal India Ltd	5.38
Cash & Cash Equivalent	2.37	Escorts Limited	0.48		
Birla Super 20 Fund		MRF Ltd.	0.47	NHPC Ltd.	3.44
		PTC India Financial Services	0.36	Greaves Cotton Ltd.	3.43
Equity	98.90	Somany Ceramics Limited	0.26	Oracle Financial Services Software Ltd.	3.41
Infosys Ltd.	9.46	Cairn India Ltd.	0.22		
HDFC Bank Ltd.	8.87	Ratnamani Metals & Tubes Limited	0.10	Gujarat State Fertilizers & Chemicals Ltd	3.08
ITC Ltd.	8.53	Ramkrishna Forgings Limited	0.04	Karnataka Bank Ltd.	3.08
ICICI Bank Ltd.	6.83	3 3		Oil India Ltd.	3.07
Maruti Suzuki India Ltd. Reliance Industries Ltd.	6.04 5.79	MMI, Deposits, CBLO & Others	11.99	Sun Tv Network Ltd.	3.04
Larsen & Toubro Ltd.	5.79	Clearing Corporation Of India Ltd. 2017	3.76		
GAIL (India) Ltd.	5.28	UTI Mutual Fund	2.00	Bajaj Corp Ltd.	3.03
Tata Motors Ltd.	5.05	HDFC MF	1.99	NLC India Limited	2.95
Nestle India Ltd.	4.92	SBI Mutual Fund Birla Sunlife Mutual Fund	1.99 1.25	Tata Chemicals Ltd.	2.93
Indian Oil Corpn. Ltd.	4.81	Eguitas Finance Limited 2017	0.94		
Kotak Mahindra Bank Ltd.	4.43	State Bank Of Hyderabad 2017	0.49	Power Finance Corpn. Ltd.	2.90
State Bank Of India	4.01	Cash & Cash Equivalent	-0.44	PTC India Ltd.	2.90
Tata Chemicals Ltd. Sun Pharmaceutical Inds. Ltd.	3.70 3.37	511.5 5 7 5		Gujarat Industries Power Company Limited	2.86
Glenmark Pharmaceuticals Ltd.	3.33	Birla Pure Equity Fund			
Tata Communications Ltd.	3.02	Facility	00.07	PTC India Financial Services	2.81
Aurobindo Pharma Ltd.	2.33	Equity	83.27	Mphasis Ltd.	2.75
LIC Housing Finance Ltd.	2.02	Reliance Industries Ltd.	4.12	Sonata Software Ltd	2.71
Divis Laboratories Ltd.	1.74	Indian Oil Corpn. Ltd.	3.99		
MMI, Deposits, CBLO & Others	1.10	Maruti Suzuki India Ltd.	3.55	Oil And Natural Gas Corpn. Ltd.	2.51
Clearing Corporation Of India Ltd. 2017	0.88	Nestle India Ltd.	2.69	Infosys Ltd.	2.46
Birla Sunlife Mutual Fund	0.00	Hindustan Unilever Ltd.	2.68	Indian Oil Corpn. Ltd.	2.39
UTI Mutual Fund	0.17	Larsen & Toubro Ltd.	2.67	NTPC Ltd.	2.36
SBI Mutual Fund	0.06	AIA Engineering Ltd. S.P. Apparels Limited	2.65 2.64		
HDFC MF	0.02	GAIL (India) Ltd.	2.61	DB Corp Ltd.	2.21
Cash & Cash Equivalent	-0.21	Sun Pharmaceutical Inds. Ltd.	2.54	Hindustan Zinc Ltd.	2.13
Dista Maddin tion Front		Crisil Ltd.	2.50	Hindustan Petroleum Corpn. Ltd.	2.06
Birla Multiplier Fund		Sanofi India Limited.	2.31		
Equity	88.01	Mahindra And Mahindra Ltd.	2.11	Rural Electrification Corpn. Ltd.	1.93
GAIL (India) Ltd.	4.02	UPL Limited	2.00	NMDC Ltd	1.87
` '	3.83	Cipla Ltd.	1.83	ICICI Bank Ltd.	1.74
Indian Oil Corpn. Ltd. Bharat Forge Ltd.	3.83	Tata Consultancy Services Ltd.	1.78		
Bharat Forge Ltd.		Britannia Industries Ltd.	1.74	Gujarat Mineral Develpmenmt Corportaion	1.71
Tata Motors Ltd. Indusind Bank Ltd.	3.46	Tata Chemicals Ltd.	1.67	Hexaware Technologies Ltd.	1.66
Indusing Bank Lig	3.15	Divis Laboratories Ltd.	1.53	HCL Technologies Ltd.	1.60
	0.05				
State Bank Of India	3.05	SKF India Ltd.	1.51	Cwarai Engines Limited	1 [1
State Bank Of India Engineers India Ltd.	3.01	V-Mart Retail Ltd	1.40	Swaraj Engines Limited	1.54
State Bank Of India Engineers India Ltd. Petronet LNG Ltd.	3.01 2.90	V-Mart Retail Ltd Bharat Electronics Ltd.	1.40 1.39	Swaraj Engines Limited Lakshmi Vilas Bank Ltd.	1.54 1.40
State Bank Of India Engineers India Ltd. Petronet LNG Ltd. AIA Engineering Ltd.	3.01 2.90 2.76	V-Mart Retail Ltd Bharat Electronics Ltd. Indraprastha Gas Ltd.	1.40 1.39 1.38		
State Bank Of India Engineers India Ltd. Petronet LNG Ltd. AIA Engineering Ltd. Bosch Ltd.	3.01 2.90 2.76 2.61	V-Mart Retail Ltd Bharat Electronics Ltd. Indraprastha Gas Ltd. Jubilant Foodworks Ltd.	1.40 1.39 1.38 1.36	Lakshmi Vilas Bank Ltd. Deepak Fertilizers And Petrochemicals Corpn. Ltd.	1.40 1.38
State Bank Of India Engineers India Ltd. Petronet LNG Ltd. AIA Engineering Ltd. Bosch Ltd. Hindustan Petroleum Corpn. Ltd.	3.01 2.90 2.76 2.61 2.53	V-Mart Retail Ltd Bharat Electronics Ltd. Indraprastha Gas Ltd. Jubilant Foodworks Ltd. NBCC India Limited	1.40 1.39 1.38 1.36 1.36	Lakshmi Vilas Bank Ltd. Deepak Fertilizers And Petrochemicals Corpn. Ltd. Gateway Distriparks Ltd.	1.40 1.38 1.15
State Bank Of India Engineers India Ltd. Petronet LNG Ltd. AIA Engineering Ltd. Bosch Ltd. Hindustan Petroleum Corpn. Ltd. Finolex Cables	3.01 2.90 2.76 2.61 2.53 2.47	V-Mart Retail Ltd Bharat Electronics Ltd. Indraprastha Gas Ltd. Jubilant Foodworks Ltd. NBCC India Limited Bajaj Auto Ltd.	1.40 1.39 1.38 1.36 1.36	Lakshmi Vilas Bank Ltd. Deepak Fertilizers And Petrochemicals Corpn. Ltd.	1.40 1.38
State Bank Of India Engineers India Ltd. Petronet LNG Ltd. AIA Engineering Ltd. Bosch Ltd. Hindustan Petroleum Corpn. Ltd. Finolex Cables Bajaj Auto Ltd.	3.01 2.90 2.76 2.61 2.53 2.47 2.45	V-Mart Retail Ltd Bharat Electronics Ltd. Indraprastha Gas Ltd. Jubilant Foodworks Ltd. NBCC India Limited	1.40 1.39 1.38 1.36 1.36 1.36	Lakshmi Vilas Bank Ltd. Deepak Fertilizers And Petrochemicals Corpn. Ltd. Gateway Distriparks Ltd.	1.40 1.38 1.15
State Bank Of India Engineers India Ltd. Petronet LNG Ltd. AIA Engineering Ltd. Bosch Ltd. Hindustan Petroleum Corpn. Ltd. Finolex Cables Bajaj Auto Ltd. Sanofi India Limited.	3.01 2.90 2.76 2.61 2.53 2.47 2.45 2.45	V-Mart Retail Ltd Bharat Electronics Ltd. Indraprastha Gas Ltd. Jubilant Foodworks Ltd. NBCC India Limited Bajaj Auto Ltd. Asian Paints Ltd.	1.40 1.39 1.38 1.36 1.36	Lakshmi Vilas Bank Ltd. Deepak Fertilizers And Petrochemicals Corpn. Ltd. Gateway Distriparks Ltd. Hero Motocorp Limited Castrol India Ltd.	1.40 1.38 1.15 1.05 0.92
State Bank Of India Engineers India Ltd. Petronet LNG Ltd. AIA Engineering Ltd. Bosch Ltd. Hindustan Petroleum Corpn. Ltd. Finolex Cables Bajaj Auto Ltd.	3.01 2.90 2.76 2.61 2.53 2.47 2.45	V-Mart Retail Ltd Bharat Electronics Ltd. Indraprastha Gas Ltd. Jubilant Foodworks Ltd. NBCC India Limited Bajaj Auto Ltd. Asian Paints Ltd. GE Power India Limited	1.40 1.39 1.38 1.36 1.36 1.36 1.34	Lakshmi Vilas Bank Ltd. Deepak Fertilizers And Petrochemicals Corpn. Ltd. Gateway Distriparks Ltd. Hero Motocorp Limited Castrol India Ltd. Credit Analysis And Research Ltd	1.40 1.38 1.15 1.05 0.92 0.90
State Bank Of India Engineers India Ltd. Petronet LNG Ltd. AIA Engineering Ltd. Bosch Ltd. Hindustan Petroleum Corpn. Ltd. Finolex Cables Bajaj Auto Ltd. Sanofi India Limited.	3.01 2.90 2.76 2.61 2.53 2.47 2.45 2.45	V-Mart Retail Ltd Bharat Electronics Ltd. Indraprastha Gas Ltd. Jubilant Foodworks Ltd. NBCC India Limited Bajaj Auto Ltd. Asian Paints Ltd. GE Power India Limited Aurobindo Pharma Ltd.	1.40 1.39 1.38 1.36 1.36 1.36 1.34 1.33	Lakshmi Vilas Bank Ltd. Deepak Fertilizers And Petrochemicals Corpn. Ltd. Gateway Distriparks Ltd. Hero Motocorp Limited Castrol India Ltd.	1.40 1.38 1.15 1.05 0.92
State Bank Of India Engineers India Ltd. Petronet LNG Ltd. AIA Engineering Ltd. Bosch Ltd. Hindustan Petroleum Corpn. Ltd. Finolex Cables Bajaj Auto Ltd. Sanofi India Limited. Mahanagar Gas Ltd	3.01 2.90 2.76 2.61 2.53 2.47 2.45 2.45 2.39	V-Mart Retail Ltd Bharat Electronics Ltd. Indraprastha Gas Ltd. Jubilant Foodworks Ltd. NBCC India Limited Bajaj Auto Ltd. Asian Paints Ltd. GE Power India Limited Aurobindo Pharma Ltd. Grasim Industries Ltd.	1.40 1.39 1.38 1.36 1.36 1.34 1.33 1.27	Lakshmi Vilas Bank Ltd. Deepak Fertilizers And Petrochemicals Corpn. Ltd. Gateway Distriparks Ltd. Hero Motocorp Limited Castrol India Ltd. Credit Analysis And Research Ltd	1.40 1.38 1.15 1.05 0.92 0.90
State Bank Of India Engineers India Ltd. Petronet LNG Ltd. AIA Engineering Ltd. Bosch Ltd. Hindustan Petroleum Corpn. Ltd. Finolex Cables Bajaj Auto Ltd. Sanofi India Limited. Mahanagar Gas Ltd Nestle India Ltd.	3.01 2.90 2.76 2.61 2.53 2.47 2.45 2.45 2.39 1.99	V-Mart Retail Ltd Bharat Electronics Ltd. Indraprastha Gas Ltd. Jubilant Foodworks Ltd. NBCC India Limited Bajaj Auto Ltd. Asian Paints Ltd. GE Power India Limited Aurobindo Pharma Ltd. Grasim Industries Ltd. Rallis India Ltd. Mahanagar Gas Ltd Unichem Laboratories Limited	1.40 1.39 1.38 1.36 1.36 1.34 1.33 1.27 1.25 1.24 1.18	Lakshmi Vilas Bank Ltd. Deepak Fertilizers And Petrochemicals Corpn. Ltd. Gateway Distriparks Ltd. Hero Motocorp Limited Castrol India Ltd. Credit Analysis And Research Ltd MMI, Deposits, CBLO & Others Clearing Corporation Of India Ltd. 2017	1.40 1.38 1.15 1.05 0.92 0.90 11.15 8.26
State Bank Of India Engineers India Ltd. Petronet LNG Ltd. AIA Engineering Ltd. Bosch Ltd. Hindustan Petroleum Corpn. Ltd. Finolex Cables Bajaj Auto Ltd. Sanofi India Limited. Mahanagar Gas Ltd Nestle India Ltd. Cholamandalam Investment And Finance Co. Ltd.	3.01 2.90 2.76 2.61 2.53 2.47 2.45 2.45 2.39 1.99	V-Mart Retail Ltd Bharat Electronics Ltd. Indraprastha Gas Ltd. Jubilant Foodworks Ltd. NBCC India Limited Bajaj Auto Ltd. Asian Paints Ltd. GE Power India Limited Aurobindo Pharma Ltd. Grasim Industries Ltd. Rallis India Ltd. Mahanagar Gas Ltd Unichem Laboratories Limited Eclerx Services Limited	1.40 1.39 1.38 1.36 1.36 1.34 1.33 1.27 1.25 1.24 1.18 1.17 1.16	Lakshmi Vilas Bank Ltd. Deepak Fertilizers And Petrochemicals Corpn. Ltd. Gateway Distriparks Ltd. Hero Motocorp Limited Castrol India Ltd. Credit Analysis And Research Ltd MMI, Deposits, CBLO & Others	1.40 1.38 1.15 1.05 0.92 0.90
State Bank Of India Engineers India Ltd. Petronet LNG Ltd. AIA Engineering Ltd. Bosch Ltd. Hindustan Petroleum Corpn. Ltd. Finolex Cables Bajaj Auto Ltd. Sanofi India Limited. Mahanagar Gas Ltd Nestle India Ltd. Cholamandalam Investment And Finance Co. Ltd. Ashok Leyland Ltd.	3.01 2.90 2.76 2.61 2.53 2.47 2.45 2.45 2.39 1.99 1.97	V-Mart Retail Ltd Bharat Electronics Ltd. Indraprastha Gas Ltd. Jubilant Foodworks Ltd. NBCC India Limited Bajaj Auto Ltd. Asian Paints Ltd. GE Power India Limited Aurobindo Pharma Ltd. Grasim Industries Ltd. Rallis India Ltd. Mahanagar Gas Ltd Unichem Laboratories Limited Eclerx Services Limited Castrol India Ltd.	1.40 1.39 1.38 1.36 1.36 1.34 1.33 1.27 1.25 1.24 1.18 1.17 1.16 1.01	Lakshmi Vilas Bank Ltd. Deepak Fertilizers And Petrochemicals Corpn. Ltd. Gateway Distriparks Ltd. Hero Motocorp Limited Castrol India Ltd. Credit Analysis And Research Ltd MMI, Deposits, CBLO & Others Clearing Corporation Of India Ltd. 2017	1.40 1.38 1.15 1.05 0.92 0.90 11.15 8.26
State Bank Of India Engineers India Ltd. Petronet LNG Ltd. AIA Engineering Ltd. Bosch Ltd. Hindustan Petroleum Corpn. Ltd. Finolex Cables Bajaj Auto Ltd. Sanofi India Limited. Mahanagar Gas Ltd Nestle India Ltd. Cholamandalam Investment And Finance Co. Ltd. Ashok Leyland Ltd. Sun Tv Network Ltd.	3.01 2.90 2.76 2.61 2.53 2.47 2.45 2.45 2.39 1.99 1.97 1.92 1.85	V-Mart Retail Ltd Bharat Electronics Ltd. Indraprastha Gas Ltd. Jubilant Foodworks Ltd. NBCC India Limited Bajaj Auto Ltd. Asian Paints Ltd. GE Power India Limited Aurobindo Pharma Ltd. Grasim Industries Ltd. Rallis India Ltd. Mahanagar Gas Ltd Unichem Laboratories Limited Eclerx Services Limited Castrol India Ltd. Exide Industries Ltd.	1.40 1.39 1.38 1.36 1.36 1.34 1.33 1.27 1.25 1.24 1.18 1.17 1.16 1.01 0.99	Lakshmi Vilas Bank Ltd. Deepak Fertilizers And Petrochemicals Corpn. Ltd. Gateway Distriparks Ltd. Hero Motocorp Limited Castrol India Ltd. Credit Analysis And Research Ltd MMI, Deposits, CBLO & Others Clearing Corporation Of India Ltd. 2017 Birla Sunlife Mutual Fund UTI Mutual Fund	1.40 1.38 1.15 1.05 0.92 0.90 11.15 8.26 2.74 2.36
State Bank Of India Engineers India Ltd. Petronet LNG Ltd. AIA Engineering Ltd. Bosch Ltd. Hindustan Petroleum Corpn. Ltd. Finolex Cables Bajaj Auto Ltd. Sanofi India Limited. Mahanagar Gas Ltd Nestle India Ltd. Cholamandalam Investment And Finance Co. Ltd. Ashok Leyland Ltd. Sun Tv Network Ltd. Sun Pharmaceutical Inds. Ltd.	3.01 2.90 2.76 2.61 2.53 2.47 2.45 2.45 2.39 1.99 1.97 1.92 1.85	V-Mart Retail Ltd Bharat Electronics Ltd. Indraprastha Gas Ltd. Jubilant Foodworks Ltd. NBCC India Limited Bajaj Auto Ltd. Asian Paints Ltd. GE Power India Limited Aurobindo Pharma Ltd. Grasim Industries Ltd. Rallis India Ltd. Mahanagar Gas Ltd Unichem Laboratories Limited Eclerx Services Limited Castrol India Ltd. Exide Industries Ltd. Gujarat State Fertilizers & Chemicals Ltd	1.40 1.39 1.38 1.36 1.36 1.36 1.37 1.27 1.25 1.24 1.18 1.17 1.16 1.01 0.99 0.97	Lakshmi Vilas Bank Ltd. Deepak Fertilizers And Petrochemicals Corpn. Ltd. Gateway Distriparks Ltd. Hero Motocorp Limited Castrol India Ltd. Credit Analysis And Research Ltd MMI, Deposits, CBLO & Others Clearing Corporation Of India Ltd. 2017 Birla Sunlife Mutual Fund UTI Mutual Fund SBI Mutual Fund	1.40 1.38 1.15 1.05 0.92 0.90 11.15 8.26 2.74 2.36 2.36
State Bank Of India Engineers India Ltd. Petronet LNG Ltd. AIA Engineering Ltd. Bosch Ltd. Hindustan Petroleum Corpn. Ltd. Finolex Cables Bajaj Auto Ltd. Sanofi India Limited. Mahanagar Gas Ltd Nestle India Ltd. Cholamandalam Investment And Finance Co. Ltd. Ashok Leyland Ltd. Sun Tv Network Ltd. Sun Pharmaceutical Inds. Ltd. Divis Laboratories Ltd.	3.01 2.90 2.76 2.61 2.53 2.47 2.45 2.45 2.39 1.99 1.97 1.92 1.85 1.77	V-Mart Retail Ltd Bharat Electronics Ltd. Indraprastha Gas Ltd. Jubilant Foodworks Ltd. NBCC India Limited Bajaj Auto Ltd. Asian Paints Ltd. GE Power India Limited Aurobindo Pharma Ltd. Grasim Industries Ltd. Rallis India Ltd. Mahanagar Gas Ltd Unichem Laboratories Limited Eclerx Services Limited Castrol India Ltd. Exide Industries Ltd. Gujarat State Fertilizers & Chemicals Ltd HCL Technologies Ltd.	1.40 1.39 1.38 1.36 1.36 1.36 1.34 1.33 1.27 1.25 1.24 1.18 1.17 1.16 1.01 0.99 0.97 0.97	Lakshmi Vilas Bank Ltd. Deepak Fertilizers And Petrochemicals Corpn. Ltd. Gateway Distriparks Ltd. Hero Motocorp Limited Castrol India Ltd. Credit Analysis And Research Ltd MMI, Deposits, CBLO & Others Clearing Corporation Of India Ltd. 2017 Birla Sunlife Mutual Fund UTI Mutual Fund	1.40 1.38 1.15 1.05 0.92 0.90 11.15 8.26 2.74 2.36
State Bank Of India Engineers India Ltd. Petronet LNG Ltd. AIA Engineering Ltd. Bosch Ltd. Hindustan Petroleum Corpn. Ltd. Finolex Cables Bajaj Auto Ltd. Sanofi India Limited. Mahanagar Gas Ltd Nestle India Ltd. Cholamandalam Investment And Finance Co. Ltd. Ashok Leyland Ltd. Sun Tv Network Ltd. Sun Pharmaceutical Inds. Ltd. Divis Laboratories Ltd. Cipla Ltd.	3.01 2.90 2.76 2.61 2.53 2.47 2.45 2.45 2.39 1.99 1.97 1.92 1.85 1.77 1.76	V-Mart Retail Ltd Bharat Electronics Ltd. Indraprastha Gas Ltd. Jubilant Foodworks Ltd. NBCC India Limited Bajaj Auto Ltd. Asian Paints Ltd. GE Power India Limited Aurobindo Pharma Ltd. Grasim Industries Ltd. Rallis India Ltd. Mahanagar Gas Ltd Unichem Laboratories Limited Eclerx Services Limited Castrol India Ltd. Exide Industries Ltd. Gujarat State Fertilizers & Chemicals Ltd	1.40 1.39 1.38 1.36 1.36 1.36 1.37 1.27 1.25 1.24 1.18 1.17 1.16 1.01 0.99 0.97	Lakshmi Vilas Bank Ltd. Deepak Fertilizers And Petrochemicals Corpn. Ltd. Gateway Distriparks Ltd. Hero Motocorp Limited Castrol India Ltd. Credit Analysis And Research Ltd MMI, Deposits, CBLO & Others Clearing Corporation Of India Ltd. 2017 Birla Sunlife Mutual Fund UTI Mutual Fund SBI Mutual Fund	1.40 1.38 1.15 1.05 0.92 0.90 11.15 8.26 2.74 2.36 2.36



Diela Accet Allegation Fund		Oil And Natural Gas Corpn. Ltd.	1.98	Equity	07.07
Birla Asset Allocation Fund		Axis Bank Ltd.	1.95	Equity HDFC Bank Ltd.	27.37 2.45
Government Securities	21.37	Kotak Mahindra Bank Ltd.	1.89	ITC Ltd.	2.43
9.16% State Government Of Rajasthan 2028	15.14	State Bank Of India	1.83	Infosys Ltd.	2.19
8.24% Government Of India 2033	3.22	Bharti Airtel Ltd.	1.60	Reliance Industries Ltd.	2.03
8.28% Government Of India 2032 7.88% Government Of India 2030	2.45 0.57	Power Grid Corpn. Of India Ltd.	1.55	Housing Development Finance Corpn. Ltd.	1.89
		Asian Paints Ltd.	1.54	ICICI Bank Ltd.	1.75
Corporate Debt	10.47	Coal India Ltd	1.47	Larsen & Toubro Ltd.	1.68
8.4% Power Grid Corpn. Of India Ltd. 2030 8.4% Nuclear Power Corpn. Of India Ltd. 2026	3.43 2.87	NTPC Ltd.	1.46	State Bank Of India	1.39
8.45% Housing Development Finance Corpn. Ltd.	. 2026 2.76	Dr. Reddys Laboratories Ltd. Hero Motocorp Limited	1.46 1.43	Kotak Mahindra Bank Ltd.	1.12
8.32% Power Grid Corpn. Of India Ltd. 2030	1.42	Indusind Bank Ltd.	1.43	Tata Motors Ltd.	1.09
Equity	49.72	Bajaj Auto Ltd.	1.36	Maruti Suzuki India Ltd.	1.08
ITC Ltd. HDFC Bank Ltd.	3.75 3.73	Lupin Ltd.	1.35	Sun Pharmaceutical Inds. Ltd.	0.96
Infosys Ltd.	3.37	HCL Technologies Ltd.	1.33	GAIL (India) Ltd.	0.90 0.90
Reliance Industries Ltd. ICICI Bank Ltd.	2.58 2.30	Ultratech Cement Ltd.	1.25	Power Grid Corpn. Of India Ltd. Grasim Industries Ltd.	0.88
Housing Development Finance Corpn. Ltd.	1.87	Bharat Petroleum Corpn. Ltd.	1.25	NTPC Ltd.	0.77
State Bank Of India	1.80	Cipla Ltd.	1.10	Axis Bank Ltd.	0.72
Larsen & Toubro Ltd. Kotak Mahindra Bank Ltd.	1.75 1.74	Grasim Industries Ltd.	1.02	Tata Consultancy Services Ltd.	0.65
Maruti Suzuki India Ltd.	1.71	Tata Steel Ltd.	1.00	HCL Technologies Ltd.	0.61
Tata Motors Ltd.	1.48	Zee Entertainment Enterprises Ltd.	0.95	Mahindra And Mahindra Ltd.	0.61
GAIL (India) Ltd. Sun Pharmaceutical Inds. Ltd.	1.40 1.21	Adani Ports And Special Economic Zone Ltd	0.93	Cipla Ltd.	0.43
Indian Oil Corpn. Ltd.	1.16	Yes Bank Ltd.	0.93	Hindustan Petroleum Corpn. Ltd.	0.36
Hindustan Unilever Ltd. Axis Bank Ltd.	1.01 1.01	Wipro Ltd.	0.87	Tech Mahindra Ltd.	0.34
Indusind Bank Ltd.	0.96	Tech Mahindra Ltd.	0.86	Bajaj Auto Ltd.	0.16
Cipla Ltd.	0.96	GAIL (India) Ltd.	0.79	Bharti Airtel Ltd.	0.15
Asian Paints Ltd. Mahindra And Mahindra Ltd.	0.91 0.90	Hindalco Industries Ltd.	0.76	6% Zee Telefilms 2022	0.06
Tata Consultancy Services Ltd.	0.88	Bosch Ltd.	0.68 0.64	MMI, Deposits, CBLO & Others	16.18
Bajaj Auto Ltd.	0.80	Eicher Motors Ltd. Ambuja Cements Ltd.	0.64	9% Corporation Bank 2018	3.96
Bajaj Finance Ltd. HCL Technologies Ltd.	0.78 0.72	Tata Power Co. Ltd.	0.53	8.5% Bank Of Baroda 2018 Birla Sunlife Mutual Fund	3.60 3.00
Divis Laboratories Ltd.	0.70	ACC Ltd.	0.33	SBI Mutual Fund	0.43
Nestle India Ltd. Britannia Industries Ltd.	0.68 0.64	Bharti Infratel Ltd	0.46	8.75% Bank Of India 2018 8.75% Corporation Bank 2018	0.39 0.39
Tata Chemicals Ltd.	0.62	Aurobindo Pharma Ltd.	0.45	8.75% Corporation Bank 2018	0.39
Motherson Sumi Systems Ltd.	0.61	Bharat Heavy Electricals Ltd.	0.42	9% State Bank Of Bikaner And Jaipur 2018 Clearing Corporation Of India Ltd. 2017	0.20 0.03
NTPC Ltd. Tata Steel Ltd.	0.57 0.55	Tata Motors Ltd.	0.38	Cash & Cash Equivalent	3.80
Dabur India Ltd.	0.53	Bank Of Baroda	0.37		
Glenmark Pharmaceuticals Ltd. Hindustan Petroleum Corpn. Ltd.	0.53 0.52	Idea Cellular Ltd.	0.33	Birla Platinum Plus 2 Fund	
Pidilite Industries Ltd.	0.51	MMI, Deposits, CBLO & Others	2.51	Government Securities	3.70
Aurobindo Pharma Ltd.	0.49	Clearing Corporation Of India Ltd. 2017	1.93	5.69% Government Of India 2018	1.47
Ambuja Cements Ltd. Crisil Ltd.	0.48 0.44	Cash & Cash Equivalent	0.57	6.05% Government Of India 2019	0.83
Grasim Industries Ltd.	0.41	Birla Platinum Plus 1 Fund		7.83% Government Of India 2018	0.70
UPL Limited Power Grid Corpn. Of India Ltd.	0.40 0.37			6.05% Government Of India 2019 8.24% Government Of India 2018	0.52 0.19
NBCC India Limited	0.31	Government Securities	4.85	Corporate Debt	51.74
Ashok Leyland Ltd.	0.30	8.24% Government Of India 2018	2.67	NABARD 2019	6.27
L&T Finance Holdings Ltd ACC Ltd.	0.29 0.28	7.83% Government Of India 2018	2.16	National Housing Bank 2018	6.00
Oil And Natural Gas Corpn. Ltd.	0.25	5.69% Government Of India 2018	0.01	9.7% Power Finance Corpn. Ltd. 2018 NABARD2018	4.59 3.28
Hindalco Industries Ltd. Jubilant Foodworks Ltd.	0.23 0.22	Corporate Debt	51.60	8.93% Power Grid Corpn. Of India Ltd. 2018	2.15
Jubilant Foodworks Ltd.	0.22	NABARD 2017	7.20	8.55% Indian Railway Finance Corpn. Ltd. 2019 7.57% Ultratech Cement Ltd. 2019	2.15 2.11
MMI, Deposits, CBLO & Others	18.44	9.05% Sundaram Finance Ltd. 2018	6.01	9.35% Power Grid Corpn. Of India Ltd. 2018	1.84
Clearing Corporation Of India Ltd. 2017	7.30	9.3% Power Grid Corpn. Of India Ltd. 2018	5.82	9.43% Indian Railway Finance Corpn. Ltd. 2018 10.85% Rural Electrification Corpn. Ltd. 2018	1.75 1.67
ICICI Bank Ltd. 2017	3.86	9.43% Indian Railway Finance Corpn. Ltd. 2018	4.10	LIC Housing Finance Ltd. 2018	1.45
HDFC MF	1.86	8.95% Power Finance Corpn. Ltd. 2018	3.64	9.65% Housing Development Finance Corpn. Ltd. 2 10.6% Indian Railway Finance Corpn. Ltd. 2018	2019 1.14 1.11
SBI Mutual Fund UTI Mutual Fund	1.86	8.3% NABARD 2018	3.63	9.63% Export Import Bank Of India 2018	1.09
Birla Sunlife Mutual Fund	1.82 0.45	9.18% Housing Development Finance Corpn. Ltd. 20	18 3.49	9.81% Power Finance Corpn. Ltd. 2018	1.09 1.08
Cash & Cash Equivalent	1.29	8.71% HDB Financial Services Ltd 2018	2.00	9.63% LIC Housing Finance Ltd. 2019 8.8% Power Grid Corpn. Of India Ltd. 2018	1.08
·		8.39% Gruh Finance Ltd. 2018	2.00	8.49% NHPC Ltd. 2018 8.85% Axis Finance Limited 2019	1.07 1.06
Birla Capped Nifty Index Fund	d	8.96% Hero Fincorp Ltd 2018	2.00	8.39% Housing Development Finance Corpn. Ltd. 2	2019 1.05
Equity	97.49		1.99	8.71% HDB Financial Services Ltd 2018 8.5% HDB Financial Services Ltd 2018	1.05 1.05
ITC Ltd.	7.87	8.34% LIC Housing Finance Ltd. 2018		11.25% Power Finance Corpn. Ltd. 2018	0.96
Reliance Industries Ltd.	6.85	11.25% Power Finance Corpn. Ltd. 2018	1.91	9% Export Import Bank Of India 2019 9.15% Larsen & Toubro Ltd. 2019	0.87 0.80
HDFC Bank Ltd.	6.23	10.85% Rural Electrification Corpn. Ltd. 2018	1.43	NABARD 2019	0.71
Infosys Ltd.	5.83	9.81% Power Finance Corpn. Ltd. 2018	0.99	9.25% Power Grid Corpn. Of India Ltd. 2018 9.18% Housing Development Finance Corpn. Ltd. 2	0.65 2018 0.53
Housing Development Finance Corpn. Ltd.	5.19	NABARD 2018	0.81	9.63% Rural Electrification Corpn. Ltd. 2019	0.39
Larsen & Toubro Ltd.	4.24	8.6% LIC Housing Finance Ltd. 2018	0.80	7.93% Power Grid Corpn. Of India Ltd. 2019 NABRD 2019	0.36 0.30
Editori d Toubio Eta.		8.58% Housing Development Finance Corpn. Ltd. 20	18 0.80	10.85% Rural Electrification Corpn. Ltd. 2018	0.24
ICICI Bank Ltd.	3.88	cico / tricucing Development i manee corpin 2ta: 20			
	3.88 3.58	10.85% Rural Electrification Corpn. Ltd. 2018	0.75	10.75% Reliance Industries Ltd. 2018	0.20
ICICI Bank Ltd.			0.75 0.74		0.20 0.11 0.11
ICICI Bank Ltd. Tata Consultancy Services Ltd.	3.58	10.85% Rural Electrification Corpn. Ltd. 2018		10.75% Reliance Industries Ltd. 2018 9.04% Rural Electrification Corpn. Ltd. 2019 8.65% Rural Electrification Corpn. Ltd. 2019 8.81% HDB Financial Services Ltd 2018	0.11 0.11 0.11
ICICI Bank Ltd. Tata Consultancy Services Ltd. Tata Motors Ltd.	3.58 3.50	10.85% Rural Electrification Corpn. Ltd. 2018 9.68% Power Finance Corpn. Ltd. 2018	0.74	10.75% Reliance Industries Ltd. 2018 9.04% Rural Electrification Corpn. Ltd. 2019 8.65% Rural Electrification Corpn. Ltd. 2019	0.11 0.11
ICICI Bank Ltd. Tata Consultancy Services Ltd. Tata Motors Ltd. Maruti Suzuki India Ltd. Sun Pharmaceutical Inds. Ltd. Hindustan Unilever Ltd.	3.58 3.50 2.66 2.62 2.25	10.85% Rural Electrification Corpn. Ltd. 2018 9.68% Power Finance Corpn. Ltd. 2018 8.64% Power Grid Corpn. Of India Ltd. 2018	0.74 0.66	10.75% Reliance Industries Ltd. 2018 9.04% Rural Electrification Corpn. Ltd. 2019 8.65% Rural Electrification Corpn. Ltd. 2019 8.81% HDB Financial Services Ltd 2018 NABARD 2019 8.9% Power Finance Corpn. Ltd. 2018 9.3% Power Grid Corpn. Of India Ltd. 2018	0.11 0.11 0.11 0.09 0.09 0.05
ICICI Bank Ltd. Tata Consultancy Services Ltd. Tata Motors Ltd. Maruti Suzuki India Ltd. Sun Pharmaceutical Inds. Ltd.	3.58 3.50 2.66 2.62	10.85% Rural Electrification Corpn. Ltd. 2018 9.68% Power Finance Corpn. Ltd. 2018 8.64% Power Grid Corpn. Of India Ltd. 2018 9.25% Power Grid Corpn. Of India Ltd. 2018	0.74 0.66 0.41	10.75% Reliance Industries Ltd. 2018 9.04% Rural Electrification Corpn. Ltd. 2019 8.65% Rural Electrification Corpn. Ltd. 2019 8.81% HDB Financial Services Ltd 2018 NABARD 2019 8.9% Power Finance Corpn. Ltd. 2018	0.11 0.11 0.11 0.09 0.09



Equity	29.18			Equity	29.71
HDFC Bank Ltd.	29.18	00/ 5	0 :=	Infosys Ltd.	29.71
ITC Ltd.	2.60	9% Export Import Bank Of India 2019 10% HDB Financial Services Ltd 2019	0.17 0.10	Intosys Ltd. HDFC Bank Ltd.	2.70
		9.35% Power Grid Corpn. Of India Ltd. 2018	0.10	ITC Ltd.	2.34
Infosys Ltd.	2.30	9.44% Power Finance Corpn. Ltd. 2021	0.04	Housing Development Finance Corpn. Ltd.	2.10
Reliance Industries Ltd.	2.15	9.45% State Bank Of India 2026	0.02	Larsen & Toubro Ltd.	1.87
Housing Development Finance Corpn. Ltd.	1.99	11.25% Power Finance Corpn. Ltd. 2018	0.02	ICICI Bank Ltd.	1.85
ICICI Bank Ltd.	1.85	Equity	29.18	Reliance Industries Ltd.	1.77
Larsen & Toubro Ltd.	1.77	HDFC Bank Ltd.	2.56	State Bank Of India	1.46
State Bank Of India	1.47	Infosys Ltd.	2.46	Kotak Mahindra Bank Ltd.	1.19
Kotak Mahindra Bank Ltd.	1.19	ITC Ltd.	2.33	Maruti Suzuki India Ltd.	1.16
Tata Motors Ltd.	1.15	Housing Development Finance Corpn. Ltd.	2.07	Tata Motors Ltd.	1.14
Maruti Suzuki India Ltd.	1.15	Larsen & Toubro Ltd.	1.84	Sun Pharmaceutical Inds. Ltd.	1.05
Sun Pharmaceutical Inds. Ltd.	1.03	ICICI Bank Ltd.	1.83	GAIL (India) Ltd.	0.97
GAIL (India) Ltd.	0.95	Reliance Industries Ltd.	1.75	Power Grid Corpn. Of India Ltd.	0.96
Power Grid Corpn. Of India Ltd.	0.95	State Bank Of India	1.45	Grasim Industries Ltd.	0.96
Grasim Industries Ltd.	0.94	Kotak Mahindra Bank Ltd.	1.18	NTPC Ltd.	0.82
NTPC Ltd.	0.81	Maruti Suzuki India Ltd.	1.15	Axis Bank Ltd.	0.75
Axis Bank Ltd.	0.76	Tata Motors Ltd.	1.13	Tata Consultancy Services Ltd.	0.69
Tata Consultancy Services Ltd.	0.68	Sun Pharmaceutical Inds. Ltd.	1.04	Tech Mahindra Ltd.	0.68
HCL Technologies Ltd.	0.66	GAIL (India) Ltd.	0.95	HCL Technologies Ltd. Mahindra And Mahindra Ltd.	0.67 0.65
Mahindra And Mahindra Ltd.	0.64	Grasim Industries Ltd.	0.95	Maningra And Maningra Ltg. Cipla Ltd.	0.65
Tech Mahindra Ltd.	0.57	Power Grid Corpn. Of India Ltd.	0.95	Hindustan Petroleum Corpn. Ltd.	0.44
Cipla Ltd.	0.46	NTPC Ltd.	0.81	Bajaj Auto Ltd.	0.44
Hindustan Petroleum Corpn. Ltd.	0.38	Axis Bank Ltd.	0.75	Bharti Airtel Ltd.	0.16
Bajaj Auto Ltd.	0.30			6% Zee Telefilms 2022	0.13
• •		Tata Consultancy Services Ltd.	0.69		00
Bharti Airtel Ltd.	0.16	HCL Technologies Ltd.	0.67	MMI, Deposits, CBLO & Others	8.17
6% Zee Telefilms 2022	0.07	Tech Mahindra Ltd.	0.65	9% Corporation Bank 2019	2.44
MMI, Deposits, CBLO & Others	15.38	Mahindra And Mahindra Ltd.	0.64	Uti Mutual Fund	1.36
8.5% Corporation Bank 2018	4.21	Cipla Ltd.	0.46	HDFC MF	0.47
9% Corporation Bank 2018 8.5% Bank Of Baroda 2018	2.08 1.89	Hindustan Petroleum Corpn. Ltd.	0.40	SBI Mutual Fund	0.46
Birla Sunlife Mutual Fund	1.25	Bajaj Auto Ltd.	0.16	Clearing Corporation Of India Ltd. 2017	0.37
UTI Mutual Fund SBI Mutual Fund	1.25 1.21	Bharti Airtel Ltd.	0.16	8.75% Bank Of Baroda 2019	0.24
HDFC MF	1.06	6% Zee Telefilms 2022	0.12	9.75% State Bank Of Bikaner And Jaipur 2019	0.24
8.75% Corporation Bank 2019 Cash & Cash Equivalent	0.21 2.20	MMI, Deposits, CBLO & Others	16.00	Cash & Cash Equivalent	2.58
·	2.20	8.5% Corporation Bank 2019	3.70	Birla Platinum Premier Fund	
Birla Platinum Plus 3 Fund		9% Corporation Bank 2019	1.83	Biria Platinum Premier Fund	
Government Securities	6.82	UTI Mutual Fund SBI Mutual Fund	1.63 1.13	Government Securities	10.89
6.9% Government Of India 2019	5.26	Clearing Corporation Of India Ltd. 2017	0.92	6.35% Government Of India 2020	5.57
6.05% Government Of India 2019	1.08	HDFC MF Birla Sunlife Mutual Fund	0.89 0.83	8.19% Government Of India 2020	3.65
5.64% Government Of India 2019	0.24	9.75% State Bank Of Bikaner And Jaipur 2019	0.18	7.8% Government Of India 2020	1.20
6.05% Government Of India 2019	0.13	9.75% State Bank Of Bikaner And Jaipur 2019 9.75% State Bank Of Bikaner And Jaipur 2019	0.18 0.18	8.15% Government Of India 2022	0.48
7.8% Government Of India 2020	0.10	9.75% State Bank Of Bikaner And Jaipur 2019	0.18	Corporate Debt	48.72
Corporate Debt	48.00	9.75% State Bank Of Bikaner And Jaipur 2019 9.75% State Bank Of Bikaner And Jaipur 2019	0.18 0.18	8.37% Nabard 2020	5.86
8.33% Indian Railway Finance Corpn. Ltd. 2019	4.15	9.75% State Bank Of Bikaner And Jaipur 2019	0.18	8.18% Nabard 2020	4.60
National Housing Bank 2019	3.95	9.75% State Bank Of Bikaner And Jaipur 2019	0.18	Housing Development Finance Corpn. Ltd. 2020	4.33
8.97% LIC Housing Finance Ltd. 2019	3.40	9.75% State Bank Of Bikaner And Jaipur 2019 9.75% State Bank Of Bikaner And Jaipur 2019	0.18 0.01	8.68% Aditya Birla Nuvo Ltd. 2020	3.96
8.65% NTPC Ltd. 2019	2.84	Cash & Cash Equivalent	3.43	8.3% Steel Authority Of India Ltd. 2020 8.95% Larsen & Toubro Ltd. 2020	3.61 2.81
8.2% Small Industries Development Bank Of India 7.57% Ultratech Cement Ltd. 2019	2018 2.80 2.79	Birla Platinum Plus 4 Fund		8.87% Rural Electrification Corpn. Ltd. 2020	2.81
NABARD 2019	2.13			8.7% Power Finance Corpn. Ltd. 2020	2.79
9.39% Power Finance Corpn. Ltd. 2019	2.13	Government Securities	12.67	8.97% Tata Sons Ltd. 2020	2.76
8.85% Power Grid Corpn. Of India Ltd. 2019	1.92	8.19% Government Of India 2020 6.9% Government Of India 2019	6.40 3.10	7.93% Power Grid Corpn. Of India Ltd. 2020	2.74
8.6% Indian Railway Finance Corpn. Ltd. 2019 9.43% Tata Sons Ltd. 2019	1.91 1.90	6.35% Government Of India 2020 6.05% Government Of India 2019	2.43	9.3% Power Grid Corpn. Of India Ltd. 2020	1.90
8.76% Power Finance Corpn. Ltd. 2019	1.72	6.05% Government Of India 2019 8.24% Government Of India 2018	0.49 0.25	8.55% India Infradebt Ltd 2020	1.81
9.44% LIC Housing Finance Ltd. 2019	1.62	Corporate Debt	49.45	8.68% LIC Housing Finance Ltd. 2020 8.78% NTPC Ltd. 2020	1.46 0.93
9.35% Power Grid Corpn. Of India Ltd. 2019	1.55	9.04% Rural Electrification Corpn. Ltd. 2019	5.13	Rural Electrification Corpn. Ltd. 2020	0.93
9.63% Rural Electrification Corpn. Ltd. 2019	1.02	9.32% Power Finance Corpn. Ltd. 2019	5.05	8.55% Indian Railway Finance Corpn. Ltd. 2020	0.93
NABARD 2019 NABARD 2019	1.00 0.97	9.05% Petronet LNG Ltd. 2019	4.83	9.3% Steel Authority Of India Ltd. 2020	0.93
9.81% Power Finance Corpn. Ltd. 2018	0.96	NABARD 2019	4.28	8.99% Tata Sons Ltd. 2020	0.92
8.19% Indian Railway Finance Corpn. Ltd. 2019	0.94	8.68% Aditya Birla Nuvo Ltd. 2020	3.98	8.5% Housing Development Finance Corpn. Ltd. 20	
8.39% Gruh Finance Ltd. 2018	0.93	9.4% Housing Development Finance Corpn. Ltd. 20		8.75% Reliance Industries Ltd. 2020	0.75
NABARD2018 7.93% Power Grid Corpn. Of India Ltd. 2019	0.85 0.62	9.63% Rural Electrification Corpn. Ltd. 2019 8.68% LIC Housing Finance Ltd. 2020	3.69 2.75	9.2% Power Grid Corpn. Of India Ltd. 2020	0.38
9.51% LIC Housing Finance Ltd. 2019	0.62	8.93% Power Grid Corpn. Of India Ltd. 2019	2.75	8.95% Bajaj Finance Ltd. 2020 8.49% NTPC Ltd. 2025	0.37 0.12
NABARD 2019	0.54	8.37% NABARD 2020	2.54	8.49% NHPC Ltd. 2020	0.12
9.3% Power Grid Corpn. Of India Ltd. 2019	0.48	9.39% Power Finance Corpn. Ltd. 2019	2.06		
8.64% Power Grid Corpn. Of India Ltd. 2019	0.48	8.97% LIC Housing Finance Ltd. 2019	1.76	Equity	33.70
9.95% State Bank Of India 2026 8.68% Aditya Birla Nuvo Ltd. 2020	0.40 0.40	8.49% NHPC Ltd. 2019	1.27	Infosys Ltd.	3.05
8.4% Power Grid Corpn. Of India Ltd. 2019	0.40	8.65% Steel Authority Of India Ltd. 2019	1.25	HDFC Bank Ltd.	3.02
9.18% Housing Development Finance Corpn. Ltd. 2		8.8% Larsen & Toubro Ltd. 2020	1.04	ITC Ltd.	2.67
9.25% Power Grid Corpn. Of India Ltd. 2019	0.29	9.15% Larsen & Toubro Ltd. 2019 9.95% State Bank Of India 2026	0.99 0.53	Housing Development Finance Corpn. Ltd.	2.22
8.6% Steel Authority Of India Ltd. 2019	0.28	9.2% Power Grid Corpn. Of India Ltd. 2020	0.52	ICICI Bank Ltd.	2.12
9.25% Power Grid Corpn. Of India Ltd. 2018 9.15% Larsen & Toubro Ltd. 2019	0.19 0.19	8.64% Indian Railway Finance Corpn. Ltd. 2021	0.47	Reliance Industries Ltd.	2.02
8.64% Power Grid Corpn. Of India Ltd. 2018	0.19	8.85% NHPC Ltd. 2019	0.35	Larsen & Toubro Ltd.	1.98
8.3% NABARD 2018	0.19	8.7% Power Finance Corpn. Ltd. 2020	0.25		
9.57% LIC Housing Finance Ltd. 2017	0.19	8.96% Power Finance Corpn. Ltd. 2019	0.18	State Bank Of India	1.67
9.5% Housing Development Finance Corpn. Ltd. 20		8.34% LIC Housing Finance Ltd. 2018	0.12	Kotak Mahindra Bank Ltd.	1.36
9.7% LIC Housing Finance Ltd. 2017	0.18	8.6% Steel Authority Of India Ltd. 2019	0.05	Maruti Suzuki India Ltd.	1.32



Tata Motors Ltd.					
	1.30	Tata Consultancy Services Ltd.	0.92	State Bank Of India	2.00
Sun Pharmaceutical Inds. Ltd.	1.21	HCL Technologies Ltd.	0.89	Kotak Mahindra Bank Ltd.	1.64
GAIL (India) Ltd.	1.11	Tech Mahindra Ltd.	0.86	Maruti Suzuki India Ltd.	1.62
Grasim Industries Ltd.	1.11	Mahindra And Mahindra Ltd.	0.86	Tata Motors Ltd.	1.56
		Cipla Ltd.	0.64	Sun Pharmaceutical Inds. Ltd.	1.50
Power Grid Corpn. Of India Ltd.	1.09		0.56	Grasim Industries Ltd.	1.42
NTPC Ltd.	0.93	Hindustan Petroleum Corpn. Ltd.		GAIL (India) Ltd.	1.36
Axis Bank Ltd.	0.86	Bajaj Auto Ltd.	0.22	Power Grid Corpn. Of India Ltd.	1.33
Tata Consultancy Services Ltd.	0.80	Bharti Airtel Ltd.	0.21	NTPC Ltd.	1.13
Tech Mahindra Ltd.	0.79	6% Zee Telefilms 2022	0.07	Axis Bank Ltd.	1.15
HCL Technologies Ltd.	0.77	MMI, Deposits, CBLO & Others	1.75		
•		mini, Deposits, ODES & Stricts	1.75	Tata Consultancy Services Ltd.	0.97
Mahindra And Mahindra Ltd.	0.74	Birla Sunlife Mutual Fund	0.89	HCL Technologies Ltd.	0.94
Cipla Ltd.	0.55	Clearing Corporation Of India Ltd. 2017	0.37	Mahindra And Mahindra Ltd.	0.90
Hindustan Petroleum Corpn. Ltd.	0.49	Clearing Corporation Of India Ltd. 2017	0.57	Cipla Ltd.	0.68
Bajaj Auto Ltd.	0.19	Cash & Cash Equivalent	0.49	Tech Mahindra Ltd.	0.59
Bharti Airtel Ltd.	0.19			Hindustan Petroleum Corpn. Ltd.	0.58
6% Zee Telefilms 2022	0.16	Birla Titanium 1 Fund		Bharti Airtel Ltd.	0.22
	0.16			6% Zee Telefilms 2022	0.19
MMI, Deposits, CBLO & Others	6.68	Government Securities	5.31	MMI, Deposits, CBLO & Others	16.31
9% Corporation Bank 2020	2.68	7.8% Government Of India 2020	5.31		
SBI Mutual Fund	0.48	Corporate Debt	45.10	Clearing Corporation Of India Ltd. 2017	15.62
Birla Sunlife Mutual Fund	0.32	8.7% Power Finance Corpn. Ltd. 2020	9.33	Cash & Cash Equivalent	0.69
Clearing Corporation Of India Ltd. 2017	0.23	9.25% Power Grid Corpn. Of India Ltd. 2019	7.62	Birla Titanium 3 Fund	
Cash & Cash Equivalent	2.97	9.4% Housing Development Finance Corpn. Ltd. 20			
Birla Platinum Advantage Fund				Government Securities	14.64
		8.6% Steel Authority Of India Ltd. 2019	7.33	8.27% Government Of India 2020	14.64
Government Securities	23.12	8.55% Tata Sons Ltd. 2020	4.02		
8.12% Government Of India 2020	19.31	8.76% Power Finance Corpn. Ltd. 2019	3.74	Corporate Debt	25.80
8.27% Government Of India 2020	2.65	8.37% NABARD 2020	3.73	8.95% LIC Housing Finance Ltd. 2020	8.60
		9.63% Rural Electrification Corpn. Ltd. 2019	1.88	8.75% Reliance Industries Ltd. 2020	5.80
8.43% State Government Of Kerala 2020	0.58	Equity	37.77	8.37% NABARD 2020	5.76
8.42% State Government Of Andhra Pradesh 2020	0.58			8.55% Tata Sons Ltd. 2020	5.64
Corporate Debt	36.43	HDFC Bank Ltd.	3.37	Equity	45.81
8.35% LIC Housing Finance Ltd. 2020	3.98	Infosys Ltd.	3.30	HDFC Bank Ltd.	4.08
8.93% Power Grid Corpn. Of India Ltd. 2020	2.95	ITC Ltd.	3.07	Infosys Ltd.	4.01
8.85% Power Grid Corpn. Of India Ltd. 2020	2.94	Housing Development Finance Corpn. Ltd.	2.55	ITC Ltd.	3.74
8.78% Power Finance Corpn. Ltd. 2020	2.93	ICICI Bank Ltd.	2.43		3.11
8.4% Larsen & Toubro Ltd. 2020	2.89	Reliance Industries Ltd.	2.31	Housing Development Finance Corpn. Ltd.	
8.67% LIC Housing Finance Ltd. 2020	2.86	Larsen & Toubro Ltd.	2.27	ICICI Bank Ltd.	2.95
Rural Electrification Corpn. Ltd. 2020	2.31	State Bank Of India	1.91	Reliance Industries Ltd.	2.79
8.18% NTPC Ltd. 2020	1.73	Kotak Mahindra Bank Ltd.	1.56	Larsen & Toubro Ltd.	2.74
8.88% LIC Housing Finance Ltd. 2020	1.73	Maruti Suzuki India Ltd.	1.51	State Bank Of India	2.30
8.5% Housing Development Finance Corpn. Ltd. 20	020 1.71	Tata Motors Ltd.	1.49	Maruti Suzuki India Ltd.	1.92
8.49% NHPC Ltd. 2020	1.52	Sun Pharmaceutical Inds. Ltd.	1.40	Kotak Mahindra Bank Ltd.	1.89
9.81% Power Finance Corpn. Ltd. 2018	1.28	Grasim Industries Ltd.	1.28	Tata Motors Ltd.	1.80
The state of the s	1.17		1.27	Sun Pharmaceutical Inds. Ltd.	4 70
8.8% Rural Electrification Corpn. Ltd. 2020		GAIL (India) Ltd			1.73
8.8% Rural Electrification Corpn. Ltd. 2020 8.6% India Infradebt Ltd 2021	1.14	GAIL (India) Ltd.		Grasim Industries Ltd.	
8.6% India Infradebt Ltd 2021	1.14	Power Grid Corpn. Of India Ltd.	1.25	Grasim Industries Ltd.	1.56
8.6% India Infradebt Ltd 2021 Housing Development Finance Corpn. Ltd. 2020		Power Grid Corpn. Of India Ltd. NTPC Ltd.	1.25 1.07	Power Grid Corpn. Of India Ltd.	1.56 1.53
8.6% India Infradebt Ltd 2021	1.14 0.68	Power Grid Corpn. Of India Ltd. NTPC Ltd. Axis Bank Ltd.	1.25 1.07 0.99	Power Grid Corpn. Of India Ltd. GAIL (India) Ltd.	1.56 1.53 1.52
8.6% India Infradebt Ltd 2021 Housing Development Finance Corpn. Ltd. 2020 8.95% LIC Housing Finance Ltd. 2020	1.14 0.68 0.59	Power Grid Corpn. Of India Ltd. NTPC Ltd. Axis Bank Ltd. Tata Consultancy Services Ltd.	1.25 1.07 0.99 0.92	Power Grid Corpn. Of India Ltd. GAIL (India) Ltd. NTPC Ltd.	1.56 1.53 1.52 1.30
8.6% India Infradebt Ltd 2021 Housing Development Finance Corpn. Ltd. 2020 8.95% LIC Housing Finance Ltd. 2020 8.8% Rural Electrification Corpn. Ltd. 2020	1.14 0.68 0.59 0.59 0.58	Power Grid Corpn. Of India Ltd. NTPC Ltd. Axis Bank Ltd. Tata Consultancy Services Ltd. HCL Technologies Ltd.	1.25 1.07 0.99 0.92 0.89	Power Grid Corpn. Of India Ltd. GAIL (India) Ltd. NTPC Ltd. Axis Bank Ltd.	1.56 1.53 1.52 1.30 1.17
8.6% India Infradebt Ltd 2021 Housing Development Finance Corpn. Ltd. 2020 8.95% LIC Housing Finance Ltd. 2020 8.8% Rural Electrification Corpn. Ltd. 2020 8.5% NHPC Ltd. 2020 8.95% Housing Development Finance Corpn. Ltd. 2	1.14 0.68 0.59 0.59 0.58 2020 0.58	Power Grid Corpn. Of India Ltd. NTPC Ltd. Axis Bank Ltd. Tata Consultancy Services Ltd.	1.25 1.07 0.99 0.92 0.89 0.85	Power Grid Corpn. Of India Ltd. GAIL (India) Ltd. NTPC Ltd. Axis Bank Ltd. Tata Consultancy Services Ltd.	1.56 1.53 1.52 1.30 1.17
8.6% India Infradebt Ltd 2021 Housing Development Finance Corpn. Ltd. 2020 8.95% LIC Housing Finance Ltd. 2020 8.8% Rural Electrification Corpn. Ltd. 2020 8.5% NHPC Ltd. 2020	1.14 0.68 0.59 0.59 0.58 0.58 0.58 0.58	Power Grid Corpn. Of India Ltd. NTPC Ltd. Axis Bank Ltd. Tata Consultancy Services Ltd. HCL Technologies Ltd.	1.25 1.07 0.99 0.92 0.89	Power Grid Corpn. Of India Ltd. GAIL (India) Ltd. NTPC Ltd. Axis Bank Ltd.	1.56 1.53 1.52 1.30 1.17 1.12
8.6% India Infradebt Ltd 2021 Housing Development Finance Corpn. Ltd. 2020 8.95% LIC Housing Finance Ltd. 2020 8.8% Rural Electrification Corpn. Ltd. 2020 8.5% NHPC Ltd. 2020 8.95% Housing Development Finance Corpn. Ltd. 2	1.14 0.68 0.59 0.59 0.58 2020 0.58	Power Grid Corpn. Of India Ltd. NTPC Ltd. Axis Bank Ltd. Tata Consultancy Services Ltd. HCL Technologies Ltd. Mahindra And Mahindra Ltd.	1.25 1.07 0.99 0.92 0.89 0.85 0.63 0.54	Power Grid Corpn. Of India Ltd. GAIL (India) Ltd. NTPC Ltd. Axis Bank Ltd. Tata Consultancy Services Ltd.	1.56 1.53 1.52 1.30 1.17 1.12 1.08
8.6% India Infradebt Ltd 2021 Housing Development Finance Corpn. Ltd. 2020 8.95% LIC Housing Finance Ltd. 2020 8.8% Rural Electrification Corpn. Ltd. 2020 8.5% NHPC Ltd. 2020 8.95% Housing Development Finance Corpn. Ltd. 2089. Housing Development Finance Corpn. Ltd. 2080 9.1% Tata Sons Ltd. 2020	1.14 0.68 0.59 0.59 0.58 0.58 0.20 0.58 0.58	Power Grid Corpn. Of India Ltd. NTPC Ltd. Axis Bank Ltd. Tata Consultancy Services Ltd. HCL Technologies Ltd. Mahindra And Mahindra Ltd. Cipla Ltd.	1.25 1.07 0.99 0.92 0.89 0.85 0.63	Power Grid Corpn. Of India Ltd. GAIL (India) Ltd. NTPC Ltd. Axis Bank Ltd. Tata Consultancy Services Ltd. HCL Technologies Ltd.	1.56 1.53 1.52 1.30 1.17 1.12
8.6% India Infradebt Ltd 2021 Housing Development Finance Corpn. Ltd. 2020 8.95% LIC Housing Finance Ltd. 2020 8.8% Rural Electrification Corpn. Ltd. 2020 8.5% NHPC Ltd. 2020 8.95% Housing Development Finance Corpn. Ltd. 2089. Housing Development Finance Corpn. Ltd. 2089. Housing Development Finance Corpn. Ltd. 2089. Tata Sons Ltd. 2020 9.15% Larsen & Toubro Ltd. 2019	1.14 0.68 0.59 0.59 0.58 2020 0.58 0.58 0.58 0.36	Power Grid Corpn. Of India Ltd. NTPC Ltd. Axis Bank Ltd. Tata Consultancy Services Ltd. HCL Technologies Ltd. Mahindra And Mahindra Ltd. Cipla Ltd. Hindustan Petroleum Corpn. Ltd.	1.25 1.07 0.99 0.92 0.89 0.85 0.63 0.54	Power Grid Corpn. Of India Ltd. GAIL (India) Ltd. NTPC Ltd. Axis Bank Ltd. Tata Consultancy Services Ltd. HCL Technologies Ltd. Mahindra And Mahindra Ltd.	1.56 1.53 1.52 1.30 1.17 1.12 1.08
8.6% India Infradebt Ltd 2021 Housing Development Finance Corpn. Ltd. 2020 8.95% LIC Housing Finance Ltd. 2020 8.8% Rural Electrification Corpn. Ltd. 2020 8.5% NHPC Ltd. 2020 8.95% Housing Development Finance Corpn. Ltd. 2020 8.95% Housing Development Finance Corpn. Ltd. 2020 9.1% Tata Sons Ltd. 2020 9.15% Larsen & Toubro Ltd. 2019 9.25% Power Grid Corpn. Of India Ltd. 2020	1.14 0.68 0.59 0.59 0.58 2020 0.58 0.20 0.58 0.36 0.36	Power Grid Corpn. Of India Ltd. NTPC Ltd. Axis Bank Ltd. Tata Consultancy Services Ltd. HCL Technologies Ltd. Mahindra And Mahindra Ltd. Cipla Ltd. Hindustan Petroleum Corpn. Ltd. Tech Mahindra Ltd.	1.25 1.07 0.99 0.92 0.89 0.85 0.63 0.54	Power Grid Corpn. Of India Ltd. GAIL (India) Ltd. NTPC Ltd. Axis Bank Ltd. Tata Consultancy Services Ltd. HCL Technologies Ltd. Mahindra And Mahindra Ltd. Cipla Ltd.	1.56 1.53 1.52 1.30 1.17 1.12 1.08 1.02
8.6% India Infradebt Ltd 2021 Housing Development Finance Corpn. Ltd. 2020 8.95% LIC Housing Finance Ltd. 2020 8.8% Rural Electrification Corpn. Ltd. 2020 8.5% NHPC Ltd. 2020 8.95% Housing Development Finance Corpn. Ltd. 20 9.1% Tata Sons Ltd. 2020 9.15% Larsen & Toubro Ltd. 2019 9.25% Power Grid Corpn. Of India Ltd. 2020 8.8% Larsen & Toubro Ltd. 2020	1.14 0.68 0.59 0.59 0.58 0.058 0.58 0.36 0.36 0.12	Power Grid Corpn. Of India Ltd. NTPC Ltd. Axis Bank Ltd. Tata Consultancy Services Ltd. HCL Technologies Ltd. Mahindra And Mahindra Ltd. Cipla Ltd. Hindustan Petroleum Corpn. Ltd. Tech Mahindra Ltd. Bharti Airtel Ltd. 6% Zee Telefilms 2022	1.25 1.07 0.99 0.92 0.89 0.85 0.63 0.54 0.53 0.21	Power Grid Corpn. Of India Ltd. GAIL (India) Ltd. NTPC Ltd. Axis Bank Ltd. Tata Consultancy Services Ltd. HCL Technologies Ltd. Mahindra And Mahindra Ltd. Cipla Ltd. Hindustan Petroleum Corpn. Ltd.	1.56 1.53 1.52 1.30 1.17 1.12 1.08 1.02 0.78 0.64
8.6% India Infradebt Ltd 2021 Housing Development Finance Corpn. Ltd. 2020 8.95% LIC Housing Finance Ltd. 2020 8.8% Rural Electrification Corpn. Ltd. 2020 8.5% NHPC Ltd. 2020 8.95% Housing Development Finance Corpn. Ltd. 20 8.9% Housing Development Finance Corpn. Ltd. 20 9.1% Tata Sons Ltd. 2020 9.15% Larsen & Toubro Ltd. 2019 9.25% Power Grid Corpn. Of India Ltd. 2020 8.8% Larsen & Toubro Ltd. 2020 8.36% Power Finance Corpn. Ltd. 2020	1.14 0.68 0.59 0.59 0.58 2020 0.58 2020 0.58 0.58 0.36 0.36 0.12	Power Grid Corpn. Of India Ltd. NTPC Ltd. Axis Bank Ltd. Tata Consultancy Services Ltd. HCL Technologies Ltd. Mahindra And Mahindra Ltd. Cipla Ltd. Hindustan Petroleum Corpn. Ltd. Tech Mahindra Ltd. Bharti Airtel Ltd.	1.25 1.07 0.99 0.92 0.89 0.85 0.63 0.54 0.53	Power Grid Corpn. Of India Ltd. GAIL (India) Ltd. NTPC Ltd. Axis Bank Ltd. Tata Consultancy Services Ltd. HCL Technologies Ltd. Mahindra And Mahindra Ltd. Cipla Ltd. Hindustan Petroleum Corpn. Ltd. Tech Mahindra Ltd.	1.56 1.53 1.52 1.30 1.17 1.12 1.08 1.02 0.78 0.64
8.6% India Infradebt Ltd 2021 Housing Development Finance Corpn. Ltd. 2020 8.95% LIC Housing Finance Ltd. 2020 8.8% Rural Electrification Corpn. Ltd. 2020 8.5% NHPC Ltd. 2020 8.95% Housing Development Finance Corpn. Ltd. 20 8.9% Housing Development Finance Corpn. Ltd. 20 9.1% Tata Sons Ltd. 2020 9.15% Larsen & Toubro Ltd. 2019 9.25% Power Grid Corpn. Of India Ltd. 2020 8.8% Larsen & Toubro Ltd. 2020 8.36% Power Finance Corpn. Ltd. 2020 8.36% Power Finance Corpn. Ltd. 2020	1.14 0.68 0.59 0.59 0.58 2020 0.58 2020 0.58 0.58 0.36 0.36 0.12 0.12	Power Grid Corpn. Of India Ltd. NTPC Ltd. Axis Bank Ltd. Tata Consultancy Services Ltd. HCL Technologies Ltd. Mahindra And Mahindra Ltd. Cipla Ltd. Hindustan Petroleum Corpn. Ltd. Tech Mahindra Ltd. Bharti Airtel Ltd. 6% Zee Telefilms 2022	1.25 1.07 0.99 0.92 0.89 0.85 0.63 0.54 0.53 0.21	Power Grid Corpn. Of India Ltd. GAIL (India) Ltd. NTPC Ltd. Axis Bank Ltd. Tata Consultancy Services Ltd. HCL Technologies Ltd. Mahindra And Mahindra Ltd. Cipla Ltd. Hindustan Petroleum Corpn. Ltd. Tech Mahindra Ltd. Bharti Airtel Ltd. 6% Zee Telefilms 2022	1.56 1.53 1.52 1.30 1.17 1.12 1.08 1.02 0.78 0.64 0.64 0.25 0.16
8.6% India Infradebt Ltd 2021 Housing Development Finance Corpn. Ltd. 2020 8.95% LIC Housing Finance Ltd. 2020 8.8% Rural Electrification Corpn. Ltd. 2020 8.5% NHPC Ltd. 2020 8.95% Housing Development Finance Corpn. Ltd. 2089 8.9% Housing Development Finance Corpn. Ltd. 2089 8.9% Housing Development Finance Corpn. Ltd. 2080 8.9% Housing Development Finance Corpn. Ltd. 2080 9.15% Larsen & Toubro Ltd. 2019 9.25% Power Grid Corpn. Of India Ltd. 2020 8.8% Larsen & Toubro Ltd. 2020 8.36% Power Finance Corpn. Ltd. 2020 8.49% NTPC Ltd. 2025 9% Export Import Bank Of India 2019	1.14 0.68 0.59 0.59 0.58 0.58 0.58 0.58 0.36 0.36 0.12 0.12 0.10 0.05 0.01	Power Grid Corpn. Of India Ltd. NTPC Ltd. Axis Bank Ltd. Tata Consultancy Services Ltd. HCL Technologies Ltd. Mahindra And Mahindra Ltd. Cipla Ltd. Hindustan Petroleum Corpn. Ltd. Tech Mahindra Ltd. Bharti Airtel Ltd. 6% Zee Telefilms 2022 MMI, Deposits, CBLO & Others Clearing Corporation Of India Ltd. 2017	1.25 1.07 0.99 0.92 0.89 0.85 0.63 0.54 0.53 0.21 0.18	Power Grid Corpn. Of India Ltd. GAIL (India) Ltd. NTPC Ltd. Axis Bank Ltd. Tata Consultancy Services Ltd. HCL Technologies Ltd. Mahindra And Mahindra Ltd. Cipla Ltd. Hindustan Petroleum Corpn. Ltd. Tech Mahindra Ltd. Bharti Airtel Ltd.	1.56 1.53 1.52 1.30 1.17 1.12 1.08 1.02 0.78 0.64 0.64
8.6% India Infradebt Ltd 2021 Housing Development Finance Corpn. Ltd. 2020 8.95% LIC Housing Finance Ltd. 2020 8.8% Rural Electrification Corpn. Ltd. 2020 8.5% NHPC Ltd. 2020 8.95% Housing Development Finance Corpn. Ltd. 2089 8.9% Housing Development Finance Corpn. Ltd. 2089 8.9% Housing Development Finance Corpn. Ltd. 2080 8.9% Housing Development Finance Corpn. Ltd. 2080 9.15% Larsen & Toubro Ltd. 2019 9.25% Power Grid Corpn. Of India Ltd. 2020 8.8% Larsen & Toubro Ltd. 2020 8.36% Power Finance Corpn. Ltd. 2020 8.49% NTPC Ltd. 2025 9% Export Import Bank Of India 2019 9.32% Power Finance Corpn. Ltd. 2019 Equity	1.14 0.68 0.59 0.59 0.58 0.58 0.58 0.58 0.36 0.36 0.12 0.12 0.10 0.05 0.01	Power Grid Corpn. Of India Ltd. NTPC Ltd. Axis Bank Ltd. Tata Consultancy Services Ltd. HCL Technologies Ltd. Mahindra And Mahindra Ltd. Cipla Ltd. Hindustan Petroleum Corpn. Ltd. Tech Mahindra Ltd. Bharti Airtel Ltd. 6% Zee Telefilms 2022	1.25 1.07 0.99 0.92 0.89 0.85 0.63 0.54 0.53 0.21 0.18	Power Grid Corpn. Of India Ltd. GAIL (India) Ltd. NTPC Ltd. Axis Bank Ltd. Tata Consultancy Services Ltd. HCL Technologies Ltd. Mahindra And Mahindra Ltd. Cipla Ltd. Hindustan Petroleum Corpn. Ltd. Tech Mahindra Ltd. Bharti Airtel Ltd. 6% Zee Telefilms 2022	1.56 1.53 1.52 1.30 1.17 1.12 1.08 1.02 0.78 0.64 0.25 0.16
8.6% India Infradebt Ltd 2021 Housing Development Finance Corpn. Ltd. 2020 8.95% LIC Housing Finance Ltd. 2020 8.8% Rural Electrification Corpn. Ltd. 2020 8.5% NHPC Ltd. 2020 8.95% Housing Development Finance Corpn. Ltd. 2089 8.9% Housing Development Finance Corpn. Ltd. 2089 8.9% Housing Development Finance Corpn. Ltd. 2080 9.1% Tata Sons Ltd. 2020 9.15% Larsen & Toubro Ltd. 2019 9.25% Power Grid Corpn. Of India Ltd. 2020 8.8% Larsen & Toubro Ltd. 2020 8.8% Larsen & Toubro Ltd. 2020 8.36% Power Finance Corpn. Ltd. 2020 8.49% NTPC Ltd. 2025 9% Export Import Bank Of India 2019 9.32% Power Finance Corpn. Ltd. 2019 Equity Infosys Ltd.	1.14 0.68 0.59 0.59 0.58 0.58 0.58 0.58 0.36 0.36 0.12 0.12 0.10 0.05 0.01 38.70	Power Grid Corpn. Of India Ltd. NTPC Ltd. Axis Bank Ltd. Tata Consultancy Services Ltd. HCL Technologies Ltd. Mahindra And Mahindra Ltd. Cipla Ltd. Hindustan Petroleum Corpn. Ltd. Tech Mahindra Ltd. Bharti Airtel Ltd. 6% Zee Telefilms 2022 MMI, Deposits, CBLO & Others Clearing Corporation Of India Ltd. 2017	1.25 1.07 0.99 0.92 0.89 0.85 0.63 0.54 0.53 0.21 0.18	Power Grid Corpn. Of India Ltd. GAIL (India) Ltd. NTPC Ltd. Axis Bank Ltd. Tata Consultancy Services Ltd. HCL Technologies Ltd. Mahindra And Mahindra Ltd. Cipla Ltd. Hindustan Petroleum Corpn. Ltd. Tech Mahindra Ltd. Bharti Airtel Ltd. 6% Zee Telefilms 2022 MMI, Deposits, CBLO & Others Clearing Corporation Of India Ltd. 2017	1.56 1.53 1.52 1.30 1.17 1.12 1.08 1.02 0.78 0.64 0.64 0.25 0.16 13.75
8.6% India Infradebt Ltd 2021 Housing Development Finance Corpn. Ltd. 2020 8.95% LIC Housing Finance Ltd. 2020 8.86% Rural Electrification Corpn. Ltd. 2020 8.5% NHPC Ltd. 2020 8.95% Housing Development Finance Corpn. Ltd. 2089 8.95% Housing Development Finance Corpn. Ltd. 2089 8.95% Housing Development Finance Corpn. Ltd. 2080 8.95% Power Grid Corpn. Of India Ltd. 2020 8.15% Larsen & Toubro Ltd. 2019 9.25% Power Grid Corpn. Of India Ltd. 2020 8.36% Power Finance Corpn. Ltd. 2020 8.49% NTPC Ltd. 2025 9% Export Import Bank Of India 2019 9.32% Power Finance Corpn. Ltd. 2019 Equity Infosys Ltd. HDFC Bank Ltd.	1.14 0.68 0.59 0.59 0.58 0.58 0.58 0.58 0.36 0.36 0.12 0.12 0.10 0.05 0.01 38.70	Power Grid Corpn. Of India Ltd. NTPC Ltd. Axis Bank Ltd. Tata Consultancy Services Ltd. HCL Technologies Ltd. Mahindra And Mahindra Ltd. Cipla Ltd. Hindustan Petroleum Corpn. Ltd. Tech Mahindra Ltd. Bharti Airtel Ltd. 6% Zee Telefilms 2022 MMI, Deposits, CBLO & Others Clearing Corporation Of India Ltd. 2017 Cash & Cash Equivalent Birla Titanium 2 Fund	1.25 1.07 0.99 0.92 0.89 0.85 0.63 0.54 0.53 0.21 0.18 11.83	Power Grid Corpn. Of India Ltd. GAIL (India) Ltd. NTPC Ltd. Axis Bank Ltd. Tata Consultancy Services Ltd. HCL Technologies Ltd. Mahindra And Mahindra Ltd. Cipla Ltd. Hindustan Petroleum Corpn. Ltd. Tech Mahindra Ltd. Bharti Airtel Ltd. 6% Zee Telefilms 2022 MMI, Deposits, CBLO & Others Clearing Corporation Of India Ltd. 2017 Cash & Cash Equivalent	1.56 1.53 1.52 1.30 1.17 1.12 1.08 1.02 0.78 0.64 0.25 0.16
8.6% India Infradebt Ltd 2021 Housing Development Finance Corpn. Ltd. 2020 8.95% L1C Housing Finance Ltd. 2020 8.86% Rural Electrification Corpn. Ltd. 2020 8.5% NHPC Ltd. 2020 8.95% Housing Development Finance Corpn. Ltd. 2020 8.95% Housing Development Finance Corpn. Ltd. 2020 9.1% Tata Sons Ltd. 2020 9.15% Larsen & Toubro Ltd. 2019 9.25% Power Grid Corpn. Of India Ltd. 2020 8.86% Larsen & Toubro Ltd. 2020 8.36% Power Finance Corpn. Ltd. 2020 8.49% NTPC Ltd. 2025 9% Export Import Bank Of India 2019 9.32% Power Finance Corpn. Ltd. 2019 Equity Infosys Ltd. HDFC Bank Ltd. ITC Ltd.	1.14 0.68 0.59 0.59 0.58 2020 0.58 0.58 0.36 0.36 0.12 0.12 0.10 0.05 0.01 38.70 3.46 3.38 3.11	Power Grid Corpn. Of India Ltd. NTPC Ltd. Axis Bank Ltd. Tata Consultancy Services Ltd. HCL Technologies Ltd. Mahindra And Mahindra Ltd. Cipla Ltd. Hindustan Petroleum Corpn. Ltd. Tech Mahindra Ltd. Bharti Airtel Ltd. 6% Zee Telefilms 2022 MMI, Deposits, CBLO & Others Clearing Corporation Of India Ltd. 2017 Cash & Cash Equivalent	1.25 1.07 0.99 0.92 0.89 0.85 0.63 0.54 0.53 0.21 0.18	Power Grid Corpn. Of India Ltd. GAIL (India) Ltd. NTPC Ltd. Axis Bank Ltd. Tata Consultancy Services Ltd. HCL Technologies Ltd. Mahindra And Mahindra Ltd. Cipla Ltd. Hindustan Petroleum Corpn. Ltd. Tech Mahindra Ltd. Bharti Airtel Ltd. 6% Zee Telefilms 2022 MMI, Deposits, CBLO & Others Clearing Corporation Of India Ltd. 2017	1.56 1.53 1.52 1.30 1.17 1.12 1.08 1.02 0.78 0.64 0.64 0.25 0.16 13.75
8.6% India Infradebt Ltd 2021 Housing Development Finance Corpn. Ltd. 2020 8.95% L1C Housing Finance Ltd. 2020 8.8% Rural Electrification Corpn. Ltd. 2020 8.5% NHPC Ltd. 2020 8.95% Housing Development Finance Corpn. Ltd. 2020 8.95% Housing Development Finance Corpn. Ltd. 2020 9.1% Tata Sons Ltd. 2020 9.15% Larsen & Toubro Ltd. 2019 9.25% Power Grid Corpn. Of India Ltd. 2020 8.8% Larsen & Toubro Ltd. 2020 8.36% Power Finance Corpn. Ltd. 2020 8.49% NTPC Ltd. 2025 9% Export Import Bank Of India 2019 9.32% Power Finance Corpn. Ltd. 2019 Equity Infosys Ltd. HDFC Bank Ltd. ITC Ltd. Housing Development Finance Corpn. Ltd.	1.14 0.68 0.59 0.59 0.58 0.58 0.58 0.36 0.36 0.12 0.12 0.10 0.05 0.01 38.70 3.46 3.38 3.11 2.57	Power Grid Corpn. Of India Ltd. NTPC Ltd. Axis Bank Ltd. Tata Consultancy Services Ltd. HCL Technologies Ltd. Mahindra And Mahindra Ltd. Cipla Ltd. Hindustan Petroleum Corpn. Ltd. Tech Mahindra Ltd. Bharti Airtel Ltd. 6% Zee Telefilms 2022 MMI, Deposits, CBLO & Others Clearing Corporation Of India Ltd. 2017 Cash & Cash Equivalent Birla Titanium 2 Fund Government Securities 8.27% Government Of India 2020	1.25 1.07 0.99 0.92 0.89 0.85 0.63 0.54 0.53 0.21 0.18 11.83 10.41 1.42	Power Grid Corpn. Of India Ltd. GAIL (India) Ltd. NTPC Ltd. Axis Bank Ltd. Tata Consultancy Services Ltd. HCL Technologies Ltd. Mahindra And Mahindra Ltd. Cipla Ltd. Hindustan Petroleum Corpn. Ltd. Tech Mahindra Ltd. Bharti Airtel Ltd. 6% Zee Telefilms 2022 MMI, Deposits, CBLO & Others Clearing Corporation Of India Ltd. 2017 Cash & Cash Equivalent Birla Foresight Fund - SP	1.56 1.53 1.52 1.30 1.17 1.12 1.08 1.02 0.78 0.64 0.25 0.16 13.75
8.6% India Infradebt Ltd 2021 Housing Development Finance Corpn. Ltd. 2020 8.95% L1C Housing Finance Ltd. 2020 8.8% Rural Electrification Corpn. Ltd. 2020 8.5% NHPC Ltd. 2020 8.95% Housing Development Finance Corpn. Ltd. 2020 8.95% Housing Development Finance Corpn. Ltd. 2020 9.1% Tata Sons Ltd. 2020 9.15% Larsen & Toubro Ltd. 2019 9.25% Power Grid Corpn. Of India Ltd. 2020 8.8% Larsen & Toubro Ltd. 2020 8.36% Power Finance Corpn. Ltd. 2020 8.49% NTPC Ltd. 2025 9% Export Import Bank Of India 2019 9.32% Power Finance Corpn. Ltd. 2019 Equity Infosys Ltd. HDFC Bank Ltd. ITC Ltd. Housing Development Finance Corpn. Ltd. ICICI Bank Ltd.	1.14 0.68 0.59 0.59 0.58 0.58 0.58 0.36 0.36 0.12 0.12 0.10 0.05 0.01 38.70 3.46 3.38 3.11 2.57 2.46	Power Grid Corpn. Of India Ltd. NTPC Ltd. Axis Bank Ltd. Tata Consultancy Services Ltd. HCL Technologies Ltd. Mahindra And Mahindra Ltd. Cipla Ltd. Hindustan Petroleum Corpn. Ltd. Tech Mahindra Ltd. Bharti Airtel Ltd. 6% Zee Telefilms 2022 MMI, Deposits, CBLO & Others Clearing Corporation Of India Ltd. 2017 Cash & Cash Equivalent Birla Titanium 2 Fund Government Securities	1.25 1.07 0.99 0.92 0.89 0.85 0.63 0.54 0.53 0.21 0.18 11.83 10.41 1.42	Power Grid Corpn. Of India Ltd. GAIL (India) Ltd. NTPC Ltd. Axis Bank Ltd. Tata Consultancy Services Ltd. HCL Technologies Ltd. Mahindra And Mahindra Ltd. Cipla Ltd. Hindustan Petroleum Corpn. Ltd. Tech Mahindra Ltd. Bharti Airtel Ltd. 6% Zee Telefilms 2022 MMI, Deposits, CBLO & Others Clearing Corporation Of India Ltd. 2017 Cash & Cash Equivalent Birla Foresight Fund - SP Government Securities	1.56 1.53 1.52 1.30 1.17 1.12 1.08 1.02 0.78 0.64 0.25 0.16 13.75 12.76 0.99
8.6% India Infradebt Ltd 2021 Housing Development Finance Corpn. Ltd. 2020 8.95% LIC Housing Finance Ltd. 2020 8.8% Rural Electrification Corpn. Ltd. 2020 8.5% NHPC Ltd. 2020 8.95% Housing Development Finance Corpn. Ltd. 2020 8.95% Housing Development Finance Corpn. Ltd. 2020 9.1% Tata Sons Ltd. 2020 9.15% Larsen & Toubro Ltd. 2019 9.25% Power Grid Corpn. Of India Ltd. 2020 8.8% Larsen & Toubro Ltd. 2020 8.36% Power Finance Corpn. Ltd. 2020 8.49% NTPC Ltd. 2025 9% Export Import Bank Of India 2019 9.32% Power Finance Corpn. Ltd. 2019 Equity Infosys Ltd. HDFC Bank Ltd. ITC Ltd. Housing Development Finance Corpn. Ltd. ICICI Bank Ltd. Reliance Industries Ltd.	1.14 0.68 0.59 0.59 0.58 0.58 0.36 0.36 0.12 0.12 0.10 0.05 0.01 38.70 3.46 3.38 3.11 2.57 2.46 2.32	Power Grid Corpn. Of India Ltd. NTPC Ltd. Axis Bank Ltd. Tata Consultancy Services Ltd. HCL Technologies Ltd. Mahindra And Mahindra Ltd. Cipla Ltd. Hindustan Petroleum Corpn. Ltd. Tech Mahindra Ltd. Bharti Airtel Ltd. 6% Zee Telefilms 2022 MMI, Deposits, CBLO & Others Clearing Corporation Of India Ltd. 2017 Cash & Cash Equivalent Birla Titanium 2 Fund Government Securities 8.27% Government Of India 2020	1.25 1.07 0.99 0.92 0.89 0.85 0.63 0.54 0.53 0.21 0.18 11.83 10.41 1.42	Power Grid Corpn. Of India Ltd. GAIL (India) Ltd. NTPC Ltd. Axis Bank Ltd. Tata Consultancy Services Ltd. HCL Technologies Ltd. Mahindra And Mahindra Ltd. Cipla Ltd. Hindustan Petroleum Corpn. Ltd. Tech Mahindra Ltd. Bharti Airtel Ltd. 6% Zee Telefilms 2022 MMI, Deposits, CBLO & Others Clearing Corporation Of India Ltd. 2017 Cash & Cash Equivalent Birla Foresight Fund - SP Government Securities 7.8% Government Of India 2021	1.56 1.53 1.52 1.30 1.17 1.12 1.08 1.02 0.78 0.64 0.65 0.16 13.75 12.76 0.99
8.6% India Infradebt Ltd 2021 Housing Development Finance Corpn. Ltd. 2020 8.95% L1C Housing Finance Ltd. 2020 8.8% Rural Electrification Corpn. Ltd. 2020 8.5% NHPC Ltd. 2020 8.95% Housing Development Finance Corpn. Ltd. 2020 8.95% Housing Development Finance Corpn. Ltd. 2020 9.1% Tata Sons Ltd. 2020 9.15% Larsen & Toubro Ltd. 2019 9.25% Power Grid Corpn. Of India Ltd. 2020 8.8% Larsen & Toubro Ltd. 2020 8.36% Power Finance Corpn. Ltd. 2020 8.49% NTPC Ltd. 2025 9% Export Import Bank Of India 2019 9.32% Power Finance Corpn. Ltd. 2019 Equity Infosys Ltd. HDFC Bank Ltd. ITC Ltd. Housing Development Finance Corpn. Ltd. ICICI Bank Ltd.	1.14 0.68 0.59 0.59 0.58 0.58 0.58 0.36 0.36 0.12 0.12 0.10 0.05 0.01 38.70 3.46 3.38 3.11 2.57 2.46	Power Grid Corpn. Of India Ltd. NTPC Ltd. Axis Bank Ltd. Tata Consultancy Services Ltd. HCL Technologies Ltd. Mahindra And Mahindra Ltd. Cipla Ltd. Hindustan Petroleum Corpn. Ltd. Tech Mahindra Ltd. Bharti Airtel Ltd. 6% Zee Telefilms 2022 MMI, Deposits, CBLO & Others Clearing Corporation Of India Ltd. 2017 Cash & Cash Equivalent Birla Titanium 2 Fund Government Securities 8.27% Government Of India 2020 7.8% Government Of India 2020 Corporate Debt	1.25 1.07 0.99 0.92 0.89 0.85 0.63 0.54 0.53 0.21 0.18 11.83 10.41 1.42 21.53 13.97 7.56 22.07	Power Grid Corpn. Of India Ltd. GAIL (India) Ltd. NTPC Ltd. Axis Bank Ltd. Tata Consultancy Services Ltd. HCL Technologies Ltd. Mahindra And Mahindra Ltd. Cipla Ltd. Hindustan Petroleum Corpn. Ltd. Tech Mahindra Ltd. Bharti Airtel Ltd. 6% Zee Telefilms 2022 MMI, Deposits, CBLO & Others Clearing Corporation Of India Ltd. 2017 Cash & Cash Equivalent Birla Foresight Fund - SP Government Securities 7.8% Government Of India 2021 8.79% Government Of India 2021	1.56 1.53 1.52 1.30 1.17 1.12 1.08 1.02 0.78 0.64 0.25 0.16 13.75 12.76 0.99
8.6% India Infradebt Ltd 2021 Housing Development Finance Corpn. Ltd. 2020 8.95% LIC Housing Finance Ltd. 2020 8.8% Rural Electrification Corpn. Ltd. 2020 8.5% NHPC Ltd. 2020 8.95% Housing Development Finance Corpn. Ltd. 2020 8.95% Housing Development Finance Corpn. Ltd. 2020 9.1% Tata Sons Ltd. 2020 9.15% Larsen & Toubro Ltd. 2019 9.25% Power Grid Corpn. Of India Ltd. 2020 8.8% Larsen & Toubro Ltd. 2020 8.36% Power Finance Corpn. Ltd. 2020 8.49% NTPC Ltd. 2025 9% Export Import Bank Of India 2019 9.32% Power Finance Corpn. Ltd. 2019 Equity Infosys Ltd. HDFC Bank Ltd. ITC Ltd. Housing Development Finance Corpn. Ltd. ICICI Bank Ltd. Reliance Industries Ltd.	1.14 0.68 0.59 0.59 0.58 0.58 0.36 0.36 0.12 0.12 0.10 0.05 0.01 38.70 3.46 3.38 3.11 2.57 2.46 2.32	Power Grid Corpn. Of India Ltd. NTPC Ltd. Axis Bank Ltd. Tata Consultancy Services Ltd. HCL Technologies Ltd. Mahindra And Mahindra Ltd. Cipla Ltd. Hindustan Petroleum Corpn. Ltd. Tech Mahindra Ltd. Bharti Airtel Ltd. 6% Zee Telefilms 2022 MMI, Deposits, CBLO & Others Clearing Corporation Of India Ltd. 2017 Cash & Cash Equivalent Birla Titanium 2 Fund Government Securities 8.27% Government Of India 2020 7.8% Government Of India 2020 Corporate Debt 8.37% NABARD 2020	1.25 1.07 0.99 0.92 0.89 0.85 0.63 0.54 0.53 0.21 0.18 11.83 10.41 1.42 21.53 13.97 7.56 22.07	Power Grid Corpn. Of India Ltd. GAIL (India) Ltd. NTPC Ltd. Axis Bank Ltd. Tata Consultancy Services Ltd. HCL Technologies Ltd. Mahindra And Mahindra Ltd. Cipla Ltd. Hindustan Petroleum Corpn. Ltd. Tech Mahindra Ltd. Bharti Airtel Ltd. 6% Zee Telefilms 2022 MMI, Deposits, CBLO & Others Clearing Corporation Of India Ltd. 2017 Cash & Cash Equivalent Birla Foresight Fund - SP Government Securities 7.8% Government Of India 2021 8.79% Government Of India 2021 8.66% State Government Of Andhra Pradesh 2021	1.56 1.53 1.52 1.30 1.17 1.12 1.08 1.02 0.78 0.64 0.25 0.16 13.75 12.76 0.99
8.6% India Infradebt Ltd 2021 Housing Development Finance Corpn. Ltd. 2020 8.95% LIC Housing Finance Ltd. 2020 8.8% Rural Electrification Corpn. Ltd. 2020 8.5% NHPC Ltd. 2020 8.95% Housing Development Finance Corpn. Ltd. 2020 8.95% Housing Development Finance Corpn. Ltd. 2020 9.1% Tata Sons Ltd. 2020 9.15% Larsen & Toubro Ltd. 2019 9.25% Power Grid Corpn. Of India Ltd. 2020 8.8% Larsen & Toubro Ltd. 2020 8.36% Power Finance Corpn. Ltd. 2020 8.49% NTPC Ltd. 2025 9% Export Import Bank Of India 2019 9.32% Power Finance Corpn. Ltd. 2019 Equity Infosys Ltd. HDFC Bank Ltd. ITC Ltd. Housing Development Finance Corpn. Ltd. ICICI Bank Ltd. Reliance Industries Ltd. Larsen & Toubro Ltd.	1.14 0.68 0.59 0.59 0.58 0.58 0.58 0.36 0.36 0.12 0.12 0.10 0.05 0.01 38.70 3.46 3.38 3.11 2.57 2.46 2.32 2.29	Power Grid Corpn. Of India Ltd. NTPC Ltd. Axis Bank Ltd. Tata Consultancy Services Ltd. HCL Technologies Ltd. Mahindra And Mahindra Ltd. Cipla Ltd. Hindustan Petroleum Corpn. Ltd. Tech Mahindra Ltd. Bharti Airtel Ltd. 6% Zee Telefilms 2022 MMI, Deposits, CBLO & Others Clearing Corporation Of India Ltd. 2017 Cash & Cash Equivalent Birla Titanium 2 Fund Government Securities 8.27% Government Of India 2020 7.8% Government Of India 2020 Corporate Debt 8.37% NABARD 2020 8.49% NHPC Ltd. 2020	1.25 1.07 0.99 0.92 0.89 0.85 0.63 0.54 0.53 0.21 0.18 11.83 10.41 1.42 21.53 13.97 7.56 22.07 9.62 6.92	Power Grid Corpn. Of India Ltd. GAIL (India) Ltd. NTPC Ltd. Axis Bank Ltd. Tata Consultancy Services Ltd. HCL Technologies Ltd. Mahindra And Mahindra Ltd. Cipla Ltd. Hindustan Petroleum Corpn. Ltd. Tech Mahindra Ltd. Bharti Airtel Ltd. 6% Zee Telefilms 2022 MMI, Deposits, CBLO & Others Clearing Corporation Of India Ltd. 2017 Cash & Cash Equivalent Birla Foresight Fund - SP Government Securities 7.8% Government Of India 2021 8.79% Government Of India 2021	1.56 1.53 1.52 1.30 1.17 1.12 1.08 1.02 0.78 0.64 0.25 0.16 13.75 12.76 0.99
8.6% India Infradebt Ltd 2021 Housing Development Finance Corpn. Ltd. 2020 8.95% LIC Housing Finance Ltd. 2020 8.8% Rural Electrification Corpn. Ltd. 2020 8.5% NHPC Ltd. 2020 8.95% Housing Development Finance Corpn. Ltd. 2020 8.95% Housing Development Finance Corpn. Ltd. 2020 9.1% Tata Sons Ltd. 2020 9.15% Larsen & Toubro Ltd. 2019 9.25% Power Grid Corpn. Of India Ltd. 2020 8.8% Larsen & Toubro Ltd. 2020 8.36% Power Finance Corpn. Ltd. 2020 8.49% NTPC Ltd. 2025 9% Export Import Bank Of India 2019 9.32% Power Finance Corpn. Ltd. 2019 Equity Infosys Ltd. HDFC Bank Ltd. ITC Ltd. Housing Development Finance Corpn. Ltd. ICICI Bank Ltd. Reliance Industries Ltd. Larsen & Toubro Ltd. State Bank Of India	1.14 0.68 0.59 0.59 0.59 0.58 0.58 0.36 0.36 0.12 0.12 0.10 0.05 0.01 38.70 3.46 3.38 3.11 2.57 2.46 2.32 2.29 1.92	Power Grid Corpn. Of India Ltd. NTPC Ltd. Axis Bank Ltd. Tata Consultancy Services Ltd. HCL Technologies Ltd. Mahindra And Mahindra Ltd. Cipla Ltd. Hindustan Petroleum Corpn. Ltd. Tech Mahindra Ltd. Bharti Airtel Ltd. 6% Zee Telefilms 2022 MMI, Deposits, CBLO & Others Clearing Corporation Of India Ltd. 2017 Cash & Cash Equivalent Birla Titanium 2 Fund Government Securities 8.27% Government Of India 2020 7.8% Government Of India 2020 Corporate Debt 8.37% NABARD 2020 8.49% NHPC Ltd. 2020 8.75% Reliance Industries Ltd. 2020	1.25 1.07 0.99 0.92 0.89 0.85 0.63 0.54 0.53 0.21 0.18 11.83 10.41 1.42 21.53 13.97 7.56 22.07 9.62 6.92 5.53	Power Grid Corpn. Of India Ltd. GAIL (India) Ltd. NTPC Ltd. Axis Bank Ltd. Tata Consultancy Services Ltd. HCL Technologies Ltd. Mahindra And Mahindra Ltd. Cipla Ltd. Hindustan Petroleum Corpn. Ltd. Tech Mahindra Ltd. Bharti Airtel Ltd. 6% Zee Telefilms 2022 MMI, Deposits, CBLO & Others Clearing Corporation Of India Ltd. 2017 Cash & Cash Equivalent Birla Foresight Fund - SP Government Securities 7.8% Government Of India 2021 8.79% Government Of India 2021 8.66% State Government Of Andhra Pradesh 2021 Corporate Debt	1.56 1.53 1.52 1.30 1.17 1.12 1.08 1.02 0.78 0.64 0.64 0.25 0.16 13.75 12.76 0.99 14.37 10.15 2.94 1.27 39.22
8.6% India Infradebt Ltd 2021 Housing Development Finance Corpn. Ltd. 2020 8.95% LIC Housing Finance Ltd. 2020 8.8% Rural Electrification Corpn. Ltd. 2020 8.5% NHPC Ltd. 2020 8.95% Housing Development Finance Corpn. Ltd. 2020 8.95% Housing Development Finance Corpn. Ltd. 2020 9.15% Larsen & Toubro Ltd. 2019 9.25% Power Grid Corpn. Of India Ltd. 2020 8.36% Power Finance Corpn. Ltd. 2020 8.36% Power Finance Corpn. Ltd. 2020 8.39% NTPC Ltd. 2025 9% Export Import Bank Of India 2019 9.32% Power Finance Corpn. Ltd. 2019 Equity Infosys Ltd. HDFC Bank Ltd. ITC Ltd. Housing Development Finance Corpn. Ltd. ICICI Bank Ltd. Reliance Industries Ltd. Larsen & Toubro Ltd. State Bank Of India Kotak Mahindra Bank Ltd.	1.14 0.68 0.59 0.59 0.59 0.58 0.58 0.36 0.36 0.12 0.12 0.10 0.05 0.01 38.70 3.46 3.38 3.11 2.57 2.46 2.32 2.29 1.92 1.58 1.53	Power Grid Corpn. Of India Ltd. NTPC Ltd. Axis Bank Ltd. Tata Consultancy Services Ltd. HCL Technologies Ltd. Mahindra And Mahindra Ltd. Cipla Ltd. Hindustan Petroleum Corpn. Ltd. Tech Mahindra Ltd. Bharti Airtel Ltd. 6% Zee Telefilms 2022 MMI, Deposits, CBLO & Others Clearing Corporation Of India Ltd. 2017 Cash & Cash Equivalent Birla Titanium 2 Fund Government Securities 8.27% Government Of India 2020 7.8% Government Of India 2020 Corporate Debt 8.37% NABARD 2020 8.49% NHPC Ltd. 2020 8.75% Reliance Industries Ltd. 2020 Equity	1.25 1.07 0.99 0.92 0.89 0.85 0.63 0.54 0.53 0.21 0.18 11.83 10.41 1.42 21.53 13.97 7.56 22.07 9.62 6.92 5.53 40.09	Power Grid Corpn. Of India Ltd. GAIL (India) Ltd. NTPC Ltd. Axis Bank Ltd. Tata Consultancy Services Ltd. HCL Technologies Ltd. Mahindra And Mahindra Ltd. Cipla Ltd. Hindustan Petroleum Corpn. Ltd. Tech Mahindra Ltd. Bharti Airtel Ltd. 6% Zee Telefilms 2022 MMI, Deposits, CBLO & Others Clearing Corporation Of India Ltd. 2017 Cash & Cash Equivalent Birla Foresight Fund - SP Government Of India 2021 8.79% Government Of India 2021 8.66% State Government Of Andhra Pradesh 2021 Corporate Debt 9.36% Power Finance Corpn. Ltd. 2021	1.56 1.53 1.52 1.30 1.17 1.12 1.08 1.02 0.78 0.64 0.64 0.25 0.16 13.75 12.76 0.99 14.37 10.15 2.94 1.27 39.22 6.47
8.6% India Infradebt Ltd 2021 Housing Development Finance Corpn. Ltd. 2020 8.95% LIC Housing Finance Ltd. 2020 8.8% Rural Electrification Corpn. Ltd. 2020 8.5% NHPC Ltd. 2020 8.95% Housing Development Finance Corpn. Ltd. 2020 8.95% Housing Development Finance Corpn. Ltd. 2020 9.15% Housing Development Finance Corpn. Ltd. 2020 9.15% Larsen & Toubro Ltd. 2019 9.25% Power Grid Corpn. Of India Ltd. 2020 8.36% Power Finance Corpn. Ltd. 2020 8.36% Power Finance Corpn. Ltd. 2020 8.36% Power Finance Corpn. Ltd. 2020 9.32% Power Import Bank Of India 2019 9.32% Power Finance Corpn. Ltd. 2019 Equity Infosys Ltd. HDFC Bank Ltd. ITC Ltd. Housing Development Finance Corpn. Ltd. ICICI Bank Ltd. Reliance Industries Ltd. Larsen & Toubro Ltd. State Bank Of India Kotak Mahindra Bank Ltd. Maruti Suzuki India Ltd. Tata Motors Ltd.	1.14 0.68 0.59 0.59 0.59 0.58 0.58 0.36 0.36 0.12 0.12 0.10 0.05 0.01 38.70 3.46 3.38 3.11 2.57 2.46 2.32 2.29 1.92 1.58 1.53 1.50	Power Grid Corpn. Of India Ltd. NTPC Ltd. Axis Bank Ltd. Tata Consultancy Services Ltd. HCL Technologies Ltd. Mahindra And Mahindra Ltd. Cipla Ltd. Hindustan Petroleum Corpn. Ltd. Tech Mahindra Ltd. Bharti Airtel Ltd. 6% Zee Telefilms 2022 MMI, Deposits, CBLO & Others Clearing Corporation Of India Ltd. 2017 Cash & Cash Equivalent Birla Titanium 2 Fund Government Securities 8.27% Government Of India 2020 7.8% Government Of India 2020 Corporate Debt 8.37% NABARD 2020 8.49% NHPC Ltd. 2020 8.75% Reliance Industries Ltd. 2020 Equity Infosys Ltd.	1.25 1.07 0.99 0.92 0.89 0.85 0.63 0.54 0.53 0.21 0.18 11.83 10.41 1.42 21.53 13.97 7.56 22.07 9.62 6.92 5.53 40.09 3.61	Power Grid Corpn. Of India Ltd. GAIL (India) Ltd. NTPC Ltd. Axis Bank Ltd. Tata Consultancy Services Ltd. HCL Technologies Ltd. Mahindra And Mahindra Ltd. Cipla Ltd. Hindustan Petroleum Corpn. Ltd. Tech Mahindra Ltd. Bharti Airtel Ltd. 6% Zee Telefilms 2022 MMI, Deposits, CBLO & Others Clearing Corporation Of India Ltd. 2017 Cash & Cash Equivalent Birla Foresight Fund - SP Government Securities 7.8% Government Of India 2021 8.79% Government Of India 2021 8.66% State Government Of Andhra Pradesh 2021 Corporate Debt 9.36% Power Finance Corpn. Ltd. 2021 8.54% NHPC Ltd. 2021	1.56 1.53 1.52 1.30 1.17 1.12 1.08 1.02 0.78 0.64 0.64 0.25 0.16 13.75 12.76 0.99 14.37 10.15 2.94 1.27 39.22 6.47 6.34
8.6% India Infradebt Ltd 2021 Housing Development Finance Corpn. Ltd. 2020 8.95% LIC Housing Finance Ltd. 2020 8.8% Rural Electrification Corpn. Ltd. 2020 8.5% NHPC Ltd. 2020 8.95% Housing Development Finance Corpn. Ltd. 2020 8.95% Housing Development Finance Corpn. Ltd. 2020 9.15% Housing Development Finance Corpn. Ltd. 2029 9.15% Larsen & Toubro Ltd. 2019 9.25% Power Grid Corpn. Of India Ltd. 2020 8.36% Power Finance Corpn. Ltd. 2020 8.36% Power Finance Corpn. Ltd. 2020 8.36% Power Finance Corpn. Ltd. 2020 9.32% Power Import Bank Of India 2019 9.32% Power Finance Corpn. Ltd. 2019 Equity Infosys Ltd. HDFC Bank Ltd. ITC Ltd. Housing Development Finance Corpn. Ltd. ICICI Bank Ltd. Reliance Industries Ltd. Larsen & Toubro Ltd. State Bank Of India Kotak Mahindra Bank Ltd. Maruti Suzuki India Ltd. Tata Motors Ltd. Sun Pharmaceutical Inds. Ltd.	1.14 0.68 0.59 0.59 0.59 0.58 0.58 0.36 0.36 0.12 0.12 0.10 0.05 0.01 38.70 3.46 3.38 3.11 2.57 2.46 2.32 2.29 1.92 1.58 1.53 1.50 1.41	Power Grid Corpn. Of India Ltd. NTPC Ltd. Axis Bank Ltd. Tata Consultancy Services Ltd. HCL Technologies Ltd. Mahindra And Mahindra Ltd. Cipla Ltd. Hindustan Petroleum Corpn. Ltd. Tech Mahindra Ltd. Bharti Airtel Ltd. 6% Zee Telefilms 2022 MMI, Deposits, CBLO & Others Clearing Corporation Of India Ltd. 2017 Cash & Cash Equivalent Birla Titanium 2 Fund Government Securities 8.27% Government Of India 2020 7.8% Government Of India 2020 Corporate Debt 8.37% NABARD 2020 8.49% NHPC Ltd. 2020 8.75% Reliance Industries Ltd. 2020 Equity Infosys Ltd. HDFC Bank Ltd.	1.25 1.07 0.99 0.92 0.89 0.85 0.63 0.54 0.53 0.21 0.18 11.83 10.41 1.42 21.53 13.97 7.56 22.07 9.62 6.92 5.53 40.09 3.61 3.53	Power Grid Corpn. Of India Ltd. GAIL (India) Ltd. NTPC Ltd. Axis Bank Ltd. Tata Consultancy Services Ltd. HCL Technologies Ltd. Mahindra And Mahindra Ltd. Cipla Ltd. Hindustan Petroleum Corpn. Ltd. Tech Mahindra Ltd. Bharti Airtel Ltd. 6% Zee Telefilms 2022 MMI, Deposits, CBLO & Others Clearing Corporation Of India Ltd. 2017 Cash & Cash Equivalent Birla Foresight Fund - SP Government Securities 7.8% Government Of India 2021 8.79% Government Of India 2021 8.66% State Government Of Andhra Pradesh 2021 Corporate Debt 9.36% Power Finance Corpn. Ltd. 2021 8.54% NHPC Ltd. 2021 8.44% Rural Electrification Corpn. Ltd. 2021	1.56 1.53 1.52 1.30 1.17 1.12 1.08 1.02 0.78 0.64 0.64 0.25 0.16 13.75 12.76 0.99 14.37 10.15 2.94 1.27 39.22 6.47 6.34 6.29
8.6% India Infradebt Ltd 2021 Housing Development Finance Corpn. Ltd. 2020 8.95% LIC Housing Finance Ltd. 2020 8.8% Rural Electrification Corpn. Ltd. 2020 8.5% NHPC Ltd. 2020 8.95% Housing Development Finance Corpn. Ltd. 2020 8.95% Housing Development Finance Corpn. Ltd. 2020 9.15% Housing Development Finance Corpn. Ltd. 2020 9.15% Larsen & Toubro Ltd. 2019 9.25% Power Grid Corpn. Of India Ltd. 2020 8.36% Power Finance Corpn. Ltd. 2020 8.36% Power Finance Corpn. Ltd. 2020 8.36% Power Finance Corpn. Ltd. 2020 9.32% Power Import Bank Of India 2019 9.32% Power Finance Corpn. Ltd. 2019 Equity Infosys Ltd. HDFC Bank Ltd. ITC Ltd. Housing Development Finance Corpn. Ltd. ICICI Bank Ltd. Reliance Industries Ltd. Larsen & Toubro Ltd. State Bank Of India Kotak Mahindra Bank Ltd. Maruti Suzuki India Ltd. Tata Motors Ltd. Sun Pharmaceutical Inds. Ltd. GAIL (India) Ltd.	1.14 0.68 0.59 0.59 0.59 0.58 0.58 0.36 0.36 0.12 0.12 0.10 0.05 0.01 38.70 3.46 3.38 3.11 2.57 2.46 2.32 2.29 1.92 1.58 1.53 1.50 1.41 1.29	Power Grid Corpn. Of India Ltd. NTPC Ltd. Axis Bank Ltd. Tata Consultancy Services Ltd. HCL Technologies Ltd. Mahindra And Mahindra Ltd. Cipla Ltd. Hindustan Petroleum Corpn. Ltd. Tech Mahindra Ltd. Bharti Airtel Ltd. 6% Zee Telefilms 2022 MMI, Deposits, CBLO & Others Clearing Corporation Of India Ltd. 2017 Cash & Cash Equivalent Birla Titanium 2 Fund Government Securities 8.27% Government Of India 2020 7.8% Government Of India 2020 Corporate Debt 8.37% NABARD 2020 8.49% NHPC Ltd. 2020 8.75% Reliance Industries Ltd. 2020 Equity Infosys Ltd. HDFC Bank Ltd. ITC Ltd.	1.25 1.07 0.99 0.92 0.89 0.85 0.63 0.54 0.53 0.21 0.18 11.83 10.41 1.42 21.53 13.97 7.56 22.07 9.62 6.92 5.53 40.09 3.61 3.53 3.24	Power Grid Corpn. Of India Ltd. GAIL (India) Ltd. NTPC Ltd. Axis Bank Ltd. Tata Consultancy Services Ltd. HCL Technologies Ltd. Mahindra And Mahindra Ltd. Cipla Ltd. Hindustan Petroleum Corpn. Ltd. Tech Mahindra Ltd. Bharti Airtel Ltd. 6% Zee Telefilms 2022 MMI, Deposits, CBLO & Others Clearing Corporation Of India Ltd. 2017 Cash & Cash Equivalent Birla Foresight Fund - SP Government Securities 7.8% Government Of India 2021 8.79% Government Of India 2021 8.66% State Government Of Andhra Pradesh 2021 Corporate Debt 9.36% Power Finance Corpn. Ltd. 2021 8.54% NHPC Ltd. 2021 8.44% Rural Electrification Corpn. Ltd. 2021 8.93% Power Grid Corpn. Of India Ltd. 2021	1.56 1.53 1.52 1.30 1.17 1.12 1.08 1.02 0.78 0.64 0.25 0.16 13.75 12.76 0.99 14.37 10.15 2.94 1.27 39.22 6.47 6.34 6.29 5.77
8.6% India Infradebt Ltd 2021 Housing Development Finance Corpn. Ltd. 2020 8.95% LIC Housing Finance Ltd. 2020 8.8% Rural Electrification Corpn. Ltd. 2020 8.5% NHPC Ltd. 2020 8.95% Housing Development Finance Corpn. Ltd. 2020 8.95% Housing Development Finance Corpn. Ltd. 2020 8.95% Housing Development Finance Corpn. Ltd. 2020 9.15% Larsen & Toubro Ltd. 2019 9.25% Power Grid Corpn. Of India Ltd. 2020 8.36% Power Finance Corpn. Ltd. 2020 8.36% Power Finance Corpn. Ltd. 2020 8.36% Power Finance Corpn. Ltd. 2020 9.32% Power Import Bank Of India 2019 9.32% Power Finance Corpn. Ltd. 2019 Equity Infosys Ltd. HDFC Bank Ltd. ITC Ltd. Housing Development Finance Corpn. Ltd. ICICI Bank Ltd. Reliance Industries Ltd. Larsen & Toubro Ltd. State Bank Of India Kotak Mahindra Bank Ltd. Maruti Suzuki India Ltd. Tata Motors Ltd. Sun Pharmaceutical Inds. Ltd. GAIL (India) Ltd. Grasim Industries Ltd.	1.14 0.68 0.59 0.59 0.59 0.58 0.58 0.36 0.36 0.12 0.12 0.10 0.05 0.01 38.70 3.46 3.38 3.11 2.57 2.46 2.32 2.29 1.92 1.58 1.53 1.50 1.41 1.29 1.29	Power Grid Corpn. Of India Ltd. NTPC Ltd. Axis Bank Ltd. Tata Consultancy Services Ltd. HCL Technologies Ltd. Mahindra And Mahindra Ltd. Cipla Ltd. Hindustan Petroleum Corpn. Ltd. Tech Mahindra Ltd. Bharti Airtel Ltd. 6% Zee Telefilms 2022 MMI, Deposits, CBLO & Others Clearing Corporation Of India Ltd. 2017 Cash & Cash Equivalent Birla Titanium 2 Fund Government Securities 8.27% Government Of India 2020 7.8% Government Of India 2020 Corporate Debt 8.37% NABARD 2020 8.49% NHPC Ltd. 2020 8.75% Reliance Industries Ltd. 2020 Equity Infosys Ltd. HDFC Bank Ltd. ITC Ltd. Housing Development Finance Corpn. Ltd.	1.25 1.07 0.99 0.92 0.89 0.85 0.63 0.54 0.53 0.21 0.18 11.83 10.41 1.42 21.53 13.97 7.56 22.07 9.62 6.92 5.53 40.09 3.61 3.53 3.24 2.69	Power Grid Corpn. Of India Ltd. GAIL (India) Ltd. NTPC Ltd. Axis Bank Ltd. Tata Consultancy Services Ltd. HCL Technologies Ltd. Mahindra And Mahindra Ltd. Cipla Ltd. Hindustan Petroleum Corpn. Ltd. Tech Mahindra Ltd. Bharti Airtel Ltd. 6% Zee Telefilms 2022 MMI, Deposits, CBLO & Others Clearing Corporation Of India Ltd. 2017 Cash & Cash Equivalent Birla Foresight Fund - SP Government Securities 7.8% Government Of India 2021 8.79% Government Of India 2021 8.66% State Government Of Andhra Pradesh 2021 Corporate Debt 9.36% Power Finance Corpn. Ltd. 2021 8.54% NHPC Ltd. 2021 8.93% Power Grid Corpn. Of India Ltd. 2021 8.6% India Infradebt Ltd 2021	1.56 1.53 1.52 1.30 1.17 1.12 1.08 1.02 0.78 0.64 0.64 0.25 0.16 13.75 12.76 0.99 14.37 10.15 2.94 1.27 39.22 6.47 6.34 6.29 5.77 5.38
8.6% India Infradebt Ltd 2021 Housing Development Finance Corpn. Ltd. 2020 8.95% LIC Housing Finance Ltd. 2020 8.8% Rural Electrification Corpn. Ltd. 2020 8.5% NHPC Ltd. 2020 8.95% Housing Development Finance Corpn. Ltd. 2020 8.95% Housing Development Finance Corpn. Ltd. 2020 9.15% Housing Development Finance Corpn. Ltd. 2020 9.15% Larsen & Toubro Ltd. 2019 9.25% Power Grid Corpn. Of India Ltd. 2020 8.8% Larsen & Toubro Ltd. 2020 8.36% Power Finance Corpn. Ltd. 2020 8.36% Power Finance Corpn. Ltd. 2020 9.32% Power Finance Corpn. Ltd. 2019 9.32% Power Finance Corpn. Ltd. 2019 Equity Infosys Ltd. HDFC Bank Ltd. ITC Ltd. Housing Development Finance Corpn. Ltd. ICICI Bank Ltd. Reliance Industries Ltd. Larsen & Toubro Ltd. State Bank Of India Kotak Mahindra Bank Ltd. Maruti Suzuki India Ltd. Tata Motors Ltd. Sun Pharmaceutical Inds. Ltd. GAIL (India) Ltd. Grasim Industries Ltd. Power Grid Corpn. Of India Ltd.	1.14 0.68 0.59 0.59 0.59 0.58 0.58 0.36 0.36 0.12 0.12 0.10 0.05 38.70 3.46 3.38 3.11 2.57 2.46 2.32 2.29 1.92 1.58 1.53 1.50 1.41 1.29 1.29 1.27	Power Grid Corpn. Of India Ltd. NTPC Ltd. Axis Bank Ltd. Tata Consultancy Services Ltd. HCL Technologies Ltd. Mahindra And Mahindra Ltd. Cipla Ltd. Hindustan Petroleum Corpn. Ltd. Tech Mahindra Ltd. Bharti Airtel Ltd. 6% Zee Telefilms 2022 MMI, Deposits, CBLO & Others Clearing Corporation Of India Ltd. 2017 Cash & Cash Equivalent Birla Titanium 2 Fund Government Securities 8.27% Government Of India 2020 7.8% Government Of India 2020 Corporate Debt 8.37% NABARD 2020 8.49% NHPC Ltd. 2020 8.75% Reliance Industries Ltd. 2020 Equity Infosys Ltd. HDFC Bank Ltd. ITC Ltd.	1.25 1.07 0.99 0.92 0.89 0.85 0.63 0.54 0.53 0.21 0.18 11.83 10.41 1.42 21.53 13.97 7.56 22.07 9.62 6.92 5.53 40.09 3.61 3.53 3.24	Power Grid Corpn. Of India Ltd. GAIL (India) Ltd. NTPC Ltd. Axis Bank Ltd. Tata Consultancy Services Ltd. HCL Technologies Ltd. Mahindra And Mahindra Ltd. Cipla Ltd. Hindustan Petroleum Corpn. Ltd. Tech Mahindra Ltd. Bharti Airtel Ltd. 6% Zee Telefilms 2022 MMI, Deposits, CBLO & Others Clearing Corporation Of India Ltd. 2017 Cash & Cash Equivalent Birla Foresight Fund - SP Government Securities 7.8% Government Of India 2021 8.79% Government Of India 2021 8.66% State Government Of Andhra Pradesh 2021 Corporate Debt 9.36% Power Finance Corpn. Ltd. 2021 8.54% NHPC Ltd. 2021 8.44% Rural Electrification Corpn. Ltd. 2021 8.93% Power Grid Corpn. Of India Ltd. 2021 8.6% India Infradebt Ltd 2021 9.57% Indian Railway Finance Corpn. Ltd. 2021	1.56 1.53 1.52 1.30 1.17 1.12 1.08 1.02 0.78 0.64 0.25 0.16 13.75 12.76 0.99 14.37 10.15 2.94 1.27 39.22 6.47 6.34 6.29 5.77 5.38 3.95
8.6% India Infradebt Ltd 2021 Housing Development Finance Corpn. Ltd. 2020 8.95% LIC Housing Finance Ltd. 2020 8.8% Rural Electrification Corpn. Ltd. 2020 8.5% NHPC Ltd. 2020 8.95% Housing Development Finance Corpn. Ltd. 2020 8.95% Housing Development Finance Corpn. Ltd. 2029 9.15% Housing Development Finance Corpn. Ltd. 2029 9.15% Larsen & Toubro Ltd. 2019 9.25% Power Grid Corpn. Of India Ltd. 2020 8.8% Larsen & Toubro Ltd. 2020 8.36% Power Finance Corpn. Ltd. 2020 8.36% Power Finance Corpn. Ltd. 2020 9.32% Power Finance Corpn. Ltd. 2019 9.32% Power Finance Corpn. Ltd. 2019 Equity Infosys Ltd. HDFC Bank Ltd. ITC Ltd. Housing Development Finance Corpn. Ltd. ICICI Bank Ltd. Reliance Industries Ltd. Larsen & Toubro Ltd. State Bank Of India Kotak Mahindra Bank Ltd. Maruti Suzuki India Ltd. Tata Motors Ltd. Sun Pharmaceutical Inds. Ltd. GAIL (India) Ltd. Grasim Industries Ltd. Power Grid Corpn. Of India Ltd. NTPC Ltd.	1.14 0.68 0.59 0.59 0.59 0.58 0.58 0.36 0.36 0.12 0.12 0.10 0.05 0.01 38.70 3.46 3.38 3.11 2.57 2.46 2.32 2.29 1.92 1.58 1.53 1.50 1.41 1.29 1.29 1.27 1.08	Power Grid Corpn. Of India Ltd. NTPC Ltd. Axis Bank Ltd. Tata Consultancy Services Ltd. HCL Technologies Ltd. Mahindra And Mahindra Ltd. Cipla Ltd. Hindustan Petroleum Corpn. Ltd. Tech Mahindra Ltd. Bharti Airtel Ltd. 6% Zee Telefilms 2022 MMI, Deposits, CBLO & Others Clearing Corporation Of India Ltd. 2017 Cash & Cash Equivalent Birla Titanium 2 Fund Government Securities 8.27% Government Of India 2020 7.8% Government Of India 2020 Corporate Debt 8.37% NABARD 2020 8.49% NHPC Ltd. 2020 8.75% Reliance Industries Ltd. 2020 Equity Infosys Ltd. HDFC Bank Ltd. ITC Ltd. Housing Development Finance Corpn. Ltd.	1.25 1.07 0.99 0.92 0.89 0.85 0.63 0.54 0.53 0.21 0.18 11.83 10.41 1.42 21.53 13.97 7.56 22.07 9.62 6.92 5.53 40.09 3.61 3.53 3.24 2.69	Power Grid Corpn. Of India Ltd. GAIL (India) Ltd. NTPC Ltd. Axis Bank Ltd. Tata Consultancy Services Ltd. HCL Technologies Ltd. Mahindra And Mahindra Ltd. Cipla Ltd. Hindustan Petroleum Corpn. Ltd. Tech Mahindra Ltd. Bharti Airtel Ltd. 6% Zee Telefilms 2022 MMI, Deposits, CBLO & Others Clearing Corporation Of India Ltd. 2017 Cash & Cash Equivalent Birla Foresight Fund - SP Government Securities 7.8% Government Of India 2021 8.79% Government Of India 2021 8.79% Government Of India 2021 8.66% State Government Of Andhra Pradesh 2021 Corporate Debt 9.36% Power Finance Corpn. Ltd. 2021 8.44% Rural Electrification Corpn. Ltd. 2021 8.93% Power Grid Corpn. Of India Ltd. 2021 8.6% India Infradebt Ltd 2021 9.57% Indian Railway Finance Corpn. Ltd. 2021 9.15% Export Import Bank Of India 2021	1.56 1.53 1.52 1.30 1.17 1.12 1.08 1.02 0.78 0.64 0.64 0.25 0.16 13.75 12.76 0.99 14.37 10.15 2.94 1.27 39.22 6.47 6.34 6.29 5.77 5.38 3.95 2.57
8.6% India Infradebt Ltd 2021 Housing Development Finance Corpn. Ltd. 2020 8.95% LIC Housing Finance Ltd. 2020 8.8% Rural Electrification Corpn. Ltd. 2020 8.5% NHPC Ltd. 2020 8.95% Housing Development Finance Corpn. Ltd. 2020 8.95% Housing Development Finance Corpn. Ltd. 2020 9.15% Housing Development Finance Corpn. Ltd. 2020 9.15% Larsen & Toubro Ltd. 2019 9.25% Power Grid Corpn. Of India Ltd. 2020 8.8% Larsen & Toubro Ltd. 2020 8.36% Power Finance Corpn. Ltd. 2020 8.36% Power Finance Corpn. Ltd. 2020 9.32% Power Finance Corpn. Ltd. 2019 9.32% Power Finance Corpn. Ltd. 2019 Equity Infosys Ltd. HDFC Bank Ltd. ITC Ltd. Housing Development Finance Corpn. Ltd. ICICI Bank Ltd. Reliance Industries Ltd. Larsen & Toubro Ltd. State Bank Of India Kotak Mahindra Bank Ltd. Maruti Suzuki India Ltd. Tata Motors Ltd. Sun Pharmaceutical Inds. Ltd. GAIL (India) Ltd. Grasim Industries Ltd. Power Grid Corpn. Of India Ltd.	1.14 0.68 0.59 0.59 0.59 0.58 0.58 0.36 0.36 0.12 0.12 0.10 0.05 38.70 3.46 3.38 3.11 2.57 2.46 2.32 2.29 1.92 1.58 1.53 1.50 1.41 1.29 1.29 1.27	Power Grid Corpn. Of India Ltd. NTPC Ltd. Axis Bank Ltd. Tata Consultancy Services Ltd. HCL Technologies Ltd. Mahindra And Mahindra Ltd. Cipla Ltd. Hindustan Petroleum Corpn. Ltd. Tech Mahindra Ltd. Bharti Airtel Ltd. 6% Zee Telefilms 2022 MMI, Deposits, CBLO & Others Clearing Corporation Of India Ltd. 2017 Cash & Cash Equivalent Birla Titanium 2 Fund Government Securities 8.27% Government Of India 2020 7.8% Government Of India 2020 Corporate Debt 8.37% NABARD 2020 8.49% NHPC Ltd. 2020 8.75% Reliance Industries Ltd. 2020 Equity Infosys Ltd. HDFC Bank Ltd. ITC Ltd. Housing Development Finance Corpn. Ltd. ICICI Bank Ltd.	1.25 1.07 0.99 0.92 0.89 0.85 0.63 0.54 0.53 0.21 0.18 11.83 10.41 1.42 21.53 13.97 7.56 22.07 9.62 6.92 5.53 40.09 3.61 3.53 3.24 2.69 2.55	Power Grid Corpn. Of India Ltd. GAIL (India) Ltd. NTPC Ltd. Axis Bank Ltd. Tata Consultancy Services Ltd. HCL Technologies Ltd. Mahindra And Mahindra Ltd. Cipla Ltd. Hindustan Petroleum Corpn. Ltd. Tech Mahindra Ltd. Bharti Airtel Ltd. 6% Zee Telefilms 2022 MMI, Deposits, CBLO & Others Clearing Corporation Of India Ltd. 2017 Cash & Cash Equivalent Birla Foresight Fund - SP Government Securities 7.8% Government Of India 2021 8.79% Government Of India 2021 8.66% State Government Of Andhra Pradesh 2021 Corporate Debt 9.36% Power Finance Corpn. Ltd. 2021 8.54% NHPC Ltd. 2021 8.44% Rural Electrification Corpn. Ltd. 2021 8.93% Power Grid Corpn. Of India Ltd. 2021 8.6% India Infradebt Ltd 2021 9.57% Indian Railway Finance Corpn. Ltd. 2021	1.56 1.53 1.52 1.30 1.17 1.12 1.08 1.02 0.78 0.64 0.25 0.16 13.75 12.76 0.99 14.37 10.15 2.94 1.27 39.22 6.47 6.34 6.29 5.77 5.38 3.95



Equity 43	3.43			Equity	32.51
HDFC Bank Ltd.	3.70	9.15% Export Import Bank Of India 2022	0.46	HDFC Bank Ltd.	2.76
Infosys Ltd.	3.49	8.34% LIC Housing Finance Ltd. 2018	0.46	Infosys Ltd.	2.61
ITC Ltd.	3.40	9.95% Indian Railway Finance Corpn. Ltd. 2022	0.45	ITC Ltd.	2.60
Housing Development Finance Corpn. Ltd.	2.83	8.93% Power Grid Corpn. Of India Ltd. 2021 9.25% Power Grid Corpn. Of India Ltd. 2021	0.44 0.43	Housing Development Finance Corpn. Ltd.	2.09
ICICI Bank Ltd.	2.69	9.15% Export Import Bank Of India 2021	0.42	ICICI Bank Ltd.	2.02
Reliance Industries Ltd.	2.56	9.35% Power Grid Corpn. Of India Ltd. 2020 9.3% LIC Housing Finance Ltd. 2022	0.42 0.42	Reliance Industries Ltd.	1.91
Larsen & Toubro Ltd.	2.51	8.84% Power Grid Corpn. Of India Ltd. 2021	0.42	Larsen & Toubro Ltd.	1.86
State Bank Of India	2.10	8.5% NHPC Ltd. 2021	0.42	State Bank Of India	1.57
Kotak Mahindra Bank Ltd.	1.73 1.67	National Housing Bank 2019 8.2% Power Grid Corpn. Of India Ltd. 2022	0.41 0.41	Kotak Mahindra Bank Ltd.	1.30
Maruti Suzuki India Ltd. Tata Motors Ltd.	1.65	7.66% LIC Housing Finance Ltd. 2021	0.41	Maruti Suzuki India Ltd.	1.28
Sun Pharmaceutical Inds. Ltd.	1.59	8.4% Larsen & Toubro Ltd. 2020	0.39	Tata Motors Ltd.	1.22
GAIL (India) Ltd.	1.42	8.55% Tata Sons Ltd. 2020 9.95% State Bank Of India 2026	0.35 0.35	Sun Pharmaceutical Inds. Ltd.	1.15
Grasim Industries Ltd.	1.42	9.74% Tata Sons Ltd. 2024	0.35	GAIL (India) Ltd.	1.07
Power Grid Corpn. Of India Ltd.	1.39	8.64% Indian Railway Finance Corpn. Ltd. 2021	0.34	Power Grid Corpn. Of India Ltd.	1.06
Indian Oil Corpn. Ltd.	1.22	8.84% Power Grid Corpn. Of India Ltd. 2018 9.02% Rural Electrification Corpn. Ltd. 2022	0.33	Grasim Industries Ltd.	1.04
NTPC Ltd.	1.19	8.49% NHPC Ltd. 2020	0.25	Indian Oil Corpn. Ltd.	0.99
Tech Mahindra Ltd.	1.16	9.39% Rural Electrification Corpn. Ltd. 2019	0.23	NTPC Ltd.	0.91
Axis Bank Ltd. Tata Consultancy Services Ltd.	1.11 1.02	9.18% Nuclear Power Corpn. Of India Ltd. 2025 9.95% Food Corporation Of India 2022	0.22	Axis Bank Ltd.	0.84
HCL Technologies Ltd.	0.98	9.25% Power Grid Corpn. Of India Ltd. 2022	0.22	Tata Consultancy Services Ltd.	0.76
Mahindra And Mahindra Ltd.	0.94	9.64% Power Grid Corpn. Of India Ltd. 2021	0.22	HCL Technologies Ltd.	0.75
Cipla Ltd.	0.71	9.81% Power Finance Corpn. Ltd. 2018 9.27% Indian Railway Finance Corpn. Ltd. 2021	0.22 0.21	Mahindra And Mahindra Ltd.	0.72
Hindustan Petroleum Corpn. Ltd.	0.62	9.04% Export Import Bank Of India 2022	0.21	Tech Mahindra Ltd.	0.64
Bharti Airtel Ltd.	0.23	9.15% Export Import Bank Of India 2021	0.21	Cipla Ltd.	0.52
6% Zee Telefilms 2022	0.10	9.15% Export Import Bank Of India 2021 8.85% Power Grid Corpn. Of India Ltd. 2022	0.21	Hindustan Petroleum Corpn. Ltd.	0.45
MMI Donosito CDLO 2 Others	00	9.18% Power Finance Corpn. Ltd. 2021	0.21	Bajaj Auto Ltd.	0.19
	.98	8.85% Power Grid Corpn. Of India Ltd. 2021	0.21	Bharti Airtel Ltd.	0.18
Birla Sunlife Mutual Fund	0.95	9.1% L&T Shipbuilding Ltd 2023 8.5% NHPC Ltd. 2022	0.21	6% Zee Telefilms 2022	0.04
Clearing Corporation Of India Ltd. 2017	0.43	8.5% Indian Railway Finance Corpn. Ltd. 2020	0.21		
UTI Mutual Fund	0.30	8.85% NHPC Ltd. 2020	0.21	MMI, Deposits, CBLO & Others	4.38
HDFC MF	0.28	8.4% Power Grid Corpn. Of India Ltd. 2021 8.85% Tata Sons Ltd. 2023	0.21	Birla Sunlife Mutual Fund	2.15
Cash & Cash Equivalent	1.02	8.9% LIC Housing Finance Ltd. 2020	0.20	Clearing Corporation Of India Ltd. 2017	0.37
Birla Foresight Fund - FP		7.93% Power Grid Corpn. Of India Ltd. 2022	0.20	9.5% Canara Bank 2019 SBI Mutual Fund	0.20 0.04
Diria i Oroolgiic i alia 1 i		8.85% NHPC Ltd. 2018 6.99% Ultratech Cement Ltd. 2021	0.20	HDFC MF	0.04
Government Securities 19	0.41	9.35% Power Grid Corpn. Of India Ltd. 2021	0.19	Cash & Cash Equivalent	1.60
7.8% Government Of India 2021	9.70	8.36% Power Finance Corpn. Ltd. 2020	0.16	Did Donato Nontak Ford	
8.79% Government Of India 2021	4.48	9.57% LIC Housing Finance Ltd. 2017 9.35% Rural Electrification Corpn. Ltd. 2022	0.15 0.15	Birla Pension Nourish Fund	
7.94% Government Of India 2021 8.66% State Government Of Andhra Pradesh 2021	1.56 1.01	9.64% Power Grid Corpn. Of India Ltd. 2018	0.14	Government Securities	37.09
6.65% Government Of India 2023	0.51	9.2% Power Finance Corpn. Ltd. 2021 8.85% NHPC Ltd. 2019	0.13 0.13	8.33% Government Of India 2026	14.86
8.56% State Government Of Andhra Pradesh 2021	0.42	9.15% Export Import Bank Of India 2021	0.13	8.28% Government Of India 2027	9.88
7.8% Government Of India 2020 10.25% Government Of India 2021	0.28 0.21	8.6% L I C Housing Finance Ltd. 2018	0.12	8.3% Government Of India 2040	7.57
8.15% Government Of India 2022	0.19	9.5% Housing Development Finance Corpn. Ltd. 2017 10.6% Indian Railway Finance Corpn. Ltd. 2018	0.12 0.11	7.59% Government Of India 2026	4.78
8.24% Government Of India 2018	0.17	9.3% Power Grid Corpn. Of India Ltd. 2019	0.10	Corporate Debt	49.03
6.35% Government Of India 2020 8.08% Government Of India 2022	0.13 0.11	9.5% Housing Development Finance Corpn. Ltd. 2017	0.10	8.4% Nuclear Power Corpn. Of India Ltd. 2028	9.77
6.05% Government Of India 2019	0.11	8.4% Power Grid Corpn. Of India Ltd. 2023 10.1% Power Grid Corpn. Of India Ltd. 2021	0.10 0.10	9.04% Rural Electrification Corpn. Ltd. 2019	9.43
6.9% Government Of India 2019 8.2% Government Of India 2023	0.10 0.09	9.25% Power Grid Corpn. Of India Ltd. 2017	0.09	8.12% ONGC Mangalore Petrochemicals Limited 2	
8.13% Government Of India 2022	0.06	8.7% Power Finance Corpn. Ltd. 2020	0.09	9.95% Food Corporation Of India 2022	4.95
8.2% Government Of India 2022	0.05	9.25% LIC Housing Finance Ltd. 2022 9.25% Power Grid Corpn. Of India Ltd. 2019	0.08 0.08	9.37% Power Finance Corpn. Ltd. 2024	3.97
8.27% Government Of India 2020 8.12% Government Of India 2020	0.04	9.35% Power Grid Corpn. Of India Ltd. 2019	0.08	10.7% Indian Railway Finance Corpn. Ltd. 2023	3.19
8.19% Government Of India 2020	0.04	8.82% Power Finance Corpn. Ltd. 2020	0.08	8.9% Steel Authority Of India Ltd. 2019	2.70
5.64% Government Of India 2019	0.04	9.15% Larsen & Toubro Ltd. 2019 9.29% LIC Housing Finance Ltd. 2024	0.08	9.74% Tata Sons Ltd. 2024	1.95
5.69% Government Of India 2018 8.83% Government Of India 2023	0.03	9.63% Rural Electrification Corpn. Ltd. 2019	0.06	9.15% Export Import Bank Of India 2022	1.95
6.05% Government Of India 2019	0.01	8.7% Power Finance Corpn. Ltd. 2020	0.06	9.36% Power Finance Corpn. Ltd. 2021	1.94
	0004	8.37% NABARD 2020 8.37% Rural Electrification Corpn. Ltd. 2020	0.06	8.49% NTPC Ltd. 2025	0.01
	.0004	9.45% State Bank Of India 2026	0.06	Equity	10.51
9.57% Indian Railway Finance Corpn. Ltd. 2021	3.65	9.5% Housing Development Finance Corpn. Ltd. 2022 9.35% Power Grid Corpn. Of India Ltd. 2018	0.06	Infosys Ltd.	0.76
8.33% NTPC Ltd. 2021	3.65 1.99	8.95% LIC Housing Finance Ltd. 2020	0.05 0.05	HDFC Bank Ltd. ITC Ltd.	0.75 0.62
8.44% Rural Electrification Corpn. Ltd. 2021	1.66	11.25% Power Finance Corpn. Ltd. 2018	0.04	ICICI Bank Ltd.	0.53
8.55% Power Finance Corpn. Ltd. 2021 8.54% NHPC Ltd. 2021	1.62 1.47	11.95% Housing Development Finance Corpn. Ltd. 2018 9.2% Power Grid Corpn. Of India Ltd. 2020	0.04	Larsen & Toubro Ltd. Housing Development Finance Corpn. Ltd.	0.49 0.43
9% Export Import Bank Of India 2019	1.30	8.65% Rural Electrification Corpn. Ltd. 2019	0.04	Reliance Industries Ltd.	0.40
9.3% Power Grid Corpn. Of India Ltd. 2021	1.28	8.9% Power Finance Corpn. Ltd. 2018	0.04	Tata Motors Ltd.	0.38
9.75% Larsen & Toubro Ltd. 2022 7.5% Power Finance Corpn. Ltd. 2021	1.09	8.49% NTPC Ltd. 2025 8.58% Housing Development Finance Corpn. Ltd. 2018	0.03	Kotak Mahindra Bank Ltd. State Bank Of India	0.35 0.29
9.61% Power Finance Corpn. Ltd. 2021	0.93	9.3% Power Grid Corpn. Of India Ltd. 2018	0.03	S.P. Apparels Limited	0.29
9.48% Rural Electrification Corpn. Ltd. 2021	0.88	8.49% L&T Infra Debt Fund Limited 2025	0.03	Sun Pharmaceutical Inds. Ltd.	0.28
9.3% Export Import Bank Of India 2022 9.9% Housing Development Finance Corpn. Ltd. 2021	0.86 0.85	8.68% Aditya Birla Nuvo Ltd. 2020 8.6% India Infradebt Ltd 2021	0.02	Mahindra And Mahindra Ltd. Maruti Suzuki India Ltd.	0.24 0.24
8.49% NHPC Ltd. 2021	0.84	9.34% Rural Electrification Corpn. Ltd. 2024	0.02	Axis Bank Ltd.	0.23
7.6% Axis Bank Ltd. 2023	0.79	10.85% Rural Electrification Corpn. Ltd. 2018	0.02	GAIL (India) Ltd. ITD Cementation India Limited	0.21 0.18
7.6% Tata Sons Ltd. 2021 Rural Electrification Corpn. Ltd. 2020	0.78 0.76	8.96% Power Finance Corpn. Ltd. 2019 7.74% Indian Railway Finance Corpn. Ltd. 2020	0.02	Mahanagar Gas Ltd	0.16
9.25% Power Grid Corpn. Of India Ltd. 2018	0.66	8.64% Power Grid Corpn. Of India Ltd. 2018	0.02	Tata Chemicals Ltd.	0.16
9.9% Housing Development Finance Corpn. Ltd. 2021	0.64	8.75% Reliance Industries Ltd. 2020	0.02	Ujjivan Financial Services Ltd Tata Communications Ltd.	0.16 0.16
9.4% Rural Electrification Corpn. Ltd. 2021 9.6% LIC Housing Finance Ltd. 2021	0.64 0.63	9.32% Power Finance Corpn. Ltd. 2019 9.04% Rural Electrification Corpn. Ltd. 2019	0.01	Aurobindo Pharma Ltd.	0.15
8.1% NTPC Ltd. 2021				Bajaj Auto Ltd.	0.14
8.75% LIC Housing Finance Ltd. 2021	0.62	8.95% Power Finance Corpn. Ltd. 2018	0.01		
	0.61	8.95% HDFC Bank Ltd. 2022	0.01	Indusind Bank Ltd. Bosch Ltd.	0.14 0.13
		8.95% HDFC Bank Ltd. 2022 8.6% Steel Authority Of India Ltd. 2019 9.75% Rural Electrification Corpn. Ltd. 2021		Indusind Bank Ltd.	0.14

Figures in percentage(%)



rigures in percentage(%)		
Tech Mahindra Ltd.	0.11	MIV
Indian Oil Corpn. Ltd.	0.11 0.11	9.75% S 9.75% S
HCL Technologies Ltd. Nestle India Ltd.	0.11	9.75% S HDFC N
Zee Entertainment Enterprises Ltd.	0.11	Birla Su
Cipla Ltd.	0.11	UTI Muti
Bharat Forge Ltd.	0.11	Clearing SBI Mut
Divis Laboratories Ltd. Tata Steel Ltd.	0.11 0.11	Cash &
Dabur India Ltd.	0.10	
Glenmark Pharmaceuticals Ltd.	0.10	
Britannia Industries Ltd. Escorts Limited	0.10 0.10	
NBCC India Limited	0.10	8.28% G
NIIT Technolgies Ltd	0.10	7.59% G
Teamlease Services Ltd	0.09	8.3% Go
NIIT Ltd. Pidilite Industries Ltd.	0.09 0.09	9.15% G
Mahindra And Mahindra Financial Services Ltd.	0.08	8.6% Go
Bharat Financial Inclusion Ltd	0.08	
Shoppers Stop Ltd. Sonata Software Ltd	0.08 0.07	9.25% P
Hindustan Petroleum Corpn. Ltd.	0.06	9.2% Ch
Mphasis Ltd.	0.05	Co. Ltd.
Bajaj Finance Ltd.	0.05	8.12% E
Sunteck Realty Limited 6% Zee Telefilms 2022	0.05 0.01	9.81% P
MMI, Deposits, CBLO & Others	3.37	9.95% F
SBI Mutual Fund	0.49	9.55% H
UTI Mutual Fund	0.10	
HDFC MF	0.09	9.18% H
Birla Sunlife Mutual Fund Cash & Cash Equivalent	0.05 2.65	8.74% N
	2.00	8.9% Ste
Birla Pension Growth Fund		9.37% P
Covernment Securities	42.88	8.05% N
Government Securities		8.4% La
6.97% Government Of India 2026	17.78	10.15%
8.33% Government Of India 2026 8.97% Government Of India 2030	9.49 6.03	10.7% Ir
8.17% Government Of India 2044	5.75	9.02% R
8.24% Government Of India 2033	1.90	9.15% E
8.3% Government Of India 2042	0.96	8.72% K
8.83% Government Of India 2023	0.96	8.13% P
Corporate Debt	24.56	8.49% L
9.37% Power Finance Corpn. Ltd. 2024	7.61	9.7% L&
9.24% LIC Housing Finance Ltd. 2024	7.43	
8.46% Housing Development Finance Corpn. Ltd.		Infosys I
8.3% Rural Electrification Corpn. Ltd. 2025	2.17	Reliance
9% Indiabulls Housing Finance Ltd 2019	1.72	GAIL (In
8.7% Power Finance Corpn. Ltd. 2025 9.7% L&T Infra Debt Fund Limited 2024	1.11 0.92	ICICI Ba
Equity	18.98	Tata Mot
HDFC Bank Ltd.	1.52	Indusind
Housing Development Finance Corpn. Ltd.	1.22	State Ba
Infosys Ltd. ITC Ltd.	1.20 1.01	ITC Ltd.
Reliance Industries Ltd.	0.92	HDFC B
ICICI Bank Ltd.	0.86	Larsen 8
Maruti Suzuki India Ltd.	0.81	Bharat F
State Bank Of India	0.72	Hindusta
Larsen & Toubro Ltd.	0.72	Bosch L
Tata Motors Ltd.	0.67	Housing
Kotak Mahindra Bank Ltd.	0.52	Sun Pha
Sun Pharmaceutical Inds. Ltd.		
Tech Mahindra I td	0.49	Cipla Ltd
Tech Mahindra Ltd. Mahanagar Gas Ltd	0.46	Cipla Ltd
Mahanagar Gas Ltd	0.46 0.45	Divis La
	0.46	

0.44

0.42

0.42

0.42

0.40

0.40

0.39

0.39

0.38

0.34

0.34

0.30

0.29 0.27 0.23

0.21

0.20

0.20

0.19

0.15

0.11

0.03

S.P. Apparels Limited

0.39

Nestle India Ltd.

Indusind Bank Ltd.

Pidilite Industries Ltd.

Grasim Industries Ltd.

Tata Chemicals Ltd.

Sun Tv Network Ltd.

Divis Laboratories Ltd. United Spirits Ltd. Tata Steel Ltd.

NBCC India Limited

Jubilant Foodworks Ltd.

6% Zee Telefilms 2022

Glenmark Pharmaceuticals Ltd.

Bharat Forge Ltd.

Axis Bank Ltd.

Finolex Cables

Cipla Ltd.

Bosch Ltd.

LIC Housing Finance Ltd.

Hindustan Unilever Ltd.

Zee Entertainment Enterprises Ltd.

Multi Commodity Exchange Of India Ltd.

MMI, Deposits, CBLO & Others	13.57
9.75% State Bank Of Bikaner And Jaipur 2019 9.75% State Bank Of Bikaner And Jaipur 2019	3.41 3.24
HDFC MF Birla Sunlife Mutual Fund	0.19 0.11
UTI Mutual Fund Clearing Corporation Of India Ltd. 2017	0.08 0.03
SBI Mutual Fund	0.02
Cash & Cash Equivalent Birla Pension Enrich Fund	6.49
Government Securities	24.59
8.28% Government Of India 2027	9.20
7.59% Government Of India 2026	7.12
8.3% Government Of India 2042 9.15% Government Of India 2024	5.25 1.52
8.6% Government Of India 2028	1.50
Corporate Debt	40.15
9.25% Power Grid Corpn. Of India Ltd. 2027	7.53
9.2% Cholamandalam Investment And Finance Co. Ltd. 2019	5.10
8.12% Export Import Bank Of India 2031	3.55
9.81% Power Finance Corpn. Ltd. 2018	2.59
9.95% Food Corporation Of India 2022	2.21
9.55% Hindalco Industries Ltd. 2022	2.13
9.18% Housing Development Finance Corpn. Ltd. 2	
8.74% Mahindra Rural Housing Finance Ltd 2019 8.9% Steel Authority Of India Ltd. 2019	2.02 2.01
9.37% Power Finance Corpn. Ltd. 2024	1.48
8.05% NTPC Ltd. 2026	1.40
8.4% Larsen & Toubro Ltd. 2020	1.39
10.15% Kotak Mahindra Prime Ltd. 2017	1.34
10.7% Indian Railway Finance Corpn. Ltd. 2023	1.19
9.02% Rural Electrification Corpn. Ltd. 2022 9.15% Export Import Bank Of India 2022	0.86 0.72
8.72% Kotak Mahindra Bank Ltd. 2022	0.72
8.13% Power Grid Corpn. Of India Ltd. 2022	0.69
8.49% L&T Infra Debt Fund Limited 2025	0.67
9.7% L&T Infra Debt Fund Limited 2024	0.54
Equity	31.30
Infosys Ltd.	31.30 1.93
Infosys Ltd. Reliance Industries Ltd.	31.30
Infosys Ltd.	31.30 1.93 1.36
Infosys Ltd. Reliance Industries Ltd. GAIL (India) Ltd.	31.30 1.93 1.36 1.35
Infosys Ltd. Reliance Industries Ltd. GAIL (India) Ltd. ICICI Bank Ltd. Tata Motors Ltd. Indusind Bank Ltd.	31.30 1.93 1.36 1.35 1.32 1.20 1.14
Infosys Ltd. Reliance Industries Ltd. GAIL (India) Ltd. ICICI Bank Ltd. Tata Motors Ltd. Indusind Bank Ltd. State Bank Of India	1.30 1.93 1.36 1.35 1.32 1.20 1.14 1.09
Infosys Ltd. Reliance Industries Ltd. GAIL (India) Ltd. ICICI Bank Ltd. Tata Motors Ltd. Indusind Bank Ltd. State Bank Of India ITC Ltd.	31.30 1.93 1.36 1.35 1.32 1.20 1.14 1.09
Infosys Ltd. Reliance Industries Ltd. GAIL (India) Ltd. ICICI Bank Ltd. Tata Motors Ltd. Indusind Bank Ltd. State Bank Of India	1.30 1.93 1.36 1.35 1.32 1.20 1.14 1.09
Infosys Ltd. Reliance Industries Ltd. GAIL (India) Ltd. ICICI Bank Ltd. Tata Motors Ltd. Indusind Bank Ltd. State Bank Of India ITC Ltd. HDFC Bank Ltd.	31.30 1.93 1.36 1.35 1.32 1.20 1.14 1.09 1.04 1.03
Infosys Ltd. Reliance Industries Ltd. GAIL (India) Ltd. ICICI Bank Ltd. Tata Motors Ltd. Indusind Bank Ltd. State Bank Of India ITC Ltd. HDFC Bank Ltd. Larsen & Toubro Ltd.	31.30 1.93 1.36 1.35 1.32 1.20 1.14 1.09 1.04 1.03 0.94
Infosys Ltd. Reliance Industries Ltd. GAIL (India) Ltd. ICICI Bank Ltd. Tata Motors Ltd. Indusind Bank Ltd. State Bank Of India ITC Ltd. HDFC Bank Ltd. Larsen & Toubro Ltd. Bharat Forge Ltd. Hindustan Petroleum Corpn. Ltd. Bosch Ltd.	31.30 1.93 1.36 1.35 1.32 1.20 1.14 1.09 1.04 1.03 0.94 0.93 0.89 0.87
Infosys Ltd. Reliance Industries Ltd. GAIL (India) Ltd. ICICI Bank Ltd. Tata Motors Ltd. Indusind Bank Ltd. State Bank Of India ITC Ltd. HDFC Bank Ltd. Larsen & Toubro Ltd. Bharat Forge Ltd. Hindustan Petroleum Corpn. Ltd. Bosch Ltd. Housing Development Finance Corpn. Ltd.	31.30 1.93 1.36 1.35 1.32 1.20 1.14 1.09 1.04 1.03 0.94 0.93 0.89 0.87 0.83
Infosys Ltd. Reliance Industries Ltd. GAIL (India) Ltd. ICICI Bank Ltd. Tata Motors Ltd. Indusind Bank Ltd. State Bank Of India ITC Ltd. HDFC Bank Ltd. Larsen & Toubro Ltd. Bharat Forge Ltd. Hindustan Petroleum Corpn. Ltd. Bosch Ltd. Housing Development Finance Corpn. Ltd. Sun Pharmaceutical Inds. Ltd.	31.30 1.93 1.36 1.35 1.32 1.20 1.14 1.09 1.04 1.03 0.94 0.93 0.89 0.87 0.83 0.81
Infosys Ltd. Reliance Industries Ltd. GAIL (India) Ltd. ICICI Bank Ltd. Tata Motors Ltd. Indusind Bank Ltd. State Bank Of India ITC Ltd. HDFC Bank Ltd. Larsen & Toubro Ltd. Bharat Forge Ltd. Hindustan Petroleum Corpn. Ltd. Bosch Ltd. Housing Development Finance Corpn. Ltd.	31.30 1.93 1.36 1.35 1.32 1.20 1.14 1.09 1.04 1.03 0.94 0.93 0.89 0.87 0.83
Infosys Ltd. Reliance Industries Ltd. GAIL (India) Ltd. ICICI Bank Ltd. Tata Motors Ltd. Indusind Bank Ltd. State Bank Of India ITC Ltd. HDFC Bank Ltd. Larsen & Toubro Ltd. Bharat Forge Ltd. Hindustan Petroleum Corpn. Ltd. Bosch Ltd. Housing Development Finance Corpn. Ltd. Sun Pharmaceutical Inds. Ltd.	31.30 1.93 1.36 1.35 1.32 1.20 1.14 1.09 1.04 1.03 0.94 0.93 0.89 0.87 0.83 0.81 0.79
Infosys Ltd. Reliance Industries Ltd. GAIL (India) Ltd. ICICI Bank Ltd. Tata Motors Ltd. Indusind Bank Ltd. State Bank Of India ITC Ltd. HDFC Bank Ltd. Larsen & Toubro Ltd. Bharat Forge Ltd. Hindustan Petroleum Corpn. Ltd. Bosch Ltd. Housing Development Finance Corpn. Ltd. Sun Pharmaceutical Inds. Ltd. Cipla Ltd. Divis Laboratories Ltd.	31.30 1.93 1.36 1.35 1.32 1.20 1.14 1.09 1.04 1.03 0.94 0.93 0.89 0.87 0.83 0.81 0.79 0.77
Infosys Ltd. Reliance Industries Ltd. GAIL (India) Ltd. ICICI Bank Ltd. Tata Motors Ltd. Indusind Bank Ltd. State Bank Of India ITC Ltd. HDFC Bank Ltd. Larsen & Toubro Ltd. Bharat Forge Ltd. Hindustan Petroleum Corpn. Ltd. Bosch Ltd. Housing Development Finance Corpn. Ltd. Sun Pharmaceutical Inds. Ltd. Cipla Ltd. Divis Laboratories Ltd. Maruti Suzuki India Ltd. Kotak Mahindra Bank Ltd. Cholamandalam Investment And Finance Co. Ltd.	31.30 1.93 1.36 1.35 1.32 1.20 1.14 1.09 1.04 1.03 0.94 0.93 0.89 0.87 0.83 0.81 0.79 0.77 0.75 0.75 0.66
Infosys Ltd. Reliance Industries Ltd. GAIL (India) Ltd. ICICI Bank Ltd. Tata Motors Ltd. Indusind Bank Ltd. State Bank Of India ITC Ltd. HDFC Bank Ltd. Larsen & Toubro Ltd. Bharat Forge Ltd. Hindustan Petroleum Corpn. Ltd. Bosch Ltd. Housing Development Finance Corpn. Ltd. Sun Pharmaceutical Inds. Ltd. Cipla Ltd. Divis Laboratories Ltd. Maruti Suzuki India Ltd. Kotak Mahindra Bank Ltd. Cholamandalam Investment And Finance Co. Ltd. Axis Bank Ltd.	31.30 1.93 1.36 1.35 1.32 1.20 1.14 1.09 1.04 1.03 0.94 0.93 0.89 0.87 0.83 0.81 0.79 0.77 0.75 0.75 0.66 0.59
Infosys Ltd. Reliance Industries Ltd. GAIL (India) Ltd. ICICI Bank Ltd. Tata Motors Ltd. Indusind Bank Ltd. State Bank Of India ITC Ltd. HDFC Bank Ltd. Larsen & Toubro Ltd. Bharat Forge Ltd. Hindustan Petroleum Corpn. Ltd. Bosch Ltd. Housing Development Finance Corpn. Ltd. Sun Pharmaceutical Inds. Ltd. Cipla Ltd. Divis Laboratories Ltd. Maruti Suzuki India Ltd. Kotak Mahindra Bank Ltd. Cholamandalam Investment And Finance Co. Ltd. Axis Bank Ltd. Petronet LNG Ltd.	31.30 1.93 1.36 1.35 1.32 1.20 1.14 1.09 1.04 1.03 0.94 0.93 0.89 0.87 0.83 0.81 0.79 0.77 0.75 0.75 0.66 0.59 0.59
Infosys Ltd. Reliance Industries Ltd. GAIL (India) Ltd. ICICI Bank Ltd. Tata Motors Ltd. Indusind Bank Ltd. State Bank Of India ITC Ltd. HDFC Bank Ltd. Larsen & Toubro Ltd. Bharat Forge Ltd. Hindustan Petroleum Corpn. Ltd. Bosch Ltd. Housing Development Finance Corpn. Ltd. Sun Pharmaceutical Inds. Ltd. Cipla Ltd. Divis Laboratories Ltd. Maruti Suzuki India Ltd. Kotak Mahindra Bank Ltd. Cholamandalam Investment And Finance Co. Ltd. Axis Bank Ltd.	31.30 1.93 1.36 1.35 1.32 1.20 1.14 1.09 1.04 1.03 0.94 0.93 0.89 0.87 0.83 0.81 0.79 0.77 0.75 0.75 0.66 0.59
Infosys Ltd. Reliance Industries Ltd. GAIL (India) Ltd. ICICI Bank Ltd. Tata Motors Ltd. Indusind Bank Ltd. State Bank Of India ITC Ltd. HDFC Bank Ltd. Larsen & Toubro Ltd. Bharat Forge Ltd. Hindustan Petroleum Corpn. Ltd. Bosch Ltd. Housing Development Finance Corpn. Ltd. Sun Pharmaceutical Inds. Ltd. Cipla Ltd. Divis Laboratories Ltd. Maruti Suzuki India Ltd. Kotak Mahindra Bank Ltd. Cholamandalam Investment And Finance Co. Ltd. Axis Bank Ltd. Petronet LNG Ltd.	31.30 1.93 1.36 1.35 1.32 1.20 1.14 1.09 1.04 1.03 0.94 0.93 0.89 0.87 0.83 0.81 0.79 0.75 0.75 0.66 0.59 0.59
Infosys Ltd. Reliance Industries Ltd. GAIL (India) Ltd. ICICI Bank Ltd. Tata Motors Ltd. Indusind Bank Ltd. State Bank Of India ITC Ltd. HDFC Bank Ltd. Larsen & Toubro Ltd. Bharat Forge Ltd. Hindustan Petroleum Corpn. Ltd. Bosch Ltd. Housing Development Finance Corpn. Ltd. Sun Pharmaceutical Inds. Ltd. Cipla Ltd. Divis Laboratories Ltd. Maruti Suzuki India Ltd. Kotak Mahindra Bank Ltd. Cholamandalam Investment And Finance Co. Ltd. Axis Bank Ltd. Petronet LNG Ltd. L&T Finance Holdings Ltd Zee Entertainment Enterprises Ltd. Bajaj Auto Ltd. Indian Oil Corpn. Ltd.	31.30 1.93 1.36 1.35 1.32 1.20 1.14 1.09 1.04 1.03 0.94 0.93 0.89 0.87 0.83 0.81 0.79 0.75 0.75 0.66 0.59 0.59 0.55 0.54
Infosys Ltd. Reliance Industries Ltd. GAIL (India) Ltd. ICICI Bank Ltd. Tata Motors Ltd. Indusind Bank Ltd. State Bank Of India ITC Ltd. HDFC Bank Ltd. Larsen & Toubro Ltd. Bharat Forge Ltd. Hindustan Petroleum Corpn. Ltd. Bosch Ltd. Housing Development Finance Corpn. Ltd. Sun Pharmaceutical Inds. Ltd. Cipla Ltd. Divis Laboratories Ltd. Maruti Suzuki India Ltd. Kotak Mahindra Bank Ltd. Cholamandalam Investment And Finance Co. Ltd. Axis Bank Ltd. Petronet LNG Ltd. L&T Finance Holdings Ltd Zee Entertainment Enterprises Ltd. Bajaj Auto Ltd. Indian Oil Corpn. Ltd. Glenmark Pharmaceuticals Ltd.	31.30 1.93 1.36 1.35 1.32 1.20 1.14 1.09 1.04 1.03 0.94 0.93 0.89 0.87 0.83 0.81 0.79 0.75 0.75 0.66 0.59 0.59 0.55 0.54 0.53 0.52 0.51
Infosys Ltd. Reliance Industries Ltd. GAIL (India) Ltd. ICICI Bank Ltd. Tata Motors Ltd. Indusind Bank Ltd. State Bank Of India ITC Ltd. HDFC Bank Ltd. Larsen & Toubro Ltd. Bharat Forge Ltd. Hindustan Petroleum Corpn. Ltd. Bosch Ltd. Housing Development Finance Corpn. Ltd. Sun Pharmaceutical Inds. Ltd. Cipla Ltd. Divis Laboratories Ltd. Maruti Suzuki India Ltd. Kotak Mahindra Bank Ltd. Cholamandalam Investment And Finance Co. Ltd. Axis Bank Ltd. Petronet LNG Ltd. L&T Finance Holdings Ltd Zee Entertainment Enterprises Ltd. Indian Oil Corpn. Ltd. Glenmark Pharmaceuticals Ltd. Finolex Cables	31.30 1.93 1.36 1.35 1.32 1.20 1.14 1.09 1.04 1.03 0.94 0.93 0.89 0.87 0.83 0.81 0.79 0.75 0.75 0.66 0.59 0.59 0.55 0.54 0.53 0.52 0.51 0.49
Infosys Ltd. Reliance Industries Ltd. GAIL (India) Ltd. ICICI Bank Ltd. Tata Motors Ltd. Indusind Bank Ltd. State Bank Of India ITC Ltd. HDFC Bank Ltd. Larsen & Toubro Ltd. Bharat Forge Ltd. Hindustan Petroleum Corpn. Ltd. Bosch Ltd. Housing Development Finance Corpn. Ltd. Sun Pharmaceutical Inds. Ltd. Cipla Ltd. Divis Laboratories Ltd. Maruti Suzuki India Ltd. Kotak Mahindra Bank Ltd. Cholamandalam Investment And Finance Co. Ltd. Axis Bank Ltd. Petronet LNG Ltd. L&T Finance Holdings Ltd Zee Entertainment Enterprises Ltd. Bajaj Auto Ltd. Indian Oil Corpn. Ltd. Glenmark Pharmaceuticals Ltd. Finolex Cables Federal Bank Ltd.	31.30 1.93 1.36 1.35 1.32 1.20 1.14 1.09 1.04 1.03 0.94 0.93 0.89 0.87 0.83 0.81 0.79 0.75 0.75 0.66 0.59 0.59 0.55 0.54 0.53 0.52 0.51 0.49 0.48
Infosys Ltd. Reliance Industries Ltd. GAIL (India) Ltd. ICICI Bank Ltd. Tata Motors Ltd. Indusind Bank Ltd. State Bank Of India ITC Ltd. HDFC Bank Ltd. Larsen & Toubro Ltd. Bharat Forge Ltd. Hindustan Petroleum Corpn. Ltd. Bosch Ltd. Housing Development Finance Corpn. Ltd. Sun Pharmaceutical Inds. Ltd. Cipla Ltd. Divis Laboratories Ltd. Maruti Suzuki India Ltd. Kotak Mahindra Bank Ltd. Cholamandalam Investment And Finance Co. Ltd. Axis Bank Ltd. Petronet LNG Ltd. L&T Finance Holdings Ltd Zee Entertainment Enterprises Ltd. Indian Oil Corpn. Ltd. Glenmark Pharmaceuticals Ltd. Finolex Cables	31.30 1.93 1.36 1.35 1.32 1.20 1.14 1.09 1.04 1.03 0.94 0.93 0.89 0.87 0.83 0.81 0.79 0.75 0.75 0.66 0.59 0.59 0.55 0.54 0.53 0.52 0.51 0.49
Infosys Ltd. Reliance Industries Ltd. GAIL (India) Ltd. ICICI Bank Ltd. Tata Motors Ltd. Indusind Bank Ltd. State Bank Of India ITC Ltd. HDFC Bank Ltd. Larsen & Toubro Ltd. Bharat Forge Ltd. Hindustan Petroleum Corpn. Ltd. Bosch Ltd. Housing Development Finance Corpn. Ltd. Sun Pharmaceutical Inds. Ltd. Cipla Ltd. Divis Laboratories Ltd. Maruti Suzuki India Ltd. Kotak Mahindra Bank Ltd. Cholamandalam Investment And Finance Co. Ltd. Axis Bank Ltd. Petronet LNG Ltd. L&T Finance Holdings Ltd Zee Entertainment Enterprises Ltd. Bajaj Auto Ltd. Indian Oil Corpn. Ltd. Glenmark Pharmaceuticals Ltd. Finolex Cables Federal Bank Ltd.	31.30 1.93 1.36 1.35 1.32 1.20 1.14 1.09 1.04 1.03 0.94 0.93 0.89 0.87 0.83 0.81 0.79 0.75 0.75 0.66 0.59 0.59 0.55 0.54 0.53 0.52 0.51 0.49 0.48 0.47
Infosys Ltd. Reliance Industries Ltd. GAIL (India) Ltd. ICICI Bank Ltd. Tata Motors Ltd. Indusind Bank Ltd. State Bank Of India ITC Ltd. HDFC Bank Ltd. Larsen & Toubro Ltd. Bharat Forge Ltd. Hindustan Petroleum Corpn. Ltd. Bosch Ltd. Housing Development Finance Corpn. Ltd. Sun Pharmaceutical Inds. Ltd. Cipla Ltd. Divis Laboratories Ltd. Maruti Suzuki India Ltd. Kotak Mahindra Bank Ltd. Cholamandalam Investment And Finance Co. Ltd. Axis Bank Ltd. Petronet LNG Ltd. L&T Finance Holdings Ltd Zee Entertainment Enterprises Ltd. Bajaj Auto Ltd. Indian Oil Corpn. Ltd. Glenmark Pharmaceuticals Ltd. Finolex Cables Federal Bank Ltd. Ashok Leyland Ltd. Cairn India Ltd.	31.30 1.93 1.36 1.35 1.32 1.20 1.14 1.09 1.04 1.03 0.94 0.93 0.89 0.87 0.83 0.81 0.79 0.75 0.75 0.66 0.59 0.59 0.55 0.54 0.53 0.52 0.51 0.49 0.48 0.47 0.45
Infosys Ltd. Reliance Industries Ltd. GAIL (India) Ltd. ICICI Bank Ltd. Tata Motors Ltd. Indusind Bank Ltd. State Bank Of India ITC Ltd. HDFC Bank Ltd. Larsen & Toubro Ltd. Bharat Forge Ltd. Hindustan Petroleum Corpn. Ltd. Bosch Ltd. Housing Development Finance Corpn. Ltd. Sun Pharmaceutical Inds. Ltd. Cipla Ltd. Divis Laboratories Ltd. Maruti Suzuki India Ltd. Kotak Mahindra Bank Ltd. Cholamandalam Investment And Finance Co. Ltd. Axis Bank Ltd. Petronet LNG Ltd. L&T Finance Holdings Ltd Zee Entertainment Enterprises Ltd. Bajaj Auto Ltd. Indian Oil Corpn. Ltd. Glenmark Pharmaceuticals Ltd. Finolex Cables Federal Bank Ltd. Cairn India Ltd. Tata Chemicals Ltd.	31.30 1.93 1.36 1.35 1.32 1.20 1.14 1.09 1.04 1.03 0.94 0.93 0.89 0.87 0.83 0.81 0.79 0.75 0.75 0.66 0.59 0.59 0.55 0.54 0.53 0.52 0.51 0.49 0.48 0.47 0.45 0.44

NBCC India Limited	0.33
Sun Tv Network Ltd.	0.30
Aurobindo Pharma Ltd.	0.29
Mahindra And Mahindra Financial Services Ltd.	0.28
Mahanagar Gas Ltd	0.25
Sonata Software Ltd	0.23
Tech Mahindra Ltd.	0.22
Shoppers Stop Ltd.	0.20
Grasim Industries Ltd.	0.19
Bharat Financial Inclusion Ltd	0.19
Escorts Limited	0.17
MRF Ltd.	0.16
PTC India Financial Services	0.12
6% Zee Telefilms 2022	0.04
Ratnamani Metals & Tubes Limited	0.04
MMI, Deposits, CBLO & Others	3.95
HDB Financial Services Ltd 2017	0.65
Birla Sunlife Mutual Fund	0.47
Clearing Corporation Of India Ltd. 2017	0.19
UTI Mutual Fund	0.09
SBI Mutual Fund	0.01
Cash & Cash Equivalent	2.55