Individual fund factsheet

August 2017





Index

Birla Sun Life Insurance

Market Outlook	Pg 1
Fund Management Details	Pg 4
Investment Performance	Pg 5
Liquid Plus	Pg 6
Assure Fund	Pg 7
Income Advantage Fund	Pg 8
Income Advantage Guaranteed Fund	Pg 9
Protector Fund	Pg 10
Builder Fund	Pg 11
Balancer Fund	Pg 12
Enhancer Fund	Pg 13
Creator Fund	Pg 14
Magnifier Fund	Pg 15
Maximiser Fund	Pg 16
Maximiser Guaranteed Fund	Pg 17
Super 20 Fund	Pg 18
Multiplier Fund	Pg 19
Pure Equity Fund	Pg 20
Value & Momentum Fund	Pg 21
Capped Nifty Index Fund	Pg 22
Asset Allocation Fund	Pg 23
Platinum Plus I Fund	Pg 24
Platinum Plus II Fund	Pg 25
Platinum Plus III Fund	Pg 26
Platinum Plus IV Fund	Pg 27
Platinum Premier Fund	Pg 28
Platinum Advantage Fund	Pg 29
Foresight Single Pay Fund	Pg 30
Foresight 5 Pay Fund	Pg 31
Titanium I Fund	Pg 32
Titanium II Fund	Pg 33
Titanium III Fund	Pg 34
Pension Nourish Fund	Pg 35
Pension Growth Fund	Pg 36
Pension Enrich Fund	Pg 37
Annexure	Pg 38

Market Update



Economy Review

The key events which had an impact on the markets in the month were –

1. Domestic factors -

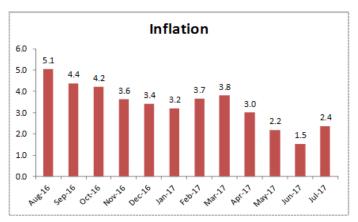
- **a. RBI** rate cut Reserve Bank of India (RBI) cut the key rates by 25 basis points earlier in the month. The medium term target to keep inflation around 4 per cent was maintained within a band of +/- 2 per cent. Growth projection was retained at 7.3 per cent by RBI.
- **b.** Slowdown in India's economic growth GDP growth of India slowed down to 5.7 per cent in the June quarter of 2017. This is the slowest growth rate recorded in the last three years. The slowdown was primarily due to the uncertainty around rollout of GST after nine months of the demonetization move.
- **c. SEBI restriction on trading of shell companies on exchanges** Securities and Exchange Board of India (SEBI) restricted trading of 331 shell companies listed on stock exchanges. This was done in order to curb black money menace in the country. Shell companies are entities that are generally used for illegal money laundering.
- d. **Rejig at Infosys** Vishal Sikka, CEO of Infosys resigned during the month blaming the continuous drumbeat of distractions for his exit.

2. Global factors –

a. Tension between US and North Korea – The rising geo-political tension between US and North Korea has rattled global equity markets including India. North Korea has reportedly tested ballistic missiles and also fired one over Japan in to sea.

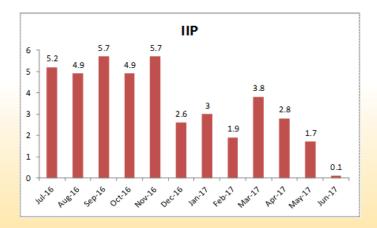
Domestic macro economic data was mixed.

Inflation continued to be low and within the comfortable range of RBI. Inflation (CPI) for July-17 was recorded at 2.4 per cent, higher than 1.5 per cent for the month of June-17 which was the lowest inflation ever recorded.



Source: Tradingeconomics.com

On the economy front, IIP for June-17 grew by 0.1 per cent compared to 1.7 per cent in May-17.



Source: Tradingeconomics.com

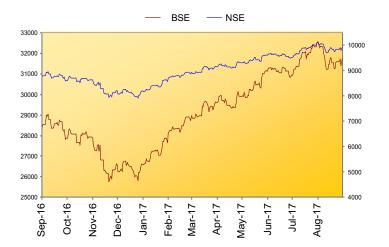
Market Update



Outlook for Equities

Sensex lost around 1.9 per cent in the month of August. FIIs turned sellers in August. They sold \$2.5bn in the month. Cumulative they are net buyers of \$6.4bn in the current year. Domestic institutions remained net buyers for the month. They bought \$2.5bn in August taking their total YTD total to \$6.5bn.

At a 17.3 multiple of FY19 earnings, markets are trading slightly higher than their 15 year average. However, looking at the overall economic activates, investors in equity funds can expect significant gains in long-term.



INDEX	31-Aug-17	31-Jul-17	% Change
Nifty	9917.90	10077.10	-1.58%
Sensex	31730.49	32514.94	-2.41%
BSE 100	10315.16	10432.76	-1.13%
Dow Jones	21948.10	21891.12	0.26%
Nikkei	19646.24	19925.18	-1.40%
Hang Seng	27970.30	27323.99	2.37%
Nasdaq	6428.66	6348.12	1.27%

Outlook for Debt

The 10 year government bond yield moved from 6.44 per cent to 6.53 per cent in the month.

We expect the 10 year G-sec yield to be in the range of 6.25 per cent to 6.5 per cent in the near term. The corporate bond yields are expected to maintain a spread of around 80 basis points on the upward side.



Key Indices	31-Aug-17	31-Jul-17	% Change
10 year G-Sec	6.53%	6.47%	0.92%
5 Year G-Sec	6.50%	6.56%	-0.92%
91 Day T Bill	6.09%	6.13%	-0.66%
364 day T-Bill	6.25%	6.24%	0.16%
Call Rates	5.85%	5.88%	-0.51%

Fund Management Details



Debt Fund	SFIN No	Fund Manager
Liquid Plus	ULIF02807/10/11BSLLIQPLUS109	Mr. Ajit Kumar PPB
Assure Fund	ULIF01008/07/05BSLIASSURE109	Mr. Ajit Kumar PPB
Income Advantage Fund	ULIF01507/08/08BSLIINCADV109	Mr. Ajit Kumar PPB
Income Advantage Guaranteed Fund	ULIF03127/08/13BSLIINADGT109	Mr. Ajit Kumar PPB

Balanced Fund	SFIN No	Fund Manager				
Dalarioca i aria	SI III III	Equity	Debt			
Protector Fund	ULIF00313/03/01BSLPROTECT109	Mr. Dhrumil Shah	Mr. Ajit Kumar PPB			
Builder Fund	ULIF00113/03/01BSLBUILDER109	Mr. Dhrumil Shah	Mr. Ajit Kumar PPB			
Balancer Fund	ULIF00931/05/05BSLBALANCE109	Mr. Sumit Poddar	Mr. Ajit Kumar PPB			
Enhancer Fund	ULIF00213/03/01BSLENHANCE109	Mr. Sameer Mistry	Mr. Ajit Kumar PPB			
Creator Fund	ULIF00704/02/04BSLCREATOR109	Mr. Dhrumil Shah	Mr. Ajit Kumar PPB			

Equity Fund	SFIN No	Fund Manager				
Equity I und	OF IN THE	Equity	Debt			
Magnifier Fund	ULIF00826/06/04BSLIIMAGNI109	Mr. Dhrumil Shah	Mr. Ajit Kumar PPB			
Maximiser Fund	ULIF01101/06/07BSLIINMAXI109	Mr. Sameer Mistry	-			
Maximiser Guaranteed Fund	ULIF03027/08/13BSLIMAXGT109	Mr. Sameer Mistry	-			
Super 20 Fund	ULIF01723/06/09BSLSUPER20109	Mr. Sameer Mistry	-			
Multiplier Fund	ULIF01217/10/07BSLINMULTI109	Mr. Dhrumil Shah	-			
Pure Equity Fund	ULIF02707/10/11BSLIPUREEQ109	Mr. Trilok Agarwal	-			
Value & Momentum Fund	ULIF02907/10/11BSLIVALUEM109	Mr. Sumit poddar	-			
Capped Nifty Index Fund	ULIF03530/10/14BSLICNFIDX109	Mr. Trilok Agarwal	-			

Asset allocation fund	SFIN No	Fund M	lanager
	Of IIV IVO	Equity	Debt
Asset Allocation Fund	ULIF03430/10/14BSLIASTALC109	Mr. Trilok Agarwal	Mr. Ajit Kumar PPB

Pension Funds	SFIN No	Fund Manager				
	Of IIV IVO	Equity	Debt			
Pension Nourish Fund	ULIF00604/03/03BSLNOURISH109	Mr. Sumit Poddar	Mr. Ajit Kumar PPB			
Pension Growth Fund	ULIF00504/03/03BSLIGROWTH109	Mr. Sumit Poddar	Mr. Ajit Kumar PPB			
Pension Enrich Fund	ULIF00404/03/03BSLIENRICH109	Mr. Dhrumil Shah	Mr. Ajit Kumar PPB			

Guaranteed NAV Funds	SFIN No	Fund Manager				
Cuaranteca NAV Tunus	Of IIV IVO	Equity	Debt			
Platinum Plus I Fund	ULIF01325/02/08BSLIIPLAT1109	Mr. Sumit Poddar	Mr. Ajit Kumar PPB			
Platinum Plus II Fund	ULIF01425/02/08BSLIIPLAT2109	Mr. Trilok Agarwal	Mr. Ajit Kumar PPB			
Platinum Plus III Fund	ULIF01628/04/09BSLIIPLAT3109	Mr. Trilok Agarwal	Mr. Ajit Kumar PPB			
Platinum Plus IV Fund	ULIF01816/09/09BSLIIPLAT4109	Mr. Trilok Agarwal	Mr. Ajit Kumar PPB			
Platinum Premier Fund	ULIF02203/02/10BSLPLATPR1109	Mr. Sumit Poddar	Mr. Ajit Kumar PPB			
Platinum Advantage Fund	ULIF02408/09/10BSLPLATADV109	Mr. Sumit Poddar	Mr. Ajit Kumar PPB			
Foresight Single Pay Fund	ULIF02610/02/11BSLFSITSP1109	Mr. Dhrumil Shah	Mr. Ajit Kumar PPB			
Foresight 5 Pay Fund	ULIF02510/02/11BSLFSIT5P1109	Mr. Dhrumil Shah	Mr. Ajit Kumar PPB			
Titanium I Fund	ULIF01911/12/09BSLITITAN1109	Mr. Sumit Poddar	Mr. Ajit Kumar PPB			
Titanium II Fund ULIF02011/12/09BSLITITAN2		Mr. Sumit Poddar	Mr. Ajit Kumar PPB			
Titanium III Fund	ULIF02111/12/09BSLITITAN3109	Mr. Sumit Poddar	Mr. Ajit Kumar PPB			

Fund Manager		No. of Funds Managed										
	Debt Fund	Balanced Fund	Equity Fund	Asset allocation fund	Guaranteed NAV Fund	Pension Fund						
Mr. Ajit Kumar PPB	4	5	1	1	11	3						
Mr. Dhrumil Shah	-	3	2	-	2	1						
Mr. Sumit Poddar	-	1	1	-	6	2						
Mr. Sameer Mistry	-	1	3	-	-	-						
Mr. Trilok Agarwal	-	-	2	1	3	-						

Performance at a glance as on 31st August 2017

4 Years

5 Years

Since Inception

13.11

11.45

10.55

10.84

9.41

8.63

CAGR



Individual Fu	ınds													F	igures in pe	rcentage (
Returns	Period	Liqu Plu		ЗМ	Assure		ure Bi		Income Advantag		TO DIVI		BM Income Advantage Guarantee		Protector	ВМ
	1 month	0.50	0	.45	0.6	61	0.4	19	0.32	2	(0.47	0	.45	0.45	0.31
Absolute	3 months	1.62	2 1	.38	2.2	28	1.9	95	2.82	2	2	2.42	2	.69	3.00	2.65
Absolute	6 months	3.22	2 2	.77	3.9	90	3.6	61	5.22	2	4	4.66	4	.81	5.90	5.55
	1 Year	6.80) 5	.57	7.4	19	6.9	96	7.17	7	-	7.59	7	.16	8.79	8.39
	2 Years	7.14	1 6	.07	8.0)4	7.5	59	9.59)	8	3.63	8	.94	10.24	9.22
	3 Years	7.42	2 6	6.52		24	7.8	39	10.4	.45 9.12		9.12	9.63		10.57	9.24
CAGR	4 Years	7.7	7 7	.10	-		8.4	10	10.2	10.28		9.40 -		-	11.47	10.20
	5 Years	7.83	3 7	.10			7.9	92	9.23		8	3.28	9.86		9.92	8.91
	Since Inception	7.72	2 7	.21	9.0)4	7.1	6	10.46		7.88				8.77	7.72
Returns	Period	Builder	ВМ	Bala	ancer	В	3M Enh		ancer	ВМ	Л	Creat	tor	ВМ	Magnifie	r BM
	1 month	0.39	0.14	0.1	10	0.0	3	-0.0		.03 -0.05		0.21		-0.39	-0.73	-1.00
	3 months	3.23	2.75	3.4	! 7	2.72		3.11		2.77 3.75		3.75		2.96	3.63	3.17
Absolute	6 months	6.62	6.20	7.0)6	6.3	7	7.2	2	6.69	١	8.63		7.98	11.29	10.04
	1 Year	10.10	8.93	9.5			9	10.	36	9.16	9.16 12.4		12.43 10.17		16.02	11.56
	2 Years	11.42	9.52	11.	.11	9.3	6	10.	93	9.50	9.50 12.3		12.38		13.47	10.32
	3 Years	11.49	9.15	10	.94	8.8	0	10.	22	8.74		11.44	1	8.48	10.61	7.21

Returns	Period	Maximiser	ВМ	Maximiser Guaranteed	Super 20	ВМ	Multiplier	ВМ	Pure Equity	Value Momentum	ВМ	Capped Nifty Index	Asset Allocation
	1 month	-1.12	-1.08	-0.77	-1.40	-2.24	2.63	-1.21	0.86	0.38	-1.08	-1.33	-0.01
Absolute	3 months	3.78	3.28	2.89	2.68	1.48	8.95	3.73	5.09	3.48	3.28	3.07	3.31
Absolute	6 months	11.70	10.49	10.95	10.41	8.85	16.18	9.33	10.97	7.60	10.48	10.64	7.88
	1 Year	15.31	11.92	12.19	13.82	9.42	23.65	16.00	15.47	21.92	11.91	11.62	12.45
	2 Years	12.90	10.53	11.62	10.83	8.03	23.15	15.49	14.70	21.00	10.53	-	-
	3 Years	10.13	7.09	9.13	8.46	4.65	23.15	15.29	14.92	16.12	7.09	-	-
CAGR	4 Years	19.53	14.71	-	16.72	12.02	34.52	25.02	23.78	27.80	14.70	-	-
	5 Years	15.03	12.21	-	14.09	10.68	24.55	17.95	20.29	19.30	12.21	-	-
	Since Inception	9.94	7.69	14.17	11.94	8.72	13.18	8.02	19.34	17.02	11.31	12.20	14.45

10.85

9.34

8.34

13.23

11.37

10.37

11.16

9.58

9.56

12.65

10.82

11.48

15.57

12.97

12.60

12.37

10.50

9.70

18.15

14.98

13.53

14.08

11.82

12.70

Fund Name			SFIN					
Tuliu Name	Weightage	Index	Weightage	Index	Weightage	Index	OI IIV	
Liquid Plus	-	-	-	-	100%	Crisil Liquid Fund Index	ULIF02807/10/11BSLLIQPLUS109	
Assure	-	-	100%	Crisil Short Term Bond Fund Index	-	-	ULIF01008/07/05BSLIASSURE109	
Income Advantage	-	-	80%	Crisil Composite Bond Fund Index	20%	Crisil Liquid Fund Index	ULIF01507/08/08BSLIINCADV109	
Income Advantage Guaranteed	-	-	-	-	-	-	ULIF03127/08/13BSLIINADGT109	
Protector	10%	BSE 100	80%	Crisil Composite Bond Fund Index	10%	Crisil Liquid Fund Index	ULIF00313/03/01BSLPROTECT109	
Builder	20%	BSE 100	70%	Crisil Composite Bond Fund Index	10%	Crisil Liquid Fund Index	ULIF00113/03/01BSLBUILDER109	
Balancer	25%	BSE 100	65%	Crisil Composite Bond Fund Index	10%	Crisil Liquid Fund Index	ULIF00931/05/05BSLBALANCE109	
Enhancer	30%	BSE 100	60%	Crisil Composite Bond Fund Index	10%	Crisil Liquid Fund Index	ULIF00213/03/01BSLENHANCE109	
Creator	50%	BSE 100	40%	Crisil Composite Bond Fund Index	10%	Crisil Liquid Fund Index	ULIF00704/02/04BSLCREATOR109	
Magnifier	85%	BSE 100	-	-	15%	Crisil Liquid Fund Index	ULIF00826/06/04BSLIIMAGNI109	
Maximiser	90%	BSE 100	-	-	10%	Crisil Liquid Fund Index	ULIF01101/06/07BSLIINMAXI109	
Maximiser Guaranteed	-	-	-	-	-	-	ULIF03027/08/13BSLIMAXGT109	
Super 20	90%	BSE Sensex	-	-	10%	Crisil Liquid Fund Index	ULIF01723/06/09BSLSUPER20109	
Multiplier	90%	Nifty Free Float Midcap 100	-	-	10%	Crisil Liquid Fund Index	ULIF01217/10/07BSLINMULTI109	
Pure Equity	-	-	-	-	-	-	ULIF02707/10/11BSLIPUREEQ109	
Value & Momentum	90%	BSE 100	-	-	10%	Crisil Liquid Fund Index	ULIF02907/10/11BSLIVALUEM109	
Asset Allocation	-	-	-	-	-	-	ULIF03430/10/14BSLIASTALC109	
Capped Nifty Index	-	-	-	-	-	-	ULIF03530/10/14BSLICNFIDX109	

Disclaimer:
This document is issued by BSLI. While all reasonable care has been taken in preparing this document, no responsibility or liability is accepted for errors of fact or for any opinion expressed herein. This document is for information purposes only. It does not constitute any offer, recommendation or solicitation to any person to enter into any transaction or adopt any investment strategy, nor does it constitute any prediction of likely future movements in NAVs. Past performance is not necessarily indicative of future performance. We have reviewed the report, and in so far as it includes current or historical information, it is believed to be reliable though its accuracy or completeness cannot be guaranteed. Neither Birla Sun Life Insurance Company Limited, nor any person connected with it, accepts any liability arising from the use of this document. You are advised to make your own independent judgment with respect to any matter contained herein. The investment risk in investment portfolio is borne by the policyholder. The name of the funds do not in any way indicate their quality, future prospects or returns. The premium paid in unit linked life insurance policies are subject to investment risk associated with eapital markets and the unit price of the units may go up or down based on the performance of investment fund and factors influencing the capital market and the policyholder is responsible for his/her decisions Insurance is the subject matter of solicitation.

BEWARE OF SPURIOUS PHONE CALLS AND FICTITIOUS/FRAUDULENT OFFERS: IRDA clarifies to public that IRDA or its officials do not involve inactivities like sale of any kind of insurance or financial products nor invest premiums. IRDA does not announce any bonus. Public receiving such phone calls are requested to lodge a police complaint along with details of phone call, number.

Performance at a glance as on 31st August 2017



Guaranteed Nav Funds Figures in percentage (%						
Returns	Period	Platinum Plus	Platinum Plus II	Platinum Plus III	Platinum Plus IV	Platinum Premier
	1 month	-0.25	-0.41	-0.39	-0.37	-0.32
Absolute	3 months	2.42	2.41	2.50	2.58	2.55
Absolute	6 months	6.35	6.43	6.53	6.59	6.67
	1 Year	9.07	9.20	9.27	9.22	9.13
	2 Years	8.47	8.38	8.49	8.47	8.13
	3 Years	7.89	7.76	7.55	7.42	7.18
CAGR	4 Years	14.13	14.63	14.62	14.84	14.91
	5 Years	11.76	12.09	12.26	12.27	12.45
	Since Inception	7.24	12.06	9.62	8.48	8.86

Returns	Period	Platinum Advantage	Foresight - Single Pay	Foresight - 5 Pay	Titanium I	Titanium II	Titanium III
	1 month	-0.32	-0.41	-0.34	-0.68	-0.73	-0.76
Absolute	3 months	2.74	2.83	2.71	2.65	2.71	2.82
Absolute	6 months	7.38	8.12	7.28	7.58	7.87	8.37
	1 Year	9.60	10.36	9.66	9.78	9.75	10.30
	2 Years	8.65	9.40	9.14	9.14	9.18	10.01
	3 Years	7.31	7.10	7.77	8.21	8.10	8.52
CAGR	4 Years	15.97	15.20	13.26	14.97	14.81	13.73
	5 Years	13.40	13.17	11.35	12.73	12.55	11.76
	Since Inception	7.83	9.42	7.99	9.07	9.00	7.78

Figures in percentage (%) **Pension Funds**

Returns	Period	Pension - Nourish	ВМ	Pension Growth	BM	Pension - Enrich	ВМ
	1 month	0.32	0.31	0.03	0.14	0.35	-0.13
Absolute	3 months	3.20	2.65	3.58	2.75	3.73	2.82
Absolute	6 months	5.89	5.55	6.90	6.20	8.07	7.01
	1 Year		8.39	10.03	8.93	11.98	9.42
	2 Years		9.22	11.35	9.52	12.92	9.63
	3 Years	10.62	9.24	11.20	9.15	12.25	8.68
CAGR	4 Years	11.39	10.20	12.87	10.84	14.99	11.47
	5 Years	9.83	8.91	11.18	9.41	12.43	9.82
	Since Inception	8.62	7.70	10.49	8.81	11.99	10.23

Fund Name			SFIN				
T dila ivallie	Weightage	Index	Weightage	Index	Weightage	Index	OI IIV
Platinum Plus I	-	-	-	-	-	-	ULIF01325/02/08BSLIIPLAT1109
Platinum Plus II	-	-	-	-	-	-	ULIF01425/02/08BSLIIPLAT2109
Platinum Plus III	-	-	-	-	-	-	ULIF01628/04/09BSLIIPLAT3109
Platinum Plus IV	-	-	-	-	-	-	ULIF01816/09/09BSLIIPLAT4109
Platinum Premier	-	-	-	-	-	-	ULIF02203/02/10BSLPLATPR1109
Platinum Advantage	-	-	-	-	-	-	ULIF02408/09/10BSLPLATADV109
Foresight - Single Pay	-	-	-	-	-	-	ULIF02610/02/11BSLFSITSP1109
Foresight - 5 Pay	-	-	-	-	-	-	ULIF02510/02/11BSLFSIT5P1109
Titanium I	-	-	-	-	-	-	ULIF01911/12/09BSLITITAN1109
Titanium II	-	-	-	-	-	-	ULIF02011/12/09BSLITITAN2109
Titanium III	-	-	-	-	-	-	ULIF02111/12/09BSLITITAN3109
Pension Nourish	10%	BSE 100	80%	Crisil Composite Bond Fund Index	10%	Crisil Liquid Fund Index	ULIF00604/03/03BSLNOURISH109
Pension Growth	20%	BSE 100	70%	Crisil Composite Bond Fund Index	10%	Crisil Liquid Fund Index	ULIF00504/03/03BSLIGROWTH109
Pension Enrich	35%	BSE 100	55%	Crisil Composite Bond Fund Index	10%	Crisil Liquid Fund Index	ULIF00404/03/03BSLIENRICH109

Disclaimer:

This document is issued by BSLI. While all reasonable care has been taken in preparing this document, no responsibility or liability is accepted for errors of fact or for any opinion expressed herein. This document is for information purposes only. It does not constitute any offer, recommendation or solicitation to any person to enter into any transaction or adopt any investment strategy, nor does it constitute any prediction of likely future movements in NAVs. Past performance is not necessarily indicative of future performance. We have reviewed the report, and in so far as it includes current or historical information, it is believed to be reliable though its accuracy or completeness cannot be guaranteed. Neither Birla Sun Life Insurance Company Limited, nor any person connected with it, accepts any liability arising from the use of this document. You are advised to make your own independent judgment with respect to any matter contained herein. The investment risk in investment portfolio is borne by the policyholder. The name of the funds do not in any way indicate their quality, future prospects or returns. The premium paid in unit linked life insurance policies are subject to investment risk associated with capital markets and the unit price of the units may go up or down based on the performance of investment fund and factors influencing the capital market and the policyholder is responsible for his/her decisions Insurance is the subject matter of solicitation.

BEWARE OF SPURIOUS PHONE CALLS AND FICTITIOUS/FRAUDULENT OFFERS: IRDA clarifies to public that IRDA or its officials do not involve inactivities like sale of any kind of insurance or financial products nor invest premiums. IRDA does not announce any bonus. Public receiving such phone calls are requested to lodge a police complaint along with details of phone call, number.

Liquid Plus

SFIN No.ULIF02807/10/11BSLLIQPLUS109



About The Fund Date of Inception: 09-Mar-12

OBJECTIVE: To provide superior risk-adjusted returns with low volatility at a high level of safety and liquidity through investments in high quality short term fixed income instruments – upto one year maturity.

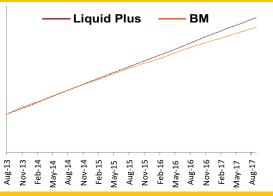
STRATEGY: Fund will invest in high quality short-term fixed income instruments – upto one year maturity. The endeavour will be to optimize returns while providing liquidity and safety with very low risk profile.

NAV as on 31st August 2017: ₹ 15.0322

BENCHMARK: Crisil Liquid Fund Index

Asset held as on 31st August 2017: ₹ 108.63 Cr

FUND MANAGER: Mr. Ajit Kumar PPB



SECURITIES

GOVERNMENT SECURITIES

Government Of India 2017

CORPORATE DEBT

9.43% Indian Railway Finance Corpn. Ltd. 2018
National Bank For Agri. And Rural Development 2018
8.95% Power Finance Corpn. Ltd. 2018
7.45% Tata Industries Ltd 2018
9.4% Vedanta Limited 2022
9.3% Indiabulls Housing Finance Ltd 2018
8.35% Petronet LNG Ltd. 2018
7.93% Power Grid Corpn. Of India Ltd. 2018
8.9% Steel Authority Of India Ltd. 2019
8.6% LIC Housing Finance Ltd. 2018
Other Corporate Debt

MMI, Deposits, CBLO & Others

Holding

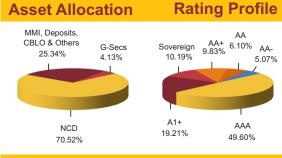
4.13%

4.13%

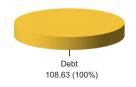
70.52%

9.39% 7.48% 7.35% 6.45% 5.54% 4.67% 4.64% 4.64% 4.60% 3.54% 12.23%

25.34%



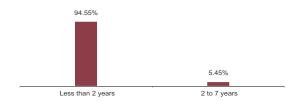
AUM (in Cr)



Maturity (in years)	0.60
Viold to Moturity	0.000/
Yield to Maturity	6.88%

Modified Duration 0.43

Maturity Profile



Fund Update:

The average maturity of the fund has remain constant at $0.60\,\mathrm{years}$ on a MOM basis.

Liquid plus fund continues to be predominantly invested in highest rated fixed income instruments.

Assure Fund

SFIN No.ULIF01008/07/05BSLIASSURE109



Date of Inception: 12-Sep-05

About The Fund

OBJECTIVE: To provide capital conservation at a high level of safety and liquidity through judicious investments in high quality short-term debt. STRATEGY: To generate better return with low level of risk through investment into fixed interest securities having short-term maturity profile.

Holding

80.88%

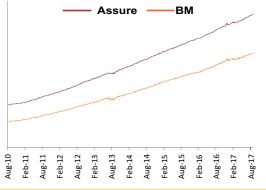
19.12%

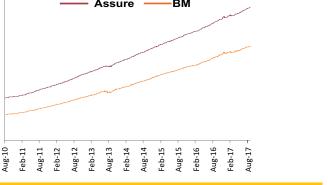
NAV as on 31st August 2017: ₹ 28.2025

BENCHMARK: Crisil Short Term Bond Fund Index

Asset held as on 31st August 2017: ₹ 173.98 Cr

FUND MANAGER: Mr. Ajit Kumar PPB





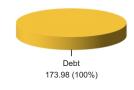
Asset Allocation Rating Profile MMI, Deposits, AA A1+ 2.81% _{A+} CBLO & Others 14.46% 7.17% 19.21% 1.70% AAA NCD 73.86% 80.88%

SECURITIES CORPORATE DEBT

MMI, Deposits, CBLO & Others

7.9% Nirma Ltd. 2020 5.80% 7.48% Gruh Finance Ltd. 2019 5.79% 7.55% Tube Investments Of India Ltd. 2020 5.77% 9.81% Power Finance Corpn. Ltd. 2018 5.51% 8.12% ONGC Mangalore Petrochemicals Limited 2019 3.51% 8.3% GAIL (India) Ltd. 2022 3.01% 8.4% Larsen & Toubro Ltd. 2020 2.99% 8.37% Rural Electrification Corpn. Ltd. 2020 2.98% 8.4% Power Grid Corpn. Of India Ltd. 2020 2.98% 8.5% NHPC Ltd. 2019 2.96% Other Corporate Debt 39.59%





Maturity (in years)

2.16

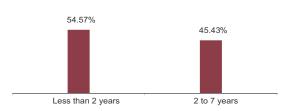
Yield to Maturity

7.18%

Modified Duration

1.72

Maturity Profile



Fund Update:

The average maturity of the fund has slightly increased to 2.16 years from 2.10 years on a MOM

Assure fund continues to be predominantly invested in highest rated fixed income instruments.

Income Advantage Fund

SFIN No.ULIF01507/08/08BSLIINCADV109



Date of Inception: 22-Aug-08 **About The Fund**

OBJECTIVE: To provide capital preservation and regular income, at a high level of safety over a medium term horizon by investing in high quality debt instruments.

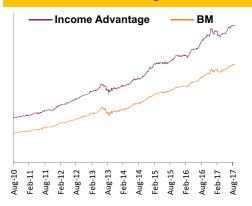
STRATEGY: To actively manage the fund by building a portfolio of fixed income instruments with medium term duration. The fund will invest in government securities, high rated corporate bonds, high quality money market instruments and other fixed income securities. The quality of the assets purchased would aim to minimize the credit risk and liquidity risk of the portfolio. The fund will maintain reasonable level of liquidity.

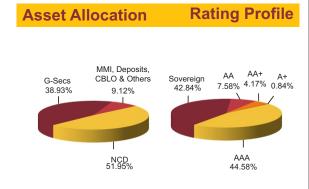
NAV as on 31st August 2017: ₹ 24.5554

BENCHMARK: Crisil Composite Bond Fund Index & Crisil Liquid Fund Index

Asset held as on 31st August 2017: ₹ 675.62 Cr

FUND MANAGER: Mr. Ajit Kumar PPB





AUM (in Cr)

9.75

7.34%

5.88

62.87%

7 years & above

SECURITIES GOVERNMENT SECURITIES 6.79% Government Of India 2029 7.61% Government Of India 2030 6.97% Government Of India 2026 8.17% Government Of India 2044 8.21% State Government Of Rajasthan 2026 6.57% Government Of India 2033 8.13% Government Of India 2045 6.79% Government Of India 2027 6.62% Government Of India 2051 8.83% Government Of India 2041 Other Government Securities

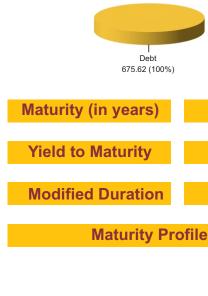
38.93%
8.84%
5.44%
5.27%
4.61%
3.90%
3.58%
2.13%
1.51%
1.38%
0.87%
1.40%
51.95%

2.32% 2.28%

2.26% 2.20%

1.73% 1.60% 1.57% 1.55% 1.55%

Holding



CORPORATE DEBT
8.05% NTPC Ltd. 2026
8.25% Tata Sons Ltd. 2022
8.85% Tata Capital Financial Services Limited 2019
7.2% Power Grid Corpn. Of India Ltd. 2027
8.12% ONGC Mangalore Petrochemicals Limited 2019
9.6% Hindalco Industries Ltd. 2022
8.45% Housing Development Finance Corpn. Ltd. 2026
8.72% Kotak Mahindra Bank Ltd. 2022
8.2% Power Grid Corpn. Of India Ltd. 2025
8.75% Housing Development Finance Corpn. Ltd. 2021
Other Corporate Debt
MMI. Deposits. CBLO & Others

Modified Du	ration
Mat	urity P
13.69%	23.44%
10.007,0	
Less than 2 years	2 to 7 yea
Fund Undate:	

33.33% 9.12%

1.54%

rund Update:

Exposure to G-secs has decreased to 38.93% from 41.75% and MMI has slightly decreased to 9.12% from 9.24% on a MOM basis.

Income Advantage fund continues to be predominantly invested in highest rated fixed income instruments.

Income Advantage Guaranteed Fund

SFIN No.ULIF03127/08/13BSLIINADGT109



About The Fund Date of Inception: 01-Jan-14

OBJECTIVE: To provide capital preservation and regular income, at a high level of safety over a medium term horizon by investing in high quality debt instruments.

STRATEGY: To actively manage the fund by building a portfolio of fixed income instruments with medium term duration. The fund will invest in government securities, high rated corporate bonds, high quality money market instruments and other fixed income securities. The quality of the assets purchased would aim to minimize the credit risk and liquidity risk of the portfolio. The fund will maintain reasonable level of liquidity.

7.71%

4.38%

3.91% 3.51% 3.50% 2.73%

1.66% 1.65% 0.83%

64.05% 3.95% 3.79% 3.76% 3.75% 3.74%

> 3.16% 3.11% 3.05% 2.35% 2.29% 31.10%

6.06%

NAV as on 31st August 2017: ₹ 14.1168

Asset held as on 31st August 2017: ₹ 134.19 Cr

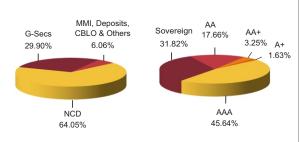
SECURITIES Holding
GOVERNMENT SECURITIES 29.90%

7.35%	Government Of India	2024
8.17%	Government Of India	2044
7.61%	Government Of India	2030
7.59%	Government Of India	2029
8.83%	Government Of India	2041
8.79%	Government Of India	2021
8.6% (Government Of India 2	2028
8.13%	Government Of India	2045

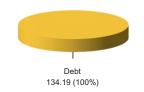
8.3% Government Of India 2040
CORPORATE DEBT
8.12% Export Import Bank Of India 2031
7.89% Can Fin Homes Ltd. 2022
8.5% Repco Home Finance Ltd 2019
7.63% PNB Housing Finance Limited 2020
7.55% Tube Investments Of India Ltd. 2020
8.14% Nuclear Power Corpn. Of India Ltd. 2026
8.13% Power Grid Corpn. Of India Ltd. 2022
9.2% Cholamandalam Investment And Finance Co. Ltd. 2019
8.72% Kotak Mahindra Bank Ltd. 2022
9.13% Cholamandalam Investment And Finance Co. Ltd. 2019
Other Corporate Debt

FUND MANAGER: Mr. Ajit Kumar PPB





AUM (in Cr)

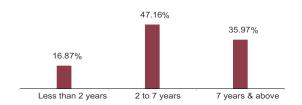


Maturity (in years)	8.02

Yield to Maturity 8.18%

Modified Duration 4.82

Maturity Profile



Fund Update:

Exposure to G-secs has decreased to 29.90% from 30.81% and MMI has increased to 6.06% from 4.82% on a MOM basis.

Income Advantage Guaranteed fund continues to be predominantly invested in highest rated fixed income instruments.



About The Fund

Date of Inception: 22-Mar-01

OBJECTIVE: To generate consistent returns through active management of a fixed income portfolio and focus on creating a long-term equity portfolio, which will enhance the yield of the composite portfolio with minimum risk appetite.

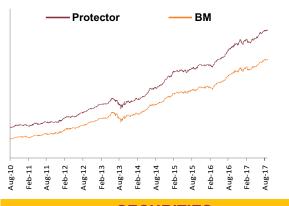
STRATEGY: To invest in fixed income securities with marginal exposure to equity up to 10% at low level of risk. This investment fund is suitable for those who want to preserve their capital and earn a steady return on investment through higher exposure to debt securities.

NAV as on 31st August 2017: ₹ 39.8513

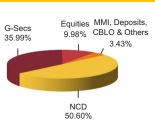
BENCHMARK: BSE 100, Crisil Composite Bond Fund Index & Crisil Liquid Fund Index

Asset held as on 31st August 2017: ₹ 405.75 Cr

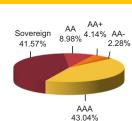
FUND MANAGER: Mr. Dhrumil Shah (Equity), Mr. Ajit Kumar PPB (Debt)



AUM (in Cr) Equity 40.49 (10%) Debt 365.26 (90%)



Asset Allocation



Rating Profile


SECURITIES

GOVERNMENT SECURITIES 35.99%

7.88%	Government Of India	2030
7.59%	Government Of India	2029
7.59%	Government Of India	2026
9.23%	Government Of India	2043
8.28%	Government Of India	2027
8.24%	Government Of India	2027
8.33%	Government Of India	2026
7.95%	Government Of India	2032
8.3% (Government Of India 2	2042

8.6% Government Of India 2028

Other Government Securities



Holding



CORPORATE DEBT

50.00%	
3.43%	
2.69%	
2.31%	
1.97%	
1.78%	
1.56%	
1.39%	
1.33%	
1.33%	
1.33%	
31.48%	

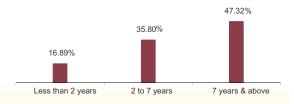


EQUITY

9.98% 0.56% 0.50% 0.45% 0.42% 0.41% 0.40%

0.36% 0.29% 0.23% 0.21% 6.16% 3.43%

Maturity Profile



Fund Update:

Exposure to G-secs has decreased to 35.99% from 37.04% and MMI has slightly increased to 3.43% from 3.26% on a MOM basis

Protector fund continues to be predominantly invested in highest rated fixed income instruments.

MMI, Deposits, CBLO & Others



Rating Profile

About The Fund

Date of Inception: 22-Mar-01

OBJECTIVE: To build capital and generate better returns at moderate level of risk, over a medium or long-term period through a balance of investments in equity and debt.

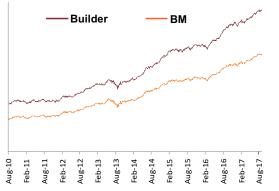
STRATEGY: To generate better returns with moderate level of risk through active management of a fixed income portfolio and focus on creating a long-term equity portfolio, which will enhance the yield of the composite portfolio with low level of risk appetite.

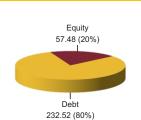
NAV as on 31st August 2017: ₹ 52.0958 BENCHMARK: BSE 100, Crisil Composite Bond Fund Index & Crisil Liquid Fund Index

Asset held as on 31st August 2017: ₹ 289.99 Cr

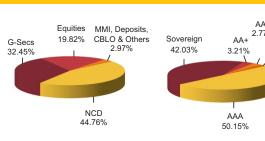
FUND MANAGER: Mr. Dhrumil Shah (Equity), Mr. Ajit Kumar PPB (Debt)

Asset Allocation





AUM (in Cr)

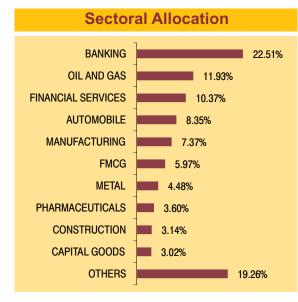


سر				سمسم	<i>بسر</i> بہر	~~~~~~~~~~~~~~~~~~~~~~~~~~~~~~~~~~~~~~		, which was							
Aug-10	Feb-11	Aug-11	Feb-12	Aug-12	Feb-13	Aug-13	Feb-14	Aug-14	Feb-15	Aug-15	Feb-16	Aug-16	Feb-17	Aug-17	
SECURITIES															
			0	21/		146	B // F	- NI	т (_	CI.	ıDı	77.1	EC	

GOVERNMENT SECURITIES

Holdina

32.45%
6.12%
5.42%
4.91%
3.83%
3.69%
2.96%
1.68%
1.58%
1.25%
0.92%
0.10%



8.28% Government Of India 2027
7.59% Government Of India 2026
6.97% Government Of India 2026
8.17% Government Of India 2044
7.88% Government Of India 2030
8.32% Government Of India 2032
8.79% Government Of India 2021
7.95% Government Of India 2032
8.3% Government Of India 2040
8.08% Government Of India 2022
Other Government Securities
CORPORATE DEBT
CORPORATE DEBT

8.76% HDB Financial Services Ltd 2017

9.81% Power Finance Corpn. Ltd. 2018 8.5% Indian Railway Finance Corpn. Ltd. 2020

9.25% Power Grid Corpn. Of India Ltd. 2027

8.65% Rural Electrification Corpn. Ltd. 2019





2.84%	
1.91%	
1.85%	

5%	Yield to	Maturity
3%		

		-	
7	4	00	/

8.5% NHPC Ltd. 2022 8.12% Export Import Bank Of India 2031 Tata Motors Finance Ltd. 2019

8.85% Axis Bank Ltd. 2024

1.83 1.83% 1.78%

Modified Duration 4.82

8.65% India Infradebt Ltd 2020 Other Corporate Debt

21.62% 19.82%

1.78%

		52.62%
24.79%	22.59%	
Less than 2 years	2 to 7 years	7 years & above

Maturity Profile

EQUITY

Housing Development Finance Corpn. Ltd.

ITC Ltd. Maruti Suzuki India Ltd. Indusind Bank Ltd.

HDFC Bank Ltd. Reliance Industries Ltd.

ICICI Bank Ltd. Kotak Mahindra Bank Ltd.

Infosys Ltd. Federal Bank Ltd.

Other Equity

MMI, Deposits, CBLO & Others

1.11%

0.99% 0.87% 0.84% 0.81% 0.79% 0.71% 0.58% 0.56% 0.43% 12.12%

Fund Update:

Maturity (in years)

Exposure to NCD has slightly decreased to 44.76% from 44.83% and MMI has decreased to 2.97% from 3.13% on a MOM basis.

Builder fund continues to be predominantly invested in highest rated fixed income instruments.

2.97%

Balancer Fund

SFIN No.ULIF00931/05/05BSLBALANCE109



Date of Inception: 18-Jul-05 **About The Fund**

OBJECTIVE: The objective of this investment fund is to achieve value creation of the policyholder at an average risk level over medium to longterm period.

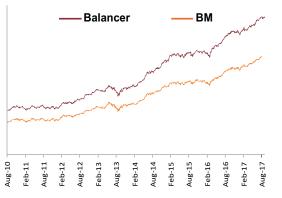
STRATEGY: The strategy is to invest predominantly in debt securities with an additional exposure to equity, maintaining medium term duration profile of the portfolio.

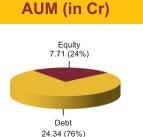
NAV as on 31st August 2017: ₹ 33.0950

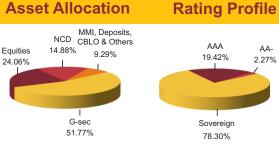
BENCHMARK: BSE 100, Crisil Composite Bond Fund Index & Crisil Liquid Fund Index

Asset held as on 31st August 2017: ₹ 32.05 Cr

FUND MANAGER: Mr. Sumit Poddar (Equity), Mr. Ajit Kumar (Debt)







SECURITIES

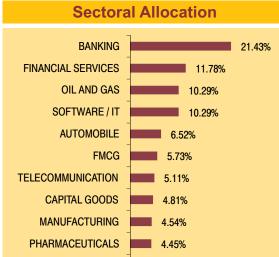
GOVERNMENT SECURITIES

8.17% Government Of India 2044
8.33% Government Of India 2026
8.97% Government Of India 2030
8.2% Government Of India 2022
8.6% Government Of India 2028
7.95% Government Of India 2032
5.64% Government Of India 2019
8.32% Government Of India 2032
8.3% Government Of India 2042
8.79% Government Of India 2021
Other Government Securities



51 77%

31.777
8.48%
6.81%
6.31%
5.64%
5.22%
3.02%
2.94%
2.07%
1.75%
1.69%
7.84%
14.88%
4.18%



CORPORATE DEBT

9% Export Import Bank Of India 2019
9.39% Power Finance Corpn. Ltd. 2019
9.47% Power Grid Corpn. Of India Ltd. 2022
9.35% Power Grid Corpn. Of India Ltd. 2021
8.9% Steel Authority Of India Ltd. 2019
10.85% Rural Electrification Corpn. Ltd. 2018
9.36% Power Finance Corpn. Ltd. 2021

Maturity (in years)



OTHERS



15.04%



Modified Duration

5.77

Equity



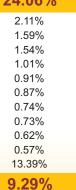
Other Equity

MMI, Deposits, CBLO & Others

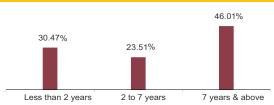
24.06% 2.11%

3.26% 2.56% 1.69%

1.56% 0.97% 0.67%



Maturity Profile



Fund Update:

Exposure to equities has increased to 24.06% from 23.62% and MMI has increased to 9.29% from 8.68% on a MOM basis.

Balancer fund continues to be predominantly invested in highest rated fixed income instruments.



Date of Inception: 22-Mar-01 **About The Fund**

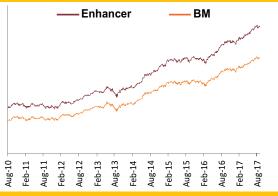
OBJECTIVE: To grow capital through enhanced returns over a medium to long-term period through investments in equity and debt instruments, thereby providing a good balance between risk and return. It is suitable for individuals seeking, higher returns with a balanced equity-debt exposure.

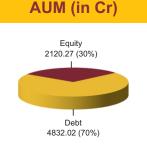
STRATEGY: To earn capital appreciation by maintaining a diversified equity portfolio and seek to earn regular returns on the fixed income portfolio by active management resulting in wealth creation for policy owners.

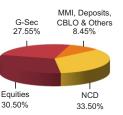
NAV as on 31st August 2017: ₹ 59.7849

BENCHMARK: BSE 100, Crisil Composite Bond Fund Index & Crisil Liquid Fund Index


Asset held as on 31st August 2017: ₹ 6952.30 Cr FUND MANAGER: Mr. Sameer Mistry (Equity), Mr. Ajit Kumar PPB (Debt)







Asset Allocation



8.78

SECURITIES

GOVERNMENT SECURITIES

9.23%	Government Of India	2043
8.6%	Government Of India 2	2028
8.83%	Government Of India	2023
9.2% (Government Of India 2	2030
8.17%	Government Of India	2044
6.97%	Government Of India	2026
7.88%	Government Of India	2030
7.95%	Government Of India	2032
6 70%	Covernment Of India	2020

6.79% Government Of India 2029 8.26% Government Of India 2027

Other Government Securities

CORPORATE DEBT

2% Tata Steel Ltd. 2022
10.75% Reliance Industries Ltd. 2018
9.05% State Bank Of India 2020
7.23% Power Finance Corpn. Ltd. 2027
9.1% State Bank Of Mysore 2019
8.55% Indian Railway Finance Corpn. Ltd. 2019
7.5% Apollo Tyres Ltd. 2023
10.85% Punjab National Bank 2023
9.02% Rural Electrification Corpn. Ltd. 2022
9.02% Tata Motors Ltd. 2021

Other Corporate Debt	
	_

Equity
HDFC Bank Ltd.
Reliance Industries Ltd.
ITC Ltd.
Housing Development Finance Corpn. Ltd.
Infosys Ltd.
Maruti Suzuki India Ltd.
ICICI Bank Ltd.
Larsen & Toubro Ltd.
Mahindra And Mahindra Ltd.
Lakshmi Vilas Bank Ltd.
Other Equity

MMI, Deposits, CBLO & Others

Holding

27.55%
3.41%
2.99%
1.89%
1.57%
1.54%
1.36%
1.31%
1.28%
1.15%
1.01%
10.06%

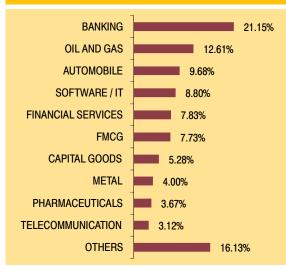
33.50% 1.03% 0.82% 0.71%

0.57% 0.45% 0.43% 0.43% 0.40% 0.39% 0.38%

27.89%

30.50% 2.37% 1.97% 1.79% 1.64% 1.51% 1.44% 1.21% 1.06% 0.94% 0.61% 15.95% 8.45%

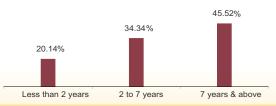
Sectoral Allocation



Maturity (in years) Yield to Maturity 7.18%

Modified Duration 5.33

Maturity Profile



Fund Update:

Exposure to equities has decreased to 30.50% from 31.00% and MMI has decreased to 8.45% from 9.11% on a MOM basis.

Enhancer fund continues to be predominantly invested in highest rated fixed income instruments.

Creator Fund

Other Equity

MMI, Deposits, CBLO & Others

SFIN No.ULIF00704/02/04BSLCREATOR109

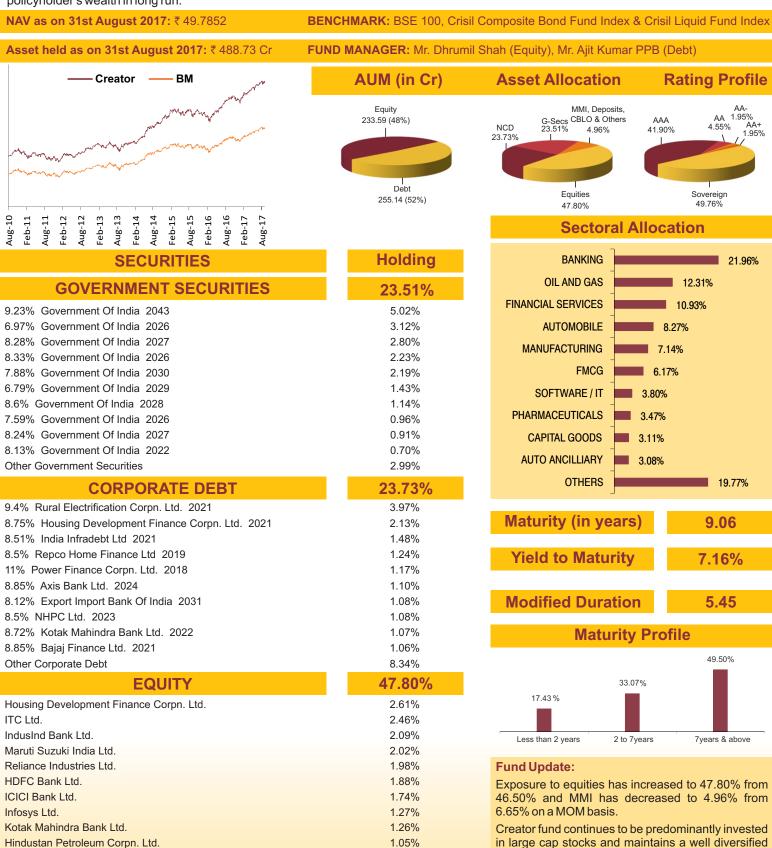


portfolio with investments made across various

About The Fund Date of Inception: 23-Feb-04

OBJECTIVE: To achieve optimum balance between growth and stability to provide long-term capital appreciation with balanced level of risk by investing in fixed income securities and high quality security. This fund option is for those who are willing to take average to high level of risk to earn attractive returns over a long period of time.

STRATEGY: To invest into fixed income securities & maintaining diversified equity portfolio along with active fund management of the policyholder's wealth in long run.



29.43%

<mark>4.96%</mark> 14 sectors.

SFIN No.ULIF00826/06/04BSLIIMAGNI109



About The Fund Date of Inception: 12-Aug-04

OBJECTIVE: To maximize wealth by actively managing a diversified equity portfolio.

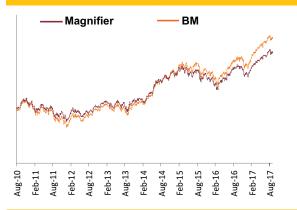
STRATEGY: To invest in high quality equity security to provide long-term capital appreciation with high level of risk. This fund is suitable for those who want to have wealth maximization over long-term period with equity market dynamics.

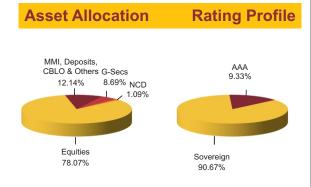
NAV as on 31st August 2017: ₹ 52.4646

BENCHMARK: BSE 100 & Crisil Liquid Fund Index

Asset held as on 31st August 2017: ₹ 1079.82 Cr

FUND MANAGER: Mr. Dhrumil Shah (Equity), Mr. Ajit Kumar PPB (Debt)





SECURITIES GOVERNMENT SECURITIES

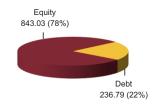
Government Of India 2018
Government Of India 2018
Government Of India 2018
Government Of India 2018
Government Of India 2017

8.24% Government Of India 2018

Holding

8.69% 3.95% 2.27% 1.34% 0.62% 0.46% 0.05%





CORPORATE DEBT

8.58% Housing Development Finance Corpn. Ltd. 2018
9.43% Indian Railway Finance Corpn. Ltd. 2018
National Bank For Agri. And Rural Development 2018
9.5% Housing Development Finance Corpn. Ltd. 2017
9.81% Power Finance Corpn. Ltd. 2018
11% Power Finance Corpn. Ltd. 2018
9.1% HDFC Bank Ltd. 2022

1.09%

0.47% 0.19% 0.15% 0.13% 0.10% 0.05% 0.01%

78.07%

5.93%

5.07%

4.63%

4.21%

3.86%

3.81%

2.74%

2.68%

2.40%

12.14%

Sectoral Allocation



EQUITY

MMI, Deposits, CBLO & Others

HDFC Bank Ltd.
Reliance Industries Ltd.
ITC Ltd.
Housing Development Finance Corpn. Ltd.
Infosys Ltd.
Maruti Suzuki India Ltd.
Larsen & Toubro Ltd.
ICICI Bank Ltd.
Mahindra And Mahindra Ltd.
Bharti Airtel Ltd.
Other Equity

1.50% 41.25%

Fund Update:

Exposure to equities has slightly decreased to 78.07% from 78.71% and MMI has decreased to 12.14% from 13.62% a MOM basis.

Magnifier fund continues to be predominantly invested in large cap stocks and maintains a well diversified portfolio with investments made across various sectors.

Modified Duration of the Fund is 0.05.



Date of Inception: 12-Jun-07 **About The Fund**

OBJECTIVE: To provide long term capital appreciation by actively managing a well-diversified equity portfolio of fundamentally strong blue chip companies. Further, the fund seeks to provide a cushion against the sudden volatility in the equities through some investments in shortterm money market instruments.

STRATEGY: To build and actively manage a well-diversified equity portfolio of value and growth driven stocks by following a research focused investment approach. While appreciating the high risk associated with equities, the fund would attempt to maximize the risk-return pay off for the long-term advantage of the policyholders. The fund will also explore the option of having exposure to quality mid cap stocks. The non-equity portion of the fund will be invested in good rated (P1/A1 & above) money market instruments and fixed deposits. The fund will also maintain a reasonable level of liquidity.

NAV as on 31st August 2017: ₹ 26.3697

BENCHMARK: BSE 100 & Crisil Liquid Fund Index

FUND MANAGER: Mr. Sameer Mistry

Asset held as on 31st August 2017: ₹ 1861.51 Cr



EQUITY

Housing Development Finance Corpn. Ltd.

HDFC Bank Ltd.

Reliance Industries Ltd.

Maruti Suzuki India Ltd.

Kotak Mahindra Bank Ltd.

Mahindra And Mahindra Ltd.

Larsen & Toubro Ltd.

ITC Ltd.

Infosys Ltd.

ICICI Bank Ltd.

Other Equity

89.28% 6.83% 5.54% 5.40% 5.08% 4.10%

MMI, Deposits, CBLO & Others

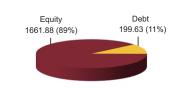
Holding



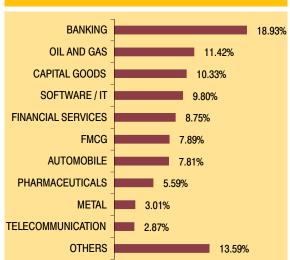
10.72%

Rating Profile Asset Allocation MMI. Deposits Sovereign CBLO & Others 100.00% 10.72% Equity 89.28%

AUM (in Cr)



Sectoral Allocation



Fund Update:

Exposure to equities has slightly increased to 89.28% from 88.70% and MMI has decreased to 10.72% from 11.30% on a MOM basis.

Maximiser fund is predominantly invested in large cap stocks and maintains a well diversified portfolio with investments made across various sectors.

Maximiser Guaranteed Fund

SFIN No.ULIF03027/08/13BSLIMAXGT109



About The Fund Date of Inception: 01-Jan-14

OBJECTIVE: To provide long term capital appreciation by actively managing a well-diversified equity portfolio of fundamentally strong blue chip companies. Further, the fund seeks to provide a cushion against the sudden volatility in the equities through some investments in short-term money market instruments.

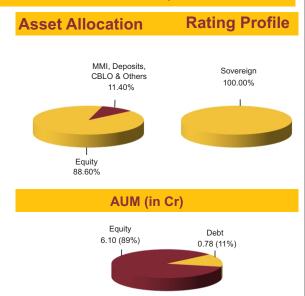
STRATEGY: To build and actively manage a well-diversified equity portfolio of value and growth driven stocks by following a research focused investment approach. While appreciating the high risk associated with equities, the fund would attempt to maximise the risk-return pay off for the long-term advantage of the policyholders. The fund will also explore the option of having exposure to quality mid-cap stocks. The non-equity portion of the fund will be invested in good rated (P1/A1 & above) money market instruments and fixed deposits. The fund will also maintain a reasonable level of liquidity.

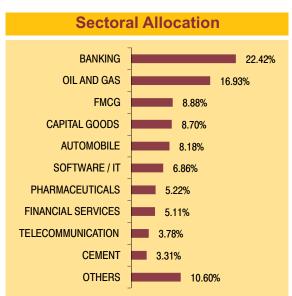
NAV as on 31st August 2017: ₹ 16.2564

Asset held as on 31st August 2017: ₹ 6.88 Cr

FUND MANAGER: Mr. Sameer Mistry

SECURITIES	Holding
EQUITY	88.60%
HDFC Bank Ltd.	8.35%
Reliance Industries Ltd.	5.38%
ITC Ltd.	4.74%
Infosys Ltd.	4.43%
ICICI Bank Ltd.	4.02%
Larsen & Toubro Ltd.	3.79%
State Bank Of India	3.72%
Mahindra And Mahindra Ltd.	3.43%
Tata Communications Ltd.	3.35%
GAIL (India) Ltd.	3.02%
Other Equity	44.37%
MMI, Deposits, CBLO & Others	11.40%





Fund Update:

Exposure to equities has decreased to 88.60% from 90.19% and MMI has increased to 11.40% from 9.81% on a MOM basis.

Maximiser Guaranteed fund is predominantly invested in large cap stocks and maintains a well diversified portfolio with investments made across various sectors.



Date of Inception: 06-Jul-09 **About The Fund**

OBJECTIVE: To generate long-term capital appreciation for policy holders by making investments in fundamentally strong and liquid large cap

STRATEGY: To build and actively manage an equity portfolio of 20 fundamentally strong large cap stocks in terms of market capitalization by following an in-depth research-focused investment approach. The fund will attempt to adequately diversify across sectors. The fund will invest in companies having financial strength, robust, efficient & visionary management, enjoying competitive advantage along with good growth prospects & adequate market liquidity. The fund will adopt a disciplined yet flexible long-term approach towards investing with a focus on generating long-term capital appreciation. The non-equity portion of the fund will be invested in high rated money market instruments and fixed deposits. The fund will also maintain reasonable level of liquidity.

NAV as on 31st August 2017: ₹ 25.1060

BENCHMARK: BSE Sensex & Crisil Liquid Fund Index

Asset held as on 31st August 2017: ₹ 885.16 Cr

FUND MANAGER: Mr. Sameer Mistry





AUM (in Cr)

Debt

85.48 (10%)

Equity

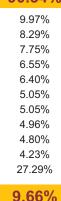
799.69 (90%)

Holding SECURITIES EQUITY 90.34% HDFC Bank Ltd. ITC Ltd. Reliance Industries Ltd. Infosys Ltd.

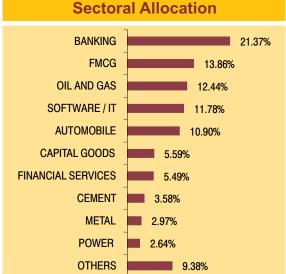
ICICI Bank Ltd. Larsen & Toubro Ltd. Maruti Suzuki India Ltd. Housing Development Finance Corpn. Ltd. Mahindra And Mahindra Ltd. Nestle India Ltd.

Other Equity

MMI, Deposits, CBLO & Others



FMCG



Fund Update:

Exposure to equities has increased to 90.34% from 89.21% and MMI has decreased to 9.66% from 10.79% on a MOM basis.

Super 20 fund is predominantly invested in large cap stocks and maintains a concentrated portfolio.



About The Fund Date of Inception: 30-Oct-07

OBJECTIVE: To provide long-term wealth maximization by actively managing a well-diversified equity portfolio, predominantly comprising of companies whose market capitalisation is close to Rs. 1000 crores and above.

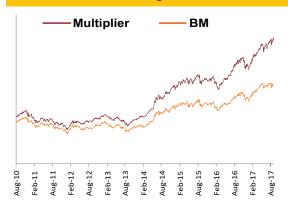
STRATEGY: To build and actively manage a well-diversified equity portfolio of value and growth driven stocks by following a research driven investment approach. The investments would be predominantly made in mid-cap stocks, with an option to invest 30% in large-cap stocks as well. While appreciating the high risk associated with equities, the fund would attempt to maximize the risk-return pay-off for the long-term advantage of the policyholders. The fund will also maintain reasonable level of liquidity.

NAV as on 31st August 2017: ₹ 33.8298

BENCHMARK: Nifty Free Float Midcap 100 & Crisil Liquid Fund Index

Asset held as on 31st August 2017: ₹ 657.79 Cr

FUND MANAGER: Mr. Dhrumil Shah



MMI, Deposits, CBLO & Others 3.15% Equities 96.85%

SECURITIES

Holding

96.85%

EQUITY

MMI, Deposits, CBLO & Others

Bajaj Finance Ltd.
Indusind Bank Ltd.
Bajaj Electricals Ltd.
Chennai Petroleum Corporation Limited
Deepak Nitrite
Federal Bank Ltd.
Yes Bank Ltd.
Hindustan Petroleum Corpn. Ltd.
Future Retail Limited
Indraprastha Gas Ltd.

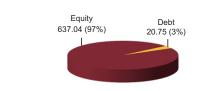
Other Equity

4.23%
3.60%
2.79%
2.61%
2.43%
2.27%
2.12%
2.07%
2.02%
2.01%

3.15%

70.69%

AUM (in Cr)





Fund Update:

Exposure to equities has increased to 96.85% from 93.03% and MMI has decreased to 3.15% from 6.97% on MOM basis.

Multiplier fund is predominantly invested in high quality mid cap stocks and maintains a well diversified portfolio with investments made across various sectors.

Pure Equity Fund

SFIN No.ULIF02707/10/11BSLIPUREEQ109



About The Fund Date of Inception: 09-Mar-12

OBJECTIVE: To provide long-term wealth creation by actively managing portfolio through investment in selective businesses. Fund will not invest in businesses that provide goods or services in gambling, lottery /contests, animal produce, liquor, tobacco, entertainment like films or hotels, banks and financial institutions.

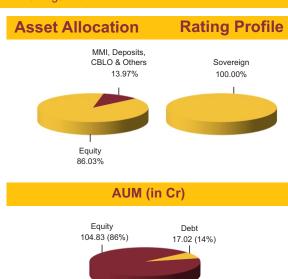
STRATEGY: To build and actively manage a well-diversified equity portfolio of value and growth driven fundamentally strong companies by following a research-focused investment approach. Equity investments in companies will be made in strict compliance with the objective of the fund. The fund will not invest in banks and financial institutions and companies whose interest income exceeds 3% of total revenues. Investment in leveraged-firms is restrained on the provision that heavily indebted companies ought to serve a considerable amount of their revenue in interest payments.

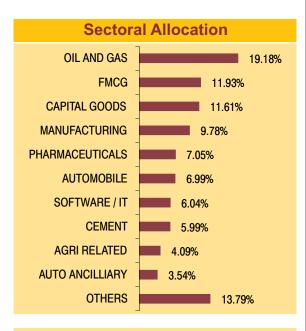
NAV as on 31st August 2017: ₹ 26.3604

Asset held as on 31st August 2017: ₹ 121.85 Cr

FUND MANAGER: Mr. Trilok Agarwal

SECURITIES	Holding
EQUITY	86.03%
Reliance Industries Ltd.	6.13%
Maruti Suzuki India Ltd.	2.81%
Indian Oil Corpn. Ltd.	2.59%
Nestle India Ltd.	2.54%
Larsen & Toubro Ltd.	2.42%
Manpasand Beverages Limited	2.38%
GAIL (India) Ltd.	2.24%
Hindustan Unilever Ltd.	2.16%
Britannia Industries Ltd.	2.03%
PSP Projects	1.99%
Other Equity	58.74%
MMI, Deposits, CBLO & Others	13.97%





Fund Update:

Exposure to equities has decreased to 86.03% from 89.95% and MMI has increased to 13.97% from 10.05% on a MOM basis.

Pure Equity fund maintains a diversified portfolio across various sectors excluding Media, Financial and Liquor sector.

Value & Momentum Fund

SFIN No.ULIF02907/10/11BSLIVALUEM109



About The Fund Date of Inception: 09-Mar-12

OBJECTIVE: To provide long-term wealth maximization by managing a well-diversified equity portfolio predominantly comprising of deep value stocks with strong price and earnings momentum.

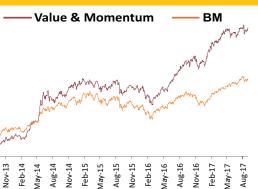
STRATEGY: To build and manage a well-diversified equity portfolio of value and momentum driven stocks by following a prudent mix of qualitative and quantitative investment factors. This strategy has outperformed the broader market indices over long-term. The fund would seek to identify companies, which have attractive business fundamentals, competent management and prospects of robust future growth and are yet available at a discount to their intrinsic value and display good momentum. The fund will also maintain reasonable levels of liquidity.

NAV as on 31st August 2017: ₹ 23.6759

Other Equity

BENCHMARK: BSE 100 & Crisil Liquid Fund Index

Asset held as on 31st August 2017: ₹ 228.39 Cr



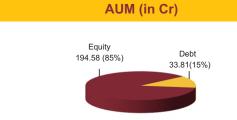
SECURITIES Holding

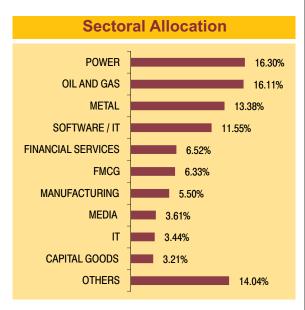
EQUITY 85.20% Hindustan Petroleum Corpn. Ltd. 3.77% 3.54% Bajaj Corp Ltd. Bharat Petroleum Corpn. Ltd. 3.41% PTC India Ltd. 3.09% DB Corp Ltd. 3.08% National Aluminium Co. Ltd. 2.99% Indiabulls Housing Finance Ltd 2.97% Sonata Software Ltd 2.93% NHPC Ltd. 2.78% Greaves Cotton Ltd. 2 74%

MMI, Deposits, CBLO & Others

FUND MANAGER: Mr. Sumit poddar







Fund Update:

Exposure to equities has decreased to 85.20% from 87.35% and MMI has increased to 14.80% from 12.65% on a MOM basis.

Value & Momentum fund is predominantly invested in quality midcap stocks complying with value criteria.

53.91%

14.80%

Capped Nifty Index Fund

SFIN No.ULIF03530/10/14BSLICNFIDX109



About The Fund Date of Inception: 24-Sep-15

OBJECTIVE: To provide capital appreciation by investing in a portfolio of equity shares that form part of a capped nifty Index


STRATEGY: To invest in all the equity shares that form part of the Capped Nifty in the same proportion as the Capped Nifty. The Capped Nifty Index will have all 50 companies that form part of Nifty index and will be rebalanced on a quarterly basis. The index composition will change with every change in the price of Nifty constituents. Rebalancing to meet the capping requirements will be done on a quarterly basis.

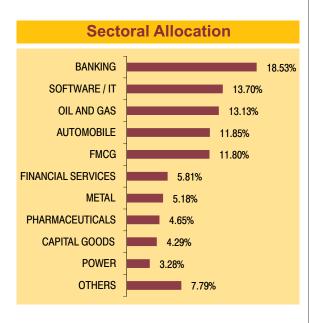
NAV as on 31st August 2017: ₹ 12.4980

Asset held as on 31st August 2017: ₹ 37.29 Cr

FUND MANAGER: Mr. Trilok Agarwal

SECURITIES	Holding
EQUITY	98.17%
Reliance Industries Ltd.	7.94%
ITC Ltd.	7.35%
HDFC Bank Ltd.	6.30%
Infosys Ltd.	5.78%
Housing Development Finance Corpn. Ltd.	5.01%
Tata Consultancy Services Ltd.	4.22%
Larsen & Toubro Ltd.	4.21%
ICICI Bank Ltd.	3.40%
Maruti Suzuki India Ltd.	3.07%
Hindustan Unilever Ltd.	2.61%
Other Equity	48.27%
MMI, Deposits, CBLO & Others	1.83%





Fund Update:

Exposure to equities has increased to 98.17% from 94.67% and MMI has decreased to 1.83% from 5.33% on a MOM basis.

Capped Nifty Index fund continues to be invested in all equity shares forming part of the nifty index.

Asset Allocation Fund

SFIN No.ULIF03430/10/14BSLIASTALC109



Rating Profile

AA+ 8.59%

Sovereign

52.81%

14.04%

13.01%

19.32%

AAA 33.04%

Date of Inception: 24-Sept-15 **About The Fund**

OBJECTIVE: To provide capital appreciation by investing in a suitable mix of cash, debt and equities. The investment strategy will involve a flexible policy for allocating assets among equities, bonds and cash.

STRATEGY: To appropriately allocate money between equity, debt and money market instruments, to take advantage of the movement of asset prices resulting from changing financial and economic conditions.

NAV as on 31st August 2017: ₹ 12.9871

Asset held as on 31st August 2017: ₹ 66.76 Cr

FUND MANAGER: Mr. Trilok Agarwal (Equity), Mr. Ajit Kumar PPB (Debt)

NCD

25.46%

G-Sec

28.06%

Asset Allocation

MMI, Deposits

CBLO & Others

10.03%

Equities

36.46%

BANKING

OIL AND GAS

FMCG

SECURITIES GOVERNMENT SECURITIES 9.16% State Government Of Rajasthan 2028 8.17% Government Of India 2044 7.8% Government Of India 2020 8.24% Government Of India 2033 8.28% Government Of India 2032 7.88% Government Of India 2030 CORPORATE DEBT

7.89% Can Fin Homes Ltd. 2022
Tata Motors Finance Ltd. 2019
8.5% Indiabulls Housing Finance Ltd 2020
8.05% Repco Home Finance Ltd 2020
8.4% Power Grid Corpn. Of India Ltd. 2030
8.4% Nuclear Power Corpn. Of India Ltd. 2026
8.45% Housing Development Finance Corpn. Ltd. 2026
8.32% Power Grid Corpn. Of India Ltd. 2030

EQUITY HDFC Bank Ltd. Reliance Industries Ltd. ITC Ltd. ICICI Bank Ltd. Infosys Ltd. Kotak Mahindra Bank Ltd. Larsen & Toubro Ltd. Maruti Suzuki India Ltd.



AUM (in Cr)

Housing Development Finance Corpn. Ltd.

Bajaj Finance Ltd.

Equity 24.34 (36%) Debt 42.42 (64%)

Holding

28 06%

20.0070	
8.48%	
8.31%	
7.74%	
1.82%	
1.39%	
0.32%	

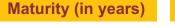


1.95% 1.62% 1.59% 0.81%

36.46% 2.50% 2.37% 1.96% 1.54% 1.23% 1.15% 1.06% 1.03% 1.00% 0.90% 21.70% 10.03%



Sectoral Allocation



7.30%

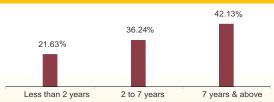
9.69

Modified Duration

Yield to Maturity

5.49

Maturity Profile



Fund Update:

Exposure to equities has decreased to 36.46% from 37.40% and MMI has slightly decreased to 10.03% from 10.51% on a MOM basis.

Asset Allocation fund continues to be predominantly invested in large cap stocks and highest rated fixed income instruments.

Platinum Plus I Fund

SFIN No.ULIF01325/02/08BSLIIPLAT1109



Date of Inception: 17-Mar-08 **About The Fund**

OBJECTIVE: To optimize the participation in an actively managed well diversified equity portfolio of fundamentally strong blue chip companies while using debt instruments & derivatives to lock-incapital appreciations.

STRATEGY: The strategy of the fund is to have an optimum mix of equities & fixed income instruments, with up to 100% exposure in both equities & fixed income assets & up to 40% in Money Market Instruments. The equity investment strategy will revolve around building and actively managing a welldiversified equity portfolio of value & growth driven fundamentally strong blue-chip companies by following a researchfocused investment approach. On the fixed income side, investments will be made in government securities, high rated corporate bonds and money market instruments. At inception, 80%-100% of the assets will be invested in equities. However, subsequently and particularly in case of a market decline, the assets may be more heavily reallocated in debt. instruments and money market funds. As a result, the future returns of Platinum Plus Fund IV may be lower than those of the equity market.

NAV as on 31st August 2017: ₹ 19.3736

FUND MANAGER: Mr. Sumit Poddar (Equity), Mr. Ajit Kumar (Debt)

Asset held as on 31st August 2017: ₹ 241.18 Cr **SECURITIES GOVERNMENT SECURITIES** Government Of India 2018 8.24% Government Of India 2018 7.83% Government Of India 2018 5.69% Government Of India 2018 8.27% Government Of India 2020 CORPORATE DEBT 9.3% Power Grid Corpn. Of India Ltd. 2018 9.05% Sundaram Finance Ltd. 2018 9.43% Indian Railway Finance Corpn. Ltd. 2018 8.3% National Bank For Agri. And Rural Development 2018 8.71% HDB Financial Services Ltd 2018 8.39% Gruh Finance Ltd. 2018 8.6% Kotak Mahindra Prime Ltd. 2018 8.34% LIC Housing Finance Ltd. 2018 9.57% LIC Housing Finance Ltd. 2017

EQUITY

HDFC Bank Ltd. Reliance Industries Ltd.

Other Corporate Debt

Housing Development Finance Corpn. Ltd. ITC Ltd.

11.25% Power Finance Corpn. Ltd. 2018

Infosys Ltd. ICICI Bank Ltd.

Maruti Suzuki India Ltd. Larsen & Toubro Ltd.

Kotak Mahindra Bank Ltd. GAIL (India) Ltd.

Other Equity

MMI, Deposits, CBLO & Others

Holding

9.04% 4.01% 2.77% 2.25% 0.01% 0.002%


39.71%

6.03% 4.61% 4.23% 3.15% 2 11% 2.11% 2.09% 2.09% 2.07% 1.96% 9.26%

39.94%

3.55% 3.07% 2.79% 2.60% 2.48% 2.05% 1.78% 1.63% 1.35% 1.20% 17.43%

11.30%



Sectoral Allocation



Maturity (in years)

0.73

Yield to Maturity

6.74%

Modified Duration

0.60

Maturity Profile



AUM (in Cr)



Fund Update:

Exposure to equities has slightly increased to 39.94% from 39.55% and MMI has increased to 11.30% from 7.76% on a MOM basis.

Platinum Plus I fund continues to be predominantly invested in large cap stocks and highest rated fixed income instruments.

Platinum Plus II Fund

SFIN No.ULIF01425/02/08BSLIIPLAT2109



Date of Inception: 08-Sep-08 **About The Fund**

OBJECTIVE: To optimize the participation in an actively managed well diversified equity portfolio of fundamentally strong blue chip companies while using debt instruments & derivatives to lock-incapital appreciations.

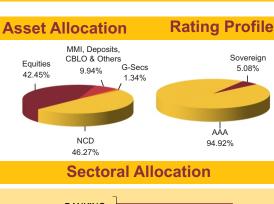
STRATEGY: To have an optimum mix of equities & fixed income instruments, with up to 100% exposure in both equities & fixed income assets & up to 40% in Money Market Instruments (MMI). At inception, 80%-100% of investible amount to be invested in equities with dynamic rebalancing of asset allocation thereafter. Utmost thrust to be laid on building a good quality portfolio. The fund would be managed within internal & regulatory guidelines

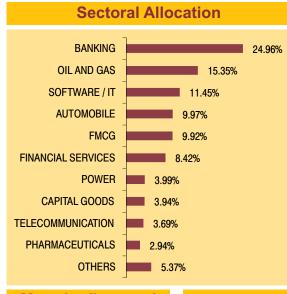
NAV as on 31st August 2017: ₹ 27.8115

Asset held as on 31st August 2017: ₹ 456.48 Cr

FUND MANAGER: Mr. Trilok Agarwal (Equity), Mr. Ajit Kumar PPB (Debt)

Holding **SECURITIES GOVERNMENT SECURITIES** 1.34% 7.83% Government Of India 2018 0.73% 5.69% Government Of India 2018 0.46% 8.24% Government Of India 2018 0.14% CORPORATE DEBT 46.27% National Bank For Agri. And Rural Development 2019 6.90% National Housing Bank 2018 6.61% 9.7% Power Finance Corpn. Ltd. 2018 4.76% 8.55% Indian Railway Finance Corpn. Ltd. 2019 2.25% 7.57% Ultratech Cement Ltd. 2019 2 22% 9.35% Power Grid Corpn. Of India Ltd. 2018 1.91% 10.85% Rural Electrification Corpn. Ltd. 2018 1.73% LIC Housing Finance Ltd. 2018 1.61% 9.81% Power Finance Corpn. Ltd. 2018 1.36% 9.65% Housing Development Finance Corpn. Ltd. 2019 1.20% Other Corporate Debt 15.74% **EQUITY** 42.45% HDFC Bank Ltd. 3.78% Housing Development Finance Corpn. Ltd. 3.52% Reliance Industries Ltd. 3.21% ITC Ltd. 2.72% Infosys Ltd. 2.60% ICICI Bank Ltd. 2.30% Maruti Suzuki India Ltd. 1.82% Larsen & Toubro Ltd. 1.67% Kotak Mahindra Bank Ltd. 1.42% GAIL (India) Ltd. 1.25% Other Equity 18.16% MMI, Deposits, CBLO & Others 9.94%







Maturity Profile





Fund Update:

Exposure to equities has slightly increased to 42.45% from 42.40% and MMI has increased to 9.94% from 7.47% on a MOM basis.

Platinum Plus II fund continues to be predominantly invested in large cap stocks and highest rated fixed income instruments.

Debt 262.72 (58%)

AUM (in Cr)

Equity

193.76 (42%)

Platinum Plus III Fund

SFIN No. ULIF01628/04/09BSLIIPLAT3109



Date of Inception: 15-May-09 **About The Fund**

OBJECTIVE: To optimize the participation in an actively managed well-diversified equity portfolio of fundamentally strong blue chip companies while using debt instruments and derivatives to lock-in capital appreciations. The use of derivatives will be for hedging purposes & and as approved by the IRDA.

STRATEGY: To have an optimum mix of equities & fixed income instruments, with up to 100% exposure in both equities & fixed income assets & up to 40% in Money Market Instruments (MMI). At inception, 80%-100% of investible amount to be invested in equities with dynamic rebalancing of asset allocation thereafter. Utmost thrust to be laid on building a good quality portfolio. The fund would be managed within internal & regulatory guidelines

NAV as on 31st August 2017: ₹ 21.4301

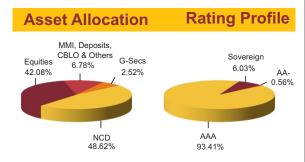
FUND MANAGER: Mr. Trilok Agarwal (Equity), Mr. Ajit Kumar PPB (Debt)

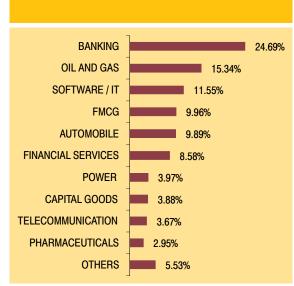
Asset held as on 31st August 2017: ₹ 529.39 Cr **SECURITIES** Holdina **GOVERNMENT SECURITIES** 2.52% 6.9% Government Of India 2019 2.08% 5.64% Government Of India 2019 0.24% 7.8% Government Of India 2020 0.11% 6.05% Government Of India 2019 0.09% CORPORATE DEBT 48.62% National Housing Bank 2019 4.26% 8.33% Indian Railway Finance Corpn. Ltd. 2019 4.25% 8.97% LIC Housing Finance Ltd. 2019 2.93% 8.65% NTPC Ltd. 2019 2.91% 7.57% Ultratech Cement Ltd. 2019 2.87% 8.2% Small Industries Development Bank Of India 2018 2.87% National Bank For Agri. And Rural Development 2019 2.30% 9.39% Power Finance Corpn. Ltd. 2019 2.17% 8.85% Power Grid Corpn. Of India Ltd. 2019 1.96% 9.43% Tata Sons Ltd. 2019 1.95% Other Corporate Debt 20.14%

Other Corporate Debt	20.1470
EQUITY	42.08%
HDFC Bank Ltd.	3.63%
Housing Development Finance Corpn. Ltd.	3.56%
Reliance Industries Ltd.	3.19%
ITC Ltd.	2.70%
Infosys Ltd.	2.59%
ICICI Bank Ltd.	2.25%
Maruti Suzuki India Ltd.	1.78%
Larsen & Toubro Ltd.	1.63%
Kotak Mahindra Bank Ltd.	1.44%
GAIL (India) Ltd.	1.25%
Other Equity	18.07%
MMI, Deposits, CBLO & Others	6.78%

AUM (in Cr)





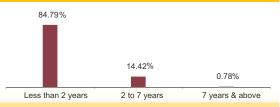




1.43

Maturity Profile

Modified Duration



Fund Update:

Exposure to equities has slightly decreased to 42.08% from 42.28% and MMI has been slightly increased to 6.78% from 6.27% on a MOM basis.

Platinum Plus III fund continues to be predominantly invested in large cap stocks and highest rated fixed income instruments.

Platinum Plus IV Fund

SFIN No.ULIF01816/09/09BSLIIPLAT4109



Date of Inception: 15-Sep-09 **About The Fund**

OBJECTIVE: To optimize the participation in an actively managed well diversified equity portfolio of fundamentally strong blue chip companies while using debt instruments & derivatives to lock-in capital appreciations

STRATEGY: To have an optimum mix of equities & fixed income instruments, with up to 100% exposure in both equities & fixed income assets & up to 40% in Money Market Instruments (MMI). At inception, 80%-100% of investible amount to be invested in equities with dynamic rebalancing of asset allocation thereafter. Utmost thrust to be laid on building a good quality portfolio. The fund would be managed within internal & regulatory guidelines

NAV as on 31st August 2017: ₹ 19.1280

8.19% Gov

8.24% Gov

Asset held as on 31st August 2017: ₹ 396.23 Cr


FUND MANAGER: Mr. Trilok Agarwal (Equity), Mr. Ajit Kumar PPB (Debt)

SECURITIES	Holding
GOVERNMENT SECURITIES	2.80%
vernment Of India 2020	2.62%
vernment Of India 2018	0.17%




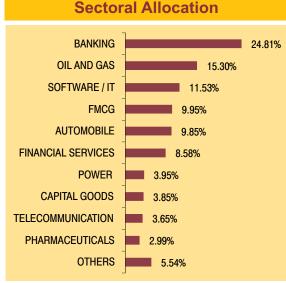
EQUITY
HDFC Bank Ltd.
Housing Development Finance Corpn. Ltd.
Reliance Industries Ltd.
ITC Ltd.
Infosys Ltd.
ICICI Bank Ltd.
Maruti Suzuki India Ltd.
Larsen & Toubro Ltd.
Kotak Mahindra Bank Ltd.
GAIL (India) Ltd.
Other Equity

quity				
MMI,	Deposits,	CBLO	&	Others

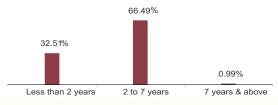


7.72%



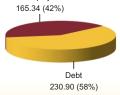








AUM (in Cr)



Fund Update:

Exposure to equities has decreased to 41.73% from 42.07% and MMI has slightly increased to 7.72% from 7.67% on a MOM basis.

Platinum Plus IV fund is continues to be predominantly invested in large cap stocks and highest rated fixed income instruments.

Platinum Premier Fund

SFIN No.ULIF02203/02/10BSLPLATPR1109



About The Fund Date of Inception: 15-Feb-10

OBJECTIVE: To optimise the participation in an actively managed well-diversified equity portfolio of fundamentally strong blue chip companies while using debt instruments and derivatives to lock-in capital appreciations. The use of derivatives will be for hedging purposes only and as approved by the IRDA.

STRATEGY: To dynamically manage the allocation between equities and fixed income instruments, while using derivatives when necessary and for hedging purposes only. The equity investment strategy will revolve around building and actively managing a well-diversified equity portfolio of value & growth driven fundamentally strong blue chip companies by following a research-focused investment approach. On the fixed income side, investments will be made in government securities, high rated corporate bonds and money market instruments.

NAV as on 31st August 2017: ₹ 18.9707

Asset held as on 31st August 2017: ₹ 522.92 Cr

FUND MANAGER: Mr. Sumit Poddar (Equity), Mr. Ajit Kumar PPB (Debt)

SECURITIES	Holdin
GOVERNMENT SECURITIES	8.74%
6.35% Government Of India 2020 8.19% Government Of India 2020 8.15% Government Of India 2022 7.8% Government Of India 2020	4.07% 3.87% 0.51% 0.29%
CORPORATE DEBT	46.59%
8.37% National Bank For Agri. And Rural Development 2020 Housing Development Finance Corpn. Ltd. 2020 8.18% National Bank For Agri. And Rural Development 2020 8.3% Steel Authority Of India Ltd. 2020 8.68% Aditya Birla Nuvo Ltd. 2020 8.95% Larsen & Toubro Ltd. 2020 8.97% Tata Sons Ltd. 2020 8.7% Power Finance Corpn. Ltd. 2020 7.93% Power Grid Corpn. Of India Ltd. 2020 9.3% Power Grid Corpn. Of India Ltd. 2020 Other Corporate Debt	4.98% 4.93% 4.92% 3.85% 3.26% 3.01% 2.98% 2.98% 2.94% 2.03% 10.71%
EQUITY	37.90%
HDFC Bank Ltd. Housing Development Finance Corpn. Ltd.	3.63% 3.10%



2.79%

2.36%

2.26%

2.01%

1.59%

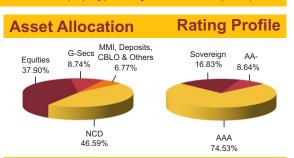
1.46%

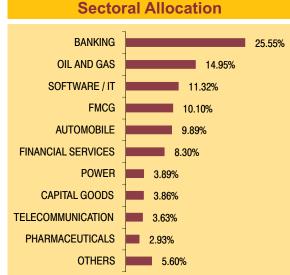
1.33%

1.09%

16.27%

6.77%



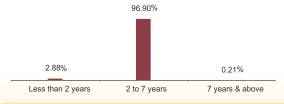


Maturity (in years) 2.56

Yield to Maturity 7.07%

Modified Duration 2.12





AUM (in Cr)

Reliance Industries Ltd.

Maruti Suzuki India Ltd.

Kotak Mahindra Bank Ltd.

Larsen & Toubro Ltd.

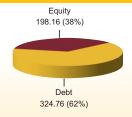
GAIL (India) Ltd.

Other Equity

ITC Ltd.

Infosys Ltd.

ICICI Bank Ltd.



MMI, Deposits, CBLO & Others

Fund Update:

Exposure to equities has decreased to 37.90% from 38.02% and MMI has increased to 6.77% from 5.54% on a MOM basis.

Platinum Premier fund continues to be predominantly invested in large cap stocks and highest rated fixed income instruments.

Platinum Advantage Fund

SFIN No.ULIF02408/09/10BSLPLATADV109



About The Fund Date of Inception: 20-Sep-10

OBJECTIVE: To optimize the participation in an actively managed well-diversified equity portfolio of fundamentally strong blue chip companies while using debt instruments and derivatives to lock-in capital appreciations. The use of derivatives will be for hedgingpurposes only and as approved by the IRDA.

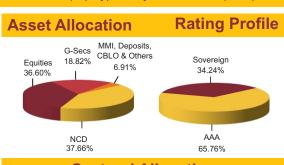
STRATEGY: To dynamically manage the allocation between equities and fixed income instruments, while using derivatives when necessary and for hedging purposes only. The equity investment strategy will revolve around building and actively managing awell-diversified equity portfolio of value & growth driven fundamentally strong blue-chipcompanies by following a research-focused investment approach. On the fixed income side, investments will be made in government securities, high rated corporate bonds and money market instruments.

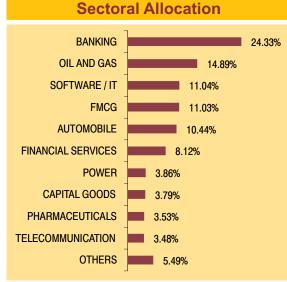
NAV as on 31st August 2017: ₹ 16.8917

Asset held as on 31st August 2017: ₹ 807.22 Cr

FUND MANAGER: Mr. Sumit Poddar (Equity), Mr. Ajit Kumar PPB (Debt)

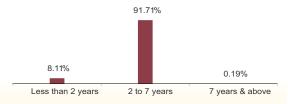
SECURITIES	Holding
GOVERNMENT SECURITIES	18.82%
 8.12% Government Of India 2020 8.27% Government Of India 2020 8.43% State Government Of Kerala 2020 8.42% State Government Of Andhra Pradesh 2020 7.8% Government Of India 2020 	14.56% 2.92% 0.65% 0.65% 0.05%
CORPORATE DEBT	37.66%
8.35% LIC Housing Finance Ltd. 2020 8.93% Power Grid Corpn. Of India Ltd. 2020 8.85% Power Grid Corpn. Of India Ltd. 2020 8.78% Power Finance Corpn. Ltd. 2020 8.4% Larsen & Toubro Ltd. 2020 8.67% LIC Housing Finance Ltd. 2020 Rural Electrification Corpn. Ltd. 2020 7.5% ICICI Home Finance Co. Ltd. 2020 8.88% LIC Housing Finance Ltd. 2020 8.18% NTPC Ltd. 2020 Other Corporate Debt	4.21% 3.27% 3.27% 3.25% 3.22% 3.21% 2.70% 2.49% 1.94% 1.93% 8.18%
EQUITY	36.60%
HDFC Bank Ltd. Housing Development Finance Corpn. Ltd. Reliance Industries Ltd. ITC Ltd. Infosys Ltd. ICICI Bank Ltd. Maruti Suzuki India Ltd. Larsen & Toubro Ltd. Kotak Mahindra Bank Ltd. Hindustan Unilever Ltd. Other Equity	3.35% 2.91% 2.69% 2.28% 2.18% 1.91% 1.51% 1.39% 1.30% 1.15%
MMI, Deposits, CBLO & Others	6.91%







Maturity Profile

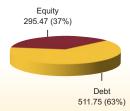


Fund Update:

Exposure to equities has decreased to 36.60% from 40.59% and MMI has increased to 6.91% from 4.32% on a MOM basis.

Platinum advantage fund continues to be predominantly invested in large cap stocks and highest rated fixed income instruments.

AUM (in Cr)



Foresight Single Pay Fund

SFIN No.ULIF02610/02/11BSLFSITSP1109



About The Fund Date of Inception: 22-Feb-11

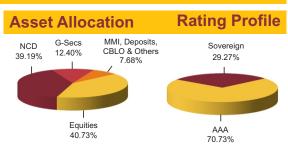
OBJECTIVE: To optimise the participation in an actively managed well-diversified equity portfolio of fundamentally strong blue chip companies while using debt instruments and derivatives tolock-in capital appreciations. The use of derivatives will be for hedging purposes only and as approved by the IRDA.

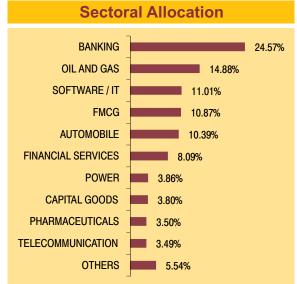
STRATEGY: To optimise the participation in an actively managed well-diversified equity portfolio of fundamentally strong blue chip companies while using debt instruments and derivatives to lock-in capital appreciations. The use of derivatives will be for hedging purposes only and as approved by the IRDA.

NAV as on 31st August 2017: ₹ 17.9918

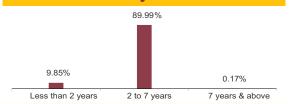
Asset held as on 31st August 2017: ₹ 78.33 Cr FUND MANAGER: Mr. Dhrumil Shah (Equity), Mr. Ajit Kumar (Debt)

SECURITIES	Holding
GOVERNMENT SECURITIES	12.40%
7.8% Government Of India 2021	8.77%
8.79% Government Of India 2021	2.28%
8.66% State Government Of Andhra Pradesh 2021	1.35%
CORPORATE DEBT	39.19%
9.36% Power Finance Corpn. Ltd. 2021	6.85%
8.54% NHPC Ltd. 2021	6.74%
8.44% Rural Electrification Corpn. Ltd. 2021	6.71%
8.93% Power Grid Corpn. Of India Ltd. 2021	6.13%
8.6% India Infradebt Ltd 2021	5.50%
9.57% Indian Railway Finance Corpn. Ltd. 2021	4.17%
9.15% Export Import Bank Of India 2021	2.72%
8.33% NTPC Ltd. 2021	0.27%
8.49% NTPC Ltd. 2025	0.09%
EQUITY	40.73%
HDFC Bank Ltd.	3.80%
Housing Development Finance Corpn. Ltd.	3.23%
Reliance Industries Ltd.	2.98%
ITC Ltd.	2.53%
Infosys Ltd.	2.42%
ICICI Bank Ltd.	2.13%
Maruti Suzuki India Ltd.	1.69%
Larsen & Toubro Ltd.	1.55%
Kotak Mahindra Bank Ltd.	1.44%
Hindustan Unilever Ltd.	1.25%











MMI, Deposits, CBLO & Others

Other Equity



Fund Update:

Exposure to equities has decreased to 40.73% from 45.53% and MMI has slightly increased to 7.68% from 7.15% on a MOM basis.

Foresight single pay fund continues to be predominantly invested in large cap stocks and highest rated fixed income instruments.

17.70%

7.68%

Foresight 5 Pay Fund

SFIN No.ULIF02510/02/11BSLFSIT5P1109



Date of Inception: 22-Feb-11 **About The Fund**

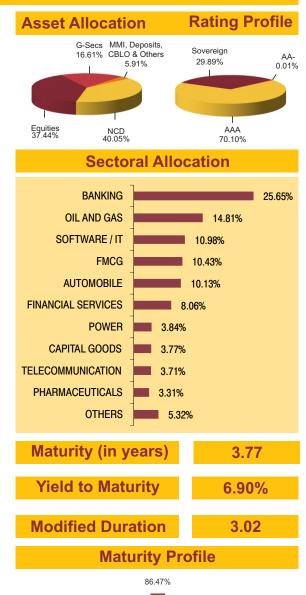
OBJECTIVE: To optimise the participation in an actively managed well-diversified equity portfolio of fundamentally strong blue chip companies while using debt instruments and derivatives tolock-in capital appreciations. The use of derivatives will be for hedging purposes only and as approved by the IRDA.

STRATEGY: To optimise the participation in an actively managed well-diversified equity portfolio of fundamentally strong blue chip companies while using debt instruments and derivatives to lock-in capital appreciations. The use of derivatives will be for hedging purposes only and as approved by the IRDA.

NAV as on 31st August 2017: ₹ 16.5095

FUND MANAGER: Mr. Dhrumil Shah (Equity), Mr. Ajit Kumar PPB (Debt)


Asset held as on 31st August 2017: ₹ 2507.42 Cr **Holding SECURITIES GOVERNMENT SECURITIES** 16.61% 7.8% Government Of India 2021 7.89% 8.79% Government Of India 2021 3.43% 7 94% Government Of India 2021 1 56% 8.66% State Government Of Andhra Pradesh 2021 1.01% 6.65% Government Of India 2023 0.51% 8.56% State Government Of Andhra Pradesh 2021 0.42% 7.8% Government Of India 2020 0.28% 10.25% Government Of India, 2021 0.21% 8.15% Government Of India 2022 0.19% 8.24% Government Of India 2018 0.17% Other Government Securities 0.93% CORPORATE DEBT 40.05% 9.57% Indian Railway Finance Corpn. Ltd. 2021 3.65% 8.33% NTPC Ltd. 2021 2.07% 8.44% Rural Electrification Corpn. Ltd. 2021 1.68% 8.55% Power Finance Corpn. Ltd. 2021 1.63% 8.54% NHPC Ltd. 2021 1.47% 9.75% Larsen & Toubro Ltd. 2022 1.10% 7.5% Power Finance Corpn. Ltd. 2021 1.01% 9.61% Power Finance Corpn. Ltd. 2021 0.93% 9.48% Rural Electrification Corpn. Ltd. 2021 0.88% 0.87% 9.3% Export Import Bank Of India 2022 Other Corporate Debt 24.76% **EQUITY** 37.44% 3.56% HDFC Bank Ltd. Housing Development Finance Corpn. Ltd. 2.96% Reliance Industries Ltd. 2.73% ITC Ltd. 2.32% Infosys Ltd. 2.22% ICICI Bank Ltd. 1.94% Maruti Suzuki India Ltd. 1.54% Larsen & Toubro Ltd. 1.41% Kotak Mahindra Bank Ltd. 1.32%



MMI, Deposits, CBLO & Others

Hindustan Unilever Ltd.

Other Equity



Fund Update:

12.38%

Less than 2 years

Exposure to equities has decreased to 37.44% from 41.09% and MMI has slightly increased to 5.91% from 5.25% a MOM basis.

2 to 7 years

1.15%

7 years & above

Foresight 5 pay fund continues to be predominantly invested in large cap stocks and highest rated fixed income instruments.

1.08%

16.35%

5.91%



Rating Profile

17.06%

2.15

6.94%

1.84

Sovereign

17.52%

Date of Inception: 16-Dec-09 **About The Fund**

OBJECTIVE: To optimize the participation in an actively managed well-diversified equity portfolio of fundamentally strong blue chip companies which using debt instruments and derivatives to ensure capital protection after five years. The use of derivatives will be for hedging purposes only and as approved by the IRDA.

STRATEGY: To dynamically manage the allocation between equities and fixed income instruments, while using derivatives when necessary and for hedging purposes only. The equity investment strategy will revolve around building and actively managing a well-diversified equity portfolio of value & growth driven fundamentally strong blue chip companies by following a research-focused investment approach. On the fixed income side, investments will be made in government securities, high rated corporate bonds and money market instruments.

NAV as on 31st August 2017: ₹ 19.5283

Asset held as on 31st August 2017: ₹ 26.37 Cr

FUND MANAGER: Mr. Sumit Poddar (Equity), Mr. Ajit Kumar (Debt)

NCD

37.30%

Asset Allocation

MMI. Deposits

5.76%

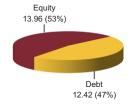
CBLO & Others G-Sec

4.02%

SECURITIES Holding **GOVERNMENT SECURITIES** 4.02% 7.8% Government Of India 2020 4.02% CORPORATE DEBT 37.30% 9.25% Power Grid Corpn. Of India Ltd. 2019 7.97% 8.6% Steel Authority Of India Ltd. 2019 7.71% 9.4% Housing Development Finance Corpn. Ltd. 2019 6.31% 8.7% Power Finance Corpn. Ltd. 2020 5.89% 8.76% Power Finance Corpn. Ltd. 2019 3.93% 8.55% Tata Sons Ltd. 2020 3.52% 8.37% National Bank For Agri. And Rural Development 2020 1.97% **EQUITY** 52.92% HDFC Bank Ltd. 4 93% Reliance Industries Ltd. 4.01% ITC I td 3.40% Housing Development Finance Corpn. Ltd. 3.32% Infosys Ltd. 3.25% ICICI Bank Ltd. 2.93% Maruti Suzuki India Ltd. 2.34% Larsen & Toubro Ltd. 2 13% Kotak Mahindra Bank Ltd. 1.82% Tata Consultancy Services Ltd. 1.57% 23.23% Other Equity

Equities AAA 52.92% 65.42% **Sectoral Allocation BANKING** 25.73% OIL AND GAS 15.45% SOFTWARE / IT 11.56% **AUTOMOBILE** 10.20% **FMCG** 10.06% **FINANCIAL SERVICES** 6.38% **POWER** 4.03% **CAPITAL GOODS** 4.02% TELECOMMUNICATION 3.76% **PHARMACEUTICALS** 3.18% **OTHERS** 5.62%

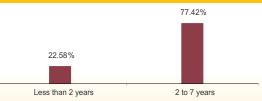
5.76%



MMI, Deposits, CBLO & Others

AUM (in Cr)

Maturity Profile



Fund Update:

Maturity (in years)

Yield to Maturity

Modified Duration

Exposure to equities has decreased to 52.92% from 54.37% and MMI has increased to 5.76% from 3.56% on a MOM basis.

Titanium I fund continues to be predominantly invested in large cap stocks and highest rated fixed income instruments.

Titanium II Fund

SFIN No.ULIF02011/12/09BSLITITAN2109



Date of Inception: 16-Mar-10 **About The Fund**

OBJECTIVE: To optimize the participation in an actively managed well-diversified equity portfolio of fundamentally strong blue chip companies which using debt instruments and derivatives to ensure capital protection after five years. The use of derivatives will be for hedging purposes only and as approved by the IRDA.

STRATEGY: To dynamically manage the allocation between equities and fixed incomeinstruments, while using derivatives when necessary and for hedging purposes only. The equity investment strategy will revolve around building and actively managing a well-diversified equity portfolio of value & growth driven fundamentally strong bluechip companies by following a research-focused investment approach. On the fixed income side, investments will be made in government securities, high rated corporate bonds and money market instruments.

NAV as on 31st August 2017: ₹ 19.0322

Asset held as on 31st August 2017: ₹ 7.25 Cr

FUND MANAGER: Mr. Sumit Poddar (Equity), Mr. Ajit Kumar (Debt)

SECURITIES

GOVERNMENT SECURITIES

8.27% Government Of India 2020 7.8% Government Of India 2020

CORPORATE DEBT

8.49% NHPC Ltd. 2020

8.37% National Bank For Agri. And Rural Development 2020

8.75% Reliance Industries Ltd. 2020

EQUITY

HDFC Bank Ltd.

Housing Development Finance Corpn. Ltd.

Reliance Industries Ltd.

ITC Ltd.

Infosys Ltd.

ICICI Bank Ltd.

Maruti Suzuki India Ltd.

Larsen & Toubro Ltd.

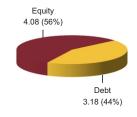
Kotak Mahindra Bank Ltd.

GAIL (India) Ltd.

Other Equity

MMI, Deposits, CBLO & Others

AUM (in Cr)



Holding

22.26%

14.43% 7.84%

17.25%

7.21% 5.72%

4.31%

56.18%

5.09% 4.55%

4.21%

3.56%

3.40% 3.06%

2.44%

2.23%

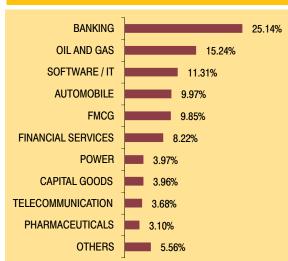
1.86% 1.64%

24.14%

4.30%

Rating Profile Asset Allocation MMI. Deposits. AAA NCD CBLO & Others G-Secs 17.25% 40.41% 4.30% 22.26% Sovereign Equities 59.59% 56.18%





Maturity (in years)

2.61

Yield to Maturity

6.52%

Modified Duration

2.25

Maturity Profile



Fund Update:

Exposure to equities has slightly decreased to 56.18% from 56.81% and MMI has slightly increased to 4.30% from 4.07% on a MOM basis.

Titanium II fund continues to be predominantly invested in large cap stocks and highest rated fixed income instruments.

Titanium III Fund

SFIN No.ULIF02111/12/09BSLITITAN3109



Date of Inception: 16-Jun-10 **About The Fund**

OBJECTIVE: To optimize the participation in an actively managed well-diversified equity portfolio of fundamentally strong blue chip companies which using debt instruments and derivatives to ensure capital protection after five years. The use of derivatives will be for hedging purposes only and as approved by the IRDA.

STRATEGY: To dynamically manage the allocation between equities and fixed income instruments, while using derivatives when necessary and for hedging purposes only. The equity investment strategy will revolve around building and actively managing a well-diversified equity portfolio of value & growth driven fundamentally strong bluechip companies by following a research-focused investment approach. On the fixed income side, investments will be made in government securities, high rated corporate bonds and money market instruments.

63.09%

5.72%

4.70%

4.65%

3.99%

3.82%

3.45%

2.83%

2.49%

2.19%

1.85%

27.42%

3.18%

NAV as on 31st August 2017: ₹ 17.1696

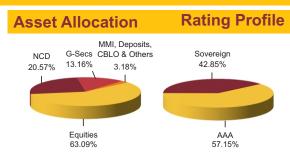
Asset held as on 31st August 2017: ₹ 3.54 Cr FUND MANAGER: Mr. Sumit Poddar (Equity), Mr. Ajit Kumar (Debt)

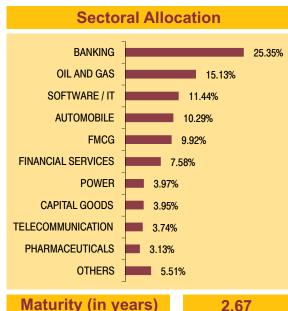
Holding SECURITIES GOVERNMENT SECURITIES 13.16% 8.27% Government Of India 2020 13.16% **CORPORATE DEBT** 20.57% 8.84% 8.95% LIC Housing Finance Ltd. 2020 5.87% 2.95% 2.91%

8.37% National Bank For Agri. And Rural Development 2020 8.75% Reliance Industries Ltd. 2020 8.55% Tata Sons Ltd. 2020
EQUITY
HDFC Bank Ltd. Housing Development Finance Corpn. Ltd. Reliance Industries Ltd. ITC Ltd. Infosys Ltd. ICICI Bank Ltd. Maruti Suzuki India Ltd. Larsen & Toubro Ltd. Kotak Mahindra Bank Ltd. GAIL (India) Ltd. Other Equity
MMI, Deposits, CBLO & Others












Modified Duration

2.27





Fund Update:

Exposure to equities has increased to 63.09% from 62.02% and MMI has slightly decreased to 3.18% from 3.71% on a MOM basis.

Titanium III fund continues to be predominantly invested in large cap stocks and highest rated fixed income instruments.

Pension Nourish Fund

SFIN No.ULIF00604/03/03BSLNOURISH109



Date of Inception: 12-Mar-03

About The Fund

OBJECTIVE: The objective of this Investment Fund Option is to generate consistent returns through active management of fixed income portfolio and focus on creating long-term equity portfolio, which will enhance yield of composite portfolio with minimum risk.

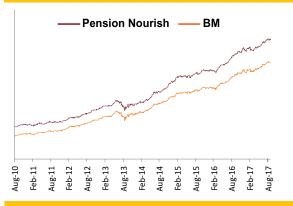
STRATEGY: To invest in fixed income securities with marginal exposure to equity up to 10% at low level of risk. This product is suitable for those who want to preserve their capital and earn steady return on investment through higher exposure to debt securities.

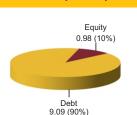
NAV as on 31st August 2017: ₹ 33.1157

BENCHMARK: BSE 100, Crisil Composite Bond Fund Index & Crisil Liquid Fund Index


Asset held as on 31st August 2017: ₹ 10.07 Cr

FUND MANAGER: Mr. Sumit Poddar (Equity), Mr. Ajit Kumar PPB (Debt)





AUM (in Cr)



SECURITIES

GOVERNMENT SECURITIES

CORPORATE DEBT

EQUITY

8.33% Government Of India 2026

8.3% Government Of India 20408.28% Government Of India 2027

7.59% Government Of India 2026

nent Of India 2026

intent Of India 2020

8.12% ONGC Mangalore Petrochemicals Limited 2019

8.4% Nuclear Power Corpn. Of India Ltd. 2028

10.7% Indian Railway Finance Corpn. Ltd. 2023

9.04% Rural Electrification Corpn. Ltd. 2019

9.95% Food Corporation Of India 2022

9.37% Power Finance Corpn. Ltd. 2024

8.9% Steel Authority Of India Ltd. 2019

9.15% Export Import Bank Of India 2022

Housing Development Finance Corpn. Ltd.

9.36% Power Finance Corpn. Ltd. 2021

9.74% Tata Sons Ltd. 2024

Other Corporate Debt

Reliance Industries Ltd.

HDFC Bank Ltd.

ITC Ltd.

Infosys Ltd.

ICICI Bank Ltd.

Other Equity

Bajaj Finance Ltd.

Larsen & Toubro Ltd.

Maruti Suzuki India Ltd.

IndusInd Bank Ltd.

35.67%

16.27%

Holding

8.20% 6.52%

4.68%

51.00%

9.73% 9.32%

> 9.10% 5.50%

> 4.38%

3.51%

2.98%

2.19%

2.16%

2.13%

0.01%

9.69%

0.84% 0.63%

0.61%

0.41%

0.36% 0.35%

0.34%

0.29% 0.23%

0.23% 5.40%

3.63%

Sectoral Allocation





8.03

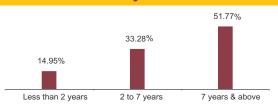
Yield to Maturity

7.12%

Modified Duration

5.18

Maturity Profile



MMI, Deposits, CBLO & Others

Fund Update:

Exposure to equities has slightly increased to 9.69% from 9.51% and MMI has decreased to 3.63% from 5.43% on a MOM basis.

Pension nourish fund continues to be predominantly invested in highest rated fixed income instruments.

Pension Growth Fund

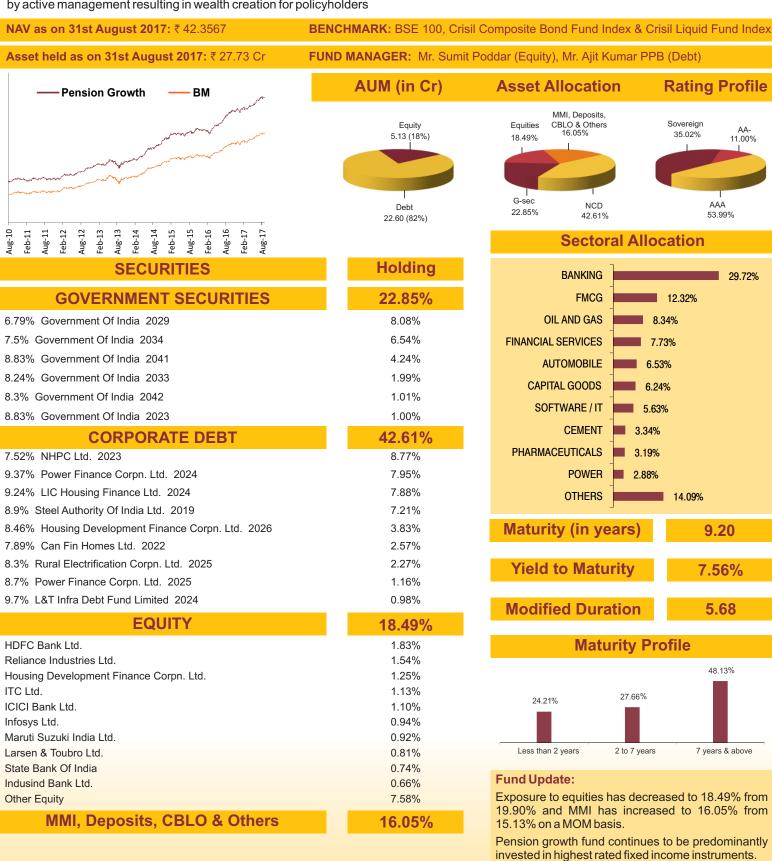
SFIN No.ULIF00504/03/03BSLIGROWTH109



About The Fund Date of Inception: 18-Mar-03

OBJECTIVE: This Investment Fund Option helps you grow your capital through enhanced returns over a medium to long term period through investments in equity and debt instruments, thereby providing a good balance between risk and return. This Investment Fund Option is suitable for those who want to earn a higher return on investment through balanced exposure to equity and debt securities.

STRATEGY: To earn capital appreciation by maintaining diversified equity portfolio and seek to earn regular return on the fixed income portfolio by active management resulting in wealth creation for policyholders



Pension Enrich Fund

SFIN No.ULIF00404/03/03BSLIENRICH109



Date of Inception: 12-Mar-03 **About The Fund**

OBJECTIVE: This Investment Fund Option helps build your capital and generate better returns at moderate level of risk, over a medium or long-term period through a proper balance of investment in equity and debt.

STRATEGY: To generate better return with moderate level of risk through active management of fixed income portfolio and focus on creating a long-term equity portfolio, which will enhance yield of the composite portfolio with low level of risk.

NAV as on 31st August 2017: ₹ 51.5659

BENCHMARK: BSE 100, Crisil Composite Bond Fund Index & Crisil Liquid Fund Index

FUND MANAGER: Mr. Dhrumil Shah (Equity), Mr. Ajit Kumar PPB (Debt)

Pension Enrich -Feb-13 Feb-14 Feb-15

Asset held as on 31st August 2017: ₹ 147.18 Cr

AUM (in Cr) Equity 51.11 (35%) Debt

96.06 (65%)

Asset Allocation Rating Profile MMI. Deposits. Sovereign G-sec CBLO & Others 12.66% 3.25% AA+ 2.76% 38.27% 24.01% 2.53% Equities NCD AAA 34.73% 38.73% 43.07%

Sectoral Allocation

SECURITIES

GOVERNMENT SECURITIES

8.28% Government Of India 2027 7.59% Government Of India 2026 8.3% Government Of India 2042

9.15% Government Of India 2024 8.6% Government Of India 2028

Holding 24.01%

9.28% 7.12% 4.56% 1.53% 1.52%

BANKING 22.76% OIL AND GAS 12.12% FINANCIAL SERVICES 9.88% **AUTOMOBILE** 8.44% **MANUFACTURING** 7.50% **FMCG** 5.95% **METAL** 4.29% **PHARMACEUTICALS** 3.77% CONSTRUCTION 3.33% **CAPITAL GOODS** 3.03% **OTHERS** 18.92%

CORPORATE DEBT

9.25% Power Grid Corpn. Of India Ltd. 2027 9.2% Cholamandalam Investment And Finance Co. Ltd. 2019 8.12% Export Import Bank Of India 2031

9.95% Food Corporation Of India 2022 9.55% Hindalco Industries Ltd. 2022

8.9% Steel Authority Of India Ltd. 2019

9.18% Housing Development Finance Corpn. Ltd. 2018

9.81% Power Finance Corpn. Ltd. 2018

8.74% Mahindra Rural Housing Finance Ltd 2019

9.37% Power Finance Corpn. Ltd. 2024

Housing Development Finance Corpn. Ltd.

Other Corporate Debt

38.73% 7.67%

5.07% 3 46% 2.26% 2.19% 2.04% 1.92% 1.89% 1.73% 1.50% 9.01%

Maturity (in years)

8.17

Yield to Maturity

7.24%

Modified Duration

5.17

EQUITY

HDFC Bank Ltd. ITC Ltd. Maruti Suzuki India Ltd. Indusind Bank Ltd. Reliance Industries Ltd. ICICI Bank Ltd.

Kotak Mahindra Bank Ltd. Infosys Ltd.

Federal Bank Ltd. Other Equity

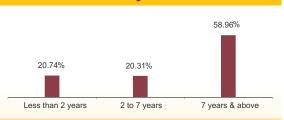
MMI, Deposits, CBLO & Others

34.73%

1.77% 1.73% 1.73% 1.57% 1.47% 1.39% 1.24% 1.09% 1.01% 0.79% 20.94%

2.53%

Maturity Profile



Fund Update:

Exposure to equities has increased to 34.73% from 33.94% and MMI has decreased to 2.53% from 3.43% on a MOM basis.

Pension enrich fund continues to be predominantly invested in large cap stocks and highest rated fixed income instruments.

Annexure as on 31st August 2017

Figures in percentage(%)



Birla Liquid Plus Fund		9.75% State Bank Of Bikaner And Jaipur 2020	0.57	9.37% Power Finance Corpn. Ltd. 2024	0.33
Biria Liquid Pius Fund		9.75% State Bank Of Bikaner And Jaipur 2018	0.57	9.25% LIC Housing Finance Ltd. 2022	0.32
Government Securities 4.1	3	9.75% State Bank Of Bikaner And Jaipur 2018	0.57	9.45% LIC Housing Finance Ltd. 2022	0.32
	1.13	9.75% State Bank Of Bikaner And Jaipur 2018	0.57	8.85% Axis Bank Ltd. 20249.5% Housing Development Finance Corpn. Ltd. 20	0.32 22 0.16
Corporate Debt 70.		9.75% State Bank Of Bikaner And Jaipur 2018	0.57	10.1% Power Grid Corpn. Of India Ltd. 2022	0.10
•	9.39 7.48	9.75% State Bank Of Bikaner And Jaipur 2018	0.57 0.57	2% Tata Steel Ltd. 2022	0.08
	7.35	9.75% State Bank Of Bikaner And Jaipur 2019 Cash & Cash Equivalent	7.20	MMI, Deposits, CBLO & Others	9.12
	6.45		7.20	UTI Mutual Fund	1.16
	5.54	Birla Income Advantage Fund		9% Corporation Bank 2018	0.74
· ·	1.67 1.64	Government Securities 38	3.93	9% Corporation Bank 2018 8.5% Bank Of Baroda 2018	0.74 0.60
	1.64	6.79% Government of India 2029	8.84	8.5% Corporation Bank 2018	0.00
·	1.60	7.61% Government of India 2030	5.44	8.75% Corporation Bank 2019	0.15
· · · · · · · · · · · · · · · · · · ·	3.54	6.97% Government of India 2026	5.27	9.75% State Bank Of Bikaner And Jaipur 2019	0.15 0.15
·	3.29	8.17% Government of India 2044	4.61	9.75% State Bank Of Bikaner And Jaipur 2019 9.75% State Bank Of Bikaner And Jaipur 2018	0.15
ŭ	2.80 2.79	8.21% State Government Of Rajasthan 2026 6.57% Government of India 2033	3.90 3.58	9.75% State Bank Of Bikaner And Jaipur 2019	0.15
·	1.49	8.13% Government of India 2045	2.13	9.75% State Bank Of Bikaner And Jaipur 2018	0.15 0.15
9.05% Sundaram Finance Ltd. 2018	1.49	6.79% Government of India 2027	1.51	9.75% State Bank Of Bikaner And Jaipur 2019 9.75% State Bank Of Bikaner And Jaipur 2019	0.15
9.5% Housing Development Finance Corpn. Ltd. 2017		6.62% Government of India 2051 8.83% Government of India 2041	1.38 0.87	9.75% State Bank Of Bikaner And Jaipur 2019	0.15
MMI, Deposits, CBLO & Others 25.3		8.97% Government of India 2030	0.67	9.75% State Bank Of Bikaner And Jaipur 2019	0.15
	7.85	8.3% Government of India 2040	0.50	Cash & Cash Equivalent	4.26
0 1	5.12 2.28	8.28% Government of India 2027	0.24	Birla Income Advantage Guarante	ed
	1.84	8.24% Government of India 2033	0.15	Government Securities	29.90
	1.84	Corporate Debt 5	1.95	7.35% Government of India 2024	7.71
	1.81).92	8.05% NTPC Ltd. 2026	2.32	8.17% Government of India 2044	4.38
).91	8.25% Tata Sons Ltd. 2022	2.28	7.61% Government of India 2030	3.91
·).91	8.85% Tata Capital Financial Services Limited 2019 7.2% Power Grid Corpn. Of India Ltd. 2027	2.26	7.59% Government of India 2029	3.51
·).87	8.12% ONGC Mangalore Petrochemicals Limited 2019		8.83% Government of India 2041 8.79% Government of India 2021	3.50 2.73
•).87).87	9.6% Hindalco Industries Ltd. 2022	1.60	8.6% Government of India 2028	1.66
·).87	8.45% Housing Development Finance Corpn. Ltd. 2026		8.13% Government of India 2045	1.65
Cash & Cash Equivalent -1	1.62	8.72% Kotak Mahindra Bank Ltd. 2022	1.55 1.55	8.3% Government of India 2040	0.83
Birla Assure Fund		8.2% Power Grid Corpn. Of India Ltd. 20258.75% Housing Development Finance Corpn. Ltd. 2021	1.55	Corporate Debt	64.05
Corporate Debt 80.8	00	Tata Motors Finance Ltd. 2019	1.53	8.12% Export Import Bank Of India 2031	3.95
	5.80	9.13% Cholamandalam Investment And		7.89% Can Fin Homes Ltd. 2022 8.5% Repco Home Finance Ltd 2019	3.79 3.76
	5.79	Finance Co. Ltd. 2019	1.21	7.63% PNB Housing Finance Limited 2020	3.75
	5.77	9.55% Hindalco Industries Ltd. 2022 8.83% Export Import Bank Of India 2023	1.19 1.11	7.55% Tube Investments Of India Ltd. 2020	3.74
9.81% Power Finance Corpn. Ltd. 2018	5.51	7.54% Gruh Finance Ltd. 2019	1.04	8.14% Nuclear Power Corpn. Of India Ltd. 2026 8.13% Power Grid Corpn. Of India Ltd. 2022	3.16 3.11
8.12% ONGC Mangalore Petrochemicals Limited 2019 3	3.51	6.99% Ultratech Cement Ltd. 2021	0.88	9.2% Cholamandalam Investment And	3.11
,	3.01	9.34% Rural Electrification Corpn. Ltd. 2024	0.82	Finance Co. Ltd. 2019	3.05
	2.99	7.68% Fullerton India Credit Co. Ltd. 2020	0.81	8.72% Kotak Mahindra Bank Ltd. 2022 9.13% Cholamandalam Investment And	2.35
•	2.98 2.98	8.93% Power Grid Corpn. Of India Ltd. 2025 8.4% Nuclear Power Corpn. Of India Ltd. 2029	0.81	Finance Co. Ltd. 2019	2.29
	2.96	8.85% NHPC Ltd. 2026	0.81	8.5% Indiabulls Housing Finance Ltd 2020	2.27
	2.96	8.4% Power Grid Corpn. Of India Ltd. 2029	0.80	7.9% Nirma Ltd. 2020 8.5% NHPC Ltd. 2030	2.25 2.03
8.85% Axis Finance Limited 2019	2.93	9.25% Reliance Jio Infocomm Limited 2024	0.80	9.25% Power Grid Corpn. Of India Ltd. 2027	1.68
7.89% Can Fin Homes Ltd. 2022	2.92	8.4% Power Grid Corpn. Of India Ltd. 2028	0.80	9.4% Rural Electrification Corpn. Ltd. 2021	1.61
·	2.91	8.5% NHPC Ltd. 2026 8.4% Power Grid Corpn. Of India Ltd. 2027	0.79 0.79	8.2% Power Finance Corpn. Ltd. 2025 Tata Motors Finance Ltd. 2019	1.55 1.54
•	2.90	8.4% Power Grid Corpn. Of India Ltd. 2026	0.79	10.5% AU Small Finance Bank Limited 2019	1.53
	2.89	8.5% NHPC Ltd. 2025	0.79	8.74% Mahindra Rural Housing Finance Ltd 2019	1.52
•	2.68 1.79	8.55% LIC Housing Finance Ltd. 2025	0.78	8.05% Repco Home Finance Ltd 2020 8.14% Nuclear Power Corpn. Of India Ltd. 2027	1.49 1.19
	1.75	8.44% Housing Development Finance Corpn. Ltd. 2026		9.25% Reliance Jio Infocomm Limited 2024	0.80
	1.74	9.39% Power Finance Corpn. Ltd. 2029 8.65% India Infradebt Ltd 2026	0.78 0.77	9.36% Power Finance Corpn. Ltd. 2021	0.80
	1.71	8.13% Power Grid Corpn. Of India Ltd. 2021	0.77	8.85% Axis Bank Ltd. 2024	0.80
10.5% AU Small Finance Bank Limited 2019	1.48	10.5% AU Small Finance Bank Limited 2019	0.76	8.84% Power Finance Corpn. Ltd. 2023 9.44% LIC Housing Finance Ltd. 2019	0.80 0.78
· · · · · · · · · · · · · · · · · · ·	1.47	9.2% Cholamandalam Investment And		8.4% Larsen & Toubro Ltd. 2020	0.77
•	1.20	Finance Co. Ltd. 2023 8.49% L&T Infra Debt Fund Limited 2025	0.76 0.76	8.37% NABARD 2020 8.51% India Infradoht Ltd. 2021	0.77
	l.19 l.18	8.49% L&T Infra Debt Fund Limited 2025 8.5% Repco Home Finance Ltd 2019	0.76	8.51% India Infradebt Ltd 2021 8.49% L&T Infra Debt Fund Limited 2025	0.77 0.76
	1.17	7.6% ICICI Bank Ltd. 2023	0.75	9% Indiabulls Housing Finance Ltd 2019	0.76
•	1.04	7.9% Nirma Ltd. 2020	0.75	7.54% Gruh Finance Ltd. 2019	0.75
	0.87	7.6% Axis Bank Ltd. 2023	0.75	9.23% LIC Housing Finance Ltd. 2022 9.81% Power Finance Corpn. Ltd. 2018	0.56 0.54
8.6% LIC Housing Finance Ltd. 2018).87	8.5% LIC Housing Finance Ltd. 2025	0.69	10.7% Indian Railway Finance Corpn. Ltd. 2023	0.44
	0.70	8.5% Indiabulls Housing Finance Ltd 2020 7.53% Ultratech Cement Ltd. 2026	0.60	9.48% Rural Electrification Corpn. Ltd. 2021	0.40
·	0.62	9.7% Tata Sons Ltd. 2022	0.56	8.7% Power Grid Corpn. Of India Ltd. 20239.04% Rural Electrification Corpn. Ltd. 2019	0.40 0.39
	0.62	9.75% Tata Motors Ltd. 2020	0.55	7.93% Power Grid Corpn. Of India Ltd. 2028	0.39
MMI, Deposits, CBLO & Others 19.		8.37% Rural Electrification Corpn. Ltd. 2020	0.54	8.85% NHPC Ltd. 2019	0.38
	3.54	8.95% HDFC Bank Ltd. 2022 9.74% Tata Sons Ltd. 2024	0.52 0.49	7.6% Axis Bank Ltd. 2023	0.38
	2.71	8.4% Power Grid Corpn. Of India Ltd. 2030	0.49	MMI, Deposits, CBLO & Others UTI Mutual Fund	6.06 1.74
	1.13).57	8.87% Export Import Bank Of India 2022	0.48	Birla Sun Life Mutual Fund	1.52
		8.2% Power Finance Corpn. Ltd. 2025	0.46	Cash & Cash Equivalent	2.79



Birla Protector Fund					
Government Securities	35.99	Equity	9.98	Corporate Debt	44.76
7.88% Government of India 2030	9.24	Housing Development Finance Corpn. Ltd.	0.56	8.76% HDB Financial Services Ltd 2017	3.31
7.59% Government of India 2029	5.16	ITC Ltd.	0.50	9.25% Power Grid Corpn. Of India Ltd. 2027	3.12
7.59% Government of India 2026	3.87	Maruti Suzuki India Ltd. IndusInd Bank Ltd.	0.45 0.42	8.65% Rural Electrification Corpn. Ltd. 2019	2.89
9.23% Government of India 2043	2.87	HDFC Bank Ltd.	0.41	9.81% Power Finance Corpn. Ltd. 2018	2.84
8.28% Government of India 2027	2.02	Reliance Industries Ltd.	0.40 0.36	8.5% Indian Railway Finance Corpn. Ltd. 2020	1.91
8.24% Government of India 2027	1.96	ICICI Bank Ltd. Infosys Ltd.	0.36	8.85% Axis Bank Ltd. 2024	1.85
8.33% Government of India 2026 7.95% Government of India 2032	1.75 1.71	Kotak Mahindra Bank Ltd.	0.23	8.5% NHPC Ltd. 2022	1.83
8.3% Government of India 2032	1.38	Hindustan Petroleum Corpn. Ltd. Federal Bank Ltd.	0.21 0.21	8.12% Export Import Bank Of India 2031	1.83
8.6% Government of India 2028	1.37	Zee Entertainment Enterprises Ltd.	0.21	Tata Motors Finance Ltd. 2019	1.78
7.5% Government of India 2034	1.29	Tata Motors Ltd.	0.20	8.65% India Infradebt Ltd 2020	1.78
8.83% Government of India 2041	1.16	Larsen & Toubro Ltd. NBCC India Limited	0.20 0.20	8.042% Bajaj Finance Ltd. 2021	1.75
8.32% Government of India 2032	0.96	UPL Limited	0.18	8.45% Housing Development Finance Corpn. Ltd. 2026	1.46
6.79% Government of India 2029	0.74	Sun Pharmaceutical Inds. Ltd.	0.18	8.4% Larsen & Toubro Ltd. 2020	1.43
8.13% Government of India 2022	0.43	Petronet LNG Ltd. Bajaj Finance Ltd.	0.18 0.17	8.19% Indian Railway Finance Corpn. Ltd. 2019	1.41
7.8% Government of India 2020	0.10	State Bank of India	0.16	8.9% Steel Authority Of India Ltd. 2019	1.38
Corporate Debt	50.60	Finolex Cables	0.16	8.5% Repco Home Finance Ltd 2019	1.05
2% Tata Steel Ltd. 2022	3.43	Escorts Limited Mahindra And Mahindra Ltd.	0.15 0.15	9.39% Power Finance Corpn. Ltd. 2029	0.99
9.57% Indian Railway Finance Corpn. Ltd. 2021	2.69	Future Retail Limited	0.13	9.35% Rural Electrification Corpn. Ltd. 2022	0.94
10.85% Rural Electrification Corpn. Ltd. 2018	2.31	Tata Communications Ltd. DCB Bank Limited	0.13 0.13	8.7% Power Finance Corpn. Ltd. 2020	0.93
8.9% Steel Authority Of India Ltd. 2019	1.97	Bajaj Finserv Ltd.	0.13	9.35% Power Grid Corpn. Of India Ltd. 2018	0.88
8.51% India Infradebt Ltd 2021	1.78	Chennai Petroleum Corporation Limited	0.13	8.84% Axis Finance Limited 2018	0.87
8.7% Sundaram Finance Ltd. 2017 9.25% Power Grid Corpn. Of India Ltd. 2027	1.56 1.39	Delta Corp Ltd. Raymond Ltd.	0.13 0.13	10.85% Rural Electrification Corpn. Ltd. 2018	0.83
9.25% Power Grid Corpn. Of India Ltd. 2021	1.33	Indraprastha Gas Ltd.	0.13	8.48% LIC Housing Finance Ltd. 2026	0.73
9.61% Power Finance Corpn. Ltd. 2021	1.33	Indian Oil Corpn. Ltd.	0.12	9.95% Tata Motors Ltd. 2020	0.73
8.88% Export Import Bank Of India 2022	1.33	Yes Bank Ltd.	0.12 0.12	8.3% Rural Electrification Corpn. Ltd. 2025	0.73
9.4% Rural Electrification Corpn. Ltd. 2021	1.33	S.P. Apparels Limited NMDC Ltd	0.12	8.72% Kotak Mahindra Bank Ltd. 2022	0.72
8.85% Axis Bank Ltd. 2024	1.32	Container Corpn. Of India Ltd.	0.11	8.74% Mahindra Rural Housing Finance Ltd 2019	0.70
9.55% Hindalco Industries Ltd. 2022	1.32	Hindalco Industries Ltd.	0.11	8.64% Power Grid Corpn. Of India Ltd. 2018	0.70
8.45% Housing Development Finance Corpn. Ltd. 20		GAIL (India) Ltd. Glenmark Pharmaceuticals Ltd.	0.10 0.10	9.39% Power Finance Corpn. Ltd. 2024	0.57
8.5% NHPC Ltd. 2021	1.29	Berger Paints India Ltd.	0.10	9.7% Power Finance Corpn. Ltd. 2018	0.54
9.32% Power Finance Corpn. Ltd. 2019	1.29	Bharat Forge Ltd. MRF Ltd.	0.10 0.09	9.61% Power Finance Corpn. Ltd. 2021	0.37
8.85% Bajaj Finance Ltd. 2021	1.28	Indian Bank	0.09	· ·	0.37
8.96% Power Finance Corpn. Ltd. 2019	1.28	Gujarat State Petronet Ltd.	0.09	8.85% Power Grid Corpn. Of India Ltd. 2022 9.75% Tata Motors Ltd. 2020	0.37
Tata Motors Finance Ltd. 2019	1.27	India Cements Ltd. Aurobindo Pharma Ltd.	0.09 0.09		0.37
8.042% Bajaj Finance Ltd. 2021	1.25	Grasim Industries Ltd.	0.09	8.49% L&T Infra Debt Fund Limited 2025	
8.76% HDB Financial Services Ltd 2017	1.23	Fortis Healthcare	0.08	8.12% ONGCMangalore Petrochemicals Limited 2019	0.35
7.6% Axis Bank Ltd. 2023	1.12	Capital First Limited Dalmia Bharat Limited	0.08 0.07	7.6% Housing Development Finance Corpn. Ltd. 2017	0.21
9.35% Rural Electrification Corpn. Ltd. 2022	1.05	Persistent Systems Ltd.	0.07	11.95% Housing Development Finance Corpn. Ltd. 2018	
9.34% Rural Electrification Corpn. Ltd. 2024	1.03	Ujjivan Financial Services Ltd	0.07	NABARD 2017	0.07
9.95% Food Corporation Of India 2022	0.95	Shoppers Stop Ltd. Interglobe Aviation Limited	0.07 0.06	9.74% Tata Sons Ltd. 2024	0.04
9.95% Tata Motors Ltd. 2020	0.78 0.77	Ramkrishna Forgings Limited	0.06	8.6% Steel Authority Of India Ltd. 2019	0.04
8.05% NTPC Ltd. 2026 8.74% Mahindra Rural Housing Finance Ltd 2019	0.77	Graphite India Limited	0.06	Equity	19.82
8.5% Repco Home Finance Ltd 2019	0.75	Bajaj Electricals Ltd. Maharashtra Seamless Ltd.	0.06 0.06	Housing Development Finance Corpn. Ltd.	1.11
9.5% Housing Development Finance Corpn. Ltd. 201		HCL Technologies Ltd.	0.05	ITC Ltd. Maruti Suzuki India Ltd.	0.99 0.87
8.05% Repco Home Finance Ltd 2020	0.74	Reliance Capital Ltd.	0.05	IndusInd Bank Ltd.	0.84
10.85% Rural Electrification Corpn. Ltd. 2018	0.69	MOIL Ltd Apollo Tyres Ltd.	0.05 0.05	HDFC Bank Ltd.	0.81
9.35% Power Grid Corpn. Of India Ltd. 2018	0.63	Siemens Ltd.	0.05	Reliance Industries Ltd. ICICI Bank Ltd.	0.79 0.71
8.84% Axis Finance Limited 2018	0.62	Karur Vysya Bank Ltd.	0.05	Kotak Mahindra Bank Ltd.	0.58
9.25% LIC Housing Finance Ltd. 2022	0.53	Muthoot Finance Ltd. Deepak Nitrite	0.04 0.03	Infosys Ltd.	0.56
8.85% Power Grid Corpn. Of India Ltd. 2022	0.53	Sonata Software Ltd	0.02	Federal Bank Ltd. Hindustan Petroleum Corpn. Ltd.	0.43 0.42
8.48% LIC Housing Finance Ltd. 2026	0.52	Aditya Birla Capital Limited	0.02	Zee Entertainment Enterprises Ltd.	0.41
8.72% Kotak Mahindra Bank Ltd. 2022	0.52	6% Zee Telefilms 2022 MMI, Deposits, CBLO & Others	0.01 3.43	Tata Motors Ltd.	0.40
9.65% Cholamandalam Investment And	0.50	Birla Sun Life Mutual Fund	0.61	Larsen & Toubro Ltd. Mahindra And Mahindra Ltd.	0.39 0.38
Finance Co. Ltd. 2018	0.50	Cash & Cash Equivalent	2.82	NBCC India Limited	0.38
7.54% Gruh Finance Ltd. 2019	0.50 0.45		2.02	Finolex Cables Sun Pharmaceutical Inds. Ltd.	0.35 0.34
8.8% Power Grid Corpn. Of India Ltd. 20199.7% Power Finance Corpn. Ltd. 2018	0.43	Birla Builder Fund		Bajaj Finance Ltd.	0.34
8.65% Rural Electrification Corpn. Ltd. 2020	0.43	Government Securities	32.45	State Bank of India	0.31
8.7% Power Finance Corpn. Ltd. 2020	0.38	8.28% Government of India 2027	6.12	Escorts Limited Vedanta Limited	0.30 0.30
9.75% Tata Motors Ltd. 2020	0.26	7.59% Government of India 2026	5.42	Petronet LNG Ltd.	0.27
8.3% Rural Electrification Corpn. Ltd. 2025	0.26	6.97% Government of India 2026	4.91	Future Retail Limited	0.27
8.37% NABARD 2020	0.26	8.17% Government of India 2044 7.88% Government of India 2030	3.83 3.69	DCB Bank Limited Bajaj Finserv Ltd.	0.26 0.26
8.19% Indian Railway Finance Corpn. Ltd. 2019	0.25	8.32% Government of India 2032	2.96	Delta Corp Ltd.	0.25
8.33% Indian Railway Finance Corpn. Ltd. 2019	0.25	8.79% Government of India 2021	1.68	Indraprastha Gas Ltd. Chennai Petroleum Corporation Limited	0.25 0.25
8.71% Can Fin Homes Ltd. 2018	0.25	7.95% Government of India 2032	1.58	Indian Oil Corpn. Ltd.	0.25
8.4% Power Grid Corpn. Of India Ltd. 2030	0.21	8.3% Government of India 2040 8.08% Government of India 2022	1.25 0.92	Raymond Ltd.	0.25
11% Power Finance Corpn. Ltd. 2018	0.15	7.8% Government of India 2021	0.10	ITD Cementation India Limited	0.24

Birla Sun Life
Insurance

Yes Bank Ltd.	0.24	Mahindra And Mahindra Ltd.	0.38	7.59% Government of India 2029	0.01
S.P. Apparels Limited	0.23	Sonata Software Ltd	0.38	7.8% Government of India 2020	0.01
NMDC Ltd	0.23	Axis Bank Ltd. Indian Oil Corpn. Ltd.	0.38 0.36	10.7% Government of India 2020 0.0	00001
Container Corpn. Of India Ltd.	0.22	Muthoot Finance Ltd.	0.35	Corporate Debt 3	3.50
UPL Limited	0.21	Delta Corp Ltd.	0.31	2% Tata Steel Ltd. 2022	1.03
Hindalco Industries Ltd. GAIL (India) Ltd.	0.21 0.20	Hindalco Industries Ltd.	0.31	10.75% Reliance Industries Ltd. 2018	0.82
Berger Paints India Ltd.	0.19	NBCC India Limited Kalpataru Power Transmission Ltd.	0.28 0.28	9.05% State Bank of India 2020	0.71
Glenmark Pharmaceuticals Ltd.	0.19	Tech Mahindra Ltd.	0.27	7.23% Power Finance Corpn. Ltd. 2027	0.57
Bharat Forge Ltd.	0.19	Glenmark Pharmaceuticals Ltd.	0.25	9.1% State Bank Of Mysore 2019	0.45
Indian Bank	0.19	DCB Bank Limited	0.25	8.55% Indian Railway Finance Corpn. Ltd. 2019	0.43
Gujarat State Petronet Ltd.	0.18	Britannia Industries Ltd. KPIT Technologies Limited	0.25 0.25	7.5% Apollo Tyres Ltd. 2023	0.43
India Cements Ltd.	0.18	Aurobindo Pharma Ltd.	0.25	10.85% Punjab National Bank 2023	0.40
Aurobindo Pharma Ltd.	0.18	ITD Cementation India Limited	0.25	9.02% Rural Electrification Corpn. Ltd. 2022	0.39
MRF Ltd.	0.18	Himatsingka Seide Limited	0.24	9.02% Tata Motors Ltd. 2021	0.38
Fortis Healthcare Dalmia Bharat Limited	0.15 0.15	Narayana Hrudayalaya Limited GAIL (India) Ltd.	0.24 0.24	9.15% Larsen & Toubro Ltd. 2020	0.38
Grasim Industries Ltd.	0.15	Hindustan Petroleum Corpn. Ltd.	0.24	8.95% Larsen & Toubro Ltd. 2020	0.38
Ujjivan Financial Services Ltd	0.13	S.P. Apparels Limited	0.18	8.27% Rural Electrification Corpn. Ltd. 2025	0.38
Shoppers Stop Ltd.	0.13	Future Retail Limited	0.17	8.03% Power Finance Corpn. Ltd. 2026	0.37
Interglobe Aviation Limited	0.13	Ujjivan Financial Services Ltd	0.17	8.525% LIC Housing Finance Ltd. 2020	0.37
Ramkrishna Forgings Limited	0.12	Prestige Estates Ltd Bharat Electronics Ltd.	0.16 0.14	8.15% Tata Steel Ltd. 2026	0.36
Graphite India Limited	0.12	Maharashtra Seamless Ltd.	0.14	7.3% Power Grid Corpn. Of India Ltd. 2027	0.36
Bajaj Electricals Ltd.	0.11	Sobha Limited	0.14	9.35% Rural Electrification Corpn. Ltd. 2022	0.34
Maharashtra Seamless Ltd.	0.11	Petronet LNG Ltd.	0.13	8.57% Rural Electrification Corpn. Ltd. 2024	0.31
Reliance Capital Ltd.	0.10	ManpasanDBeverages Limited NTPC Ltd.	0.13 0.13	9.75% Tata Motors Ltd. 2020	0.30
MOIL Ltd	0.10	Escorts Limited	0.13	8.37% NABARD 2020	0.30
Sonata Software Ltd Apollo Tyres Ltd.	0.10 0.10	Berger Paints India Ltd.	0.12	8.7% Power Finance Corpn. Ltd. 2020	0.30
Narayana Hrudayalaya Limited	0.10	Ceat Ltd.	0.12	8.36% Power Finance Corpn. Ltd. 2020 10.7% Indian Railway Finance Corpn. Ltd. 2023	0.30
Siemens Ltd.	0.09	Federal Bank Ltd.	0.12 0.09	8.63% L&T Infra Debt Fund Limited 2026	0.30
Karur Vysya Bank Ltd.	0.09	Dr. Reddys Laboratories Ltd. 6% Zee Telefilms 2022	0.09	9.9% Housing Development Finance Corpn. Ltd. 2018	0.30
Muthoot Finance Ltd.	0.08	MMI, Deposits, CBLO & Others	9.29	7.95% LIC Housing Finance Ltd. 2022	0.30
Deepak Nitrite	0.06	The state of the s	1.93	8.39% Housing Development Finance Corpn. Ltd. 2019	0.29
Vedanta Limited	0.04	Clearing Corporation Of India Ltd. 2017 UTI Mutual Fund	1.93 1.62	7.6% Axis Bank Ltd. 2023	0.29
6% Zee Telefilms 2022	0.04	Tata Mutual Fund	1.54	7.6% Tata Sons Ltd. 2021	0.29
Aditya Birla Capital Limited	0.03	Indiabulls Mutual Fund	1.27	11.95% Housing Development Finance Corpn. Ltd. 2018	0.28
MMI, Deposits, CBLO & Others	2.97	Birla Sun Life Mutual Fund Kotak MF	1.04 0.98	9.55% Hindalco Industries Ltd. 2022	0.28
Birla Sun Life Mutual Fund	0.35	Cash & Cash Equivalent	0.91	9% Export Import Bank Of India 2019	0.27
Cash & Cash Equivalent	2.62	Dido Folosco Found		9.15% Larsen & Toubro Ltd. 2019	0.26
Casii & Casii Equivalent	2.02	Birla Enhancer Fund		8.5% Indian Railway Finance Corpn. Ltd. 2020	0.26
Birla Balancer Fund		Government Securities	27.55	9.25% LIC Housing Finance Ltd. 2023	0.24
				9.15% State Bank Of Patiala 2020	0.24
Government Securities	51.77	9.23% Government of India 2043	3.41	9.3% Housing Development Finance Corpn. Ltd. 2021	0.23
8.17% Government of India 2044	8.48	8.6% Government of India 2028 8.83% Government of India 2023	2.99 1.89	8.48% Power Finance Corpn. Ltd. 2024	0.23
		9.2% Government of India 2030	1.57	8.78% Power Finance Corpn. Ltd. 2020	0.23
8.33% Government of India 2026	6.81	8.17% Government of India 2044	1.54	8.97% Tata Sons Ltd. 2020	0.22
8.97% Government of India 2030	6.31	6.97% Government of India 2026	1.36	8.65% India Infradebt Ltd 2020	0.22
8.2% Government of India 2022	5.64	7.88% Government of India 2030	1.31	8.44% Can Fin Homes Ltd. 2018	0.22
8.6% Government of India 2028	5.22	7.95% Government of India 2032	1.28	7.6% ICICI Bank Ltd. 2023	0.22
7.95% Government of India 2032	3.02	6.79% Government of India 2029	1.15	8.8% Power Grid Corpn. Of India Ltd. 2019	0.21 0.20
5.64% Government of India 2019	2.94	8.26% Government of India 2027	1.01	9.1% HDFCBankLtd. 2022	0.20
8.32% Government of India 2032	2.07	8.13% Government of India 2045	0.98	8.58% Housing Development Finance Corpn. Ltd. 2018 9.15% ICICI Bank Ltd. 2022	0.20
8.3% Government of India 2042	1.75	8.28% Government of India 2032	0.76	8.71% Can Fin Homes Ltd. 2018	0.13
8.79% Government of India 2021	1.69	8.33% Government of India 2026 8.24% Government of India 2027	0.74 0.67	8.72% Kotak Mahindra Bank Ltd. 2022	0.18
8.15% Government of India 2022	1.66	7.06% Government of India 2046	0.64	8.93% Power Grid Corpn. Of India Ltd. 2025	0.18
6.9% Government of India 2019	1.58	8.28% Government of India 2027	0.64	9.1% State Bank of India 2019	0.18
7% Government of India 2022	1.56	8.3% Government of India 2042	0.62	9.7% Tata Sons Ltd. 2022	0.18
8.08% Government of India 2022	1.32	8.15% Government of India 2022	0.54	8.5% Repco Home Finance Ltd 2019	0.17
8.83% Government of India 2023	0.86	8.2% Government of India 2025	0.39	9.18% Tata Sons Ltd. 2020	0.17
8.28% Government of India 2032	0.86	8.22% State Government of Punjab 2026	0.38	8.9% Steel Authority Of India Ltd. 2019	0.16
Corporate Debt	14.88	7.59% Government of India 2026 8.08% Government of India 2022	0.38 0.37	9.9% Tata Sons Ltd. 2024	0.16
9% Export Import Bank Of India 2019	4.18	6.79% Government of India 2022	0.37	8.7% Power Finance Corpn. Ltd. 2020	0.16
9.39% Power Finance Corpn. Ltd. 2019	3.26	8.2% Government of India 2022	0.31	8.5% NHPC Ltd. 2029	0.16
9.47% Power Grid Corpn. Of India Ltd. 2022	2.56	8.32% Government of India 2032	0.26	8.5% NHPC Ltd. 2028	0.16
9.35% Power Grid Corpn. Of India Ltd. 2021	1.69	8.4% Government of India 2024	0.23	9.35% Power Grid Corpn. Of India Ltd. 2021	0.16
·		8.79% Government of India 2021	0.20	9.6% Hindalco Industries Ltd. 2022	0.16
8.9% Steel Authority Of India Ltd. 2019	1.56	8.35% Government of India 2022	0.19	8.83% Export Import Bank Of India 2023 8.82% Rural Electrification Corpn. Ltd. 2023	0.15 0.15
10.85% Rural Electrification Corpn. Ltd. 2018	0.97	7% Government of India 2022 8.83% Government of India 2041	0.14 0.14	9.6% LIC Housing Finance Ltd. 2021	0.15
9.36% Power Finance Corpn. Ltd. 2021	0.67	8.24% Government of India 2033	0.14	9.9% Tata Motors Ltd. 2020	0.15
Equity	24.06	9.63% State Government Of Maharashtra 2024	0.13	8.14% Nuclear Power Corpn. Of India Ltd. 2026	0.15
HDFC Bank Ltd.	2.11	8.2% Government of India 2023	0.12	8.32% Power Grid Corpn. Of India Ltd. 2025	0.15
Housing Development Finance Corpn. Ltd.	1.59	7.94% Government of India 2021	0.09	8.29% Mahanagar Telephone Nigam Ltd. 2024	0.15
Reliance Industries Ltd. ITC Ltd.	1.54 1.01	10.45% Government of India 2018	0.07	8.95% HDFC Bank Ltd. 2022	0.15
Infosys Ltd.	0.91	8.19% Government of India 2020	0.07	8.3% Rural Electrification Corpn. Ltd. 2025	0.15
ICICI Bank Ltd.	0.87	10.18% Government of India 2026	0.06	8.3% GAIL (India) Ltd. 2023	0.15
Larsen & Toubro Ltd.	0.74	9.15% Government of India 2024 8.13% Government of India 2022	0.06 0.05	8.23% Rural Electrification Corpn. Ltd. 2025	0.15
Bajaj Finance Ltd. Maruti Suzuki India Ltd.	0.73 0.62	6.05% Government of India 2022	0.05	8.78% NTPC Ltd. 2020	0.15
Tata Motors Ltd.	0.62	7.8% Government of India 2013	0.05	9.05% State Bank Of Hyderabad 2020	0.15
Persistent Systems Ltd.	0.53	6.25% Government of India 2018	0.04	8.32% Power Grid Corpn. Of India Ltd. 2020	0.15
Ramkrishna Forgings Limited	0.53	8.3% Government of India 2023	0.04	9.2% L&T Housing Finance 2020	0.15
HCL Technologies Ltd. State Bank of India	0.52 0.50	8.3% Government of India 2040	0.03	8.75% Aditya Birla Finance Ltd. 2021	0.15
IndusinDBank Ltd.	0.50 0.49	8.24% Government of India 2018	0.03	8.2% Power Grid Corpn. Of India Ltd. 2020	0.15
Sun Pharmaceutical Inds. Ltd.	0.48	6.13% Government of India 2028	0.03	9.28% Export Import Bank Of India 2018	0.15
Bharti Airtel Ltd.	0.44	8.03% Government of India 2024 8.97% Government of India 2030	0.03 0.02	10.7% HDFC Bank Ltd. 2018	0.15
Kotak Mahindra Bank Ltd. Zee Entertainment Enterprises Ltd.	0.44 0.43	5.64% Government of India 2030	0.02	7.86% LIC Housing Finance Ltd. 2027 9.4% Blue Dart Express Limited 2018	0.15 0.15
Deepak Nitrite	0.43	8.2% Government of India 2019	0.01	9.4% Blue Dart Express Limited 2016 9.95% Tata Motors Ltd. 2020	0.15
Tata Communications Ltd.	0.39	8.15% Government of India 2022	0.01	8.9% Sundaram Finance Ltd. 2018	0.15
Idea Cellular Ltd.	0.39				



8.07% Energy Efficiency Services Limited 2021	0.15	9.5% Housing Development Finance Corpn. Ltd. 2017	0.07	8.74% Mahindra Rural Housing Finance Ltd 2019	0.01
8.96% Hero Fincorp Ltd 2018	0.15	7.25% Nuclear Power Corpn. Of India Ltd. 2027	0.07	9.25% Power Grid Corpn. Of India Ltd. 2017	0.01
9.8% State Bank Of Mysore 2017	0.14	7.25% Nuclear Power Corpn. Of India Ltd. 2029	0.07	·	
9.75% Punjab National Bank 2017	0.14	7.25% Nuclear Power Corpn. Of India Ltd. 2031	0.07	9.48% Rural Electrification Corpn. Ltd. 2021	0.01
*				8.76% HDB Financial Services Ltd 2017	0.01
9.23% LIC Housing Finance Ltd. 2022	0.14	7.25% Nuclear Power Corpn. Of India Ltd. 2028	0.07	9.04% Rural Electrification Corpn. Ltd. 2019	0.003
7.2% Power Grid Corpn. Of India Ltd. 2027	0.14	7.25% Nuclear Power Corpn. Of India Ltd. 2030	0.07	8.49% NTPC Ltd. 2025	0.002
9.7% Power Finance Corpn. Ltd. 2018	0.14	9.64% Power Grid Corpn. Of India Ltd. 2019	0.07	8.4% Power Grid Corpn. Of India Ltd. 2023	0.002
8.81% HDB Financial Services Ltd 2018	0.14	10.6% Indian Railway Finance Corpn. Ltd. 2018	0.07		
9.85% State Bank Of Bikaner And Jaipur 2018	0.13	8.32% Power Grid Corpn. Of India Ltd. 2030	0.07	Equity	30.50
9.44% Power Finance Corpn. Ltd. 2021	0.13	·	0.07	HDFC Bank Ltd.	2.37
9% Punjab National Bank 2019	0.13	9.39% Rural Electrification Corpn. Ltd. 2019		Reliance Industries Ltd.	1.97
	0.13	9.95% State Bank Of Hyderabad 2018	0.07		
9.75% Rural Electrification Corpn. Ltd. 2021		7.93% Power Grid Corpn. Of India Ltd. 2028	0.07	ITC Ltd.	1.79
9.45% LIC Housing Finance Ltd. 2022	0.12	10% HDB Financial Services Ltd 2019	0.07	Housing Development Finance Corpn. Ltd.	1.64
8.84% Power Grid Corpn. Of India Ltd. 2019	0.12	8.4% Nuclear Power Corpn. Of India Ltd. 2028	0.06	Infosys Ltd.	1.51
8.14% Nuclear Power Corpn. Of India Ltd. 2027	0.11	9.5% Housing Development Finance Corpn. Ltd. 2022	0.06	Maruti Suzuki India Ltd.	1.44
8.13% Power Grid Corpn. Of India Ltd. 2026	0.11	9.61% Power Finance Corpn. Ltd. 2021	0.06	ICICI Bank Ltd.	1.21
8.13% Power Grid Corpn. Of India Ltd. 2025	0.11	·			
8.13% Power Grid Corpn. Of India Ltd. 2023	0.11	9.25% LIC Housing Finance Ltd. 2022	0.06	Larsen & Toubro Ltd.	1.06
8.13% Power Grid Corpn. Of India Ltd. 2024	0.11	11% Power Finance Corpn. Ltd. 2018	0.06	Mahindra And Mahindra Ltd.	0.94
		8.14% Nuclear Power Corpn. Of India Ltd. 2028	0.06	Lakshmi Vilas Bank Ltd.	0.61
8.85% Axis Bank Ltd. 2024	0.11	11.08% LIC Housing Finance Ltd. 2018	0.06	Kotak Mahindra Bank Ltd.	0.59
9.3% Housing Development Finance Corpn. Ltd. 2017		9.25% Power Grid Corpn. Of India Ltd. 2018	0.06	Bharti Airtel Ltd.	0.58
10.85% Power Finance Corpn. Ltd. 2018	0.10	10.32% Sundaram Finance Ltd. 2018	0.06		
9.78% State Bank Of Bikaner And Jaipur 2022	0.10	9.35% Punjab National Bank 2023	0.06	Tata Motors Ltd.	0.58
NABARD 2018	0.10	The state of the s		Hindustan Unilever Ltd.	0.56
9.75% LIC Housing Finance Ltd. 2018	0.10	9.95% State Bank Of Travancore 2018	0.06	Power Grid Corpn. Of India Ltd.	0.54
9.35% State Bank Of Hyderabad 2023	0.10	9.2% Cholamandalam Investment And		State Bank of India	0.53
9.39% Power Finance Corpn. Ltd. 2029	0.10	Finance Co. Ltd. 2019	0.05	GAIL (India) Ltd.	0.51
7.6% Housing Development Finance Corpn. Ltd. 2017	0.09	9% Canara Bank 2018	0.05	Petronet LNG Ltd.	0.49
8.46% Housing Development Finance Corpn. Ltd. 2026	0.09	9.15% Export Import Bank Of India 2022	0.05		
		8.85% Power Grid Corpn. Of India Ltd. 2020	0.05	Hindustan Petroleum Corpn. Ltd.	0.48
8.6% Power Finance Corpn. Ltd. 2019	0.08	9.95% Food Corporation Of India 2022	0.05	Zee Entertainment Enterprises Ltd.	0.45
9.25% Power Grid Corpn. Of India Ltd. 2027	80.0		0.05	Bajaj Finance Ltd.	0.44
9.3% State Bank Of Patiala 2022	0.08	9.74% Tata Sons Ltd. 2024		Sun Pharmaceutical Inds. Ltd.	0.43
8.12% Export Import Bank Of India 2031	0.08	8.55% Power Finance Corpn. Ltd. 2021	0.05	Hindalco Industries Ltd.	0.43
9.34% Housing Development Finance Corpn. Ltd. 2024	0.08	8.82% Power Finance Corpn. Ltd. 2020	0.04	HCL Technologies Ltd.	0.41
8.54% NHPC Ltd. 2029	0.08	9.05% Petronet LNG Ltd. 2019	0.04	_	
9.71% Tata Sons Ltd. 2022	0.08	9.97% HDB Financial Services Ltd 2018	0.04	IndusInd Bank Ltd.	0.40
9.3% Power Grid Corpn. Of India Ltd. 2022	0.08	8.45% Bajaj Finance Ltd. 2026	0.04	Indian Oil Corpn. Ltd.	0.39
9.67% Tata Sons Ltd. 2022	0.08	8.4% Nuclear Power Corpn. Of India Ltd. 2029	0.04	MRF Ltd.	0.38
8.54% NHPC Ltd. 2028	0.08	9.43% Indian Railway Finance Corpn. Ltd. 2018	0.04	Ambuja Cements Ltd.	0.37
				Welspun India Limited	0.37
8.54% NHPC Ltd. 2027	0.08	11.15% Housing Development Finance Corpn. Ltd. 2018	0.04	Tata Communications Ltd.	0.37
9.15% Axis Bank Ltd. 2022	80.0	8.5% NHPC Ltd. 2030	0.04		
9.7% Power Finance Corpn. Ltd. 2021	0.08	8.7% Sundaram Finance Ltd. 2017	0.04	Grasim Industries Ltd.	0.36
8.4% Nuclear Power Corpn. Of India Ltd. 2026	0.08	8.13% Power Grid Corpn. Of India Ltd. 2031	0.04	Engineers India Ltd.	0.36
8.54% NHPC Ltd. 2026	0.08	8.13% Power Grid Corpn. Of India Ltd. 2030	0.04	RBL Bank Limited	0.35
9.55% Hindalco Industries Ltd. 2022	0.08	8.13% Power Grid Corpn. Of India Ltd. 2029	0.04	Future Retail Limited	0.35
8.5% NHPC Ltd. 2026	0.08	8.13% Power Grid Corpn. Of India Ltd. 2027	0.04	Aurobindo Pharma Ltd.	0.35
8.14% Nuclear Power Corpn. Of India Ltd. 2030	0.08	8.13% Power Grid Corpn. Of India Ltd. 2028	0.04	Tata Consultancy Services Ltd.	0.34
8.54% NHPC Ltd. 2025	0.08		0.04	Tata Chemicals Ltd.	
8.85% NHPC Ltd. 2023	0.08	8.13% Power Grid Corpn. Of India Ltd. 2022			0.33
		8.13% Power Grid Corpn. Of India Ltd. 2021	0.04	Tata Steel Ltd.	0.29
8.8% Power Grid Corpn. Of India Ltd. 2023	0.08	8.13% Power Grid Corpn. Of India Ltd. 2020	0.04	Vedanta Limited	0.28
8.54% Nuclear Power Corpn. Of India Ltd. 2023	0.08	7.52% NHPC Ltd. 2027	0.04	Persistent Systems Ltd.	0.26
8.54% NHPC Ltd. 2022	80.0	9.47% Power Grid Corpn. Of India Ltd. 2022	0.04	Bharat Forge Ltd.	0.26
8.54% NHPC Ltd. 2024	0.08	9.3% Power Grid Corpn. Of India Ltd. 2018	0.03	Ujjivan Financial Services Ltd	0.23
8.54% NHPC Ltd. 2023	0.08	NABARD 2019	0.03		0.22
8.49% NHPC Ltd. 2022	0.08	9.95% State Bank of India 2026	0.03	Delta Corp Ltd.	
9.18% Power Finance Corpn. Ltd. 2021	0.08	9.45% State Bank of India 2026	0.03	Coal India Ltd	0.22
8.49% NHPC Ltd. 2024	0.08	9.57% Indian Railway Finance Corpn. Ltd. 2021		NBCC India Limited	0.21
8.6% Power Finance Corpn. Ltd. 2024	0.08		0.03	Federal Bank Ltd.	0.20
8.49% NHPC Ltd. 2023	0.08	8.87% Export Import Bank Of India 2022	0.03	Asian Hotels (East) Ltd.	0.19
8.15% Power Grid Corpn. Of India Ltd. 2030	0.08	9% Export Import Bank Of India 2022	0.03	Kalpataru Power Transmission Ltd.	0.18
8.93% NTPC Ltd. 2021	0.08	9.51% LIC Housing Finance Ltd. 2019	0.03	Yes Bank Ltd.	0.18
8.54% NHPC Ltd. 2021	0.08	9.63% Rural Electrification Corpn. Ltd. 2019	0.03	NTPC Ltd.	
		9.81% Power Finance Corpn. Ltd. 2018	0.03		0.18
8.54% NHPC Ltd. 2020	0.08	8.05% Repco Home Finance Ltd 2020	0.03	Dr. Reddys Laboratories Ltd.	0.17
8.3% GAIL (India) Ltd. 2024	0.08	8.93% Power Grid Corpn. Of India Ltd. 2029	0.02	Music Broadcast Limited	0.17
8.3% GAIL (India) Ltd. 2025	80.0	8.93% Power Grid Corpn. Of India Ltd. 2028	0.02	Narayana Hrudayalaya Limited	0.16
8.64% Power Grid Corpn. Of India Ltd. 2020	0.08			S.P. Apparels Limited	0.16
8.15% Power Grid Corpn. Of India Ltd. 2025	0.08	8.93% Power Grid Corpn. Of India Ltd. 2027	0.02	Glenmark Pharmaceuticals Ltd.	0.16
8.75% Reliance Industries Ltd. 2020	0.08	8.93% Power Grid Corpn. Of India Ltd. 2026	0.02	Sunteck Realty Limited	0.16
7.93% Power Grid Corpn. Of India Ltd. 2027	0.07	8.93% Power Grid Corpn. Of India Ltd. 2024	0.02		
9.2% State Bank Of Hyderabad 2020	0.07	8.93% Power Grid Corpn. Of India Ltd. 2023	0.02	Mphasis Ltd.	0.16
8.5% Nuclear Power Corpn. Of India Ltd. 2019	0.07	8.93% Power Grid Corpn. Of India Ltd. 2022	0.02	Aditya Birla Capital Limited	0.08
7.93% Power Grid Corpn. Of India Ltd. 2026	0.07	8.93% Power Grid Corpn. Of India Ltd. 2021	0.02	6% Zee Telefilms 2022	0.03
8.54% NHPC Ltd. 2019	0.07	8.93% Power Grid Corpn. Of India Ltd. 2020	0.02	PSP Projects	0.03
8.49% NHPC Ltd. 2019	0.07	8.85% Tata Sons Ltd. 2023	0.02	MMI, Deposits, CBLO & Others	8.45
		8.93% Power Grid Corpn. Of India Ltd. 2019	0.02	-	
7.93% Power Grid Corpn. Of India Ltd. 2025	0.07	8.93% Power Grid Corpn. Of India Ltd. 2018	0.02	Birla Sun Life Mutual Fund	2.65
8.6% Indian Railway Finance Corpn. Ltd. 2019	0.07		0.02	Goldman Sachs Mutual Fund	1.26
7.93% Power Grid Corpn. Of India Ltd. 2023	0.07	9.65% Cholamandalam Investment And	0.00	UTI Mutual Fund	0.52
7.93% Power Grid Corpn. Of India Ltd. 2024	0.07	Finance Co. Ltd. 2018	0.02	Kotak MF	0.50
9.18% Housing Development Finance Corpn. Ltd. 2018	0.07	8.49% L&T Infra Debt Fund Limited 2025	0.02	Tata Mutual Fund	0.46
8.15% Power Grid Corpn. Of India Ltd. 2020	0.07	10.1% Power Grid Corpn. Of India Ltd. 2021	0.02	Clearing Corporation Of India Ltd. 2017	0.20
8.9% Indiabulls Housing Finance Ltd 2021	0.07	9.25% Power Grid Corpn. Of India Ltd. 2019	0.02	9.2% Axis Bank Ltd. 2019	0.14
9.15% Bank Of Baroda 2019	0.07	9.5% Housing Development Finance Corpn. Ltd. 2017	0.01	Indiabulls Mutual Fund	0.12
9.13% Cholamandalam Investment And		9.36% Power Finance Corpn. Ltd. 2021	0.01	7.25% HDFC Bank Ltd. 2017	0.07
Finance Co. Ltd. 2019	0.07	National Housing Bank 2019	0.01	9.5% Canara Bank 2019	0.07
8.55% India Infradebt Ltd 2020	0.07		0.01	9.75% State Bank Of Bikaner And Jaipur 2019	0.07
8.54% NHPC Ltd. 2018	0.07	NABARD 2018		7.4% Corporation Bank 2018	0.01
9.25% Power Grid Corpn. Of India Ltd. 2020		9.9% Housing Development Finance Corpn. Ltd. 2021	0.01	·	0.01
·	0.07	8.65% NTPC Ltd. 2019	0.01	9.11% Corporation Bank 2018 Cash & Cash Equivalent	
9.07% Rural Electrification Corpn. Ltd. 2018	0.07	10.5% AU Small Finance Bank Limited 2019	0.01	Cash & Cash Equivalent	2.41



Birla Creator Fund	MMI, Deposits, CBLO & Others	4.96	Birla Maximiser Fund	
Government Securities 23.51	Birla Sun Life Mutual Fund	3.09	Equity	89.28
9.23% Government of India 2043 5.02	UTI Mutual Fund Cash & Cash Equivalent	0.50 1.38	HDFC Bank Ltd.	6.83
8.28% Government of India 2027 2.80			Housing Development Finance Corpn. Ltd. ITC Ltd.	5.54 5.40
8.33% Government of India 2026 7.88% Government of India 2030 2.19	Birla Magnifier Fund		Reliance Industries Ltd.	5.08 4.10
6.79% Government of India 2029 1.43 8.6% Government of India 2028 1.14	Government Securities	8.69	Infosys Ltd. ICICI Bank Ltd.	3.96
7.59% Government of India 2026 0.96 8.24% Government of India 2027 0.91	Government of India 2018 Government of India 2018	3.95 2.27	Maruti Suzuki India Ltd. Larsen & Toubro Ltd.	3.68 3.18
8.13% Government of India 2022 0.70 8.28% Government of India 2032 0.68	Government of India 2018	1.34	Kotak Mahindra Bank Ltd.	2.46
8.83% Government of India 2041 0.60	Government of India 2018 Government of India 2017	0.62 0.46	Mahindra And Mahindra Ltd. State Bank of India	2.41 2.00
8.3% Government of India 2040 0.43	8.24% Government of India 2018	0.05	Nestle India Ltd.	1.64
8.79% Government of India 2021 0.33 8.2% Government of India 2022 0.29 8.08% Government of India 2022 0.22	Corporate Debt	1.09	Bharti Airtel Ltd. Tata Consultancy Services Ltd.	1.54 1.51
	8.58% Housing Development Finance Corpn. L		Indian Oil Corpn. Ltd. HCL Technologies Ltd.	1.50 1.45
Corporate Debt 23.73 9.4% Rural Electrification Corpn. Ltd. 2021 3.97	9.43% Indian Railway Finance Corpn. Ltd. 201		Ambuja Cements Ltd.	1.44
8.75% Housing Development Finance Corpn. Ltd. 2021 2.13 8.51% India Infradebt Ltd 2021 1.48	NABARD 2018	0.15	Hindustan Petroleum Corpn. Ltd. Aurobindo Pharma Ltd.	1.36 1.28
8.5% Repco Home Finance Ltd 2019 1.24 11% Power Finance Corpn. Ltd. 2018 1.17	9.5% Housing Development Finance Corpn. Ltd		Sun Pharmaceutical Inds. Ltd.	1.21
8.85% Axis Bank Ltd. 2024 1.10	9.81% Power Finance Corpn. Ltd. 2018 11% Power Finance Corpn. Ltd. 2018	0.10 0.05	Power Grid Corpn. Of India Ltd. Bajaj Finance Ltd.	1.16 1.12
8.12% Export Import Bank Of India 2031 1.08 8.5% NHPC Ltd. 2023 1.08	9.1% HDFC Bank Ltd. 2022	0.03	GE Power India Limited Lakshmi Vilas Bank Ltd.	1.11 1.09
8.72% Kotak Mahindra Bank Ltd. 2022 1.07 8.85% Bajaj Finance Ltd. 2021 1.06	Equity	78.07	Zee Entertainment Enterprises Ltd.	1.06
8.45% Indian Railway Finance Corpn. Ltd. 2018 1.05 8.9% Steel Authority Of India Ltd. 2019 0.92	HDFC Bank Ltd.	5.93	Grasim Industries Ltd. GAIL (India) Ltd.	1.05 1.04
9.39% Power Finance Corpn. Ltd. 2024 0.79 8.12% ONGC Mangalore Petrochemicals Limited 2019 0.73	Reliance Industries Ltd. ITC Ltd.	5.07 4.63	Tata Communications Ltd.	1.03
8.4% Larsen & Toubro Ltd. 2020 0.64	Housing Development Finance Corpn. Ltd.	4.21	Sanofi India Limited. Engineers India Ltd.	1.01 1.00
8.95% HDFC Bank Ltd. 2022 0.62 9.39% Power Finance Corpn. Ltd. 2029 0.59	Infosys Ltd. Maruti Suzuki India Ltd.	3.86 3.81	Coal India Ltd	0.99 0.99
10.6% Indian Railway Finance Corpn. Ltd. 2018 0.53 8.48% LIC Housing Finance Ltd. 2026 0.43	Larsen & Toubro Ltd.	2.74	Tata Chemicals Ltd. NTPC Ltd.	0.99
9.95% Tata Motors Ltd. 2020 0.43 8.74% Mahindra Rural Housing Finance Ltd 2019 0.42	ICICI Bank Ltd.	2.68	Mphasis Ltd. Vedanta Limited	0.91 0.90
7.9% Nirma Ltd. 2020 0.41	Mahindra And Mahindra Ltd. Bharti Airtel Ltd.	2.40 1.50	Tata Motors Ltd.	0.88
8.85% Power Grid Corpn. Of India Ltd. 2022 0.22	Kotak Mahindra Bank Ltd.	1.48	Bharat Electronics Ltd. KEC International Ltd.	0.87 0.84
8.7% Sundaram Finance Ltd. 2017 0.21 9.75% Tata Motors Ltd. 2020 0.07	Tata Motors Ltd. Hindustan Unilever Ltd.	1.47 1.44	Shoppers Stop Ltd.	0.80
8.5% Indiabulls Housing Finance Ltd 2020 0.04	State Bank of India	1.35	Hindalco Industries Ltd. Persistent Systems Ltd.	0.79 0.78
Housing Development Finance Corpn. Ltd. 2.6	GAIL (India) Ltd.	1.32	Dr. Reddys Laboratories Ltd.	0.75
Housing Development Finance Corpn. Ltd. 2.6' ITC Ltd. 2.4t IndusInd Bank Ltd. 2.09	Hindustan Petroleum Corpn. Ltd. Petronet LNG Ltd.	1.26 1.25	Bajaj Electricals Ltd. Glenmark Pharmaceuticals Ltd.	0.75 0.75
Maruti Suzuki India Ltd. 2.02	Future Retail Limited	1.22	Kalpataru Power Transmission Ltd. Petronet LNG Ltd.	0.75 0.74
HDFC Bank Ltd. 1.86 ICICI Bank Ltd. 1.74	Power Grid Corpn. Of India Ltd. Zee Entertainment Enterprises Ltd.	1.18 1.15	Blue Star Ltd.	0.74
Infosya Ltd. 1.22 Kotak Mahindra Bank Ltd. 1.20	Sun Pharmaceutical Inds. Ltd.	1.14	Deepak Nitrite Future Retail Limited	0.69 0.68
Hindustan Petroleum Corpn. Ltd. 1.05	IndusInd Bank Ltd. Bajaj Finance Ltd.	1.13 1.12	Delta Corp Ltd.	0.65
Zee Entertainment Enterprises Ltd. 1.0' Tata Motors Ltd. 0.99 Larsen & Toubro Ltd. 0.90	Hindalco Industries Ltd.	1.12	Federal Bank Ltd. ITD Cementation India Limited	0.56 0.55
Mahindra And Mahindra Ltd. 0.98	HCL Technologies Ltd.	1.06	Raymond Ltd. NBCC India Limited	0.52 0.50
Federal Bank Ltd. 0.9° NBCC India Limited 0.88	Lakshmi Vilas Bank Ltd. Indian Oil Corpn. Ltd.	1.03 1.00	Bharat Forge Ltd.	0.49
Bajaj Finance Ltd. 0.80		0.99	Indraprastha Gas Ltd. Ujjivan Financial Services Ltd	0.47 0.47
Sun Pharmaceutical Inds. Ltd. 0.79 Escorts Limited 0.76	Ambuja Cements Ltd. Sunteck Realty Limited	0.96 0.96	Narayana Hrudayalaya Limited	0.47
State Bank of India 0.73 Finolex Cables 0.73	Tata Communications Ltd.	0.94	BSE Limited Aditya Birla Capital Limited	0.45 0.23
Petronet LNG Ltd 0.69	Grasim industries Ltd.	0.94 0.92	6% Zee Telefilms 2022	0.12
Bajaj Finserv Ltd. 0.64	RBL Bank Limited	0.91	MMI, Deposits, CBLO & Others	10.72 2.91
O.6. O.6.	Aurobindo Pharma Ltd.	0.90 0.89	Clearing Corporation Of India Ltd. 2017 Goldman Sachs Mutual Fund	1.99
Delta Corp Ltd. 0.6' Indraprastha Gas Ltd. 0.6'	Tata Chemicals Ltd.	0.85	Kotak MF UTI Mutual Fund	1.80 1.73
Raymond Ltd. 0.55	Federal Bank Ltd.	0.77	Tata Mutual Fund	1.73
Raymond Ltd. 0.5t Yes Bank Ltd. 0.5t Chennal Petroleum Corporation Limited 0.5t NMDC Ltd 0.5t S.P. Apparels Limited 0.5t Hindalco Industries Ltd. 0.5t Container Corpn. Of India Ltd. 0.5t Berger Paints India Ltd. 0.4t	Tata Steel Ltd. Welspun India Limited	0.75 0.73	Birla Sun Life Mutual Fund Indiabulls Mutual Fund	0.54 0.23
NMDC Ltd 0.5t S.P. Apparels Limited 0.55 Hindalco Industries Ltd. 0.5t	Persistent Systems Ltd.	0.72	Cash & Cash Equivalent	-0.21
Container Corpn. Of India Ltd. 0.55	Vedanta Limited Bharat Forge Ltd.	0.70 0.66	Birla Maximiser Guaranteed Fu	ınd
GAIĽ (India) Ltd. 0.48	Mphasis Ltd.	0.66	Equity	88.60
Bharat Forge Ltd. 0.46 Gujarat State Petronet Ltd. 0.46	Hillian Financial Complete Ltd	0.62 0.60	HDFC Bank Ltd.	8.35
MRF I td 0.46	Coal India Ltd	0.56	Reliance Industries Ltd.	5.38 4.74
Glenmark Pharmaceuticals Ltd. 0.46 India Cements Ltd. 0.49	Delta Corp Ltd.	0.56 0.54	ITC Ltd. Infosys Ltd.	4.74
Aurobindo Pharma Ltd. 0.4' Fortis Healthcare 0.3	Yes Bank Ltd.	0.54	ICICI Bank Ltd.	4.02
Dalmia Bharat Limited 0.3 Capital First Limited 0.3	Kalpataru Power Transmission Ltd.	0.47	Larsen & Toubro Ltd. State Bank of India	3.79 3.72
Ujjivan Financial Services Ltd 0.33	NIFG Liu.	0.46 0.45	Mahindra And Mahindra Ltd.	3.43
Grasim Industries Ltd. 0.3 Interglobe Aviation Limited 0.3 Persistent Systems Ltd. 0.3(Graphite India Limited 0.30	Dr. Reddys Laboratories Ltd.	0.44	Tata Communications Ltd. GAIL (India) Ltd.	3.35 3.02
Graphite India Limited 0.30 Ramkrishna Forgings Limited 0.30	ivarayana muuayalaya Liinileu	0.42 0.41	Kotak Mahindra Bank Ltd.	2.83
Shoppers Stop Ltd. 0.29	Aditya Birla Capital Limited	0.20	Maruti Suzuki India Ltd. Hindustan Petroleum Corpn. Ltd.	2.31 2.03
Bajaj Electricals Ltd. 0.2t Maharashtra Seamless Ltd. 0.2: Reliance Capital Ltd. 0.2t	0 % Zee lelellillis 2022	0.09	Raymond Ltd.	1.92
MOIL Ltd 0.26	mimi, Deposits, ODEO & Others	12.14	Indian Oil Corpn. Ltd. Sun Pharmaceutical Inds. Ltd.	1.87 1.80
Apollo Tyres Ltd. 0.24 HCL Technologies Ltd. 0.24	Goldman Sachs Mutual Fund	4.34 1.93	Grasim Industries Ltd.	1.80
Siemens Ltd. 0.23 Narayana Hrudayalaya Limited 0.23	UTI Mutual Fund	1.93	Engineers India Ltd.	1.66
Narayana Hrudayalaya Limited 0.22 Karur Vysya Bank Ltd. 0.23 Muthoot Finance Ltd. 0.15	Birla Sun Life Mutual Fund	1.27	Tata Consultancy Services Ltd. Hindustan Unilever Ltd.	1.65 1.62
Deepak Nitrite 0.16	Kotak MF	1.17	Tata Motors Ltd.	1.51
Sonata Software Ltd	Tata Mutual Fund Cash & Cash Equivalent	0.72 0.86	L&T Finance Holdings Ltd Nestle India Ltd.	1.51 1.51
0.00 Loc roleming 2022	_aon a saon Equivalent	0.00		7.01

Birla Sun Life
Insurance

Hindalco Industries Ltd.	1.45	India Cements Ltd.	1.25	Container Corpn. Of India Ltd.	0.97
Housing Development Finance Corpn. Ltd.	1.29	Bajaj Finserv Ltd.	1.24	Gujarat State Fertilizers & Chemicals Ltd	0.96
KEC International Ltd.	1.27	Delta Corp Ltd.	1.19	NBCC India Limited	0.96
Indraprastha Gas Ltd.	1.20	Graphite India Limited	1.18		
Deepak Nitrite	1.16	PSP Projects	1.15	Bajaj Electricals Ltd.	0.93
Ambuja Cements Ltd.	1.05	Magma Fincorp Ltd. DCB Bank Limited	1.14 1.13	Kalpataru Power Transmission Ltd.	0.92
Aurobindo Pharma Ltd.	1.00	Bharat Electronics Ltd.	1.10	Hero Motocorp Limited	0.91
Ultratech Cement Ltd.	1.00	GE Power India Limited	1.06	Mphasis Ltd.	0.89
Blue Star Ltd.	0.99	IFB Industries	1.06	Blue Star Ltd.	0.88
Apollo Tyres Ltd.	0.96	NMDC Ltd	1.05	Shree Cement Ltd.	0.87
IndusInd Bank Ltd.	0.94	Sun Pharmaceutical Inds. Ltd.	1.03		
India Cements Ltd.	0.88	Escorts Limited	1.02	Siemens Ltd.	0.87
Petronet LNG Ltd.	0.87	Karur Vysya Bank Ltd.	1.00	Mahanagar Gas Ltd	0.86
ITD Cementation India Limited	0.81	National Aluminium Co. Ltd.	0.99	Castrol India Ltd.	0.85
LIC Housing Finance Ltd.	0.80	Fortis Healthcare Lakshmi Vilas Bank Ltd.	0.98 0.97	UPL Limited	0.85
Tata Chemicals Ltd.	0.79	Century Plyboards (India) Limited	0.97	Narayana Hrudayalaya Limited	0.85
Dr. Reddys Laboratories Ltd.	0.72	Somany Ceramics Limited	0.94	AIA Engineering Ltd.	0.82
Cipla Ltd.	0.64	Sonata Software Ltd	0.94		
Power Grid Corpn. Of India Ltd.	0.63	Bharat Forge Ltd.	0.92	Aurobindo Pharma Ltd.	0.81
Oil And Natural Gas Corpn. Ltd.	0.63	MRF Ltd.	0.90	Colgate-Palmolive (India) Ltd.	0.80
Ujjivan Financial Services Ltd	0.56	Gujarat State Petronet Ltd.	0.90	Bajaj AUto Ltd.	0.79
Glenmark Pharmaceuticals Ltd.	0.47	Indian Bank	0.87	S.P. Apparels Limited	0.75
Aditya Birla Capital Limited	0.36	Siemens Ltd.	0.86	Cipla Ltd.	0.73
•	_	S.P. Apparels Limited	0.86	Bajaj Corp Ltd.	0.72
MMI, Deposits, CBLO & Others	11.40	PI Industries Limited Indian Oil Corpn. Ltd.	0.63 0.61	NIIt Technolgies Ltd	0.60
Clearing Corporation Of India Ltd. 2017	6.39	MOIL Ltd	0.50	•	
Tata Mutual Fund Kotak MF	1.74	Reliance Capital Ltd.	0.50	Motherson Sumi Systems Ltd.	0.59
	1.61	RBL Bank Limited	0.50	Dabur India Ltd.	0.59
UTI Mutual Fund	1.55 0.11	Kalpataru Power Transmission Ltd.	0.48	Future Retail Limited	0.56
Cash & Cash Equivalent	0.11	Ceat Ltd.	0.47	HCL Technologies Ltd.	0.55
Birla Super 20 Fund		Ujjivan Financial Services Ltd	0.43	Greaves Cotton Ltd.	0.46
		Majesco Limited	0.38	Oil And Natural Gas Corpn. Ltd.	0.40
Equity	90.34	Shankara Building Products Ltd	0.36	•	0.32
HDFC Bank Ltd.	9.97	Talwalkars Better Value Fitness Ltd Sanofi India Limited.	0.23 0.10	Astral Poly Technik Limited	0.29
ITC Ltd.	8.29	J K Lakshmi Cement Ltd.	0.10	MMI, Deposits, CBLO & Others	13.97
Reliance Industries Ltd.	7.75	Grindwell Norton	0.09		
Infosys Ltd.	6.55	Blue Star Ltd.	0.05	Clearing Corporation Of India Ltd. 2017	12.43
ICICI Bank Ltd.	6.40	City Union Bank	0.02	Cash & Cash Equivalent	1.55
Larsen & Toubro Ltd.	5.05	Shoppers Stop Ltd.	0.02		
Maruti Suzuki India Ltd.	5.05	MMI Danasita CDI O 9 Others	0.45	Birla Value & Momentum Fund	
Housing Development Finance Corpn. Ltd.	4.96	MMI, Deposits, CBLO & Others	3.15		
Mahindra And Mahindra Ltd.	4.80	Birla Sun Life Mutual Fund	1.62	Equity	85.20
Nestle India Ltd.	4.23	Kotak MF	1.01		
Tata Consultancy Services Ltd.	4.09	Tata Mutual Fund	0.59	Hindustan Petroleum Corpn. Ltd.	3.77
Indian Oil Corpn. Ltd.	3.49	UTI Mutual Fund	0.35	Bajaj Corp Ltd.	3.54
Ambuja Cements Ltd. State Bank of India	3.24 2.93	Cash & Cash Equivalent	-0.43	Bharat Petroleum Corpn. Ltd.	3.41
Coal India Ltd		1		PTC India Ltd.	3.09
				. To make Etc.	
	2.68	Pirlo Puro Equity Fund		DB Corp Ltd.	3.08
NTPC Ltd.	2.38	Birla Pure Equity Fund			3.08 2.99
NTPC Ltd. Aurobindo Pharma Ltd.	2.38 2.38			DB Corp Ltd.	
NTPC Ltd. Aurobindo Pharma Ltd. Tata Chemicals Ltd.	2.38 2.38 2.11	Birla Pure Equity Fund Equity	86.03	DB Corp Ltd. National Aluminium Co. Ltd. Indiabulls Housing Finance Ltd	2.99
NTPC Ltd. Aurobindo Pharma Ltd.	2.38 2.38	Equity		DB Corp Ltd. National Aluminium Co. Ltd.	2.99 2.97
NTPC Ltd. Aurobindo Pharma Ltd. Tata Chemicals Ltd. Zee Entertainment Enterprises Ltd. Bharti Airtel Ltd.	2.38 2.38 2.11 2.05 1.93	Equity Reliance Industries Ltd.	6.13	DB Corp Ltd. National Aluminium Co. Ltd. Indiabulls Housing Finance Ltd Sonata Software Ltd NHPC Ltd.	2.99 2.97 2.93 2.78
NTPC Ltd. Aurobindo Pharma Ltd. Tata Chemicals Ltd. Zee Entertainment Enterprises Ltd. Bharti Airtel Ltd. MMI, Deposits, CBLO & Others	2.38 2.38 2.11 2.05 1.93	Equity Reliance Industries Ltd. Maruti Suzuki India Ltd.	6.13 2.81	DB Corp Ltd. National Aluminium Co. Ltd. Indiabulls Housing Finance Ltd Sonata Software Ltd NHPC Ltd. Greaves Cotton Ltd.	2.99 2.97 2.93 2.78 2.74
NTPC Ltd. Aurobindo Pharma Ltd. Tata Chemicals Ltd. Zee Entertainment Enterprises Ltd. Bharti Airtel Ltd. MMI, Deposits, CBLO & Others Clearing Corporation Of India Ltd. 2017	2.38 2.38 2.11 2.05 1.93 9.66 4.65	Equity Reliance Industries Ltd. Maruti Suzuki India Ltd. Indian Oil Corpn. Ltd.	6.13 2.81 2.59	DB Corp Ltd. National Aluminium Co. Ltd. Indiabulls Housing Finance Ltd Sonata Software Ltd NHPC Ltd. Greaves Cotton Ltd. HCL Technologies Ltd.	2.99 2.97 2.93 2.78 2.74 2.71
NTPC Ltd. Aurobindo Pharma Ltd. Tata Chemicals Ltd. Zee Entertainment Enterprises Ltd. Bharti Airtel Ltd. MMI, Deposits, CBLO & Others	2.38 2.38 2.11 2.05 1.93 9.66 4.65 1.71	Equity Reliance Industries Ltd. Maruti Suzuki India Ltd. Indian Oil Corpn. Ltd. Nestle India Ltd.	6.13 2.81 2.59 2.54	DB Corp Ltd. National Aluminium Co. Ltd. Indiabulls Housing Finance Ltd Sonata Software Ltd NHPC Ltd. Greaves Cotton Ltd. HCL Technologies Ltd. Indian Oil Corpn. Ltd.	2.99 2.97 2.93 2.78 2.74 2.71 2.69
NTPC Ltd. Aurobindo Pharma Ltd. Tata Chemicals Ltd. Zee Entertainment Enterprises Ltd. Bharti Airtel Ltd. MMI, Deposits, CBLO & Others Clearing Corporation Of India Ltd. 2017	2.38 2.38 2.11 2.05 1.93 9.66 4.65	Equity Reliance Industries Ltd. Maruti Suzuki India Ltd. Indian Oil Corpn. Ltd. Nestle India Ltd. Larsen & Toubro Ltd.	6.13 2.81 2.59 2.54 2.42	DB Corp Ltd. National Aluminium Co. Ltd. Indiabulls Housing Finance Ltd Sonata Software Ltd NHPC Ltd. Greaves Cotton Ltd. HCL Technologies Ltd. Indian Oil Corpn. Ltd. Oracle Financial Services Software Ltd.	2.99 2.97 2.93 2.78 2.74 2.71 2.69 2.60
NTPC Ltd. Aurobindo Pharma Ltd. Tata Chemicals Ltd. Zee Entertainment Enterprises Ltd. Bharti Airtel Ltd. MMI, Deposits, CBLO & Others Clearing Corporation Of India Ltd. 2017 UTI Mutual Fund	2.38 2.38 2.11 2.05 1.93 9.66 4.65 1.71	Equity Reliance Industries Ltd. Maruti Suzuki India Ltd. Indian Oil Corpn. Ltd. Nestle India Ltd.	6.13 2.81 2.59 2.54	DB Corp Ltd. National Aluminium Co. Ltd. Indiabulls Housing Finance Ltd Sonata Software Ltd NHPC Ltd. Greaves Cotton Ltd. HCL Technologies Ltd. Indian Oil Corpn. Ltd. Oracle Financial Services Software Ltd. Vedanta Limited	2.99 2.97 2.93 2.78 2.74 2.71 2.69 2.60 2.50
NTPC Ltd. Aurobindo Pharma Ltd. Tata Chemicals Ltd. Zee Entertainment Enterprises Ltd. Bharti Airtel Ltd. MMI, Deposits, CBLO & Others Clearing Corporation Of India Ltd. 2017 UTI Mutual Fund Kotak MF	2.38 2.38 2.11 2.05 1.93 9.66 4.65 1.71 1.35	Equity Reliance Industries Ltd. Maruti Suzuki India Ltd. Indian Oil Corpn. Ltd. Nestle India Ltd. Larsen & Toubro Ltd.	6.13 2.81 2.59 2.54 2.42	DB Corp Ltd. National Aluminium Co. Ltd. Indiabulls Housing Finance Ltd Sonata Software Ltd NHPC Ltd. Greaves Cotton Ltd. HCL Technologies Ltd. Indian Oil Corpn. Ltd. Oracle Financial Services Software Ltd. Vedanta Limited SJVN Limited	2.99 2.97 2.93 2.78 2.74 2.71 2.69 2.60 2.50 2.44
NTPC Ltd. Aurobindo Pharma Ltd. Tata Chemicals Ltd. Zee Entertainment Enterprises Ltd. Bharti Airtel Ltd. MMI, Deposits, CBLO & Others Clearing Corporation Of India Ltd. 2017 UTI Mutual Fund Kotak MF Tata Mutual Fund Birla Sun Life Mutual Fund	2.38 2.38 2.11 2.05 1.93 9.66 4.65 1.71 1.35 1.14	Equity Reliance Industries Ltd. Maruti Suzuki India Ltd. Indian Oil Corpn. Ltd. Nestle India Ltd. Larsen & Toubro Ltd. Manpasand Beverages Limited GAIL (India) Ltd.	6.13 2.81 2.59 2.54 2.42 2.38 2.24	DB Corp Ltd. National Aluminium Co. Ltd. Indiabulls Housing Finance Ltd Sonata Software Ltd NHPC Ltd. Greaves Cotton Ltd. HCL Technologies Ltd. Indian Oil Corpn. Ltd. Oracle Financial Services Software Ltd. Vedanta Limited SJVN Limited Coal India Ltd	2.99 2.97 2.93 2.78 2.74 2.71 2.69 2.60 2.50 2.44 2.43
NTPC Ltd. Aurobindo Pharma Ltd. Tata Chemicals Ltd. Zee Entertainment Enterprises Ltd. Bharti Airtel Ltd. MMI, Deposits, CBLO & Others Clearing Corporation Of India Ltd. 2017 UTI Mutual Fund Kotak MF Tata Mutual Fund Birla Sun Life Mutual Fund Cash & Cash Equivalent	2.38 2.38 2.11 2.05 1.93 9.66 4.65 1.71 1.35	Equity Reliance Industries Ltd. Maruti Suzuki India Ltd. Indian Oil Corpn. Ltd. Nestle India Ltd. Larsen & Toubro Ltd. Manpasand Beverages Limited GAIL (India) Ltd. Hindustan Unilever Ltd.	6.13 2.81 2.59 2.54 2.42 2.38 2.24 2.16	DB Corp Ltd. National Aluminium Co. Ltd. Indiabulls Housing Finance Ltd Sonata Software Ltd NHPC Ltd. Greaves Cotton Ltd. HCL Technologies Ltd. Indian Oil Corpn. Ltd. Oracle Financial Services Software Ltd. Vedanta Limited SJVN Limited Coal India Ltd Oil And Natural Gas Corpn. Ltd.	2.99 2.97 2.93 2.78 2.74 2.71 2.69 2.60 2.50 2.44 2.43 2.40
NTPC Ltd. Aurobindo Pharma Ltd. Tata Chemicals Ltd. Zee Entertainment Enterprises Ltd. Bharti Airtel Ltd. MMI, Deposits, CBLO & Others Clearing Corporation Of India Ltd. 2017 UTI Mutual Fund Kotak MF Tata Mutual Fund Birla Sun Life Mutual Fund	2.38 2.38 2.11 2.05 1.93 9.66 4.65 1.71 1.35 1.14	Equity Reliance Industries Ltd. Maruti Suzuki India Ltd. Indian Oil Corpn. Ltd. Nestle India Ltd. Larsen & Toubro Ltd. Manpasand Beverages Limited GAIL (India) Ltd. Hindustan Unilever Ltd. Britannia Industries Ltd.	6.13 2.81 2.59 2.54 2.42 2.38 2.24 2.16 2.03	DB Corp Ltd. National Aluminium Co. Ltd. Indiabulls Housing Finance Ltd Sonata Software Ltd NHPC Ltd. Greaves Cotton Ltd. HCL Technologies Ltd. Indian Oil Corpn. Ltd. Oracle Financial Services Software Ltd. Vedanta Limited SJVN Limited Coal India Ltd Oil And Natural Gas Corpn. Ltd. Mphasis Ltd.	2.99 2.97 2.93 2.78 2.74 2.71 2.69 2.60 2.50 2.44 2.43 2.40 2.33
NTPC Ltd. Aurobindo Pharma Ltd. Tata Chemicals Ltd. Zee Entertainment Enterprises Ltd. Bharti Airtel Ltd. MMI, Deposits, CBLO & Others Clearing Corporation Of India Ltd. 2017 UTI Mutual Fund Kotak MF Tata Mutual Fund Birla Sun Life Mutual Fund Cash & Cash Equivalent Birla Multiplier Fund	2.38 2.38 2.11 2.05 1.93 9.66 4.65 1.71 1.35 1.14 0.76 0.05	Equity Reliance Industries Ltd. Maruti Suzuki India Ltd. Indian Oil Corpn. Ltd. Nestle India Ltd. Larsen & Toubro Ltd. Manpasand Beverages Limited GAIL (India) Ltd. Hindustan Unilever Ltd. Britannia Industries Ltd. PSP Projects	6.13 2.81 2.59 2.54 2.42 2.38 2.24 2.16 2.03 1.99	DB Corp Ltd. National Aluminium Co. Ltd. Indiabulls Housing Finance Ltd Sonata Software Ltd NHPC Ltd. Greaves Cotton Ltd. HCL Technologies Ltd. Indian Oil Corpn. Ltd. Oracle Financial Services Software Ltd. Vedanta Limited SJVN Limited Coal India Ltd Oil And Natural Gas Corpn. Ltd. Mphasis Ltd. Gujarat Industries Power Company Limited	2.99 2.97 2.93 2.78 2.74 2.71 2.69 2.60 2.50 2.44 2.43 2.40 2.33 2.16
NTPC Ltd. Aurobindo Pharma Ltd. Tata Chemicals Ltd. Zee Entertainment Enterprises Ltd. Bharti Airtel Ltd. MMI, Deposits, CBLO & Others Clearing Corporation Of India Ltd. 2017 UTI Mutual Fund Kotak MF Tata Mutual Fund Birla Sun Life Mutual Fund Cash & Cash Equivalent	2.38 2.38 2.11 2.05 1.93 9.66 4.65 1.71 1.35 1.14	Equity Reliance Industries Ltd. Maruti Suzuki India Ltd. Indian Oil Corpn. Ltd. Nestle India Ltd. Larsen & Toubro Ltd. Manpasand Beverages Limited GAIL (India) Ltd. Hindustan Unilever Ltd. Britannia Industries Ltd. PSP Projects Petronet LNG Ltd.	6.13 2.81 2.59 2.54 2.42 2.38 2.24 2.16 2.03 1.99 1.90	DB Corp Ltd. National Aluminium Co. Ltd. Indiabulls Housing Finance Ltd Sonata Software Ltd NHPC Ltd. Greaves Cotton Ltd. HCL Technologies Ltd. Indian Oil Corpn. Ltd. Oracle Financial Services Software Ltd. Vedanta Limited SJVN Limited Coal India Ltd Oil And Natural Gas Corpn. Ltd. Mphasis Ltd. Gujarat Industries Power Company Limited Interglobe Aviation Limited	2.99 2.97 2.93 2.78 2.74 2.71 2.69 2.60 2.50 2.44 2.43 2.40 2.33 2.16 2.09
NTPC Ltd. Aurobindo Pharma Ltd. Tata Chemicals Ltd. Zee Entertainment Enterprises Ltd. Bharti Airtel Ltd. MMI, Deposits, CBLO & Others Clearing Corporation Of India Ltd. 2017 UTI Mutual Fund Kotak MF Tata Mutual Fund Birla Sun Life Mutual Fund Cash & Cash Equivalent Birla Multiplier Fund	2.38 2.38 2.11 2.05 1.93 9.66 4.65 1.71 1.35 1.14 0.76 0.05	Equity Reliance Industries Ltd. Maruti Suzuki India Ltd. Indian Oil Corpn. Ltd. Nestle India Ltd. Larsen & Toubro Ltd. Manpasand Beverages Limited GAIL (India) Ltd. Hindustan Unilever Ltd. Britannia Industries Ltd. PSP Projects Petronet LNG Ltd. Bharat Electronics Ltd.	6.13 2.81 2.59 2.54 2.42 2.38 2.24 2.16 2.03 1.99 1.90 1.68	DB Corp Ltd. National Aluminium Co. Ltd. Indiabulls Housing Finance Ltd Sonata Software Ltd NHPC Ltd. Greaves Cotton Ltd. HCL Technologies Ltd. Indian Oil Corpn. Ltd. Oracle Financial Services Software Ltd. Vedanta Limited SJVN Limited Coal India Ltd Oil And Natural Gas Corpn. Ltd. Mphasis Ltd. Gujarat Industries Power Company Limited Interglobe Aviation Limited Hero Motocorp Limited	2.99 2.97 2.93 2.78 2.74 2.71 2.69 2.60 2.50 2.44 2.43 2.40 2.33 2.16 2.09 2.06
NTPC Ltd. Aurobindo Pharma Ltd. Tata Chemicals Ltd. Zee Entertainment Enterprises Ltd. Bharti Airtel Ltd. MMI, Deposits, CBLO & Others Clearing Corporation Of India Ltd. 2017 UTI Mutual Fund Kotak MF Tata Mutual Fund Birla Sun Life Mutual Fund Cash & Cash Equivalent Birla Multiplier Fund Equity Bajaj Finance Ltd. IndusIndBank Ltd.	2.38 2.38 2.11 2.05 1.93 9.66 4.65 1.71 1.35 1.14 0.76 0.05	Equity Reliance Industries Ltd. Maruti Suzuki India Ltd. Indian Oil Corpn. Ltd. Nestle India Ltd. Larsen & Toubro Ltd. Manpasand Beverages Limited GAIL (India) Ltd. Hindustan Unilever Ltd. Britannia Industries Ltd. PSP Projects Petronet LNG Ltd. Bharat Electronics Ltd. Indraprastha Gas Ltd.	6.13 2.81 2.59 2.54 2.42 2.38 2.24 2.16 2.03 1.99 1.90 1.68	DB Corp Ltd. National Aluminium Co. Ltd. Indiabulls Housing Finance Ltd Sonata Software Ltd NHPC Ltd. Greaves Cotton Ltd. HCL Technologies Ltd. Indian Oil Corpn. Ltd. Oracle Financial Services Software Ltd. Vedanta Limited SJVN Limited Coal India Ltd Oil And Natural Gas Corpn. Ltd. Mphasis Ltd. Gujarat Industries Power Company Limited Interglobe Aviation Limited Hero Motocorp Limited NIC India Limited	2.99 2.97 2.93 2.78 2.74 2.71 2.69 2.60 2.50 2.44 2.43 2.40 2.33 2.16 2.09 2.06 2.05
NTPC Ltd. Aurobindo Pharma Ltd. Tata Chemicals Ltd. Zee Entertainment Enterprises Ltd. Bharti Airtel Ltd. MMI, Deposits, CBLO & Others Clearing Corporation Of India Ltd. 2017 UTI Mutual Fund Kotak MF Tata Mutual Fund Birla Sun Life Mutual Fund Cash & Cash Equivalent Birla Multiplier Fund Equity Bajaj Finance Ltd. IndusIndBank Ltd. Bajaj Electricals Ltd.	2.38 2.38 2.11 2.05 1.93 9.66 4.65 1.71 1.35 1.14 0.76 0.05 96.85 4.23 3.60 2.79	Equity Reliance Industries Ltd. Maruti Suzuki India Ltd. Indian Oil Corpn. Ltd. Nestle India Ltd. Larsen & Toubro Ltd. Manpasand Beverages Limited GAIL (India) Ltd. Hindustan Unilever Ltd. Britannia Industries Ltd. PSP Projects Petronet LNG Ltd. Bharat Electronics Ltd.	6.13 2.81 2.59 2.54 2.42 2.38 2.24 2.16 2.03 1.99 1.90 1.68 1.61	DB Corp Ltd. National Aluminium Co. Ltd. Indiabulls Housing Finance Ltd Sonata Software Ltd NHPC Ltd. Greaves Cotton Ltd. HCL Technologies Ltd. Indian Oil Corpn. Ltd. Oracle Financial Services Software Ltd. Vedanta Limited SJVN Limited Coal India Ltd Oil And Natural Gas Corpn. Ltd. Mphasis Ltd. Gujarat Industries Power Company Limited Interglobe Aviation Limited Hero Motocorp Limited NIC India Limited MOIL Ltd	2.99 2.97 2.93 2.78 2.74 2.71 2.69 2.60 2.50 2.44 2.43 2.40 2.33 2.16 2.09 2.06
NTPC Ltd. Aurobindo Pharma Ltd. Tata Chemicals Ltd. Zee Entertainment Enterprises Ltd. Bharti Airtel Ltd. MMI, Deposits, CBLO & Others Clearing Corporation Of India Ltd. 2017 UTI Mutual Fund Kotak MF Tata Mutual Fund Birla Sun Life Mutual Fund Cash & Cash Equivalent Equity Bajaj Finance Ltd. IndusIndBank Ltd. Bajaj Electricals Ltd. Chennai Petroleum Corporation Limited	2.38 2.38 2.11 2.05 1.93 9.66 4.65 1.71 1.35 1.14 0.76 0.05 96.85 4.23 3.60 2.79 2.61	Equity Reliance Industries Ltd. Maruti Suzuki India Ltd. Indian Oil Corpn. Ltd. Nestle India Ltd. Larsen & Toubro Ltd. Manpasand Beverages Limited GAIL (India) Ltd. Hindustan Unilever Ltd. Britannia Industries Ltd. PSP Projects Petronet LNG Ltd. Bharat Electronics Ltd. Indraprastha Gas Ltd.	6.13 2.81 2.59 2.54 2.42 2.38 2.24 2.16 2.03 1.99 1.90 1.68	DB Corp Ltd. National Aluminium Co. Ltd. Indiabulls Housing Finance Ltd Sonata Software Ltd NHPC Ltd. Greaves Cotton Ltd. HCL Technologies Ltd. Indian Oil Corpn. Ltd. Oracle Financial Services Software Ltd. Vedanta Limited SJVN Limited Coal India Ltd Oil And Natural Gas Corpn. Ltd. Mphasis Ltd. Gujarat Industries Power Company Limited Interglobe Aviation Limited Hero Motocorp Limited NIC India Limited MOIL Ltd Indraprastha Medical Corporation Limited	2.99 2.97 2.93 2.78 2.74 2.71 2.69 2.60 2.50 2.44 2.43 2.40 2.33 2.16 2.09 2.06 2.05 1.97
NTPC Ltd. Aurobindo Pharma Ltd. Tata Chemicals Ltd. Zee Entertainment Enterprises Ltd. Bharti Airtel Ltd. MMI, Deposits, CBLO & Others Clearing Corporation Of India Ltd. 2017 UTI Mutual Fund Kotak MF Tata Mutual Fund Birla Sun Life Mutual Fund Cash & Cash Equivalent Birla Multiplier Fund Equity Bajaj Finance Ltd. IndusIndBank Ltd. Bajaj Electricals Ltd. Chennai Petroleum Corporation Limited Deepak Nitrite	2.38 2.38 2.31 2.05 1.93 9.66 4.65 1.71 1.35 1.14 0.76 0.05	Equity Reliance Industries Ltd. Maruti Suzuki India Ltd. Indian Oil Corpn. Ltd. Nestle India Ltd. Larsen & Toubro Ltd. Manpasand Beverages Limited GAIL (India) Ltd. Hindustan Unilever Ltd. Britannia Industries Ltd. PSP Projects Petronet LNG Ltd. Bharat Electronics Ltd. Indraprastha Gas Ltd. Rallis India Ltd.	6.13 2.81 2.59 2.54 2.42 2.38 2.24 2.16 2.03 1.99 1.90 1.68 1.61	DB Corp Ltd. National Aluminium Co. Ltd. Indiabulls Housing Finance Ltd Sonata Software Ltd NHPC Ltd. Greaves Cotton Ltd. HCL Technologies Ltd. Indian Oil Corpn. Ltd. Oracle Financial Services Software Ltd. Vedanta Limited SJVN Limited Coal India Ltd Oil And Natural Gas Corpn. Ltd. Mphasis Ltd. Gujarat Industries Power Company Limited Interglobe Aviation Limited Hero Motocorp Limited NIC India Limited MOIL Ltd Indraprastha Medical Corporation Limited Procter N Gamble Hygiene N Health Care Ltd.	2.99 2.97 2.93 2.78 2.74 2.71 2.69 2.60 2.50 2.44 2.43 2.40 2.33 2.16 2.09 2.06 2.05 1.97
NTPC Ltd. Aurobindo Pharma Ltd. Tata Chemicals Ltd. Zee Entertainment Enterprises Ltd. Bharti Airtel Ltd. MMI, Deposits, CBLO & Others Clearing Corporation Of India Ltd. 2017 UTI Mutual Fund Kotak MF Tata Mutual Fund Birla Sun Life Mutual Fund Cash & Cash Equivalent Birla Multiplier Fund Equity Bajaj Finance Ltd. IndusIndBank Ltd. Bajaj Electricals Ltd. Chennai Petroleum Corporation Limited Deepak Nitrite Federal Bank Ltd.	2.38 2.38 2.11 2.05 1.93 9.66 4.65 1.71 1.35 1.14 0.76 0.05 96.85 4.23 3.60 2.79 2.61 2.43 2.27	Equity Reliance Industries Ltd. Maruti Suzuki India Ltd. Indian Oil Corpn. Ltd. Nestle India Ltd. Larsen & Toubro Ltd. Manpasand Beverages Limited GAIL (India) Ltd. Hindustan Unilever Ltd. Britannia Industries Ltd. PSP Projects Petronet LNG Ltd. Bharat Electronics Ltd. Indraprastha Gas Ltd. Rallis India Ltd. Techno Electric & Engineering Co Ltd Mahindra And Mahindra Ltd.	6.13 2.81 2.59 2.54 2.42 2.38 2.24 2.16 2.03 1.99 1.90 1.68 1.61 1.55 1.53	DB Corp Ltd. National Aluminium Co. Ltd. Indiabulls Housing Finance Ltd Sonata Software Ltd NHPC Ltd. Greaves Cotton Ltd. HCL Technologies Ltd. Indian Oil Corpn. Ltd. Oracle Financial Services Software Ltd. Vedanta Limited SJVN Limited Coal India Ltd Oil And Natural Gas Corpn. Ltd. Mphasis Ltd. Gujarat Industries Power Company Limited Interglobe Aviation Limited Hero Motocorp Limited NIC India Limited MOIL Ltd Indraprastha Medical Corporation Limited Procter N Gamble Hygiene N Health Care Ltd. Bharti Infratel Ltd	2.99 2.97 2.93 2.78 2.74 2.71 2.69 2.60 2.50 2.44 2.43 2.40 2.33 2.16 2.09 2.06 2.05 1.97 1.93 1.85
NTPC Ltd. Aurobindo Pharma Ltd. Tata Chemicals Ltd. Zee Entertainment Enterprises Ltd. Bharti Airtel Ltd. MMI, Deposits, CBLO & Others Clearing Corporation Of India Ltd. 2017 UTI Mutual Fund Kotak MF Tata Mutual Fund Birla Sun Life Mutual Fund Cash & Cash Equivalent Birla Multiplier Fund Equity Bajaj Finance Ltd. IndusIndBank Ltd. Bajaj Electricals Ltd. Chennai Petroleum Corporation Limited Deepak Nitrite	2.38 2.38 2.31 2.05 1.93 9.66 4.65 1.71 1.35 1.14 0.76 0.05	Equity Reliance Industries Ltd. Maruti Suzuki India Ltd. Indian Oil Corpn. Ltd. Nestle India Ltd. Larsen & Toubro Ltd. Manpasand Beverages Limited GAIL (India) Ltd. Hindustan Unilever Ltd. Britannia Industries Ltd. PSP Projects Petronet LNG Ltd. Bharat Electronics Ltd. Indraprastha Gas Ltd. Rallis India Ltd. Techno Electric & Engineering Co Ltd Mahindra And Mahindra Ltd. Ambuja Cements Ltd.	6.13 2.81 2.59 2.54 2.42 2.38 2.24 2.16 2.03 1.99 1.90 1.68 1.61 1.55 1.53 1.51	DB Corp Ltd. National Aluminium Co. Ltd. Indiabulls Housing Finance Ltd Sonata Software Ltd NHPC Ltd. Greaves Cotton Ltd. HCL Technologies Ltd. Indian Oil Corpn. Ltd. Oracle Financial Services Software Ltd. Vedanta Limited SJVN Limited Coal India Ltd Oil And Natural Gas Corpn. Ltd. Mphasis Ltd. Gujarat Industries Power Company Limited Interglobe Aviation Limited Hero Motocorp Limited NIC India Limited MOIL Ltd Indraprastha Medical Corporation Limited Procter N Gamble Hygiene N Health Care Ltd. Bharti Infratel Ltd Akzo Nobel India	2.99 2.97 2.93 2.78 2.74 2.71 2.69 2.60 2.50 2.44 2.33 2.16 2.09 2.06 2.05 1.97 1.93 1.85 1.82
NTPC Ltd. Aurobindo Pharma Ltd. Tata Chemicals Ltd. Zee Entertainment Enterprises Ltd. Bharti Airtel Ltd. MMI, Deposits, CBLO & Others Clearing Corporation Of India Ltd. 2017 UTI Mutual Fund Kotak MF Tata Mutual Fund Birla Sun Life Mutual Fund Cash & Cash Equivalent Birla Multiplier Fund Equity Bajaj Finance Ltd. IndusIndBank Ltd. Bajaj Electricals Ltd. Chennai Petroleum Corporation Limited Deepak Nitrite Federal Bank Ltd. Yes Bank Ltd.	2.38 2.38 2.11 2.05 1.93 9.66 4.65 1.71 1.35 1.14 0.76 0.05 96.85 4.23 3.60 2.79 2.61 2.43 2.27 2.12	Equity Reliance Industries Ltd. Maruti Suzuki India Ltd. Indian Oil Corpn. Ltd. Nestle India Ltd. Larsen & Toubro Ltd. Manpasand Beverages Limited GAIL (India) Ltd. Hindustan Unilever Ltd. Britannia Industries Ltd. PSP Projects Petronet LNG Ltd. Bharat Electronics Ltd. Indraprastha Gas Ltd. Rallis India Ltd. Techno Electric & Engineering Co Ltd Mahindra And Mahindra Ltd. Ambuja Cements Ltd. FAG Bearings India Ltd.	6.13 2.81 2.59 2.54 2.42 2.38 2.24 2.16 2.03 1.99 1.90 1.68 1.61 1.55 1.53 1.51 1.50	DB Corp Ltd. National Aluminium Co. Ltd. Indiabulls Housing Finance Ltd Sonata Software Ltd NHPC Ltd. Greaves Cotton Ltd. HCL Technologies Ltd. Indian Oil Corpn. Ltd. Oracle Financial Services Software Ltd. Vedanta Limited SJVN Limited Coal India Ltd Oil And Natural Gas Corpn. Ltd. Mphasis Ltd. Gujarat Industries Power Company Limited Interglobe Aviation Limited Hero Motocorp Limited NIC India Limited MOIL Ltd Indraprastha Medical Corporation Limited Procter N Gamble Hygiene N Health Care Ltd. Bharti Infratel Ltd Akzo Nobel India Hindustan Zinc Ltd.	2.99 2.97 2.93 2.78 2.74 2.71 2.69 2.60 2.50 2.44 2.43 2.40 2.33 2.16 2.09 2.06 2.05 1.97 1.93 1.85 1.82
NTPC Ltd. Aurobindo Pharma Ltd. Tata Chemicals Ltd. Zee Entertainment Enterprises Ltd. Bharti Airtel Ltd. MMI, Deposits, CBLO & Others Clearing Corporation Of India Ltd. 2017 UTI Mutual Fund Kotak MF Tata Mutual Fund Birla Sun Life Mutual Fund Cash & Cash Equivalent Birla Multiplier Fund Equity Bajaj Finance Ltd. IndusIndBank Ltd. Bajaj Electricals Ltd. Chennai Petroleum Corporation Limited Deepak Nitrite Federal Bank Ltd. Yes Bank Ltd. Hindustan Petroleum Corpn. Ltd. Future Retail Limited Indraprastha Gas Ltd.	2.38 2.38 2.11 2.05 1.93 9.66 4.65 1.71 1.35 1.14 0.76 0.05 96.85 4.23 3.60 2.79 2.61 2.43 2.27 2.12 2.07 2.02 2.01	Equity Reliance Industries Ltd. Maruti Suzuki India Ltd. Indian Oil Corpn. Ltd. Nestle India Ltd. Larsen & Toubro Ltd. Manpasand Beverages Limited GAIL (India) Ltd. Hindustan Unilever Ltd. Britannia Industries Ltd. PSP Projects Petronet LNG Ltd. Bharat Electronics Ltd. Indraprastha Gas Ltd. Rallis India Ltd. Techno Electric & Engineering Co Ltd Mahindra And Mahindra Ltd. Ambuja Cements Ltd. FAG Bearings India Ltd. ACC Ltd.	6.13 2.81 2.59 2.54 2.42 2.38 2.24 2.16 2.03 1.99 1.90 1.68 1.61 1.55 1.53 1.51 1.50 1.45	DB Corp Ltd. National Aluminium Co. Ltd. Indiabulls Housing Finance Ltd Sonata Software Ltd NHPC Ltd. Greaves Cotton Ltd. HCL Technologies Ltd. Indian Oil Corpn. Ltd. Oracle Financial Services Software Ltd. Vedanta Limited SJVN Limited Coal India Ltd Oil And Natural Gas Corpn. Ltd. Mphasis Ltd. Gujarat Industries Power Company Limited Interglobe Aviation Limited Hero Motocorp Limited NIC India Limited MOIL Ltd Indraprastha Medical Corporation Limited Procter N Gamble Hygiene N Health Care Ltd. Bharti Infratel Ltd Akzo Nobel India Hindustan Zinc Ltd. Chennai Petroleum Corporation Limited	2.99 2.97 2.93 2.78 2.74 2.71 2.69 2.60 2.50 2.44 2.43 2.40 2.33 2.16 2.09 2.06 2.05 1.97 1.93 1.85 1.82
NTPC Ltd. Aurobindo Pharma Ltd. Tata Chemicals Ltd. Zee Entertainment Enterprises Ltd. Bharti Airtel Ltd. MMI, Deposits, CBLO & Others Clearing Corporation Of India Ltd. 2017 UTI Mutual Fund Kotak MF Tata Mutual Fund Birla Sun Life Mutual Fund Cash & Cash Equivalent Birla Multiplier Fund Equity Bajaj Finance Ltd. IndusIndBank Ltd. Bajaj Electricals Ltd. Chennai Petroleum Corporation Limited Deepak Nitrite Federal Bank Ltd. Yes Bank Ltd. Hindustan Petroleum Corpo. Ltd. Future Retail Limited Indraprastha Gas Ltd. Zee Entertainment Enterprises Ltd.	2.38 2.38 2.31 2.05 1.93 9.66 4.65 1.71 1.35 1.14 0.76 0.05 96.85 4.23 3.60 2.79 2.61 2.43 2.27 2.12 2.07 2.02 2.01 1.98	Equity Reliance Industries Ltd. Maruti Suzuki India Ltd. Indian Oil Corpn. Ltd. Nestle India Ltd. Larsen & Toubro Ltd. Manpasand Beverages Limited GAIL (India) Ltd. Hindustan Unilever Ltd. Britannia Industries Ltd. PSP Projects Petronet LNG Ltd. Bharat Electronics Ltd. Indraprastha Gas Ltd. Rallis India Ltd. Techno Electric & Engineering Co Ltd Mahindra And Mahindra Ltd. Ambuja Cements Ltd. FAG Bearings India Ltd. ACC Ltd. Asian Paints Ltd.	6.13 2.81 2.59 2.54 2.42 2.38 2.24 2.16 2.03 1.99 1.90 1.68 1.61 1.55 1.53 1.51 1.50 1.45 1.45	DB Corp Ltd. National Aluminium Co. Ltd. Indiabulls Housing Finance Ltd Sonata Software Ltd NHPC Ltd. Greaves Cotton Ltd. HCL Technologies Ltd. Indian Oil Corpn. Ltd. Oracle Financial Services Software Ltd. Vedanta Limited SJVN Limited Coal India Ltd Oil And Natural Gas Corpn. Ltd. Mphasis Ltd. Gujarat Industries Power Company Limited Interglobe Aviation Limited Hero Motocorp Limited NIC India Limited MOIL Ltd Indraprastha Medical Corporation Limited Procter N Gamble Hygiene N Health Care Ltd. Bharti Infratel Ltd Akzo Nobel India Hindustan Zinc Ltd. Chennai Petroleum Corporation Limited BSE Limited	2.99 2.97 2.93 2.78 2.74 2.71 2.69 2.60 2.50 2.44 2.43 2.40 2.33 2.16 2.09 2.06 2.05 1.97 1.93 1.85 1.82 1.81
NTPC Ltd. Aurobindo Pharma Ltd. Tata Chemicals Ltd. Zee Entertainment Enterprises Ltd. Bharti Airtel Ltd. MMI, Deposits, CBLO & Others Clearing Corporation Of India Ltd. 2017 UTI Mutual Fund Kotak MF Tata Mutual Fund Birla Sun Life Mutual Fund Cash & Cash Equivalent Birla Multiplier Fund Equity Bajaj Finance Ltd. IndusIndBank Ltd. Bajaj Electricals Ltd. Chennai Petroleum Corporation Limited Deepak Nitrite Federal Bank Ltd. Yes Bank Ltd. Hindustan Petroleum Corpo. Ltd. Future Retail Limited Indraprastha Gas Ltd. Zee Entertainment Enterprises Ltd. Tata Motors Ltd.	2.38 2.38 2.11 2.05 1.93 9.66 4.65 1.71 1.35 1.14 0.76 0.05 96.85 4.23 3.60 2.79 2.61 2.43 2.27 2.12 2.07 2.02 2.01 1.98 1.94	Equity Reliance Industries Ltd. Maruti Suzuki India Ltd. Indian Oil Corpn. Ltd. Nestle India Ltd. Larsen & Toubro Ltd. Manpasand Beverages Limited GAIL (India) Ltd. Hindustan Unilever Ltd. Britannia Industries Ltd. PSP Projects Petronet LNG Ltd. Bharat Electronics Ltd. Indraprastha Gas Ltd. Rallis India Ltd. Techno Electric & Engineering Co Ltd Mahindra And Mahindra Ltd. Ambuja Cements Ltd. FAG Bearings India Ltd. ACC Ltd.	6.13 2.81 2.59 2.54 2.42 2.38 2.24 2.16 2.03 1.99 1.90 1.68 1.61 1.55 1.53 1.51 1.50 1.45	DB Corp Ltd. National Aluminium Co. Ltd. Indiabulls Housing Finance Ltd Sonata Software Ltd NHPC Ltd. Greaves Cotton Ltd. HCL Technologies Ltd. Indian Oil Corpn. Ltd. Oracle Financial Services Software Ltd. Vedanta Limited SJVN Limited Coal India Ltd Oil And Natural Gas Corpn. Ltd. Mphasis Ltd. Gujarat Industries Power Company Limited Interglobe Aviation Limited Hero Motocorp Limited NIC India Limited MOIL Ltd Indraprastha Medical Corporation Limited Procter N Gamble Hygiene N Health Care Ltd. Bharti Infratel Ltd Akzo Nobel India Hindustan Zinc Ltd. Chennai Petroleum Corporation Limited BSE Limited Karnataka Bank Ltd.	2.99 2.97 2.93 2.78 2.74 2.71 2.69 2.60 2.50 2.44 2.43 2.40 2.33 2.16 2.09 2.06 2.05 1.97 1.93 1.85 1.82 1.81 1.72
NTPC Ltd. Aurobindo Pharma Ltd. Tata Chemicals Ltd. Zee Entertainment Enterprises Ltd. Bharti Airtel Ltd. MMI, Deposits, CBLO & Others Clearing Corporation Of India Ltd. 2017 UTI Mutual Fund Kotak MF Tata Mutual Fund Birla Sun Life Mutual Fund Cash & Cash Equivalent Birla Multiplier Fund Equity Bajaj Finance Ltd. IndusIndBank Ltd. Bajaj Electricals Ltd. Chennai Petroleum Corporation Limited Deepak Nitrite Federal Bank Ltd. Yes Bank Ltd. Hindustan Petroleum Corpn. Ltd. Future Retail Limited Indraprastha Gas Ltd. Zee Entertainment Enterprises Ltd. Tata Motors Ltd. Raymond Ltd.	2.38 2.38 2.31 2.05 1.93 9.66 4.65 1.71 1.35 1.14 0.76 0.05 96.85 4.23 3.60 2.79 2.61 2.43 2.27 2.12 2.07 2.02 2.01 1.98 1.94 1.94	Equity Reliance Industries Ltd. Maruti Suzuki India Ltd. Indian Oil Corpn. Ltd. Nestle India Ltd. Larsen & Toubro Ltd. Manpasand Beverages Limited GAIL (India) Ltd. Hindustan Unilever Ltd. Britannia Industries Ltd. PSP Projects Petronet LNG Ltd. Bharat Electronics Ltd. Indraprastha Gas Ltd. Rallis India Ltd. Techno Electric & Engineering Co Ltd Mahindra And Mahindra Ltd. Ambuja Cements Ltd. FAG Bearings India Ltd. ACC Ltd. Asian Paints Ltd.	6.13 2.81 2.59 2.54 2.42 2.38 2.24 2.16 2.03 1.99 1.90 1.68 1.61 1.55 1.53 1.51 1.50 1.45 1.45	DB Corp Ltd. National Aluminium Co. Ltd. Indiabulls Housing Finance Ltd Sonata Software Ltd NHPC Ltd. Greaves Cotton Ltd. HCL Technologies Ltd. Indian Oil Corpn. Ltd. Oracle Financial Services Software Ltd. Vedanta Limited SJVN Limited Coal India Ltd Oil And Natural Gas Corpn. Ltd. Mphasis Ltd. Gujarat Industries Power Company Limited Interglobe Aviation Limited Hero Motocorp Limited NIC India Limited MOIL Ltd Indraprastha Medical Corporation Limited Procter N Gamble Hygiene N Health Care Ltd. Bharti Infratel Ltd Akzo Nobel India Hindustan Zinc Ltd. Chennai Petroleum Corporation Limited BSE Limited Karnataka Bank Ltd. Oil India Ltd.	2.99 2.97 2.93 2.78 2.74 2.71 2.69 2.60 2.50 2.44 2.43 2.40 2.33 2.16 2.09 2.06 2.05 1.97 1.93 1.85 1.82 1.74 1.72
NTPC Ltd. Aurobindo Pharma Ltd. Tata Chemicals Ltd. Zee Entertainment Enterprises Ltd. Bharti Airtel Ltd. MMI, Deposits, CBLO & Others Clearing Corporation Of India Ltd. 2017 UTI Mutual Fund Kotak MF Tata Mutual Fund Birla Sun Life Mutual Fund Cash & Cash Equivalent Equity Bajaj Finance Ltd. IndusIndBank Ltd. Bajaj Electricals Ltd. Chennai Petroleum Corporation Limited Deepak Nitrite Federal Bank Ltd. Yes Bank Ltd. Hindustan Petroleum Corpo. Ltd. Future Retail Limited Indraprastha Gas Ltd. Zee Entertainment Enterprises Ltd. Tata Motors Ltd. Raymond Ltd. Raymond Ltd. Apollo Tyres Ltd.	2.38 2.38 2.31 2.05 1.93 9.66 4.65 1.71 1.35 1.14 0.76 0.05 96.85 4.23 3.60 2.79 2.61 2.43 2.27 2.12 2.07 2.02 2.01 1.98 1.94 1.94 1.83	Equity Reliance Industries Ltd. Maruti Suzuki India Ltd. Indian Oil Corpn. Ltd. Nestle India Ltd. Larsen & Toubro Ltd. Manpasand Beverages Limited GAIL (India) Ltd. Hindustan Unilever Ltd. Britannia Industries Ltd. PSP Projects Petronet LNG Ltd. Bharat Electronics Ltd. Indraprastha Gas Ltd. Rallis India Ltd. Techno Electric & Engineering Co Ltd Mahindra And Mahindra Ltd. Ambuja Cements Ltd. FAG Bearings India Ltd. ACC Ltd. Asian Paints Ltd. Grasim Industries Ltd.	6.13 2.81 2.59 2.54 2.42 2.38 2.24 2.16 2.03 1.99 1.90 1.68 1.61 1.55 1.53 1.51 1.50 1.45 1.45 1.43	DB Corp Ltd. National Aluminium Co. Ltd. Indiabulls Housing Finance Ltd Sonata Software Ltd NHPC Ltd. Greaves Cotton Ltd. HCL Technologies Ltd. Indian Oil Corpn. Ltd. Oracle Financial Services Software Ltd. Vedanta Limited SJVN Limited Coal India Ltd Oil And Natural Gas Corpn. Ltd. Mphasis Ltd. Gujarat Industries Power Company Limited Interglobe Aviation Limited Hero Motocorp Limited NIC India Limited MOIL Ltd Indraprastha Medical Corporation Limited Procter N Gamble Hygiene N Health Care Ltd. Bharti Infratel Ltd Akzo Nobel India Hindustan Zinc Ltd. Chennai Petroleum Corporation Limited BSE Limited Karnataka Bank Ltd. Oil India Ltd. NTPC Ltd.	2.99 2.97 2.93 2.78 2.74 2.71 2.69 2.60 2.50 2.44 2.43 2.40 2.33 2.16 2.09 2.06 2.05 1.97 1.93 1.85 1.82 1.74 1.72 1.70 1.50 1.46
NTPC Ltd. Aurobindo Pharma Ltd. Tata Chemicals Ltd. Zee Entertainment Enterprises Ltd. Bharti Airtel Ltd. MMI, Deposits, CBLO & Others Clearing Corporation Of India Ltd. 2017 UTI Mutual Fund Kotak MF Tata Mutual Fund Birla Sun Life Mutual Fund Cash & Cash Equivalent Birla Multiplier Fund Equity Bajaj Finance Ltd. IndusIndBank Ltd. Bajaj Electricals Ltd. Chennai Petroleum Corporation Limited Deepak Nitrite Federal Bank Ltd. Yes Bank Ltd. Hindustan Petroleum Corpon. Ltd. Future Retail Limited Indraprastha Gas Ltd. Zee Entertainment Enterprises Ltd. Tata Motors Ltd. Raymond Ltd. Apollo Tyres Ltd. Nestle India Ltd.	2.38 2.38 2.31 2.05 1.93 9.66 4.65 1.71 1.35 1.14 0.76 0.05 96.85 4.23 3.60 2.79 2.61 2.43 2.27 2.12 2.07 2.02 2.01 1.98 1.94 1.94 1.83 1.80	Equity Reliance Industries Ltd. Maruti Suzuki India Ltd. Indian Oil Corpn. Ltd. Nestle India Ltd. Larsen & Toubro Ltd. Manpasand Beverages Limited GAIL (India) Ltd. Hindustan Unilever Ltd. Britannia Industries Ltd. PSP Projects Petronet LNG Ltd. Bharat Electronics Ltd. Indraprastha Gas Ltd. Rallis India Ltd. Techno Electric & Engineering Co Ltd Mahindra And Mahindra Ltd. Ambuja Cements Ltd. FAG Bearings India Ltd. ACC Ltd. Asian Paints Ltd. Grasim Industries Ltd. Cyient Limited	6.13 2.81 2.59 2.54 2.42 2.38 2.24 2.16 2.03 1.99 1.90 1.68 1.61 1.55 1.53 1.51 1.50 1.45 1.45 1.43 1.37 1.36	DB Corp Ltd. National Aluminium Co. Ltd. Indiabulls Housing Finance Ltd Sonata Software Ltd NHPC Ltd. Greaves Cotton Ltd. HCL Technologies Ltd. Indian Oil Corpn. Ltd. Oracle Financial Services Software Ltd. Vedanta Limited SJVN Limited Coal India Ltd Oil And Natural Gas Corpn. Ltd. Mphasis Ltd. Gujarat Industries Power Company Limited Interglobe Aviation Limited Hero Motocorp Limited NIC India Limited MOIL Ltd Indraprastha Medical Corporation Limited Procter N Gamble Hygiene N Health Care Ltd. Bharti Infratel Ltd Akzo Nobel India Hindustan Zinc Ltd. Chennai Petroleum Corporation Limited BSE Limited Karnataka Bank Ltd. Oil India Ltd. NTPC Ltd. RSWM Ltd	2.99 2.97 2.93 2.78 2.74 2.71 2.69 2.60 2.50 2.44 2.43 2.40 2.33 2.16 2.09 2.06 2.05 1.97 1.93 1.85 1.82 1.81 1.74 1.72 1.70 1.50 1.46 1.37 1.15
NTPC Ltd. Aurobindo Pharma Ltd. Tata Chemicals Ltd. Zee Entertainment Enterprises Ltd. Bharti Airtel Ltd. MMI, Deposits, CBLO & Others Clearing Corporation Of India Ltd. 2017 UTI Mutual Fund Kotak MF Tata Mutual Fund Birla Sun Life Mutual Fund Cash & Cash Equivalent Birla Multiplier Fund Equity Bajaj Finance Ltd. IndusIndBank Ltd. Bajaj Electricals Ltd. Chennai Petroleum Corporation Limited Deepak Nitrite Federal Bank Ltd. Yes Bank Ltd. Hindustan Petroleum Corpn. Ltd. Future Retail Limited Indraprastha Gas Ltd. Zee Entertainment Enterprises Ltd. Tata Motors Ltd. Raymond Ltd. Apollo Tyres Ltd. Nestle India Ltd. Ramkrishna Forgings Limited	2.38 2.38 2.31 2.05 1.93 9.66 4.65 1.71 1.35 1.14 0.76 0.05 96.85 4.23 3.60 2.79 2.61 2.43 2.27 2.12 2.07 2.02 2.01 1.98 1.94 1.94 1.83	Equity Reliance Industries Ltd. Maruti Suzuki India Ltd. Indian Oil Corpn. Ltd. Nestle India Ltd. Larsen & Toubro Ltd. Manpasand Beverages Limited GAIL (India) Ltd. Hindustan Unilever Ltd. Britannia Industries Ltd. PSP Projects Petronet LNG Ltd. Bharat Electronics Ltd. Indraprastha Gas Ltd. Rallis India Ltd. Techno Electric & Engineering Co Ltd Mahindra And Mahindra Ltd. Ambuja Cements Ltd. FAG Bearings India Ltd. ACC Ltd. Asian Paints Ltd. Grasim Industries Ltd. Cyient Limited Persistent Systems Ltd. Mangalam Cement Ltd.	6.13 2.81 2.59 2.54 2.42 2.38 2.24 2.16 2.03 1.99 1.90 1.68 1.61 1.55 1.53 1.51 1.50 1.45 1.45 1.43 1.37 1.36 1.36 1.36	DB Corp Ltd. National Aluminium Co. Ltd. Indiabulls Housing Finance Ltd Sonata Software Ltd NHPC Ltd. Greaves Cotton Ltd. HCL Technologies Ltd. Indian Oil Corpn. Ltd. Oracle Financial Services Software Ltd. Vedanta Limited SJVN Limited Coal India Ltd Oil And Natural Gas Corpn. Ltd. Mphasis Ltd. Gujarat Industries Power Company Limited Interglobe Aviation Limited Hero Motocorp Limited NIC India Limited MOIL Ltd Indraprastha Medical Corporation Limited Procter N Gamble Hygiene N Health Care Ltd. Bharti Infratel Ltd Akzo Nobel India Hindustan Zinc Ltd. Chennai Petroleum Corporation Limited BSE Limited Karnataka Bank Ltd. Oil India Ltd. NTPC Ltd. RSWM Ltd NMDC Ltd	2.99 2.97 2.93 2.78 2.74 2.71 2.69 2.60 2.50 2.54 2.43 2.40 2.33 2.16 2.09 2.06 2.05 1.97 1.93 1.85 1.82 1.81 1.74 1.72 1.70 1.50 1.46 1.37 1.15 1.03
NTPC Ltd. Aurobindo Pharma Ltd. Tata Chemicals Ltd. Zee Entertainment Enterprises Ltd. Bharti Airtel Ltd. MMI, Deposits, CBLO & Others Clearing Corporation Of India Ltd. 2017 UTI Mutual Fund Kotak MF Tata Mutual Fund Birla Sun Life Mutual Fund Cash & Cash Equivalent Birla Multiplier Fund Equity Bajaj Finance Ltd. IndusIndBank Ltd. Bajaj Electricals Ltd. Chennai Petroleum Corporation Limited Deepak Nitrite Federal Bank Ltd. Yes Bank Ltd. Hindustan Petroleum Corpon. Ltd. Future Retail Limited Indraprastha Gas Ltd. Zee Entertainment Enterprises Ltd. Tata Motors Ltd. Raymond Ltd. Apollo Tyres Ltd. Nestle India Ltd.	2.38 2.38 2.31 2.05 1.93 9.66 4.65 1.71 1.35 1.14 0.76 0.05 96.85 4.23 3.60 2.79 2.61 2.43 2.27 2.12 2.07 2.02 2.01 1.98 1.94 1.83 1.80 1.79	Equity Reliance Industries Ltd. Maruti Suzuki India Ltd. Indian Oil Corpn. Ltd. Nestle India Ltd. Larsen & Toubro Ltd. Manpasand Beverages Limited GAIL (India) Ltd. Hindustan Unilever Ltd. Britannia Industries Ltd. PSP Projects Petronet LNG Ltd. Bharat Electronics Ltd. Indraprastha Gas Ltd. Rallis India Ltd. Techno Electric & Engineering Co Ltd Mahindra And Mahindra Ltd. AMBUJA Cements Ltd. FAG Bearings India Ltd. ACC Ltd. Asian Paints Ltd. Grasim Industries Ltd. Cyient Limited Persistent Systems Ltd. Mangalam Cement Ltd. MRF Ltd.	6.13 2.81 2.59 2.54 2.42 2.38 2.24 2.16 2.03 1.99 1.90 1.68 1.61 1.55 1.53 1.51 1.50 1.45 1.45 1.43 1.37 1.36 1.36 1.33 1.27	DB Corp Ltd. National Aluminium Co. Ltd. Indiabulls Housing Finance Ltd Sonata Software Ltd NHPC Ltd. Greaves Cotton Ltd. HCL Technologies Ltd. Indian Oil Corpn. Ltd. Oracle Financial Services Software Ltd. Vedanta Limited SJVN Limited Coal India Ltd Oil And Natural Gas Corpn. Ltd. Mphasis Ltd. Gujarat Industries Power Company Limited Interglobe Aviation Limited Hero Motocorp Limited NIC India Limited MOIL Ltd Indraprastha Medical Corporation Limited Procter N Gamble Hygiene N Health Care Ltd. Bharti Infratel Ltd Akzo Nobel India Hindustan Zinc Ltd. Chennai Petroleum Corporation Limited BSE Limited Karnataka Bank Ltd. Oil India Ltd. NTPC Ltd. RSWM Ltd NMDC Ltd SQS India BFSI Ltd.	2.99 2.97 2.93 2.78 2.74 2.71 2.69 2.60 2.50 2.44 2.43 2.40 2.33 2.16 2.09 2.06 2.05 1.97 1.93 1.85 1.82 1.81 1.74 1.72 1.70 1.50 1.46 1.37 1.15 1.03 0.95
NTPC Ltd. Aurobindo Pharma Ltd. Tata Chemicals Ltd. Zee Entertainment Enterprises Ltd. Bharti Airtel Ltd. MMI, Deposits, CBLO & Others Clearing Corporation Of India Ltd. 2017 UTI Mutual Fund Kotak MF Tata Mutual Fund Birla Sun Life Mutual Fund Cash & Cash Equivalent Birla Multiplier Fund Equity Bajaj Finance Ltd. IndusIndBank Ltd. Bajaj Electricals Ltd. Chennai Petroleum Corporation Limited Deepak Nitrite Federal Bank Ltd. Yes Bank Ltd. Hindustan Petroleum Corpon. Ltd. Future Retail Limited Indraprastha Gas Ltd. Zee Entertainment Enterprises Ltd. Tata Motors Ltd. Raymond Ltd. Apollo Tyres Ltd. Nestle India Ltd. Ramkrishna Forgings Limited Maharashtra Seamless Ltd. Hindalco Industries Ltd. Ratnamani Metals & Tubes Limited	2.38 2.38 2.11 2.05 1.93 9.66 4.65 1.71 1.35 1.14 0.76 0.05 96.85 4.23 3.60 2.79 2.61 2.43 2.27 2.12 2.07 2.02 2.01 1.98 1.94 1.83 1.80 1.79 1.79 1.79 1.79	Equity Reliance Industries Ltd. Maruti Suzuki India Ltd. Indian Oil Corpn. Ltd. Nestle India Ltd. Larsen & Toubro Ltd. Manpasand Beverages Limited GAIL (India) Ltd. Hindustan Unilever Ltd. Britannia Industries Ltd. PSP Projects Petronet LNG Ltd. Bharat Electronics Ltd. Indraprastha Gas Ltd. Rallis India Ltd. Techno Electric & Engineering Co Ltd Mahindra And Mahindra Ltd. Ambuja Cements Ltd. FAG Bearings India Ltd. ACC Ltd. Asian Paints Ltd. Grasim Industries Ltd. Cyient Limited Persistent Systems Ltd. Mangalam Cement Ltd. MRF Ltd. V-Mart Retail Ltd	6.13 2.81 2.59 2.54 2.42 2.38 2.24 2.16 2.03 1.99 1.90 1.68 1.61 1.55 1.53 1.51 1.50 1.45 1.45 1.43 1.37 1.36 1.36 1.33 1.27 1.23	DB Corp Ltd. National Aluminium Co. Ltd. Indiabulls Housing Finance Ltd Sonata Software Ltd NHPC Ltd. Greaves Cotton Ltd. HCL Technologies Ltd. Indian Oil Corpn. Ltd. Oracle Financial Services Software Ltd. Vedanta Limited SJVN Limited Coal India Ltd Oil And Natural Gas Corpn. Ltd. Mphasis Ltd. Gujarat Industries Power Company Limited Interglobe Aviation Limited Hero Motocorp Limited NIC India Limited MOIL Ltd Indraprastha Medical Corporation Limited Procter N Gamble Hygiene N Health Care Ltd. Bharti Infratel Ltd Akzo Nobel India Hindustan Zinc Ltd. Chennai Petroleum Corporation Limited BSE Limited Karnataka Bank Ltd. Oil India Ltd. NTPC Ltd. RSWM Ltd NMDC Ltd SQS India BFSI Ltd. Infosys Ltd.	2.99 2.97 2.93 2.78 2.74 2.71 2.69 2.60 2.50 2.44 2.43 2.40 2.33 2.16 2.09 2.06 2.05 1.97 1.93 1.85 1.82 1.81 1.74 1.72 1.70 1.46 1.37 1.15 1.03 0.95 0.89
NTPC Ltd. Aurobindo Pharma Ltd. Tata Chemicals Ltd. Zee Entertainment Enterprises Ltd. Bharti Airtel Ltd. MMI, Deposits, CBLO & Others Clearing Corporation Of India Ltd. 2017 UTI Mutual Fund Kotak MF Tata Mutual Fund Birla Sun Life Mutual Fund Cash & Cash Equivalent Birla Multiplier Fund Equity Bajaj Finance Ltd. IndusIndBank Ltd. Bajaj Electricals Ltd. Chennai Petroleum Corporation Limited Deepak Nitrite Federal Bank Ltd. Yes Bank Ltd. Hindustan Petroleum Corpon. Ltd. Future Retail Limited Indraprastha Gas Ltd. Zee Entertainment Enterprises Ltd. Tata Motors Ltd. Raymond Ltd. Apollo Tyres Ltd. Nestle India Ltd. Ramkrishna Forgings Limited Maharashtra Seamless Ltd. Hindalco Industries Ltd. Ratnamani Metals & Tubes Limited Aurobindo Pharma Ltd.	2.38 2.38 2.11 2.05 1.93 9.66 4.65 1.71 1.35 1.14 0.76 0.05 96.85 4.23 3.60 2.79 2.61 2.43 2.27 2.12 2.07 2.02 2.01 1.98 1.94 1.83 1.80 1.79 1.77 1.77 1.76 1.77	Equity Reliance Industries Ltd. Maruti Suzuki India Ltd. Indian Oil Corpn. Ltd. Nestle India Ltd. Larsen & Toubro Ltd. Manpasand Beverages Limited GAIL (India) Ltd. Hindustan Unilever Ltd. Britannia Industries Ltd. PSP Projects Petronet LNG Ltd. Bharat Electronics Ltd. Indraprastha Gas Ltd. Rallis India Ltd. Techno Electric & Engineering Co Ltd Mahindra And Mahindra Ltd. Ambuja Cements Ltd. FAG Bearings India Ltd. ACC Ltd. Asian Paints Ltd. Grasim Industries Ltd. Cyient Limited Persistent Systems Ltd. MARF Ltd. V-Mart Retail Ltd Glenmark Pharmaceuticals Ltd.	6.13 2.81 2.59 2.54 2.42 2.38 2.24 2.16 2.03 1.99 1.90 1.68 1.61 1.55 1.53 1.51 1.50 1.45 1.45 1.43 1.37 1.36 1.36 1.33 1.27 1.23	DB Corp Ltd. National Aluminium Co. Ltd. Indiabulls Housing Finance Ltd Sonata Software Ltd NHPC Ltd. Greaves Cotton Ltd. HCL Technologies Ltd. Indian Oil Corpn. Ltd. Oracle Financial Services Software Ltd. Vedanta Limited SJVN Limited Coal India Ltd Oil And Natural Gas Corpn. Ltd. Mphasis Ltd. Gujarat Industries Power Company Limited Interglobe Aviation Limited Hero Motocorp Limited NIC India Limited MOIL Ltd Indraprastha Medical Corporation Limited Procter N Gamble Hygiene N Health Care Ltd. Bharti Infratel Ltd Akzo Nobel India Hindustan Zinc Ltd. Chennai Petroleum Corporation Limited BSE Limited Karnataka Bank Ltd. Oil India Ltd. NTPC Ltd. RSWM Ltd NMDC Ltd SQS India BFSI Ltd. Infosys Ltd. PTC India Financial Services	2.99 2.97 2.93 2.78 2.74 2.71 2.69 2.60 2.50 2.44 2.43 2.40 2.33 2.16 2.09 2.06 2.05 1.97 1.93 1.85 1.82 1.81 1.74 1.72 1.70 1.50 1.46 1.37 1.15 1.03 0.95 0.89 0.88
NTPC Ltd. Aurobindo Pharma Ltd. Tata Chemicals Ltd. Zee Entertainment Enterprises Ltd. Bharti Airtel Ltd. MMI, Deposits, CBLO & Others Clearing Corporation Of India Ltd. 2017 UTI Mutual Fund Kotak MF Tata Mutual Fund Birla Sun Life Mutual Fund Cash & Cash Equivalent Birla Multiplier Fund Equity Bajaj Finance Ltd. IndusIndBank Ltd. Bajaj Electricals Ltd. Chennai Petroleum Corporation Limited Deepak Nitrite Federal Bank Ltd. Yes Bank Ltd. Hindustan Petroleum Corpon. Ltd. Future Retail Limited Indraprastha Gas Ltd. Zee Entertainment Enterprises Ltd. Tata Motors Ltd. Raymond Ltd. Apollo Tyres Ltd. Nestle India Ltd. Ramkrishna Forgings Limited Maharashtra Seamless Ltd. Hindalco Industries Ltd. Ratnamani Metals & Tubes Limited Aurobindo Pharma Ltd. Muthoot Finance Ltd.	2.38 2.38 2.31 2.05 1.93 9.66 4.65 1.71 1.35 1.14 0.76 0.05 96.85 4.23 3.60 2.79 2.61 2.43 2.27 2.12 2.07 2.02 2.01 1.98 1.94 1.94 1.94 1.94 1.94 1.94 1.79 1.77 1.76 1.79 1.77 1.76 1.76	Equity Reliance Industries Ltd. Maruti Suzuki India Ltd. Indian Oil Corpn. Ltd. Nestle India Ltd. Larsen & Toubro Ltd. Manpasand Beverages Limited GAIL (India) Ltd. Hindustan Unilever Ltd. Britannia Industries Ltd. PSP Projects Petronet LNG Ltd. Bharat Electronics Ltd. Indraprastha Gas Ltd. Rallis India Ltd. Techno Electric & Engineering Co Ltd Mahindra And Mahindra Ltd. Ambuja Cements Ltd. FAG Bearings India Ltd. ACC Ltd. Asian Paints Ltd. Grasim Industries Ltd. Cyient Limited Persistent Systems Ltd. MARF Ltd. V-Mart Retail Ltd Glenmark Pharmaceuticals Ltd. Exide Industries Ltd.	6.13 2.81 2.59 2.54 2.42 2.38 2.24 2.16 2.03 1.99 1.90 1.68 1.61 1.55 1.53 1.51 1.50 1.45 1.45 1.43 1.37 1.36 1.36 1.33 1.27 1.23 1.23 1.19	DB Corp Ltd. National Aluminium Co. Ltd. Indiabulls Housing Finance Ltd Sonata Software Ltd NHPC Ltd. Greaves Cotton Ltd. HCL Technologies Ltd. Indian Oil Corpn. Ltd. Oracle Financial Services Software Ltd. Vedanta Limited SJVN Limited Coal India Ltd Oil And Natural Gas Corpn. Ltd. Mphasis Ltd. Gujarat Industries Power Company Limited Interglobe Aviation Limited Hero Motocorp Limited NIC India Limited MOIL Ltd Indraprastha Medical Corporation Limited Procter N Gamble Hygiene N Health Care Ltd. Bharti Infratel Ltd Akzo Nobel India Hindustan Zinc Ltd. Chennai Petroleum Corporation Limited BSE Limited Karnataka Bank Ltd. Oil India Ltd. NTPC Ltd. RSWM Ltd NMDC Ltd Infosys Ltd. Infosys Ltd. PTC India Financial Services Gandhi Special Tubes	2.99 2.97 2.93 2.78 2.74 2.71 2.69 2.60 2.50 2.44 2.43 2.40 2.33 2.16 2.09 2.06 2.05 1.97 1.93 1.85 1.82 1.81 1.74 1.72 1.70 1.50 1.46 1.37 1.15 1.03 0.95 0.89 0.88 0.72
NTPC Ltd. Aurobindo Pharma Ltd. Tata Chemicals Ltd. Zee Entertainment Enterprises Ltd. Bharti Airtel Ltd. MMI, Deposits, CBLO & Others Clearing Corporation Of India Ltd. 2017 UTI Mutual Fund Kotak MF Tata Mutual Fund Birla Sun Life Mutual Fund Cash & Cash Equivalent Birla Multiplier Fund Equity Bajaj Finance Ltd. IndusIndBank Ltd. Bajaj Electricals Ltd. Chennai Petroleum Corporation Limited Deepak Nitrite Federal Bank Ltd. Yes Bank Ltd. Hindustan Petroleum Corpon. Ltd. Future Retail Limited Indraprastha Gas Ltd. Zee Entertainment Enterprises Ltd. Tata Motors Ltd. Raymond Ltd. Apollo Tyres Ltd. Nestle India Ltd. Ramkrishna Forgings Limited Maharashtra Seamless Ltd. Hindalco Industries Ltd. Ratnamani Metals & Tubes Limited Aurobindo Pharma Ltd. Muthoot Finance Ltd. Finolex Cables	2.38 2.38 2.31 2.05 1.93 9.66 4.65 1.71 1.35 1.14 0.76 0.05 96.85 4.23 3.60 2.79 2.61 2.43 2.27 2.12 2.07 2.02 2.01 1.98 1.94 1.83 1.80 1.79 1.79 1.77 1.76 1.72 1.68 1.68	Equity Reliance Industries Ltd. Maruti Suzuki India Ltd. Indian Oil Corpn. Ltd. Nestle India Ltd. Larsen & Toubro Ltd. Manpasand Beverages Limited GAIL (India) Ltd. Hindustan Unilever Ltd. Britannia Industries Ltd. PSP Projects Petronet LNG Ltd. Bharat Electronics Ltd. Indraprastha Gas Ltd. Rallis India Ltd. Techno Electric & Engineering Co Ltd Mahindra And Mahindra Ltd. Ambuja Cements Ltd. FAG Bearings India Ltd. ACC Ltd. Asian Paints Ltd. Grasim Industries Ltd. Cyient Limited Persistent Systems Ltd. MARF Ltd. V-Mart Retail Ltd Glenmark Pharmaceuticals Ltd.	6.13 2.81 2.59 2.54 2.42 2.38 2.24 2.16 2.03 1.99 1.90 1.68 1.61 1.55 1.53 1.51 1.50 1.45 1.45 1.43 1.37 1.36 1.36 1.33 1.27 1.23	DB Corp Ltd. National Aluminium Co. Ltd. Indiabulls Housing Finance Ltd Sonata Software Ltd NHPC Ltd. Greaves Cotton Ltd. HCL Technologies Ltd. Indian Oil Corpn. Ltd. Oracle Financial Services Software Ltd. Vedanta Limited SJVN Limited Coal India Ltd Oil And Natural Gas Corpn. Ltd. Mphasis Ltd. Gujarat Industries Power Company Limited Interglobe Aviation Limited Hero Motocorp Limited NIC India Ltimited MOIL Ltd Indraprastha Medical Corporation Limited Procter N Gamble Hygiene N Health Care Ltd. Bharti Infratel Ltd Akzo Nobel India Hindustan Zinc Ltd. Chennai Petroleum Corporation Limited BSE Limited Karnataka Bank Ltd. Oil India Ltd. NTPC Ltd. RSWM Ltd NMDC Ltd SQS India BFSI Ltd. Infosys Ltd. PTC India Financial Services Gandhi Special Tubes Gateway Distriparks Ltd.	2.99 2.97 2.93 2.78 2.74 2.71 2.69 2.60 2.50 2.54 2.43 2.40 2.33 2.16 2.09 2.06 2.05 1.97 1.93 1.85 1.82 1.81 1.74 1.72 1.50 1.46 1.37 1.15 1.03 0.95 0.89 0.88 0.72 0.61
NTPC Ltd. Aurobindo Pharma Ltd. Tata Chemicals Ltd. Zee Entertainment Enterprises Ltd. Bharti Airtel Ltd. MMI, Deposits, CBLO & Others Clearing Corporation Of India Ltd. 2017 UTI Mutual Fund Kotak MF Tata Mutual Fund Birla Sun Life Mutual Fund Cash & Cash Equivalent Birla Multiplier Fund Equity Bajaj Finance Ltd. IndusIndBank Ltd. Bajaj Electricals Ltd. Chennai Petroleum Corporation Limited Deepak Nitrite Federal Bank Ltd. Yes Bank Ltd. Hindustan Petroleum Corpon. Ltd. Future Retail Limited Indraprastha Gas Ltd. Zee Entertainment Enterprises Ltd. Tata Motors Ltd. Raymond Ltd. Apollo Tyres Ltd. Nestle India Ltd. Ramkrishna Forgings Limited Maharashtra Seamless Ltd. Hindalco Industries Ltd. Ratnamani Metals & Tubes Limited Aurobindo Pharma Ltd. Muthoot Finance Ltd. Finolex Cables Sunteck Realty Limited	2.38 2.38 2.38 2.11 2.05 1.93 9.66 4.65 1.71 1.35 1.14 0.76 0.05 96.85 4.23 3.60 2.79 2.61 2.43 2.27 2.12 2.07 2.02 2.01 1.98 1.94 1.83 1.80 1.79 1.77 1.76 1.72 1.68 1.63 1.63 1.60	Equity Reliance Industries Ltd. Maruti Suzuki India Ltd. Indian Oil Corpn. Ltd. Nestle India Ltd. Larsen & Toubro Ltd. Manpasand Beverages Limited GAIL (India) Ltd. Hindustan Unilever Ltd. Britannia Industries Ltd. PSP Projects Petronet LNG Ltd. Bharat Electronics Ltd. Indraprastha Gas Ltd. Rallis India Ltd. Techno Electric & Engineering Co Ltd Mahindra And Mahindra Ltd. Ambuja Cements Ltd. FAG Bearings India Ltd. ACC Ltd. Asian Paints Ltd. Grasim Industries Ltd. Cyient Limited Persistent Systems Ltd. MARF Ltd. V-Mart Retail Ltd Glenmark Pharmaceuticals Ltd. Exide Industries Ltd.	6.13 2.81 2.59 2.54 2.42 2.38 2.24 2.16 2.03 1.99 1.90 1.68 1.61 1.55 1.53 1.51 1.50 1.45 1.45 1.43 1.37 1.36 1.36 1.33 1.27 1.23 1.23 1.19	DB Corp Ltd. National Aluminium Co. Ltd. Indiabulls Housing Finance Ltd Sonata Software Ltd NHPC Ltd. Greaves Cotton Ltd. HCL Technologies Ltd. Indian Oil Corpn. Ltd. Oracle Financial Services Software Ltd. Vedanta Limited SJVN Limited Coal India Ltd Oil And Natural Gas Corpn. Ltd. Mphasis Ltd. Gujarat Industries Power Company Limited Interglobe Aviation Limited Hero Motocorp Limited NIC India Limited MOIL Ltd Indraprastha Medical Corporation Limited Procter N Gamble Hygiene N Health Care Ltd. Bharti Infratel Ltd Akzo Nobel India Hindustan Zinc Ltd. Chennai Petroleum Corporation Limited BSE Limited Karnataka Bank Ltd. Oil India Ltd. NTPC Ltd. RSWM Ltd NMDC Ltd Infosys Ltd. Infosys Ltd. PTC India Financial Services Gandhi Special Tubes	2.99 2.97 2.93 2.78 2.74 2.71 2.69 2.60 2.50 2.44 2.43 2.40 2.33 2.16 2.09 2.06 2.05 1.97 1.93 1.85 1.82 1.81 1.74 1.72 1.70 1.50 1.46 1.37 1.15 1.03 0.95 0.89 0.88 0.72
NTPC Ltd. Aurobindo Pharma Ltd. Tata Chemicals Ltd. Zee Entertainment Enterprises Ltd. Bharti Airtel Ltd. MMI, Deposits, CBLO & Others Clearing Corporation Of India Ltd. 2017 UTI Mutual Fund Kotak MF Tata Mutual Fund Birla Sun Life Mutual Fund Cash & Cash Equivalent Birla Multiplier Fund Equity Bajaj Finance Ltd. IndusIndBank Ltd. Bajaj Electricals Ltd. Chennai Petroleum Corporation Limited Deepak Nitrite Federal Bank Ltd. Yes Bank Ltd. Yes Bank Ltd. Yes Bank Ltd. Tata Motors Ltd. Raymond Ltd. Apollo Tyres Ltd. Nestle India Ltd. Ramkrishna Forgings Limited Maharashtra Seamless Ltd. Hindustantra Seamless Ltd. Hindalco Industries Ltd. Ratnamani Metals & Tubes Limited Aurobindo Pharma Ltd. Muthoot Finance Ltd. Finolex Cables Sunteck Realty Limited Dalmia Bharat Limited	2.38 2.38 2.31 2.11 2.05 1.93 9.66 4.65 1.71 1.35 1.14 0.76 0.05 96.85 4.23 3.60 2.79 2.61 2.43 2.27 2.12 2.07 2.02 2.01 1.98 1.94 1.94 1.94 1.94 1.94 1.94 1.94 1.94	Equity Reliance Industries Ltd. Maruti Suzuki India Ltd. Indian Oil Corpn. Ltd. Nestle India Ltd. Larsen & Toubro Ltd. Manpasand Beverages Limited GAIL (India) Ltd. Hindustan Unilever Ltd. Britannia Industries Ltd. PSP Projects Petronet LNG Ltd. Bharat Electronics Ltd. Indraprastha Gas Ltd. Rallis India Ltd. Techno Electric & Engineering Co Ltd Mahindra And Mahindra Ltd. Ambuja Cements Ltd. FAG Bearings India Ltd. ACC Ltd. Asian Paints Ltd. Grasim Industries Ltd. Cyient Limited Persistent Systems Ltd. MRF Ltd. V-Mart Retail Ltd Glenmark Pharmaceuticals Ltd. Exide Industries Ltd. Sanofi India Limited. Crisil Ltd.	6.13 2.81 2.59 2.54 2.42 2.38 2.24 2.16 2.03 1.99 1.90 1.68 1.61 1.55 1.53 1.51 1.50 1.45 1.45 1.43 1.37 1.36 1.36 1.33 1.27 1.23 1.23 1.19 1.19	DB Corp Ltd. National Aluminium Co. Ltd. Indiabulls Housing Finance Ltd Sonata Software Ltd NHPC Ltd. Greaves Cotton Ltd. HCL Technologies Ltd. Indian Oil Corpn. Ltd. Oracle Financial Services Software Ltd. Vedanta Limited SJVN Limited Coal India Ltd Oil And Natural Gas Corpn. Ltd. Mphasis Ltd. Gujarat Industries Power Company Limited Interglobe Aviation Limited Hero Motocorp Limited NIC India Limited MOIL Ltd Indraprastha Medical Corporation Limited Procter N Gamble Hygiene N Health Care Ltd. Bharti Infratel Ltd Akzo Nobel India Hindustan Zinc Ltd. Chennai Petroleum Corporation Limited BSE Limited Karnataka Bank Ltd. Oil India Ltd. NTPC Ltd. RSWM Ltd NMDC Ltd SQS India BFSI Ltd. Infosys Ltd. PTC India Financial Services Gandhi Special Tubes Gateway Distriparks Ltd. Accelya Kale Solutions Limited	2.99 2.97 2.93 2.78 2.74 2.71 2.69 2.60 2.50 2.54 2.43 2.40 2.33 2.16 2.09 2.06 2.05 1.97 1.93 1.85 1.82 1.81 1.74 1.72 1.50 1.46 1.37 1.15 1.03 0.95 0.89 0.88 0.72 0.61
NTPC Ltd. Aurobindo Pharma Ltd. Tata Chemicals Ltd. Zee Entertainment Enterprises Ltd. Bharti Airtel Ltd. MMI, Deposits, CBLO & Others Clearing Corporation Of India Ltd. 2017 UTI Mutual Fund Kotak MF Tata Mutual Fund Birla Sun Life Mutual Fund Cash & Cash Equivalent Birla Multiplier Fund Equity Bajaj Finance Ltd. IndusIndBank Ltd. Bajaj Electricals Ltd. Chennai Petroleum Corporation Limited Deepak Nitrite Federal Bank Ltd. Yes Bank Ltd. Hindustan Petroleum Corpn. Ltd. Future Retail Limited Indraprastha Gas Ltd. Zee Entertainment Enterprises Ltd. Tata Motors Ltd. Raymond Ltd. Apollo Tyres Ltd. Nestle India Ltd. Ramkrishna Forgings Limited Maharashtra Seamless Ltd. Ratnamani Metals & Tubes Limited Aurobindo Pharma Ltd. Muthoot Finance Ltd. Finolex Cables Sunteck Realty Limited Dalmia Bharat Limited Container Corpn. Of India Ltd.	2.38 2.38 2.31 2.05 1.93 9.66 4.65 1.71 1.35 1.14 0.76 0.05 96.85 4.23 3.60 2.79 2.61 2.43 2.27 2.12 2.07 2.02 2.01 1.98 1.94 1.83 1.80 1.79 1.79 1.77 1.76 1.72 1.68 1.63 1.60 1.52 1.50	Equity Reliance Industries Ltd. Maruti Suzuki India Ltd. Indian Oil Corpn. Ltd. Nestle India Ltd. Larsen & Toubro Ltd. Manpasand Beverages Limited GAIL (India) Ltd. Hindustan Unilever Ltd. Britannia Industries Ltd. PSP Projects Petronet LNG Ltd. Bharat Electronics Ltd. Indraprastha Gas Ltd. Rallis India Ltd. Techno Electric & Engineering Co Ltd Mahindra And Mahindra Ltd. Ambuja Cements Ltd. FAG Bearings India Ltd. ACC Ltd. Asian Paints Ltd. Grasim Industries Ltd. Cyient Limited Persistent Systems Ltd. MMRF Ltd. V-Mart Retail Ltd Glenmark Pharmaceuticals Ltd. Exide Industries Ltd. Sanofi India Limited. Crisil Ltd. Pl Industries Limited	6.13 2.81 2.59 2.54 2.42 2.38 2.24 2.16 2.03 1.99 1.90 1.68 1.61 1.55 1.53 1.51 1.50 1.45 1.45 1.43 1.37 1.36 1.36 1.33 1.27 1.23 1.23 1.19 1.19 1.17	DB Corp Ltd. National Aluminium Co. Ltd. Indiabulls Housing Finance Ltd Sonata Software Ltd NHPC Ltd. Greaves Cotton Ltd. HCL Technologies Ltd. Indian Oil Corpn. Ltd. Oracle Financial Services Software Ltd. Vedanta Limited SJVN Limited Coal India Ltd Oil And Natural Gas Corpn. Ltd. Mphasis Ltd. Gujarat Industries Power Company Limited Interglobe Aviation Limited Hero Motocorp Limited NIC India Ltimited MOIL Ltd Indraprastha Medical Corporation Limited Procter N Gamble Hygiene N Health Care Ltd. Bharti Infratel Ltd Akzo Nobel India Hindustan Zinc Ltd. Chennai Petroleum Corporation Limited BSE Limited Karnataka Bank Ltd. Oil India Ltd. NTPC Ltd. RSWM Ltd NMDC Ltd SQS India BFSI Ltd. Infosys Ltd. PTC India Financial Services Gandhi Special Tubes Gateway Distriparks Ltd.	2.99 2.97 2.93 2.78 2.74 2.71 2.69 2.60 2.50 2.54 2.43 2.40 2.33 2.16 2.09 2.06 2.05 1.97 1.93 1.85 1.82 1.81 1.74 1.72 1.50 1.46 1.37 1.15 1.03 0.95 0.89 0.88 0.72 0.61
NTPC Ltd. Aurobindo Pharma Ltd. Tata Chemicals Ltd. Zee Entertainment Enterprises Ltd. Bharti Airtel Ltd. MMI, Deposits, CBLO & Others Clearing Corporation Of India Ltd. 2017 UTI Mutual Fund Kotak MF Tata Mutual Fund Birla Sun Life Mutual Fund Cash & Cash Equivalent Birla Multiplier Fund Equity Bajaj Finance Ltd. IndusIndBank Ltd. Bajaj Electricals Ltd. Chennai Petroleum Corporation Limited Deepak Nitrite Federal Bank Ltd. Yes Bank Ltd. Yes Bank Ltd. Yes Bank Ltd. Tata Motors Ltd. Raymond Ltd. Apollo Tyres Ltd. Nestle India Ltd. Ramkrishna Forgings Limited Maharashtra Seamless Ltd. Hindustantra Seamless Ltd. Hindalco Industries Ltd. Ratnamani Metals & Tubes Limited Aurobindo Pharma Ltd. Muthoot Finance Ltd. Finolex Cables Sunteck Realty Limited Dalmia Bharat Limited	2.38 2.38 2.31 2.11 2.05 1.93 9.66 4.65 1.71 1.35 1.14 0.76 0.05 96.85 4.23 3.60 2.79 2.61 2.43 2.27 2.12 2.07 2.02 2.01 1.98 1.94 1.94 1.94 1.94 1.94 1.94 1.94 1.94	Equity Reliance Industries Ltd. Maruti Suzuki India Ltd. Indian Oil Corpn. Ltd. Nestle India Ltd. Larsen & Toubro Ltd. Manpasand Beverages Limited GAIL (India) Ltd. Hindustan Unilever Ltd. Britannia Industries Ltd. PSP Projects Petronet LNG Ltd. Bharat Electronics Ltd. Indraprastha Gas Ltd. Rallis India Ltd. Techno Electric & Engineering Co Ltd Mahindra And Mahindra Ltd. ARG Bearings India Ltd. ACC Ltd. Asian Paints Ltd. Grasim Industries Ltd. Grasim Industries Ltd. Mangalam Cement Ltd. Mangalam Cement Ltd. MRF Ltd. V-Mart Retail Ltd Glenmark Pharmaceuticals Ltd. Exide Industries Ltd. Sanofi India Limited. Crisil Ltd. PI Industries Limited Mahindra Holidays And Resorts India Ltd.	6.13 2.81 2.59 2.54 2.42 2.38 2.24 2.16 2.03 1.99 1.90 1.68 1.61 1.55 1.53 1.51 1.50 1.45 1.45 1.43 1.37 1.36 1.36 1.33 1.27 1.23 1.19 1.19 1.17 1.12	DB Corp Ltd. National Aluminium Co. Ltd. Indiabulls Housing Finance Ltd Sonata Software Ltd NHPC Ltd. Greaves Cotton Ltd. HCL Technologies Ltd. Indian Oil Corpn. Ltd. Oracle Financial Services Software Ltd. Vedanta Limited SJVN Limited Coal India Ltd Oil And Natural Gas Corpn. Ltd. Mphasis Ltd. Gujarat Industries Power Company Limited Interglobe Aviation Limited Hero Motocorp Limited NIC India Limited MOIL Ltd Indraprastha Medical Corporation Limited Procter N Gamble Hygiene N Health Care Ltd. Bharti Infratel Ltd Akzo Nobel India Hindustan Zinc Ltd. Chennai Petroleum Corporation Limited BSE Limited Karnataka Bank Ltd. Oil India Ltd. NTPC Ltd. RSWM Ltd NMDC Ltd SQS India BFSI Ltd. Infosys Ltd. PTC India Financial Services Gandhi Special Tubes Gateway Distriparks Ltd. Accelya Kale Solutions Limited	2.99 2.97 2.93 2.78 2.74 2.71 2.69 2.60 2.50 2.44 2.43 2.40 2.33 2.16 2.09 2.06 2.05 1.97 1.93 1.85 1.82 1.81 1.74 1.72 1.70 1.50 1.46 1.37 1.15 1.03 0.95 0.89 0.88 0.72 0.61 0.36
NTPC Ltd. Aurobindo Pharma Ltd. Tata Chemicals Ltd. Zee Entertainment Enterprises Ltd. Bharti Airtel Ltd. MMI, Deposits, CBLO & Others Clearing Corporation Of India Ltd. 2017 UTI Mutual Fund Kotak MF Tata Mutual Fund Birla Sun Life Mutual Fund Cash & Cash Equivalent Birla Multiplier Fund Equity Bajaj Finance Ltd. IndusIndBank Ltd. Bajaj Electricals Ltd. Chennai Petroleum Corporation Limited Deepak Nitrite Federal Bank Ltd. Yes Bank Ltd. Hindustan Petroleum Corpn. Ltd. Future Retail Limited Indraprastha Gas Ltd. Zee Entertainment Enterprises Ltd. Tata Motors Ltd. Raymond Ltd. Apollo Tyres Ltd. Nestle India Ltd. Ratnamani Metals & Tubes Limited Aurobindo Pharma Ltd. Muthoot Finance Ltd. Finolex Cables Sunteck Realty Limited Dalmia Bharat Limited Container Corpn. Of India Ltd. NBCC India Limited	2.38 2.38 2.38 2.31 2.05 1.93 9.66 4.65 1.71 1.35 1.14 0.76 0.05 96.85 4.23 3.60 2.79 2.61 2.43 2.27 2.12 2.07 2.02 2.01 1.98 1.94 1.83 1.80 1.79 1.79 1.77 1.76 1.72 1.68 1.63 1.60 1.52 1.50 1.47 1.46 1.44	Equity Reliance Industries Ltd. Maruti Suzuki India Ltd. Indian Oil Corpn. Ltd. Nestle India Ltd. Larsen & Toubro Ltd. Manpasand Beverages Limited GAIL (India) Ltd. Hindustan Unilever Ltd. Britannia Industries Ltd. PSP Projects Petronet LNG Ltd. Bharat Electronics Ltd. Indraprastha Gas Ltd. Rallis India Ltd. Techno Electric & Engineering Co Ltd Mahindra And Mahindra Ltd. ACC Ltd. Asian Paints Ltd. Grasim Industries Ltd. Grasim Industries Ltd. Cyient Limited Persistent Systems Ltd. Mangalam Cement Ltd. MRF Ltd. V-Mart Retail Ltd Glenmark Pharmaceuticals Ltd. Exide Industries Ltd. Crisil Ltd. PI Industries Limited Mahindra Holidays And Resorts India Ltd. Chennai Petroleum Corporation Limited	6.13 2.81 2.59 2.54 2.42 2.38 2.24 2.16 2.03 1.99 1.90 1.68 1.61 1.55 1.53 1.51 1.50 1.45 1.45 1.43 1.37 1.36 1.36 1.36 1.33 1.27 1.23 1.19 1.19 1.17 1.11 1.07	DB Corp Ltd. National Aluminium Co. Ltd. Indiabulls Housing Finance Ltd Sonata Software Ltd NHPC Ltd. Greaves Cotton Ltd. HCL Technologies Ltd. Indian Oil Corpn. Ltd. Oracle Financial Services Software Ltd. Vedanta Limited SJVN Limited Coal India Ltd Oil And Natural Gas Corpn. Ltd. Mphasis Ltd. Gujarat Industries Power Company Limited Interglobe Aviation Limited Hero Motocorp Limited NIC India Limited MOIL Ltd Indraprastha Medical Corporation Limited Procter N Gamble Hygiene N Health Care Ltd. Bharti Infratel Ltd Akzo Nobel India Hindustan Zinc Ltd. Chennai Petroleum Corporation Limited BSE Limited Karnataka Bank Ltd. Oil India Ltd. NTPC Ltd. RSWM Ltd NMDC Ltd SQS India BFSI Ltd. Infosys Ltd. PTC India Financial Services Gandhi Special Tubes Gateway Distriparks Ltd. Accelya Kale Solutions Limited MMI, Deposits, CBLO & Others Clearing Corporation Of India Ltd. 2017	2.99 2.97 2.93 2.78 2.74 2.71 2.69 2.60 2.50 2.44 2.43 2.40 2.33 2.16 2.09 2.06 2.05 1.82 1.81 1.74 1.72 1.70 1.50 1.46 1.37 1.15 1.03 0.89 0.88 0.72 0.61 0.36
NTPC Ltd. Aurobindo Pharma Ltd. Tata Chemicals Ltd. Zee Entertainment Enterprises Ltd. Bharti Airtel Ltd. MMI, Deposits, CBLO & Others Clearing Corporation Of India Ltd. 2017 UTI Mutual Fund Kotak MF Tata Mutual Fund Birla Sun Life Mutual Fund Cash & Cash Equivalent Birla Multiplier Fund Equity Bajaj Finance Ltd. IndusIndBank Ltd. Bajaj Electricals Ltd. Chennai Petroleum Corporation Limited Deepak Nitrite Federal Bank Ltd. Yes Bank Ltd. Hindustan Petroleum Corpn. Ltd. Future Retail Limited Indraprastha Gas Ltd. Zee Entertainment Enterprises Ltd. Tata Motors Ltd. Raymond Ltd. Apollo Tyres Ltd. Nestle India Ltd. Ramkrishna Forgings Limited Maharashtra Seamless Ltd. Hindalco Industries Ltd. Ratnamani Metals & Tubes Limited Aurobindo Pharma Ltd. Muthoot Finance Ltd. Finolex Cables Sunteck Realty Limited Dalmia Bharat Limited Container Corpn. Of India Ltd. NBCC India Limited Persistent Systems Ltd. Berger Paints India Ltd. Berger Paints India Ltd. Petronet LNG Ltd.	2.38 2.38 2.38 2.31 2.05 1.93 9.66 4.65 1.71 1.35 1.14 0.76 0.05 96.85 4.23 3.60 2.79 2.61 2.43 2.27 2.02 2.01 1.98 1.94 1.83 1.80 1.79 1.79 1.77 1.76 1.72 1.68 1.63 1.60 1.52 1.50 1.47 1.46 1.44 1.42	Equity Reliance Industries Ltd. Maruti Suzuki India Ltd. Indian Oil Corpn. Ltd. Nestle India Ltd. Larsen & Toubro Ltd. Manpasand Beverages Limited GAIL (India) Ltd. Hindustan Unilever Ltd. Britannia Industries Ltd. PSP Projects Petronet LNG Ltd. Bharat Electronics Ltd. Indraprastha Gas Ltd. Rallis India Ltd. Techno Electric & Engineering Co Ltd Mahindra And Mahindra Ltd. Ambuja Cements Ltd. FAG Bearings India Ltd. ACC Ltd. Asian Paints Ltd. Grasim Industries Ltd. Cyient Limited Persistent Systems Ltd. MRF Ltd. V-Mart Retail Ltd Glenmark Pharmaceuticals Ltd. Exide Industries Ltd. Crisil Ltd. PI Industries Limited Mahindra Holidays And Resorts India Ltd. Chennai Petroleum Corporation Limited Tata Chemicals Ltd.	6.13 2.81 2.59 2.54 2.42 2.38 2.24 2.16 2.03 1.99 1.90 1.68 1.61 1.55 1.53 1.51 1.50 1.45 1.45 1.43 1.37 1.36 1.36 1.36 1.33 1.27 1.23 1.19 1.19 1.17 1.12 1.11 1.07 1.06	DB Corp Ltd. National Aluminium Co. Ltd. Indiabulls Housing Finance Ltd Sonata Software Ltd NHPC Ltd. Greaves Cotton Ltd. HCL Technologies Ltd. Indian Oil Corpn. Ltd. Oracle Financial Services Software Ltd. Vedanta Limited SJVN Limited Coal India Ltd Oil And Natural Gas Corpn. Ltd. Mphasis Ltd. Gujarat Industries Power Company Limited Interglobe Aviation Limited Hero Motocorp Limited NIC India Limited MOIL Ltd Indraprastha Medical Corporation Limited Procter N Gamble Hygiene N Health Care Ltd. Bharti Infratel Ltd Akzo Nobel India Hindustan Zinc Ltd. Chennai Petroleum Corporation Limited BSE Limited Karnataka Bank Ltd. Oil India Ltd. NTPC Ltd. RSWM Ltd NMDC Ltd SQS India BFSI Ltd. Infosys Ltd. PTC India Financial Services Gandhi Special Tubes Gateway Distriparks Ltd. Accelya Kale Solutions Limited MMI, Deposits, CBLO & Others Clearing Corporation Of India Ltd. 2017 Birla Sun Life Mutual Fund	2.99 2.97 2.93 2.78 2.74 2.71 2.69 2.60 2.50 2.44 2.43 2.40 2.33 2.16 2.09 2.06 2.05 1.97 1.93 1.85 1.82 1.81 1.74 1.72 1.70 1.50 1.46 1.37 1.15 1.03 0.95 0.89 0.88 0.72 0.61 0.36
NTPC Ltd. Aurobindo Pharma Ltd. Tata Chemicals Ltd. Zee Entertainment Enterprises Ltd. Bharti Airtel Ltd. MMI, Deposits, CBLO & Others Clearing Corporation Of India Ltd. 2017 UTI Mutual Fund Kotak MF Tata Mutual Fund Birla Sun Life Mutual Fund Cash & Cash Equivalent Birla Multiplier Fund Equity Bajaj Finance Ltd. IndusIndBank Ltd. Bajaj Electricals Ltd. Chennai Petroleum Corporation Limited Deepak Nitrite Federal Bank Ltd. Yes Bank Ltd. Hindustan Petroleum Corpn. Ltd. Future Retail Limited Indraprastha Gas Ltd. Zee Entertainment Enterprises Ltd. Tata Motors Ltd. Raymond Ltd. Apollo Tyres Ltd. Nestle India Ltd. Ramkrishna Forgings Limited Maharashtra Seamless Ltd. Hindalco Industries Ltd. Ratnamani Metals & Tubes Limited Aurobindo Pharma Ltd. Muthoot Finance Ltd. Finolex Cables Sunteck Realty Limited Dalmia Bharat Limited Container Corpn. Of India Ltd. NBCC India Limited Persistent Systems Ltd. Berger Paints India Ltd. Petronet LNG Ltd. Astral Poly Technik Limited	2.38 2.38 2.38 2.31 2.05 1.93 9.66 4.65 1.71 1.35 1.14 0.76 0.05 96.85 4.23 3.60 2.79 2.61 2.43 2.27 2.12 2.07 2.02 2.01 1.98 1.94 1.94 1.83 1.80 1.79 1.77 1.76 1.72 1.68 1.63 1.60 1.52 1.50 1.47 1.46 1.44 1.42 1.37	Equity Reliance Industries Ltd. Maruti Suzuki India Ltd. Indian Oil Corpn. Ltd. Nestle India Ltd. Larsen & Toubro Ltd. Manpasand Beverages Limited GAIL (India) Ltd. Hindustan Unilever Ltd. Britannia Industries Ltd. PSP Projects Petronet LNG Ltd. Bharat Electronics Ltd. Indraprastha Gas Ltd. Rallis India Ltd. Techno Electric & Engineering Co Ltd Mahindra And Mahindra Ltd. Ambuja Cements Ltd. FAG Bearings India Ltd. ACC Ltd. Asian Paints Ltd. Grasim Industries Ltd. Cyient Limited Persistent Systems Ltd. MRF Ltd. V-Mart Retail Ltd Glenmark Pharmaceuticals Ltd. Exide Industries Ltd. Crisil Ltd. PI Industries Limited Mahindra Holidays And Resorts India Ltd. Chennai Petroleum Corporation Limited Tata Chemicals Ltd. Dr. Reddys Laboratories Ltd.	6.13 2.81 2.59 2.54 2.42 2.38 2.24 2.16 2.03 1.99 1.90 1.68 1.61 1.55 1.53 1.51 1.50 1.45 1.45 1.43 1.37 1.36 1.36 1.33 1.27 1.23 1.23 1.19 1.17 1.12 1.11 1.07 1.06 1.05	DB Corp Ltd. National Aluminium Co. Ltd. Indiabulls Housing Finance Ltd Sonata Software Ltd NHPC Ltd. Greaves Cotton Ltd. HCL Technologies Ltd. Indian Oil Corpn. Ltd. Oracle Financial Services Software Ltd. Vedanta Limited SJVN Limited Coal India Ltd Oil And Natural Gas Corpn. Ltd. Mphasis Ltd. Gujarat Industries Power Company Limited Interglobe Aviation Limited Hero Motocorp Limited NIC India Limited MOIL Ltd Indraprastha Medical Corporation Limited Procter N Gamble Hygiene N Health Care Ltd. Bharti Infratel Ltd Akzo Nobel India Hindustan Zinc Ltd. Chennai Petroleum Corporation Limited BSE Limited Karnataka Bank Ltd. Oil India Ltd. NTPC Ltd. RSWM Ltd NMDC Ltd SQS India BFSI Ltd. Infosys Ltd. PTC India Financial Services Gandhi Special Tubes Gateway Distriparks Ltd. Accelya Kale Solutions Limited MMI, Deposits, CBLO & Others Clearing Corporation Of India Ltd. 2017 Birla Sun Life Mutual Fund UTI Mutual Fund	2.99 2.97 2.93 2.78 2.74 2.71 2.69 2.60 2.50 2.44 2.43 2.40 2.33 2.16 2.09 2.06 2.05 1.97 1.93 1.85 1.82 1.81 1.74 1.72 1.70 1.50 1.46 1.37 1.15 1.03 0.95 0.89 0.88 0.72 0.61 0.36 14.80 8.99 2.47 1.26
NTPC Ltd. Aurobindo Pharma Ltd. Tata Chemicals Ltd. Zee Entertainment Enterprises Ltd. Bharti Airtel Ltd. MMI, Deposits, CBLO & Others Clearing Corporation Of India Ltd. 2017 UTI Mutual Fund Kotak MF Tata Mutual Fund Birla Sun Life Mutual Fund Cash & Cash Equivalent Birla Multiplier Fund Equity Bajaj Finance Ltd. IndusIndBank Ltd. Bajaj Electricals Ltd. Chennai Petroleum Corporation Limited Deepak Nitrite Federal Bank Ltd. Yes Bank Ltd. Hindustan Petroleum Corpn. Ltd. Future Retail Limited Indraprastha Gas Ltd. Zee Entertainment Enterprises Ltd. Tata Motors Ltd. Raymond Ltd. Apollo Tyres Ltd. Nestle India Ltd. Ramkrishna Forgings Limited Maharashtra Seamless Ltd. Hindalco Industries Ltd. Ratnamani Metals & Tubes Limited Aurobindo Pharma Ltd. Muthoot Finance Ltd. Finolex Cables Sunteck Realty Limited Dalmia Bharat Limited Container Corpn. Of India Ltd. NBCC India Limited Persistent Systems Ltd. Berger Paints India Ltd. Petronet LNG Ltd. Astral Poly Technik Limited ManpasanDBeverages Limited	2.38 2.38 2.38 2.11 2.05 1.93 9.66 4.65 1.71 1.35 1.14 0.76 0.05 96.85 4.23 3.60 2.79 2.61 2.43 2.27 2.12 2.07 2.12 2.07 2.19 1.94 1.94 1.83 1.80 1.79 1.79 1.76 1.72 1.66 1.63 1.60 1.52 1.50 1.47 1.46 1.44 1.42 1.37 1.31	Equity Reliance Industries Ltd. Maruti Suzuki India Ltd. Indian Oil Corpn. Ltd. Nestle India Ltd. Larsen & Toubro Ltd. Manpasand Beverages Limited GAIL (India) Ltd. Hindustan Unilever Ltd. Britannia Industries Ltd. PSP Projects Petronet LNG Ltd. Bharat Electronics Ltd. Indraprastha Gas Ltd. Rallis India Ltd. Techno Electric & Engineering Co Ltd Mahindra And Mahindra Ltd. Ambuja Cements Ltd. FAG Bearings India Ltd. ACC Ltd. Asian Paints Ltd. Grasim Industries Ltd. Cyient Limited Persistent Systems Ltd. MRF Ltd. V-Mart Retail Ltd Glenmark Pharmaceuticals Ltd. Exide Industries Ltd. Crisil Ltd. PI Industries Limited Mahindra Holidays And Resorts India Ltd. Chennai Petroleum Corporation Limited Tata Chemicals Ltd.	6.13 2.81 2.59 2.54 2.42 2.38 2.24 2.16 2.03 1.99 1.90 1.68 1.61 1.55 1.53 1.51 1.50 1.45 1.45 1.43 1.37 1.36 1.36 1.36 1.33 1.27 1.23 1.19 1.19 1.17 1.12 1.11 1.07 1.06	DB Corp Ltd. National Aluminium Co. Ltd. Indiabulls Housing Finance Ltd Sonata Software Ltd NHPC Ltd. Greaves Cotton Ltd. HCL Technologies Ltd. Indian Oil Corpn. Ltd. Oracle Financial Services Software Ltd. Vedanta Limited SJVN Limited Coal India Ltd Oil And Natural Gas Corpn. Ltd. Mphasis Ltd. Gujarat Industries Power Company Limited Interglobe Aviation Limited Hero Motocorp Limited NIC India Limited MOIL Ltd Indraprastha Medical Corporation Limited Procter N Gamble Hygiene N Health Care Ltd. Bharti Infratel Ltd Akzo Nobel India Hindustan Zinc Ltd. Chennai Petroleum Corporation Limited BSE Limited Karnataka Bank Ltd. Oil India Ltd. NTPC Ltd. RSWM Ltd NMDC Ltd SQS India BFSI Ltd. Infosys Ltd. PTC India Financial Services Gandhi Special Tubes Gateway Distriparks Ltd. Accelya Kale Solutions Limited MMI, Deposits, CBLO & Others Clearing Corporation Of India Ltd. 2017 Birla Sun Life Mutual Fund	2.99 2.97 2.93 2.78 2.74 2.71 2.69 2.60 2.50 2.44 2.43 2.40 2.33 2.16 2.09 2.06 2.05 1.97 1.93 1.85 1.82 1.81 1.74 1.72 1.70 1.50 1.46 1.37 1.15 1.03 0.95 0.89 0.88 0.72 0.61 0.36
NTPC Ltd. Aurobindo Pharma Ltd. Tata Chemicals Ltd. Zee Entertainment Enterprises Ltd. Bharti Airtel Ltd. MMI, Deposits, CBLO & Others Clearing Corporation Of India Ltd. 2017 UTI Mutual Fund Kotak MF Tata Mutual Fund Birla Sun Life Mutual Fund Cash & Cash Equivalent Birla Multiplier Fund Equity Bajaj Finance Ltd. IndusIndBank Ltd. Bajaj Electricals Ltd. Chennai Petroleum Corporation Limited Deepak Nitrite Federal Bank Ltd. Yes Bank Ltd. Hindustan Petroleum Corpor. Ltd. Future Retail Limited Indraprastha Gas Ltd. Zee Entertainment Enterprises Ltd. Tata Motors Ltd. Raymond Ltd. Apollo Tyres Ltd. Nestle India Ltd. Ramkrishna Forgings Limited Maharashtra Seamless Ltd. Hindalco Industries Ltd. Ratnamani Metals & Tubes Limited Aurobindo Pharma Ltd. Muthoot Finance Ltd. Finolex Cables Sunteck Realty Limited Dalmia Bharat Limited Container Corpn. Of India Ltd. NBCC India Limited Persistent Systems Ltd. Berger Paints India Ltd. Petronet LNG Ltd. Astral Poly Technik Limited ManpasanDBeverages Limited KEC International Ltd.	2.38 2.38 2.38 2.31 2.05 1.93 9.66 4.65 1.71 1.35 1.14 0.76 0.05 96.85 4.23 3.60 2.79 2.61 2.43 2.27 2.02 2.01 1.98 1.94 1.83 1.80 1.79 1.77 1.76 1.72 1.68 1.63 1.60 1.52 1.50 1.47 1.46 1.44 1.42 1.37 1.31 1.30	Equity Reliance Industries Ltd. Maruti Suzuki India Ltd. Indian Oil Corpn. Ltd. Nestle India Ltd. Larsen & Toubro Ltd. Manpasand Beverages Limited GAIL (India) Ltd. Hindustan Unilever Ltd. Britannia Industries Ltd. PSP Projects Petronet LNG Ltd. Bharat Electronics Ltd. Indraprastha Gas Ltd. Rallis India Ltd. Techno Electric & Engineering Co Ltd Mahindra And Mahindra Ltd. Ambuja Cements Ltd. FAG Bearings India Ltd. ACC Ltd. Asian Paints Ltd. Grasim Industries Ltd. Cyient Limited Persistent Systems Ltd. MRF Ltd. V-Mart Retail Ltd Glenmark Pharmaceuticals Ltd. Exide Industries Ltd. Crisil Ltd. PI Industries Limited Mahindra Holidays And Resorts India Ltd. Chennai Petroleum Corporation Limited Tata Chemicals Ltd. Dr. Reddys Laboratories Ltd.	6.13 2.81 2.59 2.54 2.42 2.38 2.24 2.16 2.03 1.99 1.90 1.68 1.61 1.55 1.53 1.51 1.50 1.45 1.45 1.43 1.37 1.36 1.36 1.33 1.27 1.23 1.23 1.19 1.17 1.12 1.11 1.07 1.06 1.05	DB Corp Ltd. National Aluminium Co. Ltd. Indiabulls Housing Finance Ltd Sonata Software Ltd NHPC Ltd. Greaves Cotton Ltd. HCL Technologies Ltd. Indian Oil Corpn. Ltd. Oracle Financial Services Software Ltd. Vedanta Limited SJVN Limited Coal India Ltd Oil And Natural Gas Corpn. Ltd. Mphasis Ltd. Gujarat Industries Power Company Limited Interglobe Aviation Limited Hero Motocorp Limited NIC India Limited MOIL Ltd Indraprastha Medical Corporation Limited Procter N Gamble Hygiene N Health Care Ltd. Bharti Infratel Ltd Akzo Nobel India Hindustan Zinc Ltd. Chennai Petroleum Corporation Limited BSE Limited Karnataka Bank Ltd. Oil India Ltd. NTPC Ltd. RSWM Ltd NMDC Ltd SQS India BFSI Ltd. Infosys Ltd. PTC India Financial Services Gandhi Special Tubes Gateway Distriparks Ltd. Accelya Kale Solutions Limited MMI, Deposits, CBLO & Others Clearing Corporation Of India Ltd. 2017 Birla Sun Life Mutual Fund UTI Mutual Fund	2.99 2.97 2.93 2.78 2.74 2.71 2.69 2.60 2.50 2.44 2.43 2.40 2.33 2.16 2.09 2.06 2.05 1.97 1.93 1.85 1.82 1.81 1.74 1.72 1.70 1.50 1.46 1.37 1.15 1.03 0.95 0.89 0.88 0.72 0.61 0.36 14.80 8.99 2.47 1.26
NTPC Ltd. Aurobindo Pharma Ltd. Tata Chemicals Ltd. Zee Entertainment Enterprises Ltd. Bharti Airtel Ltd. MMI, Deposits, CBLO & Others Clearing Corporation Of India Ltd. 2017 UTI Mutual Fund Kotak MF Tata Mutual Fund Birla Sun Life Mutual Fund Cash & Cash Equivalent Birla Multiplier Fund Equity Bajaj Finance Ltd. IndusIndBank Ltd. Bajaj Electricals Ltd. Chennai Petroleum Corporation Limited Deepak Nitrite Federal Bank Ltd. Yes Bank Ltd. Hindustan Petroleum Corpn. Ltd. Future Retail Limited Indraprastha Gas Ltd. Zee Entertainment Enterprises Ltd. Tata Motors Ltd. Raymond Ltd. Apollo Tyres Ltd. Nestle India Ltd. Ramkrishna Forgings Limited Maharashtra Seamless Ltd. Hindalco Industries Ltd. Ratnamani Metals & Tubes Limited Aurobindo Pharma Ltd. Muthoot Finance Ltd. Finolex Cables Sunteck Realty Limited Dalmia Bharat Limited Container Corpn. Of India Ltd. NBCC India Limited Persistent Systems Ltd. Berger Paints India Ltd. Petronet LNG Ltd. Astral Poly Technik Limited ManpasanDBeverages Limited	2.38 2.38 2.38 2.11 2.05 1.93 9.66 4.65 1.71 1.35 1.14 0.76 0.05 96.85 4.23 3.60 2.79 2.61 2.43 2.27 2.12 2.07 2.12 2.07 2.19 1.94 1.94 1.83 1.80 1.79 1.79 1.76 1.72 1.66 1.63 1.60 1.52 1.50 1.47 1.46 1.44 1.42 1.37 1.31	Equity Reliance Industries Ltd. Maruti Suzuki India Ltd. Indian Oil Corpn. Ltd. Nestle India Ltd. Larsen & Toubro Ltd. Manpasand Beverages Limited GAIL (India) Ltd. Hindustan Unilever Ltd. Britannia Industries Ltd. PSP Projects Petronet LNG Ltd. Bharat Electronics Ltd. Indraprastha Gas Ltd. Rallis India Ltd. Techno Electric & Engineering Co Ltd Mahindra And Mahindra Ltd. Ambuja Cements Ltd. FAG Bearings India Ltd. Grasim Industries Ltd. Cyient Limited Persistent Systems Ltd. Mangalam Cement Ltd. MRF Ltd. V-Mart Retail Ltd Glenmark Pharmaceuticals Ltd. Exide Industries Ltd. Sanofi India Limited. Crisil Ltd. PI Industries Limited Mahindra Holidays And Resorts India Ltd. Chennai Petroleum Corporation Limited Tata Chemicals Ltd. Dr. Reddys Laboratories Ltd. Sun Pharmaceutical Inds. Ltd.	6.13 2.81 2.59 2.54 2.42 2.38 2.24 2.16 2.03 1.99 1.90 1.68 1.61 1.55 1.53 1.51 1.50 1.45 1.45 1.43 1.37 1.36 1.36 1.33 1.27 1.23 1.23 1.19 1.19 1.17 1.12 1.11 1.07 1.06 1.05	DB Corp Ltd. National Aluminium Co. Ltd. Indiabulls Housing Finance Ltd Sonata Software Ltd NHPC Ltd. Greaves Cotton Ltd. HCL Technologies Ltd. Indian Oil Corpn. Ltd. Oracle Financial Services Software Ltd. Vedanta Limited SJVN Limited Coal India Ltd Oil And Natural Gas Corpn. Ltd. Mphasis Ltd. Gujarat Industries Power Company Limited Interglobe Aviation Limited Hero Motocorp Limited NIC India Limited NIC India Limited MOIL Ltd Indraprastha Medical Corporation Limited Procter N Gamble Hygiene N Health Care Ltd. Bharti Infratel Ltd Akzo Nobel India Hindustan Zinc Ltd. Chennai Petroleum Corporation Limited BSE Limited Karnataka Bank Ltd. Oil India Ltd. NTPC Ltd. RSWM Ltd NMDC Ltd SQS India BFSI Ltd. Infosys Ltd. PTC India Financial Services Gandhi Special Tubes Gateway Distriparks Ltd. Accelya Kale Solutions Limited MMI, Deposits, CBLO & Others Clearing Corporation Of India Ltd. 2017 Birla Sun Life Mutual Fund UTI Mutual Fund	2.99 2.97 2.93 2.78 2.74 2.71 2.69 2.60 2.50 2.44 2.43 2.40 2.33 2.16 2.09 2.06 2.05 1.97 1.93 1.85 1.82 1.81 1.74 1.72 1.70 1.50 1.46 1.37 1.15 1.03 0.95 0.89 0.89 0.88 0.72 0.61 0.36 14.80 8.99 2.47 1.26 1.02



Dielo Conned Nifty Inday Fund		Nestle India Ltd.	0.61	Equity	39.94
Birla Capped Nifty Index Fund		ACC Ltd.	0.59	HDFC Bank Ltd.	3.55
Equity	98.17	Tata Motors Ltd.	0.55	Reliance Industries Ltd.	3.07
Reliance Industries Ltd.	7.94	Petronet LNG Ltd. Asian Paints Ltd.	0.55 0.55	Housing Development Finance Corpn. Ltd.	2.79
ITC Ltd.	7.35	Blue Star Ltd.	0.55	ITC Ltd.	2.60
HDFC Bank Ltd. Infosys Ltd.	6.30 5.78	Mahindra And Mahindra Ltd.	0.54	Infosys Ltd.	2.48
Housing Development Finance Corpn. Ltd.	5.01	Britannia Industries Ltd.	0.53	ICICI Bank Ltd.	2.05
Tata Consultancy Services Ltd.	4.22	GAIL (India) Ltd.	0.53	Maruti Suzuki India Ltd.	1.78
Larsen & Toubro Ltd. ICICI Bank Ltd.	4.21 3.40	Tata Consultancy Services Ltd. Hindustan Petroleum Corpn. Ltd.	0.53 0.49	Larsen & Toubro Ltd. Kotak Mahindra Bank Ltd.	1.63 1.35
Maruti Suzuki India Ltd.	3.07	Bajaj Auto Ltd.	0.49	GAIL (India) Ltd.	1.20
Hindustan Unilever Ltd.	2.61	Motherson Sumi Systems Ltd.	0.49	Tata Consultancy Services Ltd.	1.20
Tata Motors Ltd. Kotak Mahindra Bank Ltd.	2.23 2.15	Gujarat State Fertilizers & Chemicals Ltd	0.46	Hindustan Petroleum Corpn. Ltd.	1.10
Mahindra And Mahindra Ltd.	1.92	PI Industries Limited	0.44	Mahindra And Mahindra Ltd.	1.07
State Bank of India	1.84	Dr. Reddys Laboratories Ltd.	0.42 0.42	NTPC Ltd.	0.98
Bharti Airtel Ltd. Vedanta Limited	1.77 1.72	Sun Pharmaceutical Inds. Ltd. Ambuja Cements Ltd.	0.42	HCL Technologies Ltd.	0.97
Sun Pharmaceutical Inds. Ltd.	1.63	Sonata Software Ltd	0.41	Hindustan Unilever Ltd.	0.97
Hero Motocorp Limited	1.62	Glenmark Pharmaceuticals Ltd.	0.41	Bharti Airtel Ltd.	0.92
Asian Paints Ltd. Axis Bank Ltd.	1.62 1.61	Zee Entertainment Enterprises Ltd.	0.40	State Bank of India	0.90
HCL Technologies Ltd.	1.55	Rallis India Ltd.	0.39	Indian Oil Corpn. Ltd.	0.89
IndusIndBank Ltd.	1.49	Bajaj Electricals Ltd. Hero Motocorp Limited	0.38 0.38	Tata Motors Ltd. Ambuja Cements Ltd.	0.84 0.76
Power Grid Corpn. Of India Ltd. Indian Oil Corpn. Ltd.	1.48 1.43	Cyient Limited	0.37	Yes Bank Ltd.	0.76
Oil And Natural Gas Corpn. Ltd.	1.40	Mphasis Ltd.	0.36	Sun Pharmaceutical Inds. Ltd.	0.76
Tata Steel Ltd.	1.34	Techno Electric & Engineering Co Ltd	0.35	Zee Entertainment Enterprises Ltd.	0.69
Bharat Petroleum Corpn. Ltd.	1.34	NTPC Ltd.	0.33	IndusInd Bank Ltd.	0.67
Ultratech Cement Ltd. NTPC Ltd.	1.33 1.30	BSE Limited	0.33	Power Grid Corpn. Of India Ltd.	0.65
Eicher Motors Ltd.	1.28	Aurobindo Pharma Ltd. Colgate-Palmolive (India) Ltd.	0.33 0.33	ldea Cellular Ltd.	0.60
Bajaj Auto Ltd.	1.24	NIIT Technolgies Ltd	0.33	Grasim Industries Ltd.	0.55
Wipro Ltd. Yes Bank Ltd.	1.20 1.12	Cipla Ltd.	0.29	Asian Paints Ltd.	0.45
Hindalco Industries Ltd.	1.02	Bajaj Corp Ltd.	0.29	Coal India Ltd	0.45
Coal India Ltd	1.00	UPL Limited	0.29	Bajaj Auto Ltd.	0.42
Adani Ports And Special Economic Zone Ltd Cipla Ltd.	0.97 0.95	Tata Chemicals Ltd.	0.28	Lupin Ltd.	0.42 0.23
Zee Entertainment Enterprises Ltd.	0.93	HCL Technologies Ltd. PSP Projects	0.27 0.27	Axis Bank Ltd. Aditya Birla Capital Limited	0.23
Bharti Infratel Ltd	0.81	Axis Bank Ltd.	0.26	6% Zee Telefilms 2022	0.12
GAIL (India) Ltd. Lupin Ltd.	0.78 0.76	Power Grid Corpn. Of India Ltd.	0.25		
Dr. Reddys Laboratories Ltd.	0.75	Mangalam Cement Ltd.	0.22	MMI, Deposits, CBLO & Others	11.30
Ambuja Cements Ltd.	0.70	CRISIL Ltd.	0.22	8.5% Bank Of Baroda 2018	3.35
Indiabulls Housing Finance Ltd Tech Mahindra Ltd.	0.69 0.69	Exide Industries Ltd.	0.19	Kotak MF	2.08
Bosch Ltd.	0.60	MMI, Deposits, CBLO & Others	10.03	UTI Mutual Fund	1.55
ACC Ltd.	0.53	Indiabulls Mutual Fund Birla Sun Life Mutual Fund	2.10 1.80	Clearing Corporation Of India Ltd. 2017	1.14
Aurobindo Pharma Ltd. Tata Power Co. Ltd.	0.48 0.44	Kotak MF	1.53	Birla Sun Life Mutual Fund	0.96
Bank Of Baroda	0.28	UTI Mutual Fund	1.53	Tata Mutual Fund	0.93
Tata Motors Ltd.	0.27	Tata Mutual Fund	1.46	Cash & Cash Equivalent	1.28
MMI, Deposits, CBLO & Others	1.83	Clearing Corporation Of India Ltd. 2017 Cash & Cash Equivalent	0.43 1.17	ouch a cush Equivalent	1.20
		·		Birla Platinum Plus 2 Fund	
Clearing Corporation Of India Ltd. 2017	1.77	Birla Platinum Plus 1 Fund			101
Cash & Cash Equivalent	0.06	Government Securities	9.04	Government Securities	1.34
Birla Asset Allocation Fund		Government of India 2018	4.01	7.83% Government of India 2018 5.69% Government of India 2018	0.73 0.46
Birla Asset Allocation Fund			2.77	8.24% Government of India 2018	0.40
Government Securities	28.06	8.24% Government of India 2018			
9.16% State Government Of Rajasthan 2028	8.48	7.83% Government of India 2018	2.25	Corporate Debt	46.27
8.17% Government of India 2044	8.31	5.69% Government of India 2018	0.01	NABARD 2019 National Housing Bank 2018	6.90 6.61
7.8% Government of India 2020	7.74	8.27% Government of India 2020	0.002	9.7% Power Finance Corpn. Ltd. 2018	4.76
8.24% Government of India 2033	1.82	Corporate Debt	39.71	8.55% Indian Railway Finance Corpn. Ltd. 2019	2.25
8.28% Government of India 2032	1.39	9.3% Power Grid Corpn. Of India Ltd. 2018	6.03	7.57% Ultratech Cement Ltd. 2019	2.22
7.88% Government of India 2030	0.32	9.05% Sundaram Finance Ltd. 2018	4.61	9.35% Power Grid Corpn. Of India Ltd. 2018 10.85% Rural Electrification Corpn. Ltd. 2018	1.91 1.73
Corporate Debt	25.46	9.43% Indian Railway Finance Corpn. Ltd. 2018	4.23	LIC Housing Finance Ltd. 2018	1.61
7.89% Can Fin Homes Ltd. 2022	7.62	8.3% NABARD 2018	3.15	9.81% Power Finance Corpn. Ltd. 2018	1.36
Tata Motors Finance Ltd. 2019	4.64	8.71% HDB Financial Services Ltd 2018	2.11	9.65% Housing Development Finance Corpn. Ltd. 10.6% Indian Railway Finance Corpn. Ltd. 2018	
8.5% Indiabulls Housing Finance Ltd 2020	4.25			9.63% Export Import Bank Of India 2018	1.13
8.05% Repco Home Finance Ltd 2020	3.00	8.39% Gruh Finance Ltd. 2018	2.11	9.63% LIC Housing Finance Ltd. 2019	1.13
8.4% Power Grid Corpn. Of India Ltd. 2030	1.95	8.6% Kotak Mahindra Prime Ltd. 2018	2.09	8.8% Power Grid Corpn. Of India Ltd. 2018 8.49% NHPC Ltd. 2018	1.12 1.12
8.4% Nuclear Power Corpn. Of India Ltd. 2026 8.45% HDFCLtd. 2026	1.62 1.59	8.34% LIC Housing Finance Ltd. 2018	2.09	8.85% Axis Finance Limited 2019	1.12
	0.81	9.57% LIC Housing Finance Ltd. 2017	2.07	8.71% HDB Financial Services Ltd 2018	1.11
8.32% Power Grid Corpn. Of India Ltd. 2030	0.01	11.25% Power Finance Corpn. Ltd. 2018	1.96	8.5% HDB Financial Services Ltd 2018	1.11
Equity	36.46	10.85% Rural Electrification Corpn. Ltd. 2018	1.47	11.25% Power Finance Corpn. Ltd. 2018 9.15% Larsen & Toubro Ltd. 2019	0.99 0.83
HDFC Bank Ltd.	2.50		1.03	NABARD 2019	0.78
Reliance Industries Ltd.	2.37	9.81% Power Finance Corpn. Ltd. 2018		9.25% Power Grid Corpn. Of India Ltd. 2020	0.70
ITC Ltd.	1.96	NABARD 2018	0.88	9.25% Power Grid Corpn. Of India Ltd. 2018 9.63% Rural Electrification Corpn. Ltd. 2019	0.68 0.43
ICICI Bank Ltd.	1.54	9.3% Indiabulls Housing Finance Ltd 2018	0.84	9% Export Import Bank Of India 2019	0.43
Infosys Ltd. Kotak Mahindra Bank Ltd.	1.23 1.15	8.6% LIC Housing Finance Ltd. 2018	0.84	7.93% Power Grid Corpn. Of India Ltd. 2019	0.38
Larsen & Toubro Ltd.	1.15	8.58% Housing Development Finance Corpn. Ltd	I. 2018 0.84	NABARD 2019 10.85% Rural Electrification Corpn. Ltd. 2018	0.33 0.25
Maruti Suzuki India Ltd.	1.03	10.85% Rural Electrification Corpn. Ltd. 2018	0.77	10.75% Rural Electrification Corpn. Ltd. 2018 10.75% Reliance Industries Ltd. 2018	0.25
Housing Development Finance Corpn. Ltd.	1.00	9.68% Power Finance Corpn. Ltd. 2018	0.76	9.04% Rural Electrification Corpn. Ltd. 2019	0.11
Bajaj Finance Ltd.	0.90	8.64% Power Grid Corpn. Of India Ltd. 2018	0.68	8.37% NABARD 2020	0.11
Hindustan Unilever Ltd. IndusInd Bank Ltd.	0.85 0.81			8.65% Rural Electrification Corpn. Ltd. 2019 8.81% HDB Financial Services Ltd 2018	0.11 0.11
Industria Bank Ltd. Indian Oil Corpn. Ltd.	0.80	9.18% Housing Development Finance Corpn. Ltd		NABARD 2019	0.10
State Bank of India	0.78	9.25% Power Grid Corpn. Of India Ltd. 2018	0.43	9.4% Housing Development Finance Corpn. Ltd.	2019 0.07
Raymond Ltd.	0.77	8.73% LIC Housing Finance Ltd. 2018	0.21	9.3% Power Grid Corpn. Of India Ltd. 2018 11% Power Finance Corpn. Ltd. 2018	0.06 0.05
Deepak Nitrite	0.64	9.4% Housing Development Finance Corpn. Ltd.	2019 0.04	10.7% HDFC Bank Ltd. 2018	0.05



Equity	42.45			Equity	41.73
HDFC Bank Ltd.	3.78	9.5% Housing Development Finance Corpn. Ltd. 2017	0.19	HDFC Bank Ltd.	3.68
Housing Development Finance Corpn. Ltd.	3.52	· ·	0.18	Housing Development Finance Corpn. Ltd. Reliance Industries Ltd.	3.53 3.16
Reliance Industries Ltd.	3.21	8.37% NABARD 2020	0.12	ITC Ltd.	2.68
ITC Ltd. Infosys Ltd.	2.72 2.60		0.10	Infosys Ltd.	2.56
ICICI Bank Ltd.	2.30	3	0.10	ICICI Bank Ltd. Maruti Suzuki India Ltd.	2.21 1.75
Maruti Suzuki India Ltd. Larsen & Toubro Ltd.	1.82 1.67	•	0.06	Larsen & Toubro Ltd.	1.61
Kotak Mahindra Bank Ltd.	1.67	' '	0.02	Kotak Mahindra Bank Ltd. GAIL (India) Ltd.	1.43 1.23
GAIL (India) Ltd.	1.25		0.02	Tata Consultancy Services Ltd.	1.23
Tata Consultancy Services Ltd. Hindustan Petroleum Corpn. Ltd.	1.25 1.13		0.02	Mahindra And Mahindra Ltd. Hindustan Petroleum Corpn. Ltd.	1.10 1.08
Mahindra And Mahindra Ltd.	1.13			HCL Technologies Ltd.	1.02
NTPC Ltd.	1.03	Equity 42.		Hindustan Unilever Ltd. NTPC Ltd.	1.01 1.01
Hindustan Unilever Ltd. HCL Technologies Ltd.	1.01 1.01		3.63 3.56	Indian Oil Corpn. Ltd.	0.91
Bharti Airtel Ltd.	0.94		3.19	Bharti Airtel Ltd. State Bank of India	0.91
Indian Oil Corpn. Ltd.	0.93		2.70	Tata Motors Ltd.	0.88 0.82
State Bank of India Tata Motors Ltd.	0.92 0.86		2.59 2.25	Sun Pharmaceutical Inds. Ltd.	0.81
Sun Pharmaceutical Inds. Ltd.	0.81	Maruti Suzuki India Ltd.	1.78	Ambuja Cements Ltd. Yes Bank Ltd.	0.79 0.78
Ambuja Cements Ltd.	0.80		1.63 1.44	Zee Entertainment Enterprises Ltd.	0.71
Yes Bank Ltd. Zee Entertainment Enterprises Ltd.	0.79 0.72		1.25	IndusInd Bank Ltd.	0.66
IndusInd Bank Ltd.	0.68		1.24	Power Grid Corpn. Of India Ltd. Idea Cellular Ltd.	0.64 0.62
Power Grid Corpn. Of India Ltd.	0.66		1.11	Coal India Ltd	0.46
Idea Cellular Ltd. Asian Paints Ltd.	0.63 0.48	HCL Technologies Ltd.	1.03	Asian Paints Ltd. Lakshmi Vilas Bank Ltd.	0.46 0.46
Coal India Ltd	0.47		1.02	Bajaj Auto Ltd.	0.44
Lakshmi Vilas Bank Ltd.	0.47		0.92	Lupin Ltd.	0.43
Bajaj Auto Ltd. Lupin Ltd.	0.44 0.43	Bharti Airtel Ltd.	0.92	Axis Bank Ltd. Grasim Industries Ltd.	0.25 0.22
Axis Bank Ltd.	0.43		0.90	6% Zee Telefilms 2022	0.13
Grasim Industries Ltd.	0.22	Sun Pharmaceutical Inds. Ltd.	0.80	Aditya Birla Capital Limited	0.05
6% Zee Telefilms 2022	0.07 0.05		0.79 0.79	MMI, Deposits, CBLO & Others	7.72
Aditya Birla Capital Limited			0.73	9% Corporation Bank 2019	2.52
MMI, Deposits, CBLO & Others	9.94	IndusInd Bank Ltd.	0.67	Clearing Corporation Of India Ltd. 2017	0.88
8.5% Corporation Bank 2018	3.76		0.65	Tata Mutual Fund	0.58 0.50
Clearing Corporation Of India Ltd. 2017 Kotak MF	1.14 1.11	Coal India Ltd	0.47	UTI Mutual Fund 8.75% Bank Of Baroda 2019	0.50
UTI Mutual Fund	1.10		0.46	Cash & Cash Equivalent	2.99
Tata Mutual Fund	0.67		0.44		
Cash & Cash Equivalent	2.16		0.44 0.25	Birla Platinum Premier Fund	
Birla Platinum Plus 3 Fund		Grasim Industries Ltd.	0.22	Government Securities	8.74
Covernment Securities	2.52		0.13	6.35% Government of India 2020	4.07
Government Securities 6.9% Government of India 2019	2.08	<u> </u>		8.19% Government of India 2020	3.87
5.64% Government of India 2019	0.24		.78	8.15% Government of India 2022 7.8% Government of India 2020	0.51 0.29
7.8% Government of India 2020	0.11	•	1.89 0.73		
6.05% Government of India 2019	0.09		0.60	Corporate Debt 8.37% NABARD 2020	46.59 4.98
Corporate Debt	48.62	9.75% State Bank Of Bikaner And Jaipur 2019	0.19	Housing Development Finance Corpn. Ltd. 2020	4.93
National Housing Bank 2019	4.26		0.19	8.18% NABARD 2020	4.92
8.33% Indian Railway Finance Corpn. Ltd. 2019	4.25	·	0.19	8.3% Steel Authority Of India Ltd. 2020	3.85
8.97% LIC Housing Finance Ltd. 2019	2.93		0.01	8.68% Aditya Birla Nuvo Ltd. 2020	3.26
8.65% NTPC Ltd. 2019	2.91	Cash & Cash Equivalent	2.83	8.95% Larsen & Toubro Ltd. 2020	3.01
7.57% Ultratech Cement Ltd. 2019	2.87	Birla Platinum Plus 4 Fund		8.97% Tata Sons Ltd. 2020	2.98
8.2% Small Industries Development Bank Of India NABARD 2019	2.30	Sina Flatinani Flato 4 Fana		8.7% Power Finance Corpn. Ltd. 2020	2.98
9.39% Power Finance Corpn. Ltd. 2019	2.17	Government Securities 2.8	80	7.93% Power Grid Corpn. Of India Ltd. 2020	2.94
8.85% Power Grid Corpn. Of India Ltd. 2019	1.96		2.62	9.3% Power Grid Corpn. Of India Ltd. 2020	2.03
9.43% Tata Sons Ltd. 2019	1.95		2.62	8.87% Rural Electrification Corpn. Ltd. 2020	2.00
8.6% Indian Railway Finance Corpn. Ltd. 2019	1.95	8.24% Government of India 2018	0.17	8.55% India Infradebt Ltd 2020	1.95
8.76% Power Finance Corpn. Ltd. 2019 9.44% LIC Housing Finance Ltd. 2019	1.76 1.67	Corporate Debt 47.	.75	Rural Electrification Corpn. Ltd. 2020	1.06
9.35% Power Grid Corpn. Of India Ltd. 2019	1.58			8.78% NTPC Ltd. 2020	1.00
NABARD 2019	1.08	•	5.26 5.17	8.55% Indian Railway Finance Corpn. Ltd. 2020	1.00
NABARD 2019	1.05	•	4.96	8.99% Tata Sons Ltd. 2020	0.99
9.63% Rural Electrification Corpn. Ltd. 2019	1.04		4.62	9.3% Steel Authority Of India Ltd. 2020	0.99
9.81% Power Finance Corpn. Ltd. 2018 8.19% Indian Railway Finance Corpn. Ltd. 2019	0.97 0.97	9 ,	3.94	8.75% Reliance Industries Ltd. 2020	0.80
8.39% Gruh Finance Ltd. 2018	0.96	·	3.79	9.2% Power Grid Corpn. Of India Ltd. 2020 8.95% Bajaj Finance Ltd. 2020	0.40 0.40
NABARD 2018	0.92	•	3.20 2.63	8.49% NTPC Ltd. 2025	0.40
7.93% Power Grid Corpn. Of India Ltd. 2019	0.63		2.62		
9.51% LIC Housing Finance Ltd. 2019	0.59		2.34	Equity	37.90
NABARD 2019 9.3% Power Grid Corpn. Of India Ltd. 2019	0.58 0.49	•	2.11	HDFC Bank Ltd. Housing Development Finance Corpn. Ltd.	3.63 3.10
8.64% Power Grid Corpn. Of India Ltd. 2019	0.49		1.31	Reliance Industries Ltd.	2.79
9.95% State Bank of India 2026	0.41	•	1.29	ITC Ltd.	2.36
8.68% Aditya Birla Nuvo Ltd. 2020	0.41		1.08	Infosys Ltd.	2.26
8.4% Power Grid Corpn. Of India Ltd. 2019	0.39		0.55	ICICI Bank Ltd. Maruti Suzuki India Ltd.	2.01 1.59
9.25% Power Grid Corpn. Of India Ltd. 2019	0.30		0.53	Larsen & Toubro Ltd.	1.46
8.6% Steel Authority Of India Ltd. 2019 9.25% Power Grid Corpn. Of India Ltd. 2018	0.29 0.19	· · · · · · · · · · · · · · · · · · ·	0.48	Kotak Mahindra Bank Ltd.	1.33
9.15% Larsen & Toubro Ltd. 2019	0.19 0.19		0.36	GAIL (India) Ltd. Tata Consultancy Services Ltd.	1.09 1.09
8.64% Power Grid Corpn. Of India Ltd. 2018	0.19	•	0.26 0.18	Hindustan Petroleum Corpn. Ltd.	0.99
8.3% NABARD 2018	0.19	·	0.16	Mahindra And Mahindra Ltd. Hindustan Unilever Ltd.	0.97 0.96
		•		i inidustari Offiievel Etu.	0.90



HCL Technologies Ltd.					
	0.95	Idea Cellular Ltd.	0.49	Tata Consultancy Services Ltd.	1.63
NTPC Ltd.	0.89	Coal India Ltd	0.39	Hindustan Petroleum Corpn. Ltd.	1.50
Bharti Airtel Ltd.	0.82	Axis Bank Ltd. Grasim Industries Ltd.	0.27 0.27	Mahindra And Mahindra Ltd. NTPC Ltd.	1.45 1.34
Indian Oil Corpn. Ltd.	0.80	6% Zee Telefilms 2022	0.27	Hindustan Unilever Ltd.	1.34
State Bank of India Tata Motors Ltd.	0.80 0.75	Aditya Birla Capital Limited	0.06	HCL Technologies Ltd.	1.33
Yes Bank Ltd.	0.75	MMI, Deposits, CBLO & Others	6.91	Bharti Airtel Ltd. State Bank of India	1.26 1.23
Ambuja Cements Ltd.	0.69	Tata Mutual Fund	1.12	Indian Oil Corpn. Ltd.	1.23
Sun Pharmaceutical Inds. Ltd.	0.69	Clearing Corporation Of India Ltd. 2017	0.79	Sun Pharmaceutical Inds. Ltd.	1.17
Zee Entertainment Enterprises Ltd.	0.62	Indiabulls Mutual Fund Kotak MF	0.74 0.66	Tata Motors Ltd.	1.14
IndusInd Bank Ltd.	0.59 0.58	UTI Mutual Fund	0.62	Ambuja Cements Ltd. Yes Bank Ltd.	1.05 1.04
Power Grid Corpn. Of India Ltd. Idea Cellular Ltd.	0.55	Birla Sun Life Mutual Fund	0.62	Zee Entertainment Enterprises Ltd.	0.94
Asian Paints Ltd.	0.50	Cash & Cash Equivalent	2.36	IndusInd Bank Ltd.	0.91
Bajaj Auto Ltd.	0.43	Birla Titanium 1 Fund		Power Grid Corpn. Of India Ltd. Idea Cellular Ltd.	0.89 0.81
Lupin Ltd.	0.42			Asian Paints Ltd.	0.63
Coal India Ltd	0.41	Government Securities	4.02	Coal India Ltd	0.62
Lakshmi Vilas Bank Ltd. Grasim Industries Ltd.	0.41 0.22	7.8% Government of India 2020	4.02	Lakshmi Vilas Bank Ltd.	0.61 0.57
Axis Bank Ltd.	0.22	Corporate Debt	37.30	Bajaj Auto Ltd. Lupin Ltd.	0.57
6% Zee Telefilms 2022	0.18	9.25% Power Grid Corpn. Of India Ltd. 2019	7.97	Grasim Industries Ltd.	0.31
Aditya Birla Capital Limited	0.05		7.71	Axis Bank Ltd. 6% Zee Telefilms 2022	0.31 0.20
MMI, Deposits, CBLO & Others	6.77	8.6% Steel Authority Of India Ltd. 2019		Aditya Birla Capital Limited	0.20
9% Corporation Bank 2020	2.87	9.4% Housing Development Finance Corpn. Ltd.	2019 6.31	MMI, Deposits, CBLO & Others	4.30
UTI Mutual Fund	0.96	8.7% Power Finance Corpn. Ltd. 2020	5.89		
Clearing Corporation Of India Ltd. 2017	0.69	8.76% Power Finance Corpn. Ltd. 2019	3.93	Clearing Corporation Of India Ltd. 2017	3.17
Birla Sun Life Mutual Fund	0.08	8.55% Tata Sons Ltd. 2020	3.52	Cash & Cash Equivalent	1.13
Cash & Cash Equivalent	2.17	8.37% NABARD 2020	1.97	Birla Titanium 3 Fund	
Birla Platinum Advantage Fund		0.07 /0 NABAND 2020	1.97	Billa Htalliulli 3 Fullu	
		Equity	52.92	Government Securities	13.16
Government Securities	18.82	HDFC Bank Ltd.	4.93	8.27% Government of India 2020	13.16
8.12% Government of India 2020	14.56	Reliance Industries Ltd.	4.01	Corporate Debt	20.57
8.27% Government of India 2020	2.92	ITC Ltd.	3.40	8.95% LIC Housing Finance Ltd. 2020	8.84
8.43% State Government Of Kerala 2020	0.65	Housing Development Finance Corpn. Ltd. Infosys Ltd.	3.32 3.25	8.37% NABARD 2020	5.87
8.42% State Government Of Andhra Pradesh 2020	0.65 0.05	ICICI Bank Ltd.	2.93	8.75% Reliance Industries Ltd. 2020	2.95
7.8% Government of India 2020		Maruti Suzuki India Ltd.	2.34	8.55% Tata Sons Ltd. 2020	2.91
	37.66	Larsen & Toubro Ltd.	2.13	Equity	63.09
8.35% LIC Housing Finance Ltd. 2020 8.93% Power Grid Corpn. Of India Ltd. 2020	4.21 3.27	Kotak Mahindra Bank Ltd.	1.82	HDFC Bank Ltd.	5.72
8.85% Power Grid Corpn. Of India Ltd. 2020	3.27	Tata Consultancy Services Ltd. GAIL (India) Ltd.	1.57 1.57	Housing Development Finance Corpn. Ltd. Reliance Industries Ltd.	4.70 4.65
8.78% Power Finance Corpn. Ltd. 2020	3.25	Hindustan Petroleum Corpn. Ltd.	1.44	ITC Ltd.	3.99
8.4% Larsen & Toubro Ltd. 2020	3.22	Mahindra And Mahindra Ltd.	1.40	Infosys Ltd.	3.82
8.67% LIC Housing Finance Ltd. 2020	3.21	Hindustan Unilever Ltd.	1.30	ICICI Bank Ltd.	3.45
Rural Electrification Corpn. Ltd. 2020	2.70	HCL Technologies Ltd.	1.30	Maruti Suzuki India Ltd. Larsen & Toubro Ltd.	2.83 2.49
7.5% ICICI Home Finance Co. Ltd. 2020	2.49	NTPC Ltd.	1.28	Kotak Mahindra Bank Ltd.	2.19
8.88% LIC Housing Finance Ltd. 2020	1.94 1.93	Bharti Airtel Ltd. State Bank of India	1.20 1.17	GAIL (India) Ltd.	1.85
8.18% NTPC Ltd. 2020 8.49% NHPC Ltd. 2020	1.69	Indian Oil Corpn. Ltd.	1.17	Tata Consultancy Services Ltd. Hindustan Petroleum Corpn. Ltd.	1.84 1.69
8.8% Rural Electrification Corpn. Ltd. 2020	1.30	Sun Pharmaceutical Inds. Ltd.	1.12	Mahindra And Mahindra Ltd.	1.67
Housing Development Finance Corpn. Ltd. 2020	0.80	Tata Mataus Ltd	4.00		
		Tata Motors Ltd.	1.09	HCL Technologies Ltd.	1.56
8.95% Housing Development Finance Corpn. Ltd. 203		Yes Bank Ltd.	1.00	Hindustan Unilever Ltd.	1.56 1.55
9.1% Tata Sons Ltd. 2020	20 0.65 0.65	Yes Bank Ltd. Ambuja Cements Ltd.	1.00 1.00	Hindustan Unilever Ltd. NTPC Ltd.	1.56 1.55 1.51
9.1% Tata Sons Ltd. 20208.9% Housing Development Finance Corpn. Ltd. 2020	20 0.65 0.65 0.65	Yes Bank Ltd. Ambuja Cements Ltd. Zee Entertainment Enterprises Ltd.	1.00 1.00 0.90	Hindustan Unilever Ltd. NTPC Ltd. Bharti Airtel Ltd. Indian Oil Corpn. Ltd.	1.56 1.55
9.1% Tata Sons Ltd. 2020 8.9% Housing Development Finance Corpn. Ltd. 2020 8.5% NHPC Ltd. 2020	0.65 0.65 0.65 0.65	Yes Bank Ltd. Ambuja Cements Ltd. Zee Entertainment Enterprises Ltd. IndusIndBank Ltd.	1.00 1.00 0.90 0.88	Hindustan Unilever Ltd. NTPC Ltd. Bharti Airtel Ltd. Indian Oil Corpn. Ltd. State Bank of India	1.56 1.55 1.51 1.41 1.36 1.36
9.1% Tata Sons Ltd. 20208.9% Housing Development Finance Corpn. Ltd. 20208.5% NHPC Ltd. 20208.95% LIC Housing Finance Ltd. 2020	0.65 0.65 0.65 0.65 0.59	Yes Bank Ltd. Ambuja Cements Ltd. Zee Entertainment Enterprises Ltd.	1.00 1.00 0.90 0.88 0.85 0.79	Hindustan Unilever Ltd. NTPC Ltd. Bharti Airtel Ltd. Indian Oil Corpn. Ltd. State Bank of India Sun Pharmaceutical Inds. Ltd.	1.56 1.55 1.51 1.41 1.36 1.36
9.1% Tata Sons Ltd. 2020 8.9% Housing Development Finance Corpn. Ltd. 2020 8.5% NHPC Ltd. 2020 8.95% LIC Housing Finance Ltd. 2020 9.15% Larsen & Toubro Ltd. 2019	0.65 0.65 0.65 0.65 0.59 0.40	Yes Bank Ltd. Ambuja Cements Ltd. Zee Entertainment Enterprises Ltd. IndusIndBank Ltd. Power Grid Corpn. Of India Ltd. Idea Cellular Ltd. Asian Paints Ltd.	1.00 1.00 0.90 0.88 0.85 0.79 0.62	Hindustan Unilever Ltd. NTPC Ltd. Bharti Airtel Ltd. Indian Oil Corpn. Ltd. State Bank of India	1.56 1.55 1.51 1.41 1.36 1.36
9.1% Tata Sons Ltd. 20208.9% Housing Development Finance Corpn. Ltd. 20208.5% NHPC Ltd. 20208.95% LIC Housing Finance Ltd. 2020	0.65 0.65 0.65 0.65 0.59 0.40	Yes Bank Ltd. Ambuja Cements Ltd. Zee Entertainment Enterprises Ltd. IndusIndBank Ltd. Power Grid Corpn. Of India Ltd. Idea Cellular Ltd. Asian Paints Ltd. Coal India Ltd	1.00 1.00 0.90 0.88 0.85 0.79 0.62 0.59	Hindustan Unilever Ltd. NTPC Ltd. Bharti Airtel Ltd. Indian Oil Corpn. Ltd. State Bank of India Sun Pharmaceutical Inds. Ltd. Tata Motors Ltd. Yes Bank Ltd. Ambuja Cements Ltd.	1.56 1.55 1.51 1.41 1.36 1.36 1.32 1.29 1.19
9.1% Tata Sons Ltd. 2020 8.9% Housing Development Finance Corpn. Ltd. 2020 8.5% NHPC Ltd. 2020 8.95% LIC Housing Finance Ltd. 2020 9.15% Larsen & Toubro Ltd. 2019 9.9% Housing Development Finance Corpn. Ltd. 2021	0.65 0.65 0.65 0.65 0.59 0.40 0.16	Yes Bank Ltd. Ambuja Cements Ltd. Zee Entertainment Enterprises Ltd. IndusIndBank Ltd. Power Grid Corpn. Of India Ltd. Idea Cellular Ltd. Asian Paints Ltd. Coal India Ltd Lakshmi Vilas Bank Ltd.	1.00 1.00 0.90 0.88 0.85 0.79 0.62 0.59	Hindustan Unilever Ltd. NTPC Ltd. Bharti Airtel Ltd. Indian Oil Corpn. Ltd. State Bank of India Sun Pharmaceutical Inds. Ltd. Tata Motors Ltd. Yes Bank Ltd. Ambuja Cements Ltd. Zee Entertainment Enterprises Ltd.	1.56 1.55 1.51 1.41 1.36 1.36 1.32 1.29 1.19 1.17
9.1% Tata Sons Ltd. 2020 8.9% Housing Development Finance Corpn. Ltd. 2020 8.5% NHPC Ltd. 2020 8.95% LIC Housing Finance Ltd. 2020 9.15% Larsen & Toubro Ltd. 2019 9.9% Housing Development Finance Corpn. Ltd. 2021 8.8% Larsen & Toubro Ltd. 2020 8.37% NABARD 2020 8.36% Power Finance Corpn. Ltd. 2020	20 0.65 0.65 0.65 0.65 0.59 0.40 0.16 0.13 0.13	Yes Bank Ltd. Ambuja Cements Ltd. Zee Entertainment Enterprises Ltd. IndusIndBank Ltd. Power Grid Corpn. Of India Ltd. Idea Cellular Ltd. Asian Paints Ltd. Coal India Ltd Lakshmi Vilas Bank Ltd. Bajaj Auto Ltd.	1.00 1.00 0.90 0.88 0.85 0.79 0.62 0.59 0.59	Hindustan Unilever Ltd. NTPC Ltd. Bharti Airtel Ltd. Indian Oil Corpn. Ltd. State Bank of India Sun Pharmaceutical Inds. Ltd. Tata Motors Ltd. Yes Bank Ltd. Ambuja Cements Ltd. Zee Entertainment Enterprises Ltd. IndusInd Bank Ltd.	1.56 1.55 1.51 1.41 1.36 1.36 1.32 1.29 1.19
9.1% Tata Sons Ltd. 2020 8.9% Housing Development Finance Corpn. Ltd. 2020 8.5% NHPC Ltd. 2020 8.95% LIC Housing Finance Ltd. 2020 9.15% Larsen & Toubro Ltd. 2019 9.9% Housing Development Finance Corpn. Ltd. 2021 8.8% Larsen & Toubro Ltd. 2020 8.37% NABARD 2020 8.36% Power Finance Corpn. Ltd. 2020 8.49% NTPC Ltd. 2025	20 0.65 0.65 0.65 0.65 0.59 0.40 0.16 0.13 0.13 0.13	Yes Bank Ltd. Ambuja Cements Ltd. Zee Entertainment Enterprises Ltd. IndusIndBank Ltd. Power Grid Corpn. Of India Ltd. Idea Cellular Ltd. Asian Paints Ltd. Coal India Ltd Lakshmi Vilas Bank Ltd. Bajaj Auto Ltd. Lupin Ltd. Axis Bank Ltd.	1.00 1.00 0.90 0.88 0.85 0.79 0.62 0.59 0.59 0.58 0.57	Hindustan Unilever Ltd. NTPC Ltd. Bharti Airtel Ltd. Indian Oil Corpn. Ltd. State Bank of India Sun Pharmaceutical Inds. Ltd. Tata Motors Ltd. Yes Bank Ltd. Ambuja Cements Ltd. Zee Entertainment Enterprises Ltd. IndusInd Bank Ltd. Power Grid Corpn. Of India Ltd. Idea Cellular Ltd.	1.56 1.55 1.51 1.41 1.36 1.36 1.32 1.29 1.19 1.17 1.05 1.03 1.00 0.95
9.1% Tata Sons Ltd. 2020 8.9% Housing Development Finance Corpn. Ltd. 2020 8.5% NHPC Ltd. 2020 8.95% LIC Housing Finance Ltd. 2020 9.15% Larsen & Toubro Ltd. 2019 9.9% Housing Development Finance Corpn. Ltd. 2021 8.8% Larsen & Toubro Ltd. 2020 8.37% NABARD 2020 8.36% Power Finance Corpn. Ltd. 2020 8.49% NTPC Ltd. 2025 8.5% Indian Railway Finance Corpn. Ltd. 2020	20 0.65 0.65 0.65 0.65 0.59 0.40 0.16 0.13 0.13 0.13 0.11	Yes Bank Ltd. Ambuja Cements Ltd. Zee Entertainment Enterprises Ltd. IndusIndBank Ltd. Power Grid Corpn. Of India Ltd. Idea Cellular Ltd. Asian Paints Ltd. Coal India Ltd Lakshmi Vilas Bank Ltd. Bajaj Auto Ltd. Lupin Ltd. Axis Bank Ltd. Grasim Industries Ltd.	1.00 1.00 0.90 0.88 0.85 0.79 0.62 0.59 0.59 0.58 0.57 0.30	Hindustan Unilever Ltd. NTPC Ltd. Bharti Airtel Ltd. Indian Oil Corpn. Ltd. State Bank of India Sun Pharmaceutical Inds. Ltd. Tata Motors Ltd. Yes Bank Ltd. Ambuja Cements Ltd. Zee Entertainment Enterprises Ltd. IndusInd Bank Ltd. Power Grid Corpn. Of India Ltd. Idea Cellular Ltd. Asian Paints Ltd.	1.56 1.55 1.51 1.41 1.36 1.36 1.32 1.29 1.19 1.17 1.05 1.03 1.00 0.95
9.1% Tata Sons Ltd. 2020 8.9% Housing Development Finance Corpn. Ltd. 2020 8.5% NHPC Ltd. 2020 8.95% LIC Housing Finance Ltd. 2020 9.15% Larsen & Toubro Ltd. 2019 9.9% Housing Development Finance Corpn. Ltd. 2021 8.8% Larsen & Toubro Ltd. 2020 8.37% NABARD 2020 8.36% Power Finance Corpn. Ltd. 2020 8.49% NTPC Ltd. 2025	20 0.65 0.65 0.65 0.65 0.59 0.40 0.16 0.13 0.13 0.13	Yes Bank Ltd. Ambuja Cements Ltd. Zee Entertainment Enterprises Ltd. IndusIndBank Ltd. Power Grid Corpn. Of India Ltd. Idea Cellular Ltd. Asian Paints Ltd. Coal India Ltd Lakshmi Vilas Bank Ltd. Bajaj Auto Ltd. Lupin Ltd. Axis Bank Ltd. Grasim Industries Ltd. 6% Zee Telefilms 2022	1.00 1.00 0.90 0.88 0.85 0.79 0.62 0.59 0.59 0.58 0.57 0.30	Hindustan Unilever Ltd. NTPC Ltd. Bharti Airtel Ltd. Indian Oil Corpn. Ltd. State Bank of India Sun Pharmaceutical Inds. Ltd. Tata Motors Ltd. Yes Bank Ltd. Ambuja Cements Ltd. Zee Entertainment Enterprises Ltd. IndusInd Bank Ltd. Power Grid Corpn. Of India Ltd. Idea Cellular Ltd. Asian Paints Ltd. Bajaj Auto Ltd. Coal India Ltd.	1.56 1.55 1.51 1.41 1.36 1.32 1.29 1.19 1.17 1.05 1.03 1.00 0.95 0.71 0.70
9.1% Tata Sons Ltd. 2020 8.9% Housing Development Finance Corpn. Ltd. 2020 8.5% NHPC Ltd. 2020 8.95% LIC Housing Finance Ltd. 2020 9.15% Larsen & Toubro Ltd. 2019 9.9% Housing Development Finance Corpn. Ltd. 2021 8.8% Larsen & Toubro Ltd. 2020 8.37% NABARD 2020 8.36% Power Finance Corpn. Ltd. 2020 8.49% NTPC Ltd. 2025 8.5% Indian Railway Finance Corpn. Ltd. 2020 8.55% Tata Sons Ltd. 2020 8.75% Reliance Industries Ltd. 2020	20 0.65 0.65 0.65 0.65 0.59 0.40 0.16 0.13 0.13 0.13 0.11 0.09 0.04	Yes Bank Ltd. Ambuja Cements Ltd. Zee Entertainment Enterprises Ltd. IndusIndBank Ltd. Power Grid Corpn. Of India Ltd. Idea Cellular Ltd. Asian Paints Ltd. Coal India Ltd Lakshmi Vilas Bank Ltd. Bajaj Auto Ltd. Lupin Ltd. Axis Bank Ltd. Grasim Industries Ltd. 6% Zee Telefilms 2022 Aditya Birla Capital Limited	1.00 1.00 0.90 0.88 0.85 0.79 0.62 0.59 0.59 0.58 0.57 0.30 0.29 0.19	Hindustan Unilever Ltd. NTPC Ltd. Bharti Airtel Ltd. Indian Oil Corpn. Ltd. State Bank of India Sun Pharmaceutical Inds. Ltd. Tata Motors Ltd. Yes Bank Ltd. Ambuja Cements Ltd. Zee Entertainment Enterprises Ltd. IndusInd Bank Ltd. Power Grid Corpn. Of India Ltd. Idea Cellular Ltd. Asian Paints Ltd. Bajaj Auto Ltd. Coal India Ltd Lakshmi Vilas Bank Ltd.	1.56 1.55 1.51 1.41 1.36 1.36 1.32 1.29 1.19 1.17 1.05 1.03 1.00 0.95 0.71 0.71 0.70 0.69
9.1% Tata Sons Ltd. 2020 8.9% Housing Development Finance Corpn. Ltd. 2020 8.5% NHPC Ltd. 2020 9.15% LIC Housing Finance Ltd. 2020 9.15% Larsen & Toubro Ltd. 2019 9.9% Housing Development Finance Corpn. Ltd. 2021 8.8% Larsen & Toubro Ltd. 2020 8.37% NABARD 2020 8.36% Power Finance Corpn. Ltd. 2020 8.49% NTPC Ltd. 2025 8.5% Indian Railway Finance Corpn. Ltd. 2020 8.55% Tata Sons Ltd. 2020 8.75% Reliance Industries Ltd. 2020 Equity	20 0.65 0.65 0.65 0.65 0.65 0.59 0.40 0.16 0.13 0.13 0.11 0.09 0.04 0.03	Yes Bank Ltd. Ambuja Cements Ltd. Zee Entertainment Enterprises Ltd. IndusIndBank Ltd. Power Grid Corpn. Of India Ltd. Idea Cellular Ltd. Asian Paints Ltd. Coal India Ltd Lakshmi Vilas Bank Ltd. Bajaj Auto Ltd. Lupin Ltd. Axis Bank Ltd. Grasim Industries Ltd. 6% Zee Telefilms 2022 Aditya Birla Capital Limited MMI, Deposits, CBLO & Others	1.00 1.00 0.90 0.88 0.85 0.79 0.62 0.59 0.59 0.57 0.30 0.29 0.19	Hindustan Unilever Ltd. NTPC Ltd. Bharti Airtel Ltd. Indian Oil Corpn. Ltd. State Bank of India Sun Pharmaceutical Inds. Ltd. Tata Motors Ltd. Yes Bank Ltd. Ambuja Cements Ltd. Zee Entertainment Enterprises Ltd. IndusInd Bank Ltd. Power Grid Corpn. Of India Ltd. Idea Cellular Ltd. Asian Paints Ltd. Bajaj Auto Ltd. Coal India Ltd Lakshmi Vilas Bank Ltd. Lupin Ltd.	1.56 1.55 1.51 1.41 1.36 1.36 1.32 1.29 1.19 1.17 1.05 1.03 1.00 0.95 0.71 0.71 0.70 0.69
9.1% Tata Sons Ltd. 2020 8.9% Housing Development Finance Corpn. Ltd. 2020 8.5% NHPC Ltd. 2020 8.95% LIC Housing Finance Ltd. 2020 9.15% Larsen & Toubro Ltd. 2019 9.9% Housing Development Finance Corpn. Ltd. 2021 8.8% Larsen & Toubro Ltd. 2020 8.37% NABARD 2020 8.36% Power Finance Corpn. Ltd. 2020 8.49% NTPC Ltd. 2025 8.5% Indian Railway Finance Corpn. Ltd. 2020 8.55% Tata Sons Ltd. 2020 8.75% Reliance Industries Ltd. 2020 Equity HDFC Bank Ltd.	20 0.65 0.65 0.65 0.65 0.65 0.59 0.40 0.16 0.13 0.13 0.11 0.09 0.04 0.03	Yes Bank Ltd. Ambuja Cements Ltd. Zee Entertainment Enterprises Ltd. IndusIndBank Ltd. Power Grid Corpn. Of India Ltd. Idea Cellular Ltd. Asian Paints Ltd. Coal India Ltd Lakshmi Vilas Bank Ltd. Bajaj Auto Ltd. Lupin Ltd. Axis Bank Ltd. Grasim Industries Ltd. 6% Zee Telefilms 2022 Aditya Birla Capital Limited MMI, Deposits, CBLO & Others Clearing Corporation Of India Ltd. 2017	1.00 1.00 0.90 0.88 0.85 0.79 0.62 0.59 0.59 0.58 0.57 0.30 0.29 0.19 0.06	Hindustan Unilever Ltd. NTPC Ltd. Bharti Airtel Ltd. Indian Oil Corpn. Ltd. State Bank of India Sun Pharmaceutical Inds. Ltd. Tata Motors Ltd. Yes Bank Ltd. Ambuja Cements Ltd. Zee Entertainment Enterprises Ltd. IndusInd Bank Ltd. Power Grid Corpn. Of India Ltd. Idea Cellular Ltd. Asian Paints Ltd. Bajaj Auto Ltd. Coal India Ltd Lakshmi Vilas Bank Ltd.	1.56 1.55 1.51 1.41 1.36 1.36 1.32 1.29 1.19 1.17 1.05 1.03 1.00 0.95 0.71 0.71 0.70 0.69
9.1% Tata Sons Ltd. 2020 8.9% Housing Development Finance Corpn. Ltd. 2020 8.5% NHPC Ltd. 2020 9.15% LIC Housing Finance Ltd. 2020 9.15% Larsen & Toubro Ltd. 2019 9.9% Housing Development Finance Corpn. Ltd. 2021 8.8% Larsen & Toubro Ltd. 2020 8.37% NABARD 2020 8.36% Power Finance Corpn. Ltd. 2020 8.49% NTPC Ltd. 2025 8.5% Indian Railway Finance Corpn. Ltd. 2020 8.55% Tata Sons Ltd. 2020 8.75% Reliance Industries Ltd. 2020 Equity HDFC Bank Ltd. Housing Development Finance Corpn. Ltd. Reliance Industries Ltd.	20 0.65 0.65 0.65 0.65 0.65 0.59 0.40 0.16 0.13 0.13 0.11 0.09 0.04 0.03 3.35 2.91 2.69	Yes Bank Ltd. Ambuja Cements Ltd. Zee Entertainment Enterprises Ltd. IndusIndBank Ltd. Power Grid Corpn. Of India Ltd. Idea Cellular Ltd. Asian Paints Ltd. Coal India Ltd Lakshmi Vilas Bank Ltd. Bajaj Auto Ltd. Lupin Ltd. Axis Bank Ltd. Grasim Industries Ltd. 6% Zee Telefilms 2022 Aditya Birla Capital Limited MMI, Deposits, CBLO & Others	1.00 1.00 0.90 0.88 0.85 0.79 0.62 0.59 0.59 0.57 0.30 0.29 0.19	Hindustan Unilever Ltd. NTPC Ltd. Bharti Airtel Ltd. Indian Oil Corpn. Ltd. State Bank of India Sun Pharmaceutical Inds. Ltd. Tata Motors Ltd. Yes Bank Ltd. Ambuja Cements Ltd. Zee Entertainment Enterprises Ltd. IndusInd Bank Ltd. Power Grid Corpn. Of India Ltd. Idea Cellular Ltd. Asian Paints Ltd. Bajaj Auto Ltd. Coal India Ltd Lakshmi Vilas Bank Ltd. Lupin Ltd. Grasim Industries Ltd. Axis Bank Ltd. Axis Bank Ltd. 6% Zee Telefilms 2022	1.56 1.55 1.51 1.41 1.36 1.36 1.32 1.29 1.19 1.17 1.05 1.03 1.00 0.95 0.71 0.71 0.70 0.69 0.66 0.38 0.37 0.17
9.1% Tata Sons Ltd. 2020 8.9% Housing Development Finance Corpn. Ltd. 2020 8.5% NHPC Ltd. 2020 8.95% LIC Housing Finance Ltd. 2020 9.15% Larsen & Toubro Ltd. 2019 9.9% Housing Development Finance Corpn. Ltd. 2021 8.8% Larsen & Toubro Ltd. 2020 8.37% NABARD 2020 8.36% Power Finance Corpn. Ltd. 2020 8.49% NTPC Ltd. 2025 8.55% Indian Railway Finance Corpn. Ltd. 2020 8.75% Reliance Industries Ltd. 2020 Equity HDFC Bank Ltd. Housing Development Finance Corpn. Ltd. Reliance Industries Ltd. ITC Ltd.	20 0.65 0.65 0.65 0.65 0.65 0.59 0.40 0.16 0.13 0.13 0.11 0.09 0.04 0.03 36.60 3.35 2.91 2.69 2.28	Yes Bank Ltd. Ambuja Cements Ltd. Zee Entertainment Enterprises Ltd. IndusIndBank Ltd. Power Grid Corpn. Of India Ltd. Idea Cellular Ltd. Asian Paints Ltd. Coal India Ltd Lakshmi Vilas Bank Ltd. Bajaj Auto Ltd. Lupin Ltd. Axis Bank Ltd. Grasim Industries Ltd. 6% Zee Telefilms 2022 Aditya Birla Capital Limited MMI, Deposits, CBLO & Others Clearing Corporation Of India Ltd. 2017 Cash & Cash Equivalent	1.00 1.00 0.90 0.88 0.85 0.79 0.62 0.59 0.59 0.58 0.57 0.30 0.29 0.19 0.06	Hindustan Unilever Ltd. NTPC Ltd. Bharti Airtel Ltd. Indian Oil Corpn. Ltd. State Bank of India Sun Pharmaceutical Inds. Ltd. Tata Motors Ltd. Yes Bank Ltd. Ambuja Cements Ltd. Zee Entertainment Enterprises Ltd. IndusInd Bank Ltd. Power Grid Corpn. Of India Ltd. Idea Cellular Ltd. Asian Paints Ltd. Bajaj Auto Ltd. Coal India Ltd Lakshmi Vilas Bank Ltd. Lupin Ltd. Grasim Industries Ltd. Axis Bank Ltd. 6% Zee Telefilms 2022 Aditya Birla Capital Limited	1.56 1.55 1.51 1.41 1.36 1.36 1.32 1.29 1.19 1.17 1.05 1.03 1.00 0.95 0.71 0.70 0.69 0.66 0.38 0.37 0.17 0.08
9.1% Tata Sons Ltd. 2020 8.9% Housing Development Finance Corpn. Ltd. 2020 8.5% NHPC Ltd. 2020 9.15% LIC Housing Finance Ltd. 2020 9.15% Larsen & Toubro Ltd. 2019 9.9% Housing Development Finance Corpn. Ltd. 2021 8.8% Larsen & Toubro Ltd. 2020 8.37% NABARD 2020 8.36% Power Finance Corpn. Ltd. 2020 8.49% NTPC Ltd. 2025 8.5% Indian Railway Finance Corpn. Ltd. 2020 8.55% Tata Sons Ltd. 2020 8.75% Reliance Industries Ltd. 2020 Equity HDFC Bank Ltd. Housing Development Finance Corpn. Ltd. Reliance Industries Ltd. ITC Ltd. Infosys Ltd. ICICI Bank Ltd.	20 0.65 0.65 0.65 0.65 0.59 0.40 0.16 0.13 0.13 0.11 0.09 0.04 0.03 336.60 3.35 2.91 2.28 2.18 1.91	Yes Bank Ltd. Ambuja Cements Ltd. Zee Entertainment Enterprises Ltd. IndusIndBank Ltd. Power Grid Corpn. Of India Ltd. Idea Cellular Ltd. Asian Paints Ltd. Coal India Ltd Lakshmi Vilas Bank Ltd. Bajaj Auto Ltd. Lupin Ltd. Axis Bank Ltd. Grasim Industries Ltd. 6% Zee Telefilms 2022 Aditya Birla Capital Limited MMI, Deposits, CBLO & Others Clearing Corporation Of India Ltd. 2017	1.00 1.00 0.90 0.88 0.85 0.79 0.62 0.59 0.59 0.58 0.57 0.30 0.29 0.19 0.06	Hindustan Unilever Ltd. NTPC Ltd. Bharti Airtel Ltd. Indian Oil Corpn. Ltd. State Bank of India Sun Pharmaceutical Inds. Ltd. Tata Motors Ltd. Yes Bank Ltd. Ambuja Cements Ltd. Zee Entertainment Enterprises Ltd. IndusInd Bank Ltd. Power Grid Corpn. Of India Ltd. Idea Cellular Ltd. Asian Paints Ltd. Bajaj Auto Ltd. Coal India Ltd Lakshmi Vilas Bank Ltd. Lupin Ltd. Grasim Industries Ltd. Axis Bank Ltd. 6% Zee Telefilms 2022 Aditya Birla Capital Limited MMII, Deposits, CBLO & Others	1.56 1.55 1.51 1.41 1.36 1.36 1.32 1.29 1.19 1.17 1.05 1.03 1.00 0.95 0.71 0.71 0.70 0.69 0.66 0.38 0.37 0.17 0.08
9.1% Tata Sons Ltd. 2020 8.9% Housing Development Finance Corpn. Ltd. 2020 8.9% HOUSING Development Finance Corpn. Ltd. 2020 8.95% LIC Housing Finance Ltd. 2020 9.15% Larsen & Toubro Ltd. 2019 9.9% Housing Development Finance Corpn. Ltd. 2021 8.8% Larsen & Toubro Ltd. 2020 8.37% NABARD 2020 8.36% Power Finance Corpn. Ltd. 2020 8.49% NTPC Ltd. 2025 8.5% Indian Railway Finance Corpn. Ltd. 2020 8.75% Reliance Industries Ltd. 2020 Equity HDFC Bank Ltd. Housing Development Finance Corpn. Ltd. Reliance Industries Ltd. ITC Ltd. Infosys Ltd. ICICI Bank Ltd. Maruti Suzuki India Ltd.	20 0.65 0.65 0.65 0.65 0.65 0.65 0.40 0.16 0.13 0.13 0.11 0.09 0.04 0.03 36.60 3.35 2.91 2.69 2.28 2.18 1.91	Yes Bank Ltd. Ambuja Cements Ltd. Zee Entertainment Enterprises Ltd. IndusIndBank Ltd. Power Grid Corpn. Of India Ltd. Idea Cellular Ltd. Asian Paints Ltd. Coal India Ltd Lakshmi Vilas Bank Ltd. Bajaj Auto Ltd. Lupin Ltd. Axis Bank Ltd. Grasim Industries Ltd. 6% Zee Telefilms 2022 Aditya Birla Capital Limited MMI, Deposits, CBLO & Others Clearing Corporation Of India Ltd. 2017 Cash & Cash Equivalent	1.00 1.00 0.90 0.88 0.85 0.79 0.62 0.59 0.59 0.57 0.30 0.29 0.19 0.06 5.76 3.91 1.86	Hindustan Unilever Ltd. NTPC Ltd. Bharti Airtel Ltd. Indian Oil Corpn. Ltd. State Bank of India Sun Pharmaceutical Inds. Ltd. Tata Motors Ltd. Yes Bank Ltd. Ambuja Cements Ltd. Zee Entertainment Enterprises Ltd. IndusInd Bank Ltd. Power Grid Corpn. Of India Ltd. Idea Cellular Ltd. Asian Paints Ltd. Bajaj Auto Ltd. Coal India Ltd Lakshmi Villas Bank Ltd. Lupin Ltd. Grasim Industries Ltd. Axis Bank Ltd. 6% Zee Telefilms 2022 Aditya Birla Capital Limited MMI, Deposits, CBLO & Others Clearing Corporation Of India Ltd. 2017	1.56 1.55 1.51 1.41 1.36 1.36 1.32 1.29 1.19 1.17 1.05 1.03 1.00 0.95 0.71 0.71 0.70 0.69 0.66 0.38 0.37 0.17 0.08 3.18 2.26
9.1% Tata Sons Ltd. 2020 8.9% Housing Development Finance Corpn. Ltd. 2020 8.5% NHPC Ltd. 2020 8.95% LIC Housing Finance Ltd. 2020 9.15% Larsen & Toubro Ltd. 2019 9.9% Housing Development Finance Corpn. Ltd. 2021 8.8% Larsen & Toubro Ltd. 2020 8.37% NABARD 2020 8.36% Power Finance Corpn. Ltd. 2020 8.49% NTPC Ltd. 2025 8.5% Indian Railway Finance Corpn. Ltd. 2020 8.75% Reliance Industries Ltd. 2020 Parity HDFC Bank Ltd. Housing Development Finance Corpn. Ltd. Reliance Industries Ltd. ITC Ltd. Infosys Ltd. ICICI Bank Ltd. Maruti Suzuki India Ltd. Larsen & Toubro Ltd.	20 0.65 0.65 0.65 0.65 0.65 0.65 0.59 0.40 0.13 0.13 0.13 0.11 0.09 0.04 0.03 36.60 3.35 2.91 2.69 2.28 2.18 1.91 1.51 1.39	Yes Bank Ltd. Ambuja Cements Ltd. Zee Entertainment Enterprises Ltd. IndusIndBank Ltd. Power Grid Corpn. Of India Ltd. Idea Cellular Ltd. Asian Paints Ltd. Coal India Ltd Lakshmi Vilas Bank Ltd. Bajaj Auto Ltd. Lupin Ltd. Axis Bank Ltd. Grasim Industries Ltd. 6% Zee Telefilms 2022 Aditya Birla Capital Limited MMI, Deposits, CBLO & Others Clearing Corporation Of India Ltd. 2017 Cash & Cash Equivalent Birla Titanium 2 Fund Government Securities	1.00 1.00 0.90 0.88 0.85 0.79 0.62 0.59 0.59 0.57 0.30 0.29 0.19 0.06 5.76 3.91 1.86	Hindustan Unilever Ltd. NTPC Ltd. Bharti Airtel Ltd. Indian Oil Corpn. Ltd. State Bank of India Sun Pharmaceutical Inds. Ltd. Tata Motors Ltd. Yes Bank Ltd. Ambuja Cements Ltd. Zee Entertainment Enterprises Ltd. IndusInd Bank Ltd. Power Grid Corpn. Of India Ltd. Idea Cellular Ltd. Asian Paints Ltd. Bajaj Auto Ltd. Coal India Ltd Lakshmi Vilas Bank Ltd. Lupin Ltd. Grasim Industries Ltd. Axis Bank Ltd. 6% Zee Telefilms 2022 Aditya Birla Capital Limited MMII, Deposits, CBLO & Others	1.56 1.55 1.51 1.41 1.36 1.36 1.32 1.29 1.19 1.17 1.05 1.03 1.00 0.95 0.71 0.71 0.70 0.69 0.66 0.38 0.37 0.17 0.08
9.1% Tata Sons Ltd. 2020 8.9% Housing Development Finance Corpn. Ltd. 2020 8.5% NHPC Ltd. 2020 8.95% LIC Housing Finance Ltd. 2020 9.15% Larsen & Toubro Ltd. 2019 9.9% Housing Development Finance Corpn. Ltd. 2021 8.8% Larsen & Toubro Ltd. 2020 8.37% NABARD 2020 8.36% Power Finance Corpn. Ltd. 2020 8.49% NTPC Ltd. 2025 8.5% Indian Railway Finance Corpn. Ltd. 2020 8.75% Reliance Industries Ltd. 2020 Equity HDFC Bank Ltd. Housing Development Finance Corpn. Ltd. Reliance Industries Ltd. ICIC Ltd. Infosys Ltd. ICIC I Bank Ltd. Maruti Suzuki India Ltd. Larsen & Toubro Ltd. Kotak Mahindra Bank Ltd. Hindustan Unilever Ltd.	20 0.65 0.65 0.65 0.65 0.65 0.65 0.59 0.40 0.13 0.13 0.11 0.09 0.04 0.03 36.60 3.35 2.91 2.69 2.28 2.18 1.91 1.39 1.39	Yes Bank Ltd. Ambuja Cements Ltd. Zee Entertainment Enterprises Ltd. IndusIndBank Ltd. Power Grid Corpn. Of India Ltd. Idea Cellular Ltd. Asian Paints Ltd. Coal India Ltd Lakshmi Vilas Bank Ltd. Bajaj Auto Ltd. Lupin Ltd. Axis Bank Ltd. Grasim Industries Ltd. 6% Zee Telefilms 2022 Aditya Birla Capital Limited MMI, Deposits, CBLO & Others Clearing Corporation Of India Ltd. 2017 Cash & Cash Equivalent Birla Titanium 2 Fund Government Securities 8.27% Government of India 2020	1.00 1.00 0.90 0.88 0.85 0.79 0.62 0.59 0.59 0.57 0.30 0.29 0.19 0.06 5.76 3.91 1.86	Hindustan Unilever Ltd. NTPC Ltd. Bharti Airtel Ltd. Indian Oil Corpn. Ltd. State Bank of India Sun Pharmaceutical Inds. Ltd. Tata Motors Ltd. Yes Bank Ltd. Ambuja Cements Ltd. Zee Entertainment Enterprises Ltd. IndusInd Bank Ltd. Power Grid Corpn. Of India Ltd. Idea Cellular Ltd. Asian Paints Ltd. Bajaj Auto Ltd. Coal India Ltd Lakshmi Vilas Bank Ltd. Lupin Ltd. Grasim Industries Ltd. Axis Bank Ltd. 6% Zee Telefilms 2022 Aditya Birla Capital Limited MMI, Deposits, CBLO & Others Clearing Corporation Of India Ltd. 2017 Cash & Cash Equivalent	1.56 1.55 1.51 1.41 1.36 1.36 1.32 1.29 1.19 1.17 1.05 1.03 1.00 0.95 0.71 0.71 0.70 0.69 0.66 0.38 0.37 0.17 0.08 3.18 2.26
9.1% Tata Sons Ltd. 2020 8.9% Housing Development Finance Corpn. Ltd. 2020 8.5% NHPC Ltd. 2020 8.95% LIC Housing Finance Ltd. 2020 9.15% Larsen & Toubro Ltd. 2019 9.9% Housing Development Finance Corpn. Ltd. 2021 8.8% Larsen & Toubro Ltd. 2020 8.37% NABARD 2020 8.36% Power Finance Corpn. Ltd. 2020 8.49% NTPC Ltd. 2025 8.5% Indian Railway Finance Corpn. Ltd. 2020 8.75% Reliance Industries Ltd. 2020 8.75% Reliance Industries Ltd. 2020 Equity HDFC Bank Ltd. Housing Development Finance Corpn. Ltd. Reliance Industries Ltd. ITC Ltd. Infosys Ltd. ICICI Bank Ltd. Maruti Suzuki India Ltd. Larsen & Toubro Ltd. Kotak Mahindra Bank Ltd. Hindustan Unilever Ltd. Maridra And Mahindra Ltd.	20 0.65 0.65 0.65 0.65 0.65 0.65 0.59 0.40 0.13 0.13 0.13 0.11 0.09 0.04 0.03 3.35 2.28 2.28 2.18 1.91 1.39 1.30 1.15 1.08	Yes Bank Ltd. Ambuja Cements Ltd. Zee Entertainment Enterprises Ltd. IndusIndBank Ltd. Power Grid Corpn. Of India Ltd. Idea Cellular Ltd. Asian Paints Ltd. Coal India Ltd Lakshmi Vilas Bank Ltd. Bajaj Auto Ltd. Lupin Ltd. Axis Bank Ltd. Grasim Industries Ltd. 6% Zee Telefilms 2022 Aditya Birla Capital Limited MMI, Deposits, CBLO & Others Clearing Corporation Of India Ltd. 2017 Cash & Cash Equivalent Birla Titanium 2 Fund Government Securities 8.27% Government of India 2020 7.8% Government of India 2020	1.00 1.00 0.90 0.88 0.85 0.79 0.62 0.59 0.59 0.57 0.30 0.29 0.19 0.06 5.76 3.91 1.86	Hindustan Unilever Ltd. NTPC Ltd. Bharti Airtel Ltd. Indian Oil Corpn. Ltd. State Bank of India Sun Pharmaceutical Inds. Ltd. Tata Motors Ltd. Yes Bank Ltd. Ambuja Cements Ltd. Zee Entertainment Enterprises Ltd. IndusInd Bank Ltd. Power Grid Corpn. Of India Ltd. Idea Cellular Ltd. Asian Paints Ltd. Bajaj Auto Ltd. Coal India Ltd Lakshmi Villas Bank Ltd. Lupin Ltd. Grasim Industries Ltd. Axis Bank Ltd. 6% Zee Telefilms 2022 Aditya Birla Capital Limited MMI, Deposits, CBLO & Others Clearing Corporation Of India Ltd. 2017	1.56 1.55 1.51 1.41 1.36 1.36 1.32 1.29 1.19 1.17 1.05 1.03 1.00 0.95 0.71 0.71 0.70 0.69 0.66 0.38 0.37 0.17 0.08 3.18 2.26
9.1% Tata Sons Ltd. 2020 8.9% Housing Development Finance Corpn. Ltd. 2020 8.5% NHPC Ltd. 2020 8.95% LIC Housing Finance Ltd. 2020 9.15% Larsen & Toubro Ltd. 2019 9.9% Housing Development Finance Corpn. Ltd. 2021 8.8% Larsen & Toubro Ltd. 2020 8.37% NABARD 2020 8.36% Power Finance Corpn. Ltd. 2020 8.49% NTPC Ltd. 2025 8.5% Indian Railway Finance Corpn. Ltd. 2020 8.75% Reliance Industries Ltd. 2020 Equity HDFC Bank Ltd. Housing Development Finance Corpn. Ltd. Reliance Industries Ltd. ICIC Ltd. Infosys Ltd. ICIC Bank Ltd. Maruti Suzuki India Ltd. Larsen & Toubro Ltd. Kotak Mahindra Bank Ltd. Hindustan Unilever Ltd. Mahindra And Mahindra Ltd. GAIL (India) Ltd. Tata Consultancy Services Ltd.	20 0.65 0.65 0.65 0.65 0.65 0.65 0.59 0.40 0.13 0.13 0.11 0.09 0.04 0.03 36.60 3.35 2.91 2.69 2.28 2.18 1.91 1.39 1.39	Yes Bank Ltd. Ambuja Cements Ltd. Zee Entertainment Enterprises Ltd. IndusIndBank Ltd. Power Grid Corpn. Of India Ltd. Idea Cellular Ltd. Asian Paints Ltd. Coal India Ltd Lakshmi Vilas Bank Ltd. Bajaj Auto Ltd. Lupin Ltd. Axis Bank Ltd. Grasim Industries Ltd. 6% Zee Telefilms 2022 Aditya Birla Capital Limited MMI, Deposits, CBLO & Others Clearing Corporation Of India Ltd. 2017 Cash & Cash Equivalent Birla Titanium 2 Fund Government Securities 8.27% Government of India 2020 7.8% Government of India 2020 Corporate Debt	1.00 1.00 0.90 0.88 0.85 0.79 0.62 0.59 0.59 0.57 0.30 0.29 0.19 0.06 5.76 3.91 1.86	Hindustan Unilever Ltd. NTPC Ltd. Bharti Airtel Ltd. Indian Oil Corpn. Ltd. State Bank of India Sun Pharmaceutical Inds. Ltd. Tata Motors Ltd. Yes Bank Ltd. Ambuja Cements Ltd. Zee Entertainment Enterprises Ltd. IndusInd Bank Ltd. Power Grid Corpn. Of India Ltd. Idea Cellular Ltd. Asian Paints Ltd. Bajaj Auto Ltd. Coal India Ltd Lakshmi Vilas Bank Ltd. Lupin Ltd. Grasim Industries Ltd. Axis Bank Ltd. 6% Zee Telefilms 2022 Aditya Birla Capital Limited MMI, Deposits, CBLO & Others Clearing Corporation Of India Ltd. 2017 Cash & Cash Equivalent	1.56 1.55 1.51 1.41 1.36 1.36 1.32 1.29 1.19 1.17 1.05 1.03 1.00 0.95 0.71 0.71 0.70 0.69 0.66 0.38 0.37 0.17 0.08 3.18 2.26
9.1% Tata Sons Ltd. 2020 8.9% Housing Development Finance Corpn. Ltd. 2020 8.5% NHPC Ltd. 2020 8.95% LIC Housing Finance Ltd. 2020 9.15% Larsen & Toubro Ltd. 2019 9.9% Housing Development Finance Corpn. Ltd. 2021 8.8% Larsen & Toubro Ltd. 2020 8.37% NABARD 2020 8.36% Power Finance Corpn. Ltd. 2020 8.49% NTPC Ltd. 2025 8.5% Indian Railway Finance Corpn. Ltd. 2020 8.75% Reliance Industries Ltd. 2020 8.75% Reliance Industries Ltd. 2020 8.75% Reliance Industries Ltd. 2020 8.75% Indian Railway Finance Corpn. Ltd. Reliance Industries Ltd. ITC Ltd. Infosys Ltd. ICICI Bank Ltd. Maruti Suzuki India Ltd. Larsen & Toubro Ltd. Kotak Mahindra Bank Ltd. Hindustan Unilever Ltd. Mahindra And Mahindra Ltd. GAll. (India) Ltd. Tata Consultancy Services Ltd. Hindustan Petroleum Corpn. Ltd. Hindustan Petroleum Corpn. Ltd.	20 0.65 0.65 0.65 0.65 0.65 0.65 0.59 0.40 0.13 0.13 0.13 0.11 0.09 0.04 0.03 336.60 3.35 2.28 2.28 2.18 1.91 1.51 1.39 1.30 1.15 1.08 1.05 0.93	Yes Bank Ltd. Ambuja Cements Ltd. Zee Entertainment Enterprises Ltd. IndusIndBank Ltd. Power Grid Corpn. Of India Ltd. Idea Cellular Ltd. Asian Paints Ltd. Coal India Ltd Lakshmi Vilas Bank Ltd. Bajaj Auto Ltd. Lupin Ltd. Axis Bank Ltd. Grasim Industries Ltd. 6% Zee Telefilms 2022 Aditya Birla Capital Limited MMI, Deposits, CBLO & Others Clearing Corporation Of India Ltd. 2017 Cash & Cash Equivalent Birla Titanium 2 Fund Government Securities 8.27% Government of India 2020 7.8% Government of India 2020 Corporate Debt 8.49% NHPC Ltd. 2020	1.00 1.00 0.90 0.88 0.85 0.79 0.62 0.59 0.58 0.57 0.30 0.29 0.19 0.06 5.76 3.91 1.86	Hindustan Unilever Ltd. NTPC Ltd. Bharti Airtel Ltd. Indian Oil Corpn. Ltd. State Bank of India Sun Pharmaceutical Inds. Ltd. Tata Motors Ltd. Yes Bank Ltd. Ambuja Cements Ltd. Zee Entertainment Enterprises Ltd. IndusInd Bank Ltd. Power Grid Corpn. Of India Ltd. Idea Cellular Ltd. Asian Paints Ltd. Bajaj Auto Ltd. Coal India Ltd Lakshmi Vilas Bank Ltd. Lupin Ltd. Grasim Industries Ltd. Axis Bank Ltd. 6% Zee Telefilms 2022 Aditya Birla Capital Limited MMI, Deposits, CBLO & Others Clearing Corporation Of India Ltd. 2017 Cash & Cash Equivalent	1.56 1.55 1.51 1.41 1.36 1.36 1.32 1.29 1.19 1.17 1.05 1.03 1.00 0.95 0.71 0.71 0.70 0.69 0.66 0.38 0.37 0.17 0.08 3.18 2.26 0.92
9.1% Tata Sons Ltd. 2020 8.9% Housing Development Finance Corpn. Ltd. 2020 8.5% NHPC Ltd. 2020 8.95% LIC Housing Finance Ltd. 2020 9.15% Larsen & Toubro Ltd. 2019 9.9% Housing Development Finance Corpn. Ltd. 2021 8.8% Larsen & Toubro Ltd. 2020 8.37% NABARD 2020 8.36% Power Finance Corpn. Ltd. 2020 8.49% NTPC Ltd. 2025 8.55% Tata Sons Ltd. 2020 8.75% Reliance Industries Ltd. 2020 Equity HDFC Bank Ltd. Housing Development Finance Corpn. Ltd. Reliance Industries Ltd. Infosys Ltd. ICICI Bank Ltd. Maruti Suzuki India Ltd. Larsen & Toubro Ltd. Kotak Mahindra Bank Ltd. Hindustan Unilever Ltd. Mahindra And Mahindra Ltd. GAIL (India) Ltd. Tata Consultancy Services Ltd. NTPC Ltd. NTPC Ltd. NTPC Ltd.	20 0.65 0.65 0.65 0.65 0.65 0.65 0.59 0.40 0.13 0.13 0.13 0.11 0.09 0.04 0.03 3.35 2.91 2.69 2.28 2.18 1.91 1.51 1.39 1.30 1.15 1.05 1.05 0.86	Yes Bank Ltd. Ambuja Cements Ltd. Zee Entertainment Enterprises Ltd. IndusIndBank Ltd. Power Grid Corpn. Of India Ltd. Idea Cellular Ltd. Asian Paints Ltd. Coal India Ltd Lakshmi Vilas Bank Ltd. Bajaj Auto Ltd. Lupin Ltd. Axis Bank Ltd. Grasim Industries Ltd. 6% Zee Telefilms 2022 Aditya Birla Capital Limited MMI, Deposits, CBLO & Others Clearing Corporation Of India Ltd. 2017 Cash & Cash Equivalent Birla Titanium 2 Fund Government Securities 8.27% Government of India 2020 7.8% Government of India 2020 Corporate Debt 8.49% NHPC Ltd. 2020 8.37% NABARD 2020	1.00 1.00 0.90 0.88 0.85 0.79 0.62 0.59 0.59 0.58 0.57 0.30 0.29 0.19 0.06 5.76 3.91 1.86 22.26 14.43 7.84 17.25 7.21 5.72	Hindustan Unilever Ltd. NTPC Ltd. Bharti Airtel Ltd. Indian Oil Corpn. Ltd. State Bank of India Sun Pharmaceutical Inds. Ltd. Tata Motors Ltd. Yes Bank Ltd. Ambuja Cements Ltd. Zee Entertainment Enterprises Ltd. IndusInd Bank Ltd. Power Grid Corpn. Of India Ltd. Idea Cellular Ltd. Asian Paints Ltd. Bajaj Auto Ltd. Coal India Ltd Lakshmi Vilas Bank Ltd. Lupin Ltd. Grasim Industries Ltd. Axis Bank Ltd. 6% Zee Telefilms 2022 Aditya Birla Capital Limited MMI, Deposits, CBLO & Others Clearing Corporation Of India Ltd. 2017 Cash & Cash Equivalent Birla Foresight Fund - SP Government Securities 7.8% Government of India 2021 8.79% Government of India 2021	1.56 1.55 1.51 1.41 1.36 1.36 1.32 1.29 1.19 1.17 1.05 1.03 1.00 0.95 0.71 0.71 0.71 0.70 0.69 0.66 0.38 0.37 0.17 0.08 3.18 2.26 0.92
9.1% Tata Sons Ltd. 2020 8.9% Housing Development Finance Corpn. Ltd. 2020 8.5% NHPC Ltd. 2020 8.95% LIC Housing Finance Ltd. 2020 9.15% Larsen & Toubro Ltd. 2019 9.9% Housing Development Finance Corpn. Ltd. 2021 8.8% Larsen & Toubro Ltd. 2020 8.37% NABARD 2020 8.36% Power Finance Corpn. Ltd. 2020 8.49% NTPC Ltd. 2025 8.5% Indian Railway Finance Corpn. Ltd. 2020 8.75% Reliance Industries Ltd. 2020 8.75% Reliance Industries Ltd. 2020 8.75% Reliance Industries Ltd. 2020 8.75% Indian Railway Finance Corpn. Ltd. Reliance Industries Ltd. ITC Ltd. Infosys Ltd. ICICI Bank Ltd. Maruti Suzuki India Ltd. Larsen & Toubro Ltd. Kotak Mahindra Bank Ltd. Hindustan Unilever Ltd. Mahindra And Mahindra Ltd. GAll. (India) Ltd. Tata Consultancy Services Ltd. Hindustan Petroleum Corpn. Ltd. NTPC Ltd. HCL Technologies Ltd. Sun Pharmaceutical Inds. Ltd.	20 0.65 0.65 0.65 0.65 0.65 0.65 0.69 0.40 0.13 0.13 0.13 0.11 0.09 0.04 0.03 3.35 2.91 2.69 2.28 2.18 1.51 1.30 1.15 1.05 1.05 1.05 1.05 1.05 1.05 1.0	Yes Bank Ltd. Ambuja Cements Ltd. Zee Entertainment Enterprises Ltd. IndusIndBank Ltd. Power Grid Corpn. Of India Ltd. Idea Cellular Ltd. Asian Paints Ltd. Coal India Ltd Lakshmi Vilas Bank Ltd. Bajaj Auto Ltd. Lupin Ltd. Axis Bank Ltd. Grasim Industries Ltd. 6% Zee Telefilms 2022 Aditya Birla Capital Limited MMI, Deposits, CBLO & Others Clearing Corporation Of India Ltd. 2017 Cash & Cash Equivalent Birla Titanium 2 Fund Government Securities 8.27% Government of India 2020 7.8% Government of India 2020 Corporate Debt 8.49% NHPC Ltd. 2020 8.37% NABARD 2020 8.75% Reliance Industries Ltd. 2020	1.00 1.00 0.90 0.88 0.85 0.79 0.62 0.59 0.59 0.58 0.57 0.30 0.29 0.19 0.06 5.76 3.91 1.86 22.26 14.43 7.84 17.25 7.21 5.72 4.31	Hindustan Unilever Ltd. NTPC Ltd. Bharti Airtel Ltd. Indian Oil Corpn. Ltd. State Bank of India Sun Pharmaceutical Inds. Ltd. Tata Motors Ltd. Yes Bank Ltd. Ambuja Cements Ltd. Zee Entertainment Enterprises Ltd. IndusInd Bank Ltd. Power Grid Corpn. Of India Ltd. Idea Cellular Ltd. Asian Paints Ltd. Bajaj Auto Ltd. Coal India Ltd Lakshmi Vilas Bank Ltd. Lupin Ltd. Grasim Industries Ltd. Axis Bank Ltd. 6% Zee Telefilms 2022 Aditya Birla Capital Limited MMI, Deposits, CBLO & Others Clearing Corporation Of India Ltd. 2017 Cash & Cash Equivalent Birla Foresight Fund - SP Government Securities 7.8% Government of India 2021	1.56 1.55 1.51 1.41 1.36 1.32 1.29 1.19 1.17 1.05 1.03 1.00 0.95 0.71 0.71 0.70 0.69 0.66 0.38 0.37 0.17 0.08 3.18 2.26 0.92
9.1% Tata Sons Ltd. 2020 8.9% Housing Development Finance Corpn. Ltd. 2020 8.5% NHPC Ltd. 2020 8.95% LIC Housing Finance Ltd. 2020 9.15% Larsen & Toubro Ltd. 2019 9.9% Housing Development Finance Corpn. Ltd. 2021 8.8% Larsen & Toubro Ltd. 2020 8.37% NABARD 2020 8.36% Power Finance Corpn. Ltd. 2020 8.49% NTPC Ltd. 2025 8.55% Indian Railway Finance Corpn. Ltd. 2020 8.75% Reliance Industries Ltd. 2020 Equity HDFC Bank Ltd. Housing Development Finance Corpn. Ltd. Reliance Industries Ltd. ICIC Ltd. Infosys Ltd. ICICI Bank Ltd. Maruti Suzuki India Ltd. Larsen & Toubro Ltd. Kotak Mahindra Bank Ltd. Hindustan Unilever Ltd. Mahindra And Mahindra Ltd. GAlt. (India) Ltd. Tata Consultancy Services Ltd. HITC Ltd. HTC Ltd. HT	20 0.65 0.65 0.65 0.65 0.65 0.65 0.59 0.40 0.13 0.13 0.13 0.11 0.09 0.04 0.03 3.35 2.91 2.69 2.28 2.18 1.91 1.39 1.30 1.15 1.05 1.05 0.81 0.79 0.78	Yes Bank Ltd. Ambuja Cements Ltd. Zee Entertainment Enterprises Ltd. IndusIndBank Ltd. Power Grid Corpn. Of India Ltd. Idea Cellular Ltd. Asian Paints Ltd. Coal India Ltd Lakshmi Vilas Bank Ltd. Bajaj Auto Ltd. Lupin Ltd. Axis Bank Ltd. Grasim Industries Ltd. 6% Zee Telefilms 2022 Aditya Birla Capital Limited MMI, Deposits, CBLO & Others Clearing Corporation Of India Ltd. 2017 Cash & Cash Equivalent Birla Titanium 2 Fund Government Securities 8.27% Government of India 2020 7.8% Government of India 2020 Corporate Debt 8.49% NHPC Ltd. 2020 8.37% NABARD 2020	1.00 1.00 0.90 0.88 0.85 0.79 0.62 0.59 0.59 0.58 0.57 0.30 0.29 0.19 0.06 5.76 3.91 1.86 22.26 14.43 7.84 17.25 7.21 5.72	Hindustan Unilever Ltd. NTPC Ltd. Bharti Airtel Ltd. Indian Oil Corpn. Ltd. State Bank of India Sun Pharmaceutical Inds. Ltd. Tata Motors Ltd. Yes Bank Ltd. Ambuja Cements Ltd. Zee Entertainment Enterprises Ltd. IndusInd Bank Ltd. Power Grid Corpn. Of India Ltd. Idea Cellular Ltd. Asian Paints Ltd. Bajaj Auto Ltd. Coal India Ltd Lakshmi Vilas Bank Ltd. Lupin Ltd. Grasim Industries Ltd. Axis Bank Ltd. 6% Zee Telefilms 2022 Aditya Birla Capital Limited MMI, Deposits, CBLO & Others Clearing Corporation Of India Ltd. 2017 Cash & Cash Equivalent Birla Foresight Fund - SP Government Securities 7.8% Government of India 2021 8.79% Government of India 2021	1.56 1.55 1.51 1.41 1.36 1.36 1.32 1.29 1.19 1.17 1.05 1.03 1.00 0.95 0.71 0.71 0.71 0.70 0.69 0.66 0.38 0.37 0.17 0.08 3.18 2.26 0.92
9.1% Tata Sons Ltd. 2020 8.9% Housing Development Finance Corpn. Ltd. 2020 8.5% NHPC Ltd. 2020 8.95% LIC Housing Finance Ltd. 2020 9.15% Larsen & Toubro Ltd. 2019 9.9% Housing Development Finance Corpn. Ltd. 2021 8.8% Larsen & Toubro Ltd. 2020 8.37% NABARD 2020 8.36% Power Finance Corpn. Ltd. 2020 8.49% NTPC Ltd. 2025 8.5% Indian Railway Finance Corpn. Ltd. 2020 8.75% Reliance Industries Ltd. 2020 8.75% Reliance Industries Ltd. 2020 8.75% Reliance Industries Ltd. 2020 8.75% Indian Railway Finance Corpn. Ltd. Reliance Industries Ltd. ITC Ltd. Infosys Ltd. ICICI Bank Ltd. Maruti Suzuki India Ltd. Larsen & Toubro Ltd. Kotak Mahindra Bank Ltd. Hindustan Unilever Ltd. Mahindra And Mahindra Ltd. GAll. (India) Ltd. Tata Consultancy Services Ltd. Hindustan Petroleum Corpn. Ltd. NTPC Ltd. HCL Technologies Ltd. Sun Pharmaceutical Inds. Ltd.	20 0.65 0.65 0.65 0.65 0.65 0.65 0.59 0.40 0.16 0.13 0.13 0.11 0.09 0.04 0.03 3.35 2.91 2.69 2.28 2.18 1.51 1.30 1.15 1.05 1.05 0.93 0.86 0.86 0.81	Yes Bank Ltd. Ambuja Cements Ltd. Zee Entertainment Enterprises Ltd. IndusIndBank Ltd. Power Grid Corpn. Of India Ltd. Idea Cellular Ltd. Asian Paints Ltd. Coal India Ltd Lakshmi Vilas Bank Ltd. Bajaj Auto Ltd. Lupin Ltd. Axis Bank Ltd. Grasim Industries Ltd. 6% Zee Telefilms 2022 Aditya Birla Capital Limited MMI, Deposits, CBLO & Others Clearing Corporation Of India Ltd. 2017 Cash & Cash Equivalent Birla Titanium 2 Fund Government Securities 8.27% Government of India 2020 7.8% Government of India 2020 Corporate Debt 8.49% NHPC Ltd. 2020 8.37% NABARD 2020 8.75% Reliance Industries Ltd. 2020 Equity HDFC Bank Ltd.	1.00 1.00 0.90 0.88 0.85 0.79 0.62 0.59 0.59 0.58 0.57 0.30 0.29 0.19 0.06 5.76 3.91 1.86 22.26 14.43 7.84 17.25 7.21 5.72 4.31 56.18 5.09	Hindustan Unilever Ltd. NTPC Ltd. Bharti Airtel Ltd. Indian Oil Corpn. Ltd. State Bank of India Sun Pharmaceutical Inds. Ltd. Tata Motors Ltd. Yes Bank Ltd. Ambuja Cements Ltd. Zee Entertainment Enterprises Ltd. IndusInd Bank Ltd. Power Grid Corpn. Of India Ltd. Idea Cellular Ltd. Asian Paints Ltd. Bajaj Auto Ltd. Coal India Ltd Lakshmi Vilas Bank Ltd. Lupin Ltd. Grasim Industries Ltd. Axis Bank Ltd. 6% Zee Telefilms 2022 Aditya Birla Capital Limited MMI, Deposits, CBLO & Others Clearing Corporation Of India Ltd. 2017 Cash & Cash Equivalent Birla Foresight Fund - SP Government Securities 7.8% Government of India 2021 8.79% Government of India 2021 8.66% State Government Of Andhra Pradesh 2021 Corporate Debt 9.36% Power Finance Corpn. Ltd. 2021	1.56 1.55 1.51 1.41 1.36 1.36 1.32 1.29 1.19 1.17 1.05 1.03 1.00 0.95 0.71 0.71 0.70 0.69 0.66 0.38 0.37 0.17 0.08 3.18 2.26 0.92 12.40 8.77 2.28 1.35 39.19 6.85
9.1% Tata Sons Ltd. 2020 8.9% Housing Development Finance Corpn. Ltd. 2020 8.5% NHPC Ltd. 2020 8.95% LIC Housing Finance Ltd. 2020 9.15% Larsen & Toubro Ltd. 2019 9.9% Housing Development Finance Corpn. Ltd. 2021 8.8% Larsen & Toubro Ltd. 2020 8.37% NABARD 2020 8.36% Power Finance Corpn. Ltd. 2020 8.49% NTPC Ltd. 2025 8.5% Indian Railway Finance Corpn. Ltd. 2020 8.75% Reliance Industries Ltd. 2020 8.75% Reliance Industries Ltd. 2020 Equity HDFC Bank Ltd. Housing Development Finance Corpn. Ltd. Reliance Industries Ltd. ICIC Ltd. Infosys Ltd. ICIC Bank Ltd. Maruti Suzuki India Ltd. Larsen & Toubro Ltd. Kotak Mahindra Bank Ltd. Hindustan Unilever Ltd. Mahindra And Mahindra Ltd. GAIL (India) Ltd. Tata Consultancy Services Ltd. Hindustan Petroleum Corpn. Ltd. NTPC Ltd. HCL Technologies Ltd. Sun Pharmaceutical Inds. Ltd. Bharti Airtel Ltd. Indian Oil Corpn. Ltd. Yes Bank Ltd. State Bank Cl India	20 0.65 0.65 0.65 0.65 0.65 0.65 0.69 0.40 0.13 0.13 0.11 0.09 0.04 0.03 3.35 2.91 2.69 2.28 2.18 1.91 1.39 1.30 1.15 1.05 1.05 0.93 0.86 0.81 0.79 0.78 0.77 0.75	Yes Bank Ltd. Ambuja Cements Ltd. Zee Entertainment Enterprises Ltd. IndusIndBank Ltd. Power Grid Corpn. Of India Ltd. Idea Cellular Ltd. Asian Paints Ltd. Coal India Ltd Lakshmi Vilas Bank Ltd. Bajaj Auto Ltd. Lupin Ltd. Axis Bank Ltd. Grasim Industries Ltd. 6% Zee Telefilms 2022 Aditya Birla Capital Limited MMI, Deposits, CBLO & Others Clearing Corporation Of India Ltd. 2017 Cash & Cash Equivalent Birla Titanium 2 Fund Government Securities 8.27% Government of India 2020 7.8% Government of India 2020 7.8% Government of India 2020 Corporate Debt 8.49% NHPC Ltd. 2020 8.37% NABARD 2020 8.75% Reliance Industries Ltd. 2020 Equity HDFC Bank Ltd. Housing Development Finance Corpn. Ltd.	1.00 1.00 0.90 0.88 0.85 0.79 0.62 0.59 0.59 0.59 0.57 0.30 0.29 0.19 0.06 5.76 3.91 1.86 22.26 14.43 7.84 17.25 7.21 5.72 4.31 56.18 5.09 4.55	Hindustan Unilever Ltd. NTPC Ltd. Bharti Airtel Ltd. Indian Oil Corpn. Ltd. State Bank of India Sun Pharmaceutical Inds. Ltd. Tata Motors Ltd. Yes Bank Ltd. Ambuja Cements Ltd. Zee Entertainment Enterprises Ltd. IndusInd Bank Ltd. Power Grid Corpn. Of India Ltd. Idea Cellular Ltd. Asian Paints Ltd. Bajaj Auto Ltd. Coal India Ltd Lakshmi Vilas Bank Ltd. Lupin Ltd. Grasim Industries Ltd. Axis Bank Ltd. 6% Zee Telefilms 2022 Aditya Birla Capital Limited MMI, Deposits, CBLO & Others Clearing Corporation Of India Ltd. 2017 Cash & Cash Equivalent Birla Foresight Fund - SP Government Securities 7.8% Government of India 2021 8.79% Government of India 2021 8.79% Government of India 2021 8.79% Government Of Andhra Pradesh 2021 Corporate Debt 9.36% Power Finance Corpn. Ltd. 2021 8.54% NHPC Ltd. 2021	1.56 1.55 1.51 1.41 1.36 1.36 1.32 1.29 1.19 1.17 1.05 1.03 1.00 0.95 0.71 0.70 0.69 0.66 0.38 0.37 0.17 0.08 3.18 2.26 0.92 12.40 8.77 2.28 1.35 39.19 6.85 6.74
9.1% Tata Sons Ltd. 2020 8.9% Housing Development Finance Corpn. Ltd. 2020 8.5% NHPC Ltd. 2020 8.95% LIC Housing Finance Ltd. 2020 9.15% Larsen & Toubro Ltd. 2019 9.9% Housing Development Finance Corpn. Ltd. 2021 8.8% Larsen & Toubro Ltd. 2020 8.37% NABARD 2020 8.36% Power Finance Corpn. Ltd. 2020 8.49% NTPC Ltd. 2025 8.5% Indian Railway Finance Corpn. Ltd. 2020 8.75% Reliance Industries Ltd. 2020 8.75% Reliance Industries Ltd. 2020 8.75% Reliance Industries Ltd. 2020 8.75% Indian Railway Finance Corpn. Ltd. Reliance Industries Ltd. ITC Ltd. Infosys Ltd. ICICI Bank Ltd. Maruti Suzuki India Ltd. Larsen & Toubro Ltd. Kotak Mahindra Bank Ltd. Hindustan Unilever Ltd. Mahindra And Mahindra Ltd. GAIL (India) Ltd. Tata Consultancy Services Ltd. Hindustan Petroleum Corpn. Ltd. NTPC Ltd. HCL Technologies Ltd. Sun Pharmaceutical Inds. Ltd. Bharti Airtel Ltd. Indian Oil Corpn. Ltd. Yes Bank Ltd. State Bank of India Tata Motors Ltd.	20 0.65 0.65 0.65 0.65 0.65 0.65 0.59 0.40 0.13 0.13 0.13 0.13 0.11 0.09 0.04 0.03 3.35 2.91 2.69 2.28 2.18 1.91 1.51 1.39 1.30 1.15 1.05 1.05 0.93 0.86 0.93 0.81 0.77 0.75 0.75	Yes Bank Ltd. Ambuja Cements Ltd. Zee Entertainment Enterprises Ltd. IndusIndBank Ltd. Power Grid Corpn. Of India Ltd. Idea Cellular Ltd. Asian Paints Ltd. Coal India Ltd Lakshmi Vilas Bank Ltd. Bajaj Auto Ltd. Lupin Ltd. Axis Bank Ltd. Grasim Industries Ltd. 6% Zee Telefilms 2022 Aditya Birla Capital Limited MMI, Deposits, CBLO & Others Clearing Corporation Of India Ltd. 2017 Cash & Cash Equivalent Birla Titanium 2 Fund Government Securities 8.27% Government of India 2020 7.8% Government of India 2020 7.8% Government of India 2020 8.37% NABARD 2020 8.37% NABARD 2020 8.75% Reliance Industries Ltd. 2020 Equity HDFC Bank Ltd. Housing Development Finance Corpn. Ltd. Reliance Industries Ltd.	1.00 1.00 0.90 0.88 0.85 0.79 0.62 0.59 0.59 0.58 0.57 0.30 0.29 0.19 0.06 5.76 3.91 1.86 22.26 14.43 7.84 17.25 7.21 5.72 4.31 56.18 5.09 4.55 4.21	Hindustan Unilever Ltd. NTPC Ltd. Bharti Airtel Ltd. Indian Oil Corpn. Ltd. State Bank of India Sun Pharmaceutical Inds. Ltd. Tata Motors Ltd. Yes Bank Ltd. Ambuja Cements Ltd. Zee Entertainment Enterprises Ltd. IndusInd Bank Ltd. Power Grid Corpn. Of India Ltd. Idea Cellular Ltd. Asian Paints Ltd. Bajaj Auto Ltd. Coal India Ltd Lakshmi Vilas Bank Ltd. Lupin Ltd. Grasim Industries Ltd. Axis Bank Ltd. 6% Zee Telefilms 2022 Aditya Birla Capital Limited MMI, Deposits, CBLO & Others Clearing Corporation Of India Ltd. 2017 Cash & Cash Equivalent Birla Foresight Fund - SP Government Securities 7.8% Government of India 2021 8.79% Government of India 2021 8.79% Government of Andhra Pradesh 2021 Corporate Debt 9.36% Power Finance Corpn. Ltd. 2021 8.54% NHPC Ltd. 2021 8.44% Rural Electrification Corpn. Ltd. 2021	1.56 1.55 1.51 1.41 1.36 1.36 1.32 1.29 1.19 1.17 1.05 1.03 1.00 0.95 0.71 0.71 0.70 0.69 0.66 0.38 0.37 0.17 0.08 3.18 2.26 0.92 12.40 8.77 2.28 1.35 39.19 6.85 6.74 6.71
9.1% Tata Sons Ltd. 2020 8.9% Housing Development Finance Corpn. Ltd. 2020 8.5% NHPC Ltd. 2020 8.95% LIC Housing Finance Ltd. 2020 9.15% Larsen & Toubro Ltd. 2019 9.9% Housing Development Finance Corpn. Ltd. 2021 8.8% Larsen & Toubro Ltd. 2020 8.37% NABARD 2020 8.36% Power Finance Corpn. Ltd. 2020 8.49% NTPC Ltd. 2025 8.5% Indian Railway Finance Corpn. Ltd. 2020 8.75% Reliance Industries Ltd. 2020 8.75% Reliance Industries Ltd. 2020 HDFC Bank Ltd. Housing Development Finance Corpn. Ltd. Reliance Industries Ltd. ICIC I Bank Ltd. Maruti Suzuki India Ltd. Larsen & Toubro Ltd. Kotak Mahindra Bank Ltd. Hindustan Unilever Ltd. Mahindra And Mahindra Ltd. GAIL (India) Ltd. Tata Consultancy Services Ltd. Hindustan Petroleum Corpn. Ltd. NTPC Ltd. HCL Technologies Ltd. Sun Pharmaceutical Inds. Ltd. Bharti Airtel Ltd. Indian Oil Corpn. Ltd. Yes Bank Ltd. State Bank of India Tata Motors Ltd. Ambuja Cements Ltd.	20 0.65 0.65 0.65 0.65 0.65 0.65 0.69 0.40 0.13 0.13 0.11 0.09 0.04 0.03 3.35 2.91 2.69 2.28 2.18 1.91 1.39 1.30 1.15 1.05 1.05 0.93 0.81 0.79 0.75 0.77 0.75 0.71 0.67	Yes Bank Ltd. Ambuja Cements Ltd. Zee Entertainment Enterprises Ltd. IndusIndBank Ltd. Power Grid Corpn. Of India Ltd. Idea Cellular Ltd. Asian Paints Ltd. Coal India Ltd Lakshmi Vilas Bank Ltd. Bajaj Auto Ltd. Lupin Ltd. Axis Bank Ltd. Grasim Industries Ltd. 6% Zee Telefilms 2022 Aditya Birla Capital Limited MMI, Deposits, CBLO & Others Clearing Corporation Of India Ltd. 2017 Cash & Cash Equivalent Birla Titanium 2 Fund Government Securities 8.27% Government of India 2020 7.8% Government of India 2020 7.8% Government of India 2020 Corporate Debt 8.49% NHPC Ltd. 2020 8.37% NABARD 2020 8.75% Reliance Industries Ltd. 2020 Equity HDFC Bank Ltd. Housing Development Finance Corpn. Ltd. Reliance Industries Ltd. ITC Ltd. Infosys Ltd.	1.00 1.00 0.90 0.88 0.85 0.79 0.62 0.59 0.59 0.59 0.57 0.30 0.29 0.19 0.06 5.76 3.91 1.86 22.26 14.43 7.84 17.25 7.21 5.72 4.31 56.18 5.09 4.55 4.21 3.56 3.40	Hindustan Unilever Ltd. NTPC Ltd. Sharti Airtel Ltd. Indian Oil Corpn. Ltd. State Bank of India Sun Pharmaceutical Inds. Ltd. Tata Motors Ltd. Yes Bank Ltd. Ambuja Cements Ltd. Zee Entertainment Enterprises Ltd. IndusInd Bank Ltd. Power Grid Corpn. Of India Ltd. Idea Cellular Ltd. Asian Paints Ltd. Bajaj Auto Ltd. Coal India Ltd Lakshmi Vilas Bank Ltd. Lupin Ltd. Grasim Industries Ltd. Axis Bank Ltd. 6% Zee Telefilms 2022 Aditya Birla Capital Limited MMI, Deposits, CBLO & Others Clearing Corporation Of India Ltd. 2017 Cash & Cash Equivalent Birla Foresight Fund - SP Government Securities 7.8% Government of India 2021 8.79% Government of India 2021 8.79% Government Of Andhra Pradesh 2021 Corporate Debt 9.36% Power Finance Corpn. Ltd. 2021 8.54% NHPC Ltd. 2021 8.44% Rural Electrification Corpn. Ltd. 2021 8.93% Power Grid Corpn. Of India Ltd. 2021	1.56 1.55 1.51 1.41 1.36 1.36 1.32 1.29 1.19 1.17 1.05 1.03 1.00 0.95 0.71 0.71 0.70 0.69 0.66 0.38 0.37 0.17 0.08 3.18 2.26 0.92 12.40 8.77 2.28 1.35 39.19 6.85 6.74 6.71 6.13
9.1% Tata Sons Ltd. 2020 8.9% Housing Development Finance Corpn. Ltd. 2020 8.5% NHPC Ltd. 2020 8.95% LIC Housing Finance Ltd. 2020 9.15% Larsen & Toubro Ltd. 2019 9.9% Housing Development Finance Corpn. Ltd. 2021 8.8% Larsen & Toubro Ltd. 2020 8.37% NABARD 2020 8.36% Power Finance Corpn. Ltd. 2020 8.49% NTPC Ltd. 2025 8.5% Indian Railway Finance Corpn. Ltd. 2020 8.75% Reliance Industries Ltd. 2020 8.75% Reliance Industries Ltd. 2020 8.75% Reliance Industries Ltd. ITC Ltd. Infosys Ltd. ICICI Bank Ltd. Maruti Suzuki India Ltd. Larsen & Toubro Ltd. Kotak Mahindra Bank Ltd. Hindustan Unilever Ltd. Mahindra And Mahindra Ltd. GAIL (India) Ltd. Tata Consultancy Services Ltd. HICL Tethonlogies Ltd. Sun Pharmaceutical Inds. Ltd. Bharti Airtel Ltd. Indian Oil Corpn. Ltd. Yes Bank Ltd. State Bank of India Tata Motors Ltd. Asian Paints Ltd. Zee Entertainment Enterprises Ltd.	20 0.65 0.65 0.65 0.65 0.65 0.65 0.65 0.69 0.40 0.13 0.13 0.13 0.11 0.09 0.04 0.03 3.35 2.91 2.28 2.18 1.51 1.30 1.15 1.05 1.05 1.05 1.05 1.05 1.05 1.0	Yes Bank Ltd. Ambuja Cements Ltd. Zee Entertainment Enterprises Ltd. IndusIndBank Ltd. Power Grid Corpn. Of India Ltd. Idea Cellular Ltd. Asian Paints Ltd. Coal India Ltd Lakshmi Vilas Bank Ltd. Bajaj Auto Ltd. Lupin Ltd. Axis Bank Ltd. Grasim Industries Ltd. 6% Zee Telefilms 2022 Aditya Birla Capital Limited MMI, Deposits, CBLO & Others Clearing Corporation Of India Ltd. 2017 Cash & Cash Equivalent Birla Titanium 2 Fund Government Securities 8.27% Government of India 2020 7.8% Government of India 2020 7.8% Government of India 2020 Corporate Debt 8.49% NHPC Ltd. 2020 8.37% NABARD 2020 8.37% Reliance Industries Ltd. 2020 Equity HDFC Bank Ltd. Housing Development Finance Corpn. Ltd. Reliance Industries Ltd. ITC Ltd. Infosys Ltd. ICICI Bank Ltd.	1.00 1.00 0.90 0.88 0.85 0.79 0.62 0.59 0.59 0.58 0.57 0.30 0.29 0.19 0.06 5.76 3.91 1.86 22.26 14.43 7.84 17.25 7.21 5.72 4.31 56.18 5.09 4.55 4.21 3.56 3.40 3.06	Hindustan Unilever Ltd. NTPC Ltd. Bharti Airtel Ltd. Indian Oil Corpn. Ltd. State Bank of India Sun Pharmaceutical Inds. Ltd. Tata Motors Ltd. Yes Bank Ltd. Ambuja Cements Ltd. Zee Entertainment Enterprises Ltd. Induslnd Bank Ltd. Power Grid Corpn. Of India Ltd. Idea Cellular Ltd. Asian Paints Ltd. Bajaj Auto Ltd. Coal India Ltd Lakshmi Villas Bank Ltd. Lupin Ltd. Grasim Industries Ltd. Axis Bank Ltd. G% Zee Telefilms 2022 Aditya Birla Capital Limited MMI, Deposits, CBLO & Others Clearing Corporation Of India Ltd. 2017 Cash & Cash Equivalent Birla Foresight Fund - SP Government Securities 7.8% Government of India 2021 8.79% Government Of Andhra Pradesh 2021 Corporate Debt 9.36% Power Finance Corpn. Ltd. 2021 8.54% NHPC Ltd. 2021 8.93% Power Grid Corpn. Of India Ltd. 2021 8.66% India Infradebt Ltd. 2021	1.56 1.55 1.51 1.41 1.36 1.36 1.32 1.29 1.19 1.17 1.05 1.03 1.00 0.95 0.71 0.70 0.69 0.66 0.38 0.37 0.17 0.08 3.18 2.26 0.92 12.40 8.77 2.28 1.35 39.19 6.85 6.74 6.71 6.13 5.50
9.1% Tata Sons Ltd. 2020 8.9% Housing Development Finance Corpn. Ltd. 2020 8.9% Housing Development Finance Corpn. Ltd. 2020 8.95% LIC Housing Finance Ltd. 2020 9.15% Larsen & Toubro Ltd. 2019 9.9% Housing Development Finance Corpn. Ltd. 2021 8.8% Larsen & Toubro Ltd. 2020 8.37% NABARD 2020 8.36% Power Finance Corpn. Ltd. 2020 8.49% NTPC Ltd. 2025 8.55% Tata Sons Ltd. 2020 8.75% Reliance Industries Ltd. 2020 Equity HDFC Bank Ltd. Housing Development Finance Corpn. Ltd. Reliance Industries Ltd. Infosys Ltd. ICICI Bank Ltd. Maruti Suzuki India Ltd. Larsen & Toubro Ltd. Kotak Mahindra Bank Ltd. Hindustan Unilever Ltd. Mahindra And Mahindra Ltd. GAlL (India) Ltd. Tata Consultancy Services Ltd. HIndustan Petroleum Corpn. Ltd. NTPC Ltd. HCL Technologies Ltd. Sun Pharmaceutical Inds. Ltd. Bharti Airtel Ltd. Indian Oil Corpn. Ltd. Yes Bank Ltd. State Bank of India Tata Motors Ltd. Ambuja Cements Ltd. Asian Paints Ltd. Zee Entertainment Enterprises Ltd. IndusInd Bank Ltd.	20 0.65 0.65 0.65 0.65 0.65 0.65 0.69 0.40 0.13 0.13 0.13 0.11 0.09 0.04 0.03 3.35 2.91 2.69 2.28 2.18 1.51 1.39 1.30 1.15 1.05 1.05 0.81 0.78 0.77 0.75 0.77 0.61 0.67 0.61 0.66 0.76	Yes Bank Ltd. Ambuja Cements Ltd. Zee Entertainment Enterprises Ltd. IndusIndBank Ltd. Power Grid Corpn. Of India Ltd. Idea Cellular Ltd. Asian Paints Ltd. Coal India Ltd Lakshmi Vilas Bank Ltd. Bajaj Auto Ltd. Lupin Ltd. Axis Bank Ltd. Grasim Industries Ltd. 6% Zee Telefilms 2022 Aditya Birla Capital Limited MMI, Deposits, CBLO & Others Clearing Corporation Of India Ltd. 2017 Cash & Cash Equivalent Birla Titanium 2 Fund Government Securities 8.27% Government of India 2020 7.8% Government of India 2020 Corporate Debt 8.49% NHPC Ltd. 2020 8.37% NABARD 2020 8.75% Reliance Industries Ltd. 2020 Equity HDFC Bank Ltd. Housing Development Finance Corpn. Ltd. Reliance Industries Ltd. IITC Ltd. Infosys Ltd. ICICI Bank Ltd. Maruti Suzuki India Ltd.	1.00 1.00 0.90 0.88 0.85 0.79 0.62 0.59 0.59 0.58 0.57 0.30 0.29 0.19 0.06 5.76 3.91 1.86 22.26 14.43 7.84 17.25 7.21 5.72 4.31 56.18 5.09 4.55 4.21 3.56 3.40 3.06 2.44	Hindustan Unilever Ltd. NTPC Ltd. Sharti Airtel Ltd. Indian Oil Corpn. Ltd. State Bank of India Sun Pharmaceutical Inds. Ltd. Tata Motors Ltd. Yes Bank Ltd. Ambuja Cements Ltd. Zee Entertainment Enterprises Ltd. IndusInd Bank Ltd. Power Grid Corpn. Of India Ltd. Idea Cellular Ltd. Asian Paints Ltd. Bajaj Auto Ltd. Coal India Ltd Lakshmi Vilas Bank Ltd. Lupin Ltd. Grasim Industries Ltd. Axis Bank Ltd. 6% Zee Telefilms 2022 Aditya Birla Capital Limited MMI, Deposits, CBLO & Others Clearing Corporation Of India Ltd. 2017 Cash & Cash Equivalent Birla Foresight Fund - SP Government Securities 7.8% Government of India 2021 8.79% Government of India 2021 8.79% Government Of Andhra Pradesh 2021 Corporate Debt 9.36% Power Finance Corpn. Ltd. 2021 8.54% NHPC Ltd. 2021 8.44% Rural Electrification Corpn. Ltd. 2021 8.93% Power Grid Corpn. Of India Ltd. 2021	1.56 1.55 1.51 1.41 1.36 1.36 1.32 1.29 1.19 1.17 1.05 1.03 1.00 0.95 0.71 0.71 0.70 0.69 0.66 0.38 0.37 0.17 0.08 3.18 2.26 0.92 12.40 8.77 2.28 1.35 39.19 6.85 6.74 6.71 6.13
9.1% Tata Sons Ltd. 2020 8.9% Housing Development Finance Corpn. Ltd. 2020 8.5% NHPC Ltd. 2020 8.95% LIC Housing Finance Ltd. 2020 9.15% Larsen & Toubro Ltd. 2019 9.9% Housing Development Finance Corpn. Ltd. 2021 8.8% Larsen & Toubro Ltd. 2020 8.37% NABARD 2020 8.36% Power Finance Corpn. Ltd. 2020 8.49% NTPC Ltd. 2025 8.5% Indian Railway Finance Corpn. Ltd. 2020 8.75% Reliance Industries Ltd. 2020 8.75% Reliance Industries Ltd. 2020 8.75% Reliance Industries Ltd. 2020 8.75% Indian Railway Finance Corpn. Ltd. Reliance Industries Ltd. ICIC Ltd. Infosys Ltd. ICICI Bank Ltd. Maruti Suzuki India Ltd. Larsen & Toubro Ltd. Kotak Mahindra Bank Ltd. Hindustan Unilever Ltd. Mahindra And Mahindra Ltd. GAIL (India) Ltd. Tata Consultancy Services Ltd. Hindustan Petroleum Corpn. Ltd. NTPC Ltd. HCL Technologies Ltd. Sun Pharmaceutical Inds. Ltd. Bharti Airtel Ltd. Indian Oil Corpn. Ltd. Yes Bank Ltd. State Bank of India Tata Motors Ltd. Asian Paints Ltd. Zee Entertainment Enterprises Ltd. IndusInd Bank Ltd. Power Grid Corpn. Of India Ltd. Bajaj Auto Ltd.	20 0.65 0.65 0.65 0.65 0.65 0.65 0.65 0.65	Yes Bank Ltd. Ambuja Cements Ltd. Zee Entertainment Enterprises Ltd. IndusIndBank Ltd. Power Grid Corpn. Of India Ltd. Idea Cellular Ltd. Asian Paints Ltd. Coal India Ltd Lakshmi Vilas Bank Ltd. Bajaj Auto Ltd. Lupin Ltd. Axis Bank Ltd. Grasim Industries Ltd. 6% Zee Telefilms 2022 Aditya Birla Capital Limited MMI, Deposits, CBLO & Others Clearing Corporation Of India Ltd. 2017 Cash & Cash Equivalent Birla Titanium 2 Fund Government Securities 8.27% Government of India 2020 7.8% Government of India 2020 7.8% Government of India 2020 Corporate Debt 8.49% NHPC Ltd. 2020 8.37% NABARD 2020 8.37% Reliance Industries Ltd. 2020 Equity HDFC Bank Ltd. Housing Development Finance Corpn. Ltd. Reliance Industries Ltd. ITC Ltd. Infosys Ltd. ICICI Bank Ltd.	1.00 1.00 0.90 0.88 0.85 0.79 0.62 0.59 0.59 0.58 0.57 0.30 0.29 0.19 0.06 5.76 3.91 1.86 22.26 14.43 7.84 17.25 7.21 5.72 4.31 56.18 5.09 4.55 4.21 3.56 3.40 3.06	Hindustan Unilever Ltd. NTPC Ltd. Bharti Airtel Ltd. Indian Oil Corpn. Ltd. State Bank of India Sun Pharmaceutical Inds. Ltd. Tata Motors Ltd. Yes Bank Ltd. Ambuja Cements Ltd. Zee Entertainment Enterprises Ltd. IndusInd Bank Ltd. Power Grid Corpn. Of India Ltd. Idea Cellular Ltd. Asian Paints Ltd. Bajaj Auto Ltd. Coal India Ltd Lakshmi Vilas Bank Ltd. Lupin Ltd. Grasim Industries Ltd. Axis Bank Ltd. 6% Zee Telefilms 2022 Aditya Birla Capital Limited MMI, Deposits, CBLO & Others Clearing Corporation Of India Ltd. 2017 Cash & Cash Equivalent Birla Foresight Fund - SP Government Securities 7.8% Government of India 2021 8.79% Government of India 2021 8.79% Government Of Andhra Pradesh 2021 Corporate Debt 9.36% Power Finance Corpn. Ltd. 2021 8.54% NHPC Ltd. 2021 8.54% India Infradebt Ltd 2021 9.57% Indian Railway Finance Corpn. Ltd. 2021	1.56 1.55 1.51 1.41 1.36 1.36 1.32 1.29 1.19 1.17 1.05 1.03 1.00 0.95 0.71 0.71 0.70 0.69 0.66 0.38 0.37 0.17 0.08 3.18 2.26 0.92 12.40 8.77 2.28 1.35 39.19 6.85 6.74 6.71 6.13 5.50 4.17
9.1% Tata Sons Ltd. 2020 8.9% Housing Development Finance Corpn. Ltd. 2020 8.5% NHPC Ltd. 2020 8.95% LIC Housing Finance Ltd. 2020 9.15% Larsen & Toubro Ltd. 2019 9.9% Housing Development Finance Corpn. Ltd. 2021 8.8% Larsen & Toubro Ltd. 2020 8.37% NABARD 2020 8.36% Power Finance Corpn. Ltd. 2020 8.49% NTPC Ltd. 2025 8.5% Indian Railway Finance Corpn. Ltd. 2020 8.75% Reliance Industries Ltd. 2020 8.75% Reliance Industries Ltd. 2020 8.75% Reliance Industries Ltd. Infosys Ltd. ICIC Idd. Infosys Ltd. ICIC Bank Ltd. ICIC Bank Ltd. ICIC Hank Ltd. Inflatan Unilever Ltd. Mahindra And Mahindra Ltd. GAIL (India) Ltd. Tata Consultancy Services Ltd. Hindustan Petroleum Corpn. Ltd. NTPC Ltd. HCL Technologies Ltd. Sun Pharmaceutical Inds. Ltd. Bharti Airtel Ltd. Indian Oil Corpn. Ltd. Yes Bank Ltd. State Bank of India Tata Motors Ltd. Asian Paints Ltd. Zee Entertainment Enterprises Ltd. IndusInd Bank Ltd. Power Grid Corpn. Of India Ltd.	20 0.65 0.65 0.65 0.65 0.65 0.65 0.65 0.69 0.40 0.13 0.13 0.13 0.11 0.09 0.04 0.03 336.60 3.35 2.91 2.69 2.28 2.18 1.91 1.39 1.30 1.15 1.05 1.05 0.81 0.79 0.77 0.77 0.77 0.77 0.71 0.60 0.55 0.60 0.55	Yes Bank Ltd. Ambuja Cements Ltd. Zee Entertainment Enterprises Ltd. IndusIndBank Ltd. Power Grid Corpn. Of India Ltd. Idea Cellular Ltd. Asian Paints Ltd. Coal India Ltd Lakshmi Vilas Bank Ltd. Bajaj Auto Ltd. Lupin Ltd. Axis Bank Ltd. Grasim Industries Ltd. 6% Zee Telefilms 2022 Aditya Birla Capital Limited MMI, Deposits, CBLO & Others Clearing Corporation Of India Ltd. 2017 Cash & Cash Equivalent Birla Titanium 2 Fund Government Securities 8.27% Government of India 2020 7.8% Government of India 2020 7.8% Government of India 2020 8.37% NABARD 2020 8.75% Reliance Industries Ltd. 2020 Equity HDFC Bank Ltd. Housing Development Finance Corpn. Ltd. Reliance Industries Ltd. ITC Ltd. Infosys Ltd. ICICI Bank Ltd. Maruti Suzuki India Ltd. Larsen & Toubro Ltd.	1.00 1.00 0.90 0.88 0.85 0.79 0.62 0.59 0.59 0.59 0.57 0.30 0.29 0.19 0.06 5.76 3.91 1.86 22.26 14.43 7.84 17.25 7.21 5.72 4.31 56.18 5.09 4.55 4.21 3.56 3.40 3.06 2.44 2.23	Hindustan Unilever Ltd. NTPC Ltd. Bharti Airtel Ltd. Indian Oil Corpn. Ltd. State Bank of India Sun Pharmaceutical Inds. Ltd. Tata Motors Ltd. Yes Bank Ltd. Ambuja Cements Ltd. Zee Entertainment Enterprises Ltd. IndusInd Bank Ltd. Power Grid Corpn. Of India Ltd. Idea Cellular Ltd. Asian Paints Ltd. Bajaj Auto Ltd. Coal India Ltd Lakshmi Vilas Bank Ltd. Lupin Ltd. Grasim Industries Ltd. Axis Bank Ltd. 6% Zee Telefilms 2022 Aditya Birla Capital Limited MMI, Deposits, CBLO & Others Clearing Corporation Of India Ltd. 2017 Cash & Cash Equivalent Birla Foresight Fund - SP Government Securities 7.8% Government of India 2021 8.79% Government of India 2021 8.79% Government of India 2021 8.86% State Government Of Andhra Pradesh 2021 Corporate Debt 9.36% Power Finance Corpn. Ltd. 2021 8.54% NHPC Ltd. 2021 8.54% Indian Railway Finance Corpn. Ltd. 2021 8.6% Indian Railway Finance Corpn. Ltd. 2021 9.57% Indian Railway Finance Corpn. Ltd. 2021 9.57% Indian Railway Finance Corpn. Ltd. 2021 9.15% Export Import Bank Of India 2021	1.56 1.55 1.51 1.41 1.36 1.36 1.32 1.29 1.19 1.17 1.05 1.03 1.00 0.95 0.71 0.70 0.69 0.66 0.38 0.37 0.17 0.08 3.18 2.26 0.92 12.40 8.77 2.28 8.77 2.28 39.19 6.85 6.74 6.71 6.13 5.50 4.17 2.72

Birla Sun Life
Insurance

Facility	10.00			Family	07.44
Equity	40.73	9.25% Power Grid Corpn. Of India Ltd. 2021	0.43	Equity HDFC Bank Ltd.	37.44 3.56
HDFC Bank Ltd. Housing Development Finance Corpn. Ltd.	3.80 3.23	9.3% LIC Housing Finance Ltd. 2022	0.43	Housing Development Finance Corpn. Ltd.	2.96
Reliance Industries Ltd.	2.98	9.35% Power Grid Corpn. Of India Ltd. 2020	0.43	Reliance Industries Ltd.	2.73
ITC Ltd.	2.53	9.15% Export Import Bank Of India 2021	0.42	ITC Ltd.	2.32
Infosys Ltd. ICICI Bank Ltd.	2.42 2.13	8.84% Power Grid Corpn. Of India Ltd. 2021 8.5% NHPC Ltd. 2021	0.42	Infosys Ltd. ICICI Bank Ltd.	2.22 1.94
Maruti Suzuki India Ltd.	1.69	8.2% Power Grid Corpn. Of India Ltd. 2022	0.42 0.42	Maruti Suzuki India Ltd.	1.54
Larsen & Toubro Ltd.	1.55	7.66% LIC Housing Finance Ltd. 2021	0.40	Larsen & Toubro Ltd.	1.41
Kotak Mahindra Bank Ltd.	1.44	8.4% Larsen & Toubro Ltd. 2020	0.39	Kotak Mahindra Bank Ltd. Hindustan Unilever Ltd.	1.32 1.08
Hindustan Unilever Ltd. Mahindra And Mahindra Ltd.	1.25 1.20	8.68% Aditya Birla Nuvo Ltd. 2020	0.37	GAIL (India) Ltd.	1.07
GAIL (India) Ltd.	1.17	9% Export Import Bank Of India 2019 8.55% Tata Sons Ltd. 2020	0.37 0.36	Tata Consultancy Services Ltd.	1.07
Tata Consultancy Services Ltd.	1.16	9.74% Tata Sons Ltd. 2024	0.35	Mahindra And Mahindra Ltd. Hindustan Petroleum Corpn. Ltd.	1.06 0.95
Hindustan Petroleum Corpn. Ltd.	1.04	9.95% State Bank of India 2026	0.35	NTPC Ltd.	0.88
NTPC Ltd. HCL Technologies Ltd.	0.96 0.90	8.64% Indian Railway Finance Corpn. Ltd. 2021	0.35	HCL Technologies Ltd.	0.83
Sun Pharmaceutical Inds. Ltd.	0.88	8.84% Power Grid Corpn. Of India Ltd. 2018 9.02% Rural Electrification Corpn. Ltd. 2022	0.33 0.28	Bharti Airtel Ltd.	0.80 0.79
Bharti Airtel Ltd.	0.87	8.49% NHPC Ltd. 2020	0.27	Indian Oil Corpn. Ltd. State Bank of India	0.79
Indian Oil Corpn. Ltd. State Bank of India	0.86 0.85	9.39% Rural Electrification Corpn. Ltd. 2019	0.22	Sun Pharmaceutical Inds. Ltd.	0.77
Yes Bank Ltd.	0.85	9.18% Nuclear Power Corpn. Of India Ltd. 2025	0.22	Yes Bank Ltd.	0.75
Tata Motors Ltd.	0.79	9.95% Food Corporation Of India 2022	0.22	Tata Motors Ltd. Ambuja Cements Ltd.	0.72 0.68
Ambuja Cements Ltd.	0.74 0.67	9.25% Power Grid Corpn. Of India Ltd. 2022 9.64% Power Grid Corpn. Of India Ltd. 2021	0.22	Zee Entertainment Enterprises Ltd.	0.61
Zee Entertainment Enterprises Ltd. Asian Paints Ltd.	0.65	9.04% Export Import Bank Of India 2022	0.22	Idea Cellular Ltd.	0.59
IndusInd Bank Ltd.	0.63	9.27% Indian Railway Finance Corpn. Ltd. 2021	0.22	IndusInd Bank Ltd. Power Grid Corpn. Of India Ltd.	0.58 0.56
Power Grid Corpn. Of India Ltd.	0.62	8.85% Power Grid Corpn. Of India Ltd. 2022	0.21	Asian Paints Ltd.	0.51
Bajaj Auto Ltd. Lupin Ltd.	0.56 0.55	9.3% Power Grid Corpn. Of India Ltd. 2021 9.81% Power Finance Corpn. Ltd. 2018	0.21 0.21	Bajaj Auto Ltd.	0.47
Idea Cellular Ltd.	0.55	9.1% L&T Shipbuilding Ltd 2023	0.21	Lupin Ltd. Lakshmi Vilas Bank Ltd.	0.47 0.40
Coal India Ltd	0.44	9.15% Export Import Bank Of India 2021	0.21	Coal India Ltd	0.40
Axis Bank Ltd. Grasim Industries Ltd.	0.30 0.30	9.15% Export Import Bank Of India 2021	0.21	Axis Bank Ltd.	0.26
6% Zee Telefilms 2022	0.30	8.85% Power Grid Corpn. Of India Ltd. 2021 9.18% Power Finance Corpn. Ltd. 2021	0.21 0.21	Grasim Industries Ltd. Aditya Birla Capital Limited	0.25 0.05
Aditya Birla Capital Limited	0.06	8.5% NHPC Ltd. 2022	0.21	6% Zee Telefilms 2022	0.03
MMI, Deposits, CBLO & Others	7.68	8.85% Tata Sons Ltd. 2023	0.21	MMI, Deposits, CBLO & Others	5.91
Clearing Corporation Of India Ltd. 2017	3.82	8.5% Indian Railway Finance Corpn. Ltd. 2020	0.21	Birla Sun Life Mutual Fund	0.95
Kotak MF	1.82	8.4% Power Grid Corpn. Of India Ltd. 2021 8.85% NHPC Ltd. 2020	0.21 0.21	8.5% Corporation Bank 2019	0.81
Cash & Cash Equivalent	2.04	8.9% LIC Housing Finance Ltd. 2020	0.21	Kotak MF Clearing Corporation Of India Ltd. 2017	0.50 0.47
Dirlo Foresight Fund FI		7.93% Power Grid Corpn. Of India Ltd. 2022	0.21	7.05% DCB Bank Limited 2018	0.40
Birla Foresight Fund - FF		7.5% ICICI Home Finance Co. Ltd. 2020 6.99% Ultratech Cement Ltd. 2021	0.20 0.20	UTI Mutual Fund	0.40
Government Securities	16.61	9.35% Power Grid Corpn. Of India Ltd. 2021	0.19	Indiabulls Mutual Fund	0.20
7.8% Government of India 2021	7.89	8.37% NABARD 2020	0.17	Cash & Cash Equivalent	2.19
8.79% Government of India 2021	3.43	8.36% Power Finance Corpn. Ltd. 2020 9.35% Rural Electrification Corpn. Ltd. 2022	0.17 0.15	Birla Pension Nourish Fund	
7.94% Government of India 2021	1.56	9.2% Power Finance Corpn. Ltd. 2021	0.13	Government Securities	35.67
8.66% State Government of Andhra Pradesh 2 6.65% Government of India 2023	2021 1.01 0.51	9.15% Export Import Bank Of India 2021	0.13		
8.56% State Government of Andhra Pradesh 2		8.85% NHPC Ltd. 2019	0.13	8.33% Government of India 2026 8.3% Government of India 2040	16.27 8.20
7.8% Government of India 2020	0.28	9.3% Power Grid Corpn. Of India Ltd. 2019 10.6% Indian Railway Finance Corpn. Ltd. 2018	0.10 0.10	8.28% Government of India 2027	6.52
10.25% Government of India 2021 8.15% Government of India 2022	0.21 0.19	8.4% Power Grid Corpn. Of India Ltd. 2023	0.10	7.59% Government of India 2026	4.68
8.24% Government of India 2018	0.19	9.5% Housing Development Finance Corpn. Ltd. 2017	0.10	Corporate Debt	51.00
6.35% Government of India 2020	0.13	10.1% Power Grid Corpn. Of India Ltd. 2021	0.10	8.4% Nuclear Power Corpn. Of India Ltd. 2028	9.73
8.08% Government of India 2022	0.11	8.7% Power Finance Corpn. Ltd. 2020 9.25% Power Grid Corpn. Of India Ltd. 2017	0.09	9.04% Rural Electrification Corpn. Ltd. 2019	9.73
6.05% Government of India 2019 8.12% Government of India 2020	0.11 0.10	9.25% LIC Housing Finance Ltd. 2022	0.09	8.12% ONGC Mangalore Petrochemicals Limited	
6.9% Government of India 2019	0.10	9.25% Power Grid Corpn. Of India Ltd. 2019	0.08	9.95% Food Corporation Of India 2022	5.50
8.2% Government of India 2023	0.10	9.35% Power Grid Corpn. Of India Ltd. 2019 8.82% Power Finance Corpn. Ltd. 2020	0.08 0.08	9.37% Power Finance Corpn. Ltd. 2024	4.38
8.13% Government of India 2022 8.2% Government of India 2022	0.06 0.05	9.15% Larsen & Toubro Ltd. 2019	0.08	10.7% Indian Railway Finance Corpn. Ltd. 2023	3.51
8.27% Government of India 2020	0.04	7.63% PNB Housing Finance Limited 2020	0.08	8.9% Steel Authority Of India Ltd. 2019 9.74% Tata Sons Ltd. 2024	2.98
8.19% Government of India 2020	0.04	9.63% Rural Electrification Corpn. Ltd. 2019	0.07	9.15% Export Import Bank Of India 2022	2.19 2.16
5.64% Government of India 2019	0.04	8.95% LIC Housing Finance Ltd. 2020	0.07	9.36% Power Finance Corpn. Ltd. 2021	2.13
5.69% Government of India 2018 8.83% Government of India 2023	0.03 0.02	9.29% LIC Housing Finance Ltd. 2024 8.37% Rural Electrification Corpn. Ltd. 2020	0.07 0.06	8.49% NTPC Ltd. 2025	0.01
8.35% Government of India 2022	0.0004	8.7% Power Finance Corpn. Ltd. 2020	0.06	Equity	9.69
7.16% Government of India 2023	0.0004	9.45% State Bank of India 2026	0.06	HDFC Bank Ltd.	0.84
Corporate Debt	40.05	9.5% Housing Development Finance Corpn. Ltd. 2022 9.35% Power Grid Corpn. Of India Ltd. 2018	0.06 0.05	Housing Development Finance Corpn. Ltd.	0.63
9.57% Indian Railway Finance Corpn. Ltd. 20		11.95% HDFC Ltd. 2018	0.04	Reliance Industries Ltd. ITC Ltd.	0.61 0.41
8.33% NTPC Ltd. 2021	2.07	9.2% Power Grid Corpn. Of India Ltd. 2020	0.04	Infosys Ltd.	0.36
8.44% Rural Electrification Corpn. Ltd. 2021 8.55% Power Finance Corpn. Ltd. 2021	1.68 1.63	11.25% Power Finance Corpn. Ltd. 2018 8.65% Rural Electrification Corpn. Ltd. 2019	0.04 0.04	ICICÍ Bank Ltd.	0.35
8.54% NHPC Ltd. 2021	1.47	8.49% NTPC Ltd. 2025	0.04	Bajaj Finance Ltd. Larsen & Toubro Ltd.	0.34 0.29
9.75% Larsen & Toubro Ltd. 2022	1.10	8.58% Housing Development Finance Corpn. Ltd. 2018		IndusInd Bank Ltd.	0.23
7.5% Power Finance Corpn. Ltd. 2021	1.01	8.49% L&T Infra Debt Fund Limited 2025	0.03	Maruti Suzuki India Ltd. Tata Motors Ltd.	0.23 0.23
9.61% Power Finance Corpn. Ltd. 2021 9.48% Rural Electrification Corpn. Ltd. 2021	0.93 0.88	9.3% Power Grid Corpn. Of India Ltd. 2018 8.6% India Infradebt Ltd 2021	0.03	State Bank of India	0.23
9.3% Export Import Bank Of India 2022	0.87	9.34% Rural Electrification Corpn. Ltd. 2024	0.02	Ramkrishna Forgings Limited	0.22
9.9% Housing Development Finance Corpn. L		10.85% Rural Electrification Corpn. Ltd. 2018	0.02	HCL Technologies Ltd. Sun Pharmaceutical Inds. Ltd.	0.21 0.19
8.49% NHPC Ltd. 2021	0.84 0.80	8.96% Power Finance Corpn. Ltd. 2019	0.02	Zee Entertainment Enterprises Ltd.	0.19
7.6% Axis Bank Ltd. 2023 7.6% Tata Sons Ltd. 2021	0.80	7.74% Indian Railway Finance Corpn. Ltd. 2020 8.64% Power Grid Corpn. Of India Ltd. 2018	0.02	Deepak Nitrite	0.19
Rural Electrification Corpn. Ltd. 2020	0.80	8.6% LIC Housing Finance Ltd. 2018	0.02	Bharti Airtel Ltd. Indian Oil Corpn. Ltd.	0.18 0.18
9.25% Power Grid Corpn. Of India Ltd. 2018	0.66	8.75% Reliance Industries Ltd. 2020	0.02	Kotak Mahindra Bank Ltd.	0.17
9.9% Housing Development Finance Corpn. L9.4% Rural Electrification Corpn. Ltd. 2021	td. 2021 0.65 0.64	9.32% Power Finance Corpn. Ltd. 2019	0.01	Idea Cellular Ltd. Muthoot Finance Ltd.	0.16 0.16
9.6% LIC Housing Finance Ltd. 2021	0.64	9.04% Rural Electrification Corpn. Ltd. 2019 8.95% Power Finance Corpn. Ltd. 2018	0.01	Tata Communications Ltd.	0.15
8.1% NTPC Ltd. 2021	0.62	8.95% HDFC Bank Ltd. 2022	0.01	Sonata Software Ltd	0.15
9.15% Export Import Bank Of India 2022	0.46	8.6% Steel Authority Of India Ltd. 2019	0.01	Axis Bank Ltd. Mahindra And Mahindra Ltd.	0.15 0.15
9.36% Power Finance Corpn. Ltd. 20219.95% Indian Railway Finance Corpn. Ltd. 20	0.46 22 0.45	9.75% Rural Electrification Corpn. Ltd. 2021 10.7% HDFC Bank Ltd. 2018	0.004 0.004	NBCC India Limited	0.14
8.93% Power Grid Corpn. Of India Ltd. 2021	0.45	8.12% ONGC Mangalore Petrochemicals Ltd 2019	0.004	Delta Corp Ltd. Hindalco Industries Ltd.	0.13 0.13
National Housing Bank 2019	0.44			da.codada.co Etd.	5.10



Tech Mahindra Ltd. Kalpataru Power Transmission Ltd. GAIL (India) Ltd. Hindustan Petroleum Corpn. Ltd. Aurobindo Pharma Ltd.	0.11 0.11 0.11 0.10 0.10	
DCB Bank Limited	0.10	
KPIT Technologies Limited ITD Cementation India Limited	0.10 0.10	
Himatsingka Seide Limited	0.10	
Narayana Hrudayalaya Limited	0.09	
Persistent Systems Ltd.	0.09	
Britannia Industries Ltd.	0.08	
Glenmark Pharmaceuticals Ltd.	0.08	
S.P. Apparels Limited	0.07	
Prestige Estates Ltd	0.07	
Future Retail Limited	0.07	
Sobha Limited	0.06	
NTPC Ltd.	0.06	
Bharat Electronics Ltd.	0.06	
Maharashtra Seamless Ltd.	0.06	
ManpasanDBeverages Limited	0.05	
Ujjivan Financial Services Ltd	0.05	
Petronet LNG Ltd.	0.05	
Escorts Limited	0.05	
Ceat Ltd.	0.05	
Berger Paints India Ltd. Federal Bank Ltd.	0.05 0.05	
Dr. Reddys Laboratories Ltd.	0.03	
6% Zee Telefilms 2022	0.04	
- /		
MMI, Deposits, CBLO & Others	3.63	
UTI Mutual Fund	1.03	
Cash & Cash Equivalent	2.60	
Birla Pension Growth Fund		

Government Securities

22.85

Government Securities	~	2.05
6.79% Government of India 2029 7.5% Government of India 2034 8.83% Government of India 2041 8.24% Government of India 2033 8.3% Government of India 2042		8.08 6.54 4.24 1.99 1.01
8.83% Government of India 2023 Corporate Debt	4.	1.00
7.52% NHPC Ltd. 2023	44	2.61 8.77
9.37% Power Finance Corpn. Ltd. 2024 9.24% LIC Housing Finance Ltd. 2024 8.9% Steel Authority Of India Ltd. 2019 8.46% Housing Development Finance Corpn. Ltd. 7.89% Can Fin Homes Ltd. 2022 8.3% Rural Electrification Corpn. Ltd. 2025 8.7% Power Finance Corpn. Ltd. 2025 9.7% L&T Infra Debt Fund Limited 2024		7.95 7.88 7.21 3.83 2.57 2.27 1.16 0.98
	18	3.49
HDFC Bank Ltd. Reliance Industries Ltd. Housing Development Finance Corpn. Ltd. ITC Ltd. ICICI Bank Ltd. Infosys Ltd. Maruti Suzuki India Ltd. Larsen & Toubro Ltd. State Bank of India IndusInd Bank Ltd. Kotak Mahindra Bank Ltd. Zee Entertainment Enterprises Ltd. Axis Bank Ltd. Aurobindo Pharma Ltd. Hindustan Unilever Ltd. Finolex Cables Ultratech Cement Ltd. Engineers India Ltd. Power Grid Corpn. Of India Ltd. Mahindra And Mahindra Ltd. Pidilite Industries Ltd. Asian Paints Ltd. Delta Corp Ltd. Multi Commodity Exchange Of India Ltd. Hindalco Industries Ltd. Ambuja Cements Ltd. NMDC Ltd NTPC Ltd. Grasim Industries Ltd. DCB Bank Limited Nestle India Ltd. Ramkrishna Forgings Limited Nosch Ltd. Glenmark Pharmaceuticals Ltd. Bajaj Finance Ltd. Deepak Nitrite HCL Technologies Ltd. Narayana Hrudayalaya Limited		1.83 1.54 1.25 1.13 1.10 0.94 0.92 0.81 0.74 0.66 0.49 0.48 0.45 0.39 0.39 0.34 0.32 0.27 0.27 0.25 0.24 0.23 0.23 0.21 0.20 0.18 0.18 0.16 0.16 0.11 0.11 0.10 0.10 0.00
Aditya Birla Capital Limited 6% Zee Telefilms 2022		0.04 0.03

MMI, Deposits, CBLO & Others	16.05
9.75% State Bank Of Bikaner And Jaipur 2019 Tata Mutual Fund UTI Mutual Fund Kotak MF Indiabulls Mutual Fund Birla Sun Life Mutual Fund Clearing Corporation Of India Ltd. 2017 Cash & Cash Equivalent	3.57 1.71 1.67 1.56 1.50 1.28 0.11 4.65
Birla Pension Enrich Fund	
Government Securities	24.01
8.28% Government of India 20277.59% Government of India 20268.3% Government of India 20429.15% Government of India 20248.6% Government of India 2028	9.28 7.12 4.56 1.53 1.52
Corporate Debt	38.73
9.25% Power Grid Corpn. Of India Ltd. 2027	7.67
9.2% Cholamandalam Investment And Finance Co. Ltd. 2019	5.07
8.12% Export Import Bank Of India 2031	3.46
9.95% Food Corporation Of India 2022	2.26
9.55% Hindalco Industries Ltd. 2022	2.19
8.9% Steel Authority Of India Ltd. 2019	2.04
9.18% Housing Development Finance Corpn. Ltd. 2	2018 1.92
9.81% Power Finance Corpn. Ltd. 2018	1.89
8.74% Mahindra Rural Housing Finance Ltd 2019	1.73
9.37% Power Finance Corpn. Ltd. 2024	1.50
8.05% NTPC Ltd. 2026	1.42
8.4% Larsen & Toubro Ltd. 2020	1.41
10.7% Indian Railway Finance Corpn. Ltd. 2023	1.20
9.02% Rural Electrification Corpn. Ltd. 2022	0.88
9.15% Export Import Bank Of India 2022	0.74
8.72% Kotak Mahindra Bank Ltd. 2022	0.71
8.13% Power Grid Corpn. Of India Ltd. 2022	0.71
8.49% L&T Infra Debt Fund Limited 2025	0.69
8.5% Repco Home Finance Ltd 2019	0.69
9.7% L&T Infra Debt Fund Limited 2024	0.55
Equity	34.73
Housing Development Finance Corpn. Ltd.	1.77
HDFC Bank Ltd. ITC Ltd.	1.73 1.73
Maruti Suzuki India Ltd.	1.73
IndusInd Bank Ltd.	1.47
Reliance Industries Ltd.	1.39
ICICI Bank Ltd.	1.24

9.18% Housing Development Finance Corpn. Ltd. 2018	1.92
9.81% Power Finance Corpn. Ltd. 2018	1.89
8.74% Mahindra Rural Housing Finance Ltd 2019	1.73
9.37% Power Finance Corpn. Ltd. 2024	1.50
8.05% NTPC Ltd. 2026	1.42
8.4% Larsen & Toubro Ltd. 2020	1.41
10.7% Indian Railway Finance Corpn. Ltd. 2023	1.20
9.02% Rural Electrification Corpn. Ltd. 2022	0.88
9.15% Export Import Bank Of India 2022	0.74
8.72% Kotak Mahindra Bank Ltd. 2022	0.71
8.13% Power Grid Corpn. Of India Ltd. 2022	0.71
8.49% L&T Infra Debt Fund Limited 2025	0.69
8.5% Repco Home Finance Ltd 2019	0.69
9.7% L&T Infra Debt Fund Limited 2024	0.09
	1.73
Housing Development Finance Corpn. Ltd. HDFC Bank Ltd.	1.77 1.73
ITC Ltd.	1.73
Maruti Suzuki India Ltd.	1.57
IndusInd Bank Ltd.	1.47
Reliance Industries Ltd.	1.39
ICICI Bank Ltd.	1.24
Kotak Mahindra Bank Ltd.	1.09
Infosys Ltd. Federal Bank Ltd.	0.79
Hindustan Petroleum Corpn. Ltd.	0.74
Zee Entertainment Enterprises Ltd.	0.71
Tata Motors Ltd.	0.70
Larsen & Toubro Ltd.	0.69
NBCC India Limited	0.68
Mahindra And Mahindra Ltd. Finolex Cables	0.67
Sun Pharmaceutical Inds. Ltd.	0.63
Bajaj Finance Ltd.	0.60
Vedanta Limited	0.59
State Bank of India	0.55
Petronet LNG Ltd.	0.54
Escorts Limited	0.53
ITD Cementation India Limited DCB Bank Limited	0.47
Future Retail Limited	0.47
Bajaj Finserv Ltd.	0.45
Chennai Petroleum Corporation Limited	0.44
Raymond Ltd.	0.44
Delta Corp Ltd.	0.44
Indraprastha Gas Ltd. Indian Oil Corpn. Ltd.	0.43
Yes Bank Ltd.	0.43
S.P. Apparels Limited	0.41
NMDC Ltd	0.39
Container Corpn. Of India Ltd.	0.38
UPL Limited	0.37
Glenmark Pharmaceuticals Ltd. GAIL (India) Ltd.	0.36
Berger Paints India Ltd.	0.33
Bharat Forge Ltd.	0.33
Gujarat State Petronet Ltd.	0.32
India Cements Ltd.	0.32

Aurobindo Pharma Ltd.	0.32
MRF Ltd.	0.30
Grasim Industries Ltd.	0.27
Fortis Healthcare	0.26
Dalmia Bharat Limited	0.26
Shoppers Stop Ltd.	0.25
Hindalco Industries Ltd.	0.24
Ujjivan Financial Services Ltd	0.23
Interglobe Aviation Limited	0.22
Ramkrishna Forgings Limited	0.22
Graphite India Limited	0.21
Bajaj Electricals Ltd.	0.20
Maharashtra Seamless Ltd.	0.19
Sonata Software Ltd	0.19
Reliance Capital Ltd.	0.18
MOIL Ltd	0.18
Apollo Tyres Ltd.	0.17
Siemens Ltd.	0.16
Karur Vysya Bank Ltd.	0.16
Muthoot Finance Ltd.	0.14
Deepak Nitrite	0.11
Vedanta Limited	0.08
Aditya Birla Capital Limited	0.06
6% Zee Telefilms 2022	0.04
MMI, Deposits, CBLO & Others	2.53
Birla Sun Life Mutual Fund	0.45
Cash & Cash Equivalent	2.08
•	